
12 fakerwood

Wireless World

TWO SHILLINGS

Electronics Radio Television




NPN DIFFUSED JUNCTION

SILICON POWER RANSISTORS

2 TO 30 WATTS DISSIPATION AT 100°C

OUTSTANDING FEATURES

- * Extremely low saturation resistance
- ★ High current and power dissipation ratings
- ★ High beta at high current
- High temperature performance (up to 175°C)







HIGH POWER TYPES

		XC703	XC713	XC723
Maximum collector/base voltage (volts)	 	 60	60	60
Maximum emitter/base voltage (volts)	 	 12	12	10
Minimum h_{fe} ($V_{ce} = 4V$, $I_c = 200 \text{ mA}$)	 	 15		Traffic subset?
$(V_{ce} = 4V, I_c = 750 \text{ mA})$.	 	 _	15	_
$(V_{ce} = 4V, I_c = 1.5 A)$	 	 		10
Average f_{α} ($V_{cb} = 28V$, $I_{c} = 5$ mA) (Mc/s)	 	 1.5		_
$(V_{cb} = 28V, I_c = 5 \text{ mA}) (Mc/s)$	 	 	1.25	
$(V_{cb} = 12V, I_c = 100 \text{ mA}) (Mc/s)$	 11	 		1

Have you our latest transistor data sheets? A request on your husiness notepaper will bring you a set made up to date.

MAZDA

Radio & Electronic Components Division

Semiconductor Department

155 Charlng Cross Road, London, W.C.2 Telephone: GERrard 9797

CRC 15/87

Wireless World

ELECTRONICS, RADIO, TELEVISION

FEBRUARY 1961

Managing Editor:

HUGH S. POCOCK, M.I.E.E.

Editor:

F. L. DEVEREUX, B.Sc.

Assistant Editor:

H. W. BARNARD

VOLUME 67 No 2.

PRICE: TWO SHILLINGS

FIFTIETH YEAR OF PUBLICATION **Editorial Comment**

52 Active Satellites By L. Pollack

57 Applications of Frequency-Sweep Oscillators By R. Brown

61 Electronic Nerve Cell By M. Lorant

62 World of Wireless

64 Personalities

66 News from Industry

67 Transistor Signal Generator By C. Bayley

By " Cathode Ray " 75 Electricity Direct from Heat

Short-wave Conditions 78

79 The Bootstrap Follower—2 By G. W. Short

Symbolic Circuit Description By P. Railton and 83 H. Jefferson

86 Elements of Electronic Circuits-22 By J. M. Peters

87 Technical Notebook

89 Linear Passive Four-Terminal Networks By G. de Visme

92 Beam Indexing Tubes—2 By I. Macwhirter

99 Manufacturers' Products

101 February Meetings

102 Random Radiations By " Diallist "

By " Free Grid" 104 Unbiased

Iliffe Electrical Publications Ltd. Managing Director: H. S. Pocock, M.I.E.E. Dorset House, Stamford Street, London, S.E.1


Please address to Editor, Advertisement Manager, or Publisher as appropriate

© II fee Electrical Publications Ltd. 1961. Permission in writing from the Editor must first be obtained before letter-press or illustrations are reproduced from this journal. Brief abstracts or comments are allowed provided acknowledgment to the journal is given.

PUBLISHED MONTHLY (4th Monday of preceding month) by ILIFFE ELECTRICAL PUBLICATIONS LTD., Dorset House, Stamford Street, London, S.E.1. Telephone: Waterloo 3333 (65 lines). Telegrams: "Ethaworld, London-SE1." Annual Subscriptions. Home and Overseas, £1 15s. 0d. Canada and U.S.A., \$5.00. Second-class mail privileges authorized at New York, N.Y. BRANCH OFFICES: BIRMINGHAM: King Edward House, New Street, 2. Telephone: Midland 7191. COVENTRY: 8-10, Corporation Street, Telephone: Coventry 25210. GLASGOW: 62, Buchanan Street, C.1. Telephone: Central 1265-6. MANCHESTER: 260, Deansgate, 3. Telephone: Blackfriars 4412. NEW YORK OFFICE: U.S.A.: 111, Broadway, 6. Telephone: Digby 9-1197.



over 30 new circuits are in the Mullard REFERENCE MANUAL OF TRANSISTOR CIRCUITS



This new manual of transistor circuitry has been prepared by Mullard engineers, as an up-to-date and readable volume which will be of use and interest to technicians, service engineers, junior designers and electronics students.

It has a page size of $8\frac{1}{2}^{\parallel} \times 5\frac{1}{2}^{\parallel}$ and describes more than 60 circuits—over 30 are made generally available for the first time—including both domestic and industrial applications.

308 PAGES · 241 DIAGRAMS · U.K. PRICE 12s. 6d.

PUBLISHED BY MULLARD LTD.

Get your copy of the Mullard "Reference Manual of Transistor Circuits" today from your radio dealer, or order direct from Mullard Ltd. (postage and packing 1s. Od. extra in U.K.).

MULLARD LIMITED . MULLARD HOUSE . TORRINGTON PLACE . LONDON . W.C.1.

Overseas readers should enquire of their local Mullard Agents.

Wireless World

VOL 67 NO 2 FEBRUARY 1961

COMMUNICATION VIA SATELLITES

THE idea of long-distance communication by reflection from or relay by artificial earth satellites has been with us now for at least 15 years. At first it was treated as a rather pleasant exercise in speculation, and even today it is often difficult not to regard it as still part of science fiction. But the hard facts are that commercial interests in all parts of the world are putting teams of engineers and scientists to work on the detailed design of systems which are now feasible, thanks to advances in rocket propulsion, u.h.f. and s.h.f. generation and the techniques of noise reduction in receivers. In America ground stations have been built and satellites of both the passive ("Echo") and active ("Score" and "Courier") kinds have been put into orbit to prove the merits of alternative methods.

Quite apart from the natural reaction of those nations who can afford to meet the scientific and technological challenges of space exploration, the military advantage of reliable communication and the commercial gains awaiting increased traffic handling capacity are sufficient justification for the present expenditure on satellite communications.

In the band width available a million telephone channels could in theory be provided for about the same cost (£88 M) as the proposed Commonwealth round-the-world cable, which has a capacity of only 80 telephone (3kc/s) channels. That is not to say that the Commonwealth telephone cable project should be scrapped. It is based on a proved system and one which will fit into any future scheme of world communications.

Before satellite communication systems can carry the load of daily traffic, many years of testing and development lie ahead. There is no lack of feasible ideas and many have been worked out in considerable detail. The case for one type of active satellite system is stated in an article published in this issue, and equally detailed analyses of other proposals can be read in *Proc.I.R.E.* for April 1960. No doubt fresh ideas will appear in the Brit. I.R.E. Communications and Space Research Convention, which is to be held in Oxford next July.

Everything is in a state of flux but, as things stand at present, passive satellites in 24-hour orbits, and thus apparently fixed 22,300 miles above points on the equator, would seem to offer the best solution. The reflection process is linear and no problems arise from cross-modulation; but a large structure, preferably spherical, is required to return an adequate and constant signal. No one yet knows whether such a reflector can be placed exactly in the right orbit, and if so how long it will stay there under the influence of sun and moon gravitational perturbations, radiation pressure or meteor impacts.

A better short-term policy would seem to be to use several lower-altitude, shorter-period reflectors spaced so that at any time at least one was above the horizons of both transmitting and receiving stations. Such reflectors can be placed in orbit (with relatively few misfires) by rocket vehicles at present in quantity production, but the system presents difficulties in location and tracking, in following Doppler frequency shifts and in smooth transition from one satellite to another to maintain a continuous service.

Active satellites simplify problems of signal-tonoise ratio and, being more solid and compact structures, are probably less vulnerable to meteor damage than thin metallized balloon reflectors. Being equipped with solar cells they can no doubt find the energy for position and attitude correction under ground control, if enough ejection matter can be included in the payload to provide the necessary Attitude stabilization can be neglected or reduced if less directional aerials (of lower gain) are employed—but at the price of high transmitter power and more weight. In low-altitude active satellites, which travel for a large part of their time in the earth's shadow the problem of energy storage is important and there is room for the development of batteries of even higher capacity/weight ratio which will work for long periods when sealed.

Thanks to parametric amplifiers and masers, noise in receivers is no longer a limiting factor and a limit to performance in this respect is now set by cosmic background noise. The selection of suitable modulating systems under the guidance of information theory has further extended the distance at which reliable signals can be exchanged. Much has been learnt from experience with telemetry, and the successful communication with Pioneer V out to a distance of 23 million miles gives the measure of present-day performance.

Looking to the future and assuming that one or more of the available communication systems is put into service, there still remains the very big problem of interference. Passive reflectors are aperiodic and will return to earth any u.h.f. and s.h.f. signals which would otherwise have penetrated the ionosphere and been lost in space. Active satellites will add their quota to a rising interference level and will themselves be vulnerable to interference. The whole future of satellite communications will depend more than anything else on the decisions of an Extraordinary Administrative Radio Conference of the International Telecommunication Union to be called in 1963, and on the readiness of all concerned to abide by the decisions then to be taken on frequency allocation.

ACTIVE SATELLITES

By L. POLLACK *

PROSPECTS FOR WORLD-WIDE COMMUNICATION SYSTEMS

Paper presented at the U.R.S.I. XIII General Assembly, London, September, 1960

HE subject of earth satellites as radio relays has received great attention in the communication industry during the past several years. The need for such satellites to extend the capacity of commercial long-haul systems has been well documented, and it is now a generally accepted fact, to we who are close to the subject at least, that the capacity of international communication routes may be most economically increased by an artificial satellite relay system.

Various systems of satellites such as passive and active, at low altitude orbit and synchronous altitude orbits, have been analysed for application as multichannel communication relays, by several authors, e.g., Pierce and Kompfner in *Proc. I.R.E.*, March, 1959. As a result of similar studies at I.T.T. we have concluded that an active satellite repeater in a synchronous orbit will prove to be the most economical system.

Development of this active system, however, will probably progress from the low-altitude type to the synchronous orbit "real time" repeater.

General System Constraints

Factors such as choice of operating frequency and modulation scheme apply with equal weight to all satellite relay systems. With respect to the operating frequency, operation must be in the 1 to 10 kMc/s band as determined by cosmic noise and atmospheric absorption, considerations which have been described elsewhere† and are summarized in Fig. 1. In active systems where weight of the satellite is so important, two further factors are considered in determining the optimum frequency: (a) satellite r.f. components, particularly power amplifiers, diplexers and antennæ decrease in size and weight with increasing frequency; and (b) the efficiency (d.c. power input, r.f. output) of radiofrequency amplifiers seems to improve with the number of applications for such amplifiers; at present substantially higher efficiency is available at lower frequencies.

This question of transmitter efficiency is the more important in determining the weight of the satellite and the cost of placing it in orbit. Improvement in efficiency decreases the weight of power supplies rapidly, particularly in present supplies using solar cells and rechargeable batteries. In addition, with increased efficiency, the problem of heat dissipation is ameliorated and the weight of heat sinks or radiators will be less.

The selection of an operating frequency, then, becomes a matter of determining which of the fre-

quencies between 1000 and 10000 Mc/s can be generated and transmitted most efficiently. At the present state of the art this seems to be in the 2000 to 4000 Mc/s band.

Since satellite power is limited, the modulation method that will yield the desired channel signal-to-noise ratio, say 50 to 55 dB, with the least transmitted power is preferred. Therefore, a type of modulation is indicated which will yield substantial improvement of the channel signal-to-noise ratio over the carrier-to-noise ratio at the expense of bandwidth.

For the active relay the choice of modulation is further limited by the peak-to-average ratio of the multichannel modulated carrier or carriers, particularly if a beam type amplifier such as a travellingwave tube is used in the output stage of the satellite.

System Description

Let us consider two systems which may illustrate the instrumentation that will be used:

(a) **Delay Repeater Type.**—The first system, a delayed repeater type known as project Courier, has been in operation since the launching of the satellite on Oct. 4, 1960.

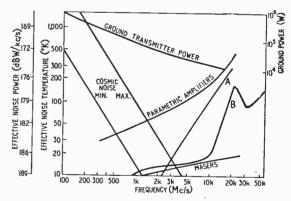


Fig. 1. "Noise"-frequency curve. The effective noise power scale is in decibels referred to I watt per kc/s bandwidth. Curves A and B show respectively absorption during heavy rains and clouds, and oxygen-water vapour absorption above 10° antenna elevation.

The programme (directed by the U.S. Army Research and Development Laboratory) brought together the efforts of the I.T.T. Corporation for the ground stations, the Philco Company for the satellite, and Radiation, Inc., for the tracking antennæ. Two stations were linked during the first experiments, one

^{*} I.T.T. Laboratories, Nutley, N.J., U.S.A. † Radio Communication Using Earth-Satellite Repeaters. L. Pollack, Electrical Communication, Vol. 36, No. 3, 1960.

at Ponce, Puerto Rico, and the other at Deal, New Jersey.

In the Courier concept, each ground station can accommodate the output of 20 teleprinter machines operating continuously at 100 w.p.m. The messages are recorded at slow speed on magnetic tape (about 1.6in/sec) during the time the satellite is not in view. When the satellite, which is in a 650 nautical mile orbit at 28° inclination, comes into view, the ground station transmits the recorded signals at higher speed, 60 in/sec, and the satellite stores them on magnetic tape. Simultaneous.y, previously stored messages are transmitted to the ground, on another frequency, and later played back at the 1.6in/sec speed to a paper tape punch for eventual teleprinter machine read-out. The klystron recorder and control console are shown on the right of Fig. 2. Each of the four digital types of satellite tape machines can record 15 million bits. A fifth machine is an analogue recorder.

The satellite normally transmits a 50 mW v.h.f. beacon signal for acquisition and tracking. When it comes within range of a ground station, a coded command from the v.h.f. ground transmitter to the v.h.f. receivers in the satellite will activate the satellite u.h.f. transmitters and receivers.

Operating in the 1700 to 2400 Mc/s band, the four satellite message transmitters permit reception at the ground of horizontal and vertical polarization at two frequencies. The H- and V-polarized transmissions at each frequency are combined prior to



Fig. 2. Control console, klystron recorder and tape machines in the control van for the Courier project.

detection in the ground receiver at i.f. The two base band outputs are further combined, yielding a fourfold diversity system which will resist signal variations caused by satellite tumbling and nulls in the antenna pattern.

The 1-kW ground transmitter, through orthogonal illumination of a 28-foot parabolic reflector, directs a circularly-polarized signal to the satellite receivers. The 4-watt satellite transmitter output and ground receiving system noise figure of 3 dB should yield a signal-to-noise ratio of better than 21 dB at the maxi-




Fig. 3. The Ponce, Puerto Rico, ground station for " Courier."

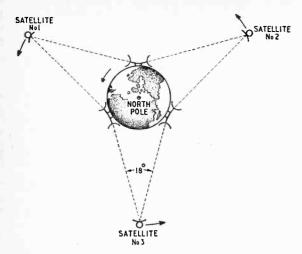


Fig. 4. Synchronous-orbit satellite system. The vehicles are in an equatorial orbit at 22,300 miles. Their orbital speed and the rotational speed of the earth are 2π radians per 24 hours so that they maintain a constant position relative to the earth.

mum slant range. This corresponds to an error rate of better than 1 part in 10^s at 2700 miles. A photograph of a complete ground station is shown in Fig. 3.

(b) Synchronous Orbit Real Time Repeater.— The single delayed repeater satellite may be the economical method for teletype or other digital transmission when a delay of as much as 12 hours can be tolerated. However, it is the synchronous orbit repeater which is expected to meet economical telephone standards.

The commercial system that we have designed for early implementation would operate in the 2 to 4 kMc/s band. The satellite would weigh less than 450lb to use available booster rockets, e.g., the AtlasAgena, and would carry a simple wideband repeater with an assured operating life of at least one year.

A three-satellite synchronous-orbit system, shown in Fig. 4, would furnish communication to most of the inhabited areas on earth.§

The satellite vehicles would be attitude and position controlled to keep station at points in space above the mid-Atlantic, mid-Pacific and Indian Oceans.

The maximum gain satellite antenna has a beam width of 24° which allows a margin of ±3° for attitude control error in addition to the 18° required for hemispherical

coverage. The radio repeater block diagram shown in Fig. 5, is a simple ultra-high frequency translator using all solid state components except for a single travelling-wave tube which will amplify the translated signal and simultaneously generate the translating frequency.

The command and control signals, for operating the propulsion system and turning on a spare u.h.f. translator, should this be required, plus the telemetry signals, which indicate operating conditions in the satellite, will be radiated over a separate v.h.f. transmitter.

By frequency-modulating the carrier with the multi-channel information in pulse code form, the travelling-wave tube can be operated at power output saturation with good efficiency (perhaps 25-30%).

The ground station would use 60-ft diameter reflectors and parametric converters, with a receiving system noise temperature of 95° . If we take, for example, the usual p.c.m. case of a 6-bit code at a voice channel sampling rate of 8 kc/s the baseband bandwidth for the assumed 960 channel system is 2.3×10^{7} c/s. To transmit the information with the least power, a gaussian shaped band-pass response is used.

The 3-dB bandwidth of the overall system would be 46 Mc/s to obtain an acceptable inter-channel cross-talk ratio. Since the pulse information frequency-modulates the f.m. threshold, the r.f. carrier must be exceeded. In addition, there is a p.c.m. threshold below which noise improvement fails; this point is reached when the pulse signal cannot be separated from noise with great certainty. An r.m.s. base-band signal to r.m.s. noise of 9 dB is an acceptable threshold value.

The carrier power required (in dB referred to 1

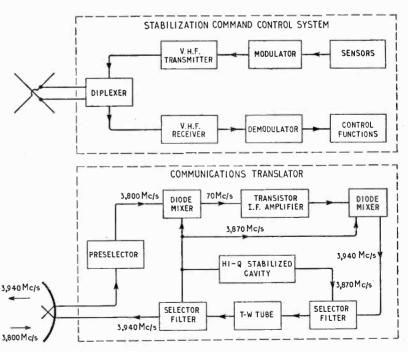


Fig. 5. Schematic of satellite communication equipment using solid-state components and one travelling-wave tube.

[§] This system was first suggested by A. C. Clarke in Wireless World, October, 1945.—ED.

watt), neglecting for the moment the f.m. threshold, is:

$$P_{\text{tr}} \!=\! -10\log\frac{1}{\text{KT}} \!+\! 10\log B \!-\! 20\log\frac{\sqrt{3}\Delta f}{f} \!+\! 9 \!+\! L$$

B = I.f. bandwidth

L=Fath loss in dB (the sum of receiving and transmitting antenna gain and free space loss)

 $K = Boltzmann's Constant 1.38 \times 10^{-23}$

T=Effective temperature of the receiving system, i.e., receiver noise temperature+antenna temperature.

If in addition we use a synchronous demodulator, the p.c.m. threshold of 9 dB will determine the sys-

tem breaking point.

With such a receiving system a satellite power output of five watts would allow a 9 dB margin above the system threshold. The satellite's overal dimensions are:—length 5ft and diameter 3ft. The major portion of the weight of 450.b is due to the station-keeping propulsion equipment, the control system, and the vehicle frame. The electronic equipment weighs only 80lb. The 5-watt translator, operating on 3.7-4.2 kMc/s, with a bandwidth of 50 Mc/s, has a capacity of 500 channes.

In the particular case considered here, small solid fuel rockets such as used in the Tiros weather satellite will correct initial orbit injection velocity and position errors. Once the satellite is in proper orbit propulsion along the three axes for station keep-

ing will be accomplished with gas jets.

The satellite attitude reference system consists of an infra-red horizon sensor to determine the earth vertical and horizontal. A sun sensor will provide orientation of the solar collectors and the third plane of reference. Corrective torques are applied whenever the satellite attitude or position drifts beyond specified limits. Thus, the satellite will slowly oscillate about a nominal position between pre-set limits.

Traffic Requirements

Initially, a world-wide system channel allocation could be arranged as shown in the Table. The Atlantic satellite would link Western Europe, Africa, all of South America and Eastern United States. This satellite would handle the greatest traffic, with a total of 960 voice channels. These allocations are based on traffic studies for the immediate future rather than long-term estimating. The channel allocations for the Pacific and Indian Ocean satellites are based on linking small as well as large countries where growth in communications has been hampered by natural barriers.

By initially designing a wide-band system with sufficient channel capacity to apportion traffic to all interested countries through international agreement, it is hoped the problem of unauthorized use of the

satellite will be avoided.

Problems

It is recognized that several factors in the ultimate establishment of the satellite system require development to achieve a fully operational commercial system. The life of the satellite repeater has been mentioned. The life of components can reach ten to twenty years, as demonstrated by submerged repeater experience. We have proposed a time division system; however, the synchronization accuracy required has not been achieved. The launching

VOICE CHANNEL ASSIGNMENTS

Atlantic Sa	itellite		Pacific Sat	ellite
England	1	144	Hawaii	48
Germany	***	96	New Zealand	36
France	***	72	Australia	72
Italy	***	24	Japan	72
Switzerland		24	Philippines	48
Belgium	¥4.	12	Eastern U.S.S.R.	48
Denmark		12	New Guinea	12
Netherlands		24	Alaska	12
Norway		12	Inter-Sector	36
Sweden		12		-
U.S.A	2	288		384
Cuba		24		
Bahamas	• • •	12		
Puerto Rico	***	24	1-4: 0	C-4-11:4-
Argentina		24	Indian Ocean	Satellite
Brazil	500	24	Central U.S.S.R.	96
D		24 36	Central U.S.S.R. China	36
Brazil	600			36 12
Brazil Venezuela		36	China	36
Brazil Venezuela Colombia		36 24	China Borneo	36 12 6
Brazil Venezuela Colombia Bermuda Dominican Rep. Ethiopia	***	36 24 12	China Borneo Saudi-Arabia Turkey Israel	36 12 6 6
Brazil Venezuela Colombia Bermuda Dominican Rep. Ethiopia South Africa		36 24 12 6	China Borneo Saudi-Arabia Turkey Israel Greece	36 12 6 6
Brazil Venezuela Colombia Bermuda Dominican Rep. Ethiopia South Africa Belgian Congo		36 24 12 6 6 6	China Borneo Saudi-Arabia Turkey Israel Greece India	36 12 6 6 6 36
Brazil Venezuela Colombia Bermuda Dominican Rep. Ethiopia South Africa Belgian Congo Morocco		36 24 12 6 6 6 6	China Borneo Saudi-Arabia Turkey Israel Greece India Pakistan	36 12 6 6 6 6
Brazil Venezuela Colombia Bermuda Dominican Rep. Ethiopia South Africa Belgian Congo		36 24 12 6 6 6	China Borneo Saudi-Arabia Turkey Israel Greece India	36 12 6 6 6 6 6
Brazil Venezuela Colombia Bermuda Dominican Rep. Ethiopia South Africa Belgian Congo Morocco Nigeria Egypt	 	36 24 12 6 6 6 6 6 6	China Borneo Saudi-Arabia Turkey Israel Greece India Pakistan Afghanistan Iran	36 12 6 6 6 36 36 6
Brazil Venezuela Colombia Bermuda Dominican Rep. Ethiopia South Africa Belgian Congo Morocco Nigeria	 	36 24 12 6 6 6 6 6	China Borneo Saudi-Arabia Turkey Israel Greece India Pakistan Afghanistan	36 12 6 6 6 6 6
Brazil Venezuela Colombia Bermuda Dominican Rep. Ethiopia South Africa Belgian Congo Morocco Nigeria Egypt		36 24 12 6 6 6 6 6 6 6	China Borneo Saudi-Arabia Turkey Israel Greece India Pakistan Afghanistan Iran	36 12 6 6 6 36 6 6 6 18
Brazil Venezuela Colombia Bermuda Dominican Rep. Ethiopia South Africa Belgian Congo Morocco Nigeria Egypt		36 24 12 6 6 6 6 6 6	China Borneo Saudi-Arabia Turkey Israel Greece India Pakistan Afghanistan Iran	36 12 6 6 6 6 6 6

vehicles and the space tracking networks to control orbit injection have been developed to a high state of perfection by the Defense Department and National Aeronautical and Space Administration as part of our weapons and space science programme. Attitude control devices which must cycle on and off many thousand times during a one-year life must be proved. The operating frequencies for the satellite system must be allocated and international agreement obtained.

A 960 channel system, such as envisaged for the Atlantic satellite, would occupy a 50 Mc/s band for the duplex transmitting and receiving channels.

The useful bands available for a common carrier system under present F.C.C. allocations are 2110-2200; 3700-4200; 5925-6425; and 10700-11700 Mc/s.

If for the moment we assume we can share frequencies with common carrier line-of-sight stations, the bands 3700-4200 or 5925-6425 Mc/s would appear attractive since these fall close to the optimum frequency for communications through a satellite radio repeater and a 500-Mc/s band, well in excess of our requirments, is available.

The line-of-sight transmitters in common carrier service operate at less than 10 watts output with antenna beam widths of less than 10°. At the synchronous orbit altitude the interference of these line-of-sight transmitters with the satellite is certainly negligible. Similarly, the 10 watts or less radiated by the satellite will not interfere with the line-of-sight receiver by a margin of 30 to 40 dB. The problem then is with the satellite system ground transmitter possibly interfering with the line-of-sight receiver and alternately the line-of-sight transmitter interfering with the satellite system ground receiver. It has been shown that by restricting the elevation angle of the satellite system antenna to not less than

10° above the horizon, a prerequisite to avoid noise due to the hot earth, and the choice of site to areas where low man-made noise conditions prevail, will avoid, ground-terminal-to-ground-terminal interference. A calculation of a typical system at 3 kMc/s would show that a separation of 30 miles between competing stations would assure that the interference level is 20 dB below the desired signal.

These thoughts consider the immediate future, perhaps the next ten years; however, thinking of the long-range growth of communication requirements, several common carrier trunks will be required across the oceans. To accommodate the expansion ten to twenty additional 50-Mc/s bands will be required. The provision of a frequency allocation for the exclusive use of these earth-space-earth relaying services will indeed be a difficult problem.

The time delay in transmitting from one ground station through the satellite to another ground station is about 0.5 sec. Operational tests of the disturbance caused by this delay to the conversing parties indicate that it is not serious. In fact, the observers participating in the tests were not aware of the delay until it was called to their attention. Delays longer than 0.5 sec, with appreciable echo present, were annoying. Increased attention to echo suppression at the subscriber terminals will be necessary.

It is interesting to consider the economic potential

of the 24-hour satellite system. The estimated cost of a small ground station (6-12 channels) is \$400,000 and that of a large station (70-280 channels) \$1M. The first cost of the ground system and operation for ten years allowing for twenty high-capacity and twenty low-capacity stations is estimated at \$50M, based on an annual operating cost of \$1M for the large stations and \$500,000 for small stations. Assuming four misfires in placing the first satellite in orbit and using existing government launching facilities, the cost of the first satellite in orbit is expected to be \$30M. With time, misfires should decrease, and in a ten-year period, the satellites would be replaced four times at an approximate total cost of \$130M. The over-all cost of the system, then, is \$180M—an average of \$18M per year over the ten-year period. F.C.C. statistics for communication carriers for the year 1957 indicated a gross revenue per overseas telephone channel of approximately \$85,000. Considering the transatlantic satellite with 960 channels, with the present channel utilization factor and the same message charges, the gross income would be in excess of \$80M per year.

Comparing this income of the single Atlantic satellite with the estimated cost of \$18M per year for the system indicates that it would certainly pay for itself and suggests the strong possibility of a substantial reduction in the tariff charge per message.

With this note of optimism I conclude.

Electronic Railway Signal-Interlocking

THE Western Region of British Railways are to install at Henley-on-Thames what they believe to be the first electronic signal-interlocking system in the world.

The plant, developed by Mullard Equipment, Ltd., employs solid-state circuitry exclusively, the avoidance of mechanical components introducing great economies in maintenance costs.


The logic of the system is composed, in the main, of "AND" gates with inputs from the track circuits. The signal controls are of the "switch entrance, push-button exit" type, and the state of each route is indicated by appropriately coloured lights in the signal-box. Inputs from all track circuits and points are required by a succession of "AND" gates before the exit push-button can conclude the logical sequence initiated by the entrance switch. If any part of the route is in the wrong state, the route cannot be cleared, and the signals remain at red. When a train has passed the first track circuit of its cleared route, the entrance signal is automatically returned to red, and the route cannot be used again until the logical sequence has been repeated.

The system is arranged to "fail safe"; any fault occur-

ring in the logic circuitry causes all signals to return to red. In addition, a route set up incorrectly by the signalman may not be corrected im-mediately. All signals must first be set to red, and the route set up correctly after a sufficient time-delay to allow the train to stop has been imposed automatically.

The plug-in logic units, employing semiconductors and ferrites, are capable of operating reliably over a wide tem-

perature range.



Simplified demonstration model of the signal-interlocking system to be installed at Henley-on-Thames signal-box.

Applications of

Frequency-Sweep Oscillators

1.-DIRECT TEST AND MEASUREMENT

By R. BROWN

The basic principle of the frequency-sweep oscillator is that its r.f. output, whilst remaining constant in amplitude, is changed in frequency at an a.f. rate. This variation of frequency may be accomplished, in the electrically-simplest units, by a motor-driven tuning capacitor or some other form of mechanical modulation*. In more recent instruments, however, the wideband frequency modulation or sweep is accomplished electrically, typical means being a backbiased semiconductor junction, a reactance valve or a section of ferrite material whose effective permeability is varied by an a.c. passed through a winding. These devices are connected in the frequency-determining circuits of an oscillator and the voltage or current used to vary the frequency of the oscillator also deflects a c.r.t. spot, so forming a line. Points along this line then represent frequencies, rather than times, as they would on the x-trace of a normal c.r.o.

NE of the most time-consuming and boring tasks that have to be carried out in the construction or repairing of electronic equipment is the adjustment and measurement of frequency-response curves. It is here that the frequency-sweep oscillator, wobbulator, or sweep generator, as it is variously called, comes into its own. Its use always brings about a very great saving in time, and in most of its numerous applications the skill required is very much less than would be required were other types of instrument or techniques used.

Perhaps the best known application of this instrument is the alignment of intermediate-frequency amplifiers. The block diagram of apparatus set up for displaying the response curves of such amplifiers and similar equipment is shown in Fig. 1. A timebase is used to sweep the frequency of the oscillator across the passband of the equipment under test. The output from the tested equipment is detected and displayed as y-axis deflection of an oscilloscope. The oscilloscope timebase is synchronized with the sweep of the oscillator, so that distances along the horizontal axis of the display are a function of oscillator frequency. Distances along the vertical axis of the display will, of course, be proportional to the output of the equipment, that is to the gain or response. The trace thus represents curve of the gain/ frequency characteristic of the tested equipment.

Calibration

This displayed response curve is **v**ery informative; but if the aim is accurate alignment some means of calibrating the x and y axes, that is frequency and gain scales, must be included in the instrument. The first necessity is a datum or horizontal line corresponding to zero gain and, therefore, no output from the equipment under test. This datum line can be produced by pulse modulation of the frequency-sweep oscillator, so that it is switched off during each alternative oscilloscope scan. The oscilloscope will

thus display the response curve on one scan, and the datum line on the next scan.

Frequency calibration can be carried out by mixing the output of the frequency-sweep oscillator with the output from a separate marker oscillator: or, alternatively, by connecting an absorption-type wavemeter to the output of the frequency-sweep oscillator. The markers produced by the first method are known as "active" markers, whilst

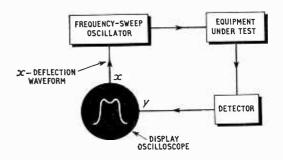


Fig. 1. Typical arrangement of apparatus for displaying amplitude/frequency response curves.

those produced by the second method are described as "passive" The source of markers can be a variable-frequency calibrated oscillator—a signal generator for example—or it can be a crystal oscillator. The output from the frequency-sweep oscillator will beat with the marker oscillator and when their frequencies approach synchrony, this beat will show up on the displayed response curve. If a crystal is used, its frequency can be chosen so that the frequency-sweep signal will beat with the individual harmonics of the crystal and produce a series of markers at fixed intervals.

Active markers would, if produced as described above, be required to pass through the equipment; but some may well occur at frequencies outside the

^{*} See, for instance, Wireless World, Vol. 62, p. 252 (June, 1956).

equipment's passband and thus not visible: they might also be difficult to see on the skirts of the response curve. This defect can be avoided if part of the swept-frequency signal is tapped off and mixed separately with the output from the marker oscillator; the beats so produced can, after passing through a low-pass filter to limit their width, be mixed with the detector output and displayed.

The beats produced by both of these methods of producing active markers do distort the trace to some extent. A better approach is to shape the beat produced by this secondary process into a narrow pulse. This narrow pulse is then used to modulate the intensity of the oscilloscope beam so that the spot is extinguished when a beat occurs. The blank point produced can be made very sharp, and it gives a very distinct marker which does not distort the response curve.

Passive markers are produced, as has been said, by connecting an absorption wavemeter across the output of the frequency-sweep oscillator. The wavemeter will absorb some of the energy in the signal when the signal frequency coincides with the wavemeter frequency, so a dip will appear in the displayed response curve. This type of marker is sometimes difficult to see, particularly on the skirts of the response curve or near the cross-over point of an f.m. demodulator. If the equipment under

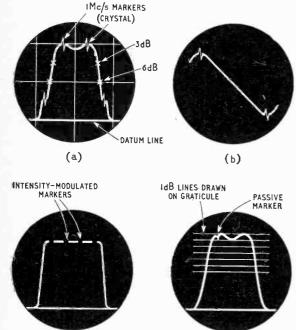


Fig. 2. Typical displays: (a) response curve of bandpass amplifier showing active crystal markers at IMc/s intervals and datum or zero-output line. —6dB and —3dB points are estimated on the display, —6dB being half way (half output) between zero and top of curve. (b) F.m. discriminator showing crystal markers. (c) Wideband amplifier response curve with intensity modulation of c.r.t. beam for markers. (d) Bandpass amplifier curve with passive (absorption wavemeter) marker. Lines drawn at IdB intervals enable amplitude measurements to be made.

(d)

(c)

test includes an efficient limiter, the marker may not appear at all.

Relative amplitudes within the response curve can be roughly estimated from the display. If, however, an attenuator is fitted to the frequency-sweep oscillator the oscilloscope graticule can be calibrated accurately. This can be done in the following manner:—

A horizontal line is first drawn on the graticule at the height of the top of the response curve; the oscillator output is then reduced by a convenient amount, say 1dB, and a second line is drawn at the new position of the top of the response curve. The oscillator output is then reduced in level in further steps of 1dB, a horizontal line being drawn at the height of the top of the response curve at each step. When the oscillator output is restored to its maximum level, the relative levels of the different points on the displayed response curve can be accurately determined by making use of the series of 1dB lines that have been drawn.

Some typical response curves are shown in Fig. 2. The various types of frequency marker are shown, and also two methods of assessing relative levels within the displayed response curve.

In some applications such as equipment alignment on a production line a large number of similar items have to be aligned and checked. A considerable saving in time and skill can be achieved by displaying the response of the equipment under test and a correctly adjusted equipment simultaneously. Fig. 3 shows a suitable arrangement. Two detectors and a double-beam oscilloscope are used: on one beam of the oscilloscope is displayed the response curve of the equipment under test, while on the other beam is displayed the response curve of the standard correctly-adjusted equipment. All the operator has to do is adjust the components in the equipment under test until the two response curves are identical. There is no need then to refer to any frequency or amplitude calibration.

Sources of Error

There is a tendency for the frequency-sweep generator to be used only for the initial alignment of amplifiers, filters etc. and reliance to be placed on well proved point-by-point methods for making the final adjustments and for carrying out precise measurements on the equipment under test. Yet, if reasonable precautions taken, sweep-generator measurements will be found to yield results which are quite as accurate as point-by-point measurements.

Sweep Rate.—One of the most important points over which care should be taken is the rate at which the frequency of the generator is swept¹. It is essential that the sweep rate is slow enough to allow the voltages in all the circuits in the network under test to reach their full amplitude. The circuit time constants are not important when making measurements at one frequency, for there is then ample time for all the circuits to reach their steady-state condition; but if these time constants are not taken into consideration when using sweep-generator techniques serious errors can occur. The effects of having too fast a sweep rate are unfortunately not easily recognizable except in extreme cases, and these cases are not often met in practice.

In the event of the sweep rate being too high

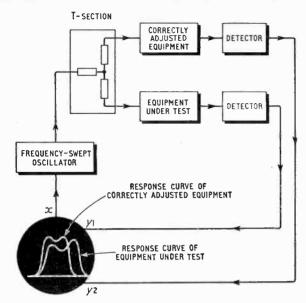


Fig. 3. Arrangement of equipment for use on repetitive work. Double-beam c.r.o. displays, superimposed, both desired (from previously adjusted equipment) curve and that obtained from equipment under test.

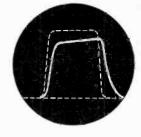
there will not be sufficient time to allow the voltages in the circuit to reach their normal maximum value, the response curve displayed will have a lower amplitude than the actual response curve. Also, even after the frequency of the sweep generator has been swept past the top end of the passband of the network under test there will still be some output from the network as the circuits slowly return to the no-signal condition. These effects produce in addition to a reduced amplitude, an apparent increase in bandwidth, a displacement of the displayed response curve in the direction of the sweep, and an asymmetrical response curve with the trailing edge stretched out more than the leading edge (Fig. 4). In extreme cases a damped oscillation can be produced after the trailing edge of the response curve; but long before this effect becomes apparent the other effects will have produced very serious errors.

There is luckily a very simple method which can be used to determine approximately, for any given circuit, the maximum permissible sweep rate. This is based on the response, to a swept-frequency signal, of a resonant circuit of bandwidth B_{σ} which has an amplitude characteristic approximating to a gaussian error-distribution curve. The relationship between the sweep time $t(\sec)$, the sweep width w(c/s), and the bandwidth B_{σ} (c/s) of such a circuit can be expressed by the following formula:—

 $A = 1 + 0.195 (w/tB_g^2)^2 - \frac{1}{4} \dots (1)$ where A is the ratio of the displayed amplitude to the amplitude that would be measured were point-by-point methods of measurement used. From this it would appear that correct results will only be obtained with point by point measurements; but small errors can be accepted and for most purposes an error of less than 5% is not serious. This allows the simplification of Equation (1):—

 $\mathbf{B}_{g} = \sqrt{(w/t)} \dots (2)$

Fig. 4. Effect of sweep rate too high. Dotted curve is true response, full line shows display with a symmetrical, low-amplitude curve displaced in direction of sweep.



 \mathbf{B}_{ϱ} now gives the minimum bandwidth that can be correctly displayed for any given sweep rate.

These two equations are correct where the rate of change of frequency is linear with time-a condition which holds when the waveform of the voltage used to control the sweep is a sawtooth. In some sweep generators, however, the sweep-control voltage is sinusoidal as it is obtained from the a.c. mains supply. Thus the rate of change of frequency will vary throughout the sweep and, where this is the case, it is necessary to use the maximum sweep rate as the basis for obtaining the minimum bandwidth that can be correctly displayed. A sine wave is steepest at the point where it crosses the zero axis and, at this point, the frequency will be swept at 1.57 times faster than would be the case were a sawtooth waveform used. Hence for a sinusoidal sweep waveform Equation (2) must be changed to:- $B_g = \sqrt{1.57w/t} \dots (3)$

In many cases the shape of the response curve of networks does not conform to a gaussian errordistribution curve, and there does not seem to be any simple means of determining directly with the fastest permissible sweep rate. The most common type of response curve which does not conform to a gaussian error curve is shown in Fig. 5. This has a flat top with very steep sides, and is typical of the response curves of many filters and wideband amplifiers. The critical portions of such a response curve, as far as maximum sweep rate is concerned, are the leading and trailing edges, the width of the flat top being of no importance. One way out of the difficulty is to draw the expected response curve, and then draw the response curve of a resonant circuit (with a gaussian error-distribution curve) which has the same steep side as the response curve of the equipment under test. The sweep rate must then be chosen so that it is slow enough to display correctly the response curve of this equivalent resonant circuit.

In generators using a sinusoidal sweep from the mains supply the duration of the sweep is fixed at 10msec—the time of one half cycle of the mains frequency—and this is the period used in almost all commercial instruments. Alterations in the

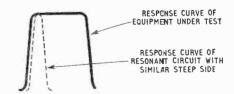


Fig. 5. Determination of maximum permissible sweep speed for circuit with response other than that of gaussian error curve.

sweep width are then achieved by altering the rate at which the frequency is swept. Fig. 6 shows a graph relating sweep width to minimum bandwidth for a generator with a sweep duration of 10msec. As an example of the use of this graph, consider a wideband i.f. amplifier having steep sides and a passband of three-and-a-half megacycles. A sweep width of, say, 5Mc/s would have to be used in order to display completely the skirts of the response curve. The graph shows that for such a sweep width the sides of the response curve will be displayed correctly provided that they are not steeper than the sides of the response curve of a resonant circuit which has a response curve corresponding to gaussian error distribution curve and a bandwidth of 28kc/s.

Harmonic Distortion.—Harmonics of the frequency-swept signal, produced either in the sweep generator itself or by non-linearities in the characteristic of the equipment under test can be a serious source of error. This is particularly so when testing equipment which has a response in which the passband is very wide compared with the centre With a response curve of this type the second and third harmonics of the frequencysweep signal may well be within the passband for part of the sweep. Fig. 7 shows the response curve of an equipment which has a passband extending from 500kc/s to 3.5Mc/s, the full line shows the actual response while the dotted line shows the effects of the presence of the second and third harmonics. From the leading edge of the response curve at 500kc/s to 1.17Mc/s the second and third harmonics, as well as the fundamental, are within the passband of the equipment and the displayed response has an amplitude which is the sum of the three components. At 1.17Mc/s the third harmonic passes outside the passband of the equipment, and the displayed amplitude is then the sum of the second harmonic and the fundamental. At 1.75Mc/s the second harmonic passes outside the passband of the equipment and the true amplitude is displayed. The harmonics will also produce a response on the display at frequencies below 500kc/s, where the fundamental is outside the passband.

Perhaps the most serious type of error encountered as a result of harmonics being present is that which occurs when measurements are made on the response of the high-selectivity trap circuits which are often included in broad-band equipment. These circuits are designed to suppress unwanted signals, often

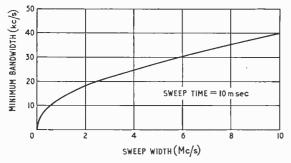
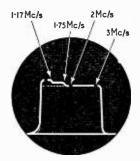


Fig. 6. Relation between sweep width and minimum bandwidth that can be displayed correctly, for a sweep time of l'Omsec.

by as much as 40 to 50dB. With a correctly-adjusted trap the fundamental of the frequency-swept signal will be suppressed by this amount, but if there are any harmonics present which fall within the passband of the main equipment, they will be passed through without any suppression and will be displayed.

Matching.—It is most important that the cable connecting the sweep generator to the equipment under test is correctly matched. The result of any mismatch will be that some of the energy from the sweep generator will be reflected at the input of the equipment under test and standing waves will be set up on the cable. As the frequency is being varied continuously, the number

Fig. 7. Effect of harmonic distortion in generator when harmonics fall within passband of equipment under test



of standing waves in the cable will vary throughout the sweep. This results in the voltage at the input to the equipment under test varying throughout the sweep—if the sweep width is wide enough this voltage will pass through a number of maxima and minima.

The actual errors produced will depend upon the degree of mismatch, the electrical length of the cable and the width of the frequency sweep. The maximum possible error will occur when the sweep width and the electrical length of the cable are such that the voltage at the equipment under test varies at least from one voltage maximum to the next voltage minimum.

Oscillator-output Variation.—Even with the most careful work, it is practically impossible to build a frequency-sweep oscillator in which the output level remains constant throughout the sweep. With any of the methods commonly used to sweep the frequency—reactance valve or ferrite modulator, motor-driven tuning, etc.—the sweep voltage has some effect on the oscillator output. 0.25 to 0.5dB is a common variation and the output change can be even greater. This, however, can be reduced considerably by including in the instrument some form of automatic level control. One way of doing this is to connect a detector across the output of the swept oscillator. The detector output, which will be proportional to the sweeposcillator output, is used to control the gain of one of the amplifier valves in the instrument, and so tends to reduce the variations in oscillator output. With such an automatic level control in circuit, the variations in oscillator output can be reduced to something like ± 0.1 dB.

Applications

The frequency-sweep oscillator has a multitude of applications additional to the direct display of

the amplitude/frequency curve. Much greater accuracy of amplitude/frequency alignment, for instance, can be achieved if, instead of displaying the amplitude/frequency characteristic, the first derivative of the amplitude/frequency is displayed; or the difference between the input and output of the equipment under test, instead of simply the output, can be displayed. These two applications, together with several others, will be described in later parts of this article.

REFERENCES

- 1. H. Lucius. The Polyskop., Rhode und Schwarz-Mitteilungen. Vol. 10 (1958), p. 145 and Hor. Gunner, Response of Linear Resonance Systems to Excitation of a Frequency Varying Linearly with Time. J. App. Phys. Vol., 19 (1948), p. 242.
- 2. D. G. Haley. 20Mc/s Sweep Generator Type TF 1099. Marconi Instrumentation, Vol. 6 (1958), p. 166.

(To be continued)

Electronic Nerve Cell

FOUR-TRANSISTOR CIRCUIT ANALOGUE

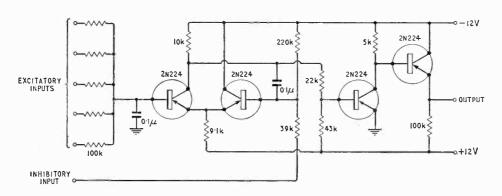
By MICHAEL LORANT

OCIENTISTS of the Bell Telephone Laboratories in the United States have recently developed a new and simple electronic circuit that simulates some functions of the individual biological nerve cell, or neuron. Numbers of these artificial cells are being combined into experimental networks that are roughly analogous to the nerve systems of the eye or ear.

The main function of the nerve cell which has been simulated by this circuit is the transmission of electrical pulses in response to those stimuli that meet certain conditions. The neuron circuit fires electrical pulses of standard amplitude and duration, just as a biological cell usually does. If the circuit is driven by a constant stimulus trains of pulses are emitted, simulating receptor cells as in the eye or ear. A higher intensity of excitation increases the frequency of pulsing. When the neuron circuit is excited continuously the frequency of the pulses can be made to decrease with time, exhibiting accommodation like a living nerve cell. Input excitation must, as in a biological cell, surpass a threshold value, and the circuit will integrate two or more input pulses below the threshold value to cause firing. A particular input connection can also, while energized, inhibit firing of the neuron circuit by other inputs. Similarly, immediately after firing, the electronic neuron's threshold rises to a very large value and for a few milliseconds no input signal can fire the neuron circuit again.

The circuit includes four transistors, thirteen resistors, and two capacitors. The pulse length it delivers, about six milliseconds, is considerably longer than that of a biological nerve cell, but can be shortened if desired. The circuit has an integrating time constant of two milliseconds and a refractory time constant of about ten milliseconds, approximating the time constants of the biological neuron. Because the electronic inputs and outputs are compatible, the circuits can be assembled into chains and networks.

Electronic neurons can be combined with photoresistive cells to simulate simple functions of nerves in the retina. Some receptors, known as "on" receptors, fire only when the light intensity they receive is increasing; "off" receptors fire only when the light is decreasing; and "during" receptors fire only while they receive a steady light. Flicker-fusion phenomena have also been produced. In the human eye, these can cause a sequence of flashes to be seen as continuous illumination; this property of vision is exploited in motion pictures and television. Mutual inhibition of cells in an array has also been demonstrated experimentally. Some animals have been observed to possess this arrangement, in which a cell receiving a greater light intensity inhibits the firing of nearby cells that receive less light. This results in local sharpening of image boundary detail.



Circuit diagram of electronic nerve cell analogue developed at Bell Telephone Laboratories.

WORLD OF WIRELESS

R.I.C. Backs 405 Lines

THE Radio Industry Council, which speaks for the set-making industry, has come out strongly against a change to 625-line television standards in this country in its representations to the Pilkington Committee, which have now been made public. The difficulties of planning receiver production over the next 15 or 20 years, when the demand for v.h.f. and u.h.f. sets of either or both 405- and 625-line standards would fluctuate unpredictably, are emphasized. It is pointed out that new dual-standard sets with v.h.f. and u.h.f. to cover the transition period would cost from £15 to £20 more than at present, and that the 405-line components would ultimately become redundant. Such sets would have no export value.

The advantage of 405 lines in allowing in the available bandwidth at least one more alternative programme than would be possible with a 625-line standard* is underlined and the Council concludes that "... because it would appear that if a change were made to 625-line standards a period of 15/20 years would be required to give National coverage to more than three programmes, during which the public would suffer confusion and additional cost, the Council can do no other than recommend the maintenance of 405-line standards in Bands I and III and their extension into Bands IV and V."

The Council would like to see the introduction of a colour TV service, but supports the T.A.C. report in saying that this should be deferred until the question of line standards is settled. It would also welcome an extension of sound broadcasting to cater for local interests, and the introduction of stereo sound broadcasting provided that this can be transmitted over single radio channels.

*See Wireless World, July 1960, pages 322 and 313

Westward TV

FULL-POWER test transmissions will begin from the I.T.A. Caradon Hill station near Liskeard, Cornwall, on February 1st. They will consist primarily of Test Card C and will begin at 10 a.m. daily except Sundays. The station will radiate vertically polarized signals in Channel 12.

Caradon Hill, which will have a vision e.r.p. varying from 10kW to 200kW according to direction, is the first U.K. station to operate in this channel. The actual carrier frequencies will be 209.74325Mc/s (vision) and 206.23Mc/s (sound).

It is planned to bring the station into service toward the end of April. The programme contractors for this station and the sister station being built at Stockland Hill, near Axminster, Devon, are Westward Television Ltd.

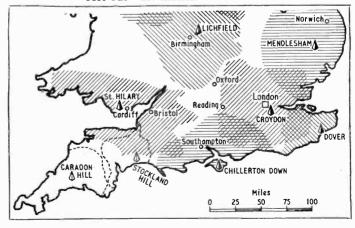
Research Council

THE appointment of three new members of the Council for Scientific and Industrial Research gives an opportunity to publish a list of the present members of the council which was set up in November, 1956, under the "Department of Scientific and Industrial Research Act" to be in executive charge of the D.S.I.R. The newly appointed members are Professor B. Bleaney, F.R.S., Professor of Experimental Philosophy at the University of Oxford since 1957 prior to which he was for ten years Fellow and lecturer in physics at St. John's College, Oxford; Dr. J. W. Cook, F.R.S., the research chemist who has been vice-chancellor of the University of Exeter since 1955; and Frank Cousins, general secretary of the Transport and General Workers Union.

The present constitution of the Research Council, of which Sir Harry Jephcott is chairman and Sir Harry Melville secretary is:—Prof. C. E. H. Bawn, Prof. B. Bleaney, Prof. C. F. Carter, Dr. J. W. Cook, F. Cousins, Sir Walter Drummond, Sir Willis Jackson, Vice-Admiral Sir Frank Mason, Sir Harold Roxbee Cox, Dr. C. J. Smithells and L. T. Wright.

Licensing Anomalies

A CLAUSE in the licence granted to operators of relay exchanges makes it obligatory for them to make a return to the Post Office of particulars of the broadcast receiving licence held by each subscriber. This, they feel, is unreasonable as no such demand is made upon the ordinary radio retailer when supplying a sound or television receiver irrespective as to whether the set is purchased outright, is on hire purchase or rented. At the annual luncheon of the Relay Services Association, at which Miss Mervyn Pike the Assistant P.M.G. was a guest, the chairman, J. W. Kinsman, asked the Post Office to "sort out" the matter.



Estimated service areas of the two transmitters to serve S.W. England are shown dotted on this map, giving the service areas of existing I.T.A. stations in Southern England and Wales.

Hirst Research Centre

THE reorganization of the General Electric Co. Ltd. has now extended to the Wembley Research Laboratories which will in future be known as the Hirst Research Centre as a tribute to the memory of the founder of G.E.C. A number of research units will be formed. The first, dealing with fundamental research, will be known as the Central Research Laboratories and the other groups will have a call on its advice and services. The second will be the Telecommunications and Engineering Research Laboratories and later the five operating groups of G.E.C. (Domestic, Installation, Lighting and Heating, Osram, and Radio and Television) will have the opportunity of setting up their own research units, thus securing a closer integration of applied research and technical development with production and sales.

O. W. Humphreys, C.B.E., continues as Director of Research, V. J. Francis will be deputy director in charge of central Research and R. J. Clayton, O.B.E., deputy director in charge of Telecommunications

and Engineering.

Technical Education

BETTER educational opportunities for technicians are foreshadowed in a Government White Paper (Cmnd 1254) which the Minister of Education has described as "a charter for technicians." The White Paper sees the last years of school and the first years of work as a continuous period of co-ordinated education. It is planned to "broaden" the courses in technical colleges by including more mathematics, more scientific principles and more English.

It was recently stated by the Minister of Labour that the proportion of technicians to other employees was higher in the electrical and electronics industry

(11.6%) than in any other.

Phys. Soc. Prize Winners

EACH year a competition to encourage craftsmanship and draughtsmanship in the scientific instrument industry is held in connection with the Physical Society Exhibition. John S. Palmer (Marconi's W/T) has won the Silvanus P. Thompson prize and the first prize in the senior section for scientific instruments and components with his reset motor assembly. Other prize-winners include:— V. S. Marcham (Cambridge Insts.), reflecting electro-

static voltmeter

R. Croucher (Mullard), vernier measuring microscope Peter Shrives (Hilger & Watts), measuring microscope workstage unit

Carrier (Elliot Bros.) rotary standing-wave indicator Allan E. Pembroke (Mullard) impedance for 3-cm wave-

guide Peter J. Perry (R.R.E.) simple oscilloscope
John Cross (Marconi's W/T) blanking and sync. mixer
John G. Wray (N.P.L.) transistor audio oscillator
Jack L. De'ath (Marconi's W/T) translator
William G. Payne (Hilger & Watts) pre-amplifier
Stephen S. Martin (Hilger & Watts) signal generator.

"Beam Indexing Tubes".—On page 7 of the first part of this article in the January issue it is regretted that a line of type was dropped. The sentence starts on line 7 and should read "This idea is based on the fact that whilst the phase of the chrominance signal is proportional to hue, the amplitude is proportional to saturation.'

R.I.C. Appointments.—J. W. Ridgeway, O.B.E., commercial director of A.E.I. (Woolwich), has been elected chairman of the Radio Industry Council in succession to E. E. Rosen (chairman of Ultra Electric Holdings). Mr. Ridgeway was chairman of the Council from 1948 to 1952 and has also served for some years as chairman of the British Radio Valve Manufacturers' Association (B.V.A.). The new vice-chairman in succession to H. V. Slade (Garrard Engineering) is A. L. Sutherland (director of Philips Electrical) who is also chairman of the British Radio Equipment Manufacturers' Association. R. Kelf-Cohen, C.B., acting-director of the Council since the death of Sir Raymund Hart last year, has been appointed director and secretary.

Components Show.—Over 240 manufacturers have already booked space at the Components Show which will be held for the first time at Olympia from May 30th to June 2nd. It is being organized on behalf of the Radio and Electronic Component Manufacturers' Federation by Industrial Exhibitions Ltd.

International Instruments Show.—B & K Laboratories are once again organizing an international instruments show in which 50 exhibitors will participate. It will be held at their premises in Park Lane, London, W.1, from June 19th to 23rd.

TV Translators.—An experiment in the use of a very low-power translator to improve the television service in areas of unsatisfactory reception is being conducted by the B.B.C. in Hastings. The translator, of a new type developed by B.B.C. engineers, picks up the Crystal Palace Channel 1 transmissions and re-radiates them with horizontal polarization in Channel 4. Higherpowered equipment is being used at the new Sheffield station which re-radiates the Holme Moss Channel 2 transmissions in Channel 1 using horizontal polarization.

Television Centre.—The second of the large studios (No. 4) at the B.B.C. Television Centre in West London was brought into use on January 8th. It is equipped with E.M.I. cameras which, like the Marconi cameras in Studio 3, employ the English Electric 4½in image orthicon tube.

Space Electronics.-Decca Radar, Ltd., have formed a space electronics group to inaugurate the company's research and development effort in this field. group will be set up in new laboratories at Somerton Airport, Cowes, Isle of Wight.

Licence Figures.—The November 30th figure for combined television-sound licences in the U.K. was 11,027,821. The month's increase was 64,954. Sound-only licences totalled 4,147,310 including 461,726 for car radio sets. The figures for West Germany (including West Berlin) on December 1st were 4,497,936 television sets and 15,854,319 sound radio receivers. Sweden reached her millionth television licence in the middle of December.

Computor Memories.—The Information Systems Branch of the U.S. Navy is holding a symposium on large-capacity memory techniques for computing systems in Washington, next May. Further details and a preliminary programme are obtainable from Miss J. Leno, Code 430A, Office of Naval Research, Washington 25, D.C.

Electronic Digital Computers.—A course of six lectures on the application of electronic digital computers to control problems will be given at the Norwood Technical College, Knight's Hill, London, S.E.27, on Tuesday evenings, commencing Febrary 14th (fee 10s).

Personalities

Dr. Lloyd V. Berkner, the new president of the Institute of Radio Engineers, is immediate past president of the International Scientific Radio Union. After graduation in 1927, Dr. Berkner, who is 56, joined the first Byrd expedition to the Antarctic (1928/30) and then served for three years on the staff of the National Bureau of Standards. From 1933 to 1941 he was in the department of terrestrial magnetism of the Carnegie Institution of Washington. In 1941 he headed the radar section of the Bureau of Aeronautics. After holding other Government appointments he became in 1951 president of Associated Universities Inc., New York, an educational institution operating a number of research establishments including the National Radio Astronomy Observatory. A few months ago Dr. Berkner was elected president of the Graduate Research Centre, Dallas.

A. G. Wray, M.A., A.M.Brit.I.R.E., who has been chief of Marconi Instruments' advanced development group since 1956, is a ppointed deputy chief engineer. A graduate of Emmanuel College, Cambridge, he joined the company in 1944 and in 1952 became company physicist. For the past four years he has been responsible for the design and development of multi-channel microwave test equipment and atomic power instrumentation. Mr. Wray has also been a joint editor of the company's technical house



A. G. Wray.

iournal, Marconi Instrumentation, since 1952.

Marconi Instruments have announced three other engineering appointments. R. L. Gilbert, Ph.D., M.A., who joined the company in 1958 after three years as a geophysicist in the Dominion Observatory, Ottawa, becomes advanced product engineering manager. A. Haviland and D. R. Willis, A.M.Brit.I.R.E., have been appointed Proprietary Engineering Managers. Mr. Haviland has been with the organization since 1931. In 1943 he was made chief of the development test section. Mr. Willis, who has been with the organization 21 years, was for part of the war responsible for the engineering and production of radar test equipment.

N. Elson, technical director of Cossor Communications Co. which he joined a few months ago, has been appointed general manager in succession to K. P. Wood, B.Sc., A.M.I.E.E., who has resigned. Mr. Elson was chief engineer of the instrument division of Racal prior to joining Cossor. Other appointments to the boards of Cossor companies are B. C. Scott (Cossor Radar & Electronics Ltd. and Cossor Instruments Ltd.) and J. S. Gilks (Cossor Communications Co. Ltd.), Lea Bridge Cabinet Works Ltd., and Best Products Ltd.)

N. L. Lupton, M.A., A.F.R.Ae.S., is the new contracts manager of Plessey's Electronics and Equipment Group which embraces the domestic equipment, electronics, and telecommunications divisions at Ilford and the subsidiary Hagan Controls Ltd. In 1941 he joined the Sperry Gyroscope Company as a service engineer and since 1958 has been with Microcell Ltd.

L. Gosland, B.Sc.(Eng.), M.I.E.E., research manager of the British Electrical and Allied Industries Research Association (E.R.A.) has also been appointed to the post of deputy director. He joined the Association in 1925. Mr. Gosland is chairman of the Commission Mixte Internationale pour la Protection des Lignes de Telecommunications et des Canalisations Souterraines (C.M.I.) and also of the C.I.G.R.E.* study committee on radio and telephone interference. The appointment of two assistant directors of the E.R.A. is also announced; they are C. G. Garton, M.I.E.E., F.Inst.P., who is head of the Materials Department, and E. W. Golding, O.B.E., M.Sc.Tech., M.I.E.E., head of the Rural Electrification Department, and also overseas liaison officer. They will each continue in their present positions. Mr. Garton, who joined the E.R.A. in 1937 after four years with the All-Union Electrotechnical Institute, Moscow, is this year's chairman of the Measurement and Control Section of the I.E.E. Mr. Golding joined the E.R.A. in 1945 prior to which he was senior lecturer in electrical engineering at Nottingham University.

* Conférence Internationale des Grands Réseaux Electriques.

J. A. Mason, C.B.E., M.M., M.I.E.E., C.G.I.A., production director of Automatic Telephone & Electric Co. since 1950, has been appointed deputy managing director. He joined the company as a draughtsman in 1911. After military service in the First World War he went into the company's electrical engineering department where he subsequently became assistant chief engineer. Mr. Mason, who is 63, is also director of the associate company British Telecommunications Research Ltd. He is succeeded as production director by F. O. Morrell, B.Sc., M.I.E.E., who has been director (engineering) since 1956.

Barry Rogel, B.Sc.(Eng.), A.M.I.E.E., who led the microwave design team of Wayne Kerr Laboratories, has gone to America to become managing director of a recently formed subsidiary of Rosemount Engineering Company, of Minneapolis. He will, however, act as a consultant to Wayne Kerr and as such joins Dr. A. L. Cullen, Professor of Electrical Engineering at the University of Sheffield, and Dr. V. S. Griffiths, reader in spectroscopy at the Battersea College of Technology.

Anthony S. Pudner, M.B.E., A.M.I.E.E., A.M.Brit. I.R.E., has been appointed an additional assistant engineer-in-chief by Cable & Wireless. He joined the company in 1934 at the age of 17. Four years later he went to the company's Bermuda station as assistant engineer. He went to Korea in 1950 to be assistant engineer in charge of the company's field wireless unit. Since 1958 he has been area engineer, West Indies.

L. A. Sawtell, Comp.Brit.I.R.E., since 1945 manager of the valve division of Mullard's, which he joined in 1929, has retired. Mr. Sawtell, who is a past chairman of the Radio Industries Club, has been over 38 years in the radio industry.

George H. Russell, Assoc.Brit.I.R.E., a former senior development engineer with Bush Radio who has been with Arks Publicity for several years, has joined Taylor Advertising Ltd. as an associate director. Mr. Russell, who has contributed a number of articles to Wireless World, handled the publicity for several radio and electronics companies whilst with Arks.

Victor Thomas, press officer for Philips Electrical Ltd. since 1952, has taken up an appointment with N. V. Philips Gloeilampenfabrieken, Eindhoven. Among other duties he will be concerned with the editing of the company's international house magazine *The Announcer*, which is printed in English. He has been with Philips since 1948.

S. E. Allchurch, O.B.E., secretary of the British Radio Equipment Manufacturers' Association since 1946, has been appointed to the newly created post of director of the Association. For the time being he will combine the duties of director and secretary. Before joining B.R.E.M.A. he was assistant director of a department in the Ministry of Aircraft Production concerned with the fitting of radar and communications equipment to Service aircraft.

In announcing in our last issue B. M. Lee's appointment as manager of Belling and Lee's industrial group it should have been made clear that he is responsible to, but has not actually joined, the executive board.

OUR AUTHORS

L. Po'lack, whose paper on active satellites for world-wide communications presented at the London meeting of U.R.S.I. we reproduce in this issue, has been with I.T.T. Laboratories, New Jersey, since 1943. Mr. Pollack, who is 40, is now project manager of space communication systems and communication systems for anti-submarine warfare.

R. Brown, the first part of whose article on frequency sweep oscillators begins on p. 57, recently joined Leland Instruments where he is responsible for Government contracts and technical liaison with Government departments. Immediately prior to joining Leland he was for four years with Marconi Instruments. After completing his National Service in 1950 he spent five years as a marine radio officer.

OBITUARY

Sir Godfrey Ince, G.C.B., K.B.E., chairman of Cable and Wireless Ltd. and its associated companies since 1956, died on December 20th. He was 69. Sir Godfrey had an outstanding career in the Civil Service from which he retired in 1956. He was Director General of Manpower from 1941 to 1944 when he became permanent secretary to the Ministry of Labour.

W. R. Metca'fe (G3DQ), president of the Radio Society of Great Britain for 1960, died on Christmas Day. He had been a member of the Council since 1955.

NEW YEAR HONOURS

Among the recipients of Knighthoods in the New Year Honours List are the following:—

Gerald C. Beadle, C.B.E., Director, Television Broadcasting, B.B.C.;

Cecil Dannatt, O.B.E., M.C., D.Sc., M.I.E.E., Vice-chairman, Associated Electrical Industries, Ltd., and also a director of a number of companies in the A.E.I. Group;

Edward R. Lewis, chairman, Decca Navigator Com-

pany and Decca Radar Ltd.; and

Alfred C. B. Lovell, O.B.E., F.R.S., Professor of Radio Astronomy, University of Manchester and director of the Nuffield Radio Astronomy Laboratories. Professor Lovell is a member of the National Committee on Space Research and is chairman of the U.R.S.I. commission on radio astronomy.

W. H. Stephens, Director-General of Ballistic Missiles, Ministry of Aviation, is appointed a Companion of the Order of the Bath (C.B.). He was head of the Guided Weapons Department, R.A.E., Farnborough, where he later became deputy director (equipment).

Among those appointed Commanders of the Order of the British Empire (C.B.E.) are: F. E. McGinnety, M.Sc., M.I.E.E., Director General of Inspection in the

Ministry of Aviation, who was at the Signals Research and Development Establishment of the Ministry of Supply from 1929 to 1954; J. R. Pheazey, vice-chairman and joint general manager of Standard Telephones and Cables, who has just completed 50 years with the company and is also a director of Kolster Brandes; and A. J. Young, B.Sc.(Eng.), M.I.E.E., managing director of the English Electric Valve Company.

Newly appointed Officers of the Order of the British Empire (O.B.E.) include: H. W. Baker, Superintendent Engineer, Television, London Studios, B.B.C.; S. J. Giffen, senior assistant telecommunications controller, Northern Ireland, G.P.O.; and C. W. Sowton, assistant staff engineer, G.P.O., who is secretary of the technical sub-committee of the Television Advisory Committee.

Among the new M.B.E.s are: R. B. Dickinson, executive engineer, G.P.O.; F. J. G. Haines, engineer-incharge (sound), Cardiff, B.B.C.; J. F. Lucas, principal station radio officer, Government Communications Headquarters; J. W. Murray, chief engineer, Nigerian Broadcasting Corporation; and L. S. Pinder, chief engineer, Nuffield Talking Book Library for the Blind, who played a major part in the development of the tape-reproducer for the blind.

Recipients of the British Empire Medal include:— O. C. Baldock, radio operator, Government Communications Headquarters, Foreign Office; and W. F. Young, radio technician, Royal Air Force, North Weald.



E. R. Lewis (Knighthood)



A. C. B. Lovell (Knighthood)



A. J. Young (C.B.E.)



C. W. Sowton (O.B.E.)



L. S. Pinder (M.B.E.)

WIRELESS WORLD, FEBRUARY 1961

News from Industry

G.P.C. Record Year.—The Gas Purification and Chemical Co. announce a group profit before taxation of £811,034. This is over £300,000 above the previous year's figure and the highest in the history of the group, which includes A.B. Metal Products, B. & R. Relays, Grundig (Great Britain), E. G. Irwin and Partners, Greencoat Electronics (formerly Staar Electronics) and Wolsey Electronics. Since the a.g.m. the chairman, Vice-Admiral Sir Charles Hughes Hallett, and a director, W. J. Arris, have resigned.

Radio Rentals announce a group trading profit for the year ended last August of £2.3M after allowing £3.4M for depreciation. Taxation absorbed a further £728,000 leaving a net profit of £1,573,987 compared with £1,098,616 the previous year.

Marconi Instruments are to manufacture in this country transistor electronic counters to the design of Computer-Measurements Company, of Sylmar, Cal. The 16-year agreement under which M.I. has world selling rights outside North America and Japan, also provides for the exchange of engineering information.

Blue Spot.—The agreement with A. Prince Industrial Products Ltd. for the marketing in this country of Blue Spot sound and television receivers has been terminated by Blaupunkt Werke G.m.b.H. The sale and service of Blue Spot receivers will now be handled by Bosch Ltd., 205/207 Great Portland Street, London, W.1.

U.K. Agents.—Among the eight "exclusive foreign representatives" appointed by Stoddart Aircraft Radio Co., Inc., of Hollywood, Cal., is Aveley Electric Ltd., of South Ockenden, Essex, for England.

British-made Tektronix 'Scopes.—Livingston Laboratories announce that two types of Tektronix oscilloscopes (515A and 545A) are now being made in Guernsey, Channel Islands, and are therefore duty-free under the Commonwealth Preference regulations.

Mullard's component division has been sub-divided, under its divisional head, A. F. T. Marner, into four commercial product groups. These groups, and the managers, are:—Permanent Magnets (B. C. Foreman); Ferrites (W. A. Everden); Computers (K. R. Patrick) and Radio & Television (W. K. Bailiff).

Furzehill Laboratories Ltd., of 57 Clarendon Road, Watford, Herts., have taken over the production, sales and service of the range of stroboscopes previously manufactured by Watford Instruments under the trade name of "Strobolyser." Paul D. Tyers will continue to be associated with the design of the "Strobolysers."

M.F. beacon/telegraph transmitters have been supplied (in duplicate) by the International Marine Radio Company for each of three new ocean weather ships.

United Mercantile Company Ltd., U.K. distributors of Zenith receivers, have moved to Sovereign House, 13-14 Queen Street, London, W.1 (Tel.: Grosvenor 4901).

Magnavox have opened a service department at 20/22 Corsica Street, London, N.5 (Tel.: Canonbury 5041).

Texas Instruments Ltd. have moved from Dallas Road to Manton Lane, Bedford (Tel.: Bedford 67466).

Ultra-Miles Link.—Ultra Electronics Ltd. have purchased a one-third share in Miles Electronics Ltd. A. V. Edwards and L. R. Crawford, Ultra directors, are joining the board of Miles Electronics. The two companies jointly designed and manufactured the aircraft and radar simulator for the de Havilland Sea Vixen and are now developing similar equipment for the Blackburn Buccaneer.

Derritron.—Three more companies, making a total of 10, have joined the Derritron group which was formed in January, 1960, under the chairmanship of V. G. P. Weake. The newcomers are Beulah Electronics Ltd., Direct TV Windings Ltd., and Direct TV Replacements Ltd. Alfred Rose, who previously headed these companies, will be managing director.

British Electronic Industries Ltd., is the name of the company formed to acquire the shares of Pye Ltd. and E. K. Cole Ltd. The chairman of the company is C. O. Stanley, chairman and managing director of Pye, with Eric Cole as deputy chairman.

Wo'sey Electronics have recently entered the closed-circuit television system field. The equipment operates on either a video or r.f. camera output, and in the case of a video output will employ an r.f. modulator to enable standard receivers to be used. A system has been installed at Goodwood Racecourse.

Air Navigation Equipment.—Orders worth over £650,000 have been placed by the Ministry of Aviation with Marconi's for the supply of Doppler navigators and automatic direction finders. The equipment, which includes ancillary gear and spares, is for use in Argosy C. Mk. 1 aircraft of R.A.F. Transport Command.

Telecommunications Test Equipment.—Contracts worth £100,000 have been awarded to Marconi Instruments Ltd. by S.H.A.P.E. for test gear for use on the "Ace High" radar project. It comprises white noise test sets, signal generators, and universal bridges.

EXPORTS

Television transmitting equipment for Mexico and Venezuela has been ordered from Marconi's. The Venezuelan equipment comprises three vision and three sound transmitters and the Mexican eleven Mk. IV camera channels, with associated equipment.

H'gh-altitude u.h.f. airborne emergency transmitterreceivers to the value of £50,000 are to be supplied by W. S. Electronics to the Danish Government. A fullytransistorized power supply and extremely light weight are features of the equipment. It is intended to provide emergency contact between pilot and ground in the event of aircraft electrical-system failure.

Decca weather radar is being installed at five airports in Western Germany. Equipments are nearly complete at Frankfurt and Hamburg, and will, in addition, be installed at Hanover, Munich and Schleswig.

High-power radio communication equipment has been ordered from Marconi's by the British Government on behalf of the Pakistan Posts and Telegraphs Department. The equipment, consisting of two 30-kW h.f. i.s.b. transmitters, their drive units, and five telegraph h.f. receivers, is to be installed near Karachi.

TRANSISTOR SIGNAL GENERATOR

DESIGN COVERING 100kc/s TO 25Mc/s

By C. BAYLEY

ANY advantages are gained from the use of transistors, particularly in test equipment, where the major points are that it can be small, portable and independent of mains supplies, although a mains power unit, simpler than the conventional valve supply, can be used. Lack of dependence on mains, small size and low weight are a great benefit to the field service engineer. Isolation from the mains improves performance as far as both hum and interference are concerned and is also an advantage when working on "live" equipment. Waste power dissipation is very low: the economy in running such equipment is obvious and deterioration of components by heat is reduced to the minimum. Also the equipment is ready for use immediately after switching on—a wait whilst temperatures and thus frequency become stable is not necessary. The radiation from oscillator circuits is reduced considerably and therefore screening precautions might not be so severe.

The signal generator is one of the most commonly used pieces of test equipment and it is one in which the benefits accruing from the use of transistors are most marked. It was thus decided to design a transistor signal generator.

Choice of Basic Circuit

There are many circuits for transistor oscillators, so it would be as well to consider carefully the factors affecting their use in signal generators.

Firstly, transistors are current-operated devices having low impedances, thus matching is more critical than in a valve circuit where the valve is often regarded as having such a high impedance that its effect can be ignored. Most h.f. oscillators use an L-C tuned circuit whose dynamic impedance is high, usually of the order of a fraction of a megohm. Thus a low-impedance transistor, although capable of producing large currents at low voltages, could be so mismatched that it could not drive sufficient current into some tuned circuits to keep them oscillating (Fig. 1 (a)). Improvement of the matching of transistor and tuned circuit can be achieved by reducing the L-C ratio or by tapping the coil, as in Fig. 1 (b).

In the first case, though, the tuning capacitor becomes inconveniently large—too large for a standard variable type to be used—and in the second case the circuit impedance varies too widely to enable a good match to be achieved over the tuning range of the capacitor. The dependence of circuit impedance on tuning capacity (and therefore frequency) is clear from an examination of the expression for impedance at points A and B in Fig. 1 (b): $Z=(L/r-(1/C)+\omega^2L_2$. The approximate formula for the dynamic impedance of the circuit in Fig. 1 (a)

is Z=L/Cr, i.e., there is no direct dependence on frequency. Thus version (b), although convenient from the point of view of tuning capacitance, has to be limited in frequency range.

Beat Oscillator Techniques

The use of two oscillators whose frequencies beat together to produce the desired output has advantages for lower radio, supersonic and higher audio frequencies. For higher radio frequencies a straight oscillator is preferable; also a lower ratio of maximum to minimum frequency is acceptable, thus the matching problem can be successfully solved by the limiting of the frequency swing.

In the conventional b.f.o. the fixed and variable-frequency oscillators usually operate at frequencies

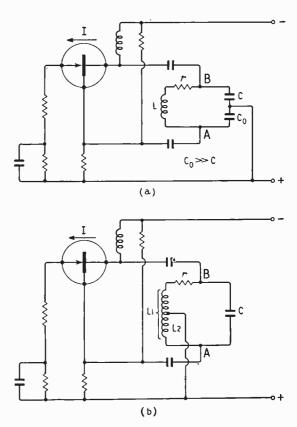


Fig. 1. Two oscillator circuits. In (a) the current I may be insufficient to maintain oscillation, but in (b) I is three or four times greater when $L_1=4L_2$.

WIRELESS WORLD, FEBRUARY 1961

five to ten times those of the beat. This makes easy the filtering out of the unwanted frequencies after detection of the beat and would also satisfy the requirement that the frequency range should remain small. However, this would, for our pur-poses, demand the beating of frequencies above a reasonable maximum figure for f_{α} , the alpha cut-off

Generally the best solution seems to be to design a b.f.o. for the lower band of frequencies—say 50 to 500kc/s—and above that to use a straight oscillator. For the higher frequencies the desired lower L/C ratio can be obtained conveniently by using the same tuning capacitor. The best choice of b.f.o. frequencies seems to be rather close to the beat frequency, e.g., for an output at 500kc/s the fixedfrequency oscillator (f_1) could be at 1,200kc/s and the variable (f_2) at 700kc/s. As the top limit of frequency f is to be 25Mc/s (for short-wave band coverage) it might be thought that it would be possible to use higher beating frequencies, but this would demand that both oscillators use transistors with high f_{α} . If, of course, short-wave coverage is not required then this section could be dropped and transistors of lower f_{α} used. Table 1 lists some high alpha-cut-off transistors.

Naturally the use of low beating frequencies makes their filtering from the output more difficult, but this can be achieved satisfactorily by the proper design of low-pass filters. Unwanted components could occur on some ranges but in practice these are quite

harmless.

Further important considerations when choosing an oscillator circuit are good frequency and amplitude stability. To achieve both these ends care must be taken with biasing and stability measures. Looking at the circuit of Fig. 2 it will be seen that the base-biasing resistors, R₁ and R₂ are of much higher values than are commonly used*. High values for these resistors are necessary to prevent excessive damping of the tuned circuit. The collector-toemitter potential should be chosen as high as possible to reduce internal capacitance and maintain collector current at a low value. This reduces internal power

* See: The Junction Transistor and its Applications, by E. Wolfendale, pp. 123-135

dissipation and, hence, avoids effects due to a rise in temperature. Amplitude modulation is not applied directly to the oscillator because here it can cause frequency modulation.

Some slight modifications from the Colpitts valve oscillator circuit have to be made: for instance, the base-emitter coupling capacitor C_1 has to be several times larger than the collector capacitor, C2. This is understandable as C₁ has to pass a large current into the tuned circuit whilst C2 is in a position where the impedance is much higher.

The oscillator output is taken from the tap on the emitter resistor R₃ R₄. Provided that R₃ is high in relation to the impedance at the tap the frequency of oscillation is not affected by changing the load at the tap. However the output is reduced to about 30 to 50mV and an amplifying stage is essential to

obtain sufficient input to the attenuator.

The amplifier is a conventional common-base circuit and its output is taken from the step-down transformer to the low-pass filter which matches the 75- Ω attenuator. This attenuator is arranged to give six 20-dB steps of attenuation and "fine" continuous variation of the output over a 20-dB range is obtained by variable negative feedback to the base of the amplifier stage.

If short-wave operation is desired the amplifier transistor would, of course, have to be of the high alpha-cut-off variety. A type with an f_{α} no lower than 100Mc/s would be suitable. Alternatively the output could be taken directly from the tap on the oscillator emitter resistor but this would preclude the use of modulation, and, of course, result in a much lower maximum output.

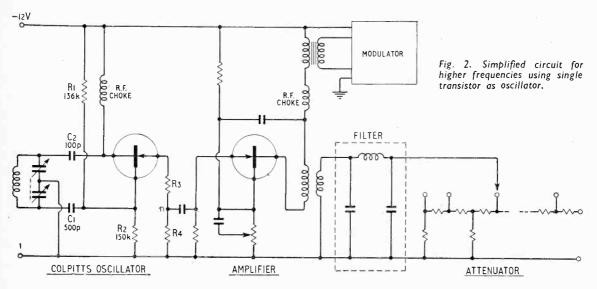
Modulation

Three methods of applying modulation to the

amplifier were considered:

1. In a Class-C amplifier high-level modulation can be applied in the common-base or common-emitter circuits by varying the collector supply. This is similar to the Heising method of modulating a valve amplifier.

2. Low-level modulation can be achieved by placing the source in the emitter-base circuit.



WIRELESS WORLD, FEBRUARY 1961

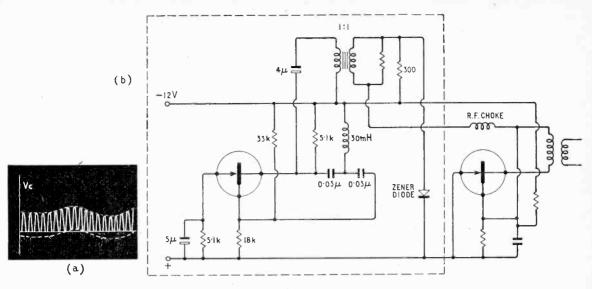


Fig. 3(a). Result of applying modulation by chosen method. Note "clipping" of sine wave. (b) shows simple lkc/s oscillator and connections to amplifier stage.

3. By adjusting the bias and r.f. drive voltage the modulating current can be made, in an arrangement similar to that described in (2), to change the input impedance of the stage. This is analogous to square-law modulation of Class-B valve circuit.

In our case, deep modulation is not required—30% is normal for a signal generator—and the amplifier

TABLE I

Makers	Type	f_{α} (Mc/s)	Description
Associated Transistors	AP11	30	Germanium alloy p-n-p diffused base
Mullard	OC 170	70	Germanium alloy p-n-p diffused (graded) base
Newmarket	V15/20R	30	Germanium alloy p-n-p drift tran- sistor
Semi- conductors	MA 393	60	Germanium p-n-p "micro-alloy"
Texas Instru- ments	2N1142	600	Germanium p-n-p diffused-base mesa type
	2N1143	480	Germanium p-n-p diffused-base mesa type
	2S005	30	Silicon n-p-n grown diffused
	2S014	20	Silicon n-p-n grown diffused

does not necessarily have to work in "pure" Class C. The method given in (1) was thus chosen, and Fig. 3(a) shows the output when modulated by a sine wave. In Fig. 3(b) a simple l-kc/s oscillator is shown. This is a convenient circuit as the 1:1 modulation transformer could be employed as the output transformer of an a.f. stage should modulation from an external source be desired.

It is clear from Fig. 3(a) that distortion of the output takes place and, to avoid the presence of harmonic frequencies in the output some form of filtering is essential. Another tuned circuit ganged with the oscillator could be used but this would demand an extra section on the tuning capacitor. Thus low-pass filters, switched from range to range, are employed.

To obtain proper modulation in the amplifier the initial collector bias has to be chosen carefully. Correct operation is achieved when this is approximately equal to half the supply, i.e. about -6V with a 12-V supply.

B.F.O. Signal Generator

Remembering that a b.f.o. design is advantageous for the lower r.f. bands we may arbitrarily choose the b.f.o. output ranges as within, say, 100 to 500kc/s.

With the variable-frequency oscillator (v.f.o.) ranging from 800 to 1,000kc/s it is possible to achieve the chosen coverage with fixed-oscillator frequencies of 1,100kc/s and 1,300kc/s. Thus the first range is 1,100-1,000=100kc/s to 1,100-800=500kc/s, and this satisfies the requirement that the tuning range of the v.f.o. should be kept small.

The low-pass filters following the frequencychanging circuit have to be multi-range types if it is desired to employ modulation. It would be inconvenient to have a separate switch for these, so the number of positions of the range switch depends on the design of this part of the circuit. Thus our

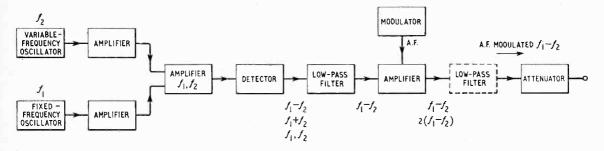


Fig. 4. Block diagram of signal generator when operating as a beat-frequency oscillator.

signal generator when operating as a b.f.o. takes on the outline shown in Fig. 4.

Complete Design

At the left-hand end of Fig. 5 are shown the oscillators: they are basically similar to ensure good frequency stability. The mixing of the beat oscillator outputs is carried out in the triple-wound stepdown transformer T_1 (impedance ratio about 3,000 Ω to 100Ω), then both signals are amplified by V5. Sum and difference frequencies are produced at the detector V6 which is a mixer-type diode with a low forward resistance and capacitance. The output passes into the first low-pass filter which removes the original fundamental and sum frequencies. $S_{1^{-1}}$ selects the output from either the b.f.o. (V1 to V4)

or the v.f.o. (V1). Two positions are provided in the v.f.o. position so that, on short waves, the coupling transformer T_1 and the amplifier V5 are switched out of circuit and are replaced by the short wave coupling transformer T_3 .

V7 is the final amplifier, and, it will be remembered, this produces second-harmonic distortion when modulation is applied. Thus another low pass filter follows the output transformers T_4 and T_2

So that the input to the step attenuator may be set accurately (0.1V r.m.s. is the chosen level) a level-monitoring meter can be connected at this point. For convenience a second gain control R_{21} is fitted for setting-up: this, of course, is done with the normal "fine" output control R_{23} at maximum output.

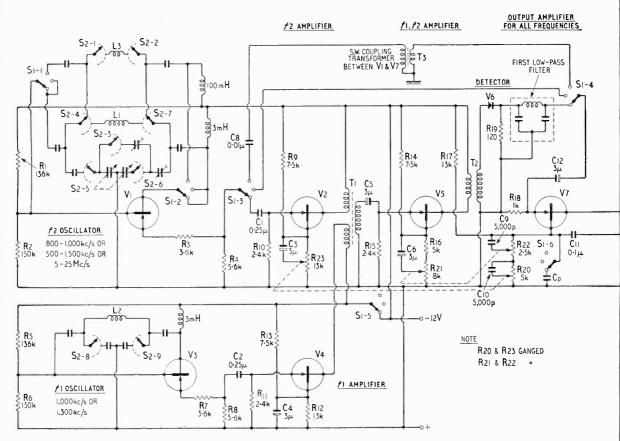


TABLE 2

Oscillator Frequency (kc/s)	Cut-off frequency f_c (kc/s)	Frequency Band on Tuning Capacitor	
800-1,300	650	B.f.o. filter	
100-170	185	100-300 kc/s	
170-300	320		
300-500	550	300-500 kc/s	
500-850	925	500-850 kc/s	
850-1,500	1,600	850-1,500 kc/s	
5-9 8-15 14-25 Mc/s	No filter used	5-9 Mc/s 8-15 Mc/s 14-25 Mc/s	

 $L = 10^3 2R_t/2\pi f_c \text{ mH}$ $C = 10^6/2\pi f_c R_t \mu F$

 $R_t \approx 75\Omega$ (terminating impedance).

The range switch S_2 has eight positions, three of which cover the b.f.o. ranges 100 to 170 kc/s, 170-300 kc/s and 300 to 500 kc/s. No change is made in the v.f.o. circuit between the 100 to 170 kc/s and 170 to 300 kc/s ranges—only the low-pass filters are switched. For clarity the coils associated with the v.f.o. are shown separately in Fig. 6 (a) and that for the b.f.o.—Fig. 6 (b).

For frequencies higher than 500kc/s a straight oscillator is used as the source, so that the supply to

the beat oscillator V3 and V4 is interrupted by $S_{1.6}$. Other sections of S_1 change the coupling transformer, r.f. chokes and capacitors to appropriate values for the low, medium and high-frequency ranges. It is not important to use an output lowpass filter on short waves as the harmonics are suppressed sufficiently by stray capacities in the attenuator network. On short waves only V1 and V6 (apart from the modulator) are operating, thus only these two transistors need to be of high f_{α} type. R_{22} and R_{20} perform the "set level" and "fine output" control functions, but as these are ganged to R_{21} and R_{23} respectively only two knobs are required on the front panel. R_{22} and R_{20} have no effect when the b.f.o. section is in use as they are by-passed by Cp, say $0.1\mu F$, switched in by $S_{1\cdot6}$.

Monitoring Unit

At the h.f. end of the s.w. band the maximum oscillator output falls to about 50mV. Thus, when using the 14 to 25Mc/s band the meter has to give a clear indication at 50mV. At all other frequencies the output is set at 100mV. A sensitive meter (50 or even $25\mu\text{A}$ f.s.d.) is thus required and two diodes are connected in parallel as the rectifier.

are connected in parallel as the rectifier. This combination, shunted by a 270- Ω resistor has an impedance of about 150 Ω and is substituted for the first 150- Ω shunting resistor in the attenuator so that maximum power is available to work the meter without causing a mismatch. The output level should be set with the step attenuator switched to $1\mu V$ and, of course, the "fine" control set to maximum output. For 50-mV level the current flowing through the meter is $4.5\mu A$ and for 100 mV, $15\mu A$. The frequency response of the unit is practically flat up to 30 Mc/s.

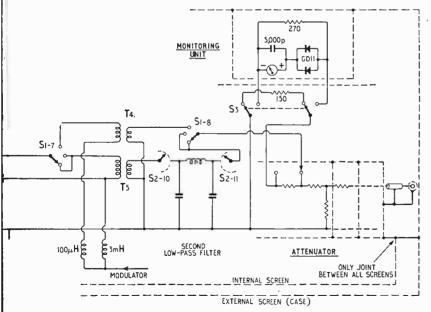


Fig. 5. Signal Generator: Detail of modulator is shown in Fig. 3(b), attenuator, Fig. 8, coil details and switching, Fig. 6(a) and (b); filters, Fig. 7. Transformer details: T_1 , $\frac{1}{7}$ in dia. former pri $\approx 30\mu$ H, 100 turns, spaced to 0.5in; sec $\approx 3\mu$ H 30 turns spaced to 0.5in; dust core of former fully in. T_2 , T_5 , pri 80mH; sec 3mH; impedance ratio 2000: 75. T_3 , pri 6.5mH; sec 0.5mH. T_4 —as T_1 but without dust core.

Low-Pass Filters

A π -network has been used for the low-pass filters and the terminating impedances are, for the first filter 50 to 1500 (input impedance of V7) and for the second 75Ω . Thus the value of 75 Ω can be assumed for both filters; but it is advisable to check the input impedance of V7 under operating conditions. Table 2 and Fig. 7 show data needed for the calculation of the values for the low-pass filters, f_0 being the cut-off frequency. On the lower ranges, using the b.f.o., the highest frequency to be passed by the first filter is 500kc/s and the lowest to be cut is 800kc/s, thus 650kc/s is a suitable frequency for design purposes. The other filters are the second or output filters, which remove the second harmonic generated by modulation; consequently these have to cut off below twice the lowest frequency on each range and this limits the ratio between mini-

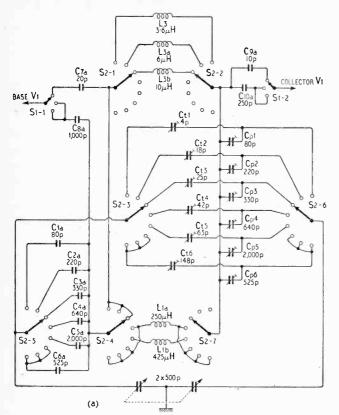
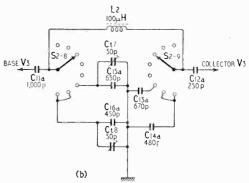


Fig. 6 (a). Variable-frequency oscillator (f_2) coil switching; (b) beat frequency oscillator (f_1) coil switching.



mum and maximum frequencies to less than 1:2. Thus the first b.f.o. range has to be divided into two, i.e., 100-170kc/s and 170-300kc/s and provided with the appropriate filters.

Some adjustment of the filters may be necessary after construction; for instance, if it is found that a filter is reducing output at the high-frequency end of its band, then the inductance of the coil should be reduced. This obviously calls for adjustable irondust cores, and, to achieve high efficiency, Litz wire and low-loss capacitors, such as polystyrene-dielectric types, should be used.

It will be noticed that the range switch (Figs. 5 and 6) has eight positions, although seven continuous-tuning ranges are provided—this extra posi-

S2-10

FILTER RANGE

850-1.500kc/s

OUTPUT

TRANS.

ATTENUATOR

FILTER RANGE

100-170kc/s

Flg. 7. Low-pass filter switching.

tion changes the first low-pass filter halfway through the lowest-frequency tuning range.

Attenuator

100mV is usually sufficient signal for testing purposes, and it is convenient to use 20dB steps, thus the attenuator steps run: 100mV, 10mV, 1mV, 100μ V, 10μ V, 1μ V.

Fig. 8(a) shows the attenuator circuit and the way in which the values given for R₁ and R₂ are calculated. The use of a single-wafer switch would be convenient, but the capacities between the rotor and stationary contacts would shunt the attenuator resistors and render the whole useless for the higher ranges. Thus several wafers, individually screened and connected so that stray capacities do not bypass the resistors, have to be used and Fig. 8(b) shows how these are arranged. Assuming that the stray capacities C_p are about 0.1pF and the capacity to earth, C_s, is 3pF, the leakage attenuation will be 30 times per stage, i.e., three times the loss in the resistor. At the high-level end of the attenuator C_s is deliberately increased by adding small capacitors to improve the performance further.

The accuracy of attenuation should be reliable down to say $10\mu V$ at 5Mc/s. Outside these limits the screening of the oscillator must be very good if the calibration is to be within $\pm 10\%$. The transistor signal generator has a very definite advantage here as no ventilation is needed (it is always difficult to screen holes!) and the power supply (battery) can be screened with the generator. Even so, careful construction is necessary.

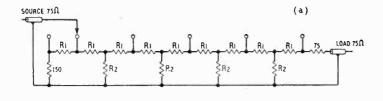
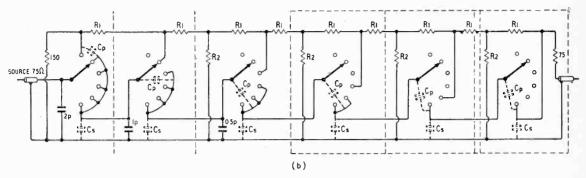


Fig. 8 (a). Attenuator theoretical circuit; (b) practical arrangement to reduce stray couplings.

$$RI = 75 \left(\frac{P+1}{P-1} \right) = R2$$

R2 = 2.75 $\sqrt{P/(P-1)}$ where P is the power ratio of input to output per section. In this case P = 100, so values for RI and R2 will be:— R2 = 150,10/99 = 15.15 Ω and R1 = 75 - 15.15 = 59.85 Ω



Construction

The front-panel controls are: -

1. Tuning (for ranges see Table 2).

2. Range switch (S₂).

3. Function switch (b.f.o., m.w., s.w.) (S₁).

4. Monitor meter and switch (S₃).

5. Level set (R21 and R₂₂, ganged).

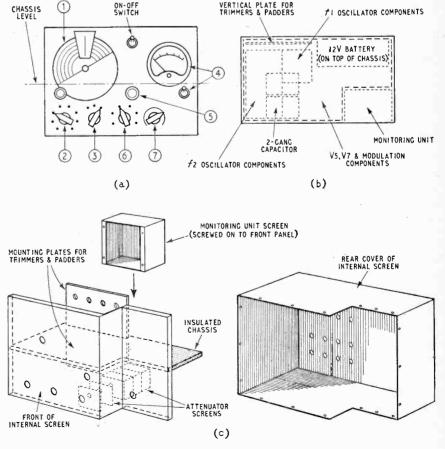
6. Coarse attenuator (20-dB steps).


7. Fine attenuator (20-dB variation) (R₂₃ and R20, ganged).


Fig. 9 shows a suggested layout and the position of internal It is essential screens. to avoid loops or double paths between points on the screens; thus the internal screens are insulated from the case proper and are connected to the case and each other at only one point—the earthy con-nection of the output socket. The monitor or level-set meter circuit is enclosed in a screen which is secured only to the front plate, this forming its sole "earth" connection. The tuning dial should be outside the case, the front panel

Fig. 9. (a) Front panel; (b) layout; (c) screening arrangements.

continuing behind it. Similarly no cut-outs should be made in the internal screening. The components are mounted on tags on a sheet of insulating material placed behind the front piece of the internal screen: the wiring should naturally be point-to-point, as short as possible, and in general follow roughly the theoretical circuit.







(Left) The Hughes spinstabilized communication satellite is powered by 2,700 solar cells and is seen (right) undergoing centrifugal tests.

"FIXED" SATELLITE

HUGHES Aircraft Company in the United States have developed a communication satellite designed to orbit at a radius of 22,300 miles, and so to appear "fixed" above any selected point on the earth. Over the mouth of the Amazon, for instance, it would be "visible" to ground communication stations throughout most of North and South America, Western Europe and the Western half of Africa. The new design is 29 inches in diameter and weighs only 32 pounds, of which a mere 5 pounds is accounted for by the "electronics." It can be launched economically by a Scout

rocket and weight has been reduced by adopting spin stabilization, with the axis parallel to that of the earth. Auxiliary nitrogen jets are used for final trim.


Since a pencil beam is not feasible with spin stabilization the aerial system is arranged to give a circular radiation pattern. The repeater consists of a transistorized u.h.f. receiver and L-band (2kMc/s) transmitter using a travelling-wave tube with a power output of 2.5 watts. Single-sideband is used to increase the number of available channels and the repeater also serves as a command receiver and telemetering transmitter.

Wideband Transmitter Output Amplifier

PART of the Marconi radio equipment installed in the G.P.O.'s cable-laying ship H.M.T.S. "Monarch" consists of two wideband transmitter output amplifiers, Type NT203, covering 1.5Mc/s to 24Mc/s and which do not require retuning whenever the transmitting frequency is changed. These can be used singly in conjunction with suitable drive units, such as the low-level drive stages of the NT201 independent-sideband transmitters included in the "Monarch's" equipment, or in parallel to give a peak envelope power output of 2.8kW (s.s.b. operation).

The NT203 is a linear distributed amplifier consisting of a penultimate stage and a power output stage. The former has 9 pairs of E180F valves in push-pull with anode and grid circuits consisting of "lumped-imped-ance" type transmission lines, while the final amplifier has 8 push-pull pairs of 4X250B air-cooled tetrodes, also with transmission-line circuits. The output impedance is 50Ω.

Although no tuned circuits are employed the discrimination against second harmonics throughout the frequency band covered is said to be generally better than -40dB and inter-modulation products are of about the same order. Included in these equipments are p.e.p. output indicators, feeder s.w.r. meters and facilities for remote control. Further details can be obtained from Marconi's Wireless Telegraph Co., Ltd., Chelmsford.



Marconi Type NT203 transmitter amplifiers in G.P.O. cable-laying ship "Monarch."

Electricity Direct from Heat

By "CATHODE RAY"

As I said only the time before last, a main aim of power engineers is to generate electricity direct from heat, instead of going through the tiresome sequence of using the heat to boil water and making the steam impinge upon blades in a turbine, causing it to move strong magnets past an array of conductors. This procedure is particularly irksome in nuclear power stations, where it looks incongruously old-fashioned alongside the modernity and scientific elegance of the nuclear part of the system. I am sure many people who know roughly how electricity is generated in ordinary fuel-burning stations imagine that steam-raising and turbines have been abolished in nuclear stations, and are surprised when they find them still in use. Even boilers are there, only they are called "heat exchangers."

Now I know that this sort of thing is none of our business, but—transistors notwithstanding—we rely upon it for most of our business. Besides that, we are finding ourselves moving closer to the successors of the old heavy electrical power engineers as we both converge towards a common centre—atomic physics. At the moment, the generation of electricity direct from heat looks like having more impact at first on our light electronic applications than on large-scale

supplies.

The thing itself is nothing new. My last two instalments have been on undesired electrical manifestations of heat—as "noise" in valves and transistors. But electricity has been usefully generated direct from heat for ages. The fact that heating a joint between wires of different metals generated an electric current was discovered by Seebeck as long ago as the year Napoleon Bonaparte died. That electricity can be generated in a single piece of metal by heating one end of it (Thomson effect) is less

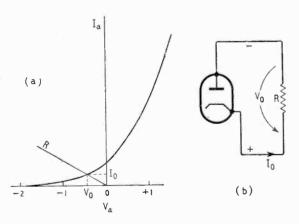


Fig. I (a) Enlarged view of the part of a diode characteristic curve near zero anode voltage, showing that some current flows even when the voltage is negative. (b) Basic circuit of a diode as a heat-to-electricity converter, the load resistance R being represented in (a) by the line marked R.

familiar. But I suppose we all know that an ordinary diode valve acts as an electric generator when its cathode is heated. We may not all know that we know it, but it follows from the familiar fact that the characteristic curve of a diode extends slightly into the negative voltage region, as in Fig. 1(a). A load line can be drawn from the zero voltage point, representing a resistance R connected to the diode without any applied voltage; and the point at which it cuts the curve marks the current that will flow (I_0) and the voltage (V_0) across R. As the circuit diagram (b) shows, the generator of this current is indeed the diode, and of course its power output is I_0V_0 watts.

The issue here is perhaps confused by the fact that the heating of the cathode, without which no anode current would flow, is invariably done electrically. In the days when the cathode was always a directly-heated filament, there was some excuse for assuming that this anode current was somehow directly due to the filament battery. With an indirectly-heated cathode, that is impossible, and precisely the same result would be achieved in the anode circuit however that cathode was heated, so long as it was brought to the same temperature. It could for example be done with a bunson burner, or by focusing the sun's

rays on it with a lens.

The fact that (purely for convenience) cathodes are heated electrically does at least mean that the input and output power are both of the same kind so that it is easy to calculate the efficiency. And it is not impressive. Typically, for an input of 1.4V, 0.15A (210,000 microwatts) the output might be 0.5V, 0.5μ A (0.25 microwatt), or an efficiency of 0.00012%. Even heat from the sun is not so plentiful—in Britain, anyway-that it can be thrown away like that. All the same, the principle is established, and one must remember that normally this generator effect is discouraged by the valve designer. It is a major nuisance in low-reading valve voltmeters, because it shifts the zero to an extent that varies steeply with the cathode temperature. Can this despised weed be cultivated into a valuable plant?

Intensive cultivation has certainly been going on, and reports emerge from time to time claiming progressively higher efficiencies. Whatever I quote will probably be out of date by the time you read it, but an experimental efficiency of 12% has been

claimed and 30% confidently predicted.

Even granting these figures are reliable, some readers (aware that electric generator efficiencies are in the upper nineties) may still not be impressed with their practical value, remarkable though the progress must be admitted to be. If so, then they must be confusing the efficiencies of the electrical machines alone (i.e., mechanical to electrical) with the overall efficiencies of generating stations, and the latter are subject to a serious limitation at the heat-to-mechanical stage. Any sort of heat engine is presented with a fluid, such as steam or burnt gas or oil, at a relatively high temperature. The energy the fluid possesses by virtue of this temperature drives the engine, and at

the exhaust the fluid is cooler and therefore has less energy. The difference is energy available for useful mechanical work. Naturally there are some losses, such as heat radiated from the engine and mechanical work lost in friction. But the efficiency of the engine, reckoned as the ratio of useful work to the drop in fluid energy between inlet and exhaust, can be quite high. This basis of reckoning takes no account of by far the biggest loss of energy—that thrown away in the fluid at the exhaust. The greater the ratio of maximum to minimum absolute temperature, the greater the amount of mechanical work theoretically

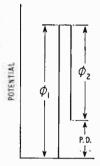


Fig. 2. When electrons pass from a conductor having a work function ϕ_1 to one with a work function ϕ_2 , a potential difference is set up between them equal to ϕ_1 - ϕ_2 .

available. So in power stations the temperature at which the steam enters the turbines has been pushed steadily higher as engineering techniques have progressed. But even in the most modern power stations only about one-third of the heat energy of the fuel is utilized And of course the overall efficiency of small electric generating units, such as those used in country houses, is far lower. So the 12% of the "thermo-electron engine" begins to look more significant.

Note the rather surprising name, for a device with no moving parts—" engine." This has been given to it by Dr. Kaye and Dr. Hatsopoulos of U.S.A., leading workers in this field. They did so because they regard it as essentially a heat engine, like a steam or petrol engine. Just as steam flows from a hot body (the boiler) to a relatively cold body (the condenser) and back as water, so an electron "gas" flows from the hot cathode to the relatively cold anode and back via the load circuit. Only in doing so it gives (instead of mechanical energy) electrical energy. This analogy could no doubt be profitably followed into greater detail if we were mechanical engineers, well up in the theory of thermodynamics and heat engines. But I for one am not, so it would be a case of explaining the obscure in terms of the still more obscure. just drop the hint in case any A.M.I.Mech.Es reading this would like to approach from that angle. As for the rest of us, we would probably be safer to stick to our electronics.

One of the facts thereof is that any electron requires a certain amount of energy to make it emerge from a conductor. This energy is curiously named the "work function" and denoted by ϕ , and is conveniently specified in electron-volts (eV) because that indicates the potential difference in volts that has to be overcome. If two pieces of exactly the same metal are brought into contact, their work functions—being the same—cancel out when an electron current flows out of one into the other. So (apart from any resistance drop) there is no difference of potential between the two sides of

the contact. If however two metals with different work functions are brought into contact, a potential difference will be set up between them, equal to the difference between the work functions, as shown in Fig. 2. If you attempt to measure this with a voltmeter you will not succeed, even if you take the precaution of using a valve voltmeter drawing negligible current. That is because somewhere in the circuit there is bound to be at least one other junction between different metals, the net work function of which will cancel out the p.d. set up at the first junction.

Fig. 3 is a potential diagram for a diode connected as in Fig. 1(b). Beginning at the cathode, there is first a p.d. due to the cathode work function, ϕ_K . Because the direction of the electrons at the anode is inward, instead of outward as at the cathode, ϕ_A is set off downwards. But not from the level where ϕ_A left off. There is the p.d. caused by heating the cathode, which gives many of the electrons greater energy than is barely necessary to emit them. They are therefore able to climb a potential hill between ϕ_K and ϕ_A . In an ordinary diode the space charge due to the electrons between the electrodes makes this hill steeper, so that the number with enough spare energy to climb over it is a mere trickle—often less than 1 μ A.

The difference of potential between cathode and anode is marked V_A , and this is the voltage available for driving the anode current through a load. To make it as large as possible, not only should the difference between cathode and anode temperatures be as large as possible but ϕ_K should be as much larger than ϕ_A as possible. And the space-charge hill (δ) should be reduced—preferably eliminated altogether. Unfortunately, increasing the current increases it! So the cure must be pretty drastic.

In a vacuum diode, the obvious but by no means easy way is to get rid of the gap. No space, no space charge. Of course, there must be some gap, otherwise cathode and anode would be at the same temperature and all one would get would be the thermo-electric e.m.f. Experimentally, it has been made as small as 0.01 millimetre—an impressive achievement with an emitting surface.

Another way in which the "engine" differs from

Another way in which the "engine" differs from an ordinary diode is that for the latter one wants as large an emission at as low a temperature as possible, an aim that is promoted by using an oxide coating to reduce ϕ_K . But here one wants a high temperature, which looks after the emission without the need for a low ϕ_K . So tungsten, which has a high ϕ and high melting point, is indicated.

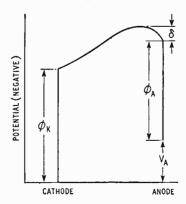


Fig. 3. In a diode the cathode and anode have their work functions, $\phi_{\mathbf{K}}$ and $\phi_{\mathbf{A}}$; there is also a p.d. due to the heating of the cathode. The net p.d. between anode and cathode is marked $V_{\mathbf{A}}$. A crowd of electrons between cathode and anode constitutes a space charge, which raises a potential barrier δ , severely restricting the flow of current.

There are obvious difficulties in maintaining such a minute gap, especially with such large temperature changes, and alternative solutions have been looked for. One of them is the control of the electrons by a third electrode, as in Fig. 4. Although the names "cathode" and "anode", meaning the electrodes where the electrons respectively leave and arrive, are correct by definition even when the anode is negative relative to the cathode, the inventor of this tube evidently felt they weren't altogether appropriate and substituted the transistor terms "emitter" and "collector". The accelerating plate is held at a positive potential of the order of 100V. By itself this would obviously draw off all the electrons and cause a heavy current to flow through the battery—not at all what is wanted. So a permanent magnet is also fitted, to provide a magnetic field B, at right angles to the electric field E. Directly the electron starts off towards the positive plate, it crosses the magnetic field, and in accordance with the right-hand rule is whisked around into a curved path that takes it (if everything has been correctly calculated) to the collector, and thence through the load R to the starting point. So, although a relatively high voltage is needed for the accelerator, there should be no current in that circuit and therefore no expenditure of power in providing the two fields.

It has been calculated that a device of this kind is potentially capable of a higher efficiency than the diode "engine", but a snag is that if the current density in the tube is large the field strengths have to be large—perhaps impracticably so.

I am more impressed with the possibilities of a third variety, which is analogous to the gas-filled diode, the great advantage of which is the neutralizing of the negative space charge by positive gas ions, so that the voltage drop between cathode and anode is greatly reduced. This, of course, is just the sort of thing we want, and allows of a reasonable engineering clearance between cathode and anode. In fact, it can be more than that, allowing the designer better scope for keeping the heat where it is needed.

In order to be of any use for neutralizing the electronic space charge, the gas atoms have to be ionized, by knocking away at least one electron from each. In the ordinary "soft" rectifier this is done by the applied anode voltage accelerating the emitted electrons to a velocity that renders them capable of inflicting this bodily harm on the gas atoms. But in the "engine" there is no applied voltage, and the velocity of emission is not enough. One idea is to provide an auxiliary ionizing electrode held at an appropriate voltage. But there are obvious objections to that. It has been found possible to ionize them with the work function voltage of the cathode, if that exceeds the ionizing voltage of the gas. With most combinations it doesn't, but with the exceptionally high work function voltage of tungsten (4.52V) and the exceptionally low ionizing voltage of caesium vapour (3.89V) it does. The voltage is brought to bear when the caesium atoms hit the cathode.

Besides performing this essential duty, the caesium has the convenient effect of reducing the work function of the anode to 1.81V. So the difference between ϕ_K and ϕ_A is exceptionally large, and consequently so is the output voltage—in an experimental "engine", 2.5V at 1A. This quite high output current required a very high cathode

temperature, $2,910^{\circ}$ K (=2,637°C), and yielded an efficiency of 10.4%.

In this experiment, with $2\frac{1}{2}$ watts output, the load resistance was $2.5\,\Omega$. Much higher power would mean correspondingly lower load resistance. Even in these days of transistors there isn't very much call for such low-voltage d.c. as that. It is possible to step up the voltage to some extent by arranging several diodes in series. But often one wants a.c. A very ancient joke was to send some sap to buy an a.c. battery. One might think it equally naïve to ask for an a.c. version of the kind of current generator we have been considering. But their developers have no such inhibition and have pointed out that by suitably modulating their output in accordance with known techniques they can be made to provide a.c.

In experimental work so far reported, the cathodes have for convenience been heated electrically, the idea presumably being to established the essential principles before complicating the issue by the practical problems of applying non-electrical heat. That these problems are rated by the developers as mere routine can be guessed from the confidence with which they have announced that thermo-electron engines can be built to use conventional, nuclear or solar heating. In view of the exponential relationship between output and temperature (this is yet another place where $e^{i \cdot kT}$ comes in; see "k" in the last November issue) I would expect control of temperature to sufficiently narrow limits to be quite a formidable problem on its own. But they know more about what they are doing than we do.

The thermo-electric effect has already been mentioned. Has it been considered as a source of

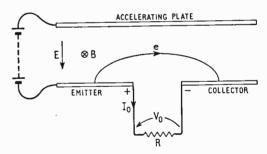


Fig. 4. In this diagram, E represents an electric field from accelerator to emitter, and the conventional symbol marked B is the rear of an arrow pointing into the paper, indicating the direction of a magnetic field. Under the influence of these fields, electrons leap across to the collector without causing spacecharge effects.

power, as distinct from instrumental applications such as thermometry? It has not only been considered but actually used, I believe on a commercial scale, a good many years ago. One form, if memory serves me (if it doesn't, "Free Grid" will no doubt come to the rescue) was seen in this country, for bringing the offerings of the B.B.C. to the considerable proportion of British citizens who at that early date had a gas supply but no electricity. Another recollection of about the same period concerns a paraffin powered radio for bringing news of the exploits of stahkanovites and similar inspiration to dwellers in the remoter parts of the People's Republics. There would seem to be scope for more and smaller

"WIRELESS WORLD" INDEX

The index to Volume 66 (1960) is now available price Is (postage 3d). Cloth binding cases with index cost 9s including postage and packing. Our publishers will undertake the binding of readers' issues, the cost being 25s per volume including binding case, index and return. postage. Copies should be sent to Associated Iliffe Press Ltd., Binding Department, c/o 4 Iliffe Yard, London, S.E.17, with a note of the sender's name and address. A separate note, confirming despatch, together with remittance should be sent to the Publishing Department, Dorset House, Stamford Street, London, S.E.1.

devices of this kind now that transistors have displaced valves, for situations (if any) where batteries are not readily obtainable. (What about a combination radio and petrol lighter?) Compared with thermoelectron engines, they are less efficient at high temperatures, say about 1,000°K, but more efficient at lower temperatures. Their maximum efficiency is lower. And the voltage per thermo-junction is much lower even than that per diode, but it is rather easier, I would think, to arrange a lot of them in series, as in fact is usually done.

Development of semiconductors is having its impact on thermo-electric devices, as on so much else, but that is a subject (and a very involved one) of its own.

Another kind of generator altogether is the magnetohydrodynamic, considerately abbreviated to mhd. It makes another whole subject, but perhaps I can just indicate the broad idea by saying how it compares in principle with the conventional power station. In a turbo-generator set, a fluid (steam) is used to generate mechanical energy, which in turn generates electrical energy by causing relative motion between conductors and magnetic fields. In the mhd generator these two stages are telescoped into one by using a conducting fluid. The possibilities would seem to be very big indeed.

But a great deal of development will be needed before they can displace such highly developed and well established units as turbo-generators.

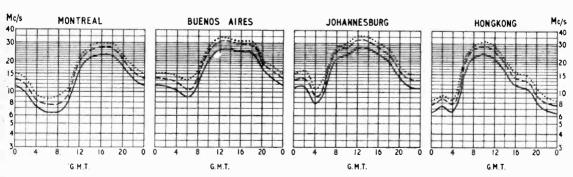
Another kind of device that is sometimes included under our title, though it would be more correct to call it a generator of electricity instead of heat, is the fuel cell. If a supply of hydrogen gas is ignited it will burn, just like commercial gas, by combining with the oxygen of the air to form water This is simply a rearrangement of the electrons in the hydrogen and oxygen atoms. When rearranged, their total energy at their original temperature is less, so the surplus is given off as heat. However, by arranging a sort of middleman to keep the two parties to the transaction separate, this surplus energy can be made to come in potential form, as an excess of electrons at one electrode and a deficiency at another, these electrodes therefore becoming negative and positive respectively.

This is precisely what happens in an ordinary chemical battery cell, the only difference in a fuel cell being that the materials can be fed in continuously instead of being used up irreplaceably. In the Bacon cell—which we heard a lot about, over a year ago—hydrogen and oxygen are fed in through porous electrodes in a solution of caustic potash, and the chemical reactions cause electrons to accumulate on the hydrogen electrode and be withdrawn from the oxygen electrode—which therefore becomes about 1 volt positive. The efficiency is much higher than in the best heat engine, and the possibilities are tremendous.

All this may seem to have been a maximum hotch-potch of information for a minimum of accomplished practice. We have so often been let down by popular news of what was "just round the corner." And however promising the experimental results, the new methods of generating electricity will have a tough fight before they can displace the firmly established methods. Perhaps at first they will be limited to exotic applications such as satellites. But I shall be surprised if some of the conventional sources of electricity are not seriously challenged before many more years have rolled.

SHORT-WAVE CONDITIONS

Prediction for February



THE full-line curves indicate the highest frequencies likely to be usable at any time of the day or night for reliable communications over four long-distance paths from this country during February.

Broken-line curves give the highest frequencies that will sustain a partial service throughout the same period.

••••••• FREQUENCY BELOW WHICH COMMUNICATION SHOULD BE POSSIBLE FOR 25% OF THE TOTAL TIME

- - PREDICTED MEDIAN STANDARD MAXIMUM USABLE FREQUENCY

FREQUENCY BELOW WHICH COMMUNICATION SHOULD BE POSSIBLE ON ALL UNDISTURBED DAYS

The Bootstrap Follower

2.- MEASUREMENTS IN PRACTICAL CIRCUITS

By G. W. SHORT

N the first part of this article the properties of the "bootstrap follower" were discussed and a high-gain cascade amplifier combination of a pentode and bootstrap follower was analysed. We now pass to a consideration of practical design details and some measurements of performance.

Effect of Output Capacitance.—The effect of the capacitance c_{s2} across the output of the amplifier has so far been ignored. One reason for this is that c_{s2} is unknown—it depends on what you connect to the amplifier. Another is that the effect is complex, because c_{s2} affects the load seen by the pentode. Clever people could no doubt calculate the performance with c_{s2} included, but the writer gave up at this point, and made some measurements instead.

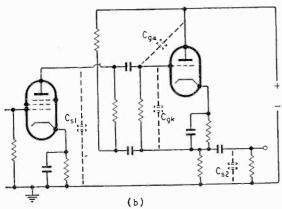


Fig. 8(b).—Bootstrap follower combination showing stray capacitances. (Repeated from Part 1 of this article).

The circuit used is shown in Fig. 9, which is based on Fig. 8(b). Care was taken to keep the anode strays of V1 down to a minimum. R_4 and R_5 were connected "close up," coupling capacitor C₂ was a small type (TCC Metalmite) and the valve holders were just far enough apart to accommodate it. A small earthed screening plate was put between the grid and anode tags of the triode valve holder, which are adjacent. The rest of the circuit was arranged so that it could quickly be changed from a bootstrap follower amplifier to a cascade amplifier and vice versa. For the cascade amplifier, C3 was disconnected, R₈ was shorted, and R₆ was unshorted. The output was taken to a voltmeter via another bootstrap follower stage, made up from the other section of the ECC81 double triode. The meter was calibrated by applying the output of the audio oscillator used for measuring frequency responses directly to this second bootstrap follower stage.

The cascade amplifier had a gain of 6000 at 1 kc/s, and a — 3dB bandwidth of about 10 kc/s. The gain of the bootstrap follower amplifier at 1 kc/s was 1700.

Some reduction was to be expected, because, first, in the circuit used only half the pentode load is subject to impedance multiplication, and, second, the triode gain (V_{on}/V_{gk}) is reduced because the load is halved. Despite the lower gain, the high-frequency response was poorer than that of the cascade circuit (see Fig. 10) because of the ill effects of c_{s1} . This stray capacitance is made up of the output capacitance of the EF86 (5.5pF) plus strays, which might be expected to add up to 10 pF in a carefully wired-up circuit. In the cascade circuit, the triode should have a gain of 38, and in the bootstrap follower circuit a gain of 32. The value of c_{ga} is 1.6 pF, while c_{gk} is 2.2 p.F. These values yield a calculated ratio of gain-bandwidth products of 6, which agrees with the measurements (ignoring the l.f. responses).

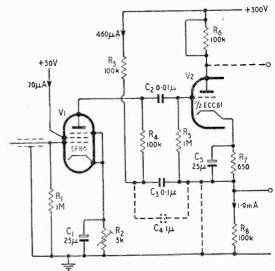


Fig. 9. —Practical pentode—b.f. combination circuit, based on Fig. 8(b). This can be turned into a cascade amplifier by disconnecting C_3 , shorting R_8 , and unshorting R_6 . R_2 was adjusted to provide 1.5 V bias for VI.

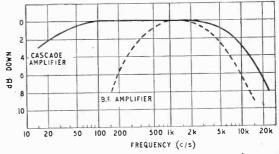


Fig. 10.—Frequency responses of the cascade and bootstrap follower amplifiers.

79

The effect of a capacitive triode load is shown in Fig. 11, which shows how the cut-off frequency (— 3dB) varies with this capacitance. As might be expected, the effect is worse for the cascade amplifier, which has a higher output resistance, but it is not very serious for normal values of load capacitance.

Low-Frequency Response.—The falling-off of l.f. response in the cascade amplifier due to the $0.01\mu F$, $1~M~\Omega$ interstage coupling should produce a 3dB loss at about 16 c/s, and this will be made slightly worse by the triode cathode-bias circuit. The measured response agrees with this. In the bootstrap follower amplifier, however, the lower cut-off frequency is about 330 c/s, which is twenty times greater.

Why should there be such a great discrepancy between the two circuits? The obvious difference between them is that the bootstrap follower amplifier

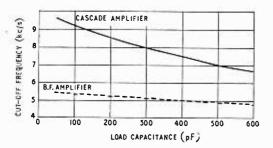


Fig. 11.—Effect of load capacitance on upper cut-off frequency.

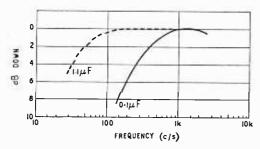


Fig. 12.—Effect of lower coupling capacitance on l.f. response of bootstrap follower amplifier.

has two couplings, C_2R_5 and C_3R_3 , instead of one. In Fig. 9, these have equal time-constants, so on the face of it one would expect merely a further 3dB loss at 16 c/s compared with the cascade amplifier. Indeed even this would be pessimistic, since R_5 is impedance-multiplied to about 33 $M\Omega$ in the bootstrap follower.

It seemed reasonable to leave the upper coupling network C_2R_5 as it was, and make measurements with an increased C_3R_3 . An extra $1\mu F$ capacitor C_4 was strapped across C_3 and the response measured again. The result, shown in Fig. 12, was to bring down the cut-off frequency to 40 c/s, which is a marked improvement, though the cascade amplifier is still superior. The best thing to do would be to make C_3 infinitely large by connecting the lower end of R_4 directly to the other end of R_8 . This kind of direct connection is used in Bailey's circuit.* Unfortun-

In a circuit like that of Fig. 9, there are signal-voltage drops across C₂, R₇ and C₅, and C₃. All of these reduce the voltage fed back to the lower end of R4, and so reduce the amount by which R4 is multiplied by bootstrap action. If, for example, the transmission of each coupling were 0.9, then the overall transmission would be 0.9 cubed or 0.73, which would result in nearly 3dB loss of gain. At lower frequencies the transmission of each coupling would be smaller and the situation would get rapidly The loss of l.f. signal across the triode cathode-bias network is particularly bad, since any signal-frequency voltage lost here reduces the impedance multiplication of the grid resistor R₅, which in turn reduces the response of the C2R5 coupling; so once the rot sets in it spreads rather rapidly. Moreover, it is only the in-phase part of the fed-back voltage which produces impedance multiplication. Because of this, in a CR network such as C₃R₃, the effective part of the output voltage is $1/(1 + X^2/R^2)$ times the input, X being the reactance of the capacitor. Thus when X = R, which is the normal condition for a 3dB loss, the actual loss is 6dB.

Single-Ended Bootstrap Follower Amplifiers.—The foregoing results show that, as a single-ended amplifier, the pentode-bootstrap follower combination is inferior in gain to a normal cascaded amplifier. Another disadvantage is that it cannot deliver as great an output voltage.

There may be circumstances in which these disadvantages are unimportant, and there may be reasons why the bootstrap follower combination is still an attractive proposition. Possible grounds for preferring the bootstrap follower combination to a normal cascade amplifier are component economy, stability, and greater suitability for use in feedback circuits. Let us see if there is a niche in which the bootstrap follower circuit fits.

An examination of Fig. 9 shows that, in this particular bootstrap follower combination, there is no component economy compared with a cascade amplifier. Indeed, one extra resistor and one extra capacitor are required. To reduce the number of components some degree of direct coupling must be resorted to. A completely direct-coupled circuit would look very like Fig. 7 (Part 1). The trouble with this is that the pentode load R_a is also the cathode-bias resistance for the triode. It must therefore be small (no more than a few thousand ohms) and the gain is therefore small. Readers will recognize this kind of circuit as one variety of "single-ended push-pull" output stage. In a power output stage one does not look for high gain so much as high output power, and the comparatively low gain is not important. Somewhat similar arrangements have also been used in videofrequency amplifiers which must work into lowimpedance loads. The load R_l is connected via a block-

ately, a direct coupling of this kind puts the two valves in series across the h.t. line and so imposes restrictions on their d.c. operating conditions. The h.t. voltage must be shared between the two stages, and the anode currents of the valves must be equal. An a.c.-coupled circuit is more versatile in this respect and, fortunately, adequate l.f. response can be ensured by using a suitable electrolytic capacitor for the lower coupling. A small leakage current is permissible since it does not seriously affect the operating conditions of the triode.

^{*} Wireless World, January, 1960

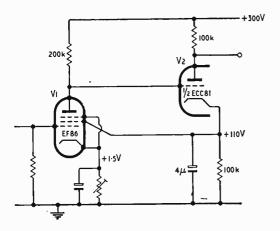


Fig. 13.—Partially direct-coupled cascade amplifier designed for economy in components.

ing capacitor, or returned to a tap on the h.t. supply such that there is no direct current through it.

A circuit which is not completely direct-coupled and is capable of furnishing much more gain has already been mentioned in connection with lowfrequency response. Naturally, it uses fewer components than an a.c.-coupled circuit. But if direct coupling is to be permitted, one must compare like with like: that is to say, one must compare a bootstrap follower combination having some degree of direct coupling with a cascade amplifier also with some degree of direct coupling. Such a cascade amplifier is shown in Fig. 13. Astute readers will realize that the circuit of Fig. 9 can be converted into that of Fig. 13 with the minimum of trouble on the part of the experimenter! this circuit the gain was about 8000, with an upper cut-off frequency of 8.5 kc/s. The lower cut-off frequency was 110 c/s: this indicates that the triode cathode capacitor was too. small. Although this circuit is very economical in components, it does not represent quite the limit in economy. With some combinations of valves it should be possible to do without the triode cathode resistor. able to do so, the anode current of the triode must be the same as the screen current of the pentode, and the pentode must be capable of working satisfactorily with a screen voltage slightly in excess of its anode voltage. The best bet is to use a highslope pentode such as the EF91, but unfortunately this kind of valve is not really suitable for use in low-level a.f. stages, because of hum and microphony. In general, it is much better to use a proper audio valve like the EF86 and stand the expense of the one extra resistor.

Readers who like using unorthodox-looking circuits may care to experiment with a combination of valves such that the screen current of the pentode is greater than the anode current of the triode. The triode cathode resistor must then be returned to h.t. positive.

The bootstrap follower combination does possess one characteristic which sometimes makes it more suitable than a normal amplifier. This is that there is only one phase reversal, so that the input and output voltages are in anti-phase. This can be useful in feedback circuits for getting the polarity right.

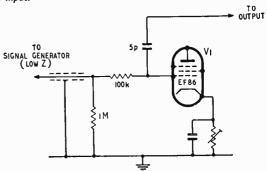
In certain circumstances, the bootstrap follower combination may produce less phase shift than a cascade amplifier. This is because the triode has a lower output resistance in the bootstrap follower circuit and so the high-frequency phase shift caused by capacitance across the output will be less than in the triode stage of the cascade amplifier. The writer suspects, however, that claims about reduced phase shift for this kind of circuit are usually based on an assumption that the output resistance of the triode is as low as that of a true cathode-follower. If this were so, then for audio applications the high-frequency phase shift introduced by load capacitance would be negligible. Unfortunately, as we have seen, this is not true of circuits in which the triode is driven from a highimpedance source, and these are the very circuits which produce high gain. In such circuits there are two important h.f. cut-offs, as in a cascade circuit. While Fig. 11 suggests that there may well be more h.f. phase shift in the cascade circuit, one could always reduce it in the latter by using a smaller triode load and possibly still end up with a high overall gain.

On the matter of stability, it is obviously true that stray coupling from output to input of the bootstrap follower combination is not likely to cause oscillation, since it completes a negative feedback loop. Such coupling could only give trouble of this kind if phase shifts elsewhere in the loop were large enough to bring the total phase shift to 180°. It does not follow that the effect of stray coupling is harmless. Since such a coupling takes place by way of a capacitance of, at the most, a few pF, it is in itself frequency-selective and introduces considerable phase shift. It can therefore affect the frequency response considerably.

To illustrate this the frequency response was measured with a 5-pF capacitor connected from output to input. Measurements were made on the Fig. 9 bootstrap follower combination with the input circuit modified as shown in Fig. 14. Since the 1-M Ω grid resistor was virtually shorted by the signal generator, the effective signal-source resistance was 100 k Ω .

The effect of the 5-pF feedback capacitance was to change the frequency response to that shown by the solid-line curve of Fig. 15. The gain at the peak was 1200, and the response was 3dB down at about 1.5 kc/s. Even this is better than might be expected on simple theory. If one regards the boot-

Fig. 14.—Modification of bootstrap follower amplifier input circuit to measure the effect of stray coupling from output to input.



strap follower combination as a sort of composite single-valve amplifier, then the 5-pF capacitance is its anode-grid capacitance and gives rise to Miller effect. Since the gain without feedback was previously found to be 1700, a 5-pF capacitance must look like 8500 pF between the input grid and earth, and with this value of capacitance one would expect a 3 dB drop at about 200 c/s.

The 100-k Ω grid stopper by itself, without the 5-pF feedback capacitance, has some effect on the high-frequency response. This is shown by the

dotted-line curve of Fig. 15.

Bootstrap Follower Phase Splitters.—In general, then, the single-ended bootstrap follower combination is inferior to ordinary cascaded stages. In phase-splitting circuits of the "concertina" type, however, it can be used with advantage to obtain a higher overall gain than one would get from a straight pentode followed by a normal triode concertina phase-splitter.

Fig. 16 shows the frequency response of a modified Fig. 9 circuit. The modifications consisted of adding a $50-k\Omega$ anode load resistor and using a $4-\mu F$ electrolytic capacitor for C_3 . The gain to either output was 1250. The deterioration in h.f. response is probably the result of Miller effect in the triode, which approximately doubles the effect of the grid-

anode capacitance.

This type of circuit is clearly very useful. The h.f. response could be improved by reducing the load of the pentode. The gain would fall, but it would still be greater than that of a normal circuit with no impedance multiplication. One way of reducing the gain is simply to remove C_5 . This reduces the impedance multiplication and introduces some local negative feedback. Another method is to reduce R_4 , and yet another is to use a low- μ triode for V2.

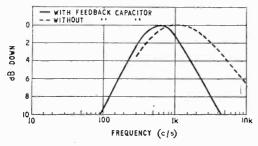


Fig. 15.—Effect of 5pF coupling capacitor (solid line). The dotted line shows the response without the capacitor but with a 100-k Ω grid stopper.

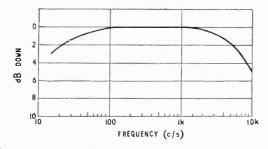


Fig. 16.—Frequency response of bootstrap follower phase-splitter combination.

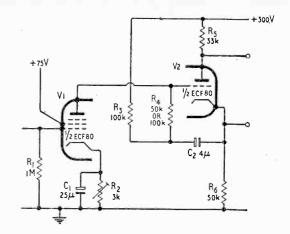


Fig. 17.—Experimental high-gain phase-splitting circuit using a triode-pentode valve. R_2 was adjusted to provide a bias of 1.5V. R_4 is the only component which adds stray capacitance to the sensitive part of the circuit.

In many cases, an impedance multiplication of 10-20 will be as much as can be made use of without running into h.f. response difficulties, and almost any triode will provide this amount. It then becomes an attractive proposition to use a triode-pentode of the television frequency-changer type as a single-valve bootstrap follower phase-splitter combination, to give high gain together with adequate bandwidth.

Whichever circuit is used, care should be taken to minimize the wiring stray capacitance in the pentode anode and triode grid circuit. The best way of doing this is to connect these two electrodes directly, since a short piece of wire has a lower capacitance to earth than a coupling capacitor. In addition, the number of components in the vulnerable part of the circuit should be kept as small as possible, since each one adds its quota of stray capacitance. The components should be soldered to the valve-holder tags, using short leads, and not mounted on tag boards some distance from the valve holders.

These considerations lead to the kind of circuit shown in Fig. 17. With $R_4 = 50 \ k\Omega$, this had a gain of 750 to each output, 3 dB down at 14 c/s and 30 kc/s, and provided about 25 V peak from either output into a 300-k Ω load. With $R_4 = 100 \ k\Omega$, the gain was 1000, the bandwidth was 15 kc/s, and the peak output was about 35V. No attempt was made to optimize component values (this applies to all the circuits used in making measurements for this article) and it may well be possible to do a bit better than this.

A valve designed for r.f. applications is not likely to have very low hum and microphony, but it should still be possible to use such a valve where the signal level is fairly high. The usual high-slope output pentodes require round about 10V grid drive, so that the input to a typical pentode bootstrap follower phase-splitter would be about 10 mV. This is a bit too low for comfort, but in many amplifiers 20 dB of negative feedback is used, and the required input would then be 100 mV. Under these conditions one might hope to get away with it. However, the writer would like to emphasize that the circuit of Fig. 17 has not been tried out by him in an actual audio amplifier. It may be full of hidden snags, and, as this article has endeavoured to illustrate, with these types of circuit you can't be too careful.

Symbolic Circuit Description

A USEFUL FORM OF SHORTHAND FOR COMPLEX SYSTEMS

By P. RAILTON and H. JEFFERSON, M.A.

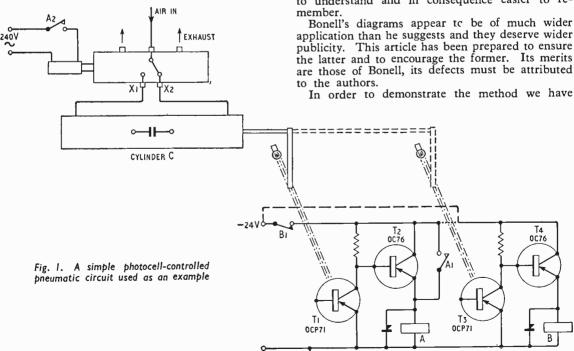
HE increasing complexity of electric and electronic circuits has brought in its train an increasing mass of paper describing the operation of the circuits. Where the descriptions are intended to be used for maintenance and fault-finding they are of necessity detailed and as the equipment grows in size the study of the handbook becomes itself a task of formidable proportions. This is especially true of switching circuits. In the linear circuits, amplifiers, modulators and the like, there is commonly a single path to be followed throughout the units of the system with perhaps an entrant side chain from an oscillator to a modulator or a separation into a number of parallel and similar tracks at a filter system. In switching circuits we no longer have this simplicity. The operation of a relay may close six circuits and open half-a-dozen more. Sometimes, though this is usually deprecated, two circuits may race against each other and the designer's skill becomes his skill as a handicapper. As each stage in the operation is completed a whole new set of functions is initiated. All this must be

To facilitate the understanding of repetitive but

non-linear circuits a practice has developed of showing a small diagram at important points of the circuit diagram to indicate the waveform which will be seen on an oscilloscope connected to any of these points. This practice, not surprisingly, is very frequently adopted by the manufacturers of oscilloscopes, but it has also been found useful by others whose judgment can be assumed to be free of any trace of special interest. It is a clear admission that a lengthy description of the functioning of the

device is not really sufficient.

An interesting method of dealing with the circuit description of switching circuits has been suggested by M. M. Bonell in the official journal of the Spanish Posts and Telecommunications, Revista de Telecomunicacion (Vol. 12, No. 53, pp 2-7, September 1958). The author is concerned with the functioning of automatic telephone exchanges and his paper is devoted to a description of a symbolic method of cataloguing the stages involved in setting up a call. He claims that on four pages of normal size he has provided all the information normally requiring a book of more than one hundred pages. Obviously the information has become much more accessible: at the same time it has become easier to understand and in consequence easier to re-

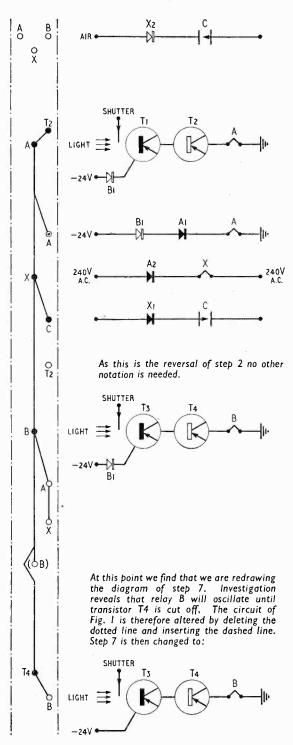


WIRELESS WORLD, FEBRUARY 1961

devised a simple reciprocating circuit in which air pressure is used to drive a shutter to the point at which it intercepts the light falling on a phototransistor. A second transistor then operates a relay to reverse the motion which continues until the shutter reaches a second light beam. The complete arrangement is shown in Fig. 1. It will be seen that in this relatively simple system we have on-off

- (1) When first switched on with the piston in some arbitrary central position light will fall on both phototransistors which will then conduct, cutting off the second transistor of each pair. Neither relay will be operated. The air valve X will not be energized so that pressure will be applied through the path X2 to the cylinder and the piston will be driven to the left.
- (2) When the piston has travelled far enough to the left the shutter will intercept the light falling on the normally conducting phototransistor T1. In consequence T1 will be cut off, bringing the normally non-conducting transistor T2 into conduction and operating relay A. The —24 volt supply for this action is provided through the normally closed contact B1.
- (3) Relay A now locks on through its own holding contact Al.
- (4) Contact A2 is operated and applies the 240 v a.c. mains supply to the solenoid of air valve X.
- (5) When the solenoid is energized air pressure is applied through the path XI to the cylinder, while the other end is opened to atmosphere through X2. The piston is driven to the right.
- (6) As soon as the piston moves light again falls on the phototransistor T1, cutting aff the transistor T2 but leaving A operated through the holding contact A1.
- (7) On the completion of its stroke the piston causes the shutter to intercept the light reaching phototransistor T3. As in step 2 transistor T4 conducts and relay B is operated.
- (8) The operation of B opens contact BI so that relay A releases.
- (9) The release of relay A opens the holding contact and also contact A2, so that X releases.
- (10) The operation of contact BI also releases B
- (11) The release of B closes contact B1.

With the change thus made necessary steps 10 and 11 disappear. A new stage in the centre indicates the re-illumination of T3 and consequent events.



The system is now in the origina' state with relays A and B and solenoid X all de-energized. This is the opening condition of step I and the cycle will now be repeated

Key to Symbols

Contact normally made or air path normally complete

Contact made or air path completed when device is energized

Relay or solenoid coil

Non-conducting transistor

Conducting transistor

Relay energized

Relay de-energized

Relay held

actions in light paths, air paths, electric circuits through transistors and electric circuits through relay contacts. It is now necessary to describe in detail the functioning of the circuit. This is done in the table, which contains in parallel columns the conventional description in words and the symbolic description of the Bonell diagram.

As will be seen the Bonell diagram is in two parts, the one on the left indicating the successive operations, for example the energizing of relay A in step (2), while on the right the skeleton of the circuit which produces the operation is given in a form which tells us what happens without excessive detail.


We do not, at this stage, require to know just how much light must be cut off from the phototransistor in order that the second transistor emitter current will rise to the operate current of the relay. This is a matter which must always be referred back to the original and detailed circuit.

The preparation of the Bonell diagram is in itself a useful tool in the detection of circuit errors. Such an error which results in a race between the piston movement and relay B has been introduced into the symbolic circuit, in order that it might be detected at step (10). It is probably always more difficult to gloss over racing sequences and similar circuit aberrations in a highly formalized language, which is what the diagram in fact is, than in a flow of words.

In the manuscript a conservative estimate is that the Bonell diagram occupies only one-third of the length of the conventional description. This is a much smaller improvement than is claimed by Bonell. There are two reasons for this: the circuit itself is simpler than Bonell's circuits and the conventional description is rather abbreviated. For example, in step 3 no mention is made of the -24V supply, nor of the fact that the normally made B1 contact is in the holding path of relay A. This sort of abbreviation becomes much less pardonable in complex circuits.

The symbols used for relays are those introduced by Bonell, while the others are those which we have found convenient. It is, of course, vital to the success of a symbolic form such as this that a uniform system should be adopted and that once adopted it should be protected from the hands of the improvers who can produce a maximum of con-

Permanent Noise Factor Measurement



A METHOD of centimetric radar receiver noise measurement, which provides a permanent meter indication of noise factor under true working conditions has been developed by C.S.F. (Compagnic Générale de Télégraphie Sans Fil, 79, blvd. Haussmann, Paris 8).

The limited output of a noise discharge-tube, pulsed at half the recurrence frequency of the radar equipment, is fed to the transmission waveguide via a directional

coupler. The noise pulses are employed as a standard, and are delayed to avoid interference from clutter.

fusion for a minimum of merit.

The amplitude of the receiver output is proportional, during "even" pulses, to receiver noise added to that of the noise diode, and to receiver noise alone during "odd" pulses. The two outputs are compared in a differential amplifier, the output of which is proportional, after standardization, to the difference in amplitude of the two inputs. A meter connected to the output of the amplifier gives noise factor in decibels.

An additional rack enables measurement of noise factor to be made on one or more radars, readings being presented on separate meters.

CLUB NEWS

Bradford.—"Transistors, Pirates, and Direction Finding" is the title of the talk to be given by A. R. Bailey (G3IBM) at the February 14th meeting of the Bradford Amateur Radio Society. The club meets on the second and fourth Tuesdays of each month at 7.30 at Cambridge House, 66, Little Horton Lane, Bradford 5.

Cleckheaton.—Dr. N. H. Chamberlain, of Leeds University, will deal with industrial electronics in a lecture to the Spen Valley Amateur Radio Society on February 1st. Meetings are held on alternate Wednesdays at 7.30 at the Labour Rooms, Cleckheaton.

Halifax.—Transistors is the subject of the lecture to be given by E. C. Bell, of Bradford Technical College, at the February 7th meeting of the Halifax and District Amateur Radio Society. Meetings are held at the Sportsman Inn, Ogden, at 7.30.

Leeds.—The February programme of the Leeds Amateur Radio Society includes a transmitting evening (1st) and a lecture by D. Watson on amateur television (15th). The club meets each Wednesday at 7.45 at 3 Woodhouse Square, Leeds 3.

Elements of Electronic Circuits

22.-Multiplication and Division

By J. M. PETERS, B.Sc. (Eng.), A.M.I.E.E., A.M.Brit.I.R.E.

ARITHMETIC multiplication and division form an important part of mathematical operations on wave-forms and a variety of methods for achieving these functions have been devised.

Multiplication

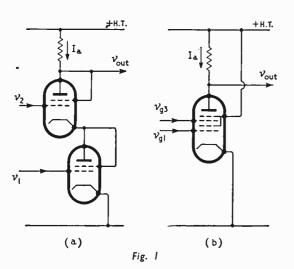
Three common methods of achieving multiplication use the characteristics of valves, "take logarithms" almost as one would using log. tables or employ a pulse generator of variable width and amplitude.

Valve Characteristics.—If it is desired to achieve multiplication with valves at least two inputs should each, independently, be proportional to the output. With a triode, this means that the anode characteristic (I_a/v_a) must be linear. In other words the output current must be proportional to the anode voltage and the grid voltage:

 $I_a = k \ v_a v_g$ Although this relationship is very difficult to achieve in practice, if some types of output tetrodes or pentodes strapped as triodes are used and the range of variables is restricted, an output approximately proportional to the product of two input voltages may be obtained. Fig. 1(a) shows a circuit using two tetrodes strapped as triodes. V2 is a cathode follower with V1, the multiplier valve, as the cathode impedance. $v_{k2} = v_{a1} = v_2$ by cathode follower action. As the valves have been arranged to have linear I_a/v_a characteristics, variation of v_2 causes a linear variation in current through the valves; as does v_1 . Thus the common valve current I_a and consequently v_{out} is proportional to v_1v_2 .

A similar method uses a multi-grid valve, with

A similar method uses a multi-grid valve, with the voltages to be multiplied applied to different grids (Fig. 1(b)). This is the process commonly known as "multiplicative mixing" nearly always

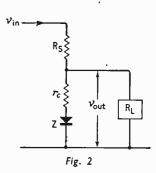


used in a.m. superheterodyne radio receivers, where the anode current $= k v_{g1} v_{g3}$. Here v_{g1} is the signal voltage applied to the first (control) grid and v_{g3} is the local oscillator voltage applied to the third grid of the mixer valve.

A similar process occurs in amplitude modulation where the carrier amplitude after modulation is proportional to the modulating signal and to the amplitude of the carrier input.

Logarithmic Devices.—Let us consider the expression $\log a + \log b = \log a b$. Some forms of diode can be operated

under conditions which produce a practically logarithmic voltage/current characteristic; hence this can lead to their use for multiplication purposes. After converting the inputs, the two logarithms are added and the antilogarithm derived, either directly from an exponential characteristic or by



methods which involve the use of feedback circuits. Rectifiers of the copper-oxide type have a forward-impedance law which is approximately logarithmic (of the form $v = R \log I$) and can be used for multiplication. Fig. 2 shows a simple circuit employing a rectifier.

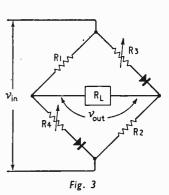
Z— the dynamic-forward or "characteristic" resistance of the rectifier.

r_o— the ohmic resistance of the rectifier—this represents the resistance of the assembled component parts of the device and is quite small.

 R_s —the resistance of the source—this is made large compared with Z_{\star}

R_L—the load resistance which is also made large compared with Z.

An improvement on this simple circuit is the non-linear bridge circuit employing identical rectifiers (Fig. 3). First of all let us consider what happens when R, and R₂ are fixed and R₃ and R₄ are varied. For low values of R₃ and R4 it is possible to balance the bridge, i.e. $v_{out} = 0$. As the values of R₃ and R₄ are increased the



WIRELESS WORLD, FEBRUARY 1961

input voltage $v_{\rm in}$ must be made larger in order to balance the bridge. Ultimately a condition is reached when $v_{\rm out}$ can no longer be zero, regardless of the value of $v_{\rm in}$, and when $R_3 = R_4 = R_1 = R_2$ the output current (and hence $v_{\rm out}$) rises logarithmically

with an increasing $v_{\rm in}$.

Variation of Waveform.—The average value of a waveform is proportional to the product of its amplitude and duration, provided that the negative excursion is clamped to zero. This is pressed into service by making the amplitude of the waveform follow one input and the duration the other. Methods based on this principle are quite often used in computers with a comparatively high degree of accuracy.

Division

Naturally, circuits carrying out this function are sometimes required and the simplest of these need not use values or semi-conductors

not use valves or semi-conductors.

Passive Circuit Elements.—A very common example of potential division is the arrangement of resistors, capacitors or inductors in simple potential-divider configurations. The volume control is perhaps the most familiar divider; with this the input represents one variable, the rotation another. Of course, for "mathematical" use the potentiometer must have an accurately-known law.

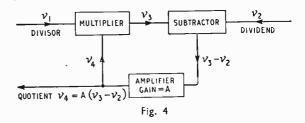
Logarithmic Division Devices.—The expression $\log a - \log b = \log (a/b)$ enables us to use the logarithmic devices which were described in the

section on multiplication.

Suppose we wish to find the quotient of two voltages $v_1 \div v_2$. We apply these voltages to two non-linear bridges and connect the bridges in series. The output currents are fed to a meter

which records their difference $I_1 - I_2$. Then since $I_1 = k \log v_1$ and $I_2 = k \log v_2$, $I_1 - I_2 = k \log v_1 - k \log v_2$ which by definition is $k \log (v_1/v_2)$ therefore the difference in output currents is proportional to the logarithm of the ratio of the two inputs.

Feedback Techniques.—With the aid of a highgain amplifier together with a subtractor circuit it is possible to convert any multiplying circuit into a dividing circuit. Let us examine the block diagram of Fig. 4.



It is required to derive the result $v_4 = v_2/v_1$. The equations to be considered are:—

If we make the gain (A) of the amplifier very high 1/A becomes very small. Then $v_4 = v_2/kv_1$ which is the required ratio (k can be made equal to one).

TECHNICAL NOTEBOOK

Tunnelling through Insulators has recently been demonstrated by Ivar Giaever of the American General Electric Research Laboratories. The quantum tunnelling process by which electrons can pass through an energy barrier which they have insufficient energy to surmount has already been demonstrated and made use of in semiconductor tunnel diodes, but had not so far been observed in insula-tors. In Giaever's experiments the insulator was only ~ 10-100 atoms thick and was sandwiched between two metal plates. Giaever also found that, if both of the metals were made superconductive, then the tunnelling voltage/current characteristic exhibited a negative-resistance region. Since superconductivity can be removed by applying a magnetic field, this offers a method of controlling the characteristics of such a device. It could in fact be made to function as a capacitor, resistor, diode, negative-resistance diode, switch or triode. The device can be made simply by depositing the metal and

insulating layers on a suitable substrate. It could thus be made extremely small and with a very low power consumption and dissipation. Since the tunnelling current depends on the electron density in the energy levels in the two metal plates, information about these levels can be obtained from measurements of the tunnelling current.

Photographic Memory has been recently developed by Bell Telephone Laboratories for an experimental electronic telephone switching system. In this memory switching instructions and directory information are permanently stored in the form of many small clear spots in an otherwise opaque photographic film. Each store contains over 2×106 spots or "bits" of information. This is read out by a flying-spot scanner, a 68-bit word taking only 2.5 µsec to read. The flying-spot electron beam is also used to initially develoo the film by stopping the beam briefly at positions where a spot is desired.

A photographic emulsion is used which is fast enough to be exposed when the beam is stopped, but slow enough not to be exposed by a moving beam. Two million spots can be exposed in about ten minutes in this way. The photographic developing process—which may involve as many as fifteen steps and which takes in all about half an hour—has been made completely automatic in this equipment.

Thermoelectric Cooling Unit—the BT4—has been introduced by Salford Electrical Industries. This unit utilizes the Peltier effect in which heat is absorbed or generated when an electric current is passed across the junction of two dissimilar metals or semiconductors. (This effect occurs only at the junctions, and is in addition to the normal Joule electrical heating in the metals or semiconductors.) In this unit four pairs of junctions formed between p- and n-type bismuth telluride are used since this semiconductor exhibits a


large Peltier effect. In use the unit is clamped between the object to be cooled and a heat sink (for absorbing the heat produced from four of the junctions). The cooling power the junctions). The cooling power increases with decreasing temperature difference between pairs of junctions up to a maximum, for this unit, of about 3W for a 10°C junction temperature difference. The cooling power can also be continuously varied or even reversed simply by varying the value or direction of the input current, so that such units can readily be incorporated in automatic control systems. Other advantages of this cooling unit over conventional units are that the actual junctions occupy only about a ½-in cube, it is silent and reliable (since no moving parts are used) and finally, it is unaffected by vibration or atti-

Microwave Medulator using n-type germanium diodes has been developed by E. T. Harkless and R. Vincent of the Bell Telephone Laboratories. The operation of the device depends on the fact that such diodes, when suitably mounted in a waveguide, can be changed from nearly perfect absorbers to almost complete reflectors simply by switching the d.c. bias on them. The modulator uses a pair of such suitablymounted diodes combined with a hybrid junction. With a reverse bias of about 7V on the diodes they reflect nearly all of the radiation incident on them and the microwave signal is transmitted with an attenuation of only 1 to 2dB. When the bias is switched to about 40mA in a forward direction nearly all of the radiation incident on the diodes is absorbed and the microwave signal is attenuated by 30 to 40dB. In this way up to 1W of 35kMc/s radiation has been successfully switched on and off at a repetition rate of 10Mc/s and with pulse rise and fall times of less than 2musec. Pulse lengths as short as 5musec have also been achieved.

High-Voltage Line Fault Locator introduced by Ferranti detects faults by means of the signal reflections these faults produce. The locator produces signals at a frequency of 1Mc/s in the form of 400V peak-topeak 5µsec pulses spaced at 5msec intervals. These pulses are capacitively coupled to the 132 or 275kV high-voltage line. Any discontinuity in the electrical characteristics of the line due to a fault or the proximity of a tower then produces reflections of the pulses which are detected in the locator. The reflections produced by faults are larger and so may be distinguished from the reflection produced by towers. The delay between a pulse and its reflection determines the distance along the line to the discontinuity to an accuracy of 1% or 3000 ft, whichever is the greater, and faults can be detected at distances from 1 to 100 miles. This new

locator should replace the old timeconsuming method of visually searching the line for faults.

Tape Ceaning Attachment for use with the Grundig TK24 four-track recorder on fast forward or rewind is shown (with a threepenny bit to indicate its size) in the photograph. The attachment has three prongs which are fitted into three corresponding holes on the tape deck when it is desired to clean the tape. Dust and other foreign particles are removed from the tape as it bears on the felt pads which cover two of the attachment prongs. Such cleaning



reduces the number of "drop outs" and this can be particularly beneficial with four-track reproduction.

TRANSISTOR BATTERY TAPE RECORDER

MARKETED in this country by E.M.I. Sales and Service, the German Protona "Minifon Attaché" dictation tape recorder measures only 7 in by 4 in by 1\frac{1}{2} in and weighs only 2 lb 6 oz. With the tape magazine used with this recorder, an overall playing time of 2×15 minutes can be obtained. The response is within ±3dB from 200c/s to 3000c/s at the single tape speed used (1\frac{7}{2} in/sec). Fast rewinding is at 30 times this record/playback speed. A useful dictation facility is that the last few syllables can be repeated. This recorder is transistorized and runs from a 12V battery.

A 34kc/s bias and erase supply is provided from a single OC308 transistor. A permanent magnet can also be used to erase both tracks simultaneously while fast winding.

As the battery supply runs down, the motor speed and amplifier supply voltage are kept constant by means of an electrical centrifugal governor and transistor voltage stabilizer respectively. The transistor


stabilizer also suppresses electrical motor noise.

To reduce possible sources of flutter, a structure consisting of two heavy cylinders joined by a spiral spring is used to connect the motor transmission belt to the capstan. The capstan is not connected to the tape take-up and supply spools during recording or replaying; the supply spool is instead driven by the motion of the tape past the capstan. Take-up tape tension is provided by connecting the take-up spool to the supply spool by means of a slipping clutch and belt of suitable transmission ratio. For fast forward or rewind the capstan is connected to the takeup or supply spool via one or two idler wheels respectively.


The motor is automatically stopped at the end of each reel by cutting off an OC307 transistor which is in series with the motor battery supply. This is done by using the metal foil on the end of the tape to join the emitter and base of the OC307.

The tabe is housed in a magazine which automatically positions it correctly relative to the tapedeck drive mechanism.

This magazine may be removed and replaced regardless of how much of the tape has been played.



The Protona "Minifon Attaché" dictation recorder is constructed on two chassis: that shown on the left contains the mechanics and that on the right the electronics.



LINEAR PASSIVE FOUR-TERMINAL NETWORKS

By G. de VISME*, B.Sc.

A SSOCIATED with linearity, either in the field of mechanical, electrical, magnetic, or even electromagnetic systems, there are two quite fundamental and-but for special cases-unprovable axioms: Superposition and Reciprocity.

The first principle asserts that the effect of a number of independent causes acting together within a linear system is the sum of the effects produced

by each cause acting on its own.

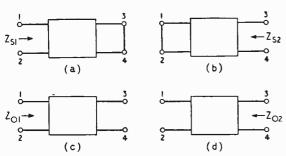


Fig. 1. Definition of short-circuit and open-circuit impedances of a four-terminal network.

The second principle states that if a cause at one point in a linear system produces an effect at another point, then the same cause acting at the second point produces the same effect at the first. In a sense, this principle expresses the fact that a linear system behaves in the same way in both directions.

The linear passive four-terminal network is a very important type of linear network. It can be represented as a box with four terminals, 1, 2, 3 and 4, between which some form of coupling exists. The box itself contains no separate sources of voltage or current, and the elements coupling the four terminals are all linear.

Using only the principles of superposition and reciprocity, and without specifying the contents of the box, we derive the coupling between any two pairs of terminals in terms of externally measurable properties of the four-terminal network, namely the USE OF SUPERPOSITION AND RECIPROCITY TO DETERMINE ELECTRICAL CONSTANTS

open- and short-circuit impedances measured across

these two pairs of terminals.

Define short-circuit and open-circuit impedances Z_{81} , Z_{82} , Z_{01} and Z_{02} as in Fig. 1(a), (b), (c) and (d). 1. Let us short-circuit terminals 3 & 4 and connec, to terminals 1 & 2 an a.c. generator of zero impedancet whose voltage is representable by the complex number V_1 .

Sinusoidal currents, representable by complex numbers I1 and I'1, will flow in the left-hand and right-hand circuits respectively, as in Fig. 2.

The signs and arrows in this diagram, as in all subsequent diagrams, indicate the positive directions of voltages and currents.

We have therefore, by definition,

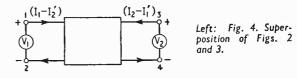
$$V_1/I_1 = Z_{81} \quad \dots \qquad (i)$$

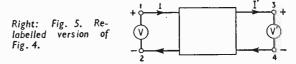
dance; let us call this ratio Z_{T1} .

2. Now let us short-circuit terminals 1 & 2 and connect to terminals 3 & 4 an a.c. generator of zero impedance, whose voltage is representable by the complex number V₂.

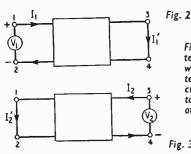
Sinusoidal currents, representable by complex numbers I2 and I'2, will flow in the right-hand and left-hand circuits respectively, as in Fig. 3.

As before, we have, by definition,





*Squadron Leader, Royal Air Force Technical College, Henlow.



WIRELESS WORLD, FEBRUARY 1961

networks with one pair of short-cirterminals other pair.

Figs. 2 and 3. Fourterminal cuited and a generator connected to the And we may define an impedance Z_{T2} equal to

 V_2/I'_2 .

The principle of reciprocity then requires that $Z_{T1} = Z_{T2} = Z_T$, say. Thus we have

 $V_1/I'_1 = V_2/I'_2 = Z_T \dots$ (iii)

3. Suppose we now connect the generators V_1 and V_2 at the same time to terminals 1 & 2, and 3 & 4 respectively. Then the principle of superposition requires that the currents flowing in the left-hand and right-hand circuits be respectively (I1 - I'2) and

 $(I_2 - I'_1)$, as in Fig. 4. For convenience, let us relabel the voltages and currents, calling V_1 V, V_2 V', $(I_1 - I'_2)$ I, and $(I'_1 - I_2)$ I', as in Fig. 5.

89

Then,

$$I = V/Z_{s1} - V'/Z_{r}$$
, from (i) and (iii) (iv)
 $I' = V/Z_{r} - V'/Z_{s2}$, from (ii) and (iii) (v)

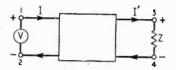
These equations are entirely general, irrespective of the values of V and V'. They relate the currents flowing in the input and output circuits with the voltages actually present across terminals 1 & 2 and 3 & 4.

Suppose we now adjust the voltage of the generator across terminals 3 & 4 so as exactly to prevent any current from flowing in the right-hand circuit. To do this we have to make $V' = (Z_{82}/Z_T)V$, from

As a result, V/I becomes

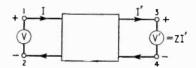
$$\begin{array}{l} \frac{V}{(V/Z_{s1})-(Z_{s2}/Z_{_{T}})V/Z_{_{T}}} \text{, from (iv)} \\ = & Z_{s1}Z_{_{T}}{}^{2}/(Z_{_{T}}{}^{2}-Z_{s1}Z_{s2}) \end{array}$$

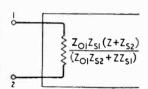
As far as the network is concerned, it is conscious only of an open circuit across terminals 3 & 4 and



Left: Fig. 6. Fourterminal network terminated in an impedance Z.

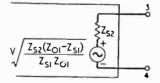
Right: Fig. Substitution | a suitable generator for the impedance Z in Fig. 6.





Left: Fig. 8. Equiva-lent input circuit of a four-terminal network terminated in an impedance Z.

Right: Fig. 9. Equivalent output circuit of a four-terminal network.



hence presents to the generator V the impedance Z_{01} by definition, so that,

$$V/I = Z_{01} = Z_{81}Z_{T}^{2}/(Z_{T}^{2} - Z_{81}Z_{82}),$$

Therefore,

$$Z_{\rm T}^2 = Z_{\rm s2}/(1/Z_{\rm s1} - 1/Z_{\rm O1})$$
 (vi)

Now, instead of adjusting V' to make I' zero, we will adjust the voltage of the generator connected to terminals 1 & 2 to make the current I zero. this we have to make $V = (Z_{81}/Z_T)V'$, from (iv).

As a result, V'/I' becomes

$$\frac{V}{(Z_{81}/Z_T)V'/Z_T - (V'/Z_{82})}, \text{ from (v)}$$

$$= Z_{82}Z_T^2/(Z_{81}Z_{82} - Z_T^2)$$

By the same reasoning as before, the impedance presented to the generator V' is Z_{02} , so that, noticing the direction of I' in Fig. 5,

$$-V'/I' = Z_{02} = Z_{82}Z_{T}^{2}/(Z_{T}^{2} - Z_{81}Z_{82})$$

Therefore,

$$Z_{\rm T}^2 = Z_{\rm 81}/(1/Z_{\rm 82}-1/Z_{\rm 02})$$

$$Z_T^2 = Z_{s1}/(1/Z_{s2} - 1/Z_{02})$$

Comparing this with (vi), we see that

Although we defined four impedances Z₈₁, Z₈₂, Z_{01} , and Z_{02} , we see that they are not independent, but are related in a simple way as shown in equation

We are now in a position to calculate the behaviour of the four-terminal network when terminated in a

of the four-terminal network when terminated in a general impedance Z, as in Fig. 6.

In this case the voltage V' is produced by the current I' flowing through Z, and is therefore related to I' by the equation V' = ZI'. We can substitute this value of V' into equations (iv) and I' the proof of readers (v) without further ado, but for the benefit of readers who have not fully grasped the idea of generator substitution I repeat that, as far as the network is concerned, the impedance Z may be replaced by a generator of zero impedance and voltage V' = ZI', as shown in Fig. 7, without in any way affecting the currents I and I'.

(a) Input Impedance Z_{in} . This is the ratio V/I which in this case equals

$$\frac{V}{(V/Z_{s_1}) - (ZI'/Z_T)} \text{ from (iv)}$$

$$Z_T$$
 is given by (vi), and I' is given by (v) as follows I' = $V/Z_T - ZI'/Z_{82}$ = $V/[Z_T(1 + Z/Z_{82})]$ (viii)

Therefore,

$$\begin{split} Z_{in} &= \frac{V}{(V/Z_{s1}) - ZV/[Z_{T}^{2}(1 + Z/Z_{s2})]} \\ &= Z_{01}Z_{s1}(Z + Z_{s2})/(Z_{01}Z_{s2} + ZZ_{s1}) \end{split}$$
 The input circuit is therefore as in Fig. 8.

Using equation (vii), we could express this impedance in terms of Z and any three of the four impedances Z_{01} , Z_{81} , Z_{02} and Z_{82} .

Notice in passing that $Z_{in} = Z_{81}$ for Z = 0 and $Z_{in} = Z_{01}$ for Z = infinity, as we would expect.

(b) Output Circuit.

Substituting for Z_T from (vi) into equation (viii), I' becomes

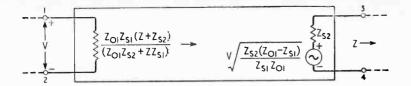
$$\begin{split} & \frac{V}{(1+Z/Z_{82})\sqrt{Z_{82}/(1/Z_{81}-1/Z_{01})}} \\ & = V\sqrt{\frac{Z_{82}(Z_{01}-Z_{81})}{Z_{01}Z_{81}}} \bigg/ \; (Z+Z_{82}) \end{split}$$

This suggests the output circuit shown in Fig. 9. which is of course none other than that indicated by the well-known "Helmholtz-Thevenin" theorem. Z₈₂, as we saw, is the impedance measured across terminals 3 and 4 when the source of voltage V is short-circuited.

Once again, the output e.m.f. could have been expressed in terms of V and any three of the four characteristic impedances of the network.

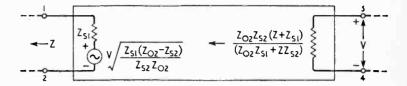
(c) Combined Equivalent Circuit. Combining the results (a) and (b) into one circuit, we can express the whole of the left-to-right behaviour of the network as in Fig. 10.

The dotted lines suggest other circuitry. The circuitry connected to terminals 1 and 2 results in



Left: Fig. 10. Left-to-right equivalent circuit of a four-terminal network obtained by combining the input and output circuits of Figs. 8 and 9.

Right: Fig. 11. Right-to-left equivalent circuit of a four-terminal network obtained by interchanging suffixes I and 2 in the left-to-right circuit of Fig. 10.



a voltage V across these terminals—it is not, of course, necessary to suppose an actual generator of zero impedance and voltage V connected directly to these terminals.

To derive the right-to-left behaviour, we do not need to go through all these calculations again. We only need change all suffixes 2 into 1 and all suffixes 1 into 2. Fig. 11 shows the result.

Application to the T-network.

Fig. 12 shows the circuit of the general T-network. Its open- and short-circuit impedances are:

$$egin{array}{l} Z_{01} &= Z_1 + Z_3, \ Z_{02} &= Z_2 + Z_3 \ Z_{81} &= Z_1 + Z_2 Z_3 / (Z_2 + Z_3), \ Z_{82} &= Z_2 + Z_1 Z_3 / (Z_1 + Z_3) \end{array}$$

If a voltage V is applied to terminals 1 and 2, and an impedance Z is connected to terminals 3 and 4, the voltage appearing across Z is

the voltage appearing across Z is $VZZ_3/(ZZ_1+ZZ_3+Z_1Z_2+Z_1Z_3+Z_2Z_3)$ And the input impedance across terminals 1 and 2 comes to

$$(ZZ_1 + ZZ_3 + Z_1Z_2 + Z_1Z_3 + Z_2Z_3) \div (Z + Z_2 + Z_3)$$

The reader may check for himself that the equivalent circuit of Fig. 10 gives exactly the same results. If we solve for Z_1 , Z_2 and Z_3 , we get

$$\begin{split} Z_1 &= \sqrt{Z_{01}} (\sqrt{Z_{01}} - \sqrt{Z_{02} - Z_{82}}) \\ Z_2 &= \sqrt{Z_{02}} (\sqrt{Z_{02}} - \sqrt{Z_{01} - Z_{81}}) \\ Z_3 &= \sqrt{Z_{01}} (Z_{02} - Z_{82}) = \sqrt{Z_{02}} (Z_{01} - Z_{81}) \end{split}$$

It follows therefore that a given network having open- and short-circuit impedances Z_{01} , Z_{02} , Z_{81} and Z_{82} will behave, as far as coupling between input and output is concerned, exactly like a T-network

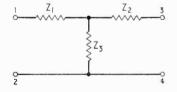


Fig. 12. General T-network.

whose series arms have impedances $\sqrt{Z_{01}}(\sqrt{Z_{01}}-\sqrt{Z_{02}}-Z_{82})$ and $\sqrt{Z_{02}}(\sqrt{Z_{02}}-\sqrt{Z_{01}-Z_{81}})$, and whose shunt arm has impedance $\sqrt{Z_{01}(Z_{02}-Z_{82})}$.

The above treatment is quite general for sinusoidal voltages and currents. In so far as Z and the four characteristic impedances Z_{01} , Z_{02} , Z_{81} and Z_{82} can be expressed as Laplace coefficients Z(p), $Z_{01}(p)$, $Z_{02}(p)$, $Z_{81}(p)$ and $Z_{82}(p)$, the results obtained

express the transient behaviour of the network just as well as its steady-state behaviour.

Another point to be emphasized is that the treatment supposes nothing about the four-terminal network beyond its linearity, and the results therefore hold for any form of coupling from input to output, e.g., the coupling existing between two aerials.

Imperial College

SELECTED in 1953 as the spearhead of the national attack on the problem of providing more university-trained scientists and engineers, the Imperial College of Science and Technology, London, is in the process of doubling its size to provide for 3,000 students. The college, which has been a school of the University of London since 1908, is itself a federation of three institutions—Royal College of Science, Royal School of Mines and City & Guilds College. Since 1953 the number of students has increased by 1,000 and there are now some 2,600. There have also been established over 40 new posts as professor or reader. Sir Patrick Linstead, C.B.E., F.R.S., is Rector.

now some 2,600. There have also been established over 40 new posts as professor or reader. Sir Patrick Linstead, C.B.E., F.R.S., is Rector.

The work of Imperial College is divided between the three constituent colleges; the R.C.S. covering pure sciences (chemistry, physics, mathematics, botany, zoology, geology and meteorology), the R.S.M. mining, mineral dressing, metallurgy, mining geology, oil technology and applied geophysics, and the C. & G. the main branches of engineering (aeronautical, chemical, civil, electrical and mechanical).

The normal undergraduate honours degree course is

The normal undergraduate honours degree course is of three years leading to the B.Sc. or B.Sc.(Eng.) of London University and the Associateship of the particular college (A.R.C.S., A.R.S.M. or A.C.G.I.). Advanced study or research leads to the Diploma of Membership of Imperial College (D.I.C.) and/or a higher degree.

The Dean of the Royal College of Science is Professor H. Jones, F.R.S. The head of the physics department is Professor P. M. S. Blackett, F.R.S., with Dr. M. Blackman and Dr. C. C. Butler professors of physics, Dr. J. D. McGee, O.B.E., professor of instrument technology, Dr. A. Salam, F.R.S., professor of theoretical physics and Dr. W. D. Wright professor of technical optics. Dr. R. W. B. Stephens is reader in acoustics and Drs. J. A. Clegg, H. Elliot, O. Klemperer and C. E. Wynn-Williams readers in physics.

Wynn-Williams readers in physics.

The Dean of the City & Guilds College is Professor O. A. Saunders, F.R.S. The teaching staff of over 40 includes Dr. E. C. Cherry (professor of telecommunications), Dr. D. Gabor (professor of applied electron optics), A. Tustin (professor of electrical engineering), Dr. A. R. Boothroyd (reader in electronics) and Drs. B. Adkins, J. Lamb and D. G. O. Morris (readers in electrical engineering)

trical engineering).

Copies of the 1961/62 prospectus are now available.

Beam Indexing Tubes

2.-CIRCUIT DETAILS OF THE COLOUR TELEVISION DISPLAY UNIT

By IAN MACWHIRTER, * A.M.I.E.E.

(Concluded from page 7 of the January 1961 issue)

AVING considered the matching of a beam index tube to an N.T.S.C. type colour signal, the next step is to examine the problem of beam position indexing and the synchronizing of the chrominance signal with the phosphor strips. A simple method of determining the position of the beam on the screen, would be to have a photomultiplier cell, optically filtered to receive light from one primary colour, say blue, and to use the repetitive series of blue light pulses to generate rectangular gating pulses for switching on the appropriate colour video signal.11 However, this arrangement suffers from the disadvantage of requiring extremely fast rise-time amplifiers and expensive artificial delay lines. In practice the method is best suited to laboratory development work where the possible errors of signal translators and the loss of saturation occasioned by comparatively wide angle sampling of the chrominance signal by the display screen may be completely obviated. Moreover, small departures from linearity in the line time base will not cause objectionable colour errors, provided that such departures are small, compared with one colour triplet of width, say, 60×10^{-3} in.

A complete circuit diagram for a gated display is

shown in Fig. 9(a) and (b).

The indexing pulses generated in the photo pick-up are amplified in a wideband amplifier and limiter. No afterglow correction is provided since the indexing strips are made of P16 phosphor whose afterglow is down some 20 dB in 100 mµsec, whereas the pitch of the indexing pulses is approximately 240 m μ sec. The pulses are fed from the wideband amplifier to an earthed grid stage (V1) which raises the pulse level to about 5 V. This is sufficient to be differentiated and to trigger the transistor (T1) in the avalanche mode. 12 The triangular output of some 20 V p-p and rise time of 4 m μ sec is applied to the grid of V2 in whose anode circuit is a short-circuited delay line. The line can be a lumped-constant one, but the cut-off frequency should be not less than 50 Mc/s and preferably higher. The line has a delay of 20 mµsec which provides a rectangular pulse at the anode of V2 of width 40 musec (this width was chosen as being suitable for one application of the circuit). This pulse is injected via a polarity inverter (V3); (a) into the lower valve (V7) of a series pair which constitute part of the gate; (b) into a further delay line which is centre-tapped and whose delay is equivalent to twice the phosphor pitch. Again, the cutoff frequency of the delay line should be at least 50

In one application the pulse at the input to this line feeds the "red" gate, the centre tap feeds the

"green" gate and the end of the line feeds the blue gate; the delay between adjacent colours is 80 m μ sec, so that the total line delay is 160 m μ sec.

Referring now to the gate proper, it consists of V5, V6 and V7 which are therefore triplicated. Video signals of the appropriate colour are fed into the grid of V5, from a preceding stage (V4) where the

direct component is re-inserted.

The video signal appears at the anode of V7 and is periodically "lifted up" by the gating pulse so that the black portion (if any) of the "lifted" video signal is greater in amplitude than peak white level of the "unlifted" video signal. The remaining valve of the gate (V8) is biased well beyond cut-off so that only the "lifted up" video signal appears at the anode. This point is connected directly to the anodes of the other two gates (V9 green), (V10 blue). The peak signal here of some 20-25 volts is polarity inverted by (V11). The rectifier restorer in the grid circuit works sufficiently well to prevent V11 from passing grid current when the signal amplitude is large. The signal from V11 is then fed to the output stage V12 in whose grid is a d.c. clamp of conventional design.

It is possible to obtain a signal of just 100 V p-p at the anode of V12. The video pulse rise time at this point is 10 m μ sec, the pulse base width is 40 m μ sec, and the repetition rate is about 4.25 Mc/s in one particular application. The overall linearity is good, and the differential non-linearity between channels

is negligible. (See Appendix 3).

Ultra-violet Indexing Strips

A better method for beam position indexing in a domestic receiver still employs light pulse pick-up, preferably from a low visibility ultra violet phosphor which may be conveniently mixed with the visible blue primary phosphor. From this pulse is derived a sinusoidal signal which is used to heterodyne the incoming equi-angle chrominance signal up to the colour switching frequency of the screen, which can then sample directly the chrominance information, as outlined earlier in this article.

If the manufacturing technology of the screen structure allowed indexing pulses to be generated whose rise times are very short i.e. less than 5 m μ sec, and a wideband amplifier followed the photo pickup, it should be possible to limit the amplitude of the indexing signals at the level corresponding to the 1% minimum beam current. From these limited rectangular pulses there may be derived the sinusoidal indexing signal. Provided that the maximum negative excursion of the approximately sinusoidal chrominance signal does not allow the beam current to drop below 1% of its maximum value (i.e. pulse

^{*} Associated Electrical Industries Ltd.

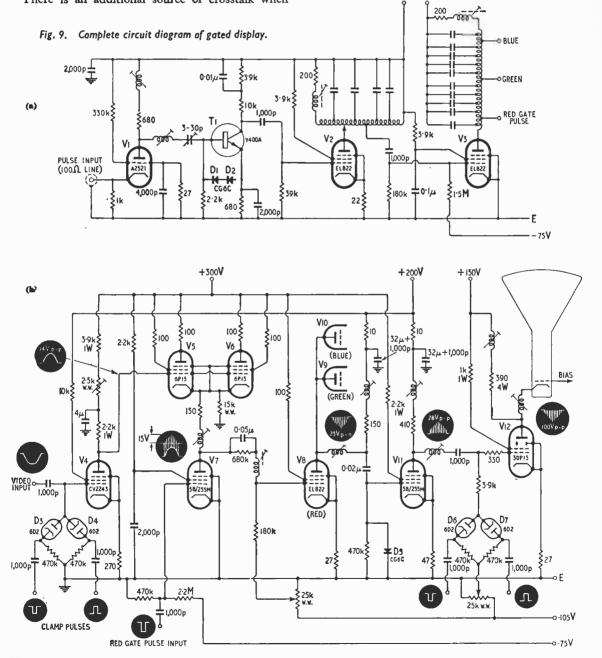
limiting level), no crosstalk will be caused by any change in phase of the chrominance signal.

In practice, it has been found difficult to make a screen structure of indexing phosphor strips of sufficient sharpness to allow this simple method to be used completely free from phase crosstalk. For example, for one experimental display tube, an indexing pulse rise time of 40 mµsec was measured. Whilst the use of rectangular chrominance pulses, as employed in the gated display, does not provide objectionable crosstalk, it has been found that the use of an approximately sinusoidal chrominance signal aggravates crosstalk. This happens even if the maximum negative excursion of the signal is kept

approximately sinusoidal chrominance information is applied directly to the screen structure, irrespective of indicating strip shape i.e. whether ideally rectangular or trapezoidal as found in practice. Consideration of Fig. 10 will explain this point.

It is seen that the ultra-violet indexing strip is placed behind the blue phosphor strip. The chrominance signal c, sitting on top of some luminance pedestal, will be approximately sinusoidal in shape. Let the colour shown be a saturated blue, then the indicating pulses will be generated as shown at p; from these pulses an indicating sinusoid s may be formed. Now let the phase of the chrominance sub-carrier be shifted in order to reproduce a

above the indicating pulse limiting level. +200V +300V There is an additional source of crosstalk when



WIRELESS WORLD, FEBRUARY 1961

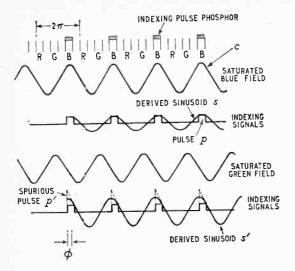


Fig. 10. Illustrating the development of crosstalk when using sinusoidal chrominance information. For diagrammatic clarity a point spot size has been assumed.

saturated green field. Assuming the green drive voltage to be the same as for the blue, we can see that part of the green sinusoid will generate a spurious indicating pulse p' as well as the regular indicating pulse p which is generated by a pre-set minimum beam current. Thus the sinusoidal indicating signal s' formed by both p and p' will be displaced in time as shown by ϕ (See Appendix 1).

Further colour errors may be introduced by unwanted changes in indexing frequency. If the transverse scanning of the phosphor strips should be non-linear, or if the pitch of these strips should vary as a result of manufacturing inaccuracies, then the frequency of the sinusoidal indicating signal will vary. It is essential that the phase of this signal be preserved if colour errors are to be avoided. In general, the phase response of a normal amplifier over a limited pass band is such that the phase angle ϕ varies more or less linearly with frequency, i.e., the envelope delay D is constant since $D = d\phi/d\omega = K$. In amplifying the sinusoidal signal the requirement is that $D = d\phi/d\omega = 0$ and this is satisfied by combining the indicating sinusoid amplifier with a suitable phase corrector (see Fig. 16)

Slow variations in line time-base linearity (e.g., a normal "exponential" sweep) and scan amplitude will be accommodated by this method, colour synchronization remaining good. It is possible, however, that apparent changes in linearity of a transient nature will result in areas of local colour errors. Such transients may be caused by flaws in the evenness of the display tube face plate.

In order that the colour synchronizing circuits shall not become inoperative in areas of picture black it is necessary to run the display tube with a minimum beam current of about 1% of the peak white value.

The chrominance signals illustrated in Fig. 10 have, in fact, been squared by the transfer characteristic of the display tube gun, but similar spurious signals are generated.

For the reasons given, it appears prudent to adopt a screen layout which might minimize the crosstalk and of many possible solutions to the problem of layout, two are here described. Case I.—(Using regular R, G, B, sequence phosphor strips).

Fig. 11 shows a phosphor strip structure in which there is an indexing strip in every gap between the R, G, B, strips. When scanned, the frequency of the indexing signal will be three times the colour repetition frequency and it can be shown that although the indicating signal may be modulated in amplitude by the luminance and chrominance signals it is not phase modulated (see Appendix 2). This indexing signal, after amplitude limitation and after a frequency division by three, may be u ed directly to control the colour circuitry of the receiver, provided that the frequency divider starts off in the correct phase at

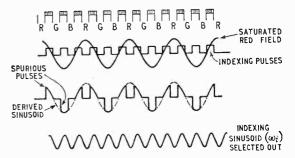


Fig. 11. Use of intermediate ultra-violet indexing strips.

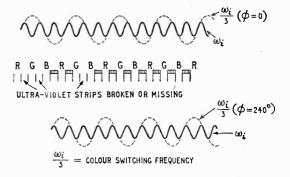


Fig. 12. Effect of broken or missing indexing strips.

the beginning of each line. Referring to Fig. 12 it can be seen that if the first ultra-violet strips at the beginning of the line sweep are unbroken, i.e., missing, this would be true; however, a broken ultraviolet strip would cause a phase error in the frequency division. In order to avoid this triple phase ambiguity of 0°, 120°, 240°, it is necessary to have at the beginning of each line a further set of strips which, on scanning, generate a frequency whose possible phases with reference to the indexing frequency uniquely determine the phase of frequency division. A suitable frequency for the second set of scanned strips would be at triplet repetition frequency, only two possible phases for frequency division would then be possible 0°, and 360°. It should be clear that these "run-in" strips should only exist at the beginning of the line sweep when no chrominance signals are applied to the tube, in this way there will be no cross modulation between the "run-in" signal and the video signal.

Fig. 13(a) shows a suitable layout for a practical

(Continued on page 95)

screen structure, and Fig. 13(b) shows a way in which a control signal may be derived. However, it should be pointed out that it may not be desirable to generate both signals by the same means, i.e., photoelectrically, and it is possible to pick off the "run-in" signals from secondary electron emission run-in" signals from secondary-electron emitting strips and a suitable collector within the display tube bulb.

The photocell P₁ will generate two signals, one at a frequency f_t i.e. "run-in" frequency, and one at $3f_t$. Component f_t will be present only at the beginning of scan where there is no video modulation. The filter F separates the two components and will have band-pass characteristics to allow for variations in scanning speed, etc. Component $3f_t$ is presented to a normally "closed" gate, this gate will be "opened" by a signal f_t . When the gate opens, the frequency divider provides an output of $\frac{3f}{3} = f_{\rm r} =$ colour switching frequency f_c . The component $f_{\rm c} = f_{\rm c}$ is then applied (a) back to the gate via a suitable equalizing delay, so that the divider will continue to work when the run-in signal has stopped, (b) to the chrominance control circuits of the receiver.

Since the component 3f, is not cross-modulated by the video signal the phase of the output control signal f_c will also be unaltered.

Case II.—(Using an alternating sequence strip structure.13)

Fig. 14 shows a different screen structure which will directly generate an indexing signal of correct frequency and free from cross-modulation effects.

It will be seen that red phosphor borders each side of the combined blue and ultra-violet indexing strip. Let the colour shown be a saturated blue, then the indexing pulses will be generated as shown at p; from these pulses an indexing sinusoid may be formed.

Now let the phase of the sub-carrier be shifted to reproduce a saturated green field. Assuming the green drive voltage to be the same as for the blue, we

START OF LINE SCAN

RUN-IN STRIP

NORMAL INDEXING STRIPS

 $3f_r$

G

В

R

G

В R

G

В R

G

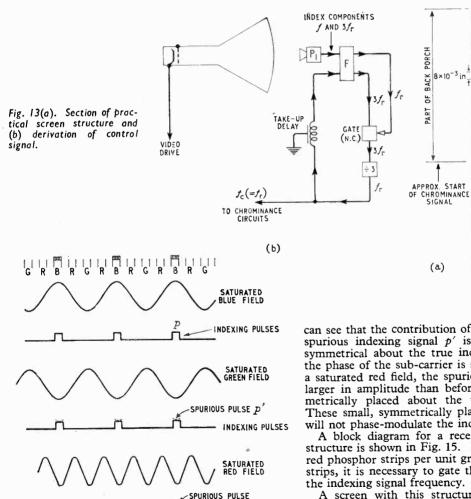


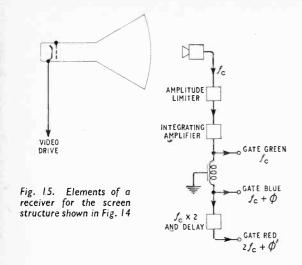
Fig. 14. Alternative screen structure with red-bordered combined blue and ultra-violet strips.

can see that the contribution of the green signal to a spurious indexing signal p' is not only small but symmetrical about the true indexing pulse. When the phase of the sub-carrier is shifted again to show a saturated red field, the spurious indexing pulse is larger in amplitude than before, but is again symmetrically placed about the true indexing pulse. These small, symmetrically placed, spurious signals will not phase-modulate the indexing signal.

A block diagram for a receiver using this screen structure is shown in Fig. 15. Because there are two red phosphor strips per unit group of white forming strips, it is necessary to gate the red signal at twice

A screen with this structure has the additional advantage of producing more red light than from a simple colour triplet. Therefore, less inert material need be mixed with the green and blue phosphors and the maximum brightness for a given beam current, will increase. However, it would not be easy to use

INDEXING PULSES



a tube with this screen structure in a non-gating receiver and it is doubtful whether the extra complexities in the video circuitry would cost less than the extra circuitry used for handling the "run-in" signals.

A complete colour receiver using a beam position indexing cathode ray tube and the N.T.S.C. proportioned signals is shown in block form in Fig. 16.

It has been shown that the formulation of the N.T.S.C. signal is not suited for direct application to the beam indexing tube. The question now arises whether it would be advantageous to modify the transmitted signal to the form suggested earlier in this report. Before making any recommendations on this it must be borne in mind that the formulation of

a compatible band-shared colour television signal should never be designed for the requirements of any particular type of display tube to the exclusion of all others. With the exception of contrast-law correction problems the N.T.S.C. formulated signal uniquely satisfies these general requirements:

(i) Compatibility. Compatibility on black and white display tubes is potentially good since the luminance composition of the colour signal is similar to the photoptic visibility curve of the eye, i.e., the luminance of colours shown by a black and white display would be the same as if seen direct by the eye and the subjective effect of this is to observe pleasing tones of grey in the picture.

A change to an equi-weighted luminance signal will adversely affect this compatibility. Moreover, the colour receiver would no longer obey the constant luminance principle unless some deficiencies in colour reproduction are tolerable.

(ii) Constant Luminance Principle. The composition of the luminance signal is inevitably involved with the relative contributions of the reproducing phosphors to white, if constant luminance operation is considered necessary with a simultaneous display.

The effectiveness of these two concepts is restricted by the present form of contrast-law correction and it is outside the scope of this article to comment further on this. However, it should be recognized that as permanent colour television standards are still unformed in the United Kingdom the possibility of re-scaling the luminance signal to match any new developments in phosphors ought not to be excluded. It is possible to modify the angular positions of the N.T.S.C. chrominance vectors to make them more suitable for use with a beam indexing display, but one attraction with the present formulation is that the two colour differ-

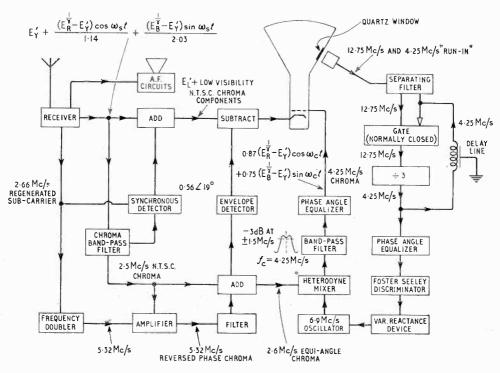


Fig. 16. Block diagram of complete beam index tube colour receiver working from an N.T.S.C. colour signal.

ence components are in exact quadrature. This fact alone provides such operational advantages that the benefit from the change would have to be proved significant.

Conclusions

The "beam indicating" or "beam index" display tube of the kind described can provide superior pictures, both in colour and black and white, to the shadow mask cathode ray tube. Whilst the former tube is relatively cheap to make, it must appear disappointing that, at the present state of the art, the costing estimate of a receiver with such a tube and all the refinements necessary to produce correct colour reproduction, is not significantly less than the ordinary three-gun shadow mask receiver. Whilst certain economies may be effected in the exactness in operation of the signal translating apparatus already described, it appears necessary to employ line time bases with non-linearities of the order of 1% if objectionable colour errors are to be avoided.

It can be said that if this figure for line time base non-linearity is considered impracticable for cheap, mass produced receivers, and the subsequential colour errors are accepted, the remaining advantage in using the beam indexing display is the superiority in the reproduction of black and white pictures. Therefore, until simple circuitry can be devised which permits the use of line time base non-linearities of some 7% and yet secures satisfactory colour reproduction, the single-gun beam indexing display cannot be considered as a potential successor to the well-established, three-gun shadow mask display.

Acknowledgements

The above review of some of the problems of beam indexing tubes formed part of a programme on colour television displays carried out at the Applications Laboratories of the Radio & Electronic Components Division of Associated Electrical Industries Ltd. and the author wishes to thank the company for permission to publish these results. In particular, the author thanks the Divisional Engineering Manager, Mr. C. L. Hirshman for helpful criticisms of the review's contents and Mr. D. W. Furby for his design of the pulse generator using an avalanche transistor.

References

- ¹¹ British patent No. 807,871, Pye Ltd., and W. R. Cheetham and W. G. Parr, 1959. British patent No. 818,669, Murphy Radio Limited and H. A. Fairhurst, 1959.
- ¹² G. B. B. Chaplin et alia, "A Method of Designing Avalanche Transistor Trigger Circuits", Proc. 1.E.E., Paper 2944E, Part B Supplement, May, 1959.
- ¹³ U.S.A. patent No. 2,752,420, Philco Corporation and W. G. Ehrich.

APPENDIX I

The generation of the spurious indexing signal is not only dependent on cross-modulation caused by the non-linearity of the display tube gun but on the simple scanning of the indexing phosphor structure. An attempt to illustrate this graphically has already been made in the text relevant to Fig. 10; a simple equation is derived below which identifies

the relative magnitudes of the cross-modulation parameters.

If the display tube has a linear transfer characteristic (i.e. contrast = unity) then the light output L from the whole screen can be expressed by

$$L = k \left[E_{v}' + E'_{c} \cos \left(\omega_{c} t + \phi \right) \right]$$

where E_{ν}' is the luminance signal.

 \mathbf{E}_{c} is a measure of saturation

 ϕ is a measure of hue

The generated indexing signal S is of the form $L(a_0 + a_1 \cos \omega t + a_2 \cos 2 \omega t + \dots a_n \cos n \omega t)$ Thus $S = Lk \left[E_y' + E'_c \cos (\omega_c t + \phi) \right] \left[a_0 + a_1 \cos \alpha t \right]$

$$a_1 \cos \omega_c t + \text{etc.}$$

=
$$Lk \left[E_{y'} \ a_o + a_o \ E_{c'} \cos \left(\omega_c t + \phi \right) + a_1 \ E_{y'} \cos \omega_c t + a_1 \ E_{c'} \cos \omega_c t \cos \left(\omega_c t + \phi \right) + a_2 \ E_{c'} \cos \omega_c t \cos \left(2 \ \omega_c t + \phi \right) + a_3 \ E_{c'} \cos \omega_c t \cos \left(2 \ \omega_c t + \phi \right) + a_4 \ E_{c'} \cos \omega_c t \cos \left(2 \ \omega_c t + \phi \right) + a_5 \ E_{c'} \cos \omega_c t \cos \left(2 \ \omega_c t + \phi \right) + a_5 \ E_{c'} \cos \omega_c t \cos \left(2 \ \omega_c t + \phi \right) + a_5 \ E_{c'} \cos \omega_c t \cos \left(2 \ \omega_c t + \phi \right) + a_5 \ E_{c'} \cos \omega_c t \cos \left(2 \ \omega_c t + \phi \right) + a_5 \ E_{c'} \cos \omega_c t \cos \left(2 \ \omega_c t + \phi \right) + a_5 \ E_{c'} \cos \omega_c t \cos \left(2 \ \omega_c t + \phi \right) + a_5 \ E_{c'} \cos \omega_c t \cos \left(2 \ \omega_c t + \phi \right) + a_5 \ E_{c'} \cos \omega_c t \cos \left(2 \ \omega_c t + \phi \right) + a_5 \ E_{c'} \cos \omega_c t \cos \left(2 \ \omega_c t + \phi \right) + a_5 \ E_{c'} \cos \omega_c t \cos \left(2 \ \omega_c t + \phi \right) + a_5 \ E_{c'} \cos \omega_c t \cos \left(2 \ \omega_c t + \phi \right) + a_5 \ E_{c'} \cos \omega_c t \cos \left(2 \ \omega_c t + \phi \right) + a_5 \ E_{c'} \cos \omega_c t \cos \left(2 \ \omega_c t + \phi \right) + a_5 \ E_{c'} \cos \omega_c t \cos \left(2 \ \omega_c t + \phi \right) + a_5 \ E_{c'} \cos \omega_c t \cos \left(2 \ \omega_c t + \phi \right) + a_5 \ E_{c'} \cos \omega_c t \cos \left(2 \ \omega_c t + \phi \right) + a_5 \ E_{c'} \cos \omega_c t \cos \left(2 \ \omega_c t + \phi \right) + a_5 \ E_{c'} \cos \omega_c t \cos \left(2 \ \omega_c t + \phi \right) + a_5 \ E_{c'} \cos \omega_c t \cos \left(2 \ \omega_c t + \phi \right) + a_5 \ E_{c'} \cos \omega_c t \cos \left(2 \ \omega_c t + \phi \right) + a_5 \ E_{c'} \cos \omega_c t \cos \left(2 \ \omega_c t + \phi \right) + a_5 \ E_{c'} \cos \omega_c t \cos \left(2 \ \omega_c t + \phi \right) + a_5 \ E_{c'} \cos \omega_c t \cos \left(2 \ \omega_c t + \phi \right) + a_5 \ E_{c'} \cos \omega_c t \cos \left(2 \ \omega_c t + \phi \right) + a_5 \ E_{c'} \cos \omega_c t \cos \left(2 \ \omega_c t + \phi \right) + a_5 \ E_{c'} \cos \omega_c t \cos \left(2 \ \omega_c t + \phi \right) + a_5 \ E_{c'} \cos \omega_c t \cos \left(2 \ \omega_c t + \phi \right) + a_5 \ E_{c'} \cos \omega_c t \cos \left(2 \ \omega_c t + \phi \right) + a_5 \ E_{c'} \cos \omega_c t \cos \omega_$$

.... $a_n \mathbf{E}_{c'} \cos \omega_c t \cos (n \omega_c t + \phi)$

Extracting components at the fundamental frequency (ω_c) S becomes Lk $[a_o E_c' \cos (\omega_c t + \phi) + \frac{a_2 E_c'}{2} \cos (\omega_c t + \phi) + a_1 E_c' \cos \omega_c t]$

which shows that the amplitude and phase of S will be affected by the phase ϕ of the chrominance signal.

APPENDIX II

It has been stated in the text that with the use of an indexing strip between each colour phosphor an indexing sinusoid may be generated which is not affected by the phase of the chrominance signal. The key point in understanding this is that the generated indexing pulses are of equal mark/space ratio and therefore the even harmonic components are zero.

As in Appendix 1,

$$L = k \left[Ey' + E_c' \cos(\omega_c t + \phi) \right]$$

The generated indexing signal S is of the form $L [a_0 + a_1 \cos 3 \omega t + a_3 \cos 5 \omega t + \dots]$

$$\ldots a_n \cos (n+2) \omega_t$$

where n is not an even integer.

Thus S = Lk [Ey' + E_c' cos
$$(\omega_c t + \phi)$$
] $[a_0 + a_1 \cos 3 \omega_c t + a_3 \cos 5 \omega_c t + \text{etc.}]$

$$= \text{Lk} \left[a_o \text{ Ey'} + a_o \text{ E}_c' \cos (\omega_c t + \phi) + \frac{1}{2} \cos (\omega_c t + \phi)$$

$$a_1$$
 Ey' cos 3 $\omega_c t$ + a_1 E_c' cos 3 $\omega_c t$ cos ($\omega_c t$ + ϕ) + a_3 Ey' cos 5 $\omega_c t$ + a_3 E_c' cos 5 $\omega_c t$ cos ($\omega_c t$ + ϕ) + etc.]

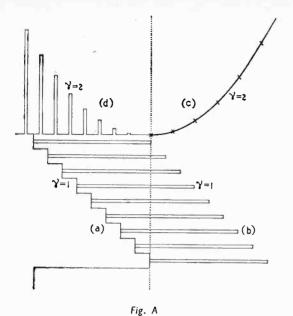
extracting the components at a frequency $(3 \omega_c)$, S becomes Lk $(a_1 \text{ Ey}' \cos 3 \omega_c t)$ which shows that the generated indexing sinusoid will be unaffected by the phase (ϕ) of the chrominance signal.

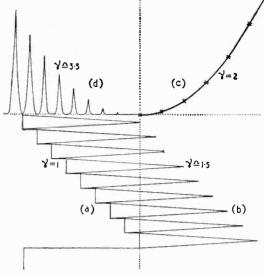
It should be pointed out, though, that any manufacturing inaccuracies of the strip structure, or any sudden change in scanning linearity can cause even-harmonic components to appear; this will be accompanied by a colour error in the reproduced picture.

APPENDIX III

The actual figures for the linearity of the complete gate circuit are not stated because the overall linearity (i.e. picture contrast or "gamma") including the display tube, depends on:—

(a) The shape of the gating pulses entering the gate. Fig. A illustrates the formation of a simple gated step wedge by the gate circuit as shown in Fig. 9





when ideal rectangular gating pulses are available. calculation shall twill be seen from (b) in Fig. A that the overall increased by

contrast of the reproduced picture is that of the display tube (for which adequate correction is usually made in the formulation of the video signals

at the transmitter).

Fig. B illustrates the reproduction of the same step wedge when only bandwidth-limited gating pulses are available. In practice trapezoidal pulses are used, although triangular pulses are shown in the figure. Now the phosphor excitation is proportional to the area under the pulses as shown in (d), it can be seen that there will be a considerable reduction in low level excitation. (Notice the reduction in base width.) For the triangular pulses a

calculation showed that the picture contrast may be increased by 1.5. This clearly establishes the need for maintaining a good pulse shape, at least until the gate proper. Such residual contrast in excess of unity can be corrected by means of judiciously introduced non-linearity in the main amplifier.

Fig. B

(b) Subsequent integration of the pulses in amplifier following the gate. In practice, the effect of integration has not been proved detrimental to picture quality, because the bandwidth of the main amplifier is quite adequate to handle the trapezoidal gate pulses.

(c) Spot modulation defocusing. No measurements on this possible source of contrast change are avail-

able

BOOKS RECEIVED

Phototubes, Edited by Alexander Schure. A mainly non-mathematical survey of the field of photoelectricity. The history of the photoelectric effect is discussed and the theory behind the operation of modern devices is explained. A chapter is included on the design of phototube-operated amplifiers designed to perform a variety of functions. Pp. 88; Figs. 40. John F. Rider Publisher, Inc., 116, West 14th Street, New York 11, N.Y.

Electronics and Nucleonics Dictionary, by Nelson M. Cooke and John Markus. This second edition contains over 12,000 definitions of terms. Attention has been paid to modern practice in hyphenation and usage. The range has been extended to cover the related field of nuclear energy technology and new developments in electronics. Where American usage is at variance with British, this is noted. Pp. 543; illustrated. McGraw-Hill Publishing Company, Ltd., McGraw-Hill House, 95, Farringdon Street, London, E.C.4. Price 93s.

Fundamentals of Semiconductors, by M. G. Scroggie. The level of treatment is at an intermediate stage between the simplified layman's guide and the advanced textbook. The whole field is covered, from basic electron theory to short descriptions of electroluminescence, Hall effect, and masers. Pp. 160; Figs. 129. Gernsback Library, Inc., 154, West 14th Street, New York 11, N.Y. Price \$2.95.

A Simple Approach to Electronic Computers, by E. H. W. Hersee. Concerned with principles rather than practice, the book explains to the layman the operation of simple digital and analogue computers. Non-mathematical in treatment, it deals with most of the basic computing-circuit elements and methods in general terms. Pp. 104; Figs. 27. Blackie and Son, Ltd., 16-18, William IV Street, Charing Cross, London, W.C.2. Price 12s 6d.

How to Install and Service Auto Radios, by Jack Darr.. A practical book on car radios. Well known to readers of Wireless World for his humorous articles on radio servicing, Mr. Darr writes in a readable style, giving helpful advice to servicemen in all phases of their dealings with car radio installations, including transistorized and hybrid types. Pp. 154; Figs. 101. Chapman and Hall, Ltd., 37, Essex Street, London, W.C.2. Price 26s.

Radar and Collision—A Handbook for Mariners, by L. Oudet. A discussion of the principles and practice of the avoidance of collision between radar-equipped ships. Seeks to impress the concept of intelligent use of radar facilities, rather than reliance on its capabilities as a "magic box." Examples of actual collisions are used to illustrate the arguments. Pp. 89; Figs. 36. Hallis and Carter, 25, Ashley Place, London, S.W.1. Price 15s.


MANUFACTURERS' PRODUCTS

NEW ELECTRONIC EQUIPMENT AND ACCESSORIES

Transistor I.F. Transformers

SHOWN in the illustration is a new miniature 10.7-Mc/s i.f. transformer introduced by Denco for use in transistor v.h.f./f.m. receivers. The transformer (IFT15) consists of two coupled circuits with tapped primary and secondary windings each tuned by polystyrene-foil fixed capacitors. Adjustment is by means of the customary dust-iron core. The unloaded "Q" of each winding is said to be approximately 70 at 10.7Mc/s and the working bandwidth 250kc/s (-6dB points).

There is a companion ratio-detector transformer



Denco 10.7-Mc/s i.f. transformer for transistor v.h.f./f.m. receivers.

(RDT2) having a bifilar secondary winding and an effective bandwith of 220kc/s.

I.F. and discriminator transformers are provisionally priced at 10s 6d each and the makers are Denco (Clacton), Ltd., 357-359, Old Road, Clacton-on-Sea, Essex.

Transistor Test Set

IN the compact mains-operated Beulah Electronics Model D900, variable input currents (up to 1mA) and collector voltages (up to 25V) are provided for measuring transistor direct-current gains and leakage currents



Beulah Electronics Model D900 transistor test set.

with the aid of an external meter. This instrument can also measure the a.c. gain of a transistor in situ. To do this the transistor is connected in an oscillatory circuit in the test set and the feedback decreased until oscillations as indicated by a flashing meon just cease. The degree of feedback then gives a measure of the current gain. The oscillations have a high harmonic content which also allows them to be used as an a.f. and r.f. signal tracer source. The model D900 costs £10 and is available from Beulah Electronics of 138 Lewisham Way, New Cross, London, S.E.14.

A.M./F.M. Signal Generator

THE Taylor Model 61A contains both an a.m. and a f.m. (or sweep) generator. C.w., a.m., f.m. or swept signals or, alternatively, a combination of a swept and a c.w. or a.m. signals can be obtained. The a.m. (or c.w.) generator covers from 4 to 120Mc/s on fundamentals: the f.m. (or sweep) generator covers from 4 to 12Mc/s as well as from 70 to 120Mc/s (also on fundamentals). The f.m. deviation is at 400c/s and can be continuously varied up to ± 100 kc/s; the sweep deviation is at 50c/s and can be continuously varied



Taylor Model 61A a.m./f.m. signal generator.

up to $\pm 1 \text{Mc/s}$. The r.f. output is 100 mV, and a 0 to 120 dB attenuator is provided. Up to three crystals can be mounted internally for calibration purposes. This generator costs £55 and is manufactured by Taylor Electrical Instruments Ltd., of Monurose Avenue, Slough.

D.C. Milli-microvoltmeter

THE Keithley Model 149 has 13 overlapping ranges with full-scale deflections extending from as low as $0.1\mu V$ up to 100 mV (d.c.). The stability after an hour's warming up is within $0.01\mu V$ per hour or $0.03\mu V$ per 8 hours: the noise with the input short circuited is less than $0.003\mu V$ peak-to-peak. The response speed is within one second except on the $0.1\mu V$ f.s.d. range where it is within two seconds. The input resistance is $10^{5} M\Omega/V$ on the ranges up to $100\mu V$ f.s.d. and $10M\Omega$ on all ranges above this. On many of the scales (but not the 0.1 or $0.3\mu V$ f.s.d. ranges) zero suppression up



Keithley Model 149 d.c. milli-microvoltmeter.

to 100 times full scale is possible. A 10V, 5mA output for feeding a recorder is also provided. This instrument utilizes a 100 c/s mechanical chopper followed by a resonant amplifier and synchronous detector. It costs £352 and is distributed in the U.K. by Livingstone Laboratories, Ltd., of Retear Street, London, N.19.

New Elapsed-time Indicators

EACH indicator in the new Industrial Instruments "Selachron" range contains a small replaceable electro-chemical cell. As current is passed through the cell the anode is consumed so that its remaining length indicates the elapsed time. Each indicator is $2\frac{1}{8}$ in long, has a diameter of lin and weighs less than 202. Different models cover maximum elapsed times from 100 to 10,000 hours and a.c. or d.c. inputs from 6 to 300V. Different input voltages and a.c. are catered for by the use of suitable dropping resistors and semiconductor half-wave rectifiers respectively. The current consumption of these



Electro-chemical elapsedtime indicator by Industrial Instruments.


units ranges from a maximum of 4.7mA for a 100-hour indicator down to 0.065mA for a 10,000-hour indicator. These indicators cost £2 5s each and the address of their manufacturer is Industrial Instruments Ltd., of 9 Paved Court, Richmond, Surrey.

Miniature I.F. Transformers

THE Wireless Telephone Company (one of the Plessey group) has introduced a new range of miniature i.f. transformers for portable transistor receivers with intermediate frequencies within the range 450-480kc/s.

Chief feature of the new transformers is the parallel mounting of the coils which gives stable coupling and compact assembly. The ferrite-cup cores are potted in an epoxy resin which ensures good mechanical rigidity and resistance to vibration. Can size has been reduced to 1 k × k × k in high.

Double-tuned transformers are used in the first two stages and a single-tuned unit in the third with diode and i.f. by-pass capacitor included in the can. Alignment is carried out by adjustable dust cores mounted



Wireless Telephone Co.'s new miniature i.f. transformers for transistor receivers.

in a novel way. In place of the usual threaded core a plain core is bonded to a polystyrene screw working in a threaded hole in the coil former. This provides a robust screw for adjustment by an ordinary metalbladed screwdriver, and it also allows the cores to be wax sealed after final trimming.

Of special interest to production engineers is the use of a colour coded indent to identify each transformer The indent enables an operator to orient the transformer correctly when assembling a receiver chassis.

Further details can be obtained from the Wireless Telephone Co. Ltd., Hallamgate Works, Crookes Road, Sheffield 10.

Multi-band Short-wave Aerial

THE SWL7 wire-trap aerial, as it is styled, is intended to provide efficient reception on the seven short-wave broadcast bands of 11, 13, 16, 19, 25, 31 and 49 metres. Briefly the principle involved is that if a tuned circuit, or its electrical equivalent, is inserted at each of two points along a random length of wire they behave as insulators at the frequency to which they are tuned and the section of wire between them behaves as an efficient half-wave dipole at that frequency. Like an orthodox dipole its efficiency is well maintained over a limited range of frequencies either side of the resonant frequency.

By inserting a number of traps along the aerial on either side of the centre point and with pairs adjusted to "look like" insulators at one of the above short-wave broadcast bands, a single-wire can be made to function as a number of separate half-wave dipoles with a single low-impedance feeder connected to the electrical centre of the system. And the feeder will be satisfactorily matched to the aerial on all bands. This is the basic design of the SWL7. Practically it covers seven shortwave bands. It costs £7 complete and including 100ft of 75 Ω twin-wire feeder.

Aerials functioning on any desired combination of bands can also be supplied and further details are obtainable from Mosley Electronics Ltd., 15 Reepham Road, Norwich, Norfolk.

FEBRUARY MEETINGS

Tickets are required for some meetings: readers are advised, therefore, to communicate with the secretary of the society concerned.

LONDON

1st. Brit.I.R.E.—"A fast electroniclst. Brit.I.R.E.—"A fast electronically scanned [radar] receiving system" by Dr. D. E. N. Davies at 5.30 at the London School of Hygiene, Keppel Street, W.C.1.
2nd. I.E.E.—"Silicon power rectifiers" by A. J. Blundell, A. E. Garside, R. G. Hibberd and I. Williams at 5.30 at Savoy Place, W.C.2.
7th. Brit.I.R.E.—"Tunnel diodes", joint meeting with Institute of Physics

joint meeting with Institute of Physics and Physical Society, at 2.15 at 47 Belgrave Square, S.W.1. (Members only.) 7th. I.E.E.—"Magnetic properties of thin films for computing devices"

by E. M. Bradley at 5.30 at Savoy Place, W.C.2.

Brit.I.R.E.—"Perseus, 8th. medium-scale data processing system"
by G. Emery at 5.30 at the London
School of Hygiene, Keppel Street,

W.C.1.

8th. Women's Engineering Society.

—"Space flight" by a member of the British Interplanetary Society at 7.0 at 45 Great Peter Street, S.W.1. 8th. British Kinematograph Society.

—"Past, present and future trends in sound recording techniques" by F. W. Rennie at 7.30 in the Mezzanine Cinema, Shell-Mex House, Strand, W.C.2.

9th. Radar & Electronics Asso-ciation.—"Digital computers" by A. St. Johnston at 7.30 at the Royal Society of Arts, John Adam Street, W.C.2.

W.C.2.

10th. Television Society.—"Transistorized distribution amplifiers" by B. Marsden at 7.0 at the Cinematograph Exhibitors' Association, 164 Shaftesbury Avenue, W.C.2.

13th. I.E.E.—Discussion on "The standard of the standard membership, what is

13th. I.E.E.—Discussion on "The road to corporate membership: what is the responsible experience required?" opened by A. H. Mumford and D. S. Rolfe at 6.0 at Savoy Place, W.C.2.

14th. Brit.I.R.E.—"Some psychoacoustic and engineering aspects of hearing aid design" by J. Jessop at 5.30 at the London School of Hygiene, Keppel Street. W.C.1.

5.30 at the London School of Hygiene, Keppel Street, W.C.1.
14th. I.E.E.—Discussion on "Technical teacher training" opened by Dr. F. T. Chapman at 6.0 at Savoy Place, W.C.2.

"Ich. I.E.E.—Faraday Lecture "Transistors and all that" by L. J. Davies at 6.0 at Central Hall, S.W.I. 17th. B.S.R.A.—"Organ pipes and reeds" by H. Willis at 7.15 at the Royal Society of Arts, John Adam Street, W.C.2.

Brit.I.R.E.—Discussion 22nd. transistorized medical and biological electronic equipment at 5.30 at the London School of Hygiene, Keppel Street, W.C.1.

W.C.1.

22nd. British Kinematograph Society.—"Carbon in motion picture engineering and electronics" by A. C. Conford at 7.30 at the Central Office of Information, Hercules Road, Westminster Bridge Road, S.E.1.

23-d Television Society—"Pro-

23rd. Television Society.—"Programme problems and possibilities associated with Monitor by Huw Wheldon at 7.0 at the Cinematograph Exhibitors' Association, 164 Shaftesbury

Avenue, W.C.2.

28th. Society of Instrument Technology.—"Three terminal bridge nology.—"Three terminal bridge measurements and automation" by Dr.

V. S. Griffiths at 7.0 at 26 Portland Place, W.1.

BIRMINGHAM

22nd. Television Society.—"Television on Royal occasions" by T. H. Bridgewater at 7.0 at the College of Advanced Technology, Gosta Green. Television Society .- "Tele

BRISTOL
14th. Television Society.—"Television advertising—the first five years" by D. Ingram at 7.30 in the Colston Room, Hawthorns Hotel, Woodland Room, Hawth Road, Clifton.

15th Brit.I.R.E. — "High speed digital applications of transistors" by M. L. N. Forrest at 7.0 at the College of Science and Technology.

CARDIFF

Brit.I.R.E.—"The principles 8th. of analogue to digital computer conversion" by J. L. W. Churchill at 6.30 by J. L. W. Churchill at 6.30 e Welsh College of Advanced sion " at the Technology.

CHELTENHAM

24th. Brit.I.R.E.—" Design aspects and characteristics of long-distance waveguide communication systems Dr. A. E. Karbowiak at 7.0 at the North Gloucestershire Technical College.

CHESTER

23rd. Society of Instrument Technology.—"The atomic clock" by J. V. L. Parry at 7.0 in the Lecture J. V. L. Parry at 7.0 in the Lecture, Administration Building, The Associated Ethyl Co., Oil Sites Road, Ellesmere Port, Wirral.

EDINBURGH

8th. Brit.I.R.E.—" Measuring stability and spurious modulation spectra of high-quality oscillators" by A. L. Whitwell at 7.0 at the Department of Natural Philosophy, The University, Drummond Street.

3rd. Society of Instrument Technology.—"Instrumentation in radio astronomy" by Dr. H. P. Palmer at 5.30 at the Administration Building, Esso Refinery.

GLASGOW

9th. Brit.I.R.E.—" Measuring stabihity and spurious modulation spectra of high-quality oscillators" by A. L. Whitwell at 7.0 at the Institution of Engineers and Shipbuilders, 39 Elmbank Crescent.

15th. Brit.I.R.E.—"Inertial naviga-tional systems" by Wing Cdr. E. W. Anderson at 7.0 at the Adelphi Hotel.

MANCHESTER

2nd. Brit.I.R.E.—"The manufacture of television tubes" by P. Funnell at 7.0 at Reynolds Hall, College of Technology.

SOUTHAMPTON


22nd. Brit.I.R.E.-" The application of computers to commercial problems" by N. D. Hill at 7.0 at the Lanchester Building, the University.

WOLVERHAMPTON
8th. Brit.I.R.E.—"Computers and mathematics" by R. Wooldridge at 6.15 at the College of Technology, Wulfruna Street.



Model B100

Transistorised Amplifier for 12 volt operation. Output 12 watts. Inputs for microphone and music. Minimum battery consumption-maximum effici-



Model GP100

AC operated general purpose high quality Amplifier. 4-way Input Selector-Bass and Treble controls. 10/12 watts output.

> Full details available on request



WIRELESS WORLD, FEBRUARY 1961

RANDOM RADIATIONS

By "DIALLIST"

Colour Television

MYSELF, I'm glad that the Postmaster-General hasn't approved the starting of a colour television service by the B.B.C. There's no doubt that the B.B.C. could make a good job of it with satisfactory and completely compatible transmissions; but I don't feel that the time is yet ripe, or that it will be until much cheaper receivers have been developed. And they must be such that their adjustments stay put and don't call for constant, or at any rate frequent, fiddling with delicate controls; otherwise they'd be of little use to the man-in-the-street, and he'd quickly be put off buying by tales of tribulations of his friends who had taken the plunge and gone in for colour receivers. The very fact that a service was in being would in all probability give him the idea that prices of colour sets would quickly come down to his sort of figure and would have a distinctly harmful effect on the sale of black-and-white receivers. Much better—don't you think?—that people shouldn't be led to believe that colour television is just around the corner.

It'll Come

Colour television will undoubtedly come, but I don't think that when it does it will be done by any of the systems so far developed. Something much less complicated and fiddly is needed and I think there's no question that it will come along in time. Till then let's be content with the monochrome system and put money

and brains into improving that. The TV receiver, when you come to think of it, is now vastly better than it was only a few years ago. The number of outside-the-cabinet knobs has been steadily reduced by increasing the number of inside pre-set controls and by introducing refinements such as automatic brightness control. And there are other similar improvements. Anyhow, we mustn't put on colour TV until we're certain that it won't be a flon.

U.S. Television DX

AN American reader tells me that there is a strong body of enthusiasts for long-distance v.h.f./f.m. and television reception in his country and in Canada. They have formed The American Ionospheric Propagation Association which now has members all over the world. Should any DX-minded reader of Wireless World wish for particulars, the address of the association is: c/o 68 Amber Street, Buffalo 20, N.Y., U.S.A. I've often seen accounts in American magazines of long-distance reception of television programmes and I know that London has been received in or near New York under freak conditions. My correspondent doesn't appear to have picked up any of our TV stations, but he says he is going " to keep his eyes peeled for London this winter." Here's wishing him success. I don't suppose that a standard American receiver would answer unless it were specially adapted. For one thing, their images are negative, the sync and the intervals being not blacker than black, but whiter than white. I wonder if the real enthusiasts get British sets.

Some Telescope!

THE Americans, I see, are to build a gigantic radio telescope in the Allegheny Mountains of West Virginia. Our own at Jodrell Bank, with its reflector bowl 250 feet in diameter, is a pretty sizeable affair; but the new American 'scope will quite dwarf it, for it is to have a bowl no less than 600 feet in diameter. Carried by 256 railway wagon wheels, this can be revolved on a circular rail track. It is stated that its range will be 38,000 million light years-and a light year is quite some distance, being in round figures six million million miles. Our Jodrell Bank telescope has made some remarkable discoveries about outer space and the bodies existing in it. Still more astonishing results are to be expected from the device in the Allegheny Mountains when it gets to work. It should also be of great value for tracking space vehicles launched by man and for obtaining data transmitted from them to earth. The cost is estimated at £29M!

Television in Eire

A TELEVISION service is due to start in the Dublin area before the end of this year. From this beginning TV will be extended gradually over the whole of Southern Ireland. Since there are already the best part of 100,000 405-line sets in use in the country for the reception of B.B.C. and I.T.A. transmissions in Northern Ireland, a 405-line standard is to be adopted, to begin with at any rate. What standard will finally be used hasn't yet been decided, but presumably it will be governed by the decision taken in this country. It won't be an easy business to provide a service giving national coverage, for there are many mountainous districts and they always mean headaches for planning engineers. The solution may well be similar to what we have developed in Wales, Scotland and other hilly districts, a few high-powered stations and the gradual building up of a network of low-powered relays. I don't suppose that the system will ever be so com-

CONFERENCES AND EXHIBITIONS

We regret the omission of the dates of the British National Radio and Television Show from the list of conferences and exhibitions in our January issue. Since going to press with that issue we have also obtained details of other forthcoming events. The following should therefore be added to the list given in our last issue:-

Leipzig Spring Fair (Leipziger Messeamf, Post Box 329, Leipzig C1) Mar. 5-14 Leipzig

Mar. 20-25 Radio & Electronic Engineering Convention Sydney (Institution of Radio Engineers (Australia),

157 Gloucester Street, Sydney, N.S.W.) National Radio and Television Show Earls Court, London

Aug. 23-Sept. 2 (Radio Industry Exhibitions Ltd., 59 Russell Square, London, W.C.1)

Firato-International Radio Show Sept. 1-8 Amsterdam (Firato Secretariat, Emmalaan 20, Amsterdam)

Sept. 14-25 French Electronics, Radio & Television Show (Fédération Nationale des Industries Electroniques,

23 rue de Lubeck, Paris XVI)

Paris

plete as our own, for that would cost a great deal of money and Southern Ireland's population is scattered.

Not Dead Yet

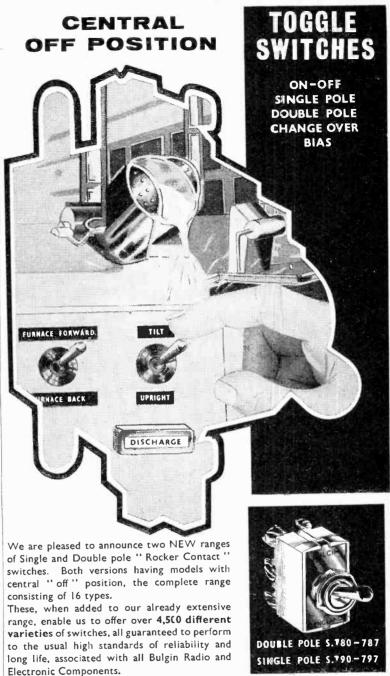
FOR some time there have been those who say that the valve is on the way out; but it's still a very long way from being a back number, for there are so many things that it can do and that transistors can't-not yet, at any rate. It's difficult, for instance, to imagine the output stage of a high-powered transmitter being worked by any sort of semiconductor devices. That may come, but it's still a long way off. Meantime, interesting developments continue to be made in the world of valves. For example, the compactrons, tiny multiple valves, each containing several sets of electrodes within its small envelope. I confess that I've never been very keen on multiple valves myself, largely because if the single heater goes west you may lose the equivalent of a pair or a trio of valves at one blow. But that may be an old-fashioned idea, for people today don't seem to fight shy of them.

Components on Show

THE 1961 Radio and Electronic Components Show will be held in Olympia and it will be at least three times as big as those of yesteryear which were somehow fitted into one big room at Grosvenor House, with latterly a small overflow into a nearby building. To me the Components Show has always been one of the highlights of the year. It'll go on being a highlight, but it's now to be held every other year. This year's will be of special interest because it is to include components for computers, for the controlling mechanisms of machine tools, for man-made satellites, for guided missiles and for apparatus used in nucleonic engineering.



WIRELESS WORLD, FEBRUARY 1961





A. F. BULGIN & CO. LTD., BYE PASS ROAD, BARKING, ESSEX

Telephone: RIPpleway 5588 (12 lines)

By "FREE GRID"

Diary Worry

WE have had our Wireless World Diaries in use for a few weeks now, and many of us have had occasion to use the information on one or more of the eighty data-packed pages which precede the actual diary.

I received my Diary as a gift from the Editor and I am, therefore, a little worried about a recent decision of the High Court in which it was laid down that for income-tax purposes such a gift should be rated at its second-hand value. To unthinking people such a value in the case of a diary—even a Wireless World one—would be a small fraction of the few shillings at which it was priced when new.

But some diaries, unlike a suit of clothes which was actually the testcase gift dealt with by the court, have a habit of increasing in value enormously when second hand. This is obvious when one considers what the original diaries of Pepys, Evelyn or even Nell Gwynne would fetch on the open market today. As was recently pointed out, parts of Pepys diary were so severely critical of certain personalities of his day that they have never been published, and this greatly enhances their potential value.

Naturally my own year-by-year diary contains many references to famous names in the world of wireless, and in some cases critical remarks which could bring me a tempting offer from certain sensational newspapers, as any income-tax inspector would quickly realize. I hope, therefore, that next year the Editor will make it a suit of clothes (vital statistics $40-in \times 38-in \times$ 29-in) and I will buy my own diary.

As for the Wireless World Diary, I have nothing but praise for the data pages and it is only the actual diarv section for which I have any criticism. I can't grumble at being told such an obvious thing as that Christmas Day falls on December

25th, as Wireless World has many readers in non-Christian countries who would not necessarily know this.

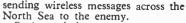
All the same, I do feel that rather than be told that Lammas falls on August 1st, I should have been informed of when the National Radio Show opens its doors. But maybe the show date was not known when the diary went to press.*

* It was not; but it was when the calendar of conferences and exhibitions in the January issue went to press. We regret the omission. The dates are Aug. 23 to Sept. 2.—ED.

C.I.D. Censured

WHEN a person as important as the chief of the C.I.D. writes his memoirs I always feel that he ought to take the utmost care to be meticulously accurate, especially when dealing with a technical subject like The late Sir Basil wireless. Thomson who was chief of the C.I.D. in the first world war rather let Scotland Yard down in that respect; at least that is my opinion.

In his book entitled "Queer People," which I recently picked up, he discusses the great German spy scare of 1914 when it only needed the flimsiest reason for reports to reach the C.I.D. that somebody was



Such a wireless spy scare was in evidence before the war started and I recalled a striking instance of it when writing on this subject in the issue of Wireless World for June 4th, 1937, although a natural modesty made me omit to mention being a witness of it.

It happened that an unfortunate girl was paying a visit to her brother in a certain naval dockyard where there was a powerful radio transmitter. By chance, she was standing within a few feet of the aerial mast when the operator started transmitting. The field strength was so great that the metal ribs of her "stays"—a commonplace appliance in 1914 were forced into electrical oscillation, they apparently resonating to a harmonic of the wave being radiated. The result was that sparks were observed to be leaping from her person to some earthed iron railings against which she was leaning, and she was promptly arrested.

This incident led to patriotic young men following girls in the interests of national security, especially the younger girls whose trailing tresses could so easily have concealed a primitive dipole. In my illustration it can be clearly seen that an alert young man's attention has been attracted by the suspicion-rousing coiffure of a young girl in the grounds of the old White City on which the B.B.C.'s new TV headquarters now stands. This patriotic following of girls led so frequently to the altar-or should be say halter -that the whole idea was later suspected to have been initiated by the

Sir Basil seems to dismiss the feasibility of spies using a radio transmitter in those days because, to quote his own words, "a Marconi transmitter needed a 4 h.p. engine to generate the wave." In actual fact with a standard Marconi 10-in spark coil and a couple of 12-volt car batteries with an aerial sus-pended down a chimney, I should be very surprised indeed if a spy could not have sent a message from the East Kent coast to the nearest point of the Belgian coastline occupied by the Germans, a distance of 40 to 50 miles; even if the enemy were using the—by modern standards-relatively insensitive magnetic detector.

wiles of women.

Such a transmitter as I have described, using a 12-cell 80 AH capacity storage battery, was the basic emergency transmitting equipment of a British ship in those days. The maximum current taken by the coil just before the make-and-break did its stuff was between 7 and 8 amps, which is, of course, not at all beyond the capabilities of a car battery of large capacity. Ships' emergency transmitters were expected to-and did-have a much greater range than 40-odd miles.



104

WIRELESS WORLD, FEBRUARY 1961



AVO instruments are in permanent use at many oil refineries

D.C. Amplifiers
Radiation Monitors
Valve Voltmeters
Multi-range Testmeters
Valve Testers
and other electronic
and nucleonic instruments




Hera Trail A



AVOCET HOUSE · 92-96 VAUXHALL BRIDGE ROAD · LONDON · S.W. I

Telephone: VICtoria 3404 (12 lines) Cables: Avocet, Sowest, London





Do you have a rectifier problem—a problem that Lucas Silicon Rectifiers can solve—not only from a technical point of view, but from a cost and quality-wise angle as well?

The low priced Lucas range of "DD00" rectifiers are specially designed for application where small size and low cost is essential.

Available with forward current ratings of up to 250mA. maximum at 70°C with reverse operating voltages of 50, 100, 200, 400 and 600 volts.

Technical data sheets and price list will be gladly sent on request and our sales and applications engineers will be pleased to discuss your particular problems and requirements.

Joseph Lucas Ltd.

G. & E. Bradley Ltd

SEMI-CONDUCTOR DIVISION Telephone Gladstone 0012 ELECTRAL HOUSE. NEASDEN LANE, LONDON, N.W.10

A Subsidiary Company of Joseph Lucas (Industries) Ltd.



VOLTAGE INDICATOR TUBE

OPERATING CHARACTERISTICS

Filament voltage
Filament current
Anode voltage
Grid resistor
Grid voltage for
max. light output
Anode current at
max. light output
Grid voltage for
zero light output
Anode current at
zero light output

-3V
Anode current at
zero light output





CLEAR, COMPACT, CERTAIN visual on/off Indication

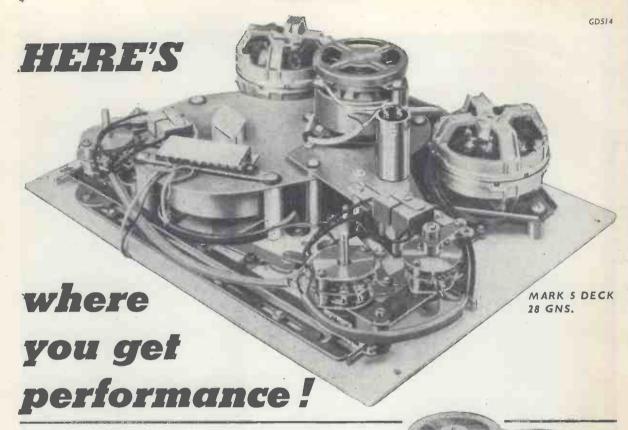
The DM160 is the smallest on/off voltage indicator tube available for transistorised equipments associated with industrial automation and instrumentation schemes. Convenient, reliable and economic this visual indicator is ideal in such applications as process control, counting and computing, equipment failure warning, and wherever changes in conditions must show with clarity and certainty.



Particularly suitable for portable equipments, this tube is a space-saver with an extremely small power consumption. Special features are its high sensitivity (3V Grid base), low filament power, and long operational life.

For further information on the DM160, simply write or 'phone Mullard House.

MULLARD LIMITED Mullard House Torrington Place London W.C.I: Telephone: LANgham 6633 Government and Industrial Valve Division



A tape recorder is only as good as its deck. This is where precision in manufacture and assembly is vital for professional standards of recording and reproduction. In the Brenell Mark 5 deck there's a rare combination of advanced technology and an almost-forgotten kind of craftsmanship.

The Mark 5 deck has a remarkable, new main motor of a type widely regarded as the most efficient to be used in tape recording. The HYSTE-RESIS SYNCHRONOUS MOTOR, with a balanced outer rotor and a heavy, statically and dynamically balanced flywheel. It brings 'wow and flutter' down to below .1% at 7½ ips!

This and the other components providing the specifica-tion shown below are assembled with fanatical care. Brenell Mark 5 (and all other equipment) production is an individual task which is repeatedly checked and tested. Nothing less than mechanical and electrical perfection will do.

At 28 gns., you'd be missing a great deal to pay less and there's no need to pay more.

Abridged specification
3 INDEPENDENT MOTORS
4 RECORDING SPEEDS
FAST REWIND in either direction. 1,200ft. reel rewound in 45

FAST REWIND IN COLORS

seconds.

WOW AND FLUTTER

Below .05% at 25 ips | 15 ips: 50/16,000 c/s ± 3db | 7½ ips | 60/12,000 c/s ± 3db | 7½ ips | 60/12,000 c/s ± 3db | 7½ ips | 60/12,000 c/s ± 3db | 7½ ips | 1½ ips | 60/14,000 c/s ± 3db | 7½ ips | 1½ ips | 60/14,000 c/s ± 3db | 7½ ips | 1½ ips | 7½ ips

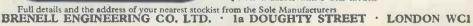
SELECTIVE FREQUENCY CORRECTION at 15, 7½ and 3½ ips. ACCEPTS 8½in. REELS, PAUSE CONTROL, DIGITAL REV. COUNTER, PROVISION FOR EXTRA HEADS.




TAPE RECORDERS:

3 STAR: 58 GNS. MK.5: 64 GNS. 3 STAR. R/P STEREO: 89 GNS. MK.5 R/P STEREO: £99.12.0

* 1 track available with 3 Star models






MK 5

3 STAR

DELAYED PULSE AND SWEEP GENERATOR

A versatile pulse generator designed to meet the need for a comprehensive instrument covering a wide range of pulse work. Four main facilities are provided: a pre-pulse, a main pulse delayed on the pre-pulse, a negative going sawtooth and a fast rising pulse formed from a pure line.



BRIEF SPECIFICATION

Period

Continuously variable from 0.9μ sec to 1.05sec i.e. 0.95c/s to 1.1Mc/s. Accuracy $\pm 5\%$.

Pre-pulse

40mμsec. 8V peak in 75Ω, positive going.

Main pulse

Width: Var

Variable from 0.09 µsec to 105 msec

士5%.

Amplitude: Control gives 4:1 attenuation of each

of four maximum outputs as follows: 5V max in 75Ω rise time $10m\mu sec$ 10V max in 150Ω rise time $<20m\mu sec$ 25V max in 600Ω rise time $<40m\mu sec$ 50V max in 1000Ω rise time $50m\mu sec$

Polarity: Positive or negative going.

Accuracy: ±2%.

Delay

Conclusion of pre-pulse to advent of main pulse, delay variable from $0.09\mu sec$ to 105msec. Accuracy $\pm 5\%$.

Sweep

D.C. coupled negative going sawtooth same width and delay as main pulse.

15V peak max.

Cable pulse

Obtained from short circuited pure line. One positive and one negative going pulse coincident with main pulse. $25m\mu sec$ wide 3V max in 75Ω , rise time $<8m\mu sec$.

Sync, trigger or single shot facilities provided. Full data available on request.



RANK CINTEL LIMITED


WORSLEY BRIDGE ROAD · LONDON · S E 26

HITHER GREEN 4600

e've come a long way since the crystal set era.

V.H.F., frequency modulation, stereo, big screen television — constant developments in the air create a constantly growing market. It pays to advertise to this market on television — a fact endorsed by the dealer himself.

> In a recent survey commissioned by Associated-Rediffusion, dealers mentioned television as being more successful than any other medium in helping them sell more television sets. In addition, more and more people are buying replacement television sets on styling. There is no better medium than television for actually demonstrating



An early valve receiver, 1923.

Look at the size of the replacement market for television sets in the

London area covered by Associated-Rediffusion. Nearly half

of the homes viewing Independent Television have sets three years old

or more. The following table shows the breakdown in detail.

	AGE OF PRESENT SET	TOTAL
Base of %-No. of informants		2088
Percentage who had present television set	Three years	14%
	Four years	12%
	Five years or more	18%

There is no better medium than television for driving home your sales

message in the face of increasing competition.

Manufacturers of all electrical goods advertising on

Associated-Rediffusion can reach over

8 million people in their homes, in London.

This represents a prosperous mass market


in an area where there is a huge replacement trade waiting to be developed.

Advertise on television in London-

on Associated-Rediffusion.

The above figures are quoted from the London Viewership Survey No. 4, commissioned by Associated-Rediffusion. John Talbot

(HOLborn 7888) will be pleased to let you have full details.





ASSOCIATED-REDIFFUSION

London's Television, Monday to Friday

Television House, Kingsway, London, W.C.2. Tel: HOLborn 7888 also Norfolk House, Smallbrook, Ringway, Birmingham 5. Tel: Midland 9151/2 and Peter House, Oxford Street, Manchester 1. Tel: Central 9867/8



type of resistor Specify



for

WIDEST

AND

FASTEST SERVICE

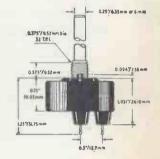
These famous

TROPICALISED POTENTIOMETERS

EX - STOCK

TYPE 'H'

robust, fully sealed—type approved for RCS.112A RCC. 122 patterns RVC3 and 4. Stock values from 500 ohms to 2.5M power rating $l\frac{1}{2}$ watts, maximum working voltage 750 D.C. Body diameter 1.562 inches.

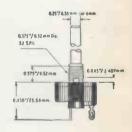


TYPE 'LH'

fully sealed miniature version of Type H. RCSC Type approved to Patterns RVCI and 2.

Stock values from 500 ohms to 3M, power rating $\frac{1}{2}$ watt, maximum working voltage 750 D.C.

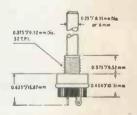
Body diameter 0.969 inches.



TYPE 'BJ'

for use where very small size and light weight are desirable. Fully sealed for tropical use. Stock value from 500 ohms to 3M, power rating $\frac{1}{4}$ watt, maximum working voltage 750 D.C.

Body diameter 0.781 inches.



THE RADIO RESISTOR CO LTD.

9-11 PALMERSTON ROAD, WEALDSTONE HARROW, MIDDLESEX

Telephone: HARrow 6347

Mk. 1 615.18.6.

Easy - to - build kit - sets of



highest quality at lower cost ++++++++++

"GLOUCESTER" STEREO KIT, Specially designed to meet the varying needs of different homes. Mk. I houses Record Player, F.M. Tuner, Stereo Amplifier, records, etc. Mk. II will house a Tape Deck in addition. 464in. long, 30in. high, 21in. deep. "In the white" for finish to personal taste.

Mk II £17.8.6

"COTSWOLD" HI-FI SPEAKER SYSTEM KIT. Acoustically designed enclosure "in the white" 26in. x 23in. x 15½in. housing a 12in. bass speaker with 2in. speech coil, elliptical middle speaker together with pressure unit to cover the full frequency range of 30-20,000 c/s. Complete with speakers, cross-over unit, lever control, etc.

"CHEPSTOW" EQUIPMENT CABINET
KIT. Occupies minimum floor space. Will house Record Player F.M. Tuner, Stereo, Amplifier and additional power amplifiers where needed.

Dim. 35 x 18 x 33in. high. £10.10.0



HI-FI SINGLE CHANNEL AMPLIFIER KIT. Model MA-12. 12 w. output, wide freq. range,

STEREO CONTROL UNIT KIT Model. USC-I. Push button selection, accurately matched ganged controls to ± 1 dB. Accepts inputs from most tape heads and any stereo or £17.19.6 mono pick-up.

HI-FI STEREO AMPLIFIER KIT. Model S-88. HI-FI STEREO AMPLIFIER KIT. Model 3-bo. 16 w. output, 20 mV. basic sensitivity (2 mV. available, 20/ extra). Ganged controls, Stereo/Monaural gram., radio and tape recorder inputs, Push-button selection. Two-tone grey metal eabinet. 255.6

6-W. STEREO AMPLIFIER KIT. Model S-33. 3 watts per channel, 0.3% distortion at 2.5 w/chnl., 20 dB N.F.B. Inputs for Radio (or Tape) and Gram., Stereo or Monaural, ganged controls. Sensitivity 200 mV.

HI-FI SPEAKER SYSTEM KIT. Model SSU-I.
Ducted-port bass reflex cabinet "in the white."
Twin speakers. With legs £11/12/6
£10.5.6 Ducted-port bass reflex cabinet "in Twin speakers. With legs £11/12/6

STEREO-HEAD BOOSTER KIT. Model USP-I. Hi-Fi Stereo pre-amplifier for low output Hi-Fi P.U.'s. Input 2 mV to 20 mV. Output adjustable from 20 mV. to 2 v. 40–20,000 c/s. Also suitable as low-noise R.C.-coupled high-gain monaural amplifier.

TRANSCRIPTION RECORD PLAYER, Mod. RP-IU. 4-speed A.C. motor. Ronette Stereo/Mono pick-up. Complete on plinth. £12.10.0 Ronette Stereo/

TAPE AMPLIFIER UNIT KITS. Models
TA-IM and TA-IS. This Combined Tape Record/ Replay Amplifier is available in both monophonic and Stereophonic models. Model TA-IM can be modified to the stereo version with modification

TA-IM £16.14.0; TA-IS, £22.4.0; TA-IC £6.

TAPE DECKS are now available as "packaged deals" with other equipment.

Details on request

5in. OSCILLOSCOPE KIT, Model O-12U. Has wide-band amplifiers, essential for TV servicing, F.M. alignment etc. Vertical frequency response 3 c/s to over 5 Mc/s, without extra switching T/B covers 10 c/s to 500 kc/s in 5 ranges £34.15.0

ELECTRONIC SWITCH KIT. Model S-3U. (Oscilloscope Trace Doubler). Enables a single beam oscilloscope to give simultaneous traces of two separate and independent signals. Switching rates approx. 150, 500, 1,500, 5,000 and 15,000 c/s. Sig. freq. response 10-100 kc/s. ± 1 dB. Separate gain controls and sync. output. Sig. input range 0.1-1.8 v. r.m.s. £9.18.6

CAPACITANCE METER KIT. Model CM-I U Direct reading $4\frac{1}{2}$ in. scale. Full-scale ranges 0- $100\mu\mu$ F, 0- $1,000\mu\mu$ F, 0- 0.01μ F & 0- 0.1μ F £14.10.0

DECADE CAPACITOR KIT. Model DC-1. Capacity values 100μμF to 0.111μF in 100μμF £5.18.6

VALVE VOLTMETER KIT. Model V-7A. 7 voltage ranges d.c. volts to 1,500 a.c. to 1,500 r.m.s. and 4,000 peak to peak. Resistance 0.1 Ω to 1,000 M Ω with internal battery. D.C. input impedance 11 M Ω . dB measurement has centrezero scale. Complete with test prods, lead and standardising battery.

R.F. PROBE KIT. Model 309-CU. Extends the frequency range of our V-7A to 100 Mc/s, and enables useful voltage indication to be obtained up to 300 Mc/s.

R.F. SIGNAL GENERATOR KIT. RF-IU. Provides extended frequency coverage on six bands from 100 kc/s.-100 Mc/s, on fundaon six bands from 100 kc/s, 100 Fig.s. on initial mentals and up to 200 Mc/s, on calibrated har-

GRID-DIP METER KIT. Model GD-IU. Functions as oscillator or absorption wave meter. With plug-in coils for continuous frequency coverage from 2 Mc/s. to 250 Mc/s. £9.19.6 Two Additional Plug-in Coils Model 341-U extend coverage down to 350 kc/s. With dial correlation curves, 15/-.

TRANSISTORISED VERSION. Model XGD-I. Similar to GD-IU. Fully transistorised with a frequency range of 1.75 to 45 Mc/s. £9.18.6

AUDIO WATTMETER KIT. Model AW-IU Up to 25 w. continuous. 50 w. intermittent.



Cost of Units £44 9 0
At an "all-in" price of £42 10 0
Pedestal Speaker legs £2/14/- optional extra.

Deferred Terms

Available on all orders above £10.

23In. SERVICE 'SCOPE KIT. Model OS-1 Light, compact portable for service engineers Dim. 5 x 8 x 14½in. long. Wt. 10½1b. £18.19.6

POWER SUPPLY UNIT KIT. Model MGP-I Input 100/120 v. 200/250 v., 40-60 c/s. Output 6.3 V., 2.5A A.C.; 200, 250, 270 V., 120 mA. max. D.C. £4.9.0 Output

MULTIMETER KIT. Model MM-IU. Ranges 0-1.5 V. to 1,500 V. A.C. and D.C.; 150μ A to 15A. d.c.; $0.2~\Omega$ to 20 M Ω . 41m. 50μ A meter.

AUDIO VALVE MILLIVOLTMETER KIT MODEL AV-3U. 1 mv. to 300 v. A.C. 10 c/s. to 400 kc/s.

AUDIO SIGNAL GENERATOR KIT. Model AG-9U. 10 c/s. to 100 kc/s., switch selected. Distortion less than 0.1%. 10 v. sine wave output metered in volts and dB's.



RESISTANCE - CAPACITANCE BRIDGE KIT. Model C-3U. Measures capacity 10 pF to $1,000\mu F$, resistance $100~\Omega$ to $5~M\Omega$ and power factor. 5-450 v. test voltages. With safety switch, £7.19.6

DUAL-WAYE TRANSISTOR RADIO KIT.
Model UJR-I. This sensitive headphone set is a fine introduction to electronics for any youngster.

TRANSISTORISED PORTABLE del RSW-I. 7 Transistors and three KIT. Model RSW-1. 7 Transistors and three diodes. For Short and Medium wave-bands (200–550, 90-200, 18-50, and 11-18 m.). In solid leather case fitted with retractable whip aerial. £20.18.6.

TRANSISTOR PORTABLE RADIO KIT. Model UXR-I. Pre-aligned I.F. transformers, printed circuit and a 7 x 4in. high-flux speaker. Real hide case.

HI-FI F.M. TUNER. Tuning range 88-108 Mc/s. For your convenience this is available in two units sold separately as follows: Tuner Unit (FMT-4U) with 10.7 Mc/s. I.F. output £3/2/- inc. P.T. I.F. Amplifler (FMA-4U). Complete with case and valves £10/10/6. Total £13.12.6

AMATEUR TRANSMITTER KIT. Model DX-100U. Covers all amateur bands from 160-10 metres. Self contained including Power Supply. Modulator and V.F.O. £78.10.0

"HAM" TRANSMITTER KIT. Model DX-40U. From 80-10 m. Power input 75 w. C.W., 60 w. peak controlled carrier phone. Output 40 w. to aerial. Provision for V.F.O.


VARIABLE FREQUENCY OSCILLATOR. KIT. Model VF-IU. From 160-10 m. Ideal for our DX-400 and similar transmitters. Price less valves £8/19/6. £10.12.0

BALUN COIL UNIT KIT. Model B-IU. lines of either 75 or 300 Ω impedance £4.4.6

Prices include free delivery in the U.K.

DETAILS OF THE	Please send me FREE CATALOGUE (Yes/No)
DAYSTROM LTD.	Full details of model(s)
DEPT. W.W.2 GLOUCESTER, ENGLAND A member of the Daystrom Group, Manufacturers of the	NAME (Block Capitals)
WORLD'S LARGEST-SELLING ELECTRONIC KIT-SETS	ADDRESS
****************	.,

TRANSFORMERS



TRANSDUCTORS

SATURABLE REACTORS



Saturable Reactors for controlling AC loads from .5kVA to 300kVA. Available for all standard AC supply voltages, single-phase and 3phase. Standard DC control volts: 12, 24, 36, 110 and 240 V.

All for 240 V Input. Other Supply Voltages as Required. CONTINUOUS RATING, Short Rating Transformers also available.

3-30	£110	5,000 A	5 V
8	£64	5,000 A	2.5 V
9	€94	5,000 A	4 V
	£98	10,000 A	2 V
	£127	20,000 A	3.5 V
	£130	30,000 A	2 V
	€59	700 A	10 V
	£103	2,000 A	10 V
	£66	I,000 A	10 V
	£62	900 A	10 V
	£38	500 A	10 V
	£28	300 A	10 V
	£80	800 A	20 V
60	£150	3,000 A	20 V
	£39	1,000 A	5 V
	£75	A 000,1	22 V
	£90	I,000 A	28 V

THREE-PHASE TRANSFORMERS

Input 400/440 V.

40 V 50 A 3-phase £40 230 V 50 A 3-phase £78 110 V 100 A 3-phase £90 4 V 5,000 A 3-phase £130

These and other Transformers can be supplied for 3-phase, 6-phase and 12-phase Rectifiers.





OLTMOBILE

VOLTAGE SELECTOR AUTO-TRANSFORMERS

Range: From 1.6% to 100% of Supply Volts in 64 steps of 1.6%. ON LOAD SWITCHING.

Single Phase Units 240 V VOLTMOBILES can be used 440 V by themselves or in the prim-15 A €28 £37 ary of another transformer to 30 A £39 £50 give very fine changes of output. Overvoltage avail-60 A £69 £81 able as extra. 100 A £99 £121



MOBILE RECTIFIER SETS

For 240 V. AC. The larger outputs are available for 3-phase supply. Full load DC Volts and Amps are stated.

		Pr	ices are wi	thout I	Meters and Reg	ulator	s.	
6 V	15	Α		£14	36 V	10 A		£26
6 V	50	Α		£47	36 V	20 A		£32
6 V	100	Α		£66	36 V	40 A		£42
2 V	10	Α		£15	36 V	60 A		£55
2 V	20	Α		£22	110 V	5 A		£32
2 V	30	A		£28	110 V	10 A		£42
2 V	60	Α		£45	110 V	15 A		£53
2 V	105	Α		£62	110 V	20 A		£67
2 V	210	Α		£83	110 V	25 A		£84
2 V	1,000	Α		₹185	220 V	130 m	Α	£15
4 V 📑	12	Α		£23	250 V	6 A		£49
4 V	20	Α		£27	250 V	10 A		£70
4 V	30	Α		£33	250 V	15 A		£89
4 V	60	Α		£41	250 V	20 A		£110
4 V	105	A		£70	1,200 V	225 m	Α	£30
4 V	200	A		£86		В	uilt in to c	rder-
4 V	750	Α		£262		S	tabilising Ci	rcuits-

.....£262

Built in to order—Ammeters—Voltmeters—Rheostats— Stabilising Circuits—Smoothing Circuits—Variacs.

CARRIAGE EXTRA on all units.

SPECIFIC ENQUIRIES are invited for Transformers and Rectifiers. We specialize in HEAVY CURRENT EQUIPMENT.

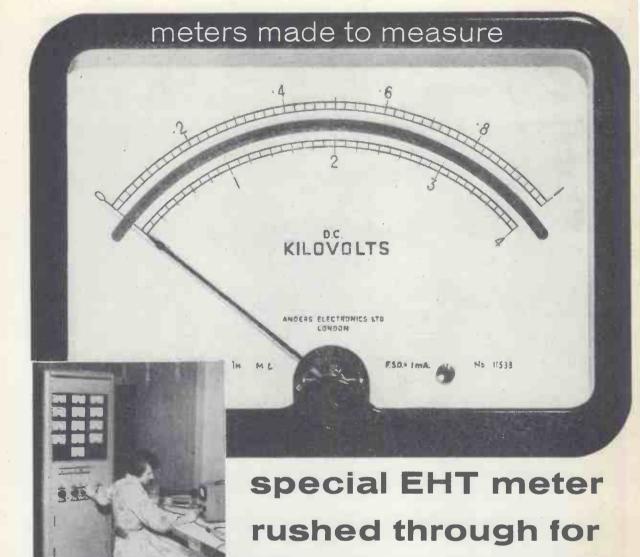
HARMSWORTH, TOWNLEY 2 JORDAN STREET, MANCHESTER 15. CENTRAL 5069

VENNER ACCUMULATORS LIMITED

Kingston By-Pass, New Malden, Surrey MALden 2442 A member of the Venner Group of Companies

smallest rechargeable accumulator in the world





This Multi-range E.H.T. Series 705 meter is one of a number of instruments supplied to the M.O. Valve Company Ltd. by Anders Electronics at very short notice. These meters are used in the M.O. Valve Company Production Test Equipment for Travelling Wave Tubes shown here. Just the kind of work Anders excel in: special meters for very special equipment. Anders are indebted to the M.O. Valve Company for their kind permission to illustrate this test gear.

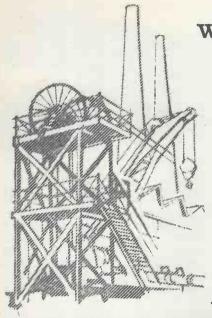
The Anders Instrument Centre is in a unique position to meet the most urgent, and the most unusual, meter requirements from production, development and research. Many standard meter ranges are available immediately from stock. Non-standard meters are calibrated, tested and normally ready within 10-14 days. All shapes; sizes from 1½" to the largest switchboard meters. All well-known makes and all types including moving coil, moving iron, thermocouples, electrostatic, dynamometers and full range of meter accessories. Anders would like to demonstrate the kind of service they can give you and look forward to your enquiries, by letter or by telephone.

MO Valve Company



103 Hampstead Road, London NW1. Tel: EUSton 1639


Contractors to GPO and Government Departments. Ministry of Aviation approved.



wherever
speed, frequency or
voltage is controlled
you'll find



TRANSDUCTOR AND MAGNETIC AMPLIFIER SYSTEMS







Type 1000

Encapsulated transductors meeting Climatic Classification 40/70 H1. They have passed the tests for Inter-Service Type Approval as specified in RCS (Prov) 217, and are used extensively in Service equipment.

Supply Freq.	D.C. Output
50 c/s	From 0.005W to 11W
400 c/s	From 1W to 145W

Type 2000

Open-type transductors suitable for use in industrial applications requiring Climatic Classification 40/70 H2. Many of these transductors are in use in steel works, coal mines and similar situations where robustness and reliability are of prime importance.

Supply Freq.	D.C. Output
50 c/s	From 50W to 500W
400 c/s	From 500W to 4000W

Type 3000

Transductors use toroidal cores, the whole assembly being encapsulated in an epoxyresin to make a component satisfying the requirements of Climatic Classification 40/70 H1. This range is Admiralty Approved and is used extensively in Service equipment.

	-
Supply Freq.	D,C, Output
50 c/s 400 c/s	From 50W to 250W From 500W to 2000W

Type 4000

In the 4000 range the transductors are of the same high quality and finish as the 2000 range, but the construction is such that they can be supplied as either 1-. 2-, or 3-element assemblies. Climatic Classification 40/70 H2.

Supply Freq.	D.C. Output		
50 c/s	From 50W to 1000W		

The Sanders range of high performance transductors is ideally suitable for use in automatic control systems and applications where size, weight and quality are important. A comprehensive selection of transductors exists for operation from both 50 c/s and 400 c/s supplies. The advantage of being able to obtain a standard type of transductor with known characteristics enables them to be offered at competitive cost and with a short delivery period. In addition to this standard range, a large selection of transductors is produced using the same high quality construction, but having different windings to suit individual requirements.


This is one of a series of new instruments and components by



W. H. SANDERS (ELECTRONICS) LTD

GUNNELS WOOD ROAD
Telephone: Stevenage 382.

STEVENAGE · HERTS Telex 82159 Sanders Stev.



Turntable Diameter 13 inch
Wow and Flutter, peak to peak max. 0,1 %
Dimensions 15.1/e x 19.1/4 inch
Weight 22 lbs
Power requirements on request 220 volts, 50 cps, a. c. on request 117 volts, 60 cps, a. c.
Power consumption approx. 20 watts



EMT 940

BRAND NEW, FOUR-SPEED TRANSCRIPTION TURNTABLE


Younger brother of the excellent model EMT 930 well-known to most broadcast stations of the world. The new EMT 940 has also two turntables in one, a heavy flywheel as main turntable and a light plexiglass cover for instantaneous starting and stopping by means of a mechanical brake.

For additional delivery:

EMT 940T Ortofon Stéreo Tone Arm Kit with mono or stereo pickup heads.
EMT 940E Remote Controlled Magnetic Brake Kit, with key, pilot lamp and rectifier.
Please write for full details.

ELEKTROMESSTECHNIK WILHELM FRANZ KG

POSTBOX 327 · LAHR/SCHWARZWALD, WESTERN GERMANY - TELEPHONE 2053 · CABLES: MESSTECHNIK · TELEX: 752934



NEW MULLARD AVALANCHE TRANSISTOR

Today you can specify a truly dependable avalanche junction transistor, for use in very high speed circuits. It is the Mullard ASZ23—a new purpose-made transistor that is manufactured by the Mullard alloy diffusion technique to give complete reliability of the avalanche mode. Mullard experience in the development of alloy diffused transistors has made possible the production of this high avalanche performance p - n - p junction transistor at a realistic price.

Here is a transistor to give the designer tremendous scope. The ASZ23 opens up a new field of nanosecond pulse techniques. A typical application is in the sampling oscilloscope circuit shown alongside.

Supplies of the ASZ23 are immediately available.

ASZ23 ALLOY DIFFUSION p-n-p JUNCTION TRANSISTOR

Absolute Maximum Ratings
Collector current ic (pk) max 100m A
Reverse emitter-base voltage Veb max
Temperature Ratings
Storage temperature limits
Maximum junction temperature75°C
Junction temperature rise above ambient 0.6°C/mW
Junction temperature rise above case 0.5°C/mW

stics	Typical Charac
	at T junction = 25
	Veb turnover at lo
	1mA, le=0
pulse	Rise time of ou
	in circuit shown

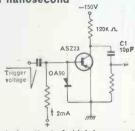
If you would like more detailed information, please write to the address below:

another ALLOY DIFFUSION transistor

Mullard Limited . Semiconductor Division . Mullard House . Torrington Place . London WC1

AS / 23

60mA pulse with rise time of 1 nanosecond





A typical method of obtaining a predetermined sampling by means of the ASZ23






















A FULL RANGE OF A.C.& D.C.
SOLENOIDS

PROMPT DELIVERY

Illustrated technical data sent on request:

ELECTRO METHODS LTD., General Products Division, CAXTON WAY, STEVENAGE, HERTS

Telephone: Stevenage 2110-7



In an increasing number of progressive firms and institutions, the Multitone Pocket Paging System is saving countless wasted man-hours.

It can do the same for your organisation—and your customers.


On telephone working alone, Pocket Paging reduces 'call-backs' and the need for extra lines and operators sufficiently to offset the cost—a few shillings per week per man 'on call'.

Not a telephone of any kind, Multitone 'Personal Call' is a unique paging system which enables any of your key staff to be contacted immediately wherever they happen to be, selectively and without disturbing anyone else—no loudspeakers, bells, flashing lights or any other distraction.

This all-British equipment, which is installed in hundreds of hospitals and an even larger number of industrial firms in 30 countries, is simple to install and foolproof to operate.

Post coupon now for a leaflet which tells you all about one of the greatest time and money savers of this electronic age.

The lightweight receiver, compared here with a fountain pen, clips in any pocket.



ULTITONE Pocket Paging System

MULTITONE ELECTRIC COMPANY LIMITED


12-20 UNDERWOOD STREET LONDON N.1

Telephone: CLErkenwell 8022

Please s	end me fu	II detalls o	f the Mult	ltone Pocket	Paging Sys	tem	
Name _	Media - 1 - 000° - 1 - 00						
Firm			na navaza / 1 * 2 * * * * * * * * * * * * * * * * *	week	1800s #0000r #0000h > 11 och 71		
Address	VIII. 1. 1. 1. 1. 1. 1. 1. 1. 1. 1. 1. 1. 1.		90g NAMO				***************************************
	***************************************		90.90.00.00000				
							ww




PYE T.V.T. LIMITED · INDUSTRIAL DIVISION 9, Upper Berkeley Street, London W.I. Telephone: AMBassador 3044



A complete and authoritative text for student, technician and engineer ELECTRONIC and ELECTRICAL FUNDAMENTALS

This new series of textbooks from PHILCO has been developed to fulfil the urgent requirement of schools, technical colleges and industry for an up-to-date and profusely illustrated text that effectively presents "Electronic & Electrical Fundamentals". The first three volumes are now available.



Page sizes 11" x 8½'
235 pages
247 illustrations

35/-

Chapter Headings

Basic Physics.
Basic Electrical Terms and Units.
Use of Measuring Devices for Electronic Circuits.
Resistance—Ohm's Law—Circuits.
Magnetic Fundamentals.
Meters.
Batteries.
Kirchoff's laws—d-c Circuits Analysis.
Inductance.

Capacitance.

179 pages 176 illustrations 35/-

Chapter Headings

Basic Principles of
Alternating Current.
Vectors-Phase
Relationships.
Inductance Reactance and
Impedance.
Capacitive Reactance and
Impedance.
a-c Circuit Analysis.
Series Resonant Circuit.
Parallel Resonant Circuits.
Transformer Theory and
Application.

188 pages 197 illustrations 35/-

Chapter Headings Valve Fundamentals.

The Diode. Semiconductor Fundamentals. Semiconductor Diodes. Triodes. Triode Parameters. Transistor Triodes. Tetrodes and Pentodes. Beam Power & Multisection Valves. Tetrode, Power & Special-Purpose Transistors. Multigrid & Special-Purpose Valves. Interpreting specifications for Vacuum Tube and semiconductors.

Companion volumes—available shortly: "Basic Radio Circuits & Systems." "Advanced Electronic Circuit Technology." "Industrial & Microwave Electronic Technology."


PHILCO INTERNATIONAL LIMITED

Obtainable from: Philco International Limited, South Street, Bishop's Stortford, Herts.

Where great things

are done with

Microwaves



RADAR: Fire Control · Navigation of Aircraft and Small Ships · Automatic Landing · Missile Guidance · Transponders • COMMUNICATIONS: Multichannel Radio Links for telemetering Data and Speech • VALVES: Klystrons and Magnetrons for 35 Gc/s and 75 Gc/s bands · Monitor Diodes for 1 Gc/s to 35 Gc/s • INSTRUMENTS: Comprehensive Waveguide measuring circuits covering 6 to 75 Gc/s • RESEARCH: Outstanding Research and Development of the latest techniques.



COMMUNICATIONS DIVISION • RADAR DIVISION • VALVE DIVISION
MICROWAVE & ELECTRONIC INSTRUMENTS DIVISION • RADAR RESEARCH LABORATORY

ELLIOTT BROTHERS (LONDON) LTD

ELSTREE WAY, BOREHAMWOOD, HERTFORDSHIRE · ELSTREE 2040 AIRPORT WORKS, ROCHESTER, KENT · CHATHAM 4/4400



A MEMBER OF THE ELLIOTT-AUTOMATION GROUP



Points to note wh choosir Metel



AIRMEC L.F. PHASE METER, TYPE 206

OPERATION. Is operation simple and rapid?

In many applications it is necessary to take a series of phase measurements at short intervals and the necessity to re-adjust a number of critical controls for each new reading is intolerable. Setting up the Airmec L.F. Phase Meter Type 206 consists merely of balancing the attenuators, whereupon a reading of phase angle is obtained at once.

INDICATION. Is the indication direct and unambiguous?

Tedious calculations and other possible sources of error are obviously undesirable in measurements of phase angle. Phase is indicated on the Airmec L.F. Phase Meter Type 206 on a large, clear panel meter having four scales. A continuous reading of phase angle is presented over a range of either 360° or 180°. The frequency range is 20 c/s-100 kc/s.

INPUT LEVEL. Is the input level range wide enough?

In present day circuitry, wide differences in signal level are likely to be encountered. The Airmec L.F. Phase Meter Type 206 will accept input signals between 1 millivolt and 1 volt, the maximum level difference between the two measured points being 60 dB.

LEVEL COMPARISON. Can a direct comparison of signal level difference be obtained?

Even though phase measurement is the primary object, it is advantageous to be able to read instantaneously the value of any level difference between the points of measurement. Signal level differences are indicated on the Airmec L.F. Phase Meter Type 206 by reference to the settings of two attenuators, one in each channel.

INPUT IMPEDANCE. Is the input impedance high enough? The addition of a measuring device to the circuit under test should obviously not change the operating conditions. The input impedance of the Airmec L.F. Phase Meter Type 206 is 12 Megohms at 1 kc/s.

PRICE AND DELIVERY. Are both the price and delivery reasonable?

The price of the Airmec L.F. Phase Meter Type 206 will be found a pleasant surprise and delivery is immediate.

In instrumentation


Write now for Descriptive Leaflet No. 174

makes most things... better

For Ground, Sea and Air

FERRANTI






A comprehensive range of Ferranti T.R. Cells is available covering frequencies from 1000 Mc/s. to 35000 Mc/s. For further information write to

FERRANTI LTD . KINGS CROSS ROAD . DUNDEE

Telephone: DUNDEE 87141



Series QF.32, QF.33, QF.34 (Alternative Flanges) Medium Q S-Band Tunable T.R. Cell Peak Power: 100 KW Frequency Range: 40 M/cs. about any centre frequency within 2600-3500 M/cs.



GUIDED MISSILES



Ferranti

FROM THE SOUND OF THINGS

SOUND SPECTROMETER SPMI

A Sound Spectrometer conforming fully with the international requirements of the Rapallo Convention, the Advance SPM1 provides for the accurate and rapid measurement and analysis of noise from any source. A compact and light weight instrument, self-contained with its own battery power supply and sensitive microphone, the SPM1 is truly portable and well adapted to a wide range of applications involving the measurement and calculation of:

- SOUND LEVEL AND NUISANCE VALUE
- * ACOUSTIC INSULATION
- BACKGROUND NOISE AND SPEECH LEVEL
- ACOUSTIC AND VIBRATION INVESTIGATIONS AND ANALYSIS

SPECIAL FEATURES INCLUDE

- ★ Built-in meter for monitoring sound pressures from +20dB to +150dB and "loudness" at three "weightings"
- * Jack for connection of headphone for aural monitoring
- * Choice of eight filters covering the range 20 c/s to 12,000 c/s.
- * Built in retractable microphone
- * Provision for connection of external microphone, or for connection of transducer or accelerometer for vibration measurements

THE ESSENTIAL INSTRUMENT FOR ALL **ACOUSTIC INVESTIGATIONS**

NETT PRICE in U.K. £210

....ANOTHER OUTSTANDING INSTRUMENT

Advance COMPONENTS LIMITED

INSTRUMENTS DIVISION

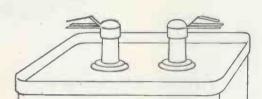
Advance

dB

ANNOUNCING HUNTS TYPE WF49 Over 65% reduction in Volume

WF49 'Duolectric' Miniature (3.7 cu. inches)*





HUNTS

Foil and paper equivalent 2μF 1000 v D.C. Wkg. (12.6 cu. inches)*

- * HIGHER CAPACITANCES & VOLTAGES
- * SMALLER DIMENSIONS
- * CLASS H2 PERFORMANCE

'DUOLECTRIC' metallised paper and plastic film housed in aluminium tubes, Type WF49 provides for capacitances of up to 2μ F at 1000v D.C. Wkg. in a miniature size that is over 3 times smaller than its equivalent Foil and Paper type.

Capacitances from 0.016 to 0.68µF available also in Moldseal and Super Moldseal housings, Types WF311 and WF312.

Full details of all types available freely on application.



HUNTS NEW 'DUOLECTRIC' WF49 RANGE

'Temperature Range	-30°C to +85°C		
Dimensions	Length Diameter 1" to 3" 0.375" to 1.250"		
Capacitances from	0.025 to $2\mu\text{F}$ at 600v D.C. Wkg. 0.1 to $2\mu\text{F}$ at 800v D.C. Wkg. 0.01 to $2\mu\text{F}$ at 1000v D.C. Wkg.		

A. H. HUNT (Capacitors) LTD., WANDSWORTH, S.W.18

Telephone: VANdyke 6454

MAKERS OF CAPACITORS FOR ALL ELECTRONIC, RADIO and TELEVISION EQUIPMENT . POWER FACTOR IMPROVEMENT . CAPACITOR MOTORS

PHASE SPLITTING . H.F., and R.F., HEATING . IGNITION and INTERFERENCE SUPPRESSION . TELEPHONE INSTALLATIONS

Factories also in Essex, Surrey, Sussex and North Wales





NATURAL COOLED


TETRODES

FOR COMMUNICATIONS & INDUSTRY



The English Electric Valve Co. Ltd. offer a range of natural cooled tetrodes for the lower power communication and industrial application. The majority of the types in this range, comprising both single and double tetrodes, are capable of operation, at full ratings, well into the V.H.F. band - up to 250 Mc/s in the case of the C178A/5894. Even higher frequencies may be attained with suitable de-ratings. All are equivalents or near equivalents to American and CV types.

For full details of these valves please write to the address below.



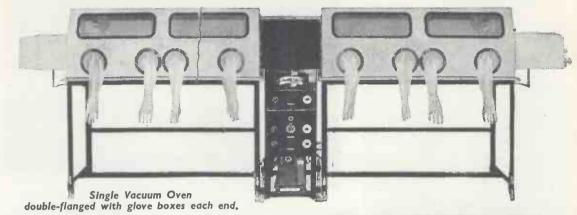
	E.E.V. Type	American Type	British Services Type	Operating Frequency Mc/s	Max. Anode Dissipation (W)
FOR NEW	4D32	4D32	CV3543	60	50
	C178A/5894	5894	CV2797	250	20+20
	C1108	4-125A*	CV2130	120	125
	C1112	4-250A*	CV2131	75	250
	C1134	6252 *	CV2799	150	10+10
MAINTENANCE	813	813	CV26	30	100
	829B	829B	CV2666	200	20+20
	832A	832A	CV788	200	7.5+7.5

AGENTS THROUGHOUT THE WORLD


* Near equivalent


ENGLISH ELECTRIC VALVE COMPANY LIMITED

DOUBLE ENDED STAINLESS STEEL VACUUM OVENS



- * Made throughout in polished stainless steel.
- * Single action door openings.
- * Rectangular with shelf spacings to suit.
- ★ Double ended controls.
- * Electrical interlocking of air inlet and isolation valves.
- * Outer cover hermetically sealed.
- * Temperature range 0°-300°C or equivalent F.
- * Temperature Control: Normal ±74°C. Special ±1C.
- ★ Internal Spacing 7in. x 8in. x 18in. (can be altered to special requirements).
- * Vacuum Range: To 10-4.
- * Respective Vacuum Gauges incorporated.
- * Automatic air inlet valve on Backing Pump.
- * Visual indicators and fuses on all switches.
- * Flanged for fitting into Dry Box.





View showing automatic interlocking of unloading compartment on glove box.

We design and manufacture Ovens to Customers' special requirements. Should you have any problems in this field our Technical Department is always willing to help you solve them.

Vacuum Ovens with temperatures of up to 600°C are also manufactured by us on similar lines but with Sectional Heating and Water-Cooled Ends.





VACWELL ENGINEERING CO. LTD.

WILLOW LANE, MITCHAM, SURREY

Phone: MITcham 8211 (3 lines)







because of THIS

- GOOD STRONG SIGNALS
- CLEAN PICTURES
- ELIMINATION OF AERIALS

An occasional intermediate amplifier and neat house-to-house wiring are the only visible evidence that, in this area, for the first time T.V. is being enjoyed at its best, with clean pictures, no interference and no aerial replacement and repair costs.

Built with the future in mind, the installations of to-day are capable of handling a third or fourth channel—or more, colour, "coin-in-the-slot" T.V. or any foreseeable development in television and sound techniques.


E MI COMMUNITY TELEVISION SYSTEM

Full technical particulars together with any planning assistance that may be required can be obtained from THE GRAMOPHONE COMPANY LIMITED.

Recording and Relay Equipment Division,

HAYES, MIDDLESEX, ENGLAND. - Telephone: Southall 2468
(One of the E.M.I. Group of Companies)

GC/CTV/8



PHILIPS electronic measuring

Sold and serviced by Philips Organizations all over the world Sole Distributors in the U.K.: Research & Control Instruments Ltd. 207 King's Cross Road, London W.C. I

Overseas enquiries please, to the manufacturers,

N.V. Philips, EMA-Department, Eindhoven, the Netherlands.

FEBR. oscilloscope with all facilities

Important characteristics:

40/0 calibrated vertical deflection (maximum sensitivity: 50 mV/cm, bandwidth: 0—5 Mc/s)

Optimum trigger stability with manual and automatic level control at repetition frequencies between 10 c/s and 1 Mc/s

Dimensions: 16 x 25 x 34 cm (6.5" x 10" x 13.5")

These three main characteristics make this oscilloscope the standard instrument for service and monitoring applications in industry. It gives just those features you are looking for and which up till now were not available in instruments of this price-class.

Some other data

Vertical amplifier

Bandwidth: 0-5 Mc/s (-3 dB), risetime 70 musec

Sensitivity: 50 mV/cm-20 V/cm in 9 calibrated steps (accuracy ± 40/0).

Continuous control: 1: 2.5

Time base

Sweepspeeds: 0.5 µsec/cm-30 msec/cm in 7 steps and continuously

adjustable

Trigger-possibilities

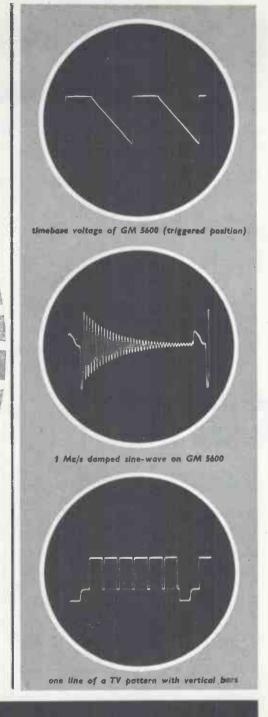
Internal or from an external source both with pulse repetition frequencies from 10 c/s to 1 Mc/s, as well as from the mains frequency. Stability control and manual or automatic level control.

Horizontal input

Bandwidth; 5 c/s-2 Mc/s

Sensitivity: 3-50 V_{p-p}/cm (continuously adjustable)

7 cm flat-faced with 1.4 kV accelerating voltage



instruments: quality tools for industry and research









810F

The introduction of the E810F and E55L wideband pentodes makes possible cascaded amplifiers with bandwidths hitherto only achievable by distributed amplifier techniques. They will be of particular interest to designers of wideband amplifiers for oscilloscopes, microwave radio links and telephone repeaters.

In the E810F the frame grid technique has been used for both the control grid and screen grid. This results in a particularly good ratio of anode to screen grid current. Moreover, special attention has been paid to the provision of an adequate grid basemaking the valve ideally suitable for large signal applications.

The E55L has twice the anode dissipation of the E810F whilst still achieving a figure of merit of nearly 200Mc/s—a performance far in advance of conventional power pentodes. Like the E810F this large valve has the grid base required for large signal applications.



Mullard Limited. Government and Industrial Valve Division

ABRIDGED DATA

Characteristics	E810F	E55L
V _a	120V,	125V
V _{al-}	150V	125V
	ov	
V _a	—1.9V	—2.0V
	35mA	
J _a	5mA	10mA
9 _m	50mA/V	45m A/V
μαα.	58	38
Γ _A	70kΩ _ε	20kΩ
Γα	500Ω	1000Ω
91	(f=100 Mc/s)	(f=50 Mc/s)
Gain bandwidth		

Capacitances (unshielded)

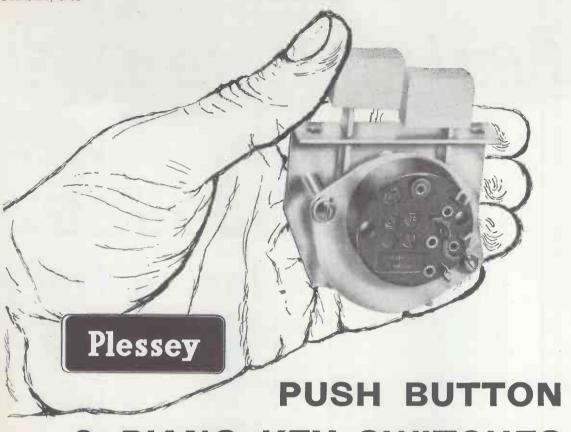
Ca-g1	• • • • • • • • • • • • •	40mpF	110mpF
c _{in}		16pF	18pF
cin (wor	king)	25pF	28pF
		$(l_k=40\text{mA})$	$(i_k = 60 \text{ mA})$
Cout		3.5pF	,4pF
Valve B	ase	B9A	B9D

product 238 Mc/s 194 Mc/s

* For more detailed information please write to the address below or telephone LANgham 6633.

MULLARD HOUSE, TORRINGTON PLACE, LONDON, W.C.1






& PIANO KEY SWITCHES

A whole range of PB and PK switches is provided by Plessey to meet the contemporary requirement in TV, radio and audio equipment design. And whether you plan to employ the one or the other, you will find a suitable Plessey switch with the shape of key or button you prefer—in the colour of your choice.

By the use of Plessey switches you can give your equipment the advantage of self-cleaning, positive contact switching with low contact resistance. All Plessey switches are free from electrical noise, due to their unique 'Wedgelock' riveted construction—which represents a great advance over conventional eyeleted methods. Standard or printed circuit contacts.



MINIATURE PIANO KEY SWITCHES

Among the many universally employed ranges of Plessey switches is featured a miniature piano key series, available with either standard or printed circuit contacts.

* May we suggest that you talk to a Plessey Technical Representative about your switch requirements.

THE PLESSEY COMPANY LIMITED

New Lane · Havant · Hants Telephone: Havant 1701



Fully Professed HIGH STABI Resistors The Inside Story

There is, of course, a lot of "know-how" in the manufacture of a high stability resistor element to the exacting characteristics demanded of a high stability resistor, but, having made the element, two problems remain. How to protect the smoke thin resistance film from damage in transit, in handling, and in assembly, and how to isolate the element from contact with paints, lacquers, and other finishes, all of which have atendency to pull the film under extremes of temperature and humidity.

In the Erie high stability resistor these two problems have been solved very simply and with complete effectiveness by the encapsulation of the element in the ceramic insulating tube, cement sealed at the ends, proven on billions of Erie solid carbon resistors and ceramic dielectric capacitors in use throughout the world. This tube obviously affords complete protection from all manner of physical damage, and, as can be seen from the illustration, the counter bore at either end and the close affinity between the counter bore and the caps of the element ensures that the element is supported by the caps clear of the inner bore of the tube, and there is thus no contact whatsoever with any material that might prove harmful.

Only Erie high stability resistors are protected in this way, and that is why they are found in all equipment where robustness and reliability under all conditions must be allied to first-class performance.

1, HEDDON STREET, LONDON, W.1., ENGLAND

Telephone: REGent 643 FACTORIES: Great Yarmouth and Tunbridge Wells, England: Trenton, Ont., Canada: Erie, Pa., Holly Spring: Miss., and Hawthorne, Cal., U.S.A. Section 1



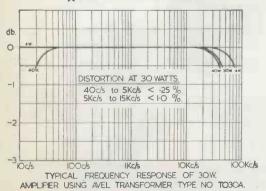
the most significant
development in Audio
for 10 years

A new shape:

A NEW STANDARD OF
PERFORMANCE IN HIGH FIDELITY
AUDIO AMPLIFIERS


The AVEL TOROID DIVISION of Aveley Electric Ltd., now offer the type of transformer which the high fidelity user has been waiting for. The unique properties of the geometry of the toroid, with the latest grain-oriented strip-wound magnetic cores and superior synthetic insulating materials have skilfully been combined to give:

★WIDER BAND WIDTH ★ LOWER DISTORTION ★SMALLER SIZE ★ LOWEST MAGNETIC FIELD ★ HIGHER EFFICIENCY



Two TO30A outputs and one TM250A Mains transformers mounted on Stereo twin channel 30-50 watt test amplifier. Two EL34 are used in the output and silicon diodes in the 500 v. 450 mA power supply.

The AVEL TM120D mains transformer and the AVEL TO30D/2 output transformer mounted on a 30 watt Hi-Fidelity power amplifier.



Write for fuller details

TOROID DIVISION

Aveley Electric Limited



P.5973

SOUTH OCKENDON, ESSEX Telephone: SOUTH OCKENDON 3444 Telex: 24120 AVEL OCKENDON





DERRITRON*Fleatanic-*GROUP

BEME TELECOMMUNICATIONS LTD . BEULAH ELECTRONICS LTD

CHAPMAN ULTRASONICS LTD . DORAN INSTRUMENT CO LTD

ELECTRONIC VIBRATORS LTD · LSB COMPONENTS LTD · RESLOSOUND LTD

VERNIER POTENTIOMETER **PRECISION**

Cat. No.: E.4240.

10 microvolts to 1.89999 volts Ranges:

and I microvolt to 0.189999 volt.

I part in 100.000 of the I volt Accuracy:

setting.

Weight: 38lb.

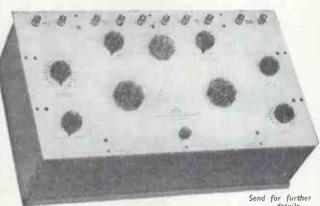
Dimensions: $23 \times 13\frac{1}{4} \times 8\frac{1}{2}$ in.

THERMO-COUPLE POTENTIOMETERS UNIVERSAL SHUNTS

D.C. POTENTIOMETERS STANDARD CELLS RESISTANCE BOXES

GALVANOMETERS CONDUCTIVITY BRIDGES pH METERS and TITRATORS

WHEATSTONE BRIDGES pH ELECTRODES, etc., etc.



DORAN INSTRUMENT COMPANY

AUDIO FREQUENCY AMPLIFIER

In addition to their well-known range of high quality VHF Radio Tuners and domestic Hi-Fi amplifiers, Chapman Ultrasonics Ltd. are now producing High Power Amplifiers for use in the Industrial and Public Address field. 30-watt output: 50-watt output: 1,000-watt output.

SPECIFICATION

I Kw. Audio Frequency Amplifier as illustrated

Maximum Power Output:

1.000 watts.

Frequency Range:

40-12,000 c/s. LF version available, 5-3,500 c/s.

Output Voltage:

25, 50, or 100V.

Output Impedance:

0.625 ohms, 2.5 ohms or 10 ohms.

Total Harmonic Distortion

100 m/v into 600 ohms for I Kw. output.

at I Kw. and 1,000 c.p.s.

200/250 V at 50-60 c.p.s.

Sensitivity:

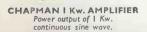
Mains supply: **Dimensions:**

A fully enclosed 5ft. cabinet with hinged side and rear doors measuring $24\frac{1}{2}$ in. x 20in. deep.

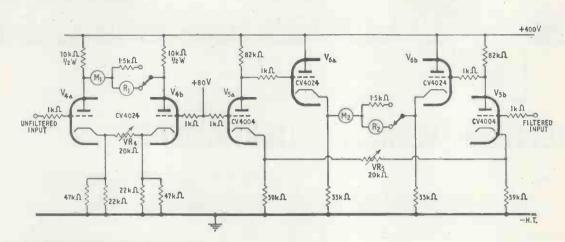
Valves Used:

ECC 83, 2 x EL 84, 4 x EL34, 2 x TY3-250, 2 x GZ34, 4 x RR3-250.

Write for further



CHAPMAN ULTRASONICS



Water-level Surge Recorder

The current January issue of ELECTRONIC TECHNOLOGY includes an article which describes an instrument developed for measuring the amplitude and frequency of standing oscillations in an experimental water wave channel. The author gives details of the unusual problems arising and provides information on the transducer and various sections of the instrument, including a low-pass filter, driver amplifier and recorder. Drift and noise figures for the instrument and calibration and operation procedures are also given.

ARTICLES IN THE FEBRUARY ISSUE INCLUDE:

SPEED CONTROL OF D.C. MOTORS
In this article, the authors describe electronic methods of controlling the speed of small d.c. motors, such as those used in tape recorders. It is shown that by using transistor circuits it is possible to design speed-control systems for d.c. motors which are economic in cost, physical size and current consumption, giving speed performances which are superior and more reliable than those obtained from electro-mechanically-governed motors. Details and circuit diagrams are given for two systems.

EXPERIMENTAL TRAVELLING-WAVE TUBES Small-size t.w.ts are described in this article with 150-W and 300-W c.w. output and gains greater than 20 dB over the band 7.5 to 11.5 kMc/s. The author describes various experimental tubes, gives details of their construction and performances and shows that by using high-pressure water cooling of helices, the advantage of high coupling impedance over a very broad band is retained and the thermal dissipation proves to be sufficient up to power limits set by other factors.

ELECTRONIC TECHNOLOGY retains all the familiar features of ELECTRONIC & RADIO ENGINEER including the well-known Abstracts and References section. Regular readership will keep you in constant touch with progress in the entire field.

Electronic technology

POST THIS COUPON TODAY

TO ILIFFE ELECTRICAL PUBLICATIONS LTD., DORSET HOUSE, STAMFORD STREET, LONDON, S.E.1 ENGLAND

DATE

Please enter my name as a subscriber to:
ELECTRONIC TECHNOLOGY for 12 months
commencing with the February issue.

I enclose remittance £3.7.0d.
(U.S.A. and CANADA \$9.50) (THREE YEARS \$19.00)

NAME	
ADDRESS,	

ORDERS CAN ALSO BE PLACED THROUGH ANY NEWSAGENT

telecommunications sub-units


MULLARD EQUIPMENT LIMITED

Mullard Equipment Limited commands a wealth of knowledge and experience in the design and construction of specialised communications sub-units. Notable development include ranges of filters, microwave units and matching transformers of unsurpassed performance and reliability. All users and potential users can make use of the Company's comprehensive technical advisory service in tackling their individual problems.

Filters

New filter circults employing the latest crystal and L.C. techniques are tailor-made to solve your problems. A specialist design team is at your disposal.

The filter illustrated is one of a range of 100 kc/s filters developed primarily for single sideband applications. It gives a quite exceptional performance yet is only nine inches long.




Matching Transformers

This 5 kW transformer type L382 has a frequency range of 1.5—30 Mc/s and is designed for h.f. transmitter applications to provide a wide-band, low-loss transformation between a 600-ohm balanced source and a 75-ohm unbalanced load or vice-versa, (L382/1 is also available for 600-ohm balanced to 50-ohm unbalanced loads). Total losses at maximum power rating are 120W (0.1 dB) and the V.S.W.R. Is better than 1.5 within the frequency range. Mounted cast aluminium case, it is sultable for outdoor use.

Microwave Sub-Units

This range Includes X-band isolators, circulators, coaxial mixers, switches, folded tees etc.

The isolator shown here is a ferrite loaded waveguide unit with unidirectional characteristics designed to Isolate an X-band microwave source from reflections caused by mismatch. It is tunable for peak performance over X-band and its versatility enables it to be incorporated in equipment or used as a laboratory aid.



For further details please write to:

MULLARD EQUIPMENT LIMITED

MULLARD HOUSE . TORRINGTON PLACE . LONDON W.C.1 . LANGham 6633





supreme in performance · stability · consistency

Years of research, still continuing, are behind the brilliant, versatile range of Magloy magnets offered by Preformations Limited. Exceptional characteristics are due to the use of special precipitation hardened alloys treated by the most advanced methods known in magnet technology. The extensive manufacturing resources of Europe's most up-to-date magnet foundry assure positive advantages for all users. Applications are legion-Magloy magnets satisfy the most stringent requirements in electronics, engineering and domestic equipment.

Preformations Limited offers a unique design engineering service and will undertake the research necessary for the development of special magnets to meet specific requirements. Write for the Magloy brochure—on company headed notepaper please.



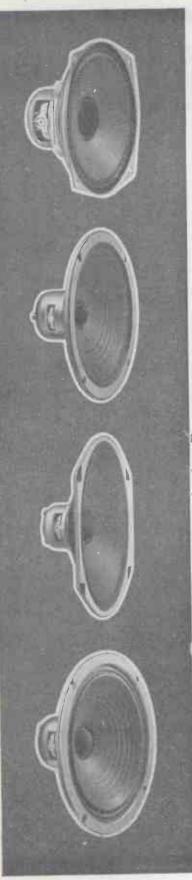
CAST PERMANENT MAGNETS

Preformations Limited

ONE OF THE Plessey GROUP OF COMPANIES

CHENEY MANOR · SWINDON · WILTS Telephone SWINDON 6251 - Telex 44-385 MODEL 5G-5"

MODEL 6G-6;"



POPULAR REPLACEMENT SPEAKERS

For the guidance of the trade and public we publish below a list of the most popular ELAC replacement loudspeakers.

We have made this selection from our wide range of speakers as they cover practically all the requirements of the replacement trade.

The new prices are now operative.

POPULAR REPLACEMENT MODELS

Туре	Ref	Flux	Retail Price	Purchase Tax
5in.	5G	6500 g	20/6	6/7
6 <u>1</u> in.	6G	6500 g	21/6	6/11
7 x 4in.	47G	6500 g	20/6	6/7
7×3 in.	37G	6500 g	20/6	6/7
8 x 3in.	38G	6500 g	20/6	6/7
8 x 5in.	58C	8500 g	24/6	7/10
8in.	8C	7000 g	25/6	8/2

All loudspeakers have Standard 3 Ohm impedance. Higher impedances can be supplied at an extra cost of 3|- plus 1|- Purchase Tax.

Please write for leaflets and further details.



ELECTRO ACOUSTIC INDUSTRIES LIMITED

Stamford Works, Broad Lane, Tottenham, N.15 Tel: TOTtenham 0505

Men in the Know

RIGHT CONTACTS

MAJOR TYPE 'BPO 3000'

The best known and most useful relay available. Spring sets allow from one make or break to 12 changeovers. For minute or heavy

switching. Sensitivity down to 20 milliwatts. Adjustable for critical timing, fast or slow operation. Standard or Tropical finish. Special adaptations can be supplied.

and now PLUG-IN 3000 Type Relays

Plug-in facilities in addition to all the versatility and well-established, reliable features of the world's best known

relays.

Positive contact between male and female

Contacts: up to 18 light duty or 12 heavy duty.

 ★ Complete transistorized units.

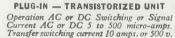
A.C. or D.C. operation.

* Transparent or metal cover.

Clip retains relay positively in any posi-

> SOCKETS AND FITTINGS ARE AVAILABLE FROM STOCK for immediate assembly of units.







Transparent

for above now available.

covers

MINOR TYPE '600' (Fitted with double pole changeover for 250 volts, 2 amps.)

Ideal for simple switching operations where lightness, compactness and economy are prime considerations. When fitted with contacts similar to those of the "B.P.O. 3000" type it is faster in operation and release.

This relay incor-15 porates amp. Switch; Micro 5 amp. Mercury Switch and standard 0.3 to 8 amp. contacts.

画冊

Available free on request, unique calculator providing full relay specifications.



RELAYS FOR ALL PURPOSES can be manufactured to customers' requirements for:-

AUTOMATION COMPUTERS

BATCHING COUNTING and PHOTO-ELECTRICS

TELEPHONY and INTERCOM
SYSTEMS

AUTO-TIMING and AUTOMATIC SIGNALS


MOTOR and MACHINERY CONTROL CURRENT and VOLTAGE
REGULATION, etc.

SALES MANAGER

2 IRONGATE WHARF ROAD, PRAED ST., LONDON, W.2

Telephone: PADdington 2231

Extremely advantageous quotations can be offered for quantity orders Contractors to Home and Overseas Governments and H.M. Crown Agents. SPECIALISTS IN SUB-MINIATURE TELECOMMUNICATIONS EQUIPMENT



FURTHER PARTICULARS OXLEY DEVELOPMENTS LTD. PRIORY PK. ULVERSTON, Nth. LANCS. ULVERSTON 3306

A COMPLETE RANGE OF SMALL ELECTRIC MOTORS

with unlimited application

Type RQR: Permanent capacitor geared motor for continuous running in either direction. Maximum torque 60 lbs, in.

Type RQ53: Similar to type RQR but for heavier duty. Maximum torque 150 lbs. in. * 270 standard speeds from 57 mins. per rev. to 2,700 revs. per min.

米 and reversing

*Built-in limit and programme switches

No other motors offer the wide range of speeds, torques and programme switching of the versatile Drayton RQ. Conforming to BSS 170/1939, the range includes motors for continuous or intermittent running, for reversing, with or without internal limit and programme switches, for multi-position switching or with a shaft rotation of more than one revolution before switching. There is a Drayton RQ motor to meet your requirement. Write for a copy of Data Sheet No. 302 TODAY.

Type RQH: For continuous running at high speeds.
Maximum torque 20 lbs. in.

Type RQU: Shaded pole induction motor for the operation of valves and dampers. Maximum torque 40 lbs. in.

Drayton


RQ MOTORS

Dravton Regulator & Instrument Co. Ltd., West Drayton, Middx.

Type RQG: Gearless miniature capacitor induction motor with a maximum torque of 1.75 oz. in.

RQ 15

Phone: West Drayton 4012



Once again HALTRON is in the forefront with additional latest types making their stock still more comprehensive.

Our prices are most competitive and can be had on



Your specific enquirles for special types to CV. JAN and MIL specifications are invited.

Our organisation is Air Registration Board approved.



application.

HALL ELECTRIC LTD

HALTRON HOUSE, ANGLERS LANE, LONDON N.W.5.

Tel.: Gulliver 8531 (10 lines) Telex 2-2573 Cables: "Hallectric London"





THE FIRST FULLY TRANSISTORIZED BATTERY-PORTABLE OSCILLOSCOPE

with full specification - high performance

Weighing only $13\frac{1}{2}$ lbs., the new Tektronix Type 321 is by far the most portable oscilloscope obtainable—and yet is built to the high performance specification of a full-size instrument. Truly "go-anywhere" the Type 321 can be used in aircraft, ship, car; where mains connections are difficult or power fluctuations troublesome; where hum pick-up is a problem; or where it is desirable to isolate the instrument from earth.

TRULY PORTABLE

Battery Powered. Weighs only $13\frac{1}{2}$ lbs. without batteries. Batteries weigh 2 to 4 lbs. Size only $5\frac{3}{4}'' \times 8\frac{3}{4}'' \times 16''$.

HIGH PERFORMANCE

Vertical Response: DC to 5 MC, 0.07 µsec risetime. Calibrated Sensitivity: 0.01 v/div to 20 v/div in 11 calibrated steps. Continuously adjustable from 0.01 v/div to 50 v/div.

Calibrated Sweeps: 0.5 μ sec/div to 0.5 sec/div in 19 calibrated steps.

Accurate 5x magnifier extends calibrated range to 0.1 μ sec/div. Continuously adjustable from 0.1 μ sec/div to 1 sec/div.

Simplified Triggering: fully automatic, or amplitude-level selection with pre-set stability control.

4-kV Accelerating Potential on 3" crt. 6-div by 10 div Display Area (\frac{1}{4}" div.)
Amplitude Calibrator.

NO POWER SOURCE PROBLEMS

Operates from:-

- Flashlight batteries, ½ hour continuous, more with intermittent operation.
- 2. Ten rechargeable cells, 2.5AH 5 hours continuous operation.
- 3. 11.5 to 35v dc (aircraft, car, boat etc.)
- 4. 105 to 125v ac or 210 to 250v ac, 50 to 800 cps.



Full details of Tektronix Equipment from sole representatives in Great Britain

LIVINGSTON LABORATORIES LTD

RETCAR STREET . LONDON . N 19

Telephone: ARChway 6251

THEY LOOK SO GOOD The moment you see the styling of a Truvox Tape Recorder, you know it is the machine for you. Foolproof and simple in

operation with professional facilities, a Truvox Recorder will be the centre of your home enjoyment of speech and music.

See them at your dealers.

THEY SOUND SO GOOD

You'll enjoy 'listening' more than ever before. All the technical know-how of a decade of specialisation, to give perfect sound enjoyment, is embodied in the Truvox R6 and R7... the original sound truly recorded and truly re-played through large



loudspeakers. Hear them at your dealers.

THEY ARE SO GOOD That you'll never be satisfied with any other Recorder . . . once you've seen and heard them, you'll

decide for yourself . . .



THEY MUST BE

TRUVOX

R.7

7in. spools. 10 watts output. Records/Replays both directions. Two speakers (tweeter and woofer).

Response 30-17,000 c/s.

Retail Price 75 gns.

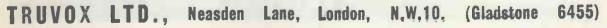
H.P. Facilities available.

R6

7in. spools. 4 watts output. 2 speeds. 8in. × 6in. speaker. Response 30-15,000 c/s.

Retail Price 55 gns.

Ask your local dealer for a demonstration or full details from:



Buller'S CERAMICS FOR INDUSTRY

High quality material and dimensional precision are attributes of Bullers die-pressed products. Prompt delivery at competitive prices.







We specialise in the manufacture of -PORCELAIN for general insulation

for high-frequency insulation

REFRACTORIES

for high-temperature insulation

PERMALEX & TEMPLEX

for capacitors

FREQUELEX



MILTON · STOKE-ON-TRENT · STAFFS

Phone: Stoke-on-Trent 54321 (5 lines) . Telegrams & Cables: Bullers, Stoke-on-Trent Ironworks: TIPTON, STAFFS London Office: 6 LAURENCE POUNTNEY HILL, E.C.4
Phone: Tipton 1691 Phone: MANsion House 9971



MANASTALL

FOR STEREO OR MONAURAL

Variable 3 speed motor. For 331, 45 and 78 r.p.m. Stroboscope fitted with internal light source. Synchronous motor dynamically balanced. and resiliently mounted. Mechanical speed change giving 4% variation on all speeds. £20/10/plus £7/6/1 P.T.

Stereo Pickup Type CS1. Pick-up arm fitted with integral lifting device. The pick-up head employs

miniature ceramic units, frequency range 20-16,000 c.p.s. output 20 mV. with channel separation of 20-25 dBs. Downward pressure 31-4 grams. Diamond stylus. Will accept Mark II monaural heads. Pick-up (complete as illustrated) £9/15 plus £3/4/10 P.T. Pickup Head £6 plus £1/19/11 P.T. Pickup Arm £3/15/-, plus £1/4/11 P.T.

R SUGDEN & CO(ENGINEERS) LTD. MARKET STREET, BRIGHOUSE

Hermetic Sealing


STEATITE & PORCELAIN NICKEL METALLISING

Quality Approved (Joint Service R.C.S.C.)

WILL MEET THE MOST EXACTING REQUIREMENTS



Perfect Terminations



STEATITE & PORCELAIN PRODUCTS LTD.

STOURPORT ON SEVERN, WORCS.

Telephone: Stourport 227!

Telegrams: Steatain, Stourport

LIST No. 70 & BIT

THE tool for Electronic Circuits also by



Soldering Equipment

SHARP HEAT FOR QUICK jointing of transistors, resistors and all classes of miniature components

> SUPPLIED IN ALL **VOLT RANGES**

> > **ADCOLA** "LONG LIFE" Bits FROM STOCK

ILLUSTRATED ACTUAL SIZE

Electrical standards approved in all leading countries

Catalogues of the Adcola patented and registered design soldering equipment on request from

Head Office, Sales and Service

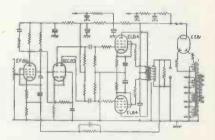
ADCOLA PRODUCTS LTD. **GAUDEN ROAD CLAPHAM HIGH ST** LONDON, S.W.4

Telephone:— MACaulay 4272 and 3101





designed for



Type AS.7012*, Solent series Audio Output Transformer, has been designed especially for the Mullard 5 Valve 10 Watt High Quality Amplifier, and is capable of the highest quality reproduction. The static frequency response (without feedback) is within 0.5 db. from 20~ to 25,000~, and there is appreciable response at 50 kc/s, and above. Primary tappings for feedback are provided at 43% and 20% of the windings, and the secondary windings are suitable for 3.750 and 150 with identical characteristics on both outputs. A response curve, panel layout and loudspeaker connection chart are included with each transformer. Priced at 49/3, it can be obtained through your local radio dealer, or direct from us, post free.

*This is one of twenty-two Audio Transformers in the Solent and Miniford series described in Gardners new leaflet "S/M" especially prepared for retailers and private users, which includes over a hundred standard Mains Transformers and Chokes. We shall be pleased to post you a copy upon request.

Below is reproduced the response curve of the AS 7012 which is typical of the whole of the Solent Series.





GARDNERS RADIO LTD


CHRISTCHURCH, HANTS, Tel.: Christchurch 1734

Armstrong Quality Tuners


T4 FM TUNER A high fidelity VHF tuner of attractive appearance and superb design. Incorporating features normally found only in the most expensive tuners it represents outstanding value at its price. It is completely stable with no trace of drift and A.F.C. provides broad easy tuning. A polished wood cabinet (£2/16/-) is available for those who require a separately mounted tuner.

- Self-powered.
 Full VHF band (87-108 Mc/s.).
 Automatic frequency control.
 Cathode follower output.
 Variable output 0-500mV.

- Multiplex output for stereo radio adapter. Separate 75 ohm and 300 ohm aerial inputs.



are designed to match any



ST3 Mk2 AM/FM TUNER

This new tuner is the successor to the well-tried and successful ST3. Improvements in design and a considerable reduction in size make the new tuner even more attractive than its predecessor. It includes all the features of the T4 tuner and the A.M. section covers the long and medium wavebands. The ferrite aerial and unique 2nd I.F. stage ensure good continental reception and there is a miniature bright-line indicator for easy tuning.

- Self-powered.
- Automatic frequency control.
- Cathode follower stage with variable output. Multiplex output for stereo radio adapter.
- Ferrite rod aerial on AM and separate aerial inputs on FM.

amplifier or tape recorder

RF125T AM TUNER . £29.14.4

reliable high performance tuner with medium and long bands and three short wavebands. Coverage is: 13-37.5 metres, 30-90 metres, 85-250 metres, 200-550 metres, 600-2,000 metres. A tuned high gain RF stage and two I.F. stages ensure outstanding sensitivity and selectivity. The RF125T incorporates an audio pre-amplifier with separate bass, treble and gain controls for use with existing power amplifiers. It is also available as a complete receiver (RF125R, price £44/14/4) including a high fidelity power amplifier giving 10 watts push-pull output.

Although Armstrong tuners are suitable for use with any amplifier, we recommend, for the enthusiast who wants the best, the Armstrong PCU27 Stereo Pre-Amplifier (£26.10.0d.) together with A10.Mk2 Power Amplifier (£21.10.0d.) Use one A10.Mk2 for mono or two for stereo.

Post this coupon for free catalogue or call at your High Fidelity dealer or our Holloway showroom for demonstration.


Open 9-5 including Saturdays

★ The name ARMSTRONG is our registered trade mark

ARMSTRONG WIRELESS & CO. LTD, WARLTERS RD., LONDON, N.7 Telephone: NORth 3213

TELEVISION AERIAL COMPONENTS

DESIGNED FOR CONSTRUCTING
BAND I & BAND III T.V. AERIALS



ELEMENT DIMENSIONS SUPPLIED FOR ALL CHANNELS

Selecting at random from our new multi-page catalogue:

- Band III Folded Dipoles (As illustrated).
- Reflector and director rod holders.
- Masthead Fittings for $\frac{3}{4}$ ", |", $|\frac{1}{2}$ " and 2" Masts.
- Mast Coupling Units for 2" Masts.
- Insulators, Both Rubber and Plastic (As illustrated).
- Alloy Tubing for Elements, Cross-boom and Masting.

Send 1/- P.O. for the revised, fully illustrated catalogue to

Tringerision Ltd

MARLBOROUGH, WILTS. Phone: 657/8

GOOD COMPANIONS!


MINIATURE TRANSISTORIZED
SIGNAL GENERATOR TYPE 40

- ★ Up to 20 Mc/s on fundamentals.
- R.F. and Audio Output, Attenuated.
- Accuracy better than 2%.
- \bigstar Miniature size only $4\frac{1}{2}$ in. x $3\frac{1}{2}$ in.

PRICE NET £5.15.0. Batt

Post (C.O.D. or C.W.O.), 2/6.

Battery 2/6 extra





MINIATURE TRANSISTORIZED R.C. BRIDGE TYPE 41

- \bigstar Capacitance 5 $\mu\mu$ F to 20 μ F.
- Resistance 5Ω to 20 M/ Ω .
- Magic Eye Balance Indicator.
- Calibrated Power Factor Check.
- Miniature Size—Light Weight.

PRICE NET £5.10.0.

Battery 3/3 extra.

Post (C.O.D. or C.W.O.), 2/6. EXPORT ENQUIRIES INVITED.

SEND S.A.E. FOR LEAFLETS, OR ORDER TODAY, FROM

CHANNEL ELECTRONIC INDUSTRIES LTD.

DEPT. P., DUNSTAN RD. BURNHAM-ON-SEA, SOM. Robust

Reliable

Low flutter performance



for the Manufacturer... and Home Constructor

A new and inexpensive 4 speed record turntable for record players, radiograms and reproducers. Also available, a matching pick-up arm and cartridge with mount and rest correctly dimensioned for use with this playing unit.

Heavy 83" diameter metal turntable with low flutter performance.

5-position switch: 4 speeds and "Off".

Positive action selector control can be operated with the turntable moving and with a 12" record in position.

Available in "Mains" or "Battery" varsions.

Ivory finish with attractive turntable mat in red, blue or brown.

In the "Mains" version the well-tried E.M.I. shaded pole 200-250v mains motor is used, which is fitted with tap at 80 volts for operating the filament of an amplifier valve if required.

The "Battery" version uses the latest E.M.I. battery motor which operates at constant speed over a voltage range of 9v-4½v.

THE GRAMOPHONE COMPANY LTD

(Components Division) · HAYES · MIDDLESEX · ENGLAND · SOUTHAIL 2468 Ext: 635

(one of the E.M.I. Group of Companies)




TRANSISTORIZED F.M. RATIO DISCRIMINATOR & I.F. TRANSFORMERS

FOR THE HOME CONSTRUCTOR

I.F. TRANSFORMER, IFT.15

A 10.7 Mc/s double-tuned transformer with tapped secondary and primary windings. Wound on polystyrene former complete with irondust tuning cores and sub-miniature polystyrene foil capacitors. pletely enclosed in an aluminium screening can measuring 7/8in. high by 17/32in. square with two fixing clips. Termination is made to base mounted silver plated pins which are ideal for either printed circuit board or normal metal chassis mounting. Bandwidth of single transformer at -6 dbs is approx. 250 kc/s. Unloaded 'O' of winding 70. Price 10/6



RATIO DÍSCRIMINATOR TRANSFORMER, RDT.2

A sub-miniature 10.7 Mc/s transformer for use in ratio discriminator type circuits. Secondary winding is of bifilar construction. Dimensions as IFT.15.

Peak Separation approximately 220

Connection diagram supplied with each coil. Price 10/6

GENERAL CATALOGUE covering full range of components send 1/4 in

PLEASE SEND S.A.E. WITH ALL ENOUIRIES

DENCO (CLACTON) LTD. (Dept. W.W.), 357/9 Old Road, Clacton-on-Sea, Essex

STOP PRESS: Components for the "BRIMAR CRYSTAL CONTROLLED F.M. TUNER." Completely punched aluminium Chassis and gold hammer finished Front Panel, 10/10d. BX/IFT.1 (L5, L6), 7/6d. BX/IFT.2 (L7, L8), 7/6d. BX/RDT (L9, L10, L11), 12/6d. BX/L3 (L3), 4/3d. BX/L1-2 (L1, L2), 2/9. BX/L4 (L4), 2/3d.



For HIGH SENSITIVITY! HIGHEST FIDELITY! MAXIMUM RELIABILITY! REASONABLE COST!

Also Available

The L45. Compact High Quality 4-5 watt amplifier

Quanty 4-3 watt ampliner

Size approx. 7-5-3\(\frac{1}{2}\)in. high. Sensitivity is 28 millivolts so that the input socket can be used for either microphone or gram., tape, radio tuner, etc. B.V.A. valves used are: ECC83, EL84, EZ80. Controls are: Vol., Treble and Bass with mains switch. The Tone controls provide full compensation for long playing records. Output matching for 3 ohm loudspeaker. Retail price £\$/19/6. THE LT45 TAPE DECK AMPLIFIER. A complete unit (power pack and oscillator incorporated) ready for connection to A.C. mains. 3 ohm loudspeaker and practically any make of

speaker and practically any make of deck. Negative feedback equalization adjustment by multi-position switch for $1\frac{7}{8}$, $3\frac{3}{8}$ and $7\frac{1}{2}$ per sec. Retail price

MODEL LIO HIGH FIDELITY IO WATT **AMPLIFIER**

WITH SEPARATE PRE-AMPLIFIER

Supplied complete Retail

Supplied complete only (i.e. Main Deptite and Pre-amp)

Size of main amplifier 9in. x 7in. x 5in., Pre-amp. 1 lin. x 4½in. x 2½in. Front Plate 12in. x 3½in. Stoved Gold hammered finished chassis. Front Plate Polychromatic Gold. Weight of main amplifier 10lb. Pre-amp. 3lb. For 50/60 c.p.s. A.C. mains 200–230–250 v. or to order for export.

The Following Outstanding Test Figure 3

The Following Outstanding Test Figures include Pre-amplifier.

Sensitivity (for 10 watts) L.P. 25 m.v. 78 r.p.m. 20 m.v. Radio, 35 m.v. Microphone, 2.5 m.v.


Input Impedance All inputs 500k, Plus 10pfd. Frequency Response ±2 d.b. 30-25,000 c.p.s.

Power Consumption 90 watts.

Maximum Power Output In excess of 12 watts.

Negative Feedback Total 32 d.b.

TRADE AND EXPORT ENQUIRES TO:



LTD.

(Inc. Pre-amplifier)

Bass Control +9 d.b. to -9 d.b.

+9 d.b. to -9 d.b. at 12,000 c.p.s.

d.b. at 9 Kc/s. - 10 d.b. a - 5 Kc/s.

+9 d.b. to -9 d at 50 c.p.s. Treble Control

Hum Level -70 d.b. Filter

PRODUCTS

0.09% measured at 10 watts. Damping Factor 35

MULLARD VALVES: EF86 (1); ECC83(2); EL84(2); EZ81(1).

OUTPUT MATCHINGS For 3 ohm and 15 ohm L/Speakers from high grade sectionally wound output transformer.

RESERVE POWER SUP-PLY (for Radio Tuner) 300 v. 30 m.a. smoothed and 6.3 v. 1.5 a. at 4-pin socket.

for Ig, 3½ and 7½ per sec. Retail price 12 gns.
DIATONIC 10-14 WATT. High Fidelity amplifier with integral preamplifier. Retail 12 gns.
CONCORD 30 WATT. Hi-Fi amplifier with two separately controlled inputs, Retail 16 gns.
L50 50 WATT AMPLIFIER. Size approx. 14 x 10 x 8in. Sensitivity 25 m.v.
Outputs for 3 and 15 ohm speakers.
Retail price 22 gns.
L5/5 STEREOPHONIC AMPLIFIER. Sensitivity 10 m.v. Output 5 watts on each channel. Retail 12 gns.

ELECTRON WORKS. ARMLEY, LEEDS.

Tel:. Leeds 63-0126 (3 lines)





that's the stuff!

MS4? Extraordinary sort of name.

Still it's extraordinary sort of stuff-a nonmelting, highly water-repellent silicone grease with excellent dielectric properties and a working temperature range of -50° to +200°C. Extraordinarily good for lubricating, protecting and sealing disconnectable plugs and sockets, cable harnesses, ignition circuits, for maintaining high surface resistivity in wet conditions, for lubricating turret tuners and preventing 'leakage' around the anode caps of CRT's -in fact for so many uses that we cannot possibly list them all here. Why not write in for our special brochure on MS4?

MS4Silicone Insulating Compound For full information, write or 'phone the nearest branch office of Midland Silicones or any of the following distributors: BRITISH CENTRAL ELECTRICAL CO LTD 6 & 8 Rosebery Avenue, London, E.C.1 Tel: Terminus 3666 Also at Briticent House, Addlewell Lane, Yeovil CASELCO LTD Midland Works, Canal Road, Leeds 12. Tel: Leeds 630551
DIRECT TV REPLACEMENTS LTD 138 Lewisham Way, New Cross, London, S.E.14 Tel: Tideway 6666 ELECTRICAL TRADES SUPPLY LTD Loveday St., Birmingham 4. Tel: Aston Cross 5671 T J GRAINGER & CO LTD 9-13 St. James Street, Newcastle-upon-Tyne 1 Tel: Newcastle 24552 HOLIDAY & HEMMERDINGER LTD 71 Ardwick Green North, Manchester 12 Tel: Ardwick 6366 RDTAYLOR & COLTD 9 Lynedoch Street, Glasgow C3. Tel: Douglas 1202-3-4

MS MIDLAND SILICONES

(Associated with Albright & Wilson Ltd and Dow Corning Corporation)

first in British Silicones


68 KNIGHTSBRIDGE · LONDON · SW1 · TELEPHONE : KNIGHTSBRIDGE 7801

Area Sales Offices: Birmingham, Glasgow, Leeds, London, Manchester. Agents in many countries.



POTTED SHRIMPS

with performance whale



We have been packing lots of inductance into impossibly small transformers for a good many years now, and our customers seem pretty pleased with the results.

The smallest type measures only $\frac{5}{16}$ " $\times \frac{5}{16}$ " $\times \frac{3}{8}$ " and you can have them not only potted, but canned (in mumetal) or just in their natural state.

We should like to tell you more about them.



(DEPT. 5)

124-126 DENMARK HILL LONDON S.E.5



CONTROL RELA

This Transistorised Control Relay comprises a transistor, relay, associated indicator lamps and power supplies for the remote switching (and indication) of loads where the power through the control-circuit contacts must be kept to a minimum. The control-circuit power is limited to less than I milliwatt under many conditions. In particular, the relay may be used in conjunction with sensitive contact devices, such as electrical contact-thermometers, pressure switches, etc. The relay has been granted a Certificate of Intrinsic Safety to comply with B.S. 1259.

Normal supplies of 200-250 volts a.c. 50-60 c/s are required and the relay will switch a maximum load of 15 amps at 250

volts a.c.

The Industrial Control Division also manufacture

Special-purpose Control Relays.

Comprehensive technical data sent on request



Industrial Control Division, CAXTON WAY, STEVENAGE, HERTS.

Telephone: Stevenage 2110-7



FAST, LOW COST ASSEMBLY

SPECIFICATION

81/006

81/007

Cinch

Available in: Any no. of ways up to 40. Centres: 0.150" or 0.156" as specified. Current rating: 5 Amps per Contact. Working voltage: 500 V.D.C. Voltage proof: 2 K.V./D.C.

Contact resistance: < 5 m ^ after 1,000 sizings and exposure to DEF.5000 tropical conditions. 4 to 65 ozs per Withdrawal forces.

Withdrawal force: 4 to 6.5 ozs. per Contact.

Contacts: Phosphor Bronze, finished Gold plate on Silver, Silver or E.T. Note: 79/480-2 & 79/961-2 Brass only; finish as above.

Laminate: Best quality Commercial Grade, Grade II; Fibreglass to order. (Fibreglass 0.150" ctrs. only).

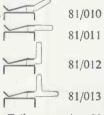
End guides: Hard Brass; finish as above.




SIT US ON

STAND NO. PE

81/008 81/009 Tails accept Amp 98 Taper Tab



Tails accept Amp 78 Taper Tab



Double Edge Connector using 79/961-2 Contacts

Garr Fastener Company Ltd

STAPLEFORD, NOTTINGHAM.

197 GREAT PORTLAND STREET, LONDON, W.1.

(Museum 9361)

your press tool costs

HUNTON UNIVERSAL BOLSTER OUTFIT

In addition to the range of Punches and Dies in, to 33 in, dia, available from stock, some of the tools usually required in the Radio and Electronic Industries have been standardised for use with the Hunton Universal Bolster Outfit. Illustrated here are a few which can be supplied quickly or from stock.

In London and Home Counties, ask for a practical demonstration in your own works.

Write for illustrated brochure W.W.I

HUNTON

Phoenix Works, 114-116, Euston Road, London, N.W.I

TELEPHONE: EUSton 1477 (3 lines)

Telegrams: Unotonexh, London

MAIN DISTRIBUTORS FOR LANCASHIRE. YORKSHIRE AND CHESHIRE

> JAS. H. VICKERY & CO. LTD. 21 Bradshaw Street, Manchester, 4

Telephone: Blackfriars 3221. Telegrams: Vickery, Manchester



NEW from S. G. Brown



HEADPHONES

The "Super K" Headphones are the newest product of S. G. Brown Ltd., and are designed especially for High Fidelity Stereo requirements. They are attractive in appearance, extremely comfortable to wear and incorporate plastic head band and earpieces.

Spans

These Frequency Response curves were produced under the following conditions:

BEAT FREQUENCY OSCILLATOR Type 1014 producing a signal of 2.5V. (modulated to 32 c/s with a swing of 30 c/s) to SUPER K EARPIECE, close coupled to ARTIFICIAL EAR Type 4109 with 6 c.c. coupler, measured signal being amplified by MICROPHONE AMPLIFIER Type 2603 and recorded on a Type 2304 LEVEL RECORDER Recorded Medium shows Response flat ±1 dB 20 c/s-6,000 c/s; 6 dB reduction to 12,000 c/s. With continued reduction to 20,000 c/s. Nine octaves pianoforte coverage from 24 c/s to 7,800 c/s.

Write for full information to:

LTD. SHAKESPEARE STREET

WATFORD

HERTS

Telephone: Watford 27241

Complicate To

MUSIC TRADES REVIEW

"undoubtedly manufacturers will use this Garrard deck as the basis for new tape recorders in the future ... the advantages of the tape cassette have overcome one of the major criticisms of tape machines".



John Gilbert says:—
"The more time I spent in discussing the Garrard Magazine
Tape Deck the more I am convinced that its conception and engineering make it an ideal basis for a family tape recorder".



MAGAZINE - RETAIL PRICE REDUCTIONS


ITEM	Old Price	NEW PRICE
LOADED MAGAZINE CONTAINING 650'	£1.17.6	£1.13.4
MAGAZINE ONLY WITH 1 EMPTY SPOOL	8 - 3	
REEL OF 658' DOUBLE PLAY TAPE	£1 · 7 · 9	£1.4.0
FMPTY 4" SPOOL	3 - 6	3 · 3

Garrard System is Simple!

THE GARRARD ENGINEERING & MANUFACTURING CO., LTD.

Factory and Registered Office: NEWCASTLE ST., SWINDON, WILTS.

Tel: SWINDON 5381 (5 lines)



... we could tell you some of the problems we have solved for many major industrial concerns.

But we must be discreet . . . as discreet as we'll be if given an opportunity to discuss some problem of remote control with you.



A PROGRAMME

Make the most of your tape recorder and your tape recordings. Whatever the type of programme you most enjoy you'll immediately recognise the consistent, uniform quality that you get from AUDIOTAPE . . . the extra



WORTH RECORDING

crispness at the top and the extra depth of bass—without the loss of the essential middle tones that often prove so elusive. AUDIOTAPE has only one standard of quality—the finest obtainable—backed by more than



IS WORTH THE

ten years' experience in magnetic tape manufacture and more than two decades of practical experience in the art of sound recording. You cannot buy a better tape than AUDIOTAPE—it speaks for itself.

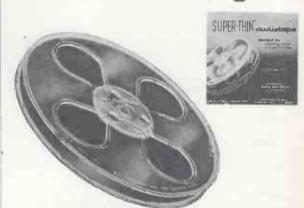


BEST OF TAPES

Available in 5 different types with a base material and reel footage to suit every requirement. All 5in and 7in reels of AUDIOTAPE are supplied on the exclusive C-Slot Reel—the fastest-threading tape reel ever developed.



and the BEST OF TAPES
IS
CAUCIOTOPE



AUDIO DEVICES Inc., New York, N.Y.

Concessionaires to the United Kingdom

LEE PRODUCTS (G.B.) LIMITED

"Elpico House", Longford Street, London, N.W.I. Telephone: EUSton 5754 (all lines). Telegrams: Leprod, London.





H.F. 817 8" Unit

This is a high efficiency drive unit intended for use with the Prelude Rear Loading Horn Cabinet. The unit is fitted with an aluminium speech coil having an impedance of 15 ohms; the cone has a cambric surround and is supported by a specially designed centre piece permitting great freedom of movement. The response when used with the horn cabinet is extremely smooth over the audio range. Due to the high flux density of the magnet and the coupling of the horn a higher efficiency than the conventional unit in a Bass Reflex cabinet is obtained resulting in greater sound output for a given electrical input.

Flux density, 17,000 gauss. Bass Resonance (free air), 45 c.p.s. Response in cabinet, 60-22,000 c.p.s.

PRICE £10 16s. 6d. (including P.T.)

'PRELUDE' HORN LOADED LOUDSPEAKER

This horn loaded loudspeaker has been designed for use with the HF 817 unit and gives a high sensitivity and a smooth response over the full audio range. The cabinet consists of a folded horn which is coupled to the rear of the loudspeaker unit by means of an acoustic chamber. It is attractively finished in sapele mahogany and fitted with a Tygan front.

Dimensions: $35'' \times 18\frac{3}{4}'' \times 16\frac{3}{4}''$ deep.

Price £19 10s. 0d.





WHITELEY ELECTRICAL RADIO COMPANY LTD.

MANSFIELD · NOTTS · ENGLAND · Telephone: MANSFIELD 1762-5

London Office: 109 Kingsway, London, W.C.2.

Look to the future with-



T/V-F.M. RELAY AND COMMUNAL AERIAL SYSTEMS

Teleng experience and development caters for ... Any Type of System for Any Number and Standards of Channels ... For any Size of Area Coverage ... For any Number of Outlets ... FOR ANYWHERE.

Teleng Systems and Teleng Services cover ALL eventualities.

Teleng Field Service Unit is fully equipped and manned to conduct Aerial Site Surveys. Nothing is left to chance in assuring the utmost efficiency of Teleng Systems. Important contracts have been won through the thoroughness with which Teleng preliminary surveys have been conducted.

FROM FIRST TO LAST-CONSULT TELENG

AERIAL SITE SURVEYS
SYSTEM DESIGN

PLANNING & QUOTATION SCHEDULES

CABLING & EQUIPMENT INSTALLATION ECONOMIC ADVICE &

CAPITAL EASEMENT SCHEMES

Write for further details to

TELENG LIMITED

CHURCH ROAD, HAROLD WOOD, ROMFORD, ESSEX
Ingrebourne 42976-7-8





A complete range of insulated powdered iron cores is available, ideal for H.F. and V.H.F. working, in the following grades.


Grade ME for frequencies 100 kc/s to 50 Mc/s Grade MF for frequencies 5 Mc/s to 200 Mc/s Grade MA for frequencies 50 Mc/s to 300 Mc/s

A comprehensive range of formers and bobbins also available.

Write for Catalogue

SALFORD ELECTRICAL INSTRUMENTS LTD

TIMES MILL ' HEYWOOD ' LANCASHIRE Tel: HEYWOOD 6868 London Sales Office: Magnet House, Kingsway, W.C.2. Tel: Temple Bar 4668 A Subsidiary of THE GENERAL ELECTRIC CO. LTD. OF ENGLAND



Play back through the Axiette and listen

... to the difference!

Your Tape Recorder can give you High Fidelity reproduction—if you give it the chance. The Axiette 8" High Fidelity Loudspeaker is excellently suited to handle the output of nearly all Tape Recorders on the market. Its wide frequency response smoothly covers the full range obtainable at tape speeds up to 15"/second, and its power handling capacity is more than adequate for domestic use, and quite sufficient for recitals to medium sized audiences. The Axiette reflex enclosure (full details in the High Fidelity Manual) is very compact and easily portable.

AXIETTE SPECIFICATION :-

Frequency Range: 40-15,000 c/s. Power Handling Capacity: 6 Watts. Flux Density: 15,000 Gauss on 1" diameter Pole. Impedance: 3 ohms or 15 ohms, as required.



GOODMANS

GOODMANS INDUSTRIES LIMITED
Axiom Works, Wembley, Middlesex

Tel: WEMbley 1200 (8 lines) Grams: Goodaxiom, Wembley, England.
Available in all countries

Please	send	copy	of	High	Fidelity	Manual
Name .						

Address

G4SWW

In every sense the greatest range-in every country the greatest name

GECALLOY TOROIDAL CORES



Gecalloy toroidal cores are the ideal choice for inductor applications in telephone apparatus and transmission equipment, and electronic instruments operating in the frequency range from 200 c/s to 200 kc/s. They are especially suitable for highgrade filter coils and tuned transformers where stability of inductance is important, and for loading coils for telephone cable circuits.

Write for details


A wide range of polystyrene capacitors is also available for use with the above.

SALFORD ELECTRICAL INSTRUMENTS LTD

London Sales Office: Magnet House, Kingsway, W.C.2. *Tel*: Temple Bar 4668 •

A Subsidiary of THE GENERAL ELECTRIC CO. LTD. OF ENGLAND

KOLECTRIC AUTOMATIC COIL WINDING MACHINES



Full details on request.

been wound.

73 UXBRIDGE ROAD, EALING, LONDON, W.5.

(O ECTRIC

Telephone: Ealing 8322







The 3A/167M is a high performance, long life triode, which has been designed to satisfy the particularly stringent requirements of repeater applications. There is, however, a much wider field of applications fully described in a new Application Report.

Send for a copy. The number is MS/109.

Applications include:

WIDE BAND AMPLIFICATION
LOW NOISE AMPLIFICATION
V.H.F. CASCODE AMPLIFICATION
PULSE AMPLIFICATION
LOW DISTORTION AMPLIFICATION
LOW NOISE TRIODE MIXING
CATHODE FOLLOWER CIRCUITS



Standard Telephones and Cables Limited
Registered Office: Connaught House, Aldwych, London W.C.2

VALVE DIVISION: FOOTSCRAY . SIDCUP . KENT

Precision miniature soldering iron

for mains or low voltage operation FINGERTIP CONTROL

with sharp, controlled heat for transistor and other small assemblies. Location of element under soldering tip produces 30 watt capacity for only 15 watts consumption. Available for 230/240v. 220, 200, 110 and low voltages 6, 12, 24, 28, 50v. List prices range from 25/- to 29/6 (all prices subject).



INTERCHANGEABILITY

The 5 sizes of bits shown can be easily changed by sliding on and off the shaft. Heavily plated, split right through to facilitate changing, special hard wearing alloy.

send for detailed catalogue to

A.N.T.E.X LIMITED 7-8 IDOL LANE LONDON EC

Tel: MANsion House 2714

Stands as illustrated at 12/6d









specifications

World renowned reliability

LESA COSTRUZIONI PLETTHOMECCANICHE S. P. A . VIA BERBAMO, 21 - MILANO (TALY) LESA OF AMERICA IT WEST 42ND STREET - NEW YORK, 36 - N.Y. - U.S. A ARTRAM CLARKE LED - 121-123 EDEWARE ADAD, MARBLE ARCH. LONDON, W. 2

STC


toroidal

inductors

for

interference

suppression



With the greater use of radio and navigational aids on ships and aircraft, it is increasingly important to suppress interference likely to arise from other electrical equipment which is also an inseparable part of modern transport. STC with over 40 years experience in the development of high grade magnetic materials, now introduce a selection of the many types of inductors which are manufactured for industrial, marine and aeronautical applications.

DIMENSIONS, WEIGHTS & RATINGS

SIZE	01	MENSIONS A	ND WEIGH	TS	INDUCTANCE & CURRENT RATING
CODE	Diam. cm	lam.cm	Length cm	Weight	(M and Amp. AC or DC)
61	1.3	0.7	0.52	3.5	from 250 µH (4 amp) to 750 µH (0.1 amp)
C2	2.3	1.2	0.8	14.5	" 100 " (1½") to 1000 " (½ amp)
C3	2.95	1.4	1,.3	50	,, 100 ,, (2½,,) to 1000 ,, (½ amp)
C4	4.1	2.4	1,3	85	,, 100 ,, (4 ,,) to 2000 ,, (14 amp)
C5	4.8	2.7	1.4	130	,, 100 ,, (5 ,,) to 2000 ,, (2 amp)

ELECTRICAL CHARACTERISTICS OF SELECTED TYPES

CODE	Cont. rated current (µH)	Current Cent. (A)	Rating Peak (A)	Volt Ocop at Cont. Rated Current (V)	Self Resonating Frequency (Mc/s)	O.C. Resis. (Ω)
C1A9 300	300 ± 10%	40.Ś	0.7	0.25	5.0	0.5
Ç288 500	500 ,, ,,	1.0	1,2	0.30	3.2	0-3
C38C1000	1000 ,, ,,	3.5	2.2	0,45	1.2	0.3
C4CC1000	1000 ,, ,,	2.0	3.5	0.44	0.9	0,22
C5D D1000	1000 ,, ,,	3.0	-4.4	0.54	8,0	0.18

Write or telephone for Technical Data Sheets to:-




Standard Telephones and Cables Limited

Registered Office: Connaught House, Aldwych, London, W.C.2

MAGNETIC MATERIALS SALES DEPT : EDINBURGH WAY : HARLOW . ESSEX











SenTerCel 1 WATT SILICON ZENER DIODES

- Have a large dissipation for their size
- Are suitable for high temperature operation
- Have a low temperature coefficient of voltage
- Are suitable for use as regulators, limiters, surge suppressors, and voltage references
- The first complete range of closetolerance ZENER Diodes available from production

Characteristics and ratings of SenTerCel Zener Diodes are given in publication MF/103

Z2 SERIES Z	ENER DIODI	ES
±5% Voltage Tolerance	TYPE	NOMINAL VOLTAGE
(Red and Green Sleeves)	Z2A33F Z2A36F Z2A39F	3.3 3.6 3.9
± 10% Voltage Tolerance (Red and Yellow Sleeves)	Z2A43F Z2A47F Z2A51F Z2A56F Z2A62F Z2A68F Z2A75F	4.3 4.7 5.1 5.6 6.2 6.8 7.5
±20% Voltage Tolerance (Red and Blue Sleeves)	Z2A82F Z2A91F Z2A100F Z2A110F Z2A120F Z2A130F Z2A150F	8.2 9.1 10 11 12 13



Standard Telephones and Cables Limited

Registered Office: Connaught House, Aldwych, London, W.C.2

RECTIFIER DIVISION: EDINBURGH WAY . HARLOW . ESSEX



HETERODYNE FREQUENCY

BRITISH MANUFACTURED

Designed and built to rigid services specifications.

TYPE T75. Frequency Range: 85 to 1,000 megacycles.

TYPE T74. Frequency Range: 20 to 250 megacycles.

Frequency calibration accuracy: .002% at 25° C. (or .01% between - 20° C. to +70° C.).

Crystal-controlled, portable heterodyne-type Frequency Meters used for Field testing and measurement of pulsed, modulated, or C.W.R.F. transmitters, receivers and signal-generators.

Mains Operated Power Unit available as optional extra and designed

to fit into the battery compartment. Reconditioned and calibration-checked B.C.221 Frequency Meters. range 125 Ke/s to 20 Me/s, still available.

Provisional specifications on a new wide-range, very high accuracy Frequency Meter and also an instrument covering the range 100 Kc/s to 1,000 Mc/s (higher under favourable conditions) available on request.

lemax

INSTRUMENT

Complete Specifications on application to:-


Sole Manufacturers

TELEMECHANICS (Instrument Division Dept. W.W.8)

TELEMAX WORKS, BROKENFORD LANE, TOTTON, HANTS, ENGLAND, Telephone: Totton, Southampton 3656 Cables: "Teleset," Totton, Southampton Agents: Some overseas territories still available.

WEYRAD P.50 TRANSISTOR COILS I.F. TRANSFORMERS

FOR 2-WAVE PORTABLE WITH PRINTED CIRCUIT AND ROD AERIAL



Makers of High Voltage Test

Sets and other Electronic Equip-

ment for H.M. Government.

P50/IAC M.W. OSCILLATOR COILS. For 5/4d. 176pf TUNING CONDENSER PRICE P50/2CC 1st and 2nd I.F. TRANSFORMER. 5/7d. 470 Kc/s. OPERATION. "Q" = 150...... PRICE (2 REQUIRED) P50/3CC 3rd I.F. TRANSFORMER. 470 Kc/s 6'0d.

OPERATION. "Q" = 170 PRICE RA2W L.W. and M.W. ROD AERIAL 6in, long,

flying-lead connections. For 208pF TUNING PRICE 12/6d. CONDENSER

LFTD2 DRIVER TRANSFORMER. Split Secondary Type, semi-shrouded. With 6 connecting tags PRICE

PCAI PRINTED CIRCUIT PANEL, 23 x 84 in. ready drilled with component positions and references printed PRICE

BOOKLET OF DETAILED ASSEMBLY INSTRUCTIONS AND CIRCUIT DIAGRAMS FOR 6-TRANSISTOR

2'0d.

9'6d.

9'6d.

ALL IN BULK PRODUCTION—TRADE ENQUIRIES INVITED

WEYMOUTH RADIO MFG. CO. LTD., CRESCENT WEYMOUTH. DORSET

what do you know about Tunnel Devices?

For the past year STC have been engaged in the manufacture of Tunnel Diodes. These revolutionary new devices, which are destined to carry semi-conductor circuit performance into the kilomegacycle region, are immediately available to the electronics industry.

Tunnel diodes are finding many applications in digital computers, counting circuits and in high-frequency low-noise amplifiers. Backward diodes are being used for gating in tunnel diode circuits; as limiters; and their possibilities in core switching circuits are being explored.

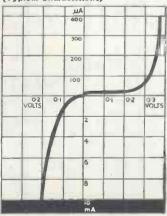
GERMANIUM TUNNEL DIODES

	JK 9A	JK 10A	JK 11A	JK 19A	JK 20A	JK 21 A	Unit
Peak Current nom	1.0	5.0	15-0	1.0	5.0	15.0	mA'
Current Ratio typ	4	4	4	6	6	. 6	
Junction Capacitance typ	25	50	125	10	40	80	pF.
Resistive cut-off . Frequency typ	540	810	810	1200	880	1100	Mc/s

BACKWARD DIODE

	-		_
Typical Characteristics		Unit	
Current in high resistance direction. (VR=200mV)	.10	μΑ	
Current in low resistance direction, (VF=200mV)	10	mA	
Slope resistance. (V _F =400mV)	1:1	Ω	
Shunt capacitance. (VR=200mV)	90	pF	

BACKWARD DIODE (Typical Characteristic)




Full details of these devices may be obtained on request from



Standard Telephones and Cables Limited

Registered Office: Connaught House, Aldwych, London W.C.2

TRANSISTOR DIVISION: FOOTSCRAY . SIDCUP . KENT





ELCOM, WEEDON ROAD INDUSTRIAL ESTATE NORTHAMPTON Telephone 2467

Also manufacturers of Attenuators, Faders, Quadrant Faders, Vitreous and Precision Wirewound Resistors, Sine/Cosine Potentlometers, Knobs, Dials, Pointers, Plugs, Sockets, Ceramic Components



Not just another Rotary Switch

BUT after considerable research and development we can offer all the features that you would wish . . .

A sturdy Multi-bank Switch

- + Instrument quality performance
- **Economic prices**
- Quick delivery

ELCOM TYPE 70

For attenuation w

VARIABLE VHF ATTENUATOR TYPE Q

Designers and Electronic Engineers will welcome this new precision-made Hatfield Attenuator, available for either 0-11dB in 1dB steps or 0-110dB in 10dB steps and covering DC—500 mc/s. Models are also available for Ledex Drive.

- •V.S.W.R. 1.2 below 250 mc/s. •Matched at all attenuations.
- •Low operating torque. •Rated at 0.5 w.

- •50 ohm and 75 ohm models available.
 •Size: $5\frac{1}{6}$ in. \times $1\frac{3}{4}$ in. \times $2\frac{9}{16}$ in. Weight: $1\frac{1}{2}$ lbs. Price £36. Write for full details of this and other Hatfield Instruments.



LTD. First with Wide Band R.F. Transformers.

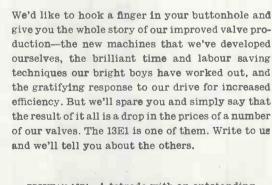
Dept. WW, CRAWLEY ROAD, HORSHAM, SUSSEX. Telephone: Horsham 3232/

Listen



this

Ediswan valve is going to cost you less



EDISWAN 13E1. A tetrode with an outstanding performance for series or shunt regulation.

Vh 26.0V

1.3A

Va (max) Pa (max) 800V

90W

Ik (max) 800mA

EDISWAN INDUSTRIAL VALVES & CRT's

new Type R
SALFORD


PANEL MOUNTING INSTRUMENTS

MOVING COIL TYPE MOVING COIL WITH RECTIFIER MOVING COIL WITH THERMO COUPLE MOVING IRON TYPE A unique feature of this new range is the front plate of anodised aluminium, supplied in any colour to match sur-rounding apparatus. The case, of clean rectangular styling is moulded in phenolic material, and fixing is easy and adaptable.

Instruments can be supplied for the measurement of all A.C. and D.C. currents and voltages.

The legibility of the scale is exceptional and all unnecessary markings have been eliminated. Scales are white en-amelled on metal with black markings.

Send for leaflets today.





SALFORD ELECTRICAL INSTRUMENTS LTD

PEEL WORKS, SILK STREET, SALFORD 3, LANCASHIRE. Telephone: Blackfriars London Sales office: Magnet House, Kingsway, W.C.2. Tel: Temple Bar 4668

A Subsidiary of THE GENERAL ELECTRIC CO. LTD. OF ENGLA

FOR BERYLLIUM COPPER PRESSINGS TO THE CLOSEST TOLERANCES





TOLERANCES NOW ± .00025

By ploneering the use of beryllium copper and premetals, Brandauer have achieved many manufact successes which can be of great-value to you.

Today we are among the largest most sought-after fabricators of beryllium copper, pressings in Britain—than a hundred years of heat treatment experience, specialised plant, and ten years of research. Being craftsmen, ex and indeed the outstanding specialists in beryllium copper, we work with extreme precision in miniature and miniature presswork; in certain circumstances, we regularly maintain an accuracy of plus or minus .00025in.

All components are made to customers' own requirements. It is significant that several million Brandauer are in daily use in the radio, television and aircraft industries, in radar installations, record players, switch electronic computers and a wide range of other equipment.

EARLY DELIVERIES OF FOUR SLIDE WORK:

This is also helpful. So are our large stocks of material. They enable us to quote early deliveries for most pres and competitive prices for all. Therefore—for time and tolerance, quality and price, choose Brandauer. Fur


BRANDAUER

Brandauer also specialises in precision pressings manufactured from all ferrous and non-ferrous materials included cupro-nickel alloys,

C. BRANDAUER & CO. LTD., 401 NEW JOHN STREET WEST, BIRMINGHAM 19 Telephone: ASTON CROSS 3818

NEW VINKOR SERIES

Covers frequencies from 100 Kc/s to Mc/s



A new series of Vinkor adjustable pot cores has now been developed by Mullard for use in the frequency range 100 kc/s to 2 Mc/s. This series is in addition to the highly successful group already widely used for frequencies between 1 kc/s and 200 kc/s.

The world's most efficient pot core assembly, the Mullard Vinkor gives a choice of 3 permeabilities and has exceptionally high performance and stability.

Write today for full details of the wide range of Vinkors now available.

Mullard VINKOR

ADJUSTABLE POT CORE ASSEMBLIES



MULLARD LTD. COMPONENT DIVISION, MULLARD HOUSE, TORRINGTON PLACE, W.C. .

MC I (C)

LONDON'S LEADING STOCKISTS OF-

EQUIPMENT . ACCESSORIES . MATERIALS GOODS SENT TO ALL PARTS OF THE WOR

MASTER LINK TAPE UNIT M2A AND COLLARO "STUDIO" DECK

Build your own Hi-Fi Tape Equipment using our tape pre-amp and the new Collaro deck. INC. PRICE 41 gns. Carr. extra. Complete with instructions.

The M2A is complete with external power-pack and is also suitable for use with Wearite and Brenell decks. C.C.I.R. Characteristic. PRICE 27 Gns. Plus P. & P. 4/-. Leaflet on

PNEUMATIC LID STAY with pressure adjuster. Heavy duty, 10/- complete. P. & P. 1/6.

SPECIAL OFFERS!

- 1. "ROLA" 7 x 4in. elliptical speaker. 3-5 ohms. ONLY 13/6. P. & P. 1/6.
- 2. Mains Transformer. Drop through Primary 0-200-10-20-30-50. Secondary 300-0-300 v. at 70 mA., 6.3 v. 2.4 A. 15/6. P. & P. 2/3.
- 3. Choke IOH 250 mA. Potted "C" Core, 25/-.
- 4. Choke 20 H 50 mA. Potted. 15/-.
- Choke I6H I20 mA. Potted "C" Core. 20/-.
- 6. Choke 5H 100 mA Potted, 5/6.
- 7. Choke 5H 303 mA. Potted, 12/6.
- 8. Rectifiér 300 v. 300 mA., 13/6.
- 9. R.F. Chokes 4MH Pot cored, 7/6.

JASON CONSTRUCTIONAL KITS

"EVEREST" PORTABLE RADIO. Super

"EVEREST" PORTABLE RADIO. Super model, 7 transistors with 3 gang tuning and FF stage, efficient speaker and attractive case. Kit £15/18/9. P. & P. 3/6.
"MERCURY." Switched FM/BBC/ITV TV tuner of simple design with AFC for cabinet mounting. Price of complete kit with valves less power pack, £11/14/6. (Power Pack kit £2/14/- extra.) P. & P. 3/6.
AUDIO GENERATOR AG.10. Capacity tuned Wien bridge gives good stability from 10 c.p.s. to 100 kc/s. sine/square wave output. Kit £15/19/-. P. & P. 3/6.
OSCILLOSCOPE QG.10. Push-pull scan on X and Y plates with an X bandwidth of 10 c.p.s.

X and Y plates with an X bandwidth of 10 c.p.s. to 1.5. Mc/s. ± IdB. Kit £22/10/-. P. & P. 3/6. ATTENUATOR A.A.10. Calibrated in dB giving any reading between IdB and 110dB. Uses 1%, resistors. Kit £7/15/-. P. & P. 3/6. CRYSTAL CALIBRATOR CC.10. Complete with crystal oscillator and audio output, so that signal generators in the range of 100 kc/s.-200 Mc/s. may be accurately checked. Kit. £19/19/-. P. & P. 3/6.

VALVE VOLTMETER EM.10. A four-valve bridge circuit. May be used as a general

valve voltmeter em.io. A four-valve bridge circuit. May be used as a general purpose meter since there are 23 ranges including D.C. current ranges. Kit £18/10/-, P. & P. 3/6. W.II WOBBULATOR KIT. Produces a

frequency modulated signal for alignment of F.M./A.M. including 465 kc/s. I.F. and T.V. Sound and Picture channels, £14/19/-. P. &

LARGE STOCKISTS OF

COMPONENTS & EQUIPMENT

by well-Known Manufacturers including:

CTEEL METED CACEC

SIEEE LIEIEU GWAE	-	
4 x 4 x 4in. Sloping Front	9	5
5 x 5 x 3in. Sloping Front	14	11
6 x 6 x 12in. Sloping Front £1	4	9
4 x 4 x 2½in. Rectangular	6	8
6 x 4 x 3in. Rectangular	8	10
8 x 6 x 3in. Rectangular	-11	0
10 x 6 x 2\frac{1}{2}in. Rectangular	13	3
10 x 7 x 7in. Alum. Panel £1	4	9
12 x 7 x 7in. with Alum. Panel £1	- 11	5
14 x 7 x 7in. with Alum, Panel £1	15	9
14 x 9 x 8in. with Alum. Panel £2		8
16 x 9 x 8in. with Alum. Panel £2	9	6
16 x 11 x 8in. with Alum. Panel £2	16	8
19 x 11 x 10in. with Alum. Panel £3	3	10
ALSO ELUL DANCE OF CHASSIS		

ALSO FULL RANGE OF CHASSIS Chassis and Case List Free on request.

ROTARY WAFER SWITCHES
A.B. Metal and N.S.F. Made to order. Price list free on request.

Immediate dispatch of TELE-RADIO (1943) LTD goods available from TELE-RADIO stock.

Carriage charged extra at cost Phone: PAD 4455/6

189 EDGWARE ROAD, LONDON, W.2 Our only address Few mins from Marble Arch @ Open all day Sat.

TRANSFORMERS FOR

New Industrial Projects

that work to specification

First Time

provide a sound and satisfactory economy.

They can be obtained from: R. F. GILSON LTD. who provide a first class service to manufacturers

in prototype design and small or medium scale production of transformers and chokes for

Communications



Electronics Instrumentation Automation Research Etc. Etc.


If Transformers are your problem

R. F. GILSON LTD. Solve it Ila St. Georges Road, Wimbledon, S.W.19. WIM 5695

Small in size . . .

"ELLIOTT-ACCURATE" but

The introduction of these three new models completes the famous Elliott range of miniature instruments Small in size . . . crystal clear in indication and consistently Elliott-accurate!



Electrical Measurements Division

ELLIOTT BROTHERS (LONDON) LTD.



Century Works, Lewisham, London, S.E.13 EA A member of the Elliott-Automation Group

For Quality Instrumentation

MATSUSHITA ELECTRIC

employ



MARCONI TEST EQUIPMENT



The Electronics Division of Matsushita Electric, one of Japan's largest industrial organisations (28,000 employees) and holders of Japan's highest award for scientific quality control work, makes extensive use of Marconi test equipment. Quality instrumentation is the prerequisite for quality production, and Marconi Instruments are proud that standard items from their range of test equipment serve the electronic industry, not only in Japan, but throughout the world

MARCONIINSTRUMENTS

THE INTERNATIONAL CHOICE FOR ELECTRONIC MEASUREMENT

AM & FM SIGNAL GENERATORS - AUDIO & VIDEO OSCILLATORS - FREQUENCY METERS - VOLTMETERS - POWER METERS - DISTORTION METERS TRANSMISSION MONITORS - DEVIATION METERS - OSCILLOSCOPES, SPECTRUM & RESPONSE ANALYSERS - O METERS & BRIDGES

London and the South: English Electric House, Strand, W.C.2 Telephone: COVent Garden 1234 Midlands: Marconi House, 24 The Parade, Leamington Spa Telephone: 1408

23/25 Station Square, Harrogate Telephone 1 67455

Export Department: Marconi Instruments, Ltd., St. Albans, Herts, England. Telephone: St. Albans 59292

WE SEND THE BEST OF BRITAIN'S HI-FI EVERYW

	PROMPT DESPATCH SERV	/ICE
TAPE	• HOME AND EXPORT ENQUIR	RIES
	WELCOME AT ALL TIMES	
E		e (
	• 110 VOLT ITEMS AVAILABLE	-
. 4	* RECORDERS	\$267
ಆರ	Vortexion W.V.A	\$315
	TOTECATOR TILLIA	\$192
	Brenell Mk, V	\$267
	Clarion Transistor 25 gns.	\$75
2	Cossor 1601 4 Tr 37 gns.	SIII
	Cossor 1602 4 Tr. 3 spd 59 gns.	\$127
黑	Simon Minstrelle 39 gns.	\$117
	Ferrograph 4AN 81 gns.	\$243
	Ferrograph 4AH 86 gns.	\$258
0	Ferrograph 808 Stereo 105 gns.	\$315
RADI	Grundig TK60 Stereo 128 gns.	\$384
	Grundig TK55 Stereo 92 gns.	\$276
CONT.	Grundig TK20 with Mic 42 gns.	\$126
Beiling	Grundig TK24 55 gns.	\$165 \$195
65	Grundig TK30 65 gns.	\$1175
9	Philips 4 Track	\$276
H	Philips 4 Track Stereo 92 gns. Philips 4 Track	\$102
1	Reflectograph 'A' + Tr 95 gns.	\$285
2.53	Philips 4 Track	\$315
NG	Stuzzi Magnette 69 gns.	\$207
	Stuzzi Tri-corder 75 gns.	\$225
YTHI	# DECKS	
	Wearite 4A £36 10 0	\$105
>	Wearite 4B	\$119
	Bennall Mk V	\$84
VE	Brenell Stereo Deck £33 16 0	\$101
	Brenell Pre-Amp, and Amp. £24 0 0	\$69
144	Microphones by Lustraphone, Reslo,	Acos,
	Simon, etc.	

S	ation in accordance with any wh made by manufacturers at time of order.	ich n	nay be
	TAPES BY ALL LEADING	MA	KERS
57 15 57 15 17 17 17 17 18 18 18 18 18 18 18 18 18 18 18 18 18	Wharfedale SFB/3 £39 Wharfedale Coaxia 12 £25 Wharfedale Golden 10 £8 Tannoy 12in. Monitor £30 17 17 18 18 19 19 19 19 19 19	0 0 4 11 5 0 0 0 2 3	\$149 \$113 \$156 \$18 \$16 \$84 \$67 \$72 \$32 \$46 \$30 \$11
95	* MOTORS AND PICK-UPS		
76	Lenco GL60 Trans. Unit £28 1 Lenco GL58/R, Stereo P.U. £29	0 0 9. 2 3 10	\$45 \$62 \$62
85		7 3	\$54
15	Garrard TA/Mk. II £9 I	7 7 5 8 6 1	\$41 \$22 \$63
25		3 1	\$36
05	Goldring 700 £9 1	4 9 3 5	\$21 \$9
84	* AMPLIFIERS & TUNERS		
01		0 0	\$73
69 s.	Quad II Amplifier	9 0	\$65 \$87

	_	_	_	-
Rogers Junior-Stereo	£28	10	0	\$81
Rogers Master Stereo Unit	£35	0	0	\$100
Quad FM Tuner	£28	17	6	\$60
Chapman AM/FM	£29	8	0	\$60

Enquiries for all items by firms mentioned in this advertisement invited.

BINSON "ECHOREC"

Distributed exclusively by Modern Electrics Ltd. (see W.W. Feb. page 92). For super-imposing controlled echo on to any audio signal. Compact, fully portable instrument, with three working channels, echo interval is variable, swell and other effects are obtainable.

ABRIDGED DESCRIPTION

- Three inputs and outputs.

 Push-button channel selection for 1, 2 or 3 channels.
- or 3 channels.

 Controls for echo intervals, volume of echo, swell effect, volume level on input channels, etc.

 Complete with fitted carrying case, leads, plugs. A.C. mains.

 Professional Discounts
- 140 gns. \$420 Leadet on request.
 Trade enquiries invited.
 BINSON "BABY ECHOREC"
 Similar to above but for
 single channel working 80 gns. \$240

ATTENTION! ATTENTION: Ecrivez nous en français S.V.P. Schreiben Sie uns bitte auf Deutsch. Escrivanos en español por favor.

Leak Point One Pre-Amp. ... £21 0 0 We carry extensive up-to-date stocks of equipment, components and accessories by Britain's leading makers. Enquiries

dealt with by return

164 CHARING CROSS ROAD, LONDON, W.C.2 (3 shops from Tottenham Court Road Station Underground) Tel.: TEM 7587 & COV 1703 Cables: MODCHAREX, LONDON

EDDYSTONE COMMUNICATION RECEIVERS

MODERN ELECTRICS. (RETAIL,



Model 840A illustrated

HIRE PURCHASE TERMS

Model	Cash	Deposit	12 Monthly	24 Monthly
No.	Price		Payments	Payments
870	£33	£6/12/-	£2/6/8	£1/5/4
840	£55	£11	£3/18/10	£2/2/2
888A	£110	£22	£7/17/8	£4/4/4
680X	£140	£28	£10/0/8	€5/7/4
	Comingo	noid now no	gaamaa Anaim	

Carriage paid per passenger train.

The fabulous Model 880. Probably the world's most powerful production model receiver, 21 valves, complete coverage, 500 Kcs. to 30.5 Mcs. 30 ranges. Price on application.

30 ranges. Price on application. These sets are the choice of the discerning professional and amateur users. Descriptive literature gladly forwarded.



The Eddystone Specialists

SERVICES LTD.

49/51 COUNTY ROAD, LIVERPOOL.

Telephone: AINTREE 1445

ESTAB. 1935

M. R. SUPPLIES, LTD

\$60

(Established 1935)

We offer only first-class material at the most attractive prices and with prompt delivery. Satisfaction assured. Prices nett.

SMALL GEARED MOTORS. In addition to our well-known range we can now offer smaller open type S.P. units, 200/250 v. A.C., final speed either 6 or 12 r.p.m. (torque approx. 6 lbs/ins.). Size: 5in. long by 2½n. by 1½n. with lin. shaft prof. Buitable for display work and many industrial purposes. Either speed, only 69/6 (despatch 2/-).

MINIATURE COOLING FANS (200/250 v. A.C.) with open type induction motor, 3in. by 2½n. by 1½n. and 4in. 4-bladed metal impeller. Ideal for projector lamp cooling and convector heaters, etc., 28/6 (despatch 2/-).

AIR THERMOSTATS (Pullin). Adjustable range 30/90 deg. F. Bwitching capacity 15 amps. A.C. Close differential only 2 deg. F. In smart ivorine bousing 42 x 2 x 2 ins. Easily installed, instructions with each. Perfect for greenhouses, rooms, labs., etc., 45/6 (despatch 1/6).

SYNOHRONOUS ELECTRIC CLOCK MOVEMENTS. 200/250 v. 50 c/s. Fitted with spindles for hours, minutes and seconds hands. Self-starting, central hole fixing. Dia. 24in., depth behind dial only 1in. Very latest model With dust cover, 29/6 (despatch 1/6). Sets of three hands to fit, in good style for 5/7in. dial. 2/6 set. SYNOHRONOUS TIMER MOTORS (Sangamo). 200/250 v. 50 c/s. Self-starting.

SYNCHENOUS TIMER MOTORS (Sangamo). 200/250 v. 50 o/s. Self-starting. 21n. dia. bv 1½m. deep, 1 r.p.m., 1 r.p.h., and 12 r.p.h., any one 37/6 (des. 1/-). Also bigh torque model (G.E.C.)6 r.p.m., 57/6 (des. 1/-). These are suitable for display

SUPPLY METERS (Kilowatt-hour). 200/250 v. 50c/s. Usual 5-index dial reading from 1/100th Unit. Loading 5 amps. L.R. (quite suitable for 10 amps). These are brand new, at zero, simple to instal, 39/6 (despatch 3/6).

SYNCHRONOUS TIME SWITCHES, (Sangamo) for accurate pre-set switching opera-tions on 200/250 v. 50 c/s. Providing up to 3 on-off operations per 24 hours at any chosen times, with day-omitting device (use optional). Capacity 20 amps. Com-pacity housed 4th. dia., 34th. deep. With full instructions. £5/8/6 (despatch 2/s). Also Smith's Relyon Twin-circuit model; 20-amp. switching, £7/8/- (des. 2/6).

EXTRACTOR FANS. A very popular line. Well-made units at much lower than normal prices. 200/250 v. A.C. induction motor, silent running, no interference. With mounting frame and back grille, ready for easy installation. With Sin impeller (10in. overail dia.,), 200 C.F.M., £5/15/s. 10in. impeller (21in. overail). 240 C.F.M., £5/12/6. departed any overail dia., 75 C.F.M., £7/12/6 departed any

COMPLETE SEWING MACHINE MOTOR OUTFITS. No better job obtainable any price. 200/250 v. A.C./D.C. Fitted latest radio/T.V. suppressors. Comprising motor with fixing bracket, foot control and switch, needle light with switch; belt, etc., and instructions for easy fixing to ANY machine. The complete outfit still £6/15/- (despatch 3/-).

26/1B)- (despace 3/-).

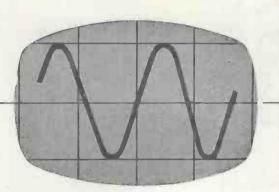
SYNCHRONOUS TIMERS (by well-known British maker—brand new). Good news for those who applied too late for first supply—a limited new delivery now available. 200/250 v. 506/s. Providing any "on "period-between 6 mins. and 8 hours, switching "off "at the end of the set period. Made for electric cookers and suitable for many other purposes—tape recorders, immersion heaters, etc. (Capacity 25 anps., fitted neon indicator Housing 6in. sq. by 3½in., \$4/12/6 (despatch 3/r).

M. R. SUPPLIES, Ltd., 68 New Oxford Street, London, W.C.1 (Telephone: MUSeum 2958)



SINHSAIDAL

VOLTAGE



by Advance

THE CVH RANGE

Advance constant voltage transformers are available in the CVH range with low harmonic distortion in the output waveform, ideal for use with precision equipment sensitive to power frequency harmonics, and also with all equipment requiring a constant voltage sinusoidal input.

In most applications the harmonic distortion present in the output waveform will not exceed 3%. Under the most unfavourable conditions this figure will not rise substantially above 5%. When used with a rectifier to provide a d.c. supply, the characteristics of the system are identical to the normal mains source and particularly close regulation of the output is obtained.

Туре	I/P V Range	O/PV r.m.s.	Watts	p.f.	Net Price in U.K.
CVH60A CVH125A CVH420A CVH750A CVH1500A CVH3000A	190-260 50 ~ 190-260 50 ~ 190-260 50 ~ 190-260 50 ~ 190-260 50 ~ 190-260 50 ~ 190-260 50 ~	240 240 240 240 240 240 240 240	60 125 420 750 1,500 3,000 6,000	1.00 1.00 1.00 1.00 1.00 1.00	£10 10 £17 0 £37 0 £68 0 £99 0 £185 0


Full details in Folder MI available on request


MAINS STABILIZATION DIVISION

ROEBUCK ROAD . HAINAULT . ILFORD . ESSEX . TELEPHONE : HAINAULT 444


VOLSTAT

- CONTINUOUS AND AUTOMATIC STABILIZATION
- RAPID RESPONSE TIME
- CURRENT LIMITING CHARACTERISTIC
- COMPACT DESIGN
- NO MOVING PARTS
- NO ROUTINE MAINTENANCE





WITH R. E. COOKE, B.Sc. (Eng.) as Technical Editor. PUBLISHED 25th NOVEMBER, 1960 224 Pages, 160 Illustrations (of which 110 are original). Fine art paper. Cloth bound. Price 15/6 (16/6 post free).



Other Books by G. A. Briggs still available:
LOUDSPEAKERS, 5th Edition
SOUND REPRODUCTION
PIANOS, PIANISTS & SONICS
STEREO HANDBOOK

Other Books by G. A. Briggs still available:
19/6 (20/9 post pai
17/6 (11/6 post pai
10/6 (11/6 post pai
10/6 (11/6 post pai
10/6 (11/6 post pai
10/6 (11/6 post pai

19/6 (20/9 post paid). 17/6 (18/6 post paid). 10/6 (11/6 post paid). 10/6 (11/6 post paid).

From many radio dealers and booksellers: but in case of difficulty

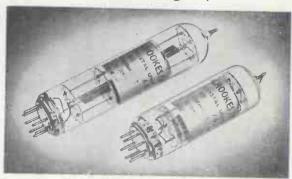
Telephone: Idle 1235/6

Grams:

'Wharfdel' Idle Bradford

IDLE, BRADFORD, YORKS

BROOKES Crystals



DEPENDABLE mean frequency control • Illustrated above

are
Left:
Type G.2 Crystal
Unit. Frequency
62 kc/s. Right:
Type G.1 Crystal
Unit. Frequency
100 kc/s.

ALL Brookes Crystals are made to exacting standards and close tolerances. They are available with a variety of bases and in a wide range of frequencies. There is a Brookes Crystal to suit your purpose-let us have your enquiry now.



Brookes Crystals Ltd

Suppliers to Ministry of Supply, Home Office, B.B.C., etc. LASSELL STREET, GREENWICH, S.E.10

Phone: Greenwich 1828

Grams: Xtals, London, S.E.10 Cables: Xtals, London

SOLDER WITH THE NEW PRIMAX and PRIMAXA SUPER EFFICIENT SPOTLIGHT SOLDERING



Distributors: S. KEMPNER LTD., LONDON, W.1 29 PADDINGTON STREET, Tel. HUNter 0755





Superspeed Cored Solder, incorporating Enthoven's unique 6-channel stellate core, is unchallenged as the most efficient cored solder wire for general assembly work on radio, television, electronic and telecommunication equipment. It speeds production, reduces costs and makes a vital contribution to the dependability of your products.

Not only Superspeed. The knowledge that you rely on Enthoven for all your solder requirements cannot fail to enhance your prestige and increase confidence in your products. It is a name that represents 150 years experience in non-ferrous metals and an incomparable record in research and development.

SUPERSPEED CORED SOLDER for normal electrical assembly work

SUPERSPEED 'XX' CORED SOLDER specially developed to solder tarnished, plated, and/or oxidised surfaces easily

ENTHOVEN

SOLDER PRODUCTS

ENTHOVEN SOLDERS LIMITED

Sales Office & Works: Upper Ordnance Wharf, Rotherhithe Street, London, S.E.16. Telephone: BERmondsey 2014

Head Office: Dominion Buildings, South Place, London, E.C.2.

Telephone: MONarch 0391

T 626

Arcolectric

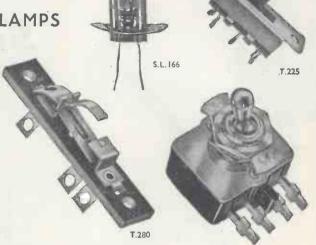
SWITCHES & SIGNAL LAMPS

T.225: Miniature Slide Switch D.P. change-over switch

S.L.166: Very small low cost mains neon indicator

T.280: Sensitive Snap Action Switch Popular switch for tape recorders

T.626: Double pole 3-AMP switch with tags to fit printed circuit boards



Write for Catalogue No. 132

RCOLECTRI

CENTRAL AVENUE, WEST MOLESEY, SURREY. TEL.: MOLESEY 3232



STABILIZE YOUR AC MAINS with the finest equipment, at a fraction of the normal cost:-

FERRANTI 71-KVA MOVING COIL AUTOMATIC VOLTAGE REGULATORS
Any stabilized output voltage in the range 200-250 v.

can be selected by plug-board tappings. The selected output voltage is automatically maintained constant within $\pm \frac{1}{2}\%$, at all loads 0 to $30/37\frac{1}{2}$ amps., when the supply voltage is varying over the range +8% to

Frequency compensated 45-55 and 54-66 c/s.

Excellent output wave-form.

Can also be used as a variable transformer.

Unused. Complete with spares and instruction

P. B. CRAWSHAY

94 Pixmore Way, Letchworth, Herts. 'Phone 1851



For Safety's Sake use AVO Prodclips

Safety first every time with these patented springloaded AVO Prodclips.

Cleverly designed for use as insulated prods, they are invaluable for reaching and holding test points which are difficult of access.

Suitable for use with AvoMeter, Multiminor and Avo Electroni Test Meter Leads.

-Post Free 15/- per pai



AVOCET HOUSE . 92-96 VAUXHALL BRIDGE ROAD, LONDON, S.W.1.

VICtorio 3404 (12 lines) A MEMBER OF THE METAL INDUSTRIES GROUP OF COMPANIES

international plastics engineering

TO BE PUBLISHED MONTHLY FROM FEBRUARY 1961

International Plastics Engineering will meet an urgent and growing need of the plastics engineer, works manager and process technologist. It will provide a full, technically detailed information service on machinery for manufacturing, fabricating and processing plastics, dealing with these specialised subjects with a new depth and scope. The increasingly rapid world developments of plastics machinery have made a separate specialised journal essential.

International Plastics Engineering will complement the services of British Plastics, which will maintain its broad coverage of all plastics developments. The new journal will be similar in format, will provide the same high quality and number of illustrations, and will be available under an advantageous combined subscription rate with British Plastics.

An associate journal of British Plastics

A NEW SPECIALISED
SERVICE ON
MACHINERY FOR
MANUFACTURING
FABRICATING AND
PROCESSING PLASTICS



an ILIFFE journal from the world's largest technical and trade group

SECURE THIS NEW SERVICE FROM THE BEGINNING

To lliffe Industrial Publications Ltd
Dorset House, Stamford Street, London, SEI

Please enter my subscription as indicated (tick appropriate box on right). I enclose remittance for

(PLEASE PRINT)

NAME___

COMPANY

ADDRESS_

WW.1

DATE

SPECIAL SUBSCRIPTION RATES

International Plastics Engineering

I year (12 issues)

£2 10 0 U.S. \$7.00

Combined subscription rate to British Plastics (normally £2.12.0d) and International Plastics Engineering

1 year (12 issues each Journal)

To current subscribers to British Plastics, International Plastics Engineering will cost only

I year (12 issues)

MANY MORE PEOPLE ARE USING

C. G. S.

VITREOUS ENAMELLED WIREWOUND RESISTORS

RCSC	CGS	Rating in watts			
Style	Style	RCSC	Commer- cial	Range	
RWV4-J	·VPFI VPF4	1.5	2 4	0.5Ω to 5KΩ 0.5Ω to 15kΩ	
RWV4-K RWV4-L	VPF10 VPF14	4.5	10	I Ω to 68K Ω I Ω to 100k Ω	

- R.C.S.C. Type Approved, 10Ω to $100K\Omega$.
 - 100% test and inspection.
 - Continuous batch sampling to R.C.S.III.
 - Guaranteed reliability.
 - Competitively priced.

Ask for price lists

IE C.G.S. RESISTANCE COLLTD

MARSH LANE. GOSPORT STREET, LYMINGTON HANTS.

Tel. Lymington 2811

London Office: 30 Clarendon Rd., Harrow, Middx. Tel. Harrow 4147

Valradio

TRANSISTORISED

- High efficiency—over 80
- One to 400 watts from 12 v. battery.
- 50 or 400 cycles output Small and compact

Existing or planned AC Mains equipment can be operated from low voltage input. In many cases Valradio Converters are small enough for immediate adaption into existing instruments.




Patradio

For full details contact: VALRADIO LIMITED
Dept. WWC Browells Lane 'Felthan Tel: Feltham 424 All good Labs use **Radiospares** quality components for design development and prototype work Gervice Engineers.

Remember-Radiospares components are delivered absolutely "by return"

Grampian DP4



Even the most expensive recorder will only give its best performance if a good quality, reliable microphone is used. In the DP4, with a uniform wide frequency response from 50 c/s to 15,000 c/s, Grampian have developed an outstanding, moderately priced instrument which will please the most exacting recordist.

The DP4 is equally suitable for Public Address, Broadcasting, Call Systems, etc.

DP4/L, low impedance 25 ohms 86 dB below 1 volt/dyne/Cm³.
DP4/M, medium impedance 600 ohms 70 dB below 1 volt/dyne/Cm³.
DP4/H, high impedance 50,000 ohms 52 dB below 1 volt/dyne/Cm³.

Retail Price: DP4/L complete with connector and 18ft. screened lead, £7/11. (Medium or High Impedance models, £1 extra.)

A complete range of stands, swivel holders, etc., is available also,


A matching Unit (Type G7) can be supplied for adapting the microphone for a Recorder having a different input impedance, or when a long lead is required. Retail Price £3/5/-.

Write or telephone for illustrated literature.

GRAMPIAN REPRODUCERS

Hanworth Trading Estate Feltham, Middlesex. FELtham 2657

SIGNAL GENERATORS in the AUDIO RANGE





Advance

COMPONENTS LIMITED

INSTRUMENTS DIVISION

ROEBUCK ROAD . HAINAULT . ILFORD . ESSEX TELEPHONE : HAINAULT 4444

-to be sure!

The 'Advance' Types H1, J1 and J2 are the most widely used Audio Signal Generators in Great Britain for Research, Development Communications, Servicing and Education.

TYPE HI

- Frequency range 15 c/s. to 50,000 c/s.
- Sine or Square Wave output.
- Output Voltage (High Impedance).
 Sine Wave, 200 μV, to 20 V., r.m.s.
 Square Wave, 800 μV. to 80 V., peak-to-peak.
- Distortion less than 1% at 1,000 c/s.

List Price in U.K. £30
Full technical details in leaflet W41.

TYPE JI

- Frequency Range 15 c/s. to
- Output (Sine Wave only)
 Into 600 ohms, 0.1 mW. to 1
 W. continuously variable.
 Into 5 ohms, maximum 0.5 W.
- Output Impedance
 600 ohms, unbalanced.
 ohms, unbalanced (one side earthed).
- Distortion, less than 2% at full output.

List Price in U.K. £36

Full technical details in leaflet W33.

TYPE J2

Identical with the Type J1 but with output voltage meter.

List Price in U.K. £42

Full technical details in leaflet W33.


Mechanical Relay Latch

FOR P.O. TYPE 3000

This latching device enables the P.O. 3000 type relay to be held in the closed position when the coil is de-energised and until manually released

Does not impair the versatility of the contact arrangements, nor affect the

> WILL TRIP AND HOLD ON A.C. IMPULSE



EITHER TYPE CAN BE FITTED TO YOUR EXISTING 3000 TYPE RELAYS IN MATTER OF MINUTES.

Please send for illustrated leaflet

RELAYS UNISELECTORS KEY SWITCHES TO SPECIFICATION.

Pack Davis (Relays) Ltd. (DEPT.'W.) TUDOR PLACE, LONDON, W.1 TELEPHONES: MUSEUM 7960 LANGHAM 4821

AUDIO OSCILLATORS VALVE MILLI-VOLTMETERS R.C. BRIDGES

We manufacture these, and other instruments. at extremely competitive prices and suggest it will be worth your while to write us for details

GRAYSHAW INSTRUMENTS

126 Sandgate High Street, Folkestone Tel.: FOLKESTONE 78618

Published for the International Federation for Medical Electronics



Medical Electronics

Proceedings of the Second International Conference Paris 1959

Covers in full the most important papers presented at the Conference and publishes the remainder in abstract form. About 150 papers on new techniques in medical electronics are included in this important book.

145s net by post 147s. 614 pp

from leading booksellers

Published by ILIFFE Books Ltd.

DORSET HOUSE, STAMFORD STREET, LONDON, S.E.I.

MINIATURE ELECTRIC BULBS FROM 1V to 50V IN SIZES FROM 4.5mm to 18mm DIAMETER

After nearly 30 years of specialising solely in the production of Miniature Electric Lamps, we have accumulated a store of information that is freely available to the Electronics Industry. You are invited to write or phone us for any information you may require about Miniature or Sub Miniature Filament Lamps for use in existing or new projects.

VITALITY BULBS LTD.

Neville Place, Wood Green, London, N.22.

'Phone: BOWes Park 0016

LOUDSPEAKER

Model 151 15" HD UNIT

Model 151 15" HD UNIT

Diameter over lugs 15\(\frac{1}{2}\)in,; overall depth 7\(\frac{1}{2}\)in,

Power handling 35 wats R.M.S.; Voice coil

diameter 3\(\text{in}\)in, Flux density 12,000 gauss; Total

flux 310,000 lines; Main resonance 20-26.0-p.s.;

Frequency response 20-3,500 c.p.s.; Input

impedance 15 ohms; Nett weight 17\(\text{lbs}\).

This 15\(\text{in}\), unit is fitted with a curvilinear cone

floam plastic surround and an extra long voice

coil winding which permits large amplitude

movements without introduction of harmonic

distortion. The very large voice coil diameter

and special construction result in a very large

power handling capacity and this unit may be

used for any heavy duty requirement such as

clinema or public address or as the bass unit in

a high fidelity multi-speaker system. It is

smitable tor all types of refer enclosure horn

loading or open baffe mounting.

Price £18.

Model 301 H.F. UNIT

Model 301 H.F. UNIT

Overall dia. 3in.; Overall depth 1in.; Power handling 15 watts; Instantaneous Peak; Voice coil dia. in.; Flux density 17,000 gauss; Prequency response 1,500-18,000 c.p.s.; Input impedance 8-15 ohms.

A pressure type high frequency loudspeaker, Handles high note portion of 15 watts of music, Response is level over range 2,000 to 14,000 c.p.s. beyond which there is gradual roll-off giving usaful range of 1,500 to 18,000 c.p.s.

The special hardened aluminium diaphragm with unique loading system gives clean distortionless output at all frequencies in its range which is completely free of resonances or colorations. Will extend range of any existing speaker system and greatly increase transient, response and "realism" £3/15/-.



Not subject to Purchase Tax (Carriage paid in U.K.)
Illustrated leaflet available

FANE ACOUSTICS LIMITED

BATLEY YORKSHIRE

Not subject to Purchase Tax (Carriage paid in U.K.) Illustrated leaflet available

50 MICRO AMP MOVING COIL METERS


Brand New & Boxed-Large Stocks available

 $3\times2\frac{3}{4}$ in. rectangular case, scale numerals shifted by lever which may be coupled to range switch by cord or lever, giving positions "Set-zero": 0-3, 0-30, 0-300. Easily recalibrated and adjustable to centre zero 25-0-25 $\mu\text{A}.$ Makes 20,000 opv. multimeter. Multirange scales V- $\Omega\text{-Ma/shunts}$ and multipliers available.

A RANGE OF METER BOXES

Useful for all kinds of testgear: a quality job with fully-formed pressed steel lids, welded construction, grey hammer finish enamel. Standard panel sizes $4\times5\frac{1}{2}$ in. and $4\frac{5}{8}\times7\frac{1}{2}$ in. available in depths 2-3-4-6in. as standard, from 9/6 to 27/-.

Available punched to take one or two meters as illustrated and with all fixing screws etc. for 50 μ A meter. S.A.E. for detailed lists.



10 Watt. ALL-TRANSISTOR AMPLIFIER 12 V. D.C.

New 1961 design, for P.A/gramo etc. 2 inputs mic/gram, volume and tone controls, outputs 3-8-15 ohms: 100 c/s-10 kc response, max. consumption only 1.25 amps. Size $7\frac{1}{4} \times 5\frac{1}{2} \times 3\frac{3}{4}$ in. In kit form £10/10/-, or wired and tested £12/15/- post paid.

MAGNETIC AMPLIFIER & SERVO ACTUATOR

Complete unit in aircraft type aluminium case 8 × 12 × 5in., 4 controlloop magamp (gains 24:12:6:6) with Carpenter and slave relays operates 24 v. D.C. 1/75 h.p. reversible servomotor with gearbox and lead-screw to give linear movement 100 lbs. through 1in. Easily adapted for Education and all control systems. Requires few watts at 10.5 v. D/C. or 115 v. 400 c/s. Fully filtered for RF.

MAGAMP unit only 63/-. Complete amplifier 105/-. 24 v. Actuator 55/-.

TRANSISTORISED D.C./A.C. CONVERTERS 12 OR 24 V. D.C. TO 24 OR 115 V. 400 C/S

1961 production to our spec. First grade material built into alum. castings. Outputs 5-15-30-60-120 VA at 400 c/s. Unit 24 v. D.C./115 v. 400 c/s to operate Magamp above, £8/15/-. S.A.E. for illustrated data.

JUNIOR-CALL INTERCOMM OR BABYALARM

All transistor 250 mW printed circuit amplifier, with volume control, on/off switch, in ivory or walnut moulded bakelite case with fibre back and screw terminals, includes 6 v. dry battery. "Office-boy" installation—utterly safe. Complete with baby-alarm mic., 79/6, or with extension speaker/mic., 99/6 post paid U.K.

FOR EXPORT ONLY

Large quantities at less than 10% original cost. No. 4 MINE DETECTORS complete as new. WS.B44 Mk. 2 VHF RADIO TELEPHONES 12 v. operation, 60 to 90 mc/s., tropicalised. 300 amp. engine-driven welding generators. 110 volt 50 and 60 c/s. ½ h.p. motors. P.O. type push-button switches D.P.D.T.

500,000 QUARTZ CRYSTALS, ALL TYPES, ALL FREQUENCIES, 2-10 mc/s.

Please write for full details and lists.



ONE 19'6 (plus 6d.)

TWO METERS 35'- (plus 1/-)

SPECIAL QUOTATIONS FOR QUANTITIES

RESISTORS FOR TESTGEAR

MEGISTORS. Glass-sealed, new, in sealed packets 125 M Ω , 1,000 M Ω , 10,000 M Ω . 2/6 ea., 5 for 10/-, £7 per 100.

WIREWOUND heavy duty wire end, silicon cement finish, new production, most values, 1 Ω/20,000 Ω, 3 watt 1/3, 5 watt 1/6, 10 watt 2/-.

HI-STABILITY CARBON, new production, most values for meter multipliers. ½ watt 2% 1/6, 1% 2/-. Full list available.

SWITCHES FOR TEST GEAR. 1 pole 6 w., 8 w. 3/6, 12 w. 3/9, 2 pole 2 w., 3 w. 3/6, 4 w., 6 w. 3/9, 3 p. 3 w., 4 p. 2 w., 3/6, other types listed.

TESTGEAR COMPONENTS (LONDON) LTD

Mail Order to:

15 ARCANY ROAD, SOUTH OCKENDON, ESSEX TEL: SOUTH OCKENDON 2610

EXPORT ONLY
PROMPT deliveries Mobile V.H.F. Radio Telephones. Frequency ranges on five bands
(1) 36.44 Mols. (2) 65-78 Mols. (3) 78-100 Mols. (4) 118-132 Mols. (5) 156-174 Mols. R.F.
output 10 watts. A.M. Single Channel, crystal controlled. To operate from 6 v., 12 v. or
Mains supply sources. Reconditioned with same as new guarantee. Prices from £55 per
complete station FOB U.K. Port, as illustrated.



GENERALLY AVAILAGLE H.F. & Allo Transmitters 11 to 20 mc/s. 300-watts phone output also remote control & C.W.

C.W. Gollins 192 (TGS Series) Radio Telephones 14-12 mc/s. 4 channels 25 watts. Wireless Sels. Nos. 19. 22. 31, 38, 62 and 68, and spares. Aerial masis. Telescopic Steel 20tt. and 34tt. Field Telephones, D Mik. V "F," "J," "H," "L," and EES. Switchboards 10-Line to

Aerial masis. Teleacopic Steel 20ft. and 34ft. Field Telephones. D Mk V "F," "J," "H," "L," and EES. Switchboards 10-Line to 100-Line—portable.

Carrier Telephony Systems. 1 + 1 and 1 + 4 Carrier Terminals and Repeaters.

V.F. Telegraphy Systems. Speech + Duplex, 3 and 6 channel Duplex Radio Teletype Terminals AN/F0C-1C. Rectifiers. Charging Sets 6/12 volt 15 amp, new, £12. Mains supply—115 volts and/or 230 volts mains.

D.C. Supply 31-volt 50 amp., new, £35. 200/240 V. mains. D.C. Supply 80-13 volts 0.7 amp., new, £5. 200/240 V. mains.

Airoraft Radio Compasses, Distance Measuring Equipment, and also 10-Channel V.H.F. Radio Telephones.

R. GILFILLAN & CO. LTD. NATIONAL PROVINCIAL BANK CHAMBERS 29 SOUTH STREET, WORTHING, SUSSEX Tel.: Worthing 8719 & 30181

A wide range of LAMPHOLDERS for use in circuits up to 380v using NEON and FLUORESCENT neon lamps or low voltage filament lamps are available.



★ Full details and catalogues from :

123a NEASDEN LANE, LONDON, N.W.10

Tel: GLADSTONE 2718 & 4075

ACOS HI-LIGHT PICK-UP

Designed to play records at downward pressures within the elastic limit of the disc material. No permanent deformation of the record takes place under these conditions and record wear is not measurable





GOODMANS AL/120

A complete 15 watt three-way high fidelity loudspeaker system, comprising a precision built 12in. unit prising a precision duta 12m. thit oco-axially mounted mid-range radiator and pressure driven HF unit, providing performance from 35-20,000 c/s. Power handling capacity 15 watts. Size: 24in. wide, 11in. deep, 14im. high.

Price £29/10/-.

LEAK "STEREO 20" POWER AMPLIFIER



11 WATTS PER CHANNEL £30.9.0

LEAK "POINT ONE" STEREO PRE-AMPLIFIER



A comprehensive Control. 221. (Also 'Varislope' Stereo at comprehensive Pre-amp, for Stereo

FULLY ILLUSTRATED HI-FI CATALOGUE 6d. POST FREE

25 HIGH HOLBORN, LONDON, W.C.1 HOL. 6231/2

TAPE RECORDER & HI-PI AUDIO SPECIALISTS

W & N Audiomaster Amplifier and Control Unit


Due to entire purchase of Manufacturer's Stock we are able to offer this phenomenal amplifier at a fraction of its original cost. Brief specification: Less than .05% at 20 watts; provision for all types of pick-ups, provision for mike input; provision for direct tape head connection to CCIR standard; separate switched and variable filter control; Loudness Compensator control; 10-position Input Selector Switch. Originally listed at £59/10/-; now offered (chassis mounting version), new and boxed at £29/10/-, carriage 8/6. Full Test Report and illustrated literature on application.

Trade and Export enquiries invited.

LEE ELECTRONICS

PAD 5521

400 EDGWARE ROAD, W.2



advance in waveguide technique. In the 'Waveflex' range of Flexible Waveguides are the answers to a hundred-and-one problems of complicated waveguide plumbing.

The three types of WAVEFLEX Flexible Waveguides-

Twistable-flexible in E and H planes, and twistable about the longitudinal

Non-twistable-flexible in E and H planes.

Premoulded Twisted-flexible in E and H planes, with a built-in longitudinal twist. Premoulding relieves the end connections of all twisting stresses, and the angle of twist can be much greater than with ordinary twistable guides.

Manufactured under exacting scrutiny and tested to strict Government specifications.

Ideally suited for use in pressurised systems, remain stable when bent or twisted, unaffected by extremes of temperature.

Performance covers a broad band. 'Type approval' has been given by the Royal Radar Establishment and the Admiralty.

Waveflex guides are available in a range of lengths 3" to 36" fitted with standard flanges. Special lengths and flanges can be made to order. An additional range of short guides, under 6", are particularly useful as malalignment units and vibration decouplers.

Write for full technical details to:-

GABRIEL MANUFACTURING CO. LTD.

Newton Road, Torquay, Devon. Telephone: Kingskerswell 3333 A MEMBER OF THE TECALEMIT GROUP OF COMPANIES

WAVEFLEX FLEXIBLE AND TWISTABLE WAVEGUIDES



space

MODEL W2

really compact loudspeaker system giving full range performance on mono and stereo.

 $23\frac{1}{2}$ in. \times 14in. \times 12in.

WEIGHT:

37lb. complete.

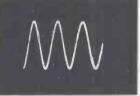
FREQUENCY RANGE: 30-17,000 c/s.

MAX. POWER: 15 watts.

IMPEDANCE:

15 ohms.





£27.10.0 in whitewood. £29.10.0 fully finished with a choice of oak, walnut, or mahogany veneers.

As the waveform shows, the enclosure gives distortion-free performance down to 30 c/s with 4 watts input.

LEAFLET FREE ON REOUEST

WIRELESS WORKS LTD

IDLE, BRADFORD, Yorkshire

Tel.: Idle 1235/6 Grams: 'Wharfdel' Idle Bradford



23 Tottenham Court Rd., London. W.L. Tel: MUSeum 3451/2



THE PREMIER TRANSISTORISED

BABY **ALARM**

Plus 3/- P. & P. Battery extra (Ever-Ready PPI 6 volt or equiv.) Battery extra 2/9 79/6

The answer to the modern Parents' problem for "Baby Sitting," this extremely efficient Unit is completely safe, being battery operated, its portability enables you to place the Master Unit in any part of the house. Extra Microphones may be used in different rooms without impairing the efficiency of the Unit. It is the most economical Unit of its kind and will run on one Battery for approximately two months of continuous day and night use. It is housed in an attractive bakelite Cabinet in either ivory or pastel blue. The price includes one Microphone, extra Microphones can be supplied at 12/8 and Microphone Lead at 5d.

Assemble it vourself and SAVE £ £ £'s

COMPACT GRAM. AMPLIFIER

2-valve printed circuit type for use on A.C. or D.C. 200/250 v. mains incorporating modern miniature valves. Output 2 watts, overall dimenministure valves. Output 2 watts, overall dime slons 6½ × 2 × 3½ in. Price 59/6, plus P. & P. 2/6. Amplifier Cabinet, £2/19/6, plus 5/- P. & P.

ampuiser Cabinet, £2/19/6, plus 5/- P. & P. 7 × 4m. Elliptical Speaker, £1/1/6, plus 1/6 P. & P. 1 × 4m. Elliptical Speaker, £1/1/6, plus 1/6 P. & P. £7/19/6, plus 5/- P. & P. If all the above items are purchased at the same time they can be supplied at £13/15/-, plus 10/- P. & P.



TAKE ADVANTAGE OF THESE

DRAMATIC PRICE REDUCTIONS

AVANTIC SPAII Stereophonic Amplifier. Technical details: power output (each channel) 10 watts peak, L.S. impedance, 4, 8 and 16 ohms. 6-position input selector, bass, treble, volume on/off controls, stereo reverse switch, phase reverse switch, stereo balance control, P.U. balance control. Dimensions 14½ x 8½ x 4in. Original price 28 Gns. P. & P. 7/6. OUR PRICE 19 Gns.

AVANTIC PL621 20-watt monaural Amplifier, frequency response 10 c/s-30 Kc/s.1 bB. LS. impedance, 4, 8 or 16 ohms. Dimensions 14in. x 8½in. x 7¾in. Original price 29 Gns. P. & P. 7/6. OUR PRICE 8 in. x 19 Gns.

AVANTIC STEP21. Stereophonic Tape Pre-Amplifier Unit. Price £4/4/-:

SPECIAL BARGAIN OFFER
THE PERFECT STEREO SYSTEM
Two DL7/35 power amplifiers original cost
One SP21 Stereo control unit
40
PRICE
41
PRICE
41 OUR 47 gns Brief specifications:

Brief specifications:
DL7/35. Power output 54 watts peak; L.S. impedance 4, 8 or 16 ohms.
power inputs 105-250 v. Valve line-up GZ34, 2-EL34, ECC83, EF86.
Dimensions 14½ x 9 x 8½in. Original price 30 gns.
SP21. 6 inputs for each thannel, bass, treble, volume control, on/off stereo/3D/reverse stereo switch, stereo phase switch, low pass filter.
Power requirements 6.3 v. at 1.3 A., A.C. 350 v. at 5 mA. D.C. dimensions 14½ x 9 x 4in. Original price £28/10/-.

All this equipment is Brand New and in manufacturer's original sealed cartons. Full descriptive literature available.



THE Petite PORTABLE

MAY BE BUILT FOR \$7.7.0 P. & P.

Batteries extra.

H.T. 10/- (Type B126) or equivalent. L.T. 1/6 (Type AD 35) or equivalent.

- High Q frame aerials.
- High sensitivity on both wavebands.
- Medium and long wave superhet circuit.
- Instruction book 1/6.
- Size only 8 x 8 x 41in.
- Weight including batteries 511b. 4 valves of the

economy type.



BATTERY ELIMINATOR

Housed in two containers which are to replace AD 35 and B126 Batteries.

MAY BE 27/6

MAY BE BULLT FOR Plus 2/- P. & P. Only suitable for use with DK96 Series



Why not convert your Record Player or Radlogram to stereo with this easy to install Stereo Conversion Unit complete and ready to install giving an out- \$22.19.6 Plus 2/-put of 3 watts

STEREOPHONIC PICK-19 CARTRIDGES AVAILABLE, 35/- post paid.

TUNERS FOR THE HOME CONSTRUCTOR BY 'JASON'

JASON TV2, T.V. SOUND & F.M. complete with Turret Tuner and Case, less Valves, £14/1.9/-, plus 3/6 P. & P. Valves £1/12/-. Instruction Book available separately 3/6.

JASON FMT3. F.M. Tuner with Twin Limiters, sensitivity 5 microvits, complete with Case and Power Supply, 29/19/- Less Valves, plus 3/6 P. & P. Valves £2/13/-. Instruction Book available separately 2/6.

JASON MERCURY 2. Switched Tuner for F.M. and T.V. Sound, less Valves and Power Supply, \$10/14/-, plus 2/6 P. 2 P. Valves £1/4/6. Instruction Book available separately 3/6.

Power Supply Kit, suitable for above 22/14/-, plus 2/-



THE VICEROY
QUALITY CRYSTAL
MICROPHONE. A goodquality crystal Microphone for the discerning
enthusiast, finished in polished steel with Muting
Switch and detachable lead. Price 42/-, P.P. 1/6.



TOK YHW DO IT YOURSELF!

SUPERHET may be built for T.R.F. may be built for

7 . 0 Plus 3/-£7 . £5 . 10 . 0 Plus 3/-

These two receivers use the latest type circuitry and are fitted into attractive cabinets 12×6½ × 5½in., in either walnut or ivory Bakelite or wood 1/- extra. Individual instruction books 1/-each, post free.



THE VERDIK QUALITY TEN AMPLIFIER & PRF - AMPLIFIER



A truly High-Fidelity Ultralinear Amplifier with a pushpull output of 10 watts and incorporating negative feedback. Provision for Tuner, also bass and treble control and 5-position selector switch

for Microphone, Radio Tape and L.P. and Standard Recordings. Finished in an attractive grey/green stove enamel. FOR A LIMITED PERIOD ONLY £14/19/6 Original cost 23 gns. P. & P. 7/6.

THE 'MID-FI' A NEW DESIGN 4 WATT AMPLIFER KIT BUILT FOR 95/-

Plus 3/- P. & P.



A new circuit for the home constructor requiring a good quality medium-powered Amplifier for reproduction of Records or F.M. Broadcasts. Technical Specifications: separate bass and treble controls. Valve line-up EF86, EL84, EZ80. Voltage adjustment for A.C. mains from 200/250 volt, 3 or 15 ohms impedance. Negative feedback. Size 7 x 5 x 2in., overall height 5in. Silver-hammered finished Chassis.

FOR THE BEGINNER

A 3-transistor, medium wave, receiver, ideally suited for the young enthusiast or the beginner. Operating on two pen torch

Simple to construct, with full instructions supplied. No headphones required. Complete set of components, including plastic case. 27/6 plus 1/6 P. & P. Batteries extra.



THE MODEL VT41 VALVE
FILAMENT TESTER
Will instantly check the
filaments of all Radio and
T.V. Valves, Fuses and Dial
Bulbs. Will also give an
accurate circuit continuity
test and also has bullt-in
7 and 9 valve straighteners.

PRICE 30/-with Battery, post paid.

CABY MODEL B20 MULTI-METER

DCJV 0-0.5 v. 0-2.5 v. (2K-Q/V).
DCJV 10-50-250-500-1000 v. (4K-Q/V).
AGJV 10-50-250-1000 v. (4K-Q/V).
DCJMA 0-100 microamps (500mV).
DCJMA 0-25-25-250 mA (250mV).
OHMS, 2K-20 meg.

COMPLETE WITH TEST LEADS PRICE £6/10/0 plus 2/- P. & P.

CABY MULTI-METER A-10

DC/V 10-50-250-500 1k Ω (2k Ω/V). AC/V 10-50-250-500-1k Ω (2k Ω/V). Ranges: DC/mA 0.5-25-250 (250mV). OHM 0-10 k Ω-1MQ.

COMPLETE WITH TEST £4/17/6

PREMIER RADIO

23 TOTTENHAM CT. RD., W.1. 309 EDGWARE ROAD, W.2.

Tel. Museum 3451/2

Tel. Paddington 6963

Visit our large and comprehensive HI-FI showrooms



'Magnaphon'

A truly top quality and versatile Tape Recorder at a price well below the original cost. Incorporating the latest Collaro 3-speed Studio Tape Deck.

★Volume and Tone Control for record-

TAPE DECKS

LATEST BSR MONARDECK. Single speed 31 i.p.s. Will take 51in. spools. £8/19/6.

COLLARO STUDIO TAPE TRANSCRIPTOR. 3 speeds 1 1, 31, 71 lp. 8. 3 motors. Pushbutton controls. Will take 7 ln. spools. £12/19/6. P. & P. 7/6.

COLLARO MK. 4 TAPE TRANSCRIPTOR. Twin track operation, 3 speeds. 31, 71, 15

Lps. Will take 7 ln. spools. £17/19/6. P. & P. 7/6.

TAPE RECORDER AMPLIFIER specially designed to match the Collaro Studio Tape

Deck. £10/19/6. P. & P. 4/-. Size 11 × 5 × 3 ln., uses 3 valves, magic eye, contact

cooled metal rectifier. Incorporates mike/gram/radio inputs, ext. i.s. fack, superimposing

switch, with matching knobs.

RECORDING TAPE

By well-known manufacturers, brand new, boxed and fully guaranteed.

P.'&IP. 1/- per spool.

AMERICAN C.B.S.

		guaranteed	and	with
Leader Tau	e:			
600ft. on 5	n. Spool			17/6
1,200ft. on	5lin. Sp	ool		25/-
1,800ft. on	5%in. Bp	ool D.P		47/-
1,200ft, on	7in. Spo	ul ,		25/-
		ool L.P		35/-
Plus 1/- ner	Snool F	& P		

First Again!! "THE PREMIER TR/2"

Once again, Premier is first, with another magnificent offer. Introducing the "TR/2" the latest and cheapest addition to our range of popular Recorders. Star feature

*Latest BSR Tape Deck, with inter-locking device to prevent accidental erasure.

★Single speed 3#in. per sec.

★Playing time 51in. std. tape—11 hours. L.P. tape—2 hrs. 8 mlns.

★Volume on/off and tone control.

Power output 3 watts.

★Input sockets for Microphone, Radio/

★Extension speaker socket. Size: 13½ × 9½ × 6in., weight 17 lb.



including Microphone, Tape a pool 19 Gns. Plus 15/P. & P. PRICE Spare Spool

SINGLE PLAYERS

	15	
Garrard 48P 4-speed Player, complete with Pick-up and automatic stop	19	6
Garrard TA Mk. 2, 4-speed Player, wired for stereo, with plug-in Head £8	10	0
Philips AG2009, 4-speed Player, with discast turntable and Microlift, wired		
for stereo £10	10	0
P. & P. 3/6 on above units.		

DECODD OHANCEDS

RECORD CHANGERS		
BSR UA8, 4-speed	£6 19	6
BSR UA8, 4-speed with stereo cartridge	£7 19 £8 19	6
BSR UA12, 4-speed, wired for stereo and complete with Stereo cartridge		6
Collaro Conquest, 4-speed Changer	£7 19	
Collaro RC457, latest type 4-speed changer	£8 10	0
Garrard RC111 3-speed Changer	£7 19	6
Garrard RC120 Mk. 2, 4-speed	£8 19	6
Garrard RC111 3-speed Changer Garrard RC120 Mk. 2, 4-speed Gárrard RC121/4D, 4-speed Gárrard RC121/1 Mk. 2, 4-speed, wired for stereo and with plug-in Head	£9 19	6
Garrard RC121 Mk. 2, 4-speed, wired for stereo and with plug-in Head	£10 19	6
P. & P. 5/- on above units.		


TRANSCRIPTION UNITS

£19 4 8 £18 9 9

AUTOMATIC CONTINUITY & INSULATOR TESTER (A.C.I.T.)

for the FASTEST-EVER

TESTING OF MULTI-CORE CABLES



Example of testing speed 25 pt cable tested:-625 insulation tests, 25 leakage to screen, 25 continuity tests-all in 25 seconds.


Insulation faults are shown and faulty circuits indicated by lamps. Cross connected circuit leakages to screen are discovered, also involved circuits indicated.

Continuity tests are carried out with low voltage, insulation tests 500 v. A.C.I.T. stops automatically after discovering any fault or when the test is finished.

Brass type Plessey Mk. IV sockets and plugs are used, also an aluminium version Mk. IV is available if required. A.C.I.T. is built for 25, 50 or to order for more circuits. Fully descriptive leaflet on request.

P.C.A. RADIO, BEAVOR LANE, HAMMERSMITH, LONDON, W.6. Telephone: Riverside 8006

EXPORT ONLY



A 10 valve High-Grade Super Heterodyne Receiver with facilities for Receiving R/T (A.M. or F.M.) and C.W.

Hermetically sealed. Built on miniature valves and incorporating its own vibrator power supply unit driven by a 6 v. battery (2 point connector included).

The set provides for Reception from rod, open-wire or dipole aerial, with loudspeaker or phone output. Overall measurements:-Length 12in., width 8in., depth 9in. Weight 23 lbs.

FULLY GUARANTEED AND TESTED

All enquiries:

P. C. RADIO LTD.

170, GOLDHAWK ROAD, W.12 Telephone: SHEpherds Bush 4946

Send us your enquiries for all types of

OUARTZ CRYSTALS

RADIO FREQUENCY CONTROL FILTER PURPOSES ULTRASONIC PURPOSES

METALLIZED TO SUIT REQUIREMENTS ANY SHAPE AND SIZE CUT TO SPECIFICATION

PIEZO LIMITED

26 St. Albans Rd., Watford, Herts. Tel: Watford 27808

THE HIGH-FIDELITY MAIL ORDER SPECIAL

GOODS DESPATCHED BY RETURN

Carriage, Packing & Insurance (U.K.) FREE!!

AMPLIFIERS TUNERS SPEAKERS MOTORS PICK-UPS MICROPHONES CABINETS TAPE RECORDERS
Quad. Leak, Rogers, Dulci, Armstrong, Chapman, Jason, Wharledale, T.S.L., Goodmans, Garrard, G.E.C., Connoisseur, W.B., Collaro, Lenco, Acos, B.J. Philips, Lustraphone, Record Housing, Ferrograph, Vortexion, Brenell, Wearite, Tannoy, Lowther, Ronette, Fi-cord, etc.

Hire Purchase Terms available • "Comparator" Demonstrations

WORLD WIDE EXPORTERS

OVERSEAS ORDERS SENT FREE OF PURCHASE TAX AND SHIPPED PROMPTLY AT MINIMUM COST C. GOODWIN (SALES)

(Dept.W.15) 7, THE BROADWAY, WOOD GREEN, LONDON, N.22

Callers Welcomed Tel. BOWes Park 0077/8,

A. C. SOLENOID type SAM/T



Now fitted with stainless steel guides-six times the life

Continuous 14 ozs. at 2in. Instantaneous to 5½lbs.

Larger and smaller sizes available

Also Transformers to 7 kVA 3 phase.

18, FOREST ROAD, KINGSWOOD, BRISTOL. Phone: 67-4065

RANSFORMERS

LARGE OR SMALL QUANTITIES TRADE ENOUIRIES WELCOMED

SPECIALISTS IN

FINE WIRE WINDINGS

MINIATURE TRANSFORMERS, PICK-UP, CLOCK AND INSTRUMENT COILS, ETC. VACUUM IMPREGNATION TO APPROVED STANDARDS

ELECTRO-WINDS LTD.

CONTRACTORS TO G.P.O., M.O.S., L.E.B., ETC. 123-5-7 PARCHMORE ROAD, THORNTON HEATH, SURREY LIVINGSTONE 2261 EST. 1933

THE EMPIRE RUBBER SELF-CONFORMING GROMMET



The new blind grommet. Contour at manufacture.

2ND SEAL



FITTED - as sprung into position.

Enquire for catalogue section and detailed particulars.



Contour at manufacture



Contour when applied on assembly

This grommet provides a thoroughly efficient seal. Around the panel hole the first seal is effected, while a good, tight second seal around the top periphery is set up by tension. In the grommets designed for cable entry the internal seal is applied within the conical section. All grommets can be fitted to various panel thicknesses-thus reducing the range.



Large grommet in use, sealing a thin control rod



Small grommet sealing thick cable at angle

EMPIRE RUBBER

COMPANY, DUNSTABLE, BEDFORDSHIRE, ENGLAND RB.104

When you're buying sound YOU'LL LIKE THE SOUND OF







MODEL DPA 10 MONO PRE-AMPLIFIER

The perfect component for the DPA-10 Amplifier. It possesses all features normally associated with equipment of this very high calibre and incorporates every facility for the reproduction of high quality sound from radio, record, tape and microphone. Power Supply: Through multi-lead cable terminating in octal plug. L.T. 6.3 v. A.C. 0.8 amp. H.T. 250 v. D.C. 2.5 mA. Dimensions: 11½in. × 3in. × 5½in. Weight: 2 lb. 7 oz. Price: 8 gns.

MODEL DPA 10 MONO AMPLIFIER

MONO AMPLIFIER

A superb high-fidelity laboratory-designed amplifier for domestic use or in assembly halls holding up to 500 people. The DPA-10 incorporates every facility needed for enjoyment of high quality sound from radio, record, tape or microphone with a range of features and versatility rately combined in any equipment. A pre-amp and control unit is required.

Mains Supply: 200-250 v. A.C. Output: 10-15 watts. Impedance: 3 ohms, 7½ ohms, 15 ohms. Dimensions: 12½in. × 6in. × 5½in. Weight: 12 lb. 8 oz. Price: 14 gns.

-ALSO AVAILABLE-

Model DPA 10 Mono Amplifier

Model FMT/2 High Fidelity FM(VHF)
Tuner.

Model H4T/2 High Fidelity AM/FM Tuner.

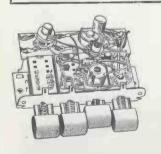
Model Stereo 2 Twin Channel Pre-amp. Model Stereo 8
Twin Channel
Pre-amp.

Model SP.44 Stereo Amplifier.

Fully illustrated and descriptive leaflets on request from

LEE PRODUCTS (Gt. Britain) LTD. ELPICO HOUSE, LONGFORD ST., LONDON, N.W.1. Telephone: EUSton 5754 (all lines)

TRANSISTORISED MINIATURE
R.F., I.F., AUDIO AND F.M. UNITS





THE SMALLEST YET

Sub-Miniature M/Coil Loudspeaker, LP45F. O/all dia. 1¼ x ¾in. deep. 9,500 gauss ferrite magnet, precision engineered gap. Max. loading 0.3 watts; min., 1 mW. 25/- (inc. purchase tax).



using the very latest transistors

Using the very latest transistors to provide new standards of sensitivity and low noise level, these units open up exciting new vistas in sub-miniature equipment design. All components are to precision standards and are mounted on printed circuits. All Units are pre-aligned, factory checked and guaranteed.

Obtainable from all stockists of good equipment.

3 WAVEBAND CONVERTER TA-12401

With OC170 transistor in emitter injected autodyne converter circuit. S.W. 5.9-13 Mc/s; M.W., 510-1,620 kc/s; L.W., 150-275 kc/s. Wavechange and on-off by four push-buttons. Overall size 3.4 x 2.1 x 1.8in. 67/6 plus 22/9 purchase tax.

Set of aerial coils 9/-; 8 x §in. ferrite

460 kc/s I.F. AMPLIFIER 322-0001 2 x OC169 transistors are used as very high gain common emitter amplifiers. High cutoff frequency makes neutralisation unnecessary; high gain provides for greatly increased degree of A.G.C. High "Q" double-tuned I.F. transformers give 5 kc/s square wave response. A signal separated from 460 kc/s by 9 kc/s will be 57 dB down. Size 3.5 x 1.5 x 1in. 92/6.

Inquiries invited from trade and manufacturing houses for quantity deliveries.

TSL

rod 5/-.

TECHNICAL SUPPLIERS LIMITED HUDSON HOUSE, 63 Goldhawk Road, London, W.12.

phone: SHE 2581/4794

1 WATT A.F. AMPLIFIER GS-12005 2 x OC71's direct coupled cascade drive to 2 precision matched OC74's in Class B push-pull provide up to 1 W. undistorted output from 5 mV. in at 1.5 K-ohm. Frequency response, 60-16,000 c/s ± 3 dB. Overall size 3 x 2.2 x 1.2in. 92/6.

Power requirements for this and other 2 units—6 volt battery.

• ALSO AVAILABLE

Transistorised FM Front Ends: 10.7 Mc/s I.F. transformers, OC169 transistors; Constructors' Manual No. 167. 2/6. Leaflets on request.

£39.10.0

£47.10.0

£49.10.0

£45.0.0

Each Model incorporates the highly successful HF/TR3 Amplifier (described opposite), thus ensuring truly "Hi-Fi" record and playback facilities.

All prices quoted provide for the COM-PLETE RECORDER including CRYSTAL MICROPHONE and 1-200ft. Spool of Tape.

There are no "better value for money" Tape Recorders on the market—if you can't call and hear them send S.A.E. for fully descriptive leaflets.



MODEL TR3/Mk, VI. Incorporates the New 1300 VI TRACK 2-speed Tape Deck. H.P. Terms: Deposit £9/18/- and 12 months of £3/12/7. _____ presented from MULLARD TAPE AMPLIFIERS and PREA

MULLARD TYPE "C" TAPE-PREAMPLIFIER **ERASE UNIT**

(g)

The "HJ-Fi" link to add full tape recording facilities to High Fidelity home installations. Incorporate FOR WEARITE—COLLARO—BY FERROXCUBE POT CORE PUSH-PULL OSCILLATOR and 3-speed treble equalisation by FERROXCUBE POT CORE INDUCTOR. FOR WEARITE—COLLARO—TRUVOX—BRENELL or MOTEK TAPE DECKS. Includes separate Power Supply Unit KIT OF PARTS. £14.0.0

0

MODEL HF/TR3 TAPE AMPLIFIER

APPLIFIER

("Millard Ype "A" design)

A very bigb quality Amplifier incorporating 3-speed treble equalisation, using the latest FERROXCUBE POT CORE INDUCTOR. FOR COLLARCH TRUPOX-BENELL WEARITE OF MOTEK Tape Decks. The Country of the President of the Country of

KIT OF PARTS.....

£16.10.0 or ASSEMBLED. £16.10.0 H.P. £3/6/- Deposit and 12 months at £1/4/2

FOR THE HOME CONSTRUCTOR SPECIAL "COMBINED ORDER" PRICES

The COLLARO "STUDIO" TAPE DECK and our Mullard Type "C" PRE-AMPLIFIER and Power Unit assembled and tested.

H.P. Terms: Deposit £5/18/- and 12 months at £2/3/3. As above but Type "C" PRE-AMPLIFIER supplied as complete Kit of Parts.

The COLLARO Mk. IV TAPE DECK and the MULLARD Type "C" PRE-AMPLIFIER and Power Unit assembled and tested.

H.P. Deposit £7 and 12 months £2/11/4. As above but the Type "C" supplied as complete Kit of Parts.

The TRUVOX Mk. VITAPE DECK and the complete Kit of Parts. COMPLETE KIT to build the HF/TR3 Amplifier, together with the COLLARO "STUDIO" DECK £25,10.0 cogether with the COLLARO "STUDIO" DECK As above but HF/TR3 ASSEMBLED and TESTED H.P. TERMS: Deposit £5/16/-, 12 months of £2/2/6. COMPLETE KIT to build the HF/TR3 together with the Mk. IV COLLARO "TRANSCRIPTOR" DECK (£1 extra if we are required to wire up Deck switches.) As above but HF/TR3 ASSEMBLED and TESTED... H.P. Terms: Deposit £7, 12 months at £2/10/5. (£1 extra if we are to wire up Deck Switch Banks.) COMPLETE KIT to build the HF/TR3 together with £29.10.0 £29.0.0 £26.10.0 £30.15.0 (d) £35.0.0 £34.10.0 £32.0.0 (e) £36.0.0 The TRUVOX Mk. VITAPE DECK and the assembled Type "C" PRE-AMPLIFIER and Power Unit.....
H.P. Deposit £8 and 12 months £2/18/8.
As above but the Type "C" supplied as complete Kit of Parts £40.0.0 £39,10.0 (g) £41.10.0 (f) £36.10.0

Kit of Parts
The BRENELL Mk. V Deck and the assembled Type
"C" PRE-AMPLIFIER and Power Unit......
H.P. Deposit £9/4/- and 12 months at £3/7/6.
As above, but the Type "C" supplied as complete £46.0.0 £43.0.0 Kit of Parts... The WEARITE 4A DECK with Type "C" assembled £56.0.0

(1) The VYEARTE 4A DECK WITH TYPE C assenting and tested
H.P. Deposit £11/4/- and 12 monthly £4/2/i,
(Carriage and Insurance on above quotes 10/- extra.)
EACH OF ABOVE CAN BE SUPPLIED IN PORTABLE CASE FOR £5/10/extra, THUS FORMING A COMPLETE PORTABLE PRE-AMPLIFIER SEND FOR DETAILS

£55.0.0

A LARGE PURCHASE OF BRAND NEW and FULLY GUARANTEED TRUVOX and GARRARD TAPE EQUIPMENT ENABLES THESE OUTSTANDING PRICE REDUCTIONS THE "MODEL TR3/Mk, IV" PORTABLE

THE "MODEL HF/G2R" PORTABLE
TAPE RECORDER (Original Price £33.0.0)

TAPE REGORDER (Original Price 233.0.0)

FOR 22 GNS. H.P. Dep. 24/14/- 12

ONLY 22 GNS. months 21/13/9. (Carriage and Ins. 10/- extial)

INCORPORATES THE LATEST GARRADD. "MAGAZINE" TAPE DECK and MATCHING AMPLIFIER. Based on the successful MULLARD TYPE "A" DESIGN and apecifically developed to operate the GARBARD DECK. PRICE INCLUDES THE GARRARD TAPE MAGAZINE and 4h.

BPOOL OF DOUBLE PLAY TAPE. A seconder operating at 3 his outstanding features being excellent performance and aimplicity of operation. Incorporates EXT. SPEAKER SOCKET, also operates as independent amplifier for direct reproduction. The component of the component

TAPE RECORDER (Original Price £49.10.0) FOR \$36.10.0 PRICE INCLUDES A 7thONLY \$36.10.0 PRICE INCLUDES A 7thONLY \$76:- and 12 months £2/13/6.

(Carriage and Insurance 10/- extra).

INCORPORATES THE TRUVOX Mk. IV TAPE
DECK ROLA/CELESTION 9 x 5th. LOUDSPEAKER and the Truvox Type "K" AMPLIFIER specifically developed by Truvox Ltd. to
correctly operate their Mk. IV Tape Deck.
This combination affords first-class tape reording facilities.

A Twin Track Two Speed model operating at 3? and 7\{\text{in./sec.}} Incorporates SAFETY BUT-TON (prevents accidental erasure).

TONE and VOLUME CONTROLS, also operates as independent AMPLIFIER for direct reproduction from P.U., mike or Radio tuner.

WE ALSO OFFER THE DECK and AMPLIFIER AS FOLLOWS: Mk. IV TAPE DECK, 21610/-. H.P. Deposit 2316/-. 12 months £1/4/3. TYPE "K" AMPLIFIER, £15. H.P. Deposit £3. 12 months £1/2/9. COMBINED ORDER FOR BOTH DECK AND AMPLIFIER, £30. H.P. Deposit £6. 12 months £2/4/-.

STERN RADIO LTD.

DEPT. W. 109 FLEET ST., LONOON, E.C.4

Telephone: FLEET STREET 5812/3/4

FULLY DESCRIPTIVE LEAFLETS ON ALL OF ABOVE ARE AVAILABLE—BUT PLEASE ENCLOSE S.A.E.

£15.15.0

£18.18.0

£21.10.0

£25.0.0

£21.10.0

£25.0.0

£31.0.0

£36.0.0

£10.10.0

£9.18.9

£6. 9.6

£8. 7.6 £10.10.0

£10.10.0

£22.7.3

£18.7.6

£8.10.0

MPLETE KIT OF

PARTS Designed by MULLARD—presented by STERNS strictly to specification
MULLARD "5-10" MAIN AMPLIFIER

For use with the MULLARD 2-stage pre-amplifier with which an undistorted power output of up to 10 watts is obtained. We supply SPECIFIED COMPONENTS AND NEW MULLARD VALVES including PARMEKO MAINS TRANSFORMER and choice of the latest Ultra-linear PARMEKO or the PARTRIDGE Output Transformer.

Price: COMPLETE KIT (Parmeko O/put Trans.)...... £10.0.0

Alternatively we supply ASSEMBLED AND TESTED £11.10.0

ABOVE INCORPORATING PARTRIDGE OUTPUT TRANSFORMER £1/6/- extra

MULLARD'S 2-VALVE

PRE-AMPLIFIER TONE CONTROL UNIT

Employing two EP86 valves and designed to operate with the Mullard MAIN AMPLIFIER but also perfectly suitable for other makes. Supplied strictly to MULLARD SPECIFICATION and incorporating:

• Equalisation for the latest R.I.A.A. characteristics.

• Input (or Crystal Pick-ups and variable rejustance magnetic types.)

• Input (a) Direct from High Imp. Tape Head. (b) From a Tape Amplifier or Pre-Amplifier.

• Sensitive Microphome Channel.

• Wide range BASS and TREBLE Controls.

Price: COMPLETE KIT 66.6.0

ASSEMBLED AND TESTED \$8.0.0

COMPLETE MULLARD 3-3 A VERY HIGH QUALITY AMPLIFIER DEVELOPED FROM THE VERY POPULAR 3-VALVE 3-WATT AMPLIFIER DESIGNED IN THE MULLARD LABORATORIES.

Price for COMPLETE KIT £7.10.0
OF PARTS
(Plus 6/6 carriage and insurance).
Alternatively supplied ASSEMBLED AND
FULLY TESTED (Plus 6/6
carriage and insurance)....
£8.19.6

H.P. TERMS: Deposit £2 and 8 monthly payments of £1.



COMPLETE MULLARD 5-10 AMPLIFIER

The popular and very successful complete "5-10" incorporating Control Unit providing up to 10 watts high qually reproduction. Specified components and new MULARD VALVES are supplied including PARMEKO MAINS TRANSFORMERS and choice of the latest PARMEKO OF PARTEIOGE ULTRA Linear Output Transformers.

Trice: COMPLETE KIT. Partneko Transformer.

211.10.0

£13.10.0 Alternatively we supply ASSEMBLED AND TESTED.

Hire Purchase (Assembled Amp. only). Deposit £2/14/-, 12 months at 19/10 ABOVE incorporating PARTRIDGE OUTPUT TRANSFORMER £1/6/- extra,

Our kit is complete to the MULLARD specification including supply of specified com-ponents, valves and PARMEKO OUTPUT TRANSFORMER. We also include switched inputs for 78 and L.P. records plus a Radio position. Extra power to drive a Radio Tuning Unit is also available.

STEREO "3-3" MAIN AMPLIFIER Comprises two MULLARD 3-3 Main Amplifiers on one chassis. Operates with MULLARD STEREO PRE-AMPLIFIER. Output power 6 watts. Inputs for Crystal Pick-up and Radio Tuner.

ETT OF PARTS. £10.0.0 or ASSEMBLED. £11.15.0

Mk. II "Fidelity" FM TUNING UNIT An attractively presented Unit incorporating MULLARD PERMEABILITY TUNING HEART and corresponding Mullard valve line-up. Very suitable to operate with our Mullard Amplifiers.



MULLARD FOUR CHANNEL MIXING UNIT

Amplifier Control Unit both Assembled and £36.0.0
Tested
H.P. TERMS: Deposit £7/4/- and 12 months of £2/12/Carriage and insurance 7/6 extra.

PRICE REDUCTIONS

(a) The COMPLETE KIT OF PARTS to build both the "5-10" Main Amplifier and the 2-Stage Pre-Amplifier Control Unit.....

(b) The " 5-10" and the 2-Stage Pre-Amplifier

(c) The COMPLETE KIT OF PARTS to build the Dual Channel "3-3" Amplifier and the Dual Channel Pre-Amplifier Control Unit.....

(e) The COMPLETE KIT OF PARTS to build one "5-10" Main Amplifier (Parmeko Trans-former) and the Dual Channel Pre-Amplifier Control Unit

(g) COMPLETE KIT OF PARTS to build Two
"5-10" Main Amplifiers (incorporating Parmeko
Output Transformers) and the Dual Channel
Pre-Amplifier Control Unit.

(h) Two "5-10" Amplifiers (Parmeko Output Transformers) and the Dual Channel Pre-Amplifier Control Unit both Assembled and

(d) The Dual Channel "3-3" Amplifier and the Dual Channel Pre-Amplifier Control Unit both Assembled and Tested.

H.P. TERMS: Deposit £5 and 12 months of £1/16/8.

Self powered with Cathode follower output. Incorporates Two inputs for CEYSTAL MICRO PHONES, one for CEYSTAL PICKUPS and a Fourth for Radio or Tape.

KIT OF 28.8.0 AND TESTED \$10.0.0

Terms: Deposit \$2 and 12 months at 15/-. Model I.L. one microphone input matched for moving coil or ribbon mike £1/17/- extra.



COMPLETE STEREO AMPLIFIER

Meets the many requests for a low priced but good quality Stereophonic Amplifier. Output power is 4 watts. Inputs for Crystal Pick-ups and Radio Tuner.

KIT OF PARTS.....£8.10.0 or ASSEMBLED....

STEREO DUAL CHANNEL PRE-AMPLIFER

This model incorporates two 2-valve Pre-Amplifiers (described above) combined into a Single Unit enabling it to be used for both STEREOPHONIC and MONAURAL operation. It is designed primarily to operate with our range of MULIARD MAILIFIERS but will also operate equally well with any make of Amplifiers requiring an input of 250 m/v.



Alternatively ASSEMBLED £15.0.0 Price: COMPLETE £12.10.0 KIT OF PARTS 212.1U.U and TESTED H.P. Terms on assembled unit; 23 Deposit and 12 months of £1/2/-. PARTS

FOR THE CONSTRUCTOR ... £10.10.0 or ASSEMBLED. SPECIAL CASH ONLY OFFER!!

SPECIAL CASH ONLY UTFER: 1.

This very attractive PORTABLE AMPLIFIER CASE together with a good quality GRAM AMPLIFIER and a matched PM. SPEAKER. ALL FOR ONLY (plus 7/6 carr, and ins.). The Amplifer Sc.7.6 (plus 7/6 carr, and ins.). The Amplifer Sc.7.6 (plus 7/6 carr, and ins.). The Amplifer Sc.7.6 (plus 1/6 carr, and ins.). finished in Grey Colour Re SUPPLY SEPARATELY:-

(a) The 2-stage (plus Rectifier) AMPLIFIER



£14.5.0

"Hi-Fi" LOUDSPEAKERS WEHAVE IN STOCK A GOODMANS-WHARFEDALE-W.B. ILLUSTRATED AND PRICED LEAFLETS ON REQUEST

"ADD - A - DECK"

THE "ADD - A - DECK"

INCORPORATING GARRARD "MAGAZINE"
TAPE DECK and the MATCHED MODEL HP/G2P
PREAMPLIFIER. Supplied on ONE CHASSIS
(as illustrated) READY POR USE.
PRICE: Including GARRARD MAGAZINE
and a 4in. SPOOL DOUBLE PLAY 18 gns.
H.P. Deposit £3/18/- and 12 months of £1/7/8.
Provides complete tape recording facilities and
designed to operate through the pick-up sockets
of the standard type of RADIO RECEIVER, or an
APPLIFIER, from which really first class reproduction is obtained. It consists of a Twin Trace
of the standard type of Pre-amplifier and presenter at 31in.
Jeck connected to the Tre-amplifier and presented at 31in.
Jeck connected to the Tre-amplifier and presented at 31in.
Jeck connected to the mains supply and pick-up
sockets. Very simple to operate and easily installed in a cabinet, only four fixing
sprews being required.

screws being required,

M.P. TERMS ARE AVAILABLE ON ALL EQUIPMENT OVER £9.
FULLY DESCRIPTIVE LEAFLETS ARE AVAILABLE FOR ALL
EQUIPMENT, BUT PLEASE SEND S.A.E.

!!RECORD PLAYERS!!

The LATEST MODELS are in Stock. Many at REDUCED PRICES!!! Send 8.A.E. for ILLUSTRATED LEAFLET

B.S.R. MONARCH UA8 4-epd. Mixer £6.19.6
Autochanger with Crystal Pick-up £6.19.6
The COLLARO "CONQUEST" 4-epd. £7.10.0
Autochanger, Studio "O" Pick up £7.10.0
The NEW COLLARO Model RF594. 4 speed Single Record Player,

Studio Cartridge
The COLLARO 4-speed Single Record Player, incorporating the Studio The UULLIARD T-spect banger and to "O "Pick-up.

"O" "Pick-up.

THE NEW B.S.R. Model UA12 is in stock. A 4-"SPEED" MIXER
AUTOCHANOER
UA12 is also available incorporating the B.S.R. STEEEO Pick-up,
plays L.P. and 78 records.

GARRARD RC210 4-speed Autochanger fitted with latest Crystal

Pick-up
The latest GARRARD TRANSCRIPTION MOTOR "301"...

The new GARRARD Model 4HF High Quality Single Record Player fitted with the latest T.P.A.12 Pick-up arm and G.C.S.Crystal Cartridge GARRARD Model TA/MR. II Single Record Player fitted with high output Crystal Pick-up, detachable head.


HIRE PURCHASE TERMS available on all units 28/19/6 and over Carriage and insurance on each above 5/- extra.

! ! HOME CONSTRUCTORS

RANGE OF "EASY TO ASSEMBLE" PREFABRICATED CABINETS
Designed by the W.B. "STENTORIAN" COMPANY for "Bil-Fi" Loudspeaker systems
or to accommodate high quality equipment. The acoustically designed Base Reflex
Cabinets containing the very successful "Stentorian" speakers give really first-class
reproduction and are well recommended. Models are also available to accommodate
high-quality Amplifiers, Pre-amplifier, Tuning Units. Record Players, etc. All models
are very easily assembled, in fact only a screwdriver is required.
Fully illustrated leafets are available, including complete specifications of the various
BTENTORIAN LOUDSPEAKERS. Please enclose S.A.E.

DEPT. W. 109 FLEET ST. STERN RADIO LTD. LONDON, E.C.4

Telephone: FLEET STREET 5812/3/4



Westminster Bank uses Pye Television



The Pye Industrial TV Division, a member of the Pye Instrument Group, has supplied all the television equipment to the Westminster Bank for the first inter-branch TV network. The new system which makes centralised book-keeping possible has been brought about by the closest co-operation with the GPO who have supplied Post Office lines to carry the signals. The illustration shows a customer checking his banking account.

The Pye Instrument Group consists of: Pye Atomics Division, Pye Industrial Television Division, Faraday Electronic Instruments Ltd., Labgear Ltd., W. G. Pye & Co. Ltd., Pye Telecommunications Ltd., Unicam Instruments Ltd., W. Bryan Savage Ltd., W. Watson & Sons Ltd.

THE MARK IV CAMERA CHAIN

EXPERIENCE

Marconi's pioneered the use of the $4\frac{1}{2}$ inch Image Orthicon Camera using the tube developed by their associates, the English Electric Valve Company. Marconi's have amassed more 'know-how' on the use of the $4\frac{1}{2}$ inch Image Orthicon than any other manufacturer.

OVER 600 MARCONI IMAGE ORTHICON CAMERA CHAINS HAVE BEEN SOLD THROUGHOUT THE WORLD

MARCONI

COMPLETE SOUND AND TELEVISION SYSTEMS

BD 863 MARK IV
IMAGE
ORTHICON
CAMERA

EXTREME STABILITY

Novel circuit design and careful choice of components give such a high degree of stability that operational controls have been removed from the camera.

FIRST CLASS PICTURE QUALITY

The 4½ inch Image Orthicon tube gives a picture quality substantially better than any other type or size.

LIGHT AND COMPACT

By reducing and simplifying the camera electronics its weight has been held below 100 lb, and its size made correspondingly small.



"Telegraph signals are characterised by intervals of time of duration equal to, or greater than, the shortest or elementary interval."

This shortest element forms the basis of the unit of speed of operation of telegraph equipment and channels; the telegraph engineer faced with the problem of transmitting intelligence between two points is deeply concerned with any alteration or distortion of this elementary interval.

Unlike Sherlock Holmes, a master of deduction from the slenderest clues, whose only tools were a magnifying glass and a razor sharp brain, the modern telegraph engineer has at his command a range of electronic tools capable of showing him exactly what is happening at any instant to each element of the telegraph signal.

At last he is able to make observation on working circuits without interruption, to see immediately the results of any adjustment that he makes. A.T.E. Telegraph Distortion Measuring Equipment provides him with a specialised, compact range of instruments for every purpose.

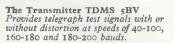
Write for the full descriptive brochure to:

AUTOMATIC TELEPHONE & ELECTRIC CO. LTD.

STROWGER HOUSE, ARUNDEL STREET LONDON, W.C.2







The Receiver TDMS 6BV
Enables a telegraph circuit to be
monitored without interruption. The
signal can be displayed against a
circular or spiral time base, each
characteristic instant of modulation
being shown as a bright dot on the
screen. Speeds of 40-100, 160-180
and 180-200 bauds.

The Telegraph Signal Display Unit TDU2

A specialized oscilloscope, having a linear timebase of good short term stability and long term accuracy, for examination of the d.c. telegraph wave form against a continuous or a start stop timebase. Valuable features of the instrument are an X shift calibrated in terms of code element transitions and an X expansion control. Speed ranges 40-100, 160-180 and 180-200 bauds.



"BELLING-LEE" NOTES

No. 25 of a Series

Voltage Rating

The voltage rating of an electrical component is one of several parameters defining its conditions of use. It is usually determined by the electrical strength of the materials and parts of which the item is constructed, the limiting factor being the value of the lowest rated ingredient. However, other considerations sometimes govern the rating, such as the safety of the users, or the nature of the application for which the component is intended.

Thus we find in the case of a certain class of fuseholder that two alternative lids are available to permit their use on 250 volt or 440 volt supplies, although from the point of view of electrical breakdown there is nothing to choose between them. The only difference lies in their physical size, the one for use at the higher voltage being much larger than the other in order to provide adequate protection to the fingers of the user so that they cannot possibly come into too close proximity to live metal parts. However, as un-necessary size can be inconvenient, the smaller lid is provided for use in circumstances where the danger is less. On the other hand, it is common practice to rate terminals entirely on considerations of electrical break-down, leaving it to the equipment designer to take whatever precautions he thinks necessary in the interests of safety. The same sort of thing applies to plugs and sockets, and it must not be assumed from the voltage rating alone that a particular connector is suitable for mains use unless B.S.S.415 is referred to; this defines the general requirements of safety for mains connectors in terms of shielding, creepage distances,

Some components, which are themselves only part of a unit, may be rated in terms of the lowest rated member of the overall device; thus a fuseholder may be rated in relation to the fuse-links which are immediately available for use in it, rather than by electrical considerations of the fuseholder alone. It may be argued that this is logical, but who knows whether fuse-links of higher voltage rating may one day become available? It has happened already in the case of the size "O" (1\frac{1}{2}\text{in.} \times \frac{1}{2}\text{in.}) with the introduction of the heavy duty type for 440 volt circuits, whereas the standard light duty variety is restricted to 250 volts.* The real rating of the fuseholder may be determined largely by its sheer physical dimensions, and it may be suitable for the higher voltage without in any way being over-designed.

Other components may be rated according to their applications, and this applies in the case of the familiar 3-pole, flat pin connectors rated at 80 volts; from purely electrical considerations obviously they will withstand considerably higher pressures. However, they were designed essentially for use in audio signal circuits where voltages are not likely to exceed this figure, and it is a feature of the design that they cannot be interchanged with standard mains connectors, making it impossible to insert the plugs into mains outlets by mistake with the obvious danger which would ensue to the user and the appliance.

Ratings may be given in terms of D.C., A.C., or peak voltages, and if the condition is not specified, it is advisable to enquire which applies. The stresses imposed on an insulator by an alternating supply are quite different from those under steady conditions, and we are not thinking simply of the peak value of the alternating supply so much as the repetitive reversal of loading, and the dielectric current. In other words, even with an unpolarised component it is not necessarily safe to divide a D.C. rating by $\sqrt{2}$ and assume that the result is the permissible A.C.

It must also be remembered that the voltage rating of a component is related to specific environmental conditions, for humidity, temperature and pressure all exert a considerable influence, and so also can the frequency of the supply, and, of course, high frequency radiation starting with frequencies in the visible spectrum (photo-electrical effects). can be seen, therefore, that voltage ratings must be interpreted very carefully, with full knowledge of the context, and all the practical conditions of application.

*The voltage rating of a fuse-link is governed by the rupturing conditions which it can withstand, that is to say the intensity of the arc which it can handle on blowing (see "Notes on Fusing," section 4).

FREE. The series of notes on "Fusing" is now complete and, in response to many requests, will shortly be reprinted for issue as a booklet. Please write if you would like a copy, if you have not already done so.

Advertisement of BELLING & LEE LTD. Great Cambridge Road, Enfield, Middx.

"Belling-Lee"



UNITORS

As well as their original function which was the direct coupling together of electronic units (hence the name "Unitors"), and the automatic connection of supplies in assembling rack-mounted equipment, these useful connectors are frequently used as conventional plugs-and-sockets with the auxiliary covers and retainers illustrated. These are themselves polarised, as well as the Unitors, making four different arrangements possible in each size.

Retaining action is effected by a pivoted stirrup which is provided with a captive clamping screw for finger or coin-operation; the stirrup also acts as an ejector when disengagement is required. The cover has a very effective cable clamp which accommodates bunched wires or multi-core cables with equal facility, and a solder tag is fitted internally for earthing the braid of screened cables. By using two covers, cableto-cable coupling is possible and, due to the 45° angle of entry, a direct pull on the leads will not cause disengagement.

Unitors are available with 4, 8, 12, 18 and 25 poles rated at 3 and 10 amp, with a voltage proof of 2kV; contact resistance does not exceed 2 milli-ohms.

Most "Belling-Lee" products are covered by patents or registered designs or applications.



Telephone: Enfield 5393 . Telegrams: Radiobel, Enfield



We can get you
out of an
Audio-Valve problem

Here is a brilliant newcomer to the much celebrated KT series of beam tetrodes—the KT 77. We have been getting people out of valve problems for over 40 years and now we'veput all that experience into this valve, which joins our KT 55, 66 and 88 range.

			11.1
C	6.	P	
<i>.</i>	6 .	C .	7
			M,

/		out†	Distortion†	supply (V)	Seated height (mm)	Max diameter (mm)
	KT 55	25	1.5	*	128	53
1	KT 66	50	3	525	120	53
))	KT 77	70	1	600	98	33
	KT 88	100	1.5	5 00	110	53

† Class AB₁, ultra-linear connection * 190—260 V. AC or DC mains

A comprehensive range of audio valves is available, to give outputs up to at least $50\,\mathrm{kW}$.

For full details, write to:-

THE M-O VALVE CO LTD

BROOK GREEN • HAMMERSMITH • LONDON W6
A subsidiary of The General Electric Co Ltd

Aspects of design

This is No. 31 of a series of articles dealing with advanced problems in circuit design published by The Ediswan Mazda Applications Laboratory. No. 32 will appear next month. We will be pleased to answer queries arising from this or other articles. Reprints of the first twenty-four articles, in booklet form, are available on request.

31

19 AND 23

INCH

TELEVISION

CR TUBES

British television receivers have used 17 and 21 inch C.R. tubes with 110° deflection for some considerable time. They were originally introduced for the purpose of decreasing cabinet depth, thereby enabling better overall styling to be achieved. Their introduction, however, created a number of problems, particularly in respect of the design of the bulb. The more an evacuated bulb departs from a spherical form the more difficult it becomes to make it strong enough to withstand the external pressure of the atmosphere. To provide a bulb of the necessary strength which could be manufactured by the usual CRT bulb production techniques and also to simplify scanning problems, the faceplates of the 110° tubes were given a smaller radius of curvature than those of corresponding tubes of 90° deflection angle. In addition, the back of the bulb was given considerable curvature and the sides and corners of the faceplate were also rounded. This gave a picture which departed considerably from a true rectangular shape.

The new Ediswan Mazda CME1901 and CME2301 (19 and 23 inch) tubes have been developed with the main object of improving the picture presentation. The face has been made more nearly rectangular and its radius of curvature has been increased making it flatter. Although the picture height and width have only increased slightly, compared with 17 and 21 inch tubes, the straighter sides and lesser curvature at the corners of the face have resulted in a greater picture diagonal and added picture information previously lost in the corners. See Fig. 1.

Techniques and materials for producing scanning coils for 110° tubes are readily available, so new tubes should be designed to use coils which do not depart, radically, from existing coils. The CME2301 is designed to give a diagonal deflection angle of 110° with the external contours of the glass in the scanning coil region identical with previous types.

In the CME1901, which is the tube most likely to be used in transportable receivers, where space is at a premium, the diagonal deflection angle has been increased to 114°. This results in a bulb length, from the reference line to the front of the face, which is only slightly greater than that of previous 17 inch tubes. Due to the fact that the face of the new CME1901 is more nearly rectangular than that of previous 17 inch tubes, the increase of diagonal scanning angle from 110° to 114° is not accompanied by a corresponding increase in the horizontal and vertical scanning angles; in fact, it will be found that the scanning power requirements for the new tube are practically identical with its 17 inch predecessor. Slightly less scanning power is required in the CME2301 than in its 21 inch predecessor.

To avoid substantial changes from the scanning coil winding shapes previously used with 110° tubes, the external mechanical contours of the glass in the scanning coil region on the CME1901 have been made identical with its predecessor. See Fig. 2. The increased deflection angle of 114° has been accommodated by removing glass from the inside of the neck at the point of closest approach of the electron beam.

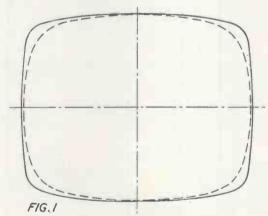
Thus, the inside of the neck-to-bulb flare has a fluted form with longitudinal grooves corresponding to the corners of the picture. The 114° deflection angle and the flatter face of the CME1901 tube, mean that with the scanning coils designed for the 17 inch predecessor the CME1901 will give some pincushion distortion. This also applies, in somewhat less degree, to the CME2301. It is possible, however, to design common scanning coil assemblies for both types of tube, the differences between the 114° and 110° deflection angles being taken up by changing the picture-shape correction magnets. Both new designs of tubes will employ magnetic cores of the original form and dimensions.

Associated Electrical Industries Ltd

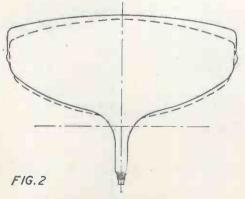
Radio and Electronic Components Division Technical Service Department 155 Charing Cross Road, London, W.C.2 Tel: GERrard 9797.1 Grams: Sieswan, Westcent, London When using a tube with a faceplate radius of curvature much greater than the distance from screen to deflection centre, it is necessary to arrange for the rate of change of current in the scanning coils to be lower at the beginning and end of a deflection stroke than in the middle. This corrects the tendency for the linear velocity of the scanning spot to be greater at the sides of the picture than in the centre. This technique has been employed since the introduction of 90° tubes. The greater radii of curvature of the CME1901 and 2301 tubes call for slightly more linearity correction than the previous 17 and 21 inch types.

Both CME1901 and 2301 are fitted with unipotential electron guns designed to give good uniformity of focus over the whole of the tube face, despite the increased radius of curvature. Optimum performance is obtained with a first-anode voltage of approximately 450 V.

Under these conditions the normal production variations in voltage required by the third anode for best focus can be accommodated within the range of voltages normally available in a television receiver. These tubes are not critical to small changes in focus voltage and sufficient adjustment to take up production variations can usually be provided by four fixed tapping points between the chassis and the boosted HT line.




Comparison of outlines of faceplates of CME2301 and CME2101 (dotted)



Comparison of outlines of bulb shapes of CME2301 and CME2101 (dotted)

NEW 19" AND 23" TELEVISION CATHODE RAY TUBES



EDISWAN MAZDA TYPES CME1901 AND CME2301

The CME1901 and CME2301 are, respectively, 19in. and 23in. cathode ray tubes using magnetic deflection and electrostatic focus. The diagonal deflection angle of CME1901 is 114° and that of CME2301 is 110°. The shape of these tubes differs from the shape of conventional 110° tubes in that the face plates are more nearly rectangular. In addition the radii of curvature of the faces of the 19in. and 23in. tubes are greater than those of the 17in. and 21in. tubes. These changes result in a more pleasing presentation of the picture.

The external shape of the glass in the deflection region of these tubes is identical to that of conventional 110° tubes, enabling coils with conventional 110° internal mechanical contours to be used.

With equal values of final anode voltage, beam deflection in the CME1901 and CME2301 can be carried out with no more power consumption than in the CME1703 and CME2101.

GENERAL DETAILS

Rectangular face Electrostatic focus Magnetic deflection Straight gun — non ion trap Heater for use in series chain	Aluminised screen Silver activated phosphor Grey glass External conductive coating
Heater Current (amns)	T- 03

Heater Voltage (volts)

TENTATIVE RATINGS AND DATA

Design Centre Ratings	CME1901	CME2301
Maximum Second and Fourth Anode Voltage (kV) Minimum Second and Fourth	Va2, a4(max) 17	17
Anode Voltage (kV)	Va2. 84 (min) 14	15
Maximum Third Anode Vol- tage (volts) Maximum First Anode Vol-	Vas(max) ±700	±700
tage (volts) Maximum Heater to Cathode	V _{a1(max)} 500	500
Voltage—Heater Negative d.c. (volts)	V _{h-k(max)} 180	180

Inter-electrode Capacitance	es (pF)	CME1901	CME2301
Cathode to All*	Ck-all	5	5
Grid to All*	Cg-all	8	8
Final Anode to External Con-			
ductive Coating (approx.)	Ca2. a4-M	1500	2000
*Inter-electrode capacitances in	ncluding A	EI "Clix"	B8H holder
VH68/81 (8 pin).			

TYPICAL OPERATION

Second and Fourth Anode	CME1901	CME230
Voltage (kV) First Anode Voltage (volts) Third Anode Voltage for	16 450	16–17 450
Focus-Mean (volts) Vag(av)	180	180
Grid Bias for cut-off of Raster (volts) Average Peak to Peak Modu-	38 to 72	38 to 72
lating Voltage for Modula- tion up to 350µA (volts) Note: All voltages given with respect to	34.5 the cathode.	34.5

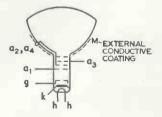
Note: All voltages given with respect to	the cathode.	
Maximum Dimensions (mm)	CME1901	CME2301
Overall Length	322	386
Face Diagonal	476†	598†
Face Width	420†	524†
Face Height	342†	422†
Neck Diameter	29.4	29.4
†The maximum dimension at the face		
larger than this dimension but at any po		the seal the
bulge will not protrude more than 2 mm		

Tube Weight (lb.)	CME1901	CME2301
Nett (approx.)	13.5	27

Side Contact: CT8 (Cavity)

d₂, d₄ SIDE CONTACT TOLERANCE ±30°

Base: B8H



Associated Electrical Industries Ltd

Radio and Electronic Components Division
Technical Service Department
155 Charing Cross Road, London, W.C.2
Tel: GERrard 9797. Grams: Sieswan, Westcent, London

EDISWAN

MAZDA

G.E.C. Variable Capacitance Diodes now available

The SVC11-17 series of silicon variable capacitance diodes is designed for use in parametric amplifiers at frequencies up to S-band. These devices are the first of their kind to be produced in this country. The diodes are suitable for use in radar and other communications systems and are designed for high power dissipation so that no elaborate precautions against surges are necessary. The device can be used as a frequency multiplier—an important step towards the realisation of a microwave receiver based entirely on solid state devices—and because of its very low forward impedance and very high reverse impedance it can also be used as a microwave switch. The diode is mounted in a coaxial structure for direct insertion into coaxial and waveguide circuits and it has the low series inductance of 0.5 mµH. The range consists of diodes of minimum cut-off frequencies from 25 to 85 kMc/s in 10 kMc/s steps. Reverse polarity versions of SVC11 and 12 are SVC21 and 22 for use in balanced circuits.

For full information on this series please write to the address below

Produced in Britain for the first time



The first baby 'Rhino' born in Britain (1957)

G. E.C.

SEMICONDUCTORS

The General Electric Co. Ltd, Semiconductor Division, School Street, Hazel Grove, Stockport, Cheshire. (London Sales Office: TEMple Bar 8000, Ext. 10)

Plessey

TELECOMMUNICATIONS

'clear the air'

Plessey is everywhere, you'll find...in the Royal Navy for example, where strike aircraft of the Fleet keep a watching brief on the skyways and maintain contact with the help of Plessey UHF.

Behind this achievement are the extensive prototype and quantity manufacturing resources of the Telecommunications Division, inspired by the work of a unique research and development organisation. The Company recognises the need to segregate advanced thinking from the hustle and distraction of the factory. Accordingly, in addition to the Group Research Laboratories at Roke Manor and other specialised research centres already existing in the U.K., extremely well equipped laboratories have recently been established at West Leigh for advanced Telecommunications studies. In these establishments, the next generation of telecommunications equipment is already taking shape.

In close support at all times are the complete resources of the Plessey Group of Companies which include unrivalled tool making and machining facilities, a full range of environmental testing and production laboratories, and the service of the materials laboratories at Caswell.

Telecommunications Division

Electronic & Equipment Group

THE PLESSEY COMPANY LIMITED

Ilford • Essex • Telephone: Ilford 3040

Overseas Sales Organisation

Plessey International Limited • Ilford • Essex





Including: Transistors; VHF/FM; Hi-Fi equipment; Computors; Servo-mechs; Test Instruments; Photo - electrics; Nucleonics; etc.

Your Career ... Your Own Business ... An Absorbing Hobby ...

Radiostructor—an organisation specialising in electronic training systems—offers a new self-instructional method using specially designed equipment on a "do-it-yourself" basis.

You learn by building actual equipment with the big kits of components which we send you. You advance by simple steps, performing a whole series of interesting and instructive experiments—with no complicated mathematics! Instructional manuals employ the latest techniques for showing the full story of electronics in a practical and interesting way—in fact, you really have fun whilst learning! Fill in the coupon below, for full particulars:—

RADIOSTRUCTOR LEADS THE WORLD IN ELECTRONICS TRAINING

To RADIOSTRUCTOR (Dept. G66), READING, BERKS.

Please send brochure, without obligation, to:-

* BLOCK CAPITALS PLEASE

(We do not employ representatives)

2/61

1 2 3 4 5 6 7 8 9 10 11 12 13 14 15 16 17

Small wonder ...


REDIFON GR 410

LOO W

SSB RADIO TELEPHONE

THE NEW REDIFON 100 WATT TRANSISTORISED RADIO TELEPHONE IS A WORLD BEATER

Combining fixed station high power and comprehensive facilitie with mobile compactness and power economy — without design compromise.



DIRECTLY INTERCHANGEABLE A/C AND D/C POWER UNITS

TRANSISTORISED FOR LOW POWER CONSUMPTION

OPTIONAL REMOTE CONTROL INCLUDING CHANNEL/SERVICE SELECTION

MAXIMUM ACCESSIBILITY WITH PLUG-IN MODULES

FULLY COMPATIBLE WITH AM/MCW/CW
TROPICALISED AND RUGGED

COMPREHENSIVE RANGE OF ACCESSORIES

... small wonder indeed that the GR 410 Radio Telephone is a world leader!

Write for details of



GR 410 RADIO TELEPHONE



-Vortexion quality equipment

The W.V.B. recorder has an additional amplifier and head with provision for "before" and "after" record monitoring while the recording is in progress, and this also has echo facilities.

The W.V.A. recorder has provision for a plug in stereo head and can be supplied with this and stereo playback pre-amplifiers with equalisation each having an output of 1 volt from a cathode follower. This is type W.V.A/S.

A heavy mumetal shielded microphone transformer is built in for 15-30 ohms balanced and screened line, and requires only 7 micro-volts approximately to fully load. This is equivalent to 20ft. from a ribbon microphone and the cable may be extended to 440 yds. without appreciable loss.

The 0.5 megohm input is fully loaded by 18 millivolts and is suitable for crystal P.U.'s, microphone or radio inputs.

The playback amplifier may be used as a micro-

phone or gramophone amplifier separately or whilst recording is being made.

The meter fitted for reading signal level will also read bias voltage to enable a level response to be obtained under all circumstances. A control is provided for bias adjustment to compensate low mains or ageing valves.

The power output is 4 watts heavily damped by negative feedback and an oval internal speaker is built in for monitoring purposes.

THE VORTEXION W.V.B. or W.V.A/S

are eminently suitable for making a high quality recording almost indistinguishable from the original since these models have facilities for monitoring the recording actually put on the tape with only a fraction of a second delay.

By this means, when for any reason the signal is distorted or not as required, the result of the recording on the tape can be heard almost instantly, and adjustments can be made until the results are as required.

Many types of music today have the treble boosted considerably, and may result in greater power being recorded at high frequencies than at

middle frequencies, an overload of the tape at high frequencies gives a mushy quality with lots of hiss and background noise.

Adjustment to the bias level while listening to the result is useful in this connection especially where the brand of tape and the bias setting for it are not exactly known.

Again if clean treble recordings at $3\frac{3}{4}$ in. are of prime importance it is now recognised that no other method is quite so effective in achieving this as reducing the bias slightly while listening to the results. The meter reading of the new bias setting for the particular tape used may be noted for future use.

VORTEXION LIMITED, 257-263 The Broadway, Wimbledon, London, S.W.19

Telephones: LIBerty 2814 and 6242-3.

Telegrams: "Vortexion, Wimbledon, Lon."











Capacitorability













In the design and production of thoroughly reliable electrolytic capacitors, Plessey have for years held a commanding lead. To every new demand made by rapid developments in radio, television and electronic equipment Plessey can respond by bringing to bear unrivalled experience, tremendous resources and highly skilled staff. Such is the care taken to obtain impeccable standards of quality and performance, that virtually clinical conditions of manufacture are maintained in the superbly equipped laboratories and workshops. These same exacting standards are imposed throughout the comprehensive range of capacitors produced by Plessey.



Whatever the requirement

Plessey

provides the finest component

THE PLESSEY COMPANY LIMITED

Capacitors & Resistors Division · Kembrey Street · Swindon · Wiltshire · Tel: Swindon 6211

Overseas Sales Organisation

PLESSEY INTERNATIONAL LIMITED . ILFORD . ESSEX . ENGLAND

Telephone: Ilford 3040

Overseas Telegrams: Plessinter Telex Ilford



Evidence in Camera



Of interest not only for its story, this picture has provided (quite unintentionally) striking evidence of the reputation enjoyed by LEAK. It is a typical incident of the use of LEAK equipment by professional audio engineers in broadcasting and recording studios throughout the world, who choose LEAK for quality of performance and reliability. Does your installation measure up to these standards? If it does not, your LEAK Dealer can help you. The prices of LEAK studio quality equipment are made possible only by world-wide sales.



The new LEAK Varislope Stereo pre-amplifier (illustrated above) incorporates facilities which make it the most comprehensive pre-amplifier presently available.

We shall be pleased to send you a copy of Thomas Heinitz' review of this "Remarkable new control unit for stereo" reprinted from "Records and Recording."

Whether you are for Monaural or Stereo, LEAK equipment offers you the best of either. These suggestions may help you.

Monaural

Stereo

Varislope III Pre-Amplifier Power Amplifier Southdown Cabinet. Total £55 13 0

Point One Stereo Pre-Amplifier Stereo 20 Power Amplifier Southdown Cabinet Total £72 9 0 Total £72

Ask your Dealer or write to us for brochures

LEAK the first name in High Fidelity

H. J. LEAK & CO. LTD., BRUNEL ROAD, WESTWAY FACTORY ESTATE, LONDON, W.3 Telephone: SHEpherds Bush 1173. Telegrams: SINUSOIDAL, EALUX, LONDON



for research for production

Telonic Sweep Generators provide a quick and accurate means of shecking frequency response of RF circuits in radio, television, and other communications systems. They are capable of scanning a range of frequencies from audio to 2500 megacycles and forming an accurate ascilloscope trace, eliminating the nuisance of point-to-omit testing and plotting normally required. Apputude of the swept signal is precisely controlled to provide conclust unitage to the test circuit. Markers are available for recurrey identification.

General Specifications

Oscillator Blanking Line frequency (50-60 cps) 20 yolts

Sweep Rate Horizontal Sweep. Vernier Attenuation Power.

0-10 db. 115/230V 50/60 cycle; approx. 120 wults

Better than 1.2.1 Less than 10 microvolls Below 1.3:1 Birdy-By-Pass Marker System Display Linearity.

For complete details on Telepic Sweep Baparators, contact

LIVINGSTON LABORATORIES

Reicar Street London N 19, England

HAT'S YOUR

RADAR ELECTRONICS?

TELEVISION ELECTRONICS?

ULSE CIRCUITRY?

THIS IS OURS

COMPUTING SYSTEM SERVICING

Do you aspire to a position with responsibility for many thousands of pounds worth of equipment? Do you realise that this field offers excellent prospects of promotion? If so, send in full particulars of yourself to:

- £1100

ENGLISH ELECTRIC

Department G.P.S.

ENGLISH ELECTRIC HOUSE, STRAND, LONDON, WC2

Quoting Ref. Number 390G/W.W.

for consideration against positions which are and will be available after training in London, the Home Counties, West Country, Midlands and the North West and others which involve travel both in this country and abroad. The Company is prepared to assist in any housing prob-

- £800 lem that may arise.

INTRODUCING THE "REAL COMPANION" CAR RADIO/PORTABLE

Now available is a modern receiver quite easy to make up and with all the features of sets being sold at twice the price. The circuit has been well tried and proved and will perform well all over the country. Here at Eastbourne, recognised as a bad reception area. performance on the Home, Light and many Continental stations, including Luxemburg, is extremely good. Demonstration models can be heard at Eastbourne and our London address.

THESE FEATUR

- 400/500 mw. Output Push-Pull.
- 6 First Grade Transistors.
- Latest Type Superhet Circuit.
- Medium and Long Wave.
- Internal Ferrite aerial litz wound.
- High "Q" coils.
- Latest type printed circuit with component plan.
- Car aerial attachment.
- Two-tone cabinet.
- High flux elliptical speaker.
- Size 11 x 8 x 3in. approximately.
- Easy to follow instructions.
- No technical knowledge required, carriage and insurance 7/6.

Service available at moderate charges.

ORDER IN CONFIDENCE.

Money returned in full if parcel not up to expectation and returned unassembled 12 month guarantee all components. Price complete, less battery, £8/19/6, plus

TRANSISTOR LOUDSPEAKER POCKET RADIOS

Read these testimonials

Mr. J. Brown, Glamorgan, S. Wales.
"My Pocket 3 arrived safely. I must say
I am very pleased with it indeed. It is
absolutely wonderful. Thank you very
much. I now enclose 16/6 for your conversion parcel to Packet 4."
Mr. J. Bell, Wolverhampton.
"I am writing to express my satisfaction
at the standard of your kit for your Pocket 4
Transistor set and also to state that it has
come up to my expectations in regard to
performance."
Mr. K. Edwards, Boreham Wood, Herts.
"I have completed the assembly of your
Pocket 3 and am very pleased with the
results."
Mr. N. Elliott, Pontypool.

results."
Mr. N. Elliott, Pontypool.

"I have completed the assembly of your Pocket 4 radio and am pleased to say that it works from the first switching on."
Mr. F. Jackson, Ickenham, Middx.

"I have built the Pocket 4 and am more than pleased with the results."
Mr. G. Bamford, Ramsgate.

"I find this set even better than you claim it to be and most certainly up to your usual standard of quality. I feel that nobody could fail to build it and get results. Even the first-time-ever novice, as your circuit diagrams and instructions are so clear and precise."

mr. Graham, Birchington-on-Sea.

"Re Pocket 4. I must say that it is all you say of it. The stations roll in, and good

you say of it. The stations for in, and good volume too."

Mr. T. Bell, London, S.W.11.

"I have made up one of your 55/- transistorised radios and I am very pleased with the results."

sistorised radios and I am very pleased with the results."

Mr. A. J. Simmonds, Welling, Kent.

"I purchased from you a week ago the Pocket 4 Transistor Kit. I put it together last night in 1½ hours on switching on the set, I was right on Radio Luxemburg, I must say thank you, because not only has the set a very attractive appearance, it also behaves fantastically."



Now available with first grade transis-

circuit comprises 2 HF transistors reflexed Circuit comprises 2 HF transistors reflexed to equal 4 stages. Permanent germanium diode and high gain AF output stage, fitted with miniature speaker, proper tuning condenser, volume control and in case with handle as illustrated (less monogram), completely portable. No aerial or earth required. Pocket 4 uses 3 transistors and 1 diode, price 52/6, plus 2/6 post and insurance. Pocket 5 uses 4 transistors and 1 diode and has feedback control, price 67/6, plus 2/6 post and insurance.

Results guaranteed

Nothing can be more disappointing than to find that despite care in making up, your radio just will not work or needs a long high aerial and water pipe earth. We can prove good results in all areas and we guarantee all components for 12 months. Read just a few of the hundreds of testimonials we have received from constructors who have made these sets. Send in confidence. Money refunded if parts or guarantees not up to received from Constitutions with have made these sets. Send in confidence. Money refunded if parts or guarantees not up to your expectations. Plans free with parts, or separately 1/6. More details S.A.E.

THE ORIGINALS MAY BE SEEN AT THIS OFFICE

S. Rigby - Jones, South Molton, N. Devon.

N. Devon.

"I was delighted to receive my Pocket 4
Transistor set. After I assembled and
tested it I was amazed such a small receiver had such good reception."

Mr. E. Balcombe, Manchester.

"I have constructed your Pocket 4 Loud-speaker radio and am delighted with its performance and appearance, for the cost I consider it excellent."

Mr. R. Belt, Newcastle-on-Tyne.
"I have built your Pocket 5 Transistor set; I am very pleased with it."

set; I am very pleased with it."

Mr. R. Morse, Birchington-on-Sea.

"I knew nothing whatever about radio but I have just made up your transistor set from the kit of parts you sent. I am happy to say that it works perfectly, and does all you claim of it. As you see, I live a good way from London, yet the B.B.C. comes in quite loud. The little set can be heard working in a good-sized room. Quite a number of other stations can be heard at night time with quite good separation. Wonderful value for money."

Mr. N. Stewart, Leeds.

"Having completed Pocket 3 Kit, which I received from you I have had results on first attempt. I must say that in my opinion this small transistor radio gives results far better than any other set."

Mr. J. Hayden, Bolton, Lancs.
"I have had great pleasure in buying from you a Pocket Transistor 5. I have built it up and it is perfect."

Mr. R. Dobbin, Ronkswood, Worcester,
"I wish to inform you that I am very
pleased indeed with the Pocket 5 Transistor Radio set I recently purchased from
you I wish to say the reception is quite
good."

PRECISION EQUIPMENT **ELECTRONIC**

66 GROVE ROAD, EASTBOURNE, SUSSEX

This is the correct address for post orders and for prompt attention please mark your envelope
Dept. 5, also enough for postage. Personal shoppers should use one of the companies below.

Electronics (Croydon) Ltd., Electronics (Finsbury Park) Ltd., 29 Stroud Green Rd., Croydon. Finsbury Park, N.4. 520 High Street North, Phone: CRO 6558 Phone: ARChway 1049 Half day Wednesday Half day Thursday Phone: Ilford 1011 Half day Thursday

This is the correct address for post orders and for prompt attention please mark your envelope prompt attention please prompt attention

Half day Thursday

Electronics (Manor Park) Ltd., 520 High Street North, Manor Park, E.12. Phone: Ilford 1011 Half day Wednesday

FOR VALVES AND SPARES FROM STOCK

RETURN POST

	EF92 6/-,N7819/11/UI0 9/6/VRI50/3	30 7/6 5Z4G 9/-16J5M	6/6 6/30L2 12/6 12SL7 8/-
131	EK32 7/- OZ4 5/6 U25 13/6 VU39(M	1U12/ 6A710/-6J6	
ALPHA	EL32 4/6 P61 3/6 U2610/- 14)	8/9 6A8G 9/- 6J7G	
	EL33 14/- PCC84 8/6 U50 8/- Y63		4/- 7C5 8/- 25A6 9/-
THE STATE OF THE S			6/9 7C6 8/- 25L6GT 10/-
	EL84 9/- PCF80 8/9 UAF42 9/6 162		6/6 7H7 8/- 25Z4 9/6
י ושוו / י	EL91 4/6 PCF8211/6 UBC41 8/6 IC5GT		
	EM34 9/6 PCL82 11/6 UBC81 11/4 1H5GT		
AZI 10/- ECC8410/-			8/- IOFI12/6 30FLI10/6
AZ31 10/- ECC85 9/6			9/6 IOP1323/3 30L1523/3
DAF96 8/- ECF8012/-			
	EY86 10/- PL82 8/6 UCH42 9/6 IS5		7/6 12AH812/- 30P1212/6
DK96 8/- ECH42 9/6			7/6 12AT7 7/6 30PLI12/6
DL96 8/- ECH81 9/-			9/6 12AU7 8/- 35L6GT10/-
DM70 7/6 ECL80 9/6		7/6 6C4 4/6 6SK7	
		9/6 6C5GT 6/6 6SL7GT	8/- 12BA6 9/- 35Z4GT 8/-
		7/6 6C6 5/- 6SN7GT	7/6 12BE6 9/- 42 8/-
EB91 4/6 EF50 5/-			9/3 12C8 7/- 35Z5GT 9/-
EBC33 6/9 EF50SYL 7/-		3/- 6CH6 8/6 6U4GT	
EBC41 8/9 EF80 7/-	HL42DD 10/- PEN25 6/- UU6 10/- EPACY	9/6 6F6G 7/- 6V6G	
EBF80 9/9 EF85 7/-	INTO EL DENIAS 10/ LIVINI 19/4	7/0 0100 7/- 0400	
EBF89 9/6 EF8612/6	KT33C 8/6 PEN46 7/- UY41 7/6	6/- 6F6M 7/6 6V6GT	
ECC81 8/- EF89 8/9	KT61 13/6 PEN220A 4/- UY85 7/- 5V4		7/6 12K8M 13/- 142BT 3/6
ECC82 7/6 EF91 5/9	KTW61 6/6 PENA4 12/6 VP23 6/6 5Y3G	8/- 6FI514/- 6X5G	7/- 12Q7GT 6/6 210DDT 4/6
ECC83 9/- EF91(BVA) 9/-	MX4012/6 TP25 10/- VR105/30 8/- 5Y3GT	7/6 6J5GT 5/- 6X5GT	7/- 12SK7 6/- 210VPT 3/6

SPECIAL MAINS DROPPER RE- SISTORS
SMDI Philips 209U 6/3
SMD6 Ultra Twin 50 5/3 SMD7 Ultra Twin 50 5/3
SMDI5 Philips I4IU and
Stella ST105U
SMD30 KB Rhapsody MPI51/I 6/9
CLAROSTAT POTENTIO- METERS FOR STEREOPHONIC
AMPLIFIERS, etc. 50K x 50K Log.,
100K x 100K Log., 500K x 500K A/Log., 1 Meg. x 1 Meg. Log., 250K x 250K
Log., I Meg. x I Meg. Linear, 500K x 500K Linear. All 6/6 each.
SWITCHES, WAVE CHANGE
SWITCHES ETC. 3 POLE, 4 WAY 3/- ea.
4 POLE, 3 WAY 3/- ea.

I POLE, 4 WAY	Z/- ea.
I POLE, I2 WAY	3/- ea.
2 POLE, 6 WAY	3/- ea.
4 POLE, 4 WAY	4/6 ea.
3 POLE, 3 WAY	3/- ea.
3 POLE, 3 WAY, 3 BANK	2/3 ea.
BEST QUALITY RECOR	DING
TAPE	
1.200ft. on 7in. spool	. 21/-
850ft, on 53 in, spool	. 18/6
600ft, on 5in, spool	. 13/9
2001 211 1	E13

2001t. on 3‡in. spool	3/3
COLLARO JUNIOR SII	
SPEED RECORD PLAYE	
IN CREAM, COMPLET	
PICK-UP FITTED TURI	
CARTRIDGE. Special P	rice 75/-

each, Post 3/6. Garrard GC2 Crystal Cartridge. Black moulded case complete with Standard and LP styll. Price 15/6.

4BA TERMINALS, RED AND BLACK, SUITABLE FOR BAT-TERY CHARGERS, etc., I/6 each.

PANL—air drying Paint Black Crackle (Crystalline Black), 3/- tin. TUNING INDICATOR ESCUT-

TONING INDICATOR ESCUT-CHEON SUITABLE FOR EM80 TYPE OF VALVES, 2/- each. TELEVISION TUBES REGUNNED, 12 MONTHS' GUARANTEE MWAITA (51/10), COMIESS (64)

MW31/74, £5/10/-; CRM152B, £6; MW36/24, £5/10/-; CRM141 £5/10/-; CRM123, £5/10/-; MW43/69, £6; CRM171, £6. Carriage and insurance 10/- extra. Allowance on old tube if returned.

SVB MINIATURE M/C. L.S L.P. 45 F. Illin. x lin. deep. 9,000 GAVS., Ferrite magnet, MAX loading 2.3 watts. 25/-.

METAL	RECTIFIE	RS.	
Alpha	Range of	Guarar	nteed
Bridge	Rectifiers		
Battery	Chargers	6 and 12	volt
output:			

3 amp 10/- 5 amp 14/6	2 amp			9.0			 								•	•							2		
5 amp 14/6	3 amp),			4	p			e		 		,	e	4	4	0	,	٠						
	5 amp	١,		,		۰			,	۰			٠			4			٠		+	1	4	H	¢

250 mA. 19/6. WB STENTORIAN HEI012 10

WATTS 95/- EACH. BSR Monarch UA8, Record Changer £6/19/6.

SCOTCH RECORDING TAPE 150/18, 7in, SPOOL 50/-.

"Wireless World" Radio Valve Data Book 5/-

TAYLOR MODEL 127A MULTI-METER £10.

High Resistance Headphones 4000 ohms, 13/6.

REPANCO FS 3 FERRITE SLAB AERIAL 7/6.

Multicore Savbit Solder 5/-.

HENLEY SOLON INSTRU-MENT IRON, MODEL 625 24/-. J.B. 'O' Gang Condenser 365pf, I gang 7/6.

BELLING-LEE DIPLEXER LI338

Output Transformer 5000/3 ohms, 60 mA. 5/9.

IOin. ELAC LOUDSPEAKERS. 25/--

Collaro Conquest, with Studio Pick-up, £6/19/6.

ACOS CRYSTAL STICK MIC-ROPHONE 39/1, £1/19/6.

Deccamatic Amplifier with speaker

RECORDING TAPE SPLICER 18/6.

Mullard Circuits for Audio Amplifiers, 8/6

ELSTONE MULTI-RATIO OUT-PUT TRANSFORMER 10 Watts 23/-.

TSL Crystal 'Stick' Microphone MX3, 45/-.

CATALOGUE

Our 1961 catalogue is now available. Please send I/- in stamps for your copy. Trade catalogue also available. Please attach your business letter heading.

TRE KIT COMPLETE £5/10/-. Line Output Transformer for Pye V4 etc., 55/2.

REPANCO DRRZ DUAL RANGE WITH REACTION 4/-. COIL. J.B. SL8 Spin Wheel Drive Assembly

J.B. SOLID DIELECTRIC CON-DENSERS, .0005 4/6 each.

Ion Traps Type IT6, IT9, BCII, 5/6 each

TCC VISCONOL CONDENSER

Potentiometer SP5 for English Electric T40 etc., 13/6.

ERIE 6 AND 10 WATT WIRE-WOUND RESISTORS 2/- each. Semi-Airspaced Co-Axial cable 6d.

vard. SIGNAL LAMP FITTINGS, RED, GREEN AND AMBER 2/3

each. 3 way line cord. 2A, 100 ohms per

foot, 1/9 yd. DROPPER RESISTORS ULTRA TWIN 50, 5/3 each.

T.V. Electrolytic 100-200 mfd. 275 v. 7/6 each.

CAR RADIO AERIALS (TELE-SCOPIC) 39/6 each.

Igranic type P50 Jack Plugs 2/9 each. OSMOR FERRITE ROD L & M WAVE 12/9 each.

Repanco TT9 Interstage Transformer 12/6.

MINIATURE I.F. TRANSFORM-ERS, 465 Kc/s 9/- pair.

Low Resistance Headphones 120 ohms 7/6 pair.

PLASTIC SPEAKER CABINETS FOR 5in. UNIT, WHITE 15/-. Acos Mic 40, with folding stand 19/6 each.

PICKUP MATCHING TRANS-FORMER BSR AF333 36/-

Collaro Mark IV Tape Transcriptor

£17/19/6. CELESTION 21 in. LOUDSPEAKER 26/8. SQUARE

Rectifier RM4, 250 v., 275 mA. 18/6. MICROPHONE TRANSFORM-ER 100-I RATIO 12/-.

Repanco Mini 3, 3 Transistor Klt £7/10/-

GARRARD TA MARK II, SINGLE PLAYER £8/10/-

Pocket Superhet. components from available stock, complete kit £9/15/-. Full detailed shopping list, point to point wiring diagram, fully illustrated 1/6. fully illustrated 1/6.
Coil Set (Osc. and 3 I.F.T.s) 22/6
Driver Transformer 11/6 Output Transformer Ferrite Rod Aerial 10/ Printed Circuits OO Gang Condensers ... Volume Control V.C. 1545 Switch
Hardware Kit
Transistors (set of 6 plus
crystal diode GD9) 3/6 4/6 70/-Speaker 19/10

Printed Circuit Version of the

All above components are brand new and are fully guaranteed. Wireless 6 Transistor Practical Procket Superhet.
Osmor Dualwave Ferrite Rod Ael0/-.
Transistor Oscillator Coil and I.F.

Complete Set of Resistances 6/6 Trimmers (2) 2/8

Complete Kit of Condensers...

Case

Transformers 22/6.

Repanco Transformer TT9 12/6.

Repanco Transformer TT10 12/6.

J.B. Condenser with Internal Screen and Tapped Spindle 9/6.

2 Bank 60pf Trimmer 1/10.

Ardente vol. control with switch, 10/6. Ardente wavechange switch, 3 position, 3/9.
Celestion 2½in. 3 ohms speaker, 26/8.
Diode OA81 4/-.

Send for our detailed Price List. T.S.L. Subminiature Components.

T.S.L. Subminiature Components. Solid Dielectric Tuning Condenser Type PVC-2M.
Capacity Aerial 196Pf OSC 87Pf, size lin. x lin. x ½in., 17/6 each. IF Transformers set of 3 and Oscillator coll, size of each 7/16in. x 7/16in. x ½in. high, per set 21/-. Driver Transformer type TR 190/EIP: Ratio 2:1 + 1. Size 3/5in. x in. 6/3 ea.

Nyleir: Ratio 2:1 + 1. Size 3/3in. x in. x in. 6/3 ea.

Output Transformer type TR 190/EIE, Ratio 5.3 to 1, Primary Impedance 240 ohms.

Secondary 10 ohms, Max. Output 800 MW, Size 4/5in. x §in. x 9/16in.

6/3 each. TSL-Lorenz Loudspeakers. ¹3¹ain. diameter speaker designed for miniature receivers, 4/500mW, impedance 10 ohms.

Freq. response 120-14,500 c/s.

RADIO SUPPLY CO

103 LEEDS TERRACE. WINTOUN STREET

TERMS: Cash with order or C.O.D. Postage and Packing charges extra, as follows: Orders value 10/- add 1/-; 20/- add 1/6; 40/- add 2/-; £5 add 3/- unless otherwise stated. Minimum C.O.D. fee and postage 3/-.
For full terms of business see inside cover of our catalogue.

Personal shoppers 9 a.m. to 5 p.m. Mon. to Friday. Saturday 10 a.m. to 1 p.m.

37/6



TRANSMITTER TYPE 36. A complete 50 watt TX for phone or CW. Covers 10-40 Mc/s. (10-15-20m.). Crystal or stabilised VFO. Push-pull 807's plate and screen modulate parallel 807's. Tested and ready to plug into AC mains. Complete with 16 valves, handset, operating instructions and circuit. Wooden cabinets may be somewhat damaged. £15. Carr. England and Wales £7. and Wales #2.

MOVING COIL PHONES. Finest quality Canadian with chamois ear-muffs and leather-covered headband. With lead and jack plug. Noise excluding and supremely comfortable. 19/6. Post 1/6. MATCHING TRANSFORMER (for Hi impedance) i. e. for HRO, CR100, etc., with reader lack plus 4/6. with standard jack plug, 4/6.

SELENIUM BRIDGE RECTIFIERS. Funnel cooled. A.C. input 45 v. RMS. D.C., output 30 v. 10 amps. BRAND NEW. Boxed. 45/-. Post 3/6.

MARCONI IMPEDANCE BRIDGE. Type TF373. Measures, L, C & R at 1,000 Cycles. Accuracy 1%. 0-100H; 0-100µF; 0-1M \(\Omega\$ each in 5 ranges. Power Factor and "Q." Guaranteed \(\Omega\$ 535.

"C" CORE TRANSFORMERS.
Pri. 230 v. 50 c.p.s. 510-0-510 at 275 mA, 375-0-375 at 83 mA. 6.3 v. at 9 A 6.3 v. at 2A. (twice), 6.3 v. at 1A. (twice), 6.3 v. at 1A. (twice), 6.3 v. at 1.5A. 6.3 v. at 0.5A, 5 v. at 3A. 6\frac{2}{3} \times 6 \times 7\frac{1}{3} \times \times

ADMIRALTY HT TRANSFORMERS
Pri. 230 v. 50 c/s. Secs 620-550-375-0
375-550-620 v. (620 and 550 v. 200
m/amps., 375 v. 250 m/amps.), plus
two 5 v. 3 amp. rectifier windings.
Total rating 278 VA. Upright mtg.
Wt. 251b. Made 1953. BRAND NEW.
Original boxes. 45/-. Carr. 5/-.

INSTRUMENT TRANSFORMERS. 1NSTRUMEN | 230 v. A.C. input. Outputs 0-65-130-195 v. 85 m/amps., 6.3 v. 5 amps., 6.3 v. 0.3 amps. Shrouded. Size 3½ x 3½ x 3½in. high. 15/-.

HALLICRAFTER VIBRAPACK, Input 6 v. output 300 v. at 170 mA. Designed for SX28 or \$27. Size 6½ x 7 x 7in. BRAND NEW, BOXED. 29/6. Carr. 3/6.



TRIPLETT METER MOVEMENT

This article consists of a basic 400 microamp meter movement mounted on a Bakelite panel $5\frac{3}{4} \times 2\frac{7}{6}$. The dial is scaled as a 15 range A circuit Testmeter. A circuit and parts list of the original instrument is supplied.

BRAND NEW. Boxed. 35/-, post paid.

QQV06-40

PV1-35 32/6, 2D21 7/6, OC3 6/-, PT15 12/6, CV51(Y65) 5/-, 6F33 5/-, 2050 W. 7/6, 5126 £10, 5670 5/-, FW4/500 7/6. BRAND NEW in individual cartons. Bulk enquiries invited.

CANADIAN RECEIVER No. 52

1.75-16 Mc/s (19-170 m.) in three wavebands R.F., Mixer, Sep. Osc., 2 1.F.'s, Det/A.V.C., 1st Audio, Output, BFO (10 valves), plus a 3-valve dual Crystal Calibrator. Controls: R.F. Gain, L.F. Gain, Crash Limiter, C.W. Filter, Variable Selectivity, Slow and Fast Tuning and Osc. Vernier Tuning, Man. or A.V.C. BFO pitch control. Internal 3in. speaker and valve check meter. Power supply required 160 v. H.T., 12 v, L.T. Data and Circuit supplied. A really excellent receiver, £8/19/6, carr. 15/6. Power supply Unit, 59/6, carr. 5/6.

SEARCH RECEIVER

Type AN/APR4. Covers 38 to 1000 Mc/s. with 3 Plug-in R.F. Heads. TN 16 (38-95 Mc/s.), TN 17 (74-320 Mc/s.) and TN 18 (300-1000 Mc/s.). Self-contained power supply for 15v. 50-2,600 c.p.s. Thoroughly reconditioned as new. In 100 per cent. mechanical and operational order. £100.

MARCONI CRIOO

Still one of the finest surplus communications receivers. Ready for immediate use on A.C. mains. Of new appearance, completely overhauled and in perfect working order. Later model with Noise Limiter, £25. Carr. England and Wales 30/-. Send S.E.A. for full details.

RECEIVERS R-1155B

A first-class 10-valve Communications receiver, covering 75 Kc/s. to 18 Mc/s. (16.2-4,000 m.) in 5 bands. The large scale and superior dual ratio slow-motion drive make tuning easy and the R.F. stage and 2 1.F. stages ensure world-wide reception. All the receivers we sell have been thoroughly overhauled, completely realigned and are in first-class working order. ONLY £9/19/6.

A.C. MAINS POWER PACK OUTPUT STAGE.

A.C. MAINS POWER PACK OUTPUT STAGE, In handsome black crackled steel cabinet to match the R-I155. Fitted with RCA 8in. speaker. Just PLUG IN and switch on! Only the finest quality components are used and we guarantee OUR power packs for 6 months. ONLY £6/10/-. Deduct 10/- when purchasing receiver and power unit together. Send S.A.E. for further details or 1/3 for 10-page illustrated booklet giving technical data and circuits etc. (Free with each receiver). Add 10/6 carriage for receiver, 5/- for power unit.

RCA AR-88 SPEAKERS

A high quality 3 ohm unit fitted into heavy gauge black crackled steel cabinet, size $10\frac{1}{2} \times 11\frac{1}{2} \times 6in$. Fitted with rubber feet and 6ft. lead. Ideal for extension speaker. CR 100. etc. In original cartons. BRAND NEW. 45/-. Post 3/6.

MINIATURE 373 IF STR.PS. For FM tuner described in "Practical Wireless." Complete with 3 of EF91, 2 of EF92 and 1 of EB91. A fresh release enables us to offer these once again. BRAND NEW. Complete reprint of conversion instructions and circuit supplied free. 35/-. OR less valves 12/6. Post, either, 2/6.

LOUD-HAILER EQUIPMENT

IDEAL FOR GROWD CONTROL, FACTORIES, FETES, ETC. CONSISTS OF 4 SPEAKER UNITS AND CONTROL UNIT. COMPLETE WITH MICROPHONE, HEADPHONE AND STARES. OPERATES FROM 12 VOLTS D.C. FOR 6 VOLTS A. O. WITH SLIGHTLY REDUCED OUTPUT) CONSUMING ONLY 3 AMPS. OUTPUT FOWER S WAITS. ALL TESTED AND WORKING, BUT SLIGHTLY SOLLED. A GENUINE BARGAIN. 24/13/6. CARRIAGE 25/6.

T.C.C. VISCONOL CONDENSERS. 8 mfd. 800 v. D.C. wkg, at 71 deg. C. CPI52V Size 3 x 1½ x 5in, high. BRAND NEW. Boxed 8/6 each, post paid. 4 mfd. 600 v. wkg. CP 130T. 4/6 each, post paid.

GIANT COMPONENT PARCEL

Contains 100 1 and I watt resistors, 50 Hi Stab resistors, wire wound resistors, carbon and W/W pots, 100 capacitors (mica, paper, Sprague, bina, variable, etc.), valvebolders, tag strips, metal rectifiers, sleeving etc. All components are unused. GUARANTEED VALUE, 25/- plus

II UPPER SAINT MARTIN'S LANE LONDON, W.C.2 TEMple Bar 0545

Near Lelcester Sq. Station. (Opposite Thorn House) Shop Hours: 9-6 p.m. (9-1 p.m. Thursdays). Open all day Saturday.



CRYSTAL CALIBRATOR No. 10 CRIBIATOR NO. 10 A crystal controlled heterodyne wavemeter covering 500 Kc/s. to 10 Mc/s. (Harmonics up to 30 Mc/s.) Requires 300 V. 15 mA. and 12 V. 0.3 a. D.C., but can be easily modified for 120 V. and 1.4 V. working. Size $7 \times 7\frac{1}{2} \times 4$ in. Good condition, complete with valves, crystal, instruction manual and circuit. ONLY 59/6. Post 3/6.

CANADIAN CRYSTAL CALIBRA-TOR. Uses double crystal and multi-vibrator circuit to give "pips" at I Mc/s., 100 Kc/s. and 10 Kc/s. Incorporates Modulator With book. 79/6, post 2/6.

PHILIPS RADIATION MONITOR.
Type 1092C. A portable self-contained instrument for measuring radio-activity, uses the Mullard MX-II5 Geiger counter tube, and is scaled 0-10 milli-Rontgens per hour. Supplied complete with carrying haversack. BRAND NEW. £17/10/0. Carr. 5/—. Other types of radiation monitoring equipment in stock

MARCONI TF987/I NOISE GENE-RATORS. Range 100 Kc/s. to 200 Mc/s. Determines noise factor of AM and Fur-receivers. Fully stabilised H.T. supply A.C. mains operation. Brand no in original boxes, £15. Carr. 7/6.

HEAVY DUTY SLIDER RESISTORS. 1.25 Ω 20 A., 12/6, post 3/6 1 Ω 12 A., 8/6. PRECISION RESISTORS. 1 Megohm. 1% I watt wire wound, Ex-U.S.A. BRAND NEW. 10/6 per dozen.

D.C./A.C. CONVERTERS. Input 12 v. D.C. Output 230 v. 50 c/s. A.C. at 135 watts. Fitted with 0-300 v. A.C. 2½in. meter and sllder resistor for voltage 2311. meter and slider resistor for voltage adjustment. In stout wooden carrying case with lid. Perfect working order. £9/19/6. Carr. 10/6. 24 v. Input 230 v. A.C. 50 c/s. 100 watts output. In grey metal case. BRAND NEW. 92/6. Carr. 7/6.

SANGAMO WESTON ANALYSER SANGAMO WESTON ANALISED E772. A useful multi-range meter. Thor-oughly overhauled and in perfect working order. For full details see previous adverts. £7/10/-.

MICROAMMETERS

R.C.A. 0-500 microamps. 2½in. circular flush panel mounting. Dials are engraved 0-15, 0-600 volts. As used in the American version of the No. 19 set BRAND NEW. Boxed. 15/-.

American 0-100 microamps. 24in. square flush panel mounting. BRAND NEW. Boxed. 42/6.

MULTIMETERS. 1,000 Ω /Yolt A.C. and D.C. volts 0-10, 50, 250, 500 and 1,000. D.C. current 0-10, 0-100 mA. Ohms 0-2,000, 0-200K. Bakelite case size $5\frac{1}{4}$ x $3\frac{1}{8}$ x $2\frac{1}{8}$ in. Fully guaranteed with test leads, prods and internal battery, 59/6.

FERRANTI VOLTMETERS N.5.

0-300 volts, 25-100 c/s. Moving iron, 6in. scale. Fl. mtg. Her-FI. mtg. Her-metically sealed, grade IN. Made 1955. BRAND NEW. Boxed. 79/6. Post 3/6.



(RADIO) L

Phone: GERRARD 8204/9155 Cables: SMITHEX LESQUARE 3-34 LISLE STREET, LONDON, W.C.2

SELENIUM L.T. METAL RECTIFIERS

Full wave, bridge connected. All new and guaranteed.



TRANSFORMERS. For charging or L1. IRANS-DRIESS. For charging of models. All 200/250 volt primaries. 3.5, 9 or 17 volt 1 amp., 9/9; 3.5, 9 or 17 volt 2 amp., 14/3; 3.5, 9 or 17 volt 4 amp., 16/6; 9 or 17 volt 6 amp., 26/-; 3, 4, 5, 6, 8, 10, 12, 15, 18, 20, 24 or 30 volts 2 amps, 18/6; Ditto but 4 amp., 30/-. Please add postage.

PLESSEY 24-VOLT D.C. PUMPS



Self lubricating, capacity 60 g.p.h. at 30 lb./sq. in. Will operate O.K. on 12 v. 4 BSP inlet/outlet union. Only 15/6 each. P/P 2/6.

CARPENTER RELAYS

570 ohm coils. Side stable single changeover Brand new contacts. boxed, 12/6 each. P/P 1/3



PORTABLE PRECISION VOLTMETERS

Brand new moving iron instruments by famous manu-facturer. Housed in polished teak case, 8in. mirror scale. 2 ranges, A.C. or D.C. 0 to 160 v. and 0 to 320 v. Accuracy with-in 2%, £5/19/6 ea. P/P 3/6.



SPARES KITS FOR CR.100 RECEIVERS Contains 15 valves; 2—DH63; 2—X66; 2—KT63; 2—U50; 7—KTW61. Condenser and resistor packs, pots, toggle switch, output transformer, etc. All brand new, 59/6. P/P 3/6.

FIELD TELEPHONES TYPE F. intercom. systems, house, office, building sites, etc. Generator bell ring-ing, 2 line connection. Supplied complete with batteries and wooden carrying case, fully tested. £4/19/6 pair. P/P 5/-.

PAINTON MINIATURE JINES PLUGS AND SOCKETS



All new and unused.

			2/6 pr.				
4 p	oin .		3/6 pr.				
			4/- pr.				
8 b	oin .		4/6 pr.	33	pin	 10/6	pr.
Ple	ease	add no	stage.				

MULTI-RANGE TESTMETER BARGAIN

Imported, brand new and

Imported, brand new and guaranteed. 1,000 ohm/volt A.C./D.C.
Volts D.C.: 10, 50, 250, 500, 1,000 v.
Volts A.C.: 10, 50, 250, 500, 1,000 v.
Current D.C. 1 mA., 100 mA., 500 mA.
Resistance: 2,000 ohms and 200,000 ohms.
Supplied complete with all instructions and test leads. Price 59/6 each. P/P 2/6.

MARCONI TF-373 UNIVERSAL IMPED-ANCE BRIDGES. Reconditioned to maker's specification. 0-100 H., 0-100 m(d., 0-1 megohm., 0-100 Q, each on 5 ranges at 1,000 c/s. £35 each. MARCONI TF-329 "Q" METERS. Range ot to 500 Q. Frequency 50 kc/s to 50 Mc/s. Reconditioned to maker's specification. £65 each.

ARB AMERICAN RECEIVERS



BRAND NEW MEDRESCO HEARING AIDS



piece, leads and battery pouch. Incorporates 3 sub-miniature valves and sensitive crystal microphone. Only 32/6 each. P/P 1/-.

VALVE VOLTMETERS No. 2. A laboratory instrument at a fraction of cost. Five ranges A.C. and D.C. 1.5 v., 5 v., 15 v., 50 v. and 150 volts. Operation 200/250 volts A.C. Supplied as new, fully tested and complete with internally mounted H.F. probe. £17/10]- each. P/P 10]-.



BRAND NEW Boxed 100 MICROAMP

100 MICROAMP METERS. Standard 2½in. flush panel mount-ing. Scale calibrated 0-100 microamps. 42/6 each. P/P. 1/3. Also available 3½in. panel mounting 62/6 each.

COLLARO STUDIO TAPE TRANSCRIPTORS



Latest 1961 model. 3 speeds $1\frac{7}{8}$, $3\frac{3}{4}$ or $7\frac{1}{2}$. Fitted with 3 separate motors, digital counter, press button switching, pro-vision for fitting extra stereo

brand new and guaranteed complete spare 7in. spool. £12 each. P/P 3/6 with £12 each. P/P 3/6.

COAXIAL PLUGS AND SOCKETS

All new and unused. Large stocks available.
Type 1. Films and
Equipment, 2/6 per pair.
Type 2. Miniature Pye, 2/6 per pair.



BC. 221 HETERODYNE FREQUENCY **METERS**

125 kc/s to 20 Mc/s As new condition. Supplied complete with valves and crystal but no cali-bration charts.

Only £14/10/0 each P/P 7/6.



PARMEKO TABLE TOP TRANSFORMERS TRANSFORMERS
Input 230 volt 50
cycles. Output 620/
550 / 375 /0 / 375 / 550/
620 volts 250 mA.,
5 volt 3 amp., 5 volt
3 amp. 5ize 6¾in. x
6¾in. x 5¾in. Brand
new and boxed, 45/each. P/P 3/6.

7.5 K.V.A. AUTO TRANSFORMERS

115/230 volts. Brand new and boxed, ex-U.S.A. £15 each. P/P



MINIATURE EARPIECES



Available high (Crystal) or low (5 ohm) impedance. Ideal for transistor receivers, etc. Supplied brand new complete with lead and jack and plug. Only 7/6 each complete. P/P 9d.

HOURS OF BUSINESS:

9 a.m.-6 p.m.

Thursday ! p.m. Open all day Saturday.

Please print name and address clearly.

THOUSANDS OF BARGAINS AVAILABLE WHICH WE ARE UNABLE TO ADVERTISE. IT IS WORTH YOUR WHILE TO PAY US A VISIT

HIGH FIDELITY RECORDING TAPES Bargain prices. All new and guarar 3in. long play 225ft. 5in. std. play 600ft. All new and guaranteed. 5in, long play, 900ft. 14 7in. long play, 1,200ft. 7in. std. play, 1,200ft. 7in. long play, 1,800ft. 19/-7in. double play 2,400ft. 4016 PLASTICSPARE SPOOLS. new. new. 5in. 2/- ea., 5¾in. 2/3 ea., 7in. 2/9 ea. BRAND NEW PLASTIC SPOOL



CONTAINERS 5in. I/6 ea., 5¾in. 2/- ea., 7in. 2/3 ea. Please add post-



age.

HALLICRAFTER S-36A U.H.F. COM-MUNICATION RECEIVERS. This is the later version of the S-27. Frequency coverage 27 to 143 mc/s split on 3 bands, capable of receiving F.M. or A.M. signals. Circuit Incorporates calibrated S meter, B.F.O., noise limiter, etc. Operation 110/ 230 v. A.C. Output for phone or speaker. Supplied reconditioned and in superb con-dition, Price £27/10/- each. P/P. £1. dition. Price £27/10/- each. P/P. £1.

METER BARGAINS
20 microamp D.C. M/C flush rd. 2½in.
25 microamp D.C. M/C proj. rd. 2½in.
50 microamp D.C. M/C proj. rd. 2½in.
100 microamp D.C. M/C flush rd. 2½in.
100 microamp D.C. M/C flush rd. 2½in.
100 microamp D.C. M/C flush rd. 3½in.
200 microamp D.C. M/C flush rd. 2½ln.
1 milliamp D.C. M/C flush rd. 2½in.
1 milliamp D.C. M/C flush rd. 2½in.
30/0/30 milliamp D.C. M/C flush rd. 100/30 milliamp D.C. M/C flush rd. 2½in. METER BARGAINS 69/6 59/6 49/6 42/6 62/6 29/6 29/6 25/-69/6 9/6 8/6 25/-25/-25/-

CRYSTAL MICROPHONES
Brand new and guaranteed.

Type I. Hand or desk type with screened lead. ONLY 15/6 each. P/P. I/-.

Type 2. High fidelity stick type, metal cased and fitred with screened lead and screened 2-pin connector. ONLY 35/- each.

P/P I/-.





NATIONAL H.R.O RECEIVERS



Senior model, table

AVO SIGNAL GENERATORS

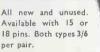
Frequency coverage 95 kc/s to 40 mc/s. Ideal for all general radio work, Supplied fully tested and checked £7/19/6 each. P/P 3/6. Operation is from 2 v. and 60 v. batteries but original Avo mains units can be supplied at 19/6 each extra.



PHOTO VOLTAGE AMPLIFIERS

These special units contain a 1 microamp Tinsley galvonometer and a double selenium photo electric cell. Brand new £9/19/6 each.

AMPHENAL CHASSIS UNITERS



HALLICRAFTER 6 VOLT VIBRATOR POWER SUPPLIES. Housed in grey metal case and supplied with all necessary connectors etc. Made for SX28, S27, S36 receivers. Output 300 volts 170 ma., fully smoothed. Supplied new and boxed, 29/6 each. P/P 3/6.

SOUND POWERED TELEPHONE HANDSETS



Make simple intercom system. No batteries re-quired. Just connect together with twin flex. Brand new only 15/- per handset. P/P 1/6. Suitable twin flex 24d. per yd.



RECORD CHANGERS AND PLAYERS



B.S.R. Monarch UA8 4 speed record changers, £6/12/6 each, B.S.R. Monarch UA8 Stereo 4 speed record

changers, £6/12/6.
B.S.R. UA14 Stereo 4 speed record changers, Garrard RC. 120 Mk. 11 4 speed record changers

£8/15/- each.
Collaro Junior 4 spd. single players, £3/15/- ea. POST EXTRA.

I,000 WATT MAINS ISOLATION TRANS-FORMERS. 230 volt primary, 230 volt secondary. Ex-Admiralty heavy duty type. New boxed, £5 each. Carriage 10/-.

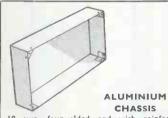
AR.88 WAYECHANGE SWITCHES. 8 banks, 6 positions, complete with all screens. New, boxed, 17/6 each. P/P 2/6.



R.C.A. SPEAKERS

High quality 8in. 3 ohm. speaker housed in black crackle metal case to match AR-88 or H.R.O. receivers. Supplied brand new and boxed, new and boxed, 45/- each. P/P 3/6.

R.C.A. PLATE TRANSFORMERS. Primary 200/250 volts 50 cycles. Secondary 2,000/1,500 /0/1,500/2,000 volts 500 milliamps. Supplied brand new and boxed, £6/10/- each.



18 swg, four sided and with reinforced corners. $6 \times 4 \times 2\frac{1}{2} \text{in}$, 3/6; $10 \times 7\frac{1}{2} \times 2\frac{1}{2} \text{in}$. 5/3; $7\frac{1}{2} \times 5\frac{1}{2} \times 2\frac{1}{2} \text{in}$. 4/6; $11\frac{1}{2} \times 7\frac{1}{2} \times 2\frac{1}{2} \text{in}$. 6/9. Post extra.

24 AMP. VARIACTRANSFORMERS. Primary 230 volts. Adjustable secondary from 185 to 250 volts at 24 amps. Can also be used in reverse, £12/10/- each. P/P 10/-.



MUIRHEAD **CELL TESTERS**

Brand new. Incorporates a 6in. scale 3 amp. D.C. meter and variable rheostat for controlling current. Only 32/6 each. P/P 3/6.

POWER UNIT TYPE 234A. Input 200/250 volt. Output 250 volt 150 ma., fully smoothed and 6.3 volt. 5 amp., 19 inch rack mounting chassis, 59/6 each, carriage 7/6.

Phone: GERRARD 8204/9155 Cables: SMITHEX LESQUARE 3-34 LISLE STREET, LONDON, W.C.2

LASKY'S SAVE POUNDS! RADIO

ORDER BY POST IF YOU CANNOT CALL

FAMOUS MAKES HI-FI EOUIPMENT

TERRIFIC **REDUCTIONS!** AT

STEREO AMPLIFIER KIT

Twin 4 watt (or 8 watt monaural), employing two ECL82 and EZ80 rect. valves, double-wound mains transformer, etc. Separate panel with bass, treble and volume controls. Indicator lamp, push button on/off switch, elegant gold/ cream knobs. Kit comprises two Amplifier Units and one Power Unit, all 5in. x 2in. in size. Fully assembled ready to be wired together. Kit is priced without Loudspeaker so that you can choose the type and size you prefer.

LASKY'S PRICE

Kit complete with new Mullard valves, full data, circuit diagram, assembly instructions and suggested lavout.

56/-Post 5/-.

SPECIAL OFFER OF SPEAKERS WITH THIS KIT

Two 5in. for 20/-. Two 6×4 in., 25/-.

Suitable cabinets available to callers. _____

MICROPHONE

BARGAINS The "Diana," High impedance moving coil mike with unique magnetised table

magnetised table
base. Response
30-15,000 c.p.s.
Ideal for tape recorders. List 4 Gns.
Lasky's Price 55/- Post free. CRYSTAL STICK MIKE

Type M.C.39/1, complete with cable. Listed at £5/5/-. 39/6 Lasky's Price Post free

miniature moving coil dynamic microphone, incorporating switch and complete with pocket clip. As used for the "Fi-Cord," 35/-Post 1/6.

SAVILLE

STEREO & MONAURAL

For 200-250 v. A.C. mains. New and fully guaranteed. Few only.



SAVILLE STEREO

Pre-Amplifier and Control Unit. Uses two EF86 and two EC81 valves. Separate controls, bass and treble, balance and switched selector for various inputs. List £15. Lasky's Price 8 Gns.

8 Gns. Post 3/6.



SAVILLE TWENTY

SAVILLE TWENTY

Main Amplifier and Power Unit.
20 watts nominal, 30 watts,
peak from "C" core distributed
load stage. Freq. range: 34 c/s
to 30,000 c/s±1 dB at 20 watts.
Distortion at 1,000 c/s and 20 watts.
Vo.1%. Mains transformer will
sustain 100% overload continuously. Power supplies for Tuner:
300 v. 50 mA. 6.3 v. 2.5 amp.
4 valves: 2 EL34 push-pull, ECC81,
GZ34. List £27.

Lasky's Price £14.19.6

SPECIAL COMBINED OFFERS One Saville Twenty Amplifier and one Saville Pre-Amplifier and Control Unit, if purchased together, 20 Gns.

STEREO

Two Amplifiers and one Pre-Amplifier.

32 Gns. Carr. & Ins. 12/6.

HI - FI SPEAKER SYSTEM

8PECIAL OFFER. Limited quantity only. ELAC Hi-Fi Speaker system comprising 10in. bass unit (woofer), 8×6in. enclosed middle range unit, and 4in. tweeter. LASKY'S PRICE, complete 49/6

TWO MATCHED SETS FOR STEREO £5 post paid. Units available separately:

10in. Bass Unit 27/6. Post 2/6.

8×6 Middle Unit 15/6. Post 1/6.

4in. Tweeter 12/6. Post 1/6.

AVANTIC STEREOPHONIC

For 200-250 v. A.C. mains. New and fully guaranteed. Few only Secure vours



SPA11 Stereo Amplifier and Pre-Amplifier, twin 10 watts output, 3-dimensional monaural reproduction by combining both channels. 3 inputs for each channel. Size: 14\(\frac{1}{2}\) in, wide, 4in. high, 8\(\frac{3}{2}\) in. deep. LIST \(\frac{1}{2}\) 20/9/-. Lasky's Price 19 Gns.

trol Unit. twin channel. Freq. response 40 c/s-15 Kc/s.
LIST £28/10/-.

Lasky's Price £16.19.6

SP21/2 Stereo Pre-Amplifier Con- | PL6/21. 20-watt Monaural Amplifier and combined Control Unit. Frequesponse 40 c/s-15 Kc/s ± 1dB. LIST £29/8/-.

Lasky's Price 19 Gns.

GREAT TAPE DECK

LIMITED NUMBER ONLY

The well-known MOTEK K10 Deck The well-known MOTER R10 Dec with push-button controls, 3 motors, 3-speed $(1\frac{7}{8}, 3\frac{3}{8}, 7\frac{1}{2} \text{ i.p.s.})$, rev. counter. Freq. response better than 40-12,000 c/s. at $7\frac{7}{4}$ i.p.s. 2-tone grey finish. Listed at £22.

LASKY'S PRICE Carr. and Ins. 7/6 SUITABLE CASE AVAILABLE, TO CALLERS 39/6.





COLLARO STUDIO TAPE TRANS-CRIPTOR. 3 motors, 3 speed 17, 32, 7½ i.p.s., takes 7in. spools. Push-button controls. Lasky's Price complete with Tape and Spool £12/19/6.

Carr. & Ins. 12/6.

HIGH FIDELITY TAPE RECORDER HEADS

Leading make, new and unused. Upper or lower track. RECORD/PLAYBACK, high impedance. Double wound and will reproduce up to 12,000 c.p.c. at 7; i.p.s. Azimuth adjustments. Output 5 millivolts at 1 Kc. at 71 i.p.s. ERASE, low impedance. LIST £4 PAIR. LASKY'S PRICE, per pair 29/6 impedance.

Post free.
Please specify upper or lower track.

PLASTIC TAPE SPOOLS

5½in. 2/9 7in. 2/9 5fn. 2/9 7in. Metal Spools, 1/9 each. Post extra.

ALL TYPES OF CHASSIS ARMSTRONG, DULCI, EMPRESS,

A.M./F.M. STEREO from 22 Gns.

SEND FOR LASKY'S FABULOUS HI-FI CATALOGUE

100 large pages, 111×81/in., copiously illustrated. A COMPARATOR-CATALOGUE to enable you to choose from all the latest hi-fi equipment. Price 3/6, post 6d. (Refunded on making your first hi-fi purchase.)

COLLARO TAPE TRANSCRIPTOR Mk. IV, fitted digital counter. List £25. Lasky's Price £16/19/6. Carr. & Ins. 12/6. Tape extra.

TAPE RECORDER AMPLIFIER for use with Collaro Studio Transcriptor. Size 11½ × 5 × 3 in. Uses 3 valves, magic eye, contact cooled metal rectifier. Incorporates mike gram/radio inputs, ext. l.s. jack, superimposing switch. Complete with matching knobs (Gold/Black). Lasky's Price 12 Gns.

Post 3/6.

SPECIAL OFFER OF TAPE

Famous make, P.V.C. base on latest type plastic spools. Brand new, boxed and guaranteed, 1,200ft. on 7in. spool. 20/-

1,800ft. on 7in. spool 1,200ft. on 5%in. spool....... 850ft. on 5%in spool 16/6 SCOTCH PLASTIC TAPE 1,200ft. on 7in. spool

M.S.S. LONG PLAY TAPE

1,800ft. on 7ln. spool 39/6 1,200ft. on 5\(\frac{1}{2}\)in. spool 29/6 850ft. on 5\(\frac{1}{2}\)in. spool 25/6 220ft. on 3\(\frac{1}{2}\)in. spool 7/11 Post: 1 spool 1/6. Orders over 60/- post free.

ALL MAKES OF TAPE. Long Play, Double Play and American "MYLAR."

RADIO FOR COURTEOUS **SERVICE** &

RADIO · TELEVISION · HI-FI · ELECTRONICS · RECORDERS

STEREO ADAPTOR

CONVERTS ANY RADIOGRAM TO GIVE STEREOPHONIC REPRODUCTION

2-valve Amplifier using EF80X and EL84 metal rectifier (full-wave bridge). Mains voltage 195-250, 50/60 c.ps. Ganged volume control and ganged tone control.

CAN ALSO BE USED A SINGLE-END AMPLIFIER.

LASKY'S PRICE complete with printed circuit, circuit diagram, full service data and 2 new valves. Post & Pkg. 3/6.

AMPLIFIER BARGAIN

6-watt, employing 4 valves: EX80 rect., ECC83, feeding two E184 in push-pull. Separate control unit with bass, treble and volume controls. Size of chassis: 4½ x4½ x12in. Complete with 4 new Mullard valves.

LASKY'S PRICE 85/-Post 4/6.

GRAM AMPLIFIER

Uses two valves, ECL82 and EZ80 and separate mains transformer to minimise hum. Incorporates Elac 8×5in. loudspeaker with output transformer mounted. Size of printed circuit 4×3×2½in.

Lasky's Price 59/6 Post 3/6.

MINIATURE POCKET TRANSISTOR RADIOS

Large selection of various well-known makes at money-saving prices. Call and select or write for latest Bargain List.

TRANSISTOR RECORD PLAYER



6 v. operation. For all L.P. and standard records. All components available separately.

AMPLIFIER

300 milliwatts push-pull output, using two OC71 and two OC72 transistors. Fully assembled, 79/6. Knobs 3/6 extra.

LOUDSPEAKER
30 ohms, 7×4in. elliptical, matched to Amplifier, 25/-.

3-SPEED TURNTABLE 6 v., with rubber mat and speed adjustment, complete with t.o. crystal cartridge and two sapphire styli. 79/6.

CARRYING CASE

As illustrated, handsome two-tone, finish. 17in. deep, 14in. wide, 54in. high. Well made and finished. 49/6. Batteries extra.

LASKY'S F.M. TUNER PRINTED CIRCUIT VERSION OF G.E.C. 912 "F.M. PLUS" TUNER FOR HOME CONSTRUCTION

CAN BE BUILT FOR 7 Gns. (including valves)

Post free. Details on request.

DRASTIC STOCKTAKING REDUCTION TO CLEAR!



Few only. "LIGHT"
TAPE RECORDER for
A.C. mains 200/250 v. Brand new
and unused in maker's cartons.
2-speed, 3\frac{3}{2} and 7\frac{1}{2} i.p.s., twin
track, 60 min. playing time at 3\frac{2}{3},
30 min. at 7\frac{1}{2}. Inputs for mike
and tuner. 5in. speaker, smart
duo-tone blue/grey carrying case,
12\frac{1}{2} \times 9\frac{1}{2} \times 7\frac{1}{2} in. Weight approx. 6\frac{1}{2} \times b.

SPECIAL CLEARANCE PRICE

£15.19.6

Carr. & Ins. 15/-.

NOTE: Complete with 5in, spool of tape, empty spool, crystal hand mike and radio jack, absolutely ready for use. WORTH DOUBLE.

LIMITED QUANTITY ONLY.

ANOTHER WONDERFUL TAPE RECORDER OFFER!

type electronic recording indicator.

Superimposing switch, volume and tone controls, 7×4 loudspeaker.

4 watts output. Takes 7in. spools.

In contemporary design carrying case, 9½×16×16in. Brand new, fully assembled, ready for use.

LASKY'S PRICE

COMPLETE WITH MIKE 29

Carr. & Ins. 25/

LIMITED QUANTITY ONLY **NEW AND UNUSED 17" TV CHASSIS**



200-250 v. A.C./D.C. Complete with 13 new Brimar valves, latest Fireball turret tuner covering all channels bands I and III (i.f.33-38 Mc/s.). Ferroxcube line output transformer and wide angle 90° scanning coils, ion trap, latest electrostatic focus. All first quality components. Overall dimensions 8×15½in.

Valve lineup: 3 PCF80, 1 PCC84, 3 B6W7, 1 PCL84, PCL82, PY82, PL81, PY83, EY51.

LASKY'S PRICE £18.19.6 Carr. & Ins. 7/6.

BRAND NEW BRIMAR 17in, C.R. TUBE, C17SM. 3-amp. heater, electrostatic focus. 12 months' guarantee.

LIST 10 gns. Lasky's Price £6/19/6. Carr. & Ins. 12/6.

SPECIAL COMBINED OFFER. CHASSIS & NEW BRIMAR C.R.T. £23.19.6 Carr. & Ins. 19/6.

A few cabinets available to callers.

"LINEAR" AMPLIFIERS

"DIATONIC" 10-14 watts 12 Gns. " CONCHORD " 30 watt 15 Gns. 145 4.5 watt Amplifier £5/19/6 LT45 Tape Deck Amplifier 12 Gns. L50 50 watt Amplifier 19 Gns. L10 10-12 watt with pre-amplifier 15 Gns.

All other types in stock.

L3/3 Stereo Amplifier

TRANSCRIPTION MOTORS

GARRARD 4HF, stereo or mon-aural, complete with plug-in head £18.9.0 Carr. & Ins. 12/6.

GARRARD 301 £22 7 3 GARRARD 301 (Strobe) £23 18 4 GARRARD type A ... £21 7 PHILIPS ... £10 10 0

Also Lenco, Connoisseur, etc.

LASKY'S RADIO

4-SPD. AUTO-CHANGERS



The state of the s				
B.S.R. type UA8	£6	19	6	
B.S.R. UA8, stereo				
B.S.R. UA12, stereo		19		
B.S.R. type ÚA14	£7	19	6	
COLLARO Conquest, v	vire	d	for	
stereo, with monaural p.u.	£6	19	6	
As above, Stereo	£7	19	6	
Post on all above	5/			

					_
	GARR	ARD			
Model 120			£8	8	0
Model 121			£9	9	0
Model 209			£9	19	6
Mdl. 210, S	tereo		£11	11	0
Mdl. 210	with	mona	ural	a	nd
stereo hea	ads		£12	10	0
RC.88			£12	19	6
RC.88 STE	REO		£12	19	6
RC.98			£14	19	6

SINGLE PLAYERS

Auto start and stop. Complete with pick-up and crystal cartridge. GARRARD 4SP £6 19 6 GARRARD TA Mk. II, wired for STEREO, plug-in head £8 9 0 tridge
Post on all above 5/-.

COLLARO JUNIOR 4-speed motor and separate pick-up... B.S.R. TU9, non-auto Turntable and separate pick-up... Post free.

PICK-UP CARTRIDGES
ACOS HGP.59 or HGP.37 turnover, crystal cartridge with L.P. and standard styli. List 39/7.
Lasky's Price 18/- post free.

ACOS 73-1A STEREO. List 52/6. Lasky's Price 29/6 post free.

P.M. SPEAKERS

4in. 5in. 6\frac{1}{2}in. 8in. 10in. 19/6 14/6 16/- 16/6 25/-17/6. ELLIPTICAL:— 19/6 12in. 27/6. 9×6 $10 \times 2\frac{1}{2}$ 10×6 10×7 22/6 25/- 25/- 25/-22/6 14/6 Post extra.

THE 'VANCOUVER' 3-TRANSISTOR POCKET RADIO

Employs 3 transistors plus german-ium diode, on printed circuit size 31 × 4 × 1 in. Tunable over medium and long waves. Built-in Ferrite rod aerial.

CAN BE BUILT FOR 39/6 Post 1/6. Circuit diagram and step-by-step instructions, 1/6 (free with parcel).

MORE NEWS FROM LASKY'S RADIO OVERLEAF FOR

7 Gns.

LASKY'S EVERYTHING FOR HOME CONSTRUCTOR & SERVICEMAN MANY BARGAINS IN 1967 RADIO

MULTI-TEST METERS

All new and guaranteed unused.

C.R. TUBE BARGAINS

NEW AND UNUSED



FERRANTI, 12in. types T12/44 or 9in-type T9/3 4 v. heater.

LASKY'S PRICE 49/6

FERRANTI 17in. type TR17/10, 6.3 v.

LASKY'S PRICE Carr. and Insur. 12/6. £6.19.6

16in. METAL CONE, famous make, type T901/A, 6.3 v., 0.3 amp. heater. 26.9.6 Carr. & Insur. 21/-.

17in. 90 degrees C.R. TUBES

Seconds but in perfect working order and guaranteed 79/6 Carr. and insur. 12/6.

RE-GUNNED C.R. TUBES

GUARANTEED FOR 12 MONTHS

		Carr.
Туре	From	& Ins.
12in. round	£5 10 0	12/6
14in. rect	£5 10 0	12/6
15in. & 16 round	£5 19 6	12/6
17in. rect	£5 19 6	12/6
21in, rect.	. 87 19 B	21/-

CAR RADIO COIL PACK (Superhet, I.F. 465 Kc/s)



As used in many famous makes can As used in many famous makes car radios. A permeability tuned Coil Pack covering medium and long wavebands, with tuned R. F. stage and complete with dial and pointer. Needs no ganged condenser. Its compact construction and small size, $7\frac{1}{2} \times 5 \times 1\frac{1}{2}$ in. enables it to be used in the smallest of car radios.

LASKY'S PRICE With circuit diagram and full data.

49/6 Post 2/6

LASKY'S MIDGET T.R.F. CAN BE BUILT FOR 99/6

For A.C. mains, 200-250 v. Med. and Long wave. Uses 2 double-purpose valves EBF89 and ECL80 contact-cooled rectifier. 5in. P.M. Speaker. Plastic cabinet, 8\frac{1}{2} \times 5 \times 41 in. deep. Circuit diagram, shopping list, 1/6.

RESISTORS. The largest stocks of all types, high stability, wire wound, carbon, vitreous enamel, miniature and submin Millions in stock.



The KAPURA Mdl. U1. MULTI-RANGE TEST METER, incorporating 3in. rectangular meter. Sensitivity: 1,000 ohms per volt A.C. and D.C. Ranges: (A.C. and D.C.) 0-10-50-250-500-1,000 v

D.C. current 0-100-500 m/a. 0-1 m/a. (used at 0-10)

Resistance: 1-2,000 ohms (centre 24 ohms). 100-200,000 ohms (centre 2.4 k.).

Size: 5in. x 3in. x 21in. Weight: 22 ozs.

Fully guaranteed. LASKY'S PRICE 69/6 Complete with test leads. Post & Pkg. 3/6.

AN/20. Famous make pocket size 18-range multi-test meter for amateur or service engineer. 5,000 ohms. per volt A.C. and D.C. with accurate linear scales for the lower A.C. ranges. In black leatherette-covered case, 3½ x 3½ x 1½ in. deep. LIST 9 gns.

LASKY'S PRICE

Post 3/6. Leads 3/6 extra. 99/6



AN/27. Accurate, highly sensitive 27-range Test Meter by famous maker. 5,000 ohms per volt A.C. and D.C. In

black-leatherette-covered wood case, 73 x 91 x 33in. deep, with carrying handle and ample room for small tools as well as leads. An ideal multi-range meter for all general purposes. LIST 15 gns. LASKY'S PRICE £8/19/6

Leads, 7/6 extra.

VERY LIMITED QUANTITY

LABGEAR A.F. POWER METER KIT. Two ranges: 25 millwatts to 1 watt; 1 watt to 10 watts. Accuracy 5% and matched for 3, 15 and 600 ohms. Dimensions: 4½ x 8½ x 3½ in.

COMPLETE KIT with clear stepby-step instructions, circuit, data

59/6 Post 1/6.



LASKY'S CAR RADIO CAN BE BUILT ABSOLUTELY COMPLETE FOR £11/19/6

Small size. Will fit any car.

12 volt operation.

New Hybrid circuit.

Transistor output.

New Type Brimar valves.

No Vibrator 12 volt H.T. & L.T.

T.C.C. Printed Circuit and Condensers.

Tuned R.F. stage.

Medium and long waves.

Permeability tuning.

Tin. × 4in. 4liptical speaker.

Instruction Booklet giving full deliation.

Instruction Booklet giving full deliation.

Cuit diagram and shopping list 2/6 (returned if you order).

SEND FOR LASKY'S COMPONENTS CATALOGUE OVER 100 ILLUSTRATED PAGES, SIZE 8×5½in.

Price 2/-. Post 6d.

Latest 12-page BARGAIN BULLETIN included free.



EDGWARE ROAD, W.2

PADdington 3271/2. Few yards from Praed Street

42 TOTTENHAM COURT ROAD, W.1

Nearest Stn.: Goodge Street. MUSeum 2605 Please address Mail Orders and Enquiries to Lasky's Radio, Dept. W 237 Edgware Road, London, W.2.

Large selection, many by famous makers such as Cyldon, Brayhead, Plessey, Cossor, etc., all I.F.s. New and unused. Let us quote you for the model required. Examples: 33-38 mc/s., 37/6, 6-9 mc/s., 59/6. 9-14 mc/s., 59/6, 14-25 mc/s., 59/6.

TRANSISTORS

P.N.P. Junction types.

AUDIO, suitable for high gain and low freq. amplifiers, and for output stages up to 250 milliwatts. Double spot—yellow and green.

Each 5/-

R.F. suitable for medium and low freq. oscillators, freq. changers and I.F. amplifiers (1.5 to 8 Mc/s.). Double spot—yellow and red Each 7/6

Type T31. Suitable for all audio applications.

Post 6d.
One dozen 35/- post free.

Special prices quoted for large quantities. Enquiries invited.

OC44 15/-; OC45 15/-; OC70 8/6; OC71 8/6; OC78 15/- (Matched Pair 30/-); OC73 14/-; OC16 54/-.

EDISWAN MAZDA TRANSISTORS. The very latest types. XB/102 10/-; XC/101 12/6; XA/101 15/-; XA/102 17/6.

SPECIAL OFFER. Set of 7 Ediswans Transistors: XA/101, XA/102, 2 XB/102, XB/103, 2 matched XC/101. Price 79/6.

CRYSTAL DIODES. General Purpose GEX00, each 1/-. Per doz. 9/-. Ali GEX00, each 1/-, other types in stock.

" GOLTOP " POWER TRANSISTORS

All types in stock. Example:—
Y15/10P. Ideal for output stage of car radio, will give approx. 3 watte operating from 12 v. Each 15/- post free.
Suitable Output Transformer for above, correct ratio, matched to 3 ohms, 9/6.
Post 1/-.
Driver Transformer, 9/6. Post 1/-.

MINIATURE EARPHONES FOR POCKET

TRANSISTOR RADIOS
High quality and remarkably sensitive, giving clear reproduction of music as well as speech. Lightweight and comfortable to wear. Supplied complete with transparent ear-insert 3ft. cord, sub-miniature ear-insert 3tt. cord, sub-minature jack and socket. Fully guaranteed. Mdl. CR.5. Crystal Earpiece, high imp. 12/6 Mdl MR-4. Magnetic Earpiece, low imp. Post free. 10/-

SUB-MIN. COMPONENTS FOR TRANSISTOR RADIOS

As used in the smallest Japanese pocket transistor radios. Coils, Loudspeakers, I.F. transformers, Ganged Condensers, etc., now avail-able from stock at lowest prices. Also in stock, all T.S.L. transistor-ised Miniature Units.

> OPEN ALL DAY SATURDAY

Early Closing Thurs., I p.m.

(Both addresses)



SAMSON'S SURPLUS STORES LTD.

LONDON'S GREATEST DEALERS IN RADIO AND ELECTRONIC EQUIPMENT



All ratings tropical and in perfect condition.

Pri. 240 v. Sec. 6.12 v. 10 amps. 45/-.

Carr. 4/-. No. 2. Pri. 100-240 v. Sec. two separate windings. Tapped 15, 16, 17 v. 4 amps. 37/6.

Carr. 4/-. No. 3. Pri. 200-240 v. Sec. 6.3 v. 15 amps.

No. 4. Pri. 220-240 v. Sec. four separate windings 3 x 5 v. C.T. 4 amps., 4 v. 4 amps. Potted type, 32/6. P.P. 3/6.

No. 5. Pri. 220-240 v. Sec. three separate windings, 6.3 v. 4 amps. C.T., 6.3 v. 4 amps. C.T., 6.3 v. 4 amps., 29/6. P.P. 3/6.

No. 6. Pri. 230 v. Sec. 6.3 v. 5 amps., 6.3 v. I amp. and tapped H.T. winding, 65 v., 130 v., 195 v., 85 mA., 15/-. P.P. 2/6.

No. 7. Pri. 220-240 v. Sec. tapped 9 v. 15 v. 4 amps., 22/6. P.P. 3/6.

Pri. 220-240 v. No. 8. Sec. tapped, 12, 20, 24 v. 2 amps., 22/6. P.P. 3/6.

24 v. 2 amps., 22/6. P.P. 3/6.
No. 9. Pri. 200-240 v. Sec. tapped 48, 56, 60 v. 1 amp., 27/6. P.P. 3/6.
No. 10. Pri. 200-240 v. Sec. tapped 3, 5, 12, 20, 30 v. 2 amps., 25/-. P.P. 3/6.
No. 11. Pri. 230 v. Sec. 10 v. C.T. 10 amps. and 4 v. 7 amps., 32/6. P.P. 3/6.
No. 12. Pri. 200-240 v. Sec. tapped 30, 32, 34, 36 v. 5, amps., 57/6. Carr. 4/-.
No. 13. Pri. 200-240 v. Sec. tapped 10, 17, 18 v. 10 amps., 57/6. Carr. 4/-.

No. 14. Pri. 230 v. 50 v. 2 a., 6.3 v. 5 a., 6.3 v. 2 a., 6.3 v. 1 a., 6.3 v. 0.6 a., 5 v. 3 a., 5 v. 5.6 Potted type, 39/6. Carr. 5/-.

No. 15. Pri. 240 v. Sec. tapped 6 v.-12 v., 20 amps., 69/6. Carr. 4/-. No. 16. Pri. 240 v. Sec. tapped 12 v.-18 v.,

10 amps., 52/6.

No. 17. Pri. 230 v. Sec. 4.2 v. + 4.2 v. 10 amps., 25/-, P.P. 3/6.

No. 18. Pri. 230 v. Sec. 24 v. 30 amps., £8/10/-. Carr. 5/-

No. 19. Pri. 230 v. Sec. 20 v. 20 amps., £4/5/-. Carr. 5/-.

No. 20. Pri. 230 v. Sec. 20 v. 30 amps., £6/15/-.

RMERS. Pri. 230 v. SPECIAL OFFER: PARMEKO L.T. TRANSFORMERS. Prl. 230 v. Sec. 24 v. 2 amps. Tropically rated, completely enclosed in metal cases with fitted fuses and neon indicator. Brand new in maker's cartons. Fraction of cost. 25/-. P.P. 3/6.

SPECIAL OFFER: LATEST A.M. RE-LEASE. Isolation Transformers. Pri. tapped 100, 200, 220, 240 v. Sec. 225 v. 1.1 Amps. Tropically rated. Guaranteed £3/5/-. Carr.

JUST ARRIVED. EXCLUSIVE CHASE OF OF A.M. HEAVY DUTY

(A) Pri. 400-440 v. S.P. Sec. 220 v. or 110 v. 600 watts. £6/10/-. Carr. 7/6. (B) Pri. 230 v. Sec. 55 v. 10 amps. £5/19/6. Carr. 7/6. (C) Pri. 230 v. Sec. 230 v. or 110 v. 600 watts. £5/19/6. Carr. 7/6.

GUNFIRE ELECTRIC TIME SWITCHES A.C. 200-250 v. 20 amp. switch contacts. Make and break once every 24 hours. Complete with mounting bracket, earth strip and instructions. Supplied brand new at a fraction of maker's price. 69/6. P.P. 2/6.



BRITISH TYPES. 30 mfd., 400 v. wkg., 26 mfd., 500 v. wkg., 20 mfd. 500 v. wkg., 15/each. 8 mfd., 1,500 v. wkg., 12/6. 10 mfd., 450 v. wkg., 8/6. 8 mfd. 500 v. wkg. sub-chassis mounting, 8/6. 8 mfd., 250 v. wkg., 5/6. 4 mfd., 1,000 v. wkg., 3/4. 4 mfd., 800 v. wkg., 4/6. 2 mfd., 1,000 v. wkg., 3/9. 0-5 mfd., 2,000 v. wkg., 4/6.15 mfd. 250 v. wkg. A.C., 15/-, P.P. 2/-8 mfd. 1,000 v. wkg. at 7/1 deg. C., 10/6. P.P. 2/-. 4 mfd. 1,500 v. wkg. at 140 deg. F. 10/6. P.P. 2/-.

AMERICAN TYPES. 45 mfd., 200 v. wkg., 10/6. 16 mfd., 400 v. wkg., 8/6. 10 mfd., i,500 v. wkg., 15/6. 10 mfd., 600 v. wkg., 10/6. 8 mfd., 1,500 v. wkg., 12/6. 6 mfd., 330 v. wkg., A.C., 7/6. Please add 2/- postage on all capacitors.

AMERICAN HIGH VOLTAGE CAPACITORS. 2 mfd., 10,000 volts wkg., £8/10/-. Carr. 7/6. 0.25 mfd., 25,000 volts wkg., £6/10/-. Carr. 7/6. Supplied brand new in maker's cartons at a fraction of original price.



Manufactured by Crompton Parkinson MI 50 cycles, supplied new and guaranteed, 32/6. P.P. 3/6.

STURTEVANT A.C. 220-240 v. BLOW-ERS. Cap. start. 0.012 h.p. Complete with fan housing and capacitor. Brand New, £4/17/6. Carr. 7/6.

SANGAMO SYNCHRONOUS MOTORS A.C. 200-250 v. 12in. dia., 7/6. P.P. 1/6.

RECTANGULAR 500 MICROAMMETERS. 5 x 4in. Panel mounting. Scaled 0-250, 59/6. P.P. 2/6.

CROMPTON PARKINSON 4fin. A.C. MI AMMETERS. 0-30 amps. flush mounting, 27/6. P.P. 3/6.

WESTINGHOUSE HEAVY DUTY L.T. SUPPLY UNITS TYPE II5. A.C. input 200–250 volts. D.C. Output 26 amps. input 24 volts (nominal) Output 26 amps. into a 24 volt (nominal) battery. Rating continuous. Max. ambient temp. 35 deg. C. Completely smoothed and stabilised. Built in metal case approx. size 17 x 21 x 19 inches. With fitted fuses. On/ Off switch. Recondi-

tioned as new. £32/10/- ex warehouse. Original maker's price over £100.

SPECIAL PURCHASE!! NIFE ALKALINE BATTERIES

6 VOLT 75 A.H. TYPE LR7

SUITABLE FOR ENGINE STARTING Five 1.2 v. cells crated and connected to give 6 v. Brand new and fully guaranteed. Size of crate 15½in. x 12in. x 6½in. £7/10/-. Carr. 15/-.



Weight 2.1 oz. Motor dimensions Isin. long, Isin. dia. Spindle 0.4in. long, 0.77in. dia. Consumption 0.72 watts off load. 7.68 watts on load. Speed 7,000 r.p.m. Switch. Centre off reverse by switching either side. General specification. These motors have a tremendous specification. Inese motors have a tremengous power-weight ratio, are extremely efficient. Can be used on 6 volts without great loss in power. Precision built in polythene housing. Self lubricating. With sintered bronze bearings. Easily mounted. guaranteed, 15/6, Supplied brand new and P.P. 1/6. Special price for quantities over 50.



DOUBLE READING, MOVING COIL. 0-3 v. and 0-30 v. D.C. Centre zero. Offered at a fraction of maker's price, 12/6. P.P. 2/-. HEAVY DUTY AUTO TRANSFORMERS. Tropically rated at 5 kVA. Tapped 250, 240, 230, 220, 120, 115, 110, 105 volts. Completely enclosed in metal case. Size 23 x 14 x 11in. Weight approx. 2 cwt. Brand new, £15. Exwarehouse.

We have London's largest selection of Auto Transformers from 60 watts to 15 kVA. Available from stock. Let us know your requirements.

AMERICAN HEAVY DUTY AUTO TRANSFORMERS. 7½ kVA, 115-230 v. Completely enclosed, core winding. £12/10/-, ex-warehouse.

BRAND NEW ARON 50 AMP. CHECK METERS. 200-250 volts A.C. single phase, 37/6.

A.C. ELECTRIC CHECK METERS. 200-250 v. 20 amp., 22/6. 10 amp. 19/6, carr. 3/6. Reconditioned and guaranteed. HEAVY DUTY FOOT SWITCHES.

Press to break, size of pedal 4½ x 3½ inches. 17/6. P.P. 3/6.

P.P. 3/6.
S.T.C. F.W. RECTIFIERS. Supplied brand new at a fraction of maker's price.
No. 1. Max. A.C. input 200 v. D.C. output 6 amp. £8/10/-. Carr. 7/6.
No. 2. Max. A.C. input 75 v. D.C. output 18 amps. £7/10/-. Carr. 5/-.
No. 3. Max. A.C. input 80 v. D.C. output 3 amps. £3/5/-. Carr. 5/-.
No. 4. Max. A.C. input 45 v. D.C. output 8 amps., funnel cooled. 59/6. Carr. 4/-.
No. 5. Max. A.C. input 18 v. D.C. output 15 amps. 45/-. Carr. 3/6.

24 v. AIRCRAFT PUMPS AND AIR BLOWERS AVAILABLE FROM STOCK, PUMPS FROM 35/-, BLOW-ERS FROM 17/6.

RECTANGULAR 500 MICROAMMETERS. 5 x 4in. Panel mounting. Scaled 0-250, 59/6. P.P. 2/6.

A.M. HEAVY DUTY CUT-OUTS. Type 7 Completely enclosed in Bakelite case. P.P. 2/-.

SPECIAL OFFER HIGH GRADE PVC SLEEVING, 6 mm. 100 yd. coils, 10/6. P.P. 2/-. 2 mm. 1 gross yd. coils 6/-. P.P. 2/-. 1 mm. 250 yd. coils, 6/-. P.P. 2/-. R.C.A. 1616 VALVES. Brand new and boxed. 3/6 each. P.P. 1/6. Six for 17/6. P.P. 3/6.

AMERICAN PRESSURE ACTUATED SWITCHES. Proof P.S. 1.75., 10/6. P.P. 2/-.

169-171 EDGWARE RD., LONDON, W.2.

Telephone PAD 7851, AMB 5125

AC/DD 2/6 DL96 8/- FAC/HL 5/- DX25 9/- CAC/PL 2/6 E1232 5/6 FAC/PL 2/6 E1232 5/6 FAC/PL 2/6 E1233 25/- FAC/PL 2/6 EAC/PL 4/6 FAC/PL 4/6 FAC/PL 2/6 EAC/PL 4/6 FAC/PL 2/6 FAC/PL 2/	new, indi- lly checked guaranteed FW4 500 6 6 GZ32 9 - H300 5 - H63 3 6 H12K 3 - H123 6 - H123 6 - H123 D8 - H231 D8 - H231 D8 - K8C32 5 - K72 4 - K8C32 5 - K732 8 - K732 8 - K732 8 - K732 8 - K734 6 3 K736 6 3 K744 6 3 K736 6 6 - K724 9 - K724 9 - K724 9 - K724 3 6 MH4 3 7 MS PEN 6 - NS PEN 6 - NS PEN 6 - NS PEN 3 - R15A 3 - NT37 (4033A) 10 - OD3 5 - P2 4 - P2 4 -	PL81	VT25	6ES 5/- 6ES 5/- 6FSG 5/6 6F6G 4/- 6F8G 6/- 6F12 4/6 6F32 6/- 6G6G 3/- 6HA7 4/3 6H6M 2/- 615 3/6 617 7/6 615 3/- 616 4/3 6K6GT 6/6 6K7G 2/3 6K7GT 4/9 6K8G 5/9 6K8G 5/9 6K8G 6/- 6L6G 6/- 6CSG7 6/- 6SC7G 6/- 6SC7G 6/- 6SC7G 6/- 6SG7 6/- 6SG7 6/- 6SH7 4/6 6SF5 8/- 6SH7 4/6 6SF5 8/- 6SH7 4/6	9D2 3/- 10Y 8/6 12A6 5/- 12AH7 7/- 12AT7 5/6 12AU7 6/- 12AT7 5/6 12AU7 6/- 12CB 3/- 12E1 22/6 12H6 2/- 12K8GT 9/- 12J5GT 3/6 12SAT 7/6 12SAT 7/6 12SAT 3/- 12SIT 3/- 12SIT 3/- 12SIT 3/- 12SIT 3/- 12SIT 7/- 12SIT 8/- 12SIT 3/- 1	807BR
AVV3 4/- EF37A 8/- N AZ 8/- EF39 4/3 N BL63 6/- EF50 2/6 N BT145 40/- EF55 3/3 N BT98 40/- EF55 6/- N CY31 11/6 EF70 4/- N D1 3/- EF80 5/6 N D41 3/3 EF80 5/6 N D41 3/3 EF85 6/ N D41 3/3 EF85 6/ N D47 4/3 EF89 7/9 C D77 4/3 EF89 7/9 C D79 13/3 EF92 7/6 P DF70 9/- EL42 9/- P DF70 9/- EL42 9/- P DF70 9/- EL42 9/- P DF70 7/6 EL84 7/6 P DF91 3/3 EL85 10/- P DF91 3/3 EL85 10/- P DF96 8/- EL91 7/6 P DF96 8/- EL91 7/6 P DH76 4/9 ESU208 8/- P DH76 4/9 ESU208 8/- P DL72 7/6 EY86 8/- P DL71 8/- EY91 3/6 P	MHL4 3/9 ML4 4/- ML6 6/- ML4 4/- ML6 6/- MST-12 5/3 MS/PEN 6/- N34 8/- NR15A 3/- NR15A 3/- NR15A 3/- NR15A 3/- P2 4/- P2 4/- P61 2/3 PCC85 8/- PCC85 8/- PCC86 7/- PCF82 8/- PCF82 8/- PEN46 5/- PEN46 5/- PEN465 6/6 PEN220A 3/- PENDD/1360 9/6 PG7/5 15/- PENDD/1360 9/6 PG7/5 15/- PEJ36 AND MANY OTHER	SP210 4/- STV280/40 12/- SU2150A 4/9 T41 7/- TH41 9/- VP22 11/- TP25 15/- TT11 3/- U17 5/- U18 6/6 U27 8/- U52 5/- U141 7/- U185 7/- U185 7/- U19 5/6 V2D33B 8/- V226 5/- V226 5/- V248A 4/- VP23 3/6 VR150/30 7/3 VR105/30 7/3 VS110 4/- SINSTOCK includin	3E29 (829B) 60/- 3Q5GT 9/- 3V4 7/3 4A1 4/6 4D1 2/6 5U4G 5/- 5Y3GT 6/- 5Z3 8/6 5Z4G 8/- 6A6 5/- 6AB7 4/- 6AC7 3/- 6AG5 3/6 6AG7 6/- 6AJ7 4/3 6AK6 7/6 6AK7 8/- 6AK6 7/6 6AK7 8/- 6AM6 6/3 6AK6 5/- 6AM6 6/3 6AK6 5/- 6BBG 5/6 6BBG 2/6 6C5 6/- 6C5 6/- 6C6 4/3	6R7G 6/- 6R7GT 8/- 6R7GT 8/- 6SC7G 5/- 6SC7GT 6/- 6SG7 5/- 6SH7 4/6 6SJ7 6/9 6SF5 8/- 6SJ7G 5/9 6SK7 5/3 6SL7GT 6/6 6SL7GT 6/7 6SL7G	35Z4GT 7/- 39/44 6/- 53A 3/- 58 6/- 59 6/- 71A 4/6 75 8/- 77 6/- 78 7/- 80 6/3	Tubes: 3BPI

BRAND NEW ORIGINAL SPARE PARTS FOR AR88 RECEIVERS.

Please write your requirements.

MOVING COIL ROUND HAND MICRO-PHONE No. 13. 2½in, diam, with press switch. 12/6. P. & P. 1/-.

MARCONI SIGNAL GENERATOR. T/F 144G, 85 Kc/s—25 Mc/s. Made up to new standards, £70. Delivered free.

VARIOMETERS for W/S No. 19. Fully tested and working 12/6. P. & P. 2/6.

Terranti Transformers. Oil cooled. 20/19.5 KVA. 3 phase 50 cycles. Pri. 360-380-400-420-440 volts. Sec. 2700-2900-3100-3300-3500 volts. 2.1 amps. Voltage regulation by simple switch. Pri. and sec. Weight 1,150 lb. Price £125. Carr. at cost.

FILAMENT TRANSFORMERS. Primary 0-190-210-230-250 v., 50 c/s. Sec. I. 2.5 v. CT at 10 amps. 2. 2.5 v. CT at 10 amps. 3. 10.5 v. CT at 11 amps., 4,000 v. insulation. Price £2/19/~. P. & P. 5/~. Primary 0-190-210-230-250 v. 50 c/s. Sec. I. 10 v. CT at 4.5 amps. 2. 10 v. CT at 4.5 amps., 4,000 v. insulation, £1/16/~. P. & P. 5/~. Primary 230 v. 50/60 c/s. 67 v/amps. Sec. I. 6.3 v. I-6 amps. 2. 6.3 v. CT 3 amps., £1/12/~. P. & P. 5/~.

LOW RESISTANCE HEADPHONES. Brand new, balanced armature, DLR, 7/6. P. & P. I/-.

TELEPHONE HANDSET. Standard G.P.O type new, 12/-, P. & P. 1/6.

B.C. 659 TRANSMITTER/RECEIVER, frequency range 27-38.9 mc/s. crystal controlled two preset channels. Together with power unit for 6, 12 or 24 v. D.C. good condition, £5/10/-. Carr. 15/-.

TRANS-RECEIVER No. 22. 2 megocycles to 8 Mc/s. Built almost exactly as Number 19. Set much more economical in battery consumption. Complete in fully working condition with power pack for 12 volts, head-gear and microphone, assembly key. 29/19/6. Carriage 15/.

NEW PRODUCT OF TAYLOR

Model 127A Pocket size meter. Sensitivity 20,000 o.p.v. D.C. 1,000 o.p.v. A.C.

20 ranges. D.C. current 50μA to 1 amp. D.C. volts 0.3 v.-1,000 v. (25 kV. by

A.C. volts 10 v.-1,000 v.

3 resistance ranges from 0-20 megohms (self contained). Metre 40μA 3½in. arc. Accuracy D.C. 3%

A.C. 4% ohms 5%. Dimensions 5½ x 3½ x 1½in. Weight 14 oz. Price £10 complete with instruction manual. test prods and clips. Leather case £1/12/- extra.

(3)

Ĉ

OUTPUT TRANSFORMER, in screening can giving 9 different ratios 10:1 up to 120:1 for battery receivers or any high resistance pentodes used as output valves, 6/6. P. 8. P. 1/6. DRIVER TRANSFORMERS. Primary 500 ohms imp. Sec. to match two 805 in push-pull £1/7/6. P. & P. 5/-.

P. C. RADIO LTD. 170, GOLDHAWK RD., W.12 SHEpherds Bush 4946 TRANSFORMERS. Relay supply Primary 230 v. Sec. 0-27/29/31 v. at 0.5 amp., 15/-. P. & P. 5/-.

COMPLETE SET OF STRONG AERIAL RODS (American). Screw-in type MP49, 50, 51, 52, 53, total length 15ft. 10ft. top diameter 0.615in., bottom diameter 0.185in., together with matched aerial base. MP37 with ceramic insulator, ideal for car or roof insulation £2/10/-. Post free.

SCR 522 RECEIVERS (BC624), 100-156 Mc/s., including all valves, 25/-. P. & P. 5/-.

H.T. CHOKES made by Bendix Radio (U.S.A.) 3 henrys .600A D.C. 25 ohms D.C. resistance 18 volts R.M.S. 60 cycle test £1/12/6. P. & P. 6/-.

Ditto 10 henrys 250 Amps. D.C. 90 ohms D.C. resistance 1500 R.M S. 60 cycle test 16/6. P. & P.

THROAT MICROPHONES T30 U.S.A. 3/6.

VIBRATOR UNIT. 12 v./160 v. 35 mAmps. Exceedingly well filtered and smoothed, excellent for car radios. New, including one 6X5G valve and vibrator. 17/6. P. & P. 5/-. CARBON INSET MICROPHONE, G.P.O. type 2/6. P. & P. 1/-.

TCS RECEIVERS made by Collins of U.S.A., in fully guaranteed working condition. 1.5-12 Mc/s. line-up; 12S7 (1), 12SQ7 (1), 12SK7 (2), 12SK7 (3), power requirements 12 volt L.T., 225 volts H.T. £11/10/-, carriage 12/6.

SPECIAL BUILT POWER PACK for the above. 230 volt A.C. mains, including 6X5gt valve. £3/10/-. Carriage 5/-.

MARCONI CR-100 COMMUNICATIONS RECEIVER. 60 Kc/s—30Mc/s, very good condition £25. Carriage £1/10/0.

PERSONAL CALLERS WELCOME

RCA AR88D RECEIVERS

One of the most renowned American Communications Receivers ever manufactured. Widely used by all the Armed Services to maintain World-wide Communications and Monitoring Posts under all conditions. Employs 14 valves, and has 6 switched overlapping wave bands for complete coverage. Refinements include Mechanical Band Spread with Logging Scale, Automatic or Manual Volume Control. Automatic or Manual Noise Limiter, BFO with pitch control, RF and AF Gain Controls, Variable HF Tone Control, Variable Selectivity with Crystal Filter, Aerial Trimmer, Choice of Headphones or Speaker. Has internal mains power pack for nominal 115-230 volts A.C. In Black Crackled Case size 19 jin. W. x 11 in. H. x 19 jin. D. Thoroughly reconditioned, immaculate in appearance, and in perfect working order. Covers 500 kg/s-32 Mc/s, price (add carriage 30/- and 50/- deposit on returnable transit case).

R1155 RECEIVERS

The famous Bomber Command Receiver known the world over to be supreme in its class. Covers 5 wave ranges: 18.5-7.5 Mc/s. 7.5-3.0 Mc/s. 1,500-600 kc/s., 500-200 kc/s., 200-75 kc/s. and is easily and simply adapted for normal mains use, full details being supplied. All sets thoroughly tested and in perfect working order before despatch, and on demonstration to callers. Fitted with latest type Super Slow Motion tuning assembly. Have had some use, but are in excellent condition. ONLY £9/19/6.

A.C. MAINS POWER PACK OUTPUT STAGE in black metal case to match receiver, enabling it to be operated immediately, by just plugging in, without any modification. Fitted with 8in. P.M. speaker £6/10/-. DEDUCT 10/- IF PURCHASING RECEIVER AND POWER PACK TOGETHER.
Send S.A.E. for illustrated leafet, or 1/3 for 14-page booklet which gives technical information, circuits, etc., and is supplied tree with each receiver. Add carriage 10/6 for Receiver, 5/- for Power Unit.

POWER UNITS TYPE 234



Primary 200/250 v. 50 cycles. Outputs of 250 v. 100 mA., and 6.3 v. 4 amps. Fitted double suioothing. For normal rate mounting (or bench use) having grey front panel size libin. x 7h. ONLY 59/8 (carriage, etc., 7/6). Or fitted with 24m. A.C. volts output meter, 79/6 (plus carr. as above).

CARRYING CASES, solid leather. SLIGHTLY USED. Internal dimensions 8½in, H. × 8½in, W. × 4½in, D. Fitted lock and key, and shoulder strap. Ideal for Test Instrument, Camera and soccessories, etc. ONLY 25/-

BC 342 RECEIVERS. A few only of these famous American sets covering 1.15-18.0 Mc/s. in six bands. Internal 115 v. A.C. Mains pack. A super receiver in first-class condition and perfect working order. ONLY £25 (carriage 15)-).

HRO MAINS POWER UNITS. A.Q. Input 115/230 volts, Output D.C. (fully smoothed) 230 volts 75 mA., and 6.3 volts 3.5 amps. Complete in black crackled case ONLY 59/6.

12-WAY SCREENED CABLE. In 10ft. lengths, fitted with plugs. originally made for No. 19 Wireless Sct. UNUSED. ONLY 15/- per lead.

P.M. SPEAKERS. 3in. 19/6, 6in. 17/6, 8ir. 21/-. 12in. 29/6.

SPRAGUE CONDENSERS. Metal cased wire ends. New, .01 mfd, 1,000 v. and .1 mfd., 500 v. 7/8 per dozen. Special quotes for quantities.

HETERODYNE FREQUENCY METERS TYPE LMI4



Frequency range 125-20,000 kc/s. in 2 bands. This is the United States Navy Model of the well-known BC.221 Frequency Meter, but has many additional features which increase its usefulness. Voltage stabilisation ctruits and Crystal control ensure extreme accuracy and in addition it is fitted with an Internal Modulation switch to allow use as a Signal Generator. Size only 8½m. x 8½m. x 6½m. Full information on request.

UNIVERSAL VOLT-OHM-MILLIAMETER

Reads A.C. and D.C. Volts up to 1,000 in 5 ranges at 1,000 o.p.v., D.C. Current (3 ranges) to 500 mA. Resistance readings Resistance readings to 200 Kohms in 2 ranges. Basic movement sensitivity. 300µA Easily senstivity. Easily read open scale. Dimensions 5½in. x 3½in. Beautifully made, and fully guaranteed. Complete with leads, prods and internal battery. ONLY 59/6



DOUBLE BEAM OSCILLOSCOPE TUBES

Type CV 1596 equivalent to Cossor O9D as used in oscilloscopes by Cossor (339 series). Hartley and Erskine (13 series). Listed at £12/10/-.

Our price £2/19/6 (carriage 5/6)

Brand new in makers' crates

W II9IA WAVEMETER

Crystal controlled heterodyne frequency meter covering 100 ko/s to 20 Me/s. in 8 switched bands and is virtually the British BC21. Power requirements 2 v. LT. and 40-60 voits H.T. Complete with Calibration Book. Crystal, Operating Valves and full set of sparce. BRAND NEW IN GRIGINAL TRANSIT CASES. ONLY 29/19/6 (carriage 15/4).

METEDS

	F.S.D.	SI	ZE A	ND	TYPE	PRICE
50 50 100 1 1 1 1 200 20 40 5	microamps microamps microamps microamps miliamp milliamp milliamp milliamp milliamp milliamp amps amps amps amps	D.C. D.C. D.C. D.C. D.C. D.C. D.C. D.C.	21 in. 21 in. 21 in. 21 in. 21 in. 21 in. 21 in. 21 in. 21 in. 21 in.	Proj. Flush	circular circular circular circular circular circular circular circular circular circular circular circular circular circular	59/8 59/8 80/- 39/6 22/6 30/- 25/- 50/- 12/8 7/8 12/8 25/-
500	volts	A.C.	2jin.	Plusb	circular	25/-

HIGH FREQUENCY A.C. VOLTMETER

A First Grade Moving Iron Instrument with 6in. Mirror Scale, reading up to 150 voite A.C. at 400 and 1,200-2,400 cycles. In substantial Oak case with removable lide overall removable removable Ild, overall



POWER UNIT TYPE 3. Primary 200/250 volts A.C. 50 cycles. Outputs of 250 voits 100 mA., and 6.3 volts 4 amps. Fitted double smoothing and 2 meters to read H.T. current and voltage. For normal rack mounting (or bench use) baving grey front panel. Size 19in. x 7in. BEAND NEW. ONLY 79/8 (carriage 7/6).


INTERCOM TELEPHONE SET, Two pairs of Brand New Headphones connected to Breast Microphones, with leads, etc., in fitted carryins cases. Rupplied with 41-volt battery, 10 yards twin flex, and full instructions for connecting to make super intercom. ONLY 27/6. (Post 3/6). Extra flex 3d, per yard.

10,000 OHMS PER VOLT TESTMETER This latest Caby model is a bandy pocket sized tester 5\frac{3}{2} \times 3\frac{3}{2} \times 2\frac{1}{2} \times 1.000 \text{ ohms per volt, up to 10,000 v. A.C. and D.C. at 4,000 o.p.v. Resistance to 20 megs. D.C. current to 250 milliamps and also Declbeis. Complete with Test Leads, Batteries and Instruction Book. ONLY \(\pm 28/10/-\).

12 VOLTS AMERICAN DYNAMOTOR, Delivers 220 volts at 100 mills. Size 5½ x 3½m. diameter. Ideal for running Radio and Electric Shaver etc.. from car battery. ONLY 32/6.

MARCONI SIGNAL GENERATOR TF 1446/7. Coverage 85 kc/s.-2.5 Mc/s. and 8 Mc/s.- 70 "tc/s. Complete, and in AS NEW CONDITION, ONLY £95.

AMPLIFIER N24



Utilises 4 valves 1 each 524G, 6V6G, 6J7G, 6J5G and high quality components such as "C" Core Transformers and Block new 1800 to the control of the control o

Cash with order please, and print name and address clearly PLEASE ADD POSTAGE OR CARRIAGE COSTS ON ALL ITEMS

HARRIS ELECTRONIC (LONDON) LTD.

Radio Corner, 138 Gray's Inn Road, London, W.C.1. Phone: TERMINUS 7937

Open until I p.m. Saturdays.

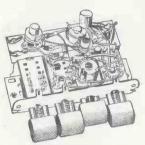
We are 2 mins, from High Holborn (Chancery Lane Station) and 5 mins, by bus from King's Cross.

MEDIUM LONG AND

SEVEN TRANSISTOR SUPERHET

★ PRE-BUILT UNITS ★

THE NEW EASY WAY TO BUILD A RADIO-



Press Button Short, Medium and Long Wave Coil Pack (illus-trated), OC170 OSC/ Mixer staged. Printed Circuit. Pre-aligned and tested. P.P. 1/6.

Printed Circuit IF Strip, 2-OC169, Pre-aligned and Tested. 92/6. P.P. 1/6.

One watt 4-Transistor Hi-Fi Amplifier. Printed Clrcuit. 2-0C71, 2-0C74 Transistors. 92/6. P.P. 1/6.

Bin. Ferrite aerial with coils, 12/6. 176pF-176pF Tuner for above, 9/6. 7 x 4in. 3 ohm Speaker, 20/-.

6-TRANSISTOR RADIO

Size 3 x 2\frac{1}{4} x \frac{7}{6} in.

THE WORLD'S SMALLEST RADIO

FITS INTO VEST POCKET OR PURSE

Complete with Batteries, Leather Case, Earphone, in Presentation Box.

All your favourite stations, in-

cluding Luxembourg.

Superhet Circuit with Push-Pull

output on 2in. speaker.

540 to 1600 kc/s coverage.

BUILT AND READY TO USE



CASH OR C.O.D.

9.72 Mc/s IF STRIP

2-EF92 Valves

● 1-EB91 Valve

32/6 P.P.

BRAND NEW WITH DIAGRAM





"STEREO

STEREO RECORD PLAYER **AMPLIFIER**

New high-gain circuit with full tone, balance and volume controls. Can be used with all types of records as well as

stereo.

2 WATTS PEAK PER CH
ECC83; 2-ECL82 VALVES
MAINS 110/250V A.C.

Complete with speaker sockets, calibrated dials, etc. BUILT and TESTED £5.7.6 P.P. 2/-

** COLLARO 4-SPEED STEREO
AUTO-CHANGER, ideal for use
with above amplifier, £7/10/-, P.P. 3/6.
** 9 x 6in. large magnet Elac speaker,
for use with STEREO 3-D, 37/- pair.
P.P. 1/6.

PRACTICAL TRANSISTOR CIRCUITS

No 2.

GADGETS AMPLIFIERS TRANSMITTERS All transistor

RECEIVERS TEST UNITS

contains 40 Easy Build Transistor Circuits for the home constructor with diagrams and prices.

3'6

931A (27M1) (CV 2696)

PHOTO MULTIPLIER

Brand new, original cartons.

P.P. I/-. 60/- Base 2/-

Special purpose 931A-CV337 Also:

Base 80/each

DECCA AMPLIFIER

As supplied in the well-known Deccamatic III. Uses ECL82 Deccamatic III. Uses ECL82 valves, full range tone and volume controls. Size 8½ x 3½ x 3in. P.P. 2/6.

IDEAL FOR PORTABLE RECORD
 PLAYER

8 x 6in. CELESTION SPEAKER for use with above. 25/-, P.P. I/-.

OUARTZ CRYSTALS

TRANSMITTING RADIO CONTROL OSCILLATORS.

Free List on Request ALL TYPES FOR



STANDARD AND MINIATURE COMPONENTS We stock the largest range of components in the country for the home constructor.



in Stock

FREE LIST AND DATA



EACH SEND FOR NEW FREE LIST

WITH DATA AND USES
FULLY GUARANTEED
We can Supply a Transistor for Every Need!

VALVES

TRANSMITTING RADIO AND TV VALVES. TUBES AND INDUSTRIAL TYPES

NEW FREE LIST ON REQUEST.

SPECIAL OFFER 6 EDISWAN TRANSISTORS

AND TWO DIODES

-XA102
-XA101 ONLY

1—XB103 2—XC101

57/6

and 2 Diodes PER SET

SPECIAL OFFER 6 MULLARD TRANSISTORS

1-0C44 2-0C45 ONL 1-0C71 2-0C72 **60**/ ONLY

1-OA81

60/-PER SET

O SPECIAL OFFER O 6 MULLARD TRANSISTORS
AND DIODE

2—OC45 1—OC81D 2-OC81 and

-OA81

62/6PER SET

MATCHED SETS FOR HIGH SENSITIVITY

SPECIAL OFFER I WATT MULLARD

I-OC71 I-OC8ID 2-OCSI

ONLY 49/6 PER SET

★ A SMALL SELECTION FROM OUR RANGE OF EASY TO BUILD TRANSISTOR UNITS - DIAGRAMS 6d. EACH POST FREE -

HEARING AID
THREE TRANSISTOR,
TRANSFORMER
Coupled high gain circuit. Size 3 x 2 x \$\frac{1}{2}\text{ln.},
including mic. and battery
All parts with carphone. 79/G. P.P. 1/-,

BF, IF and AUDIO TRACER Handy test unit. Ideal for servicing all types of radios, etc. Includes min. nearphone, two transistors. Size 3×2× †m. All parts. 45/-. P.P. 1/-.

2-WATT OUTPUT AMPLIFIER Single transformer coupled power translator. Ideal for added output when using your portable in the car. Works from 12 to 14 volt supply, All parts. 49/6. P.P. 2/-,

RADIO CONTROL RECEIVER FOUR transistor transformer, coupled single channel. Size 3 x 2 x lin. Weight 2 oz. Operates actuator, etc., direct. Range approx. 1 mile. All parts (less battery). 89/6. P.P. 1/6.

250mW OUTPUT AMPLIFIER
Two translator push pull output stage.
For use with Ranger-3 or similar. Includes Elao 3ln. speaker.
All parts with battery. 59/6. P.P. 1/6.

3-12 MC/S CRYSTAL MARKER.
Clystal controlled oscillator. Uses
fundamental crystals of FT243, 10X,
R76, etc. NIO, etc.
April parts (less crystal). 20/-. P.P. I/-,
Crystals from 5/-. See separate list.
Ideal for frequency check or BFO. NEW LIGHT OPERATED SWITCH With two transistors and light sensitive cell. Operates from 12 to 18 voits. Includes relay. Size 3 × 2 × lin. All parts. 29/8. P.P. IJ.- Ideal for car lights or alarm.

RF AND IF SIGNAL GENERATOR For alignment of all receivers. Output 450 to 465 ke/s. Steps up to 4 Me/s. Size 3×2×1in. All parts 22/8. P.P.1/-.

AUDIO TEST GENERATOR
New design giving pure sine wave.
Approx. 1 kc/s.
Ideal for bridges, modulator or amplifier P.P. 1/-

All parts. 24/-.

TELEPHONE PICK-UP AMPLIFIER Ideal for the busy office. No more bolding or and wasting time. Four transistor push-pull circuit; 5in. speaker, Attractive cabinet. All purts with battery and telephone coll. 92/6. P.P. 21-.

BUILT AND TESTED P.P. 2/-.

LOW IMPEDANCE PRE-AMP For coupling a low impedance nic. or P.U. to a valve amplifier. Works from 150 to 250 volts D.C. taken from amplifier, HIGH GAIN, NO HUM.

All parts 12/6. P.P. 1/-.

ALL PARTS IN STOCK FOR "WEYRAD" 6-TRANSISTOR SUPERHET • FREE LIST ON REQUEST.

5 HARROW ROAD, EDGWARE ROAD, PADDINGTON, LONDON, W.2 Opposite Edgware Road Tube Station. PADdington 1008/9. OPEN MONDAY to SAT. 9-6. THURS, 1 o'clock

COMPLETE ILLUSTRATED LEAFLET OF ALL HOME CONSTRUCTION UNITS FREE ON REQUEST.

The "CONTESSA" NEW 6-TRANSISTOR COMBINED PORTABLE/CAR RADIO

SPECIFICATION

425mW Push-Pull Output
6 "Top Grade" Ediswan Transistors
New Type Printed Circuit
with all Components Marked
Full Medium and Long Wave Tuning
High "Q" Internal Ferrite Aerial
Car Radio Adaptation and AVC

Slow Motion Fingertip Tuning
"Hi-Fi" Quality Speaker
Size 10 x 7\{ x 3\frac{1}{2}\text{in.} Weight 4\frac{1}{2}\text{lb.} All components available separately

ALL THE CONTINENTAL AND LOCAL STATIONS AT YOUR FINGERTIPS

Call for Demonstration



EQUALLY SENSITIVE ON MEDIUM

AND LONG WAVE BANDS

STEP BY STEP FULLY ILLUSTRATED INSTRUCTIONS

* ALL COMPONENTS GUARANTEED AFTER SALES SERVICE

> Total Cost of all Components £11.10.0 P.P. 3/6

including Cabinet, Battery, Transistors, Car Radio, AVC and all necessary items.

NO TECHNICAL KNOWLEDGE REQUIRED ★ NO TECHNICAL KNOWLEDGE RE ★ WORTH DOUBLE WHEN BUILT ★ EXCELLENT RESULTS ANYWHERE

DESCRIPTIVE LEAFLET FREE ON REQUEST

RANGER-3

PERSONAL * POCKET RADIO

FULL TUNING OF MEDIUM WAVEBAND AND AMATEUR TOP BAND (120 metres to 500 metres)

• LUXEMBOURG GUARANTEED



NO EXTERNAL

AERIAL OR EARTH AFTER SALES SERVICE Full Instructions and Prices FREE On Request.
Continental as well as local stations—GUARANTEED!

Personal Earphone, Battery Transistors, etc. 79/6 P.P. All parts sold separately and guaranteed.

TOTAL COST with

Full Station Separation Calibrated Dial Fingertip Control 6 Months' Battery Life Fitted Volume Control 3:High Gain Transistors Size 4½ x 3 x 1¼in.

THE 6-TRANSISTOR 66 POCKET SUPERHET

Full Medium and Long Wave Tuning

* Printed circuit with all

components marked * 6 MATCHED MULLARD TRANSISTORS

* Built-in Ferrite Aerial

* I50mW Output Push-Pull

* Quality 24in Speaker

★ Size 5½ x 3 x 1¾in.


All Parts Sold Separately

Easy Construction

LTD.

Excellent Performance

FREE LEAFLET WITH PRICES ON REQUEST



TOTAL COST OF all NECESSARY ITEMS £9.19.6 No extras to buy



ADDRESS

HENRY'S RADIO

ACKNOWLEDGED THE SPECIALISTS

★ TRANSISTORS ★ QUARTZ CRYSTALS ★ VALVES & TUBES TRANSISTORS

* MINIATURE & STANDARD COMPONENTS



Please quote Dept. M.O.W.W.

36 WINCANTON RD., HAROLD HILL, ROMFORD

TELEPHONE SETS

Ex-Army, TYPE "F." Ideal Phone Ex-Army. TYPE "F." Ideal Phone system between 2 points. Efficient up to 5 miles. For use in Factory, Building Sites, Timber Yards and Offices. Housed in portable carrying case, and complete with Ringer and 100ft. twin twisted telephone wire. As new. Tested and guaranteed.

OUR PRICE ONLY £5.19.6 per pair.



MICROPHONE Carbon hand type (as illus.) with pressel switch and lead Brand New 6/- ea. Type with switch and lead, Brand New 7/6 each.

HEADPHONES, LOW RESISTANCE Sound power type DLR5, complete with low level dynamic throat microphone. Suitable for crystal sets etc. Brand new and cartoned. 8/6 pair.

BLOWER MOTOR. Made by Hoover. 80 volt D.C. Will operate on 240 volt A.C. with 8 mfd. condsr. in series. New and cartoned 17/6 ea.

HYSTERESIS MOTORS. By Smith's Aircraft Instruments. Type: HM2/I/D. Drag Cup. 2 volt 400 cycles, 40/- each. New. Type HM/14/I. 115 volt 400 cycles, 50/- each. New. Type: HM/12/10. 115 volt 400 cycles. 50/- each.

New.

8 FOOT WHIP AERIALS. Supplied in 2 sections. No. I and 2. ZA/26800 and 26286. Each section collapsible down to lft., with retaining wire through each section. Ideal also Radio Control, fishing rod or pennant mast. 7/6 complete.



ROTARY TRANSFORMERS TYPE HT.31. Input: II.5 volt. Output: 250 volt at I20 mA. Type HT.32. Input: HT.32. Input: 490 volt at 65 mA. HT.31. Ex-Units but tested, 35/- ea. HT.32. New, in cartons, 20/- ea.

12-VOLT VIBRATORS: 4-pin non-synchronous. Manufactured by Mallory. New in original Cartons of 20. Sorry no smaller quantity supplied. 21/- per 20.



MINIATURE DYNAMIC SPEAKERS
A must for all build-it-yourself hams, As supplied with
all current transistor kits.

Can also be adapted for home phones or inter. com.
2in. diameter, resistance 70
ohms. ONLY 5/- each. New and unused.

PLESSEY E.H.T. CONCENTRIC CONNECTORS

Types available. Plugs: CZ 64662/64658/64646. Sockets: CZ 64659/64661. New and ununused. For Radar Stations, TV Linkups and Atomic research appli-cations.

8/6 pair or 5/- each

HEADPHONE AND MICROPHONE ASSEMBLY. No. I Moving coil, As used on W.S. No. 19. New and packed. 21/- complete assembly

MINIATURE MODEL MOTOR

Re-(Not Ex-Govt.). Removed from Transistor Tape Recorders and in 12 volts. Dual spindle,

Only

fully reversible, pro-tected bearings, Approx. 3/4,000 r.p.m. Size: 2\frac{1}{2}\text{in, long x lin. wide. Spindle: \frac{1}{2}\text{in, x \frac{1}{2}\text{in,}}

BENDIX DYNAMOTORS. New and packed. Input 28 volts D.C. 16 amps. Output 230 volts. 100 mA. Type D.A.I.A. 12/6 each.

TERMS: C.W.O. or 7 days approved accounts. All our goods are guaranteed new or in working order. Money refunded in full if not absolutely satisfied. Orders despatched same day. No postal or packing charges.

(C.O.D. 1/9 extra. Carriage extra Ireland and countries outside U.K.)

Fibre Glass

now available

Console

NE RADIO

TOTTENHAM COURT RD., LONDON, W.1

MUSeum 5929/0095 ALSO AT: 162 HOLLOWAY ROAD, LONDON, N.7

NORth 6295/6/7
99 CHEAPSIDE, E.C.2 MON 6860
All post orders and correspondence to 162 HOLLOWAY RD., LONDON, N.7

Open: Tottenham Court Rd., and Cheapside: 9 a.m. to 6 p.m. Mon. to Fri., Sat. I p.m. Holloway Road: 9 a.m. to 6 p.m. daily. Thurs. I 9 a.m. to 6 p.m. daily. p.m., Sat. 5.30 p.m.

If not stated, please add postage on orders under £1. Cash with order or C.O.D. (charges extra).

Our advantageous H.P. and Credit Sale Terms are available on any single item over £5. Your enquiries invited. Please print your name and address!!

CLYNE RADIO **ELECTRONIC** ORGAN

Readers will no doubt be pleased to know that our working model of this amazing organ for home construction, may be heard construction, may be heard and seen at our Hi-Fi Showroom in Tottenham Court Road, W.I. For the benefit of constructors all components, key-boards, chokes, etc., are available ready made. Full constructional details are available in book form

at 15/- plus 1/6 p. and p. We shall be happy to forward a complete price list on receipt of stamp. Please address all organ enquiries for the attention of Mr. L. Roche.

(37)



Our very popular three-valve plus rectifier mains T.R.F. receiver is now available with a new De Luxe cabinet with polished Walnut finish and Cream trimming (as illustrated). Brief Spec.: Valve line-up 6K7, 6J7, 6V6 and contact cooled rectifier. Ready drilled chassis, good quality 5in. loudspeaker, Special Denco Coils Covers Medium and Long Wavebands. Overall dimensions: 12in. x 6in. x 5in. high A.C. 200/250 v. Simple construction with guaranteed results. Easy to follow practical and theoretical diagrams supplied. All necessary components, down to the last nut

cal diagrams supplied. All necessary components, down to the last nut and bolt, are offered at a SPECIAL INCLUSIVE PRICE OF £5/10/-, plus 5/- p. 8 p. Instruction book available separately 1/6, post free. Also available with plastic cabinet in IVORY or BROWN if preferred at ONLY £5/5/-, plus p. & p.

NEW LOOK ECONOMY FOUR

RADIO JACK

Covers local medium wave stations variably tuned. Compact self contained unit requiring only connection to aerial (no power supplies redd.) for 1st class reception when used in conjunction with your tape recorder or high gain amplifier. All necessary parts available at a special inclusive price of only 19/6. P. & P. 1/6.
RECORD PLAYERS

RECORD PLAYERS
Full range at usual competitive
prices. Interesting H.P. facilities
E.M.I. 4-SPEED STEREO/MONAURAL SINGLE RECORD
UNIT. Complete with Stereo Head
and Sapphire Styli. Brand New and
Fully Guaranteed. ONLY £6/19/6 plus 3/6 P. & P. LATEST GARRARD MODEL

210. Four-speed manual or automatic. 10in. and 12in. records of

matic. 10in. and 12in. records of same speed can be mixed in any order, wired for stereo, attractive white colour scheme. Price 10½ gns. plus 3/6 P. & P.

LATEST B.S.R. UAI4. 4-speed. Attractive appearance. Wired for stereo. Fully guaranteed. £7/19/6, plus 3/6 P. & P.

B.S.R. UA8 STEREO/MON-AURAL. Few only at £7/19/6, plus 3/6 P. & P.

B.S.R. UA8. Monaural only. £6/19/6, plus 3/6 P. & P.

(42)



sensitive and may be installed in a matter of minutes. Completely SAFE employing a double wound mains transformer. Attractively finished in Red and Grey (washable) "Lionide" with cream plastic escutcheon. Size only 74in.

x 3½in. x 6½in. Supplied in kit form complete with mike at ONLY 72/6 plus 2/6 P. & P. or assembled and tested 89/6 P. & P. 2/6. Suitable mike flex available at 3d. a yard. Instruction book and price list separately 1/- post free. A.C. 200-250 v.



of the most versatile type, that will be a boon to the seriously minded amateur, serviceman or constructor, Specifications: 8-Range Time Base, switched from 20 c/s to 160 Kc/s. Y-Plate Amplifier has a sensitivity of 50 mV. and frequency response of 20 c/s to 600 Kc/s with a gain of 150. A calibrating voltage of 6.3 v. 50 c/s. is provided. Employs ECR30 2½in. Cathode Ray Tube and 4 valves: 2/ECF80, 1/EF91, 1/6X5. Controls: X-Shift, Y-shift, Focus, Width, Brilliance. ON/OFF. Time Base Frequency (Fine), Time Base Frequency (Coarse). Sync. Selector, Sync. Amplitude, Y-input Selector, X-input Selector, Amplifier Gain. Operates from 200/250 v. A.C. Mains. All required components for the construction of this wonderful instrument, including comprehensive assembly instructions, available at a SPECIAL INCLUSIVE PRICE OF ONLY £12/19/6, plus 5/- c. and p. Attractive engraved ivorine Front panel, optional extra at only 10/6. Just arrived! Portable carrying case at 45/- extra. THE NEW LOOK RAMBLER PORTABLE

CLYNE CATHODE RAY OSCILLOSCOPE

for Home Construction

A recent addition to our comprehensive stocks of quality equipment for the constructor. This is an exceptionally sound and robust instrument of the most versatile type, that will be a boon to the



This wonderful little Medium and Long wave battery superhet incorporates IR5, IT4, IS5, 3V4 miniature valves, 5in. speaker and frame aerial. Housed 5in. speaker and frame aerial. Housed in smart two-tone Red/Grey cabinet. All required components at the NEW LOW PRICE of £6/19/6, plus 2/6 p. & p. or with the latest low consumption "96 range" valves at the NEW LOW PRICE of £7/7/-, plus p. & p. Uses all-dry batteries AD35 (1/6). B126 (9/-). Full descriptive instruction book, itemised price list, diagrams, etc., available separately at 1/6 post free.

(2) MAINS UNIT FOR ABOVE. Fits into battery compartment. A.C. 200/250 v. All required components at 200/250 v. All required components as ONLY 47/6 plus 1/6 p. & p. or assembled and tested at £3/5/- plus p. & p. (Also suitable for many other portables.)



ALVE SHORT-WAVE World-wide coverage at most reasonable cost. Covers 40-100 metres with the coil supplied. Can be extended to cover 10-100 metres. Provision is also made for the addition of two extra valve stages. Employs the famous Acorn-type 954 valve.
All necessary components can be supplied complete
with full assembly instructions at ONLY 35/- plus 2/-

p. & p. Send 2/- for point-to-point wiring diagram and price list. THE R.C. 3/4 WATT AMPLIFIER
Compare the advantages. Treble bass AND
middle controls. For crystal or magnetic pickup. A.C. Mains 200/250 v. Valve line-up:
6V6GT, 6SG7 metal, 6X5GT. Negative feedback. Built on stove enamelled steel chassis,
measuring only 8in. x 4in. x 12in. Four engraved cream knobs are included in the price graved cream knobs are included in the price of the complete kit with all necessary practical and theoretical diagrams at £4/5/- only, plus 2/6 p. & p. or Instruction Book fully illustrated for 1/- post free. This amplifier can be supplied assembled, tested and ready for use at £5/5/-, plus p. & p.



VISIT OUR FULLY EQUIPPED HI-FI SHOWROOM AT TOTTENHAM COURT ROAD FOR DEMONSTRATIONS OF THE LATEST HI-FIDELITY EQUIPMENT BY ALL LEADING MANUFACTURERS

We stock equipment of Quality by all leading makers: i.e., Leak, Quad, Armstrong, Dulci, Ferrograph, Reflectograph, Vortexion, Tannoy, Linear, Wharfedale, Grundig, Goodmans, W.B., Rogers, Garrard, Lenco, B.T.H., Pamphonic, Simon, Brenell, Collaro, Telefunken, Fi-Cord, etc., etc. A full range of high quality cabinets to suit all purposes is on show, i.e., "RECORD HOUSING," "W.B." "A.D.," etc. Enquire about our interesting part-exchange scheme for personal callers. H.P. Available.

THE "WAVEMASTER" 7-TRANSISTOR LUXURY PORTABLE

400 MILLIWATTS OUTPUT
To build yourself Medium and Long waves—Push-Pull Super-het A.V.C. Perfect Car Radio reception. Size 10in. x 6\frac{1}{2}in. x 42 in. at base tapering to 4in. at top.

Hin. at base tapering to din. at top.

Very attractive two-tone grey Vynide covered cabinet with black and gold printed escutcheon plate, cream and gold knobs, handle and cabinet fitnings. Weight-complete with long-life 7½ volt battery—4½ b.

Mazda high-grade transistors throughout. High-Flux 7in. x 4in. Elliptical Speaker. Slow motion tuning. Co-axial socket at rear for direct connection to Car Radio Aerial. Improved reception by use of seven-section plated telescopic aerial disappearing into Cabinet when fully extended. when fully extended.

"PRACTICAL WIRELESS" POCKET SUPERHET All required Components for the complete Osmor version as



All

Instruction

when fully extended. Construction simplified by Bakelite chassis board with the following components already mounted: I.F. Transformers (3). Oscillator Coil, Trimmer Bank, Output Transformer, Interstage Transformer, Aerial Brackets and Earth Bar. SPECIAL INCLUSIVE PRICE for all required components, full assembly instructions—nothing more to buy—is £10/19/6 plus 3/6 P. & P. Alignment service available. Full assembly instructions and individually priced parts list, all of which are available separately, 2/6, post-free.

described in November issue of "Practical Wireless" now available at special inclusive price of £9/19/6 complete, including Printed Circuit and Osmor booklet. All items available separately, send stamp for list.	required components at special inclusive price	P. & P.	Book and itemised price list available separately
(1) New Look "RAMBLER" all dry s'het portable. NEW LOW PRICE (2) "RAMBLER" Mains Unit (sults most portables)	£6 19 6 £2 7 6 £5 5 0 £5 10 0 £3 19 6 £5 15 0 £6 15 0 £7 15 0	2/6 1/6 2/6 2/6 2/6 2/6 2/6 2/6	1/6 1/6 2/
Sound	£10 10 0 £15 5 0 £13 19 6 £1 17 6 £4 5 0 £1 1 0 £1 7 6 £2 2 0 £3 12 6	2/6 3/6 1/6 2/6 2/6 1/3 1/3 2/- 2/6 3/6	3d. 3d. 3d. 9d.
supplies (22) " DE-LUXE " Printed Circuit Superhet (23) " DE-LUXE " with New Look Cabinet (24) JASON J.T.V. 2 Tuner (25) RADIO JACK (26) MULLARD TYPE " C " Tape pre-amp. (27) JASON WII Wobbulator (28) JASON Valve Voltmeter EM10 (23 ranges) (29) NEW JASON F.M. TUNER FMT2 with built-in power supplies	£11 10 0 £7 19 6 £8 4 6 £13 19 6 £12 9 6 £14 19 0 £18 10 0	3/6 3/6 3/6 3/6 1/6 3/6 3/6 3/6	2/6 6d. 2/6 3/6 2/6
and cabinet. (30) NEW JASON FRINGE F.M. TUNER FMT3, as above (32) R.C. Super Personal Portable 1-valve (phone extra). (33) R.C. Super Personal Portable 2-valve (phone extra). (34) R.C. TRANSETTE 2-Transistor Personal Portable. (35) JASON EVEREST 6-Transistor 2-wave Portable. (36) JASON EVEREST 7-Transistor 2-wave Portable. (37) CLYNE Cathode Ray Oscilloscope. (38) Compact Multi-range Test Meter. (39) CAR RADIO, Printed Circuit, 5-valve S'het. NEW LOW.	£10 19 6 £1 15 0 £2 1 0 £3 9 6 £13 19 9 £15 18 9 £12 19 6 £2 19 6	3/6 3/6 2/6 2/6 2/- 3/6 3/6 5/- 1/6	2/- 2/- 2/- 3/6 3/6 10/- 1/6
(40) JASON Audio Generator AGIO	£14 5 0 £22 10 0 £1 15 0 £10 19 6 £1 17 6	3/6 3/6 5/- 2/- 3/6 2/6 1/6	2/- 3/6 2/- 2/6 1/6 2/-

Instruction Books which contain full description, easy-to-follow practical wiring diagrams theoretical diagrams item-ised price lists, etc., are free of charge with all parcels but may be purchased separately as shown above.

PLEASE NOTE:—A selection of the above items are described more fully in this advertisement!

THE CLYNE RADIO "DE LUXE" PRINTED CIRCUIT SUPERHET (22)

A new two-wave band (L and M) Superhet using the latest miniature valves: E C H 8 I , EF85 and ECL80, plus contact



Rectifier, Incorporates Ferrite Rod Aerial and is of unit construction. Exceptional sensitivity and selectivity. Outstanding performance quality T.C.C. condensers throughout. Easily constructed in one evening. Brown or ivory Bakelite or wooden Walnut finish cabinet. A.C. mains 200/250 v. All necessary components at special inclusive price of £7/19/6 plus 3/6 P. & P. Instruction Book with itemised price list available separately at 1/6 post free. Also available in De Luxe Cabinet (as "Economy Four" at 5/- extra).

"PAGEBOY" 2-TRANSISTOR NEWL

NEWI "PAGEBOY" 2-TRANSISTOR POCKET PORTABLE
Completely portable—NO EXTERNAL AERIAL OR EARTH REQUIRED. This is an amazing little receiver with built-in aerial and small enough to be held in the palm of the hand. Medium wave reception at wonderful volume. No fiddley tuningl—condenser tuned! Supplied with drilled chassis assembled with the components. Easily assembled with the aid of the easy-to-follow assembly instructions provided. Total cost of all

(45)

(32)

(33)

(5)

Total cost of all mecasistics, including transistors, wiring wire and even solder ONLY 32/6 plus 1/6 P. & P. Battery 3/- extra. Ardente type deaf-aid earpiece complete with cord and plugs extra at 12/6. Parts price list and Easy Lay-out Plans 2/- post free. Callers welcome to hear this set demonstrated at any of our branches. Our reputation Is your guarantee.

SUPER PERSONAL POR-TABLE. A wonderful little set you can take anywhere. Ideal for camping, etc. Detachable aerial rod sup-plied. Covers Medium wave-band 200-500 metres. Can be band 200-500 metres. Can be built in approx. I hour. All necessary components available at the following SPECIAL INCLUSIVE PRICES: I-valve version ONLY 35/- plus 2/-P, & P, Super 2-valve version ONLY 41/-. Plus 2/-P. & P. Send for point-to-point

Send for point-to-point wiring diagram and parts price list 2/-free. Extra for use with the above balanced armature headphones, 7/6 pair. above DLR5

"FAMILY FOUR" Our supersensitive T.R.F. Receiver for home construction. Covers Long and Medium Wavebands,



Black. For A.C. mains 200/250 v. hensive assembly instructions procluding practical and theoretical Compreplack. For A.C. mains 200/250 v. Comprehensive assembly instructions provided, including practical and theoretical diagrams, which are easy to follow and will enable you to complete this receiver which will be the envy of your friends. ALL NECESSARY COMPONENTS ONLY 79/6, plus 2/6 P. & P. Instruction book available separately if you wish to study before purchase at 1/6 post free.

PRINTED CIRCUIT CAR RADIO

PRINTED CIRCUIT CAR RADIO
(for Home Construction). We are proud
to be able to offer this New type Car
Radio employing up-to-the-minute circuitry, special 12 volt valves and transistorised out-put stage. The highest
degree of sensitivity is assured by the
incorporation of Permeability Tuning and a tuned
R.F. Stage. Covers Medium and Long Wavebands.
NO VIBRATOR PACK IS REQUIRED. This is a really compact receiver
that will fit any car. Comprehensive assembly Instructions are provided
with all necessary components, including valves and transistor at a Special
New Low inclusive Price of Only £11/19/6 plus 3/6 P. & P. Instruction
booklet with itemised price list, full description dimensions, etc. available separately at 3/6 post free. able separately at 3/6 post free.

TURN OVER FOR MORE CLYNE BARGAINS



THE COMPONENT

162 Holloway Road, London, N.7.

99 Cheapside, London, E.C.2.

MORE CLYNE RADIO BARGAINS

CATHODE RAY TUBES. Un-repeatable offer! 17in. MW 43/69 by leading British Manufacturer, Brand new in original cartons. Not regunned. Full 12-month

Brand new in original cartons. Not regunned. Full 12-month guarantee. Limited quantity at £7/10/- each only, plus 10/- P. & P. Send stamp for comprehensive Valve and Tube List.

METERS. Large selection of panel mounting meters at competitive price. Send stamp for new list now ready.

ANOTHER PORTABLE CABINET! Ex leading manufacturer's battery portable attache type case. Attractive two-tone grey rexine finish. Size closed 13½ in. X 9½ in. X 3½ in. Complete with fittings and handle. Including Medium and Long Wave frame aerial which fits in lid. Limited quantity only at bargain price of 19/6 plus 2/-P. & P. Brand new.

AUDIO GENERATOR AGIO. Covers from 10 c/s to 100 Kc/s in four ranges. Max. output 10 volts. Min. output 100 microvolts. Square wave output with excellent rise time makes this generator very



checking all Audio Housed in attractive equipment. Housed in attractive metal shelf mounting case measuring Il \(\frac{1}{2} \)in. x 6\(\frac{1}{2} \)in. x 5\(\frac{1}{2} \)in. high. All necessary components available, including valves, at a Special Price of £14/5/-, plus 3/6 P. & P. Fully descriptive booklet with comprehensive assembly instructions available at 2/- post free. equipment.

CABY UNIVERSAL
TEST METERS
These pocket-size multi-range test meters are of excellent quality and cover all the most useful ranges (A.C. Volts, D.C. Volts, resistance and current). Supplied complete with test prods, instruction book and batteries. Model A.10 (2,000 ohms per volt) £4/176 £4/17/6

#4/1//6
Model B.20 (10,000 ohms per volt) £6/10/-. Plus P.&P. 3/6 on ea. Fully detailed and illustrated leaflet available on request

"PIFCO" INSTRUMENT BIT "PIFCO" INSTRUMENT BIT SOLDERING IRON with in-tegral Stand and built-in Spot-light for illuminating work 200/250 v. ONLY 22/6. P. 8. P. 1/6. VIBRATOR PACKS. Limited

VIBRATOR PACKS. Limited quantity of both 6 volt and 12 volt types available. Output 300 volt. 100 m/a. Fully smoothed. Brand new ex-Govt. surplus. Price 35/ea., plus 2/6 P. & P. Please specify input voltage required. 12 VOLT VIBRATOR PACK. (Mallory). Output 150 v. @ 40 mA. Complete with synchronous vibrator. Brand new. ONLY 12/6

brator. Brand new. ONLY 12/6, plus 2/- P. & P. 12in. BAKERS SELHURST

12in. BAKERS SELHURST LOUDSPEAKER. 15 ohms, 15 watt 30-14,000 cps. Brand new, 64/10/-, P. & P. 3/6. 12in. RICHARD ALLAN P.M. LOUDSPEAKER. 3 ohm speech coil. Brand new. Only 32/6 plus 2/6 P. & P.

DEAF AID TYPE EARPIECES.
Ardente Standard magnetic type complete with lead and plug. Only 12/6. P. & P. I/-. MINIATURE CRYSTAL DEAF-

MINIATURE CRYSTAL DEAF-AID TYPE EARPIECE. Supplied with ear insert, 3ft. lead, sub-miniature jack plug and socket at 8/- only, plus 1/- P. & P. Sub-miniaturetwo-way Jack Plug and Socket only 3/6, plus 6d. P. & P.



LIMITED IMPORT QUOTA ONLY! **OUTSTANDING BUY!**

OUTSTANDING BUY!

MODEL U.I MULTI-RANGE TESTMETER. Ideal for amateurs and service
engineers. Incorporates 3 inch rectangular
meter. Ranges: A.C. and D.C. voltage.
0-10-50-250-500-1,000 v. D.C. current 0-100500 m/a. 0-1 m/a. (used at 0-10 v. range).
Resistance 1-2,000 ohms (centre 24 ohms).
100-200,000 ohms (centre 2.4 k.). Sensitivity
1,000 ohms per volt A.C. and D.C. Sizes
5in. x 3in. x 2½in. Weight 22 ozs. only. Fully
guaranteed. Supplied complete, and ready to
use with test leads, at the
very low price of only
(Bona fide trade enquiries invited).

TAPE RECORDER CONSTRUCTORS
TELEPHONE PICK-UP COIL. Designed to feed into the microphone input of either a tape recorder or any high gain amplifier. Easily attached to telephone by rubber suction attachment. The coil is electrostatically shielded to minimise hum pick-up. When positioned on telephone this model is more than adequate for a fully modulated tape recording. Brand new complete with 5ft. shielded cable. ONLY 14/- P. & P. 1/6. COLLARO TAPE PRE-AMPLIFIER AND BIAS OSCILLATOR. Complete with power pack for use with Collaro Mk. IV deck. 4 valve plus EM81 magic eye. 110-240 v. A.C. Input sensitivity: microphone socket 5 m/v., auxillary socket 500 m/v. Speed equalisation switch gives compensation at all 3 speeds. Full wiring instructions included. List price 221. Limited quantity only at £15/19/6. P. & P. 5/-.
LATEST COLLARO STUDIO TAPE TRANSCRIPTOR. 3 motors, 3 speeds, 13, 33, 74; p.s. takes 7in. spools. Push-button controls, £12/19/6 plus 5/- P. & P. Usual H.P. facilities.
LATEST B.S.R. "MONARDECK." Single speed Tape Deck. Takes 5½in. spools—3½ i.p.s. At only £8/19/6 plus 5/- P. & P.
TAPE RECORDER AMPLIFIER Suitable for use with either of the above Tape Decks, and most other types. For A.C. mains, 4 watts output. 40-12,000 CPS at 7½ i.p.s. ±3 db. Facilities for superimpose. Valves: 68W6, ECL82, 12AX7, EM84, and contact cooled metal rectifer. Radiogram input, microphone input, monitor facilities (can be used as TAPE RECORDER CONSTRUCTORS

Valves: 68746, ECLBA, IZAX7, EM84, and contact cooled metal rectifier. Radiogram input, microphone input, monitor facilities (can be used as straight through amplifier), volume control and separate treble and bass controls. Chassis measurement II½ x 3 x 4½in. Supplied complete with attractive grey/blue escutcheon plate finished in black and gold. Circuit diagram and connecting instructions included. Price EII/5/- only, plus 3/6 P. & P. If purchased with either of the above decks, both items port fred.

£11/5/- only, plus 3/6 P. & P. If purchased with either of the above decks, both items post free!

ATTRACTIVE TWO-TONE PORTABLE CARRYING CASE Suitable for above amplifier and Collaro, Studio deck. Limited quantity only at 72/6 plus 3/6 P. & P.

MIC 45-1 Acos latest flat pistol-grip crystal microphone. Attractive black and gold finish. OUR PRICE 29/6 plus 1/- P. & P. ACOS MIC 39-1. Crystal stick microphone. List price 5 gns. Our price 39/6 plus 1/6 P. & P.

MIC 40. General purpose crystal microphone with desk stand. Our price 25/- only plus 1/6 P. & P. M.C.24. Imported, crystal, attractive streamlined polished metal case, incorporates muting switch. List price 64/-. OUR PRICE 42/- only. 1/- P. & P. ANOTHER HAND MIKE BARGAIN! Lightweight crystal with built-in desk stand at only 19/6. P. & P. 1/-.

SUPER MAGNETIC RECORDING TAPE SPECIAL!!!
Famous American Ferrodynamics "BRAND FIVE"
An enthusiast's "must." Brand new (NOT An enthusiast's "must." Brand new (NOT SUB-STANDARD) High grade Acetate Base, 5in. 600ft. 16/-, 5in. 900ft. 18/6, 5in. 1,200ft. 23/6, 7in. 1,200ft. 25/-, 7in. 1,800ft. 35/-. Extra quality Mylar Dupont. 3in. 300ft. 13/-. 5in. 1,200ft. 37/6-7in. 1,800ft. 44/-. 7in. 2,400ft. 60/-. Each on plastic spool. All Post free. Trade enquiries invited.

EXTRA SPECIAL OFFER!! EXTRA SPECIAL OFFER II
A small three-valve PORTABLE RECORD PLAYER AMPLIFIER mounted
on baffle 12 x 7in., with High Flux 64in.
Loudspeaker. Valve line-up ECC83, EL84, Loudspeaker, Valve line-up ECC83, EL84, EZ80. Incorporates separate bass and treble controls. Max. output 3 watts. Will match all types of high impedance pick-up. Ready to use, £5/12/6. P. & P. 3/6. NEW STYLE CABINET finished in two-tone Leatherette. Will accommodate above Amplifier and Baffle without modification, also most types of Ancillary Equipment. Overall size

of Ancillary Equipment. Overall size 18 x 13\frac{1}{2} x 8\frac{1}{2}\frac{1}{2} in. Fitted with carrying hadle, £3\frac{1}{2} f both items purchased together they will be supplied at a special inclusive price £8/7/6 plus 6/6 P. & P.





18 Tottenham Court Road, London, W.I. 162 Holloway Road, London, N.7: 99 Cheapside, London, E.C.2.

THE COMPONENT SPECIALISTS

ALSO SEE PREVIOUS PAGES

TRANSISTORSIII

SURPLUS P.N.P. RED SPOT (Au Application) (Audio/Experimental 3/6 ea.

Full range in stock by all leading manufacturers. Let us have your enquiries. (ALL POST FREE).

FRUSTRATED EXPORT. Not repeatable! L., M. and S.W. SUPER-HET RECEIVER. Manufactured by McCarthy for export. At present for operation on 6 volts, but conversion details supplied free.



Valve line-up: 6K8G, 6K7G, 6Q7C 6F6G, 6X5G and 6 volt 4-pin non-synchronous vibrator 8in. P.M. Speaker, 4 watts output, P.U. socket Ext. L.S. socket, etc. Tone control. Fitted in polished wood cabiner, size 21½in. x 10½in. x 10½in. These cabinets are slightly soiled owing to storage, but each is guaranteed unsed, in serviceable condition, tested prior to despatch. Price £5/19/6 only Jus P. 8. P. 7/6, plus 27/6 for A.C. Mains Conversion Components if required. OUTSTANDING BUY

ACOS GP73-2A: Turnover cart-ridge for Stereo and Monaural Standard and L.P. Few only at 29/6, also GP67-3 Mono at 18/-. Both plus 9d. P. & P.

LOUDSPEAKERS. EX. CHASSIS. LOUDSPEAKERS. EX. CHASSIS.
As new guaranteed perfect, by leading manufacturers. Sin. high flux. 9/6, 6/1n. 10/6; 8in. 13/6; also 10in. with O/P transformer (5,000 ohms), 17/6. All 3 ohm speech coil, also 8in. available, in attractive cloth covered cabinet, ideal for extension speaker, 22/6. Each item plus 1/6 P & P. Complete list of new speakers on request.

list of new speakers on request.

No. 38 AFV WALKIE-TALKIE, A wonderful offer. This famous transreceiver unit, with relay operated SEND/RECEIVE switch covering 7.4-9 Mc/s band, range approx. 5 miles. Good condition. ONLY 22/6 plus 2/6 P. & P. per unit (less accessories). Quantity export inquiries welcomed.

AERIAL TUNING UNIT ZA0841.
This well made ex-W.D. unit contains a host of useful components including:
I mA. Zin. flush round M/C meter, I mA.
Westinghouse full-wave meter rectifler.
5-pole 5-way heavy-duty silver plated wavechange switch. 3in. dia. silver plated rotary tuning indicator, 350 pF tuning condenser with insulated coupled and 34in. calibrated dial (0-180 deg.) per and 34in. calibrated dial (0-180 deg.) per and 34in. calibrated dial (0-180 deg.) etc. Contained in strong metal carrying case 9in. x 9in. x 8in. with hinged lid. ONLY 27/6 plus 5/- C. & P.

WIRING WIRE. 5 coils 10 yds., each coil, in different colours, contained in cellophane bag, 5/-, plus 9d. postage.

New boxed | 1b reels, 50/50 at 8/6 only, plus SOLDER. 16 S.W.G.

TRANSFORMER SPECIAL. Superior quality half-shrouded drop thro' mains transformer. Input 200/250 v. Output 350-0-350 v. 80 mA; 6.3 v. 3 amps. 5 v. 2 amps. Ex-equipment but guaranteed O.K. ONLY 9/6, plus I/- P. & P.

Bulk Buying means LOWEST PRICES DELIVERY EX-STOCK

HEAVY DUTY 20 AMP. L.T. SUPPLY UNIT



Output: D.C. Variable up to 20 amps. and 24 v. or trickle charge 125/350/700 ampere hours.

Input: A.C. 100/260 volts 45/65 cycles,
Size: 16 x 24 x 32in. high.

In attractive Grey Cabinet.

£22-10-0

ex Warehouse (Circ. diags. and instru, loaned for 10/- deposit.)

AERIAL MASTS

IMPROVED TYPE 50 Mk. III 36ft HIGH

Kita comprise— six 24in. dia. Tubular Steel Sections of 6ft. length, top-section and base Fickets. Guys and Fittings. To the first of t many other uses. Extra 6it. sections can be sup-plied at 17/6 per section. £8.10.0 only Carr 15/6

U.S.A. Type 45ft. TELECOM AERIAL MAST. (7 sections, 6ft. 8in. x 24in., guys, MAST. 7/ sections, 6ft. 8in. x 2½in., guys, etc.). This entirely complete set in carrying case 12½ Gns. Carr. 17/6. Or 2 sets for £25. Carr. extra. British Manufacture only.

ARMY TYPE 32FT. MASTS similar above but 10 lin. screw-sections, suitable for permanent lightweight installation. Kit in canvas bag, £5/15/-. Carr. 7/6.

Limited Quantity 36ft. TELESCOPE MASTS

Finest quality brass. Non-rusting. Base diameter 2½in. Complete with hand-winding winch for easy, rapid extension; and cablewire bracing stays. One of the best mass ever produced. £35 Carr. £1/10 Winds down to 9ft.

750,000 YARDS!! SCREENED WIRE FLEX FOR ONLY 2d. per yd.



For immediate Delivery—far below cost.
Specification: Close braided 14/.00408in. Covered
0.24 p.v.c. Tinned Copper. Screened. Assorted
colours. Applications: Microphone leads, pick-up
heads, etc. ON MAKER'S REELS.
220 yd. REELS tmin. quantity) 36/8. P. & P. & F.
TEN REELS ±17. Carr. Faid.



OUTPUT (1.3kVA.) Completely Variable 0 to 260 volts. 5 amps. INPUT 230 volts, 50/60~

A SHROUDED FULLY VARIABLE TRANSFORMER FOR BENCH OR PANEL MOUNTING.

SIZE :- APPROXIMATELY 6" CUBE. WEIGHT:-APPROXIMATELY 13 LB.

PRICE:-RIDICULOUS ONLY-£9.0.0 SUPPLIED NEW AND BOXED

AND 20 amps. 10 amps. £18.5.0 £32,10.0

CONSTANT VOLTAGE TRANSFORMERS

FERRANTI 71-KWA MOVING COIL
Stabilized outout voltage in the range 200-250 y.
Ping-board tappings. The selected output voltage is constant with +1-8% at all loads 0 to 30/374 amps, when the supply voltage is varying over the range +8% to -12%.

* Frequency compensated 45-55 and 54-66 c/s.

* Excellent output wave-form.

* Junsed. Complete with spares and instruction book at a fraction of the normal cost.

* A.O. MAINS STABILIZER. ONLY



LATEST miniature



VALKIE

88" sets—just released by Ministry of Supply. Produced to exacting specifi-cations by leading manufacturers E. K.
Cole & Only


TELEPHONE

SUPPLIED COMPLETE WITH CRY-STALS. Accessories can be supplied to order at extra cost.

This Transmitter/Re-ceiver weighs only 54lb.

Special quotations for quantities up to 3,000 sets.

"22" SETS ALSO—300 available only. New condition £10 each.





Set by TRUVOX, etc. Comprises: Amplifier, four Loudspeakers, Heavy duty mic., Leads, etc. 6 or 12 v. D.C.



each



UNIQUE OFFER! World Famous

TELEPHONES "F" TYPE in Attractive Case

£7-10-0 per pair 9/-

The best portable telephone ever The best portable telephone ever made. Original cost 440! Range up to 5 miles. Ideal for FACTORIES, BUILDING SITES, FAR MS, OFFICES, 2 perfect case sets with batteries, 100ft. cable, etc.

D3 STRANDED TELEPHONE CABLE. New Mile Drum 85/-. Carr. 17/6.

TELEPHONE SWITCHBOARDS



10 Lines U.C. magneto Switchboard. Complete IO Lines U.C. magneto Switchboard. Complete with Telephone handset, cord, plugs, lamps. Supplied complete and fully tested. £27/10/0. Complete Intercom Telephone System for £65. Comprising (1) Switchboard; (10) Tele. "F" extensions (as above) and I mile drum of Don 3 telephone cable. Carriage extra. Quantity and export enquiries are invited for all above items, also other telephone component parts.

ENGLAND'S LARGEST STOCKS OF TELEPHONE EQUIPMENT

rrongate (M.O.) COMPANY

Dept.(wwi5), 2, IRONGATE WHARF ROAD, PRAED STREET, LONDON W.2 PADDINGTON 223112|3



BRAND NEW VARIABLE VOLTAGE TRANSFORMER. 230 volt A.C. input. Fitted in steel hammer finish case complete with 0-300 volt M.C. A.C. Meter, fuse and neon indicator light. Output constantly variable from 0-270 volt A.C. Type 1. 2.2 amp. Price £8/10/-, carriage 10/-. Type 2. 5 amp. Price £12, carriage 10/-.

BRAND NEW VARIABLE VOLTAGE TRANSFORMER. For 230 volt A.C. input. In cases as above with meter, fuse and indicator light. Output constantly variable from 0-230 volt A.C. Type 15. 15 amp. Price £22/10/-. Carr. 15/-.

W. W. RHEOSTAT. New. 3.5K or 5K. 25 watts. Price 7/6. P. & P. I/6.

NEW WIRE WOUND RHEOSTAT ON CERAMIC. 58 ohm, 50 watt, complete with instrument knob. Price 8/6. P. & P. 1/6.


EX P.O. MAGNETIC COUNTER. 500 ohms type for 24 volt also 3 ohm type for 6 volt D.C. operation. Price 6/6 each. P. & P. I/-.

AUTO TRANSFORMERS. Step up, step down. 110–200–220–240 v. Fully shrouded. New. 300 watt type £2/2/- each. P. & P. 2/6. 500 watt type £3/3/- each. P. & P. 3/9. 1,000 watt type £4/4/- each. P. & P. 6/6.

HEAVY DUTY L.T. TRANSFORMER. Very conservatively rated for continuous duty. New. In manufacturer's cases. Input 110–260 volt multi-tapped. 50 cycles, single phase. Output 28–29–30–31 volts at 21 ampere. Price £6/15/-, carriage 10/-.

CONSTANT SPEED. HIGHLY PRE-CISION MADE, BATTERY DRIVEN D.C. GOVERNED MOTORS (Elliott Bros.). Commutator/Brush incorporating Loading Ballast Resistor 2,470 r.p.m. ± 2% at 12 volt. Loss on 8.5 volt only 4%. Size I Jin. dia. 23; in. long. Spindle .77in. long x .15575in. dia. Weight 4 oz. New. Price 25/-, plus 1/- P. & P.

EX R.A.F. AIR POSITION INDICATOR, containing 3 ball and plate infinitely variable resolving gears, miniature spur bevel and worm gear drives, also toggle, push button and rotary switches, repeater motor, 4 mechanical counters, miniature lamp holders and lamps etc. As new. Illustration below. Price 22/6. P. & P. 3/6.



R O T A R Y S W I T C H REGULATOR. 25 ohms, very conservatively rated at 4 amp., will handle 8 amp. Overall size 7 x 8 x 6in. Price 15/-. P. & P. 2/6.

6 7 9 9 9 9



TWELVE PLATE F.W. BRIDGE CONNECTED

RECTIFIER mounted on 200/250 volt A.C. input transformer. Output 36/40 volt D.C. at 1.2 amps. New, perfect. Price 16/6. P. & P. 3/6.

MINIATURE INSTRUMENT RECTI-FIERS. Bridge Type I milliamp. Guaranteed perfect 7/6 each.

S.T.C. RECTIFIER. 36 plates by 120 mm. Bridge connected. Maximum A.C input 60 volt. D.C. output 15 amp. New, perfect. Price 60,-. P. & P. 3/6.

BRAND NEW FREQUENCY METERS manufactured by Nalder & Thompson Ltd. Calibrated 45 cycles to 55 cycles per second. 6in. 6in. 6ial. Panel mounting type. In original manufacturer's boxes. PRICE £10/15/- ea. Postage 3/6.



20-WAY STRIP containing standard Post Office telephone Jack Sockets, overall size 11 x 3½ x ½in. New. Price 15/- each. P. & P. 1/6.

10-WAY STRIP standard Post Office telephone Jack Sockets, spacing allowing Igranic Jack Plugs. New. Price 10/-. P. & P. 1/6.

19-INCH RACK MOUNTING 20-WAY P.O. JACK STRIPS with 40 terminals at rear. Price 25/-, P. & P. 3/6.

19-INCH RACK MOUNTING 20-WAY P.O. LAMP STRIPS. Price 25/2, P. & P. 2/6.

LATEST MOST MODERN TYPE OF EX

W.D.MINIATURE HEADPHONES. As illustrated. Brand new, low impedance. Price: 10/6 plus P. & P. 1/6.



8-day clockwork
Time Switch.
Contacts 2½ amp.,
230 volt, 24 hour
phase, ½ hour divisions, allow setting
for one make and
one break to be
made every 24
hours, complete with
key. Used but
guaranteed perfect.
Price 27/6 each. P.&
P.2/-.

PYE LEVER OPERATING MICRO SWITCHES. Single pole change over. Brand new. 4/- each or 42/- dozen, p. paid.

TANNOY P.A. LOUDSPEAKER. For outdoor use, metal exponential horn with 20in. square flare. Overall length 30in. Speech coll 15 ohms. Guaranteed in working order and good condition. Price £7/10/-. Carriage 10/-.

PACKARD BELL BRAND NEW RELAYS. 2 pole c.o. 6 volt 80 ohms. 7/6 each. P. & P. 6d.



DIAL THERMO-METER. Made by Short & Mason. Calibrated 0-160 degrees Fahrenheit. 4½in. dial. 6in. rim for flush mounting with 6in. long rod protruding at the back. Brand new. Manufacturer's packing. Price 22/6. P. & P. 3/=.

SOLAR OIL-FILLED CONDENSER. 240 mfd. (or 230 V.A.C. or 600 volt D.C. Overall size 14in. x 9in. x 5 in. plus feet. Weight 46 lb. Brand new. Guaranteed perfect. Manufacturer's packing. Price £7/10/-, carriage 10/-



100 YARD DRUMS GLASS BRAIDED FLEX, 10/.010. New. 10/6 per coil. P. & P. 2/-

18-WAY P.V.C. COVERED 14/36 WIRE, screened overall, covered with P.V.C., all colour coded, 3/6 per yd.; £15 reel of 100 yds. Carriage paid.

LEATHER FLYING HELMETS. Used but in good condition. Complete with Harness, Jack Plug and brand new No. 13466 Earpieces. Price 22/6. P. & P. 2/-.

NEW UNCHARGED UNFILLED 12 VOLT ACCUMULATOR 9 ampere in unspillable plastic

unspillable plastic cases. Comprises 6 x 2 v. separate cells connected by terminal strips. 6 x 5½ x 4½in. over terminals. Price 19/-, plus P. & P. 2/9.



245 AMP. 2 VOLT ACCUMULATOR Admiralty type in wooden casing. Size 15 x 7½ x 7½ in. Weight 60lb. Unfilled, uncharged, New. Price £4. Carriage 10/-.



MINIATURE P.M. MOTOR, 12/24 volt, reversible. 13in. dla. New. Price 10/6 each. P. & P. I/-.

AIRCRAFT CINE CAMERA G45B Mk. III.
Fully modified, fitted with 1/3.5 triple an-



with 1/3.5 triple anastigmat lens, takes 25ft. of 16 mm. film, fitted with 24 v. motor. 16 exposures riginal packing, £4/10/-

per sec. Brand new, original packing, £4/10/each. P. & P. paid.

SERVICE TRADING COMPANY----

SLIDER RESIST-ANCES. amp. 500ohms, size 14in. x 6in., plus handle 6in., 27/6. P. & P.





SOLENOID OPERATED MAG RELAY. NETIC

Type 5CW/3945, 4 pole changeover 10 A contacts 24 v changeover, operation. Brand new 13/6, P. & P. 1/6

CARPENTER'S TYPE POLARISED RELAYS. 2x 9,500 turns at 1,685 ohms. Price 22/6 each. P. & P. 1/-.

HIGH SPEED RELAY. Siemens. Two bobbins 1,000 ohms each. New, 10/6 each. P. & P. 1/-.



SIEMENS H.S. RELAY. Very latest type, sealed. H96E. 1,700 ohms plus 1,700 ohms, single C.O. contacts. Brand new with fixing clip. In maker's cartons. Price 16/6 each, plus 1/- P. & P.

Siemens sealed similar relay to above, but 2.2 ohms plus 2.2 ohms. Minus clips, 12/6 each. Plus 1/- P. & P.

SUPERIOR BRAND NEW RELAY. 7,000 ohms coil. Will pull in at 750 microamp, and out at 450 microamp. Change-over, platinum contacts. Vacuum sealed, will therefore not be affected by oil, moisture or water and never needs adjusting. Weight 2½ oz. Price 18/6. P. & P. 1/-.

MINIATURE MOVING COIL DIFFER-ENTIAL RELAY. Two coils 350 ohms each. Operating current minimum 140 micro-



400 nominal amp., microamp, maximum 8 milliamp. One way, or, Two pole two way, or, centre stable. Two way contact current 100 mA at 50 V A.C. or D.C. Size I½ x ½ x²in. Price 22/6 each.

G.E.C. SEALED RELAY. Type M.1090. 180 ohms coil. 6/12 volt. 4 C/O. Brand new. 18/-. P. & P. 1/-.

G.E.C. SEALED RELAY. Type M.1092. 670 ohms coil. 12/24 volt., 4 C/O. Ex new equipment. Unused. 10/-. P. & P. 1/-.

G.P.O. 600 TYPE RELAY. 400 ohms coil. 24 volt. 2 C/O plus 2 M. New 7/6. P. & P. 1/-.

MINIATURE OPEN TYPE RELAY. 700 ohms coils. 24 volt. 2 C/O. Ex new equipment. Unused. 7/6. P. & P. I/-.

ROTARY RELAY. 12 volt. Heavy duty change-over contacts and one low current for external circuit, plus one break set. Price 7/6. P. & P. 1/6.



MINIATURE UNISELECTOR SWITCH. Two banks of ten plus home contacts one bank continuous of normal. 30 ohm coil for 24 volt operation. Brand new, manufac-turer's packing. Price 22/6 each. P. & P. 2/6. As illustrated.

CLASS D WAVE METER. Latest release of these famous Hetrodyne wave meters with directly

calibrated illuminated dial, most suitable for amateur transmitters, covers two ranges 1.9–8.0 Mc/s. and 4.0–8.0 Mc/s. Complete with reference crystals for zero settings, two valves; 2 x 6 volt vibrators, MAKER'S instruction book and matched set of headphones for monitoring. Designed for 6-volt D.C. operation, can easily be modified for mains and suitable transformer supplied for 7/6. In spot-on condition as tested by R.E.M.E. In transit case. Price 5 gns. each, plus 6/6 carriage.



SOUND POWER TELEPHONE HAND-SETS. Each couple connected by ordinary 2 core lighting flex will secure instant and intercommunication. No required. Price per set of 2 33/-, plus P.&P. 3/-.

ENGINE SPEED INDICATOR. On the basis of a special ex-R.A.F. meter which we are able to supply and a few small linking parts which can be purchased anywhere, an inexpensive engine speed indicator can be made up which works on simple pulse counting principles in conjunction with the contact breaker on the distributor. Will give direct reading in R.P.M. Full conversion instructions are supplied by us. Additional standard parts required easily obtainable for about 15f-. R.A.F. meter as offered by us 16/6, plus 2/6. P. & P. ENGINE SPEED INDICATOR. On the

MINIATURE RELAYS 250 ohms. Two makes. For operation on 4.5-9 volt. Ideal for transistor circuits. Weight just over 1 oz. Price 12/6 each.



NEW IMPORTED EX-TREMELY EFFICIENT MOTOR with tremendous power weight ratio. For 12 volt D.C. but very efficient on 6 volt. Three position switch. Weight 2.1 oz., size Ifin. x Ifin. dia. Speed 7,000 r.p.m. Self lubricating. 15/-, plus 1/- P. & P.

RECISION MADE GEARED
MOTOR BY
DRAYTON
REGULATOR
CO., for 230 volt
50 cycles A.C.

TYPE R.Q.R., reversible. 37 r.p.m. overall size 5in. x 4in. x Sin. Weight 4½ lb. Ex brand new equipment. Unused. Price £3/17/6. P. & P. 3/-.





MAINS POWER SUPPLY UNITS Potted and sealed transformer and choke by famous maker. Mounted on metal chassis 61 x 7½in., complete with 5Z4 rectifier valve and full smoothing.

Input tapped 220-230-240 volts.
Output: 300 V. D.C. at 100 mA.
6.3 V. A.C. at 4.5 amp.
Rectifier supply 5 V. A.C. at 3 amp. Very conservatively rated. Price 47/6 plus P. & P. 6/6.



Charging Types

2½ amp. D.C. M.I. 2½in. fl. rnd. 5 amp. D.C. M.I. 2½in. fl. rnd. 7½ amp. D.C. M.I. 3½in. proj. rnd. 9 amp. D.C. Hot Wire W.R. 2½in. fl. rnd. 15 amp. D.C. M.C. 2in. rnd. 30 amp. D.C. M.C. 2in. fl. sq. 100 amp. A.C. M.I. 4½in. fl. rnd.	7/6 11/6 12/6 6/6 10/6 12/6 32/6
Voltmeters. 20 v. D.C. M.C. 2in, fl. sq. 30 v. M.I. 3in, proj. rnd. 40 v. M.C. 2in, fl. sq. 300 v. A.C. M.C. 2½in, fl. rnd. 300 v. A.C. M.L., 2½in, fl. rnd. 400 v. A.C. M.I., 1½in, rnd.	10/6 10/6 10/6 27/6 22/- 35/-

90-180 v. A.C. M.I. 4\(\frac{1}{2}\)in. \(\frac{1}{2}\)i. ifon	25/-
Milliammeters	25 <i>j</i> _
200 mA. M.C. 2 in. fl. rnd	12/6

Microamp 50 microamp., scaled 0-100, M.C. 2½in. fl. rnd. 500 microamp., M.C. 2in. rnd. F.L. scaled 15/600 volt. NEW 4216 16/6 Postage on all meters 1/- each,

Miniature latest type moving coil 0-5 milliamp meter, lin. diameter, flush fitting complete with fixing clip. Price 17/6, P. & P. 1/-.



CRYSTAL CALIBRATOR No. 10.



crystal controlled 4-valve high-grade instrument in the same category as the famous B.C. 221. same category as an amous B.C. 221. Directly calibrated, does not require cross reference or charts — functions as follows:—(1) A crystal controlled oscilhator which provides fixed from the controlled fixed from the controlled fixed from the controlled fixed from the controlled from the controlled fixed fix

Meg. and up to 30 Meg. (2) A variable oscillator from 250 KC to 500 KC, this enables all intermediate frequencies between 250 Kc/s, and 30 Meg. to be produced and modulated:

Supplied complete with 3 spare valves, all leads and maker's instruction book in carrying haversack. The complete outflit is bit and new-repeat NEW. Price £4/19/6. Carr, 3/-.

Postages and carriage shown above are inland only. For overseas please ask for quotation. We do not issue a catalogue or list.

PERSONAL CALLERS ONLY: 9 Little Newport Street, London, W.C.Z. TEL: GER 0576 ALL MAIL ORDERS. ALSO CALLERS AT: 47-49 High Street, Kingston-on-Thames Telephone: KINgston, 4585

R.S.C. HI-FI TAPE RECORDER KIT

Bulld a high quality recorder in the £70 class for only

Can be assembled in 4 hour.

INCORPORATING THE LATEST COLLARO STUDIO TAPE TRANSCRIPTOR THE LINEAR LY46X HIGH QUALITY TAPE AMPLIFIER. A HIGH FLUX 7×4in, LOUDSPEAKEE, Reel of Best Quality TAPE, Spare Tape Spool, a Portable Cabinet, size approx. 16 × 13 × 9in., finished in durable and attractive duo-tone Policrome, and connection diagram for wiring amplifier to transcriptor,

PEATURES INCLUDE

★ 3 SPEEDS ★ FREQUENCY RESPONSE 50-11,000 c.p.s. ★ SWITCHED NEGATIVE FEEDBACK EQUALIZING FOR EACH SPEED. ★ OUTPUT 4 WATTS & MAGIO EYE RECORDING LEVEL INDICATOR & 3 MOTORS. Fast rowind.

TAPE MEASURING AND CALIBRATING DEVICE.

TAKES
FULL 7(2. DIAMETER REELS OF TAPE.

NEGLIGIBLE HUM.

ENTIRELY EFFECTIVE AUTOMATIC ERASURE.

Full descriptive leastet supplied on receipt of S.A.E.

OR DEPOSIT 25/7/6 and 12 monthly payments of 42/-. Cash price if settled in 3 months.



HI-FI 10 WATT AMPLIFIERS

BRAND NEW CARTONED #6.19.9

MANUFACTURERS DISCONTINUED #6.19.9

MODEL.

A REMARKABLE OPPORTUNITY

Push-pull output. Latest high efficiency Mullard valves

Bual separately controlled inputs, for mike and gram.

Separate base and treble controls. High sensitivity. Output

for 3 ohm or 15 ohm loudpseaker. Guaranteed, tested and

in perfect working order. Please state speaker matching

required when ordering.

SUPERHET RADIO FEEDER UNIT

Design of a high quality Radio Tuner Unit (specially suitable for use with any of our Amplifiers). A Triode Heptode (Pohanger is used. Pentode L.P. and double Diode Second Detector, delayed A.V.C. is arranged so that A.V.C. distriction is avoided. The W. Ch. 8w. incorporates Gramposition. Controls are Tuning, W. Ch. and Vol. Output will load most Amplifiers requiring 500 mV. input depending on Ae location. Duly 250 v. 15 mA. H.T. and L.T. of 6.3 v. 1 amp, required from amplifiers Size of unit approx. 9-8-710. high. Send 8.A.E. for illustrated leaflet. Total building cost is 24/15/-. Point-to-Point wiring diagrams and instructions 2/6.

R.S.C. BATTERY TO MAINS CONVERSION UNITS

CONSTRUCTIONAL ENVELOPES

Repanco 3 Dee Transistor Radio 1/3. Repanco Mini 3

R.S.C. BATTERY TO MAINS CONTROL Transistor Radio 1/6. Repanco Mini 3

Type BMI. An all-dry battery eliminator, Sire 5\(\frac{1}{2}\) \times 4\(\frac{1}{2}\) \times 2 in approx. Comprants of the Control of the Cont and 90 v. This includes latest low consumption types. Complete kit with dia gram 39/9 or ready for use 46/9.

Type BM2. Size 8×5 x2 in. Supplies 120 v. 90 v. and 60 v., 40 mA. and Type BMZ. Size \$X 5 \ X 2 m. Supplies 129 v. 90 v., and 60 v., 40 ma. and 2 v. 0.4 a. to 1 amp., fully smoothed. THEREBY COMPLETELY REPLACING BOTH M.T. BATTERIES AND L.T. 2 v. ACCUMULATORS when connected to A.C. mains supply 900-250 v. 50 c/s. SUITABLE FOR ALL BATTERY RECEIVERS normally using 2 v accumulator

Complete kit with diagrams and instructions. 49/9 or ready for use 59/6



TAPE RECORDERS AT WHOLESALE PRICES. Leading makes. 26 gn. model 18 gns. 29 gn. model 20 gns. model 27 gns. 42 gn. model 29 gns. 63 gn. model 44 gns. All brand new with manufact guarantee. Make and model No. on request. No M.P.

RE-ENTRANT LOUDSPEAKERS

For factory or outdoor use. Tannoy 7.5 ohms 8 watts

VALVES! Full range at really competitive prices.

THE SKY FOUR T.R.F. RECEIVER

A.C. mains L. aw.

M. wave T.R.F. receiver with selent merchiler. For inclusion in cabinet in the merchiler. For inclusion in cabinet it employs valves 6k7, 8F61, 6F6 and is specially are well up to standard. Point-to-Point wiring diagram, instructions and parts list 1/9. This receiver can be built for a maximum of 24/19/6 including cabinet. Available in brown or cream bakelite or veneered walnut.

Parmeko horn type, highly efficient. Handles up to 10 watts. 15 ohm 200 ohm and 600 ohm matching 59/6. R.C.A. 20 watt rating, 3 ohm, 15 ohm. 200 ohm. and 600 ohm matching 6 gns.

ACOS HI-FI
CRYSTAL 'MINES'
Mic 30 hand or
Desk type
27/9 (Listed)
39-1 Stick type
39/6 (5 dns.) Limited number.

> A design of a 3 valve 200-250 v. valve 200-250 v. A.C. mains L. and M. wave T.R.F.

R.S.C. A12 STEREO AMPLIFIER KIT

A complete kit of parts to construct a good quality 3 + 3 watt (total 6 watt) stereo amplifier providing really life-like reproduction. Suitable for use with all stereo pick-up heads at present available. Ganged volume and tone controls. Preset balance control. Outputs for matched 9.3 ohm speakers. For 200-250 v. A.C. mains. Astonishing value.

nut veneered, type, the employs valves 6k7, 8761, 8761, 676 and is specially and trole controls giving out "and trole controls giving out "and trole controls giving out "and boost." Sensitivity and quality and trole controls giving out "and "boost." Sensitivity and public for a maximum of 241/196 including cabinet. A variable in brown or evam bakelite or veneered walnut. "Available in brown or evam bakelite or veneered walnut." Sensitivity of mV. 5 wats high quality output on each channel in brown or evam bakelite or veneered walnut. "Available in brown or evam bakelite or veneered walnut." Sensitivity of mV. 5 wats high quality output on each channel in brown or evam bakelite or veneered walnut. "Available in brown or evam bakelite or veneered walnut." Sensitivity of mV. 5 wats high quality output on each channel in brown or evam bakelite or veneered walnut. "Available in brown or evam bakelite or veneered walnut." Sensitivity of mV. 5 wats high quality output on each channel in the proposed of the propose

SELENIUM RECTIFIERS

We can quote special prices for quantities of 12 to 10,000

most types Special type	es made to order.
.T. Types 1/9 1/9 1/2 v. 1 a. h.w. 2/9 1/2 v. 1 a. h.w. 2/9 0/10 wing F.W. (Bridge) 1/12 v. 1 a. 3/11 1/12 v. 2 a. 3/11 1/12 v. 2 a. 3/11 1/2 v. 3 a. 9/9 1/2 v. 4 a. 12/3 1/2 v. 5 a. 14/6 1/2 v. 6 a. 15/6 1/2 v. 6 a. 25/6 1/2 v. 10 a. 25/6	H.T, Types H.W. 120 v. 40 mA. 3/1 250 v. 50 mA. 3/1 250 v. 60 mA. 4/1 250 v. 250 mA. 6/1 250 v. 250 mA. 12/2 Cortact Cooled 250 v. 30 mA. 6/1 250 v. 350 mA F.W. (Bridge) 81
/12 v. 15 a 35/9	(Bridge) 10/1

JUNCTION TRANSISTORS. R.F. Type 9/6. Audio type 5/9. Fower type Goltop V15/10P 2 watts, 17/9. OC71 10/-. OC72 16/9. XB102 10/-. XB104 10/-. XA101, XCT01, OC44 16/9. XA102. XA103, XA104 12/9 and many other types.

RECORDING HEADS. Baird Record Playback and Erase (housed in one container) 9/6 pair.

SPECIAL OFFER of B.C.A.

SPECIAL OFFER. of R.C.A. replacement styll for Collaro Studio "O" and "P". Ronette and other pick-up heads. Sapphire type standard of L.r. 3/11 each. Diamond type normally 83/5. Only 29/11.

HEAVY DUTY CHARGER KIT

CHARGER KI
6/12 v. variable charge
rate up to 6 amps.
Consisting of Mains
Trans., F.W. Bridge)
Selenium Rectifier, 0-7
amp. meter, multiposition switch with
knob, fuses, fuseholders, panels, plugs,
and circuit. Only 59/6.
Post 4/6. Post 4/6.

ASSEMBLED CHARGERS

6 v. 1 a. 19/9 6 v. 2 a. 29/9 6/12 v. 1 a. 29/9 6/12 v. 2 a. 38/9 Above ready for use with mains and output leads. Cases well ventilated and finished in stoved blue hammer, Carr. & Pkg.

200-23	0-2	50 v	7, 50	c/s.
0-9-15	v. :	13. 8	Ŀ.	12/9
0-9-15	v. 5	21 8	l.	15/9
0-9-15	v. :	3 a.		16/9
0-9-15	v.	5 a.		19/9
0-9-15	V. 1	Ba.		23/9

Battery Chargers and Kits for 200-230-250 v. 50 c/s. A/C. Mains

BATTERY CHARGER KITS
Consisting of Mains Transformer,
F.W. Bridge, Metal Rectifier,
well ventilated steel case. Fuses, fuse-holders, grommets, panels and circuit. Carr. 2/9 extra. 6 v. or 12 v. 1 amp. 24/9
As above, with ammeter... 32/9 6 v. 2 amps. 6 v. or 12 v. 2 amps. 6 v. or 12 v. 2 amps. (inclusive or ammeter)

CHARGER AMMETERS

D.O. SUPPLY KITS. Suitable for electric trains. Consist of mains trans. 200-250 v. 50 c.p.s.; 12 v. 1 amp. sclenium rect. (F.W. Bridge); 2 fuses, change direction switch, variable speed regulator, partially drilled steel case and circuit. Very limited number, 33/9.

REPANCO TWINETTE TRANSISTOR PORTABLE RADIO DESIGN. Constructional Envelope and parts list 1/3. Built-in Ferrite Aerial, 7in. x 4in. speaker, Long and Medium waves. Size approx. 7x4x8in. Total cost of all

LINEAR TAPE PRE-AMPLIFIER Type TP/1. Switched negative feedback equalisation, 1961/11, Switcher Record 18m., 3lm., 7lm., and Playback. EM84. Recording level indicator. Designed primarily as the link between Collaro Tape Transcriptor and high didelity amplifier but suitable aimoet any Tape Deck. 9 Gns.

output leads. Carr. 5/Or Deposit 13/3 and
5 monthly payments of 13/3. Only Carr. 3/9. 49/9 As above, but for 6 amp. charging 4 GN8. Carr. 5/-. Or Deposit 16/- and 5 monthly payments of 16/-. The 6 amp. model only is slightly store soiled and model only is slightly store soiled and is being offered at well below usual price.

LINEAR L45 MINIATURE 4/5 W. QUALITY AMPLIFIER. Suitable for use with any record playing unit and most microphones. Negative feedback 12 D.B. Bass and Treble controls. For A.C. mains input of 200-250 v. 50 c.p.s. Output for 2/3 ohm speaker. Three miniature Mullard valves, Size only 6x5x5/5/h. high, Chassis (uly isolated from mains, Guaranteed 12 months. Only Deposit 22/2 and 5 monthly payments. \$55.19.6 or 22/2. Send S.A.E. for leaflet.

P.M. SPEAKERS, 2-3 ohms 2\$in. Perdio 21/9, 5in. Good-mans 17/9, 7 × 4in. R.A. Elliptical 19/9, 6\$in. Rola 19/9, 8in. Rola 19/9, 8in. Good-mans 25/9, 8 × 6in. Elac, with high flux magnet 25/9, 10in. B.A. 28/9, 10 × 6in. Elliptical Goodmans 29/9, 12in. R.A. 29/11, 12in. R.A. 8 or 16 ohms. 10 watts, 12,000 lines, 59/8.

TWEETERS, 4in. Plessey, 3 ohms, 18/9. R.A. 15 ohms 25/9.

CHARGER

200-23	U-2	OU V.	DU C/	S.
$0 - 9 \cdot 15$	v.	1} a.		12/9
0-9-15	v.	21 a.		15/9
0-9-15	v.	3 a.		16/
0-9-15	v.	5 a.		19/9
0-9-15	V.	6 а.		23/
			_	_

25/9

42/9 49/9 variable charge rate selector

CHARGER AMMETERS
0-1.5 amp., 0-3 amp., 0-4 amp., 0-7 amp., 0-25 amp., 0-00 amp. 8/9

As above, but for 3 amp. charging. Only 59/6. Carr.3/9

and ammeter

ASSEMBLED CHARGER

6 v. or 12 v. 2 amps. 6 v. or 12 v. 2 amps. Fitted Ammeter and selector plug for 6 v. or 12 v. Louvred metal case, finished attractive hammer blue. Ready for use with mains and output leads. Double Fused.



Also selector plug for 6 v. or 12 v. charging Double fused. Well ventilated fused. Well ventilated steel case with blue hammer finish. Ready for use with 69/9mains and

4 amps.

Fitted Ammeter and variable charge selector.

POWER PACK KITS. Only 18/11. Fully smoothed H.T. output of 230 v. 60 ma. and L.T. autput of 4,8 v. 1.5 amp. Consisting of Double Wound Mains Transformer 239/250v. 50 c.p.s. A.C. primary, Seienlam Rectifier, Smoothing Choke, Double Ricctoritylic Condenser, Aluminium Chassie and Circuit

"STENTORIAN" HIGH FIDELITY P.M. W.B.

SPEAKERS
HF1012, 10 watts, 15 ohm (or 3 ohm) speech coil. Where a really good quality speaker at a low price is required, we highly recommend this unit with an amazing performance. £4/10/9. Please state whether 3 ohm or 15 ohm required. BASS REFLEX CABINET. Specially designed for above speaker. Acoustically lined and ported. Polished walnut veneer finish. Size 18 × 12 × 10 ins. Strongly made. Handsome appearance. Ensure superb reproduction for only £2/19/6.

R.S.C. A10 ULTRA LINEAR WATT AMPLIFIER 30

HIGH FIDELITY
PUSH-PULL UNIT
EMPLOYING SIX
VALVES. EF88.
EF88, ECC38, 807.
807, G234. Tone
Control Pre-Amp.
stages are incorporated. Sensitivity is
extremely high.
Only 12 millivoit minimum input is
required for full

carrenely milknott minimum input is required for inil output. THIS ENSURES THE SUITABILITY OF AMAY.

SURES THE SUITABILITY OF MAKE
OR MICROPHONE
OR PIOK.UP.
Bass and Trebic controls give both "iit" and "cut" with ample tone correction for long playing records, An extra input with associated vol. control is provided so that two separate inputs such as "mike" and gram, etc., can be simultaneously applied for mixing purposes. AN OUTPUT SOCKET WITH PLUG IS INCLUDED FOR SUPPLY OF 300 v. 20 mA. ad 8.3 v. 1.5 A. FOR A RADIO FEDER UNIT. Price in kit form with easy-to-folow wiring diagrams.

ON ASSEMBLED UNITS. DEPOSIT 31/9 and 8 monthly payments of 31/9.

Cover as illustrated Type 807 output valves are used with High Quality Sectionally 18/9 extra. Wire wound output transformer specially designed for Ultra Linear personal ASSEMBLED UNITS. DEPOSIT 31/9 and 8 monthly payments of 31/9.

Cover as illustrated Type 807 output valves are used with High Quality Sectionally 18/9 extra. Wire wound output transformer specially designed for Ultra Linear Ex S D.B. 30.20,000 c/s. Tone Controls ±1 2 D.B. at 50 c/s.± ±1 2 D.B. to -6 D.E. at 13,000 c/cs., hum and noise 70 D.B. down. Good quality reliable components used. Chassis finish blue hammer. Overall size 12 y 9 x 91s. approx. Power consumption 150 watts. For A.C. mains 200-250 v. 50 c/s. Outputs for 3 and 10 obta speakers. EQUALTOWALE FOR THE CONNOISSEER OR FOR LARGE HALZ, C. BASTRING BASS, etc., etc. We can supply Microphones. Speakers, etc., at keen cash prices or on terms with amplifers. EXPORT ENQUIRIES INVITED.

FULL RANGE OF LINEAR HIGH FIDELITY AMPLIFIERS ALWAYS IN STOCK.

FULL RANGE OF LINEAR HIGH FIDELITY AMPLIFIERS ALWAYS IN STOCK.
GLSA MINIATURE 3 WATT GRAM AMPLIFIERS
For 200-250 v. 50 c.p.s. A.C. mains, Overall size only 111 × 22 × 24 in. Fitted Vol. and Tone
Control with mains switch, Designed, for use with any kind of single player or record changer unit. Output for 2-3 ohm speaker, Guaranteed 12 months. Only 59/6.

ger unit. Output for 2-3 ohm speaker. Guaranteed 12 months. Only 59/6.

R highly sensitive 4-valve quality amplifier for the home, small club, etc. Only 50 millivolts input is required for full output so that it is suitable for use with the latest high fidelity pick-up heads in addition to all other types of pick-ups and practically all makes, Separate Bass and Treble controls are provided. These give full long playing record equalisation. Hum-level is negligible being 71 D.B. down. 15 D.B. of negative feedback is used. H.T of 300 v. 26 mA. and L.T. of 6.3 v. 1.5 a. la available for the supply of a Radio Feeder Unit or Tape Deck pre-amplifier. For A.C. mains input of 200-250 v. 50 c/s. Output for 2-3 ohm speaker. Chassis is not aditve. Kit is complete in every detail and includes fully punched chassis (with baseplate) with the blue hammer finish and point-to-point wiring diagrams and instructions. Exceptional value at only 24/15/-or assembled ready for use 25/- extra, puts 3/6 carriage. Or Deposit 22/- and five monthly payments of 22/- for assembled units.



R.S.C. TRANSFORMERS. Fully Guaranteed. Interleaved & impregnated. WE CAN QUOTE FOR SPECIAL OR STANDARD TYPES IN ANY QUANTITY. OUR FACTORY HAS SUPPLIED LEADING EQUIPMENT MANUFACTURERS AND GOVT. DEPTS. FOR 15 YEARS. MAINS TRANSFORMERS. Primaries 200-250-250 v. 50 c/s. OUTPUT TRANSFORMERS

FULLY SHROUDED UPRIGHT MOUNTING.	
250-0-250 v. 60 mA., 6.3 v. 2 a., 5 v. 2 a. 24-3-3in 17/11	
250-0-250 v. 100 mA., 6.3 v. 4 a., 5 v. 3 a 27/11	
300-0-300 v. 100 mA., 6.3 v. 4 a., 5 v. 3 a	
350-0-350 v. 100 mA., 6.3 v. 4 a., 5 v. 3 a	
350-0-350 v. 150 mA., 6.3 v. 4 a., 5 v. 3 a	
425-0-425 v. 200 mA., 6.3 v. 4 a., c.t. 5 v. 3 a 49/9	
450-0-450 v. 250 mA., 6,3 v. 5 a., 5 v., 3 a	
TOP SHROUDED DROP-THROUGH TYPE	
260-0-260 v. 70 mA., 6.3 v. 2 a., 5 v. 2 a.	
250-0-250 v. 100 mA., 6.3 v. 3.5 a	
250-0-250 v. 100 mA., 6.3 v. 2 a., 6.3 v. 1 a 21/9	
350-0-350 v. 80 mA., 6.8 v. 2 a., 5 v. 2 a 18/11	
250-0-250 v. 100 mA., 6.3 v. 4 a., 5 v. 3 a 25/9	
300-0-300 v. 100 mA., 6.3 v. 4 a., 5 v. 3 a 25/9	
300-0-300 v. 130 mA., 6.3 v. 4 a., c.t., 6.3 v. 1 a.,	
suitable for Muliard 510 Amplifier	
350-0-350 v. 100 mA., 6.3 v. 4 a., 5 v. 3 a 25/9	
350-0-350 v. 150 mA., 6.3 v. 4 a., 5 v. 3 a	
425-0-425 v. 200 mA., 8.3 v. 4 a., 5 v. 3 a 47/9	
ELIMINATOR TRANSFORMERS	
120 v. 40 mA., 5-0-5 v. 1 a	
90 v. 15 mA., 6-0-6 v. 250 mA 9/11	
FILAMENT TRANSFORMERS	
6.3 v. 1.5 a 5/9 12 v. 1 a 7/9	
6.3 v. 2 a 7/6 6.3 v. 3 a 8/11	
0-4-6.3 v. 2 a 7/9 6.3 v. 6 a 17/9	
12 v. 3 a. or 24 v. 1.5 a. 17/9	
AUTO (Step Up/Step Down) TRANSFORMERS	
50-80 watts 110-120 v./230-250 v 11/9	
150 watts 110-120 v./200-250 v	
	2

Standard Pentode 5,000 Ω to 3Ω 5/9

W 311 D/9	
Push-pull 8 watts 6V6 to 3 ohms	. 8/9
Push-pull 8 watts EL84s to 15 ohms	. 8/9
Push-pull 10-12 watts 6V6 to 3Ω or 15Ω	. 16/9
Push-pull 10-12 watts to match 6V6 to 3-5-8 or 150	17/9
Push-pull EL84 to 3 or 15 ohms 10-12 watts	. 17/9
Push-pull Ultra Linear for Mullard 510	. 27/9
Push-pull 15-18 watts, sectionally wound. 6L4 KT66, etc., for 3 or 15 ohms	. 23/9
Push-pull 20 watt high-quality sectionally wound 6L6, KT66, etc., ot 3 or 15 Ω fully shrouded	47/9
MICROPHONE TRANSFORMERS 120:1 High quality, clamped 120:1 High quality Mu metal screened	
SMOOTHING CHOKES	
250 mA., 5 H., 100 Ω 11/9 80 mA., 10 H., 350 150 mA. 7-10 H., 250 Ω 11/9 60 mA., 10 H., 400 100 mA., 10 H., 200 Ω 8/9 1 amp. 0.5 Ω L.T. t	0 4/11
PARMEKO MAINS TRANSFORMERS, Fully a 500-0-500 v. 120 m.A., 6.3 v. 4 a., 5 v. 3 a.	brouded.

MANCHESTER. LEEDS & BRADFORD

Open to callers at the following branches:-5-7 County (Mecca) Arcade, Leeds, I. 54-56 Morley Street (above Alhambra), Bradford: 8-10 Brown Street (Market St.), Manchescer, 2.

(MANCHESTER) LTD. TERMS: C.W.O. or C.O.D. No C.O.D. under £1. Postage 1/9 extra on all orders under £2, 2/9 extra under £5 unless carriage stated. Trade supplied, Post order Mail Order Dept.

29-31 Moorfield Road, Leeds, 12.

HIGH FIDELITY 12-14 WATT AMPLIFIER TYPE A11

PUSH-PULL ULTRA LINEAR OUTPUT " BUILT-IN " TONE CONTROL PRE-AMP STAGES



R.S.C. PORTABLE GUITAR AMPLIFIERS



JUNIOR 6 WATT. High Quality Output, Reparate Bass and Treble "cut" and "boost" controls. Sensitivity 16 mv. High Flux 8tn. Ispeaker. Input cockets for Radio/Tape or Gram Pick-up and Mike Instrument Pick-up. Handsome strongly made cabinet (size approx. 14x 14x 7tn). Finished in attractive and durable polychrome and fitted carrying bandle.

£8.19.6 Carr.7/6. Or Deposit £1 and nine send S.A.E. for leaflet.

Send S.A.E. for leaflet.

SENIOR 10 WATTS. High-Fidelity Push-Pull
output. Separate Bass and Treble "out" and
'boost' controls. Twin separately controlled
high gain inputs so that two instruments such as
full gain inputs so that two instruments such as
fuller. Two Loudspeakers are incorporated in 12in.

P.M. for Bass notes and 1 7×4in, elliptical for
Treble. Cabinet is well made and finished as for

Junior model. Size approx. 18×18×5in. 15 Gns. Plus 10/- carr. H.P. TERMS. DEPOSIT 34/9 and 9 monthly payments 34/9. Both models for 200-250 v. A.C. mains.

COLLARO CONTINENTAL 4 SPEED DE LUXE MIXER AUTO-CHANGERS with TX88 Transcription Cartridge for standard and L.P. records. For normal 200-250 v. A.O, mains. Few only at unrepeatable price of 210/13/6. Cart. 4/6.

Few only at unrepeatable price of 210/19/6. Car COLLARO CONQUEST 4-SPEED AUTO-CHANGERS, With studio pick-up with turnover head, Latest model for 200-230 v. A.C. mains, £6/19/6. Carr. 4/6.
B.S.R. MONARCH AUTO-CHANGERS. Type UAS. 4 speed T/O Pick-up with sapphire stylus £6/19/6. Carr. 4/6.
Any of the above supplied with T/O stereo/monaural head for £1 extra. COLLARO JUMIOS. 4-speed Single Flayers with Hi-Fi T/O crystal pick-up head, £3/19/6.

LOUDSPEAKER IN POLISHED WALNUT FINISHED CABINET, Gauss 12,000 lines. Speech coil 3 ohms or 15 ohms. Only £4/19/6. Carr. 5/- TERMS: DEPOSIT 11/- and 9 monthly payments of 11/-.

12in. 20 WATT 15,000 line l/speakers 15 ohms in Cabinet finished as at 18×8in. 27/19/6 or Deposit 17/9 and 9 monthly payments of 17/9.



R.C.A. TRANSCRIPTION PICK-UPS. Variable Rejuctance type for standard and L.P. Records. Normal price approx. £14. Limited number brand new perfect at £3/19/8.



PLESSEY DUAL CONCENTRIC 12in. P.M. SPEAKERS

SPEAKERS
(a) omas, consisting of a bigh quality 12th, speaker of orthodox, design supporting a small elihoteal speak; or ready wired with choke and condensers to act as tweeter. This high-fidelity unit is highly recommended and condensers to act as tweeter. This high didelity unit is highly recommended for use with our All or any similar amplifier. Bating is 10 watts. Gauss 12,000 lines. Price; Oily \$5,12/6. Or Deposit, 13,9 and 9 monthly playments of 13/9.

HEAVY DUTY EX GOVT. SELENIUM RECTIFIERS

With large square aluminium cooling fins. 12 v. 15 amp. F.W. (Bridge). Limited number. 19/6.

EX. GOVT. MAINS TRANSFORMERS

All 200-250 v. 50 c/s. input.	
Pr. 0-110-200-230-250 v. 275-0-275 v. 100 mA., 6	.3 v.
7 a. 5 v. 3 a	
250 v. 60 mA. 6.3 v. 2 a	
6.3 v. 5.2 a., 6.3 v. 1.5 a., 6.3 v. 0.5 a., 5 v. 3 a.,	ā v.
3 a., 5 v. 2 a., High Insulation, Potted 2	7/9
6.3 v. 2 a., 6.3 v. 1 a., 6.3 v. 2 a., 6.3 v. 0.5 a., 5 v.	3 a.,
6.3 v. 5 a., 5 v. 6 a., Potted 2	7/9
340-0-340 v. 90 ma., 700-0-700 v. 100 m.a., P	otted
2	7/9
AUTO 500 watta 0-215-220-225-230-235-240 v.	Carr.
7/6 2	9/9
50 watte 0.110/190-930/950 t-	9/11

MICRO-AMMETERS

	Scaled in Decibels.	
	mounting	
	Diameter 2fin. appr	
	mounting	
METER RECTI	FIERS 0-5 mA	

EX. GOVT. CASES

Well ventilated black crackle finished, undrilled cover. Size 14×10×8 in. high. IDEAL FOR BATTERY CHARGER OR INSTRUMENT CASE. COVER COULD BE USED FOR AMPLIFIER. Only 9/9, plus 2/9 post.

FIELD TELEPHONES



Complete including bell. Suitable for office, ware-house, factory or outdoor communications. Operate with small dry battery lasting many months. Supplied complete in wooden carrying case. Only 59/6 Carr. 5/-. each.

WAYNE KERR SIGNAL GENERATORS. TYPE CT53



8.9 to 300 megacycles. Output I micro-volt to 10 millivolts. Five position switched attenuator. Variable multiplifier 1 to 10, caibfarted 0-20 db. C.W. square wave and sine wave outputs. Verniar tuned, 6 Band Coil Turret, Potted "C" core Transformers. Stabilized H.T. All voltage supplies including mains, R.F. filtered. External mod. by sine wave from 50 c.p.s. to 10 ke/s. or pulses down to ½ p.c.. Complete with all valves and

charts.

SULTABLE FOR ALIGNING T.V. and V.H.F. BADIO.

For 200-250 v. A.C. mains. Beautifully made to very high standards. Worth over £100. Very 17 Carr. 15/
Ilmited number available at only 688.

EX COVE SMOOTHING CHOKES

000 2 4 1 CO 40 0	11 011100	111111101 01101100	
60 mA. 10 h. 400	obms 3 11	150 mA. 10 h, 100 ohms	
80 mA. 20 h. 900) ohms 5/11	10/11 120 mA, 12 h, 100 ohms 9/9	
100 mA. 5 h. 100	ohms 3/11	200 mA. 5-10 h. 100 ohms 11/9	
100 mA. 10 h. 10	00 ohms 6/9	250 mA. 5 h. 50 ohms 10/9	

VOLTMETEDS

	A O D I III T I T I I O	
0-300 v. A.C.,	50 c.p.s. Diameter 23in. approx.	
M.I. Only		16/9

VARLEY 2 v. 14 A.H. EX GOVT. ACCUMULATORS

New Boxed. Only 5/9 each. 3 for 15/-, plus 3/8 carr.

(Manchester) LEEDS, BRADFORD Ltd. and MANCHESTER

Mail Orders to Head Office and Warehouse, 29/31 Moorfield Road Leeds, 12. For Terms see double page advert., pages 132 & 133.

PRACTICAL WIRELESS SUPER SIX POCKET PORTABLE

6 Transistor Superhet Radio. Full constructional details etc. 1/6. All required parts including attractive plastic case and dial, printed circuit and first grade transistors. Only £9/19/6

V.H.F./F.M. A.M. 4 WAVEBAND RADIO RECEIVERS

Complete in beautiful venered Walnut Cabinet. Covers normal Short, Medium and Long wavebands, plus V.H.F. Brand new and sovered by usual 12 months guarantee. For 2404-250 v. 50 c.p.s. A.C. mains 12 _c Carr 10/-GNS.

RADIOGRAM CABINETS

For callers only. Console type size. Beautiful traditional design. Worth £25 at least. Only 12 gns. Suitable AM/FM 3 waveband chassis £12/19/6. Table model type. Polished walnut finish 39 6. SPECIAL OFFEK OF ABOVE CONSOLE CABINET and CHASSIN. A really exceptional opportunity.

Only 31½ ONS.

RELAYS

Curpenters Type Polarised 2×9.500 turns at 1,685 ohms. Carpenters Type Polarised 2×9.500 turns at 1,885 ohms. 13/9. Miniature Moving Coil Differential Type. Single pole-way, or centre stable. Two colls each 350 ohms. Minimum operating current 140 micro-amps, nominal 40 micro-amps, maximum 8 millismps. Two-way contact current 100 m.s. at 5 v. A.C. or D.C. Size approx. 1½ × ; × ; ii. 13/9. G.E.C. 670 M1092 scaled, wire ends, 4 clovers, platinum. 12/9.

MULTI-METERS

CABY A10 Basic meter, sensitivity 155 micro-amps. A.C. and D.C. Ranges. £4,10,-. CABY B20. Bensitivity up to 10,000 ohms per volt A.C. and D.C. £6/10/-. TAYLOR MODEL 12A. 20,000 ohms per volt. 20 Megs. 20 Ranges. £10. S.A.E. will bring leaflet on any of above.

Open to callers at following branches: 5-7 County (Mecca) Arcade, Briggate, Leeds, 1. 54-56 Morley Street (above Alhambra Theatre), Bradford. 8-10 Brown Street (Market St.) Manchester, 2,

BENSON'S BETTER BARGAINS

INDICATORS, Type 101 with VCR530 and 2/EB91, 2/EF91, 2/R10, new cond., 30/- (post 7/-). Type 1 with VCRX283, 2/EF52, 5/6]6, 1/6V6, 1/EY51, 2/EB91, 3/EF91, RF EHT Generator and 28 kc/s, xtal, 45/- (Rail 7/6). MORSE KEY with buzzer, on board, wired for 4½ v. battery, 8/6 (p.p. 1/6). TELE "F" intercom. sets, good condition, pair 68/-, post free Gt. B. TRANSFORMERS. Open, upright, input 200/250 v. Outputs:—250-0-250 v. 150 mA., 5 v. 3 A. and 6.3 v. 5 A., 25/-. Input 110/230 v. Outputs:—6 v., 2 A. twice, shrouded, 10/6. Potted, "C" core: Input 230 v. Outputs:—5 s.3 v., 0.3 A. (1A. actual), twice, 8/6; Outputs: 510-0-510 v. 275 mA., 375-0-375 v. 83 mA., 5 v. 3 A., 6.3 v. 7 times (17 A.), 45/-. GONDENSERS, block, paper, 8 mid. 250 Vw. 4/-; 600 Vw. 6/-; 4 mid. 2 kWv. 7/6; 600 Vw. 3/6. SWITCH fuse splitter, DP 16 A. 15/-. MONITOR 56, triggered oscilloscope, comprising Indicator 548 and Power Unit 675, 230 v. A.C. input, with cables and circuit. Cathode probe unit extra, 17/6. \$8/10/- (Rail 15/-). MEAD-PHONES, CLR, 7/6. GR100 Noise Limiter assembles with valve, 3/6. NEW M.C. METERS, 3jin. round flush, 50/A, 70/-; 200 µA centre zero, 50/-; 1 mA., centre zero, 45/-; 1 mA., 55/-; 2jin. 1 mA., 22/6; 100 mA., 8/6; 2in. 300 mA., each 8/6; 2½in. Mil. 20 v. A.C., 8/6; 300 v. A.C. 2½in. 15/-; 100 v. A.C., 3½in., 45/-; 150 v. A.C., 8/6; 300 v. A.C., 2½in. 15/-; 100 v. A.C., 3½in., 45/-; 150 v. A.C., M.I., 6in., in case, 45/-. VIBRATORS, Mallory Ge33C 12 v. 4-pin, 7/6; 6 v. 5-pin reversible, 7/6. DRIVES: slow-motion Admiralty 200 : 1 ratio, scaled 0-100 5/6. R1155 S.M." N "type, new, 10/8. VIBRAPAKS 6 v. D.C. to 250 v. 50 mA., smoothed case, 22/6; 12 v. input, 25/- (p.p. 3/6). DYNA-MOTORS (post 3/6). 12 v. to 230 v. 60 mA., 11/6, 6 v. to 250 v. 60 mA., 56/6; Potted 10H, 100 mA., 7/6; "C" 10 H., 250 mA., 12/6; 5H, 400 mA., 10/6. R.F.27, good cond., 18/- (p.p. 3/6). MEATERS: Strips, enclosed, 220 v., 100 watts, 3/6; finned, 115 v., 200 w., 2/-; 230 v. 475 w., 5/-. RELAYS, "Londex," co-axial, small, 12/24 v., 7/6. SWIT-GHES; Wafer: 2

LIST AND ENQUIRIES S.A.E. please. Terms, C.W.O. Postage extra. Immediate despatch

Callers and post: W. A. BENSON (W.W.), 136 Rathbone Road, Liverpool, 15. SEF 6858.

Callers: SUPERADIO (Whitechapel), Ltd., 118 Whitechapel, Liverpool, 1 ROY 1130.

SOCKET SCREWS?

We are specialist distributors and can offer quick delivery of all threads, including B.A. and Unified.

livers SOCKET SCREWS LTD

MOUNT PLEASANT, LEYLAND, LANCS. Phone: Leyland 21202.

SOUTHERN TECHNICAL SUPPLIES

TRANSFORMERS FOR ALL MULLARD AMPLIFIERS
OUTPUT TRANSFORMERS (Secondaries for 3.75 and 15 ohms)
1.44. 5-10 amp, uttra linear, 8.000 ohm, 43%, taypings 30/-, P/P, 2/-,
1.162. 5-10 amp, uttra linear, 8.000 ohm, 28/-, taypings 30/-, P/P, 2/-,
1.100. 5-10 amp, LOW loading, 6.000 ohm, 28/-, P/P, 2/-,
1.149. 7 watt stereo amp, 9.000 ohm, 28/-, P/P, 2/-,
1.149. 3 watt amp, 1.00 loading, 6.000 ohm, 28/-, P/P, 9/-,
1.149. 3 watt stereo amp, 9.000 ohm, 28/-, P/P, 9/-,
1.149. 3 watt stereo amp, 9.000 ohm, 28/-, P/P, 9/-,
1.149. 5-10 amp, and camer, 9.000 ohm, 26/-, 26/-, 26/-, 27/-, P/P, 2/6,
1.55. 5-10 amp, and camer, 9.000 ohm, 4.3 v. 2.5 a., cf. 6.3 v. 2.5 a.,
1.56. 5-10 amp, and camer, 9.000 ohm, 6.3 v. 2.5 a., cf. 6.3 v. 1 a., 27/-, P/P, 2/6,
1.56. 5-10 amp, 2.00-6-90 v. 100 mA, 6.3 v. 2.5 a., cf. 6.3 v. 1 a., 27/-, P/P, 2/6,
1.56. 5-10 amp, 2.00-6-90 v. 100 mA, 6.3 v. 2.5 a., cf. 6.3 v. 1 a., 27/-, P/P, 2/6,
1.57. 5-10 amp, 2.00-6-90 v. 100 mA, 6.3 v. 2.5 a., cf. 6.3 v. 1 a., 38/-, P/P, 2/6,
1.58. 5-10 amp, 2.00-6-90 v. 100 mA, 6.3 v. 4 a. cf. 6.3 v. 1 a., 38/-, P/P, 2/6,
1.58. 5-10 amp, 2.00-6-90 v. 100 mA, 6.3 v. 4 a. cf. 6.3 v. 1 a., 38/-, P/P, 2/6,
1.58. 5-10 amp, 2.00-6-90 v. 100 mA, 6.3 v. 4 a. cf. 6.3 v. 1 a., 38/-, P/P, 2/6,
1.58. 5-10 amp, 2.00-6-90 v. 100 mA, 6.3 v. 4 a. cf. 6.3 v. 1 a., 38/-, P/P, 2/6,
1.59. 5-10 amp, 2.00-6-90 v. 100 mA, 6.3 v. 4 a. cf. 6.3 v. 1 a., 38/-, P/P, 2/6,
1.59. 5-10 amp, 2.00-6-90 v. 100 mA, 6.3 v. 4 a. cf. 6.3 v. 1 a., 38/-, P/P, 2/6,
1.59. 5-10 amp, 2.00-6-90 v. 100 mA, 6.3 v. 4 a. cf. 6.3 v. 1 a., 38/-, P/P, 2/6,
1.59. 5-10 amp, 2.00-6-90 v. 100 mA, 6.3 v. 4 a. cf. 6.3 v. 1 a., 38/-, P/P, 2/6,
1.59. 5-10 amp, 2.00-6-90 v. 100 mA, 6.3 v. 4 a. cf. 6.3 v. 1 a., 38/-, P/P, 2/6,
1.50. 5-10 amp, 2.00-6-90 v. 100 mA, 6.3 v. 4 a. cf. 6.3 v. 1 a., 38/-, P/P, 2/6,
1.50. 5-10 amp, 2.00-6-90 v. 100 mA, 6.3 v. 4 a. cf. 6.3 v. 1 a., 38/-, P/P, 2/6,
1.50. 5-10 amp, 2.00-6-90 v. 100 mA, 6.3 v. 4 a. cf. 6.3 v. 1 a., 38/-, P/P, 2/6,
1.50. 5-10 amp, 2.00-6-90 v. 100 mA, 6.3 v. 4 a. cf. 6.3 v. 1

219.
T.141. 3 watt, 300-0-200 v., 60 mA., 6.3 v. 1 a., cT., 6.3 v. 1 a., 221. P.P. 24.
T.163. 2 watt stère 250-0-250 v., 60 mA., 6.3 v. 2 a. cT., 6.3 v. 1 a., 251. P.P. 346.
T.A. Trans and Rectifier. 270 v. D.C. 100 mA., 6.3 v. cT., 3 a., 325. P.P. 346.
T.B. Trans and Rectifier. 270 v. D.C. 60 mA; 6.3 v. cT., 2 a., 251. P.P. 24.
All transformers fully guaranteed, all shrouded rully except T140 and TB. Write
for our fully illustrated catalogue, with all data.
SPECIAL DFERS T44 and T55, 591. T143 and two T142's, 821. P.P. 346 on both.
Mullard's latest Publication detailing the complete range. "CIRCUITS FOR AUDIO AMPLIFIERS" 246. P.P. 14.

AMPLIFIERS," 8/6. P.P. 17-SOUTHERN TECHNICAL SUPPLIES, 83, Station Road, Portslade, Sussex



RELAYS P.O. TYPE 3000

Built to your own specification Keen Prices Quick Delivery Contacts up to 8-Changeover

	MI	NIATURI	RELA	Y8:		
Siemens High Sp				S.T.C. and		
	H96A	15/6	2Ω	2 C.O.		
$145\Omega + 145\Omega$	H96C	19/6	700Ω			
$500\Omega + 500\Omega$	H96D	22/6	-2500Ω	1 make H	D 4186EE	22/6
$1700\Omega + 1700\Omega$	H96E-	25/-	270002	2 C.O.	4184GE	21/6
Siemens High Sp	eed Open		180Ω	2 m 2 b	M1087	19/6
$100\Omega + 100\Omega$	H85N	15/-	670Ω	4 C.O.	M1092	21/6
$850\Omega + 850\Omega$	H85W	15/-	2500Ω	1 C.O.	M1022	22/6
$1000\Omega + 1000\Omega$	H95A	17/6	5000Ω	2 C.O.	M1052	25/-
ERICSSON SEAL		hly sensi	tive. 70	00Ω 1 C.O	. 24 v.	25/-



MAGNETIC COUNTERS

Counting to 9999. 2-6 v. D.C., 15/- each, post 1/6. 75-230 v. D.C., 15/- each, post 1/6. HIGH SPEED TYPE No. 100c., 35/-, post 1/6.

VEEDER-ROOT MAGNETIC COUNTER. General purpose type with zero reset. 800 counts per minute up to 999,990. 48 volt D.C., 55/-, post 2/6.

post 2/6.

8ATCH WELL THERMOSTATS adjustable between 70°-190° fahrenheit.
0.440 v. A.C., 20 amps., 11in. stem. Fitted cover. 25/-, post 2/6.

ROOM THERMOSTAT. Adjustable between 45 and 75 deg. Fahr., 250 v.
10 amps. A.C. Ideal for greenhouses, etc., 35/-, post 2/-.

80LENOIDS suitable for remote control, mechanical indicators, etc.
12 v. D.C., 400 nnÅ, 30Ω, 3½in. arm, ½in. movement, 5/- each, post 1/6

TERMINAL BLOCKS. 2-way 4/- doz., or box of 50 for 15/-, 3-way 5/doz., 50 for 22/6, post 1/6.

METERS GUARANTEED

MELEVO	GUA	WALLE	
F.8.D.	Size	Type .	Price
100 Microamp	3lin.	MC/FR	80/-
50 Microamp	23 in.	MC/FR	70/-
250 Microamp	2lin.	MC/PR	40/-
500 Microamp	2\in.	MC/FR	37/6
1 Milliamp	2lin.	MC/FR	35/-
2 Milliamp	2lin.	MC/FR	25/-
30 Milliamp	2lin.	MC/FR	15/-
100 Milliamp	2Ĵin.	MC/FR	15/-
200 Milliamp	2½in.	MC/FR	15/-
1 Ampere	2½in.	MC/FR	35/-
3 Ampere	23in.	MC/FR	35/-
5 Ampere	21in.	MC/FR	35/-
10 Ampere	2lin.	MC/FR	35/-
20 Volts	2lin.	MC/FR	35/-
30 Volts	2lin.	MC/FR	35/-
40 Volts	2; in.	MC/FR	35/-
500 Microamp	2in.	MC/FR	25/-
1 Milliamp	2in.	MC/FR	27/6
5 Milliamp	2in.	MC/FR	27/6
10 Milliamp	2in.	MC/FR	27/6
20 Volts	2in.	MC/FR	27/6
30 Volts	2in.	MC/FR	27/6
40 Volts	2in.	MC/FR	27/6
15 Amps	2in.	MC/FR	12/6
3 Amps	2in.	MC/FS	27/6
5 Amps	2in.	MC/FS	27/6
30-0-30 Amps	2in.	MC/FR	15/6
50-0-50 Amps	2in.	MC/FS	12/6
500 Milliamps A.C.		MI/FR	30/-
25 Amps D.C.	21in.	MI/FR	7/6
50 Amps A.C.	4in.	MI/F or PR	65/-
300 Volts A.C.	2½ in.	MI/FR	25/-



Postage on meters 116



Complete list of metres available including the new Taylor pocket-size Multimeter Model 127A. 20,000 chans per volf, 20 megohms, 20 ranges, A.C. and D.C. 210. £10. post 2/6.

300 Volts A.C. 2½in. MI/FR 25/FREQUENCY METERS. 45-55 cycles per second 230 volts, 6in. dla.,
Flush Round. Brand new in maker's box, £10/10/-, post 3/6.
METER RECTIFIERS 250/A 1 M.A., 5 M.A., F.W. bridge, \$/6, post 6d.
METER RECTIFIERS 250/A 1 M.A., 5 M.A., F.W. bridge, \$/6, post 6d.
MMETER. 0 3 amp D.C., tuner mod 32 MC/FR, 6in. 90/-, post 2/6
MIGROAMMETER. 250 F.S.D. 3½in. F.R. Sangamo Mod. S37 Scaled
for valve volumeter. Circuit available free, 55/-, post 1/6.
UNI-PIVOT GALVANOMETER, by Cambridge Instruments, 50-0-50
microamps, dia. 4in. Knife pointer, mirror scale. Complete with
leather carrying case. Ideal for laboratory use, £10, carriage 3/PORTABLE VOLTMETER. 0-160 volts A.C./D.C. accuracy within 2%,
8in. mirror scale, knife pointer, in polished case. A precision moving
iron instrument at a very low price, £4/19/6, post 3/6.
PORTABLE AMMETER. 0-3 amp A.C./D.C. 3in. scale in case with
handle, 35/-, post 2/6.

PORTABLE AMMETER. 0-3 amp A.C./D.C. 5th. scale in case with handle, 35-, post 2/6.

AVO TEST BRIDGES. 220/240 volt A.C. Measure capacities from 5 pf. to 50 mfd, and resistances from 5 ohms to 50 megohms. Valve volt-meter range 0.1 to 15 volts and condensers leakage test, £9/19/6, post 3/-, RACKS—POST OFFICE STANDARD. 6ft. high with U-channel sides. drilled for 19in. panels, heavy angel base, 4ft. 10in. in stock



TELEPHONE SET TYPE "A." Ringing and Speaking both ways on a four-core cable. Carries the voice loudly and clearly over any distance. Two handsets are supplied as illustrated and the set is complete with Pushes, Buzzers, Battery, Plugs and Sockets. We can supply 4-core PVC cable at 100. per yard or 2-core at 3d. per yard extra. Price 75/- set, post 3/6. TELEPHONE SET TYPE "K." The most compact telepione set available as the 41 in. flat battery and buzzer is built in to the hand instrument. Ringing and speaking both ways on twin wire, instrument is complete with 5t. flex. Easily hangs on the wall. Set of two instruments, £5/10/-, post 3/6.

RESISTORS EX STOCK, IN QUANTITY WIRE WOUND, HIGH STABILITY CARBON ETC., BEST MAKES AT LOWEST PRICES.



MINIATURE
MOTOR, 12 v. D.C. Size
MOTOR, 12 v. D.C. Size
MOTOR, 12 v. D.C. Size
MOTOR MOT D.C. Size am. Latest powerful with low consump-tion. Weighs as little as two ounces and totally en-

tion. Weighs as little as two ounces and totally enclosed in polythene protective case. Three position switch; forward, reverse and stop, post 9d. Ask for free length of polythene flexible drive.

7,000 r.p.m., self lubricating and long life sintered bronze bearing, 15/6, post 9d. Ask for free length of polythene flexible drive.

ROTARY CONVERTERS. Input 12 v. D.C. Output 230 v. A.C. 50 cy. 135 watts. The ideal job for T.V. and tape recorders where A.C. mains are not available. \$25/10/-, cge. 10/-. Also available with 24 v. D.C. input at same price.

ROTARY CONVERTER. Input 24 v. D.C. Output 220 v. A.C. 250 watts. Pedestal type with D.P. Ironclad switch, BRAND NEW, £17/10/-, carr. 15/-BATTERIES. Portable Lead Acid type, 6 volts 125 ampere hours. In metal case 16 in. x 8 in. x 1 iii. (Two will make an ideal power supply for our 12 volt Rotary Converters.) Uncharged £6/10/- each, carriage 15/-. 24 volts 85 amperes, £14 each, carriage 15/-. Westinghouse Type B.C.3) will charge three lead acid cells at 15 amps. Input 200/250 volts, 50 cycles A.C. Charging current is regulated by four-position switch and variable resistance for fine control. Fitted with 0/20 ammeter, rotary on/off switch and rewirable fuses. This first-class instrument at the bargain price of £15, carriage 15/-. GEARED GAPACITOR MOTORS. 220-240 v. 50 cy., 30 watts, 300 r.p.m. also spindle for 1425 r.p.m. A powerful and useful motor, 75/-, post 3/6.

4 H.P. CAPACITOR MOTORS. 230/240 volte.



230/240 volts, 50 cycles, 1420 r.p.m. fin. shaft, resilient mounting. Or with in. shaft on Standard foot mounting. Either type, £5/10/- carriage 10/-. VACUUM PUMP AND COMPRESSOR. Edwards type. IV., Jin. shaft, complete with flywheel, couplings, oil filter and union, 26/10/-, post 3/6.

SWITCHES ONE-HOLE FIXING

SWITCHES ONE-HOLE FIXING

Single pole changeover, 3
amp. 250 volts, 1/6 each,
1,000. Double pole on/off, 3 amps. 250 volts, 1/6 each,
1,000. Double pole on/off, 3 amps. 250 volts, with
indicator plate, 3/- each. Double pole on/off, 18
amps. 250 volts, Painton with chrome pear dolly, 5/- each. Single pole
on/off, rotary-type by Lucas, suitable for car dashboard, with chrome front,
5/6 each. Postage on all switches 9d.
8LYDLOK FUSES. 15 amp. with rewirable cartridge fuse. Latest type
G15 M.M. Complete with studs, nuts and washers, 3/6 each, post 6d. Also
available 100 amp., type M.M. G 90, 4/6, post 1/Pedastal type with D.P. Ironclad switch. BRAND NEW, \$17/10/-. Cge. 15/-.
AUTO GABLE waterproof. Single. 14/36. 20/- per 100 yds., post 1/6.
PUMP Electrically Driven by a 24 v. D.C. motor. Works efficiently on 12 v.
Totally enclosed, self lubricating driven through 4 to 1 reduction gearbox
delivering 60 g.p.h./301b./sq. in. Inlet and outlet unions § BSP 37/6, post 2/6.
SIGNAL GENERATOR TYPE 52A. Input 230 volt 50 cycles, complete with
leads, dunnmy antenna. Brand new in transit case. 6 to 52 Mc/s. inclusive in
4 bands with calibration charts. Coarse and fine attenuators. Int. and ext.
mod. Output 0.5 volt to 100mv., impedance 70 and 100(2), £10, carriage 10/FLIGHT TO GROUND SWITCHES. 5C/2828 as used on aircraft. Very
robust, will carry over 100 amps., 25/- each; or in pairs, 50/-, post 3/FANS INDUSTRIAL TYPE 230/240 volt A.C. Capacity Motor, 16in. blades
in housing, adjustable louvres, filter. Brand new, £19/10/-, carriage 25/AIR BLOWER powered by a 230 v. A.C. motor, 15in. fan. Volume of
free air at max. r.p.m. is 1,250 cu. ft. per min. At maximum efficiency
000 cu. ft. per min. Brand new £25, carriage 30/CATHODE RAY TUBES. VCR 139A, 24 in. diam., 30/-; 281, 2in. diam.,
25/-, post 3/-; 5BP1, 5in. diam., 55/-, post 3/-

WILKINSON (CROYDON) LTD. 19 LANSDOWNE RD. CROYDON SURREY

Grams: WILCO CROYDON

BARGAIN OFFERS for the Constructor!

MAURICHURE STANDEN

Sanufacturers brand now, current production offer. Latest
5-valve circuit based on Mullard's famous design. Magio eye
level indicator. Volume and tone controls. T.G.C. printed
circuit already wired. Only power pack and controls
to assemble and wire. Valves EFS6, EOC38, ELS4

EMS4 & EZ80. A sensitive quality recorder at Special
Unit Prices.

Wired printed circuit, power pack components, controls and knobs, etc. P. 8P.

26

Set of 5 valves, as above. P. 8. P. 11. ponents, controls and knobs, etc. P. & P. 25 15 0

Set of 5 vaives, as above. P. & P. 1/- 22 5 0

B.S.R. Monardeck Tape Unit. P. & P. 4/6 28 19 8

Bargain reduction for complete kit. Cart. 5/- 21 6 10 0

Attractive two-tone Cabinet and 9in. x 5in. speaker to house above at special discount price. P. & P. 4/6 18 19 8

Broad Handbook with full details. Post free 2 6

Coliaro Studio Tape Deck can be supplied with modified circuit as alternative for approx. (axtra)

RECORD PLAYER BARGAINS Latest 4-speed models

NEW RELEASE by E.M.I.—4 speed Single Player Unit fitted with latest stereo and monaural xial cartridge and dual sapphire styli. Auto stop and start. A fidelity unit and bargain buy at only £6/12/16, cart. & ins. 3/6.
SINGLE PLATERS. B.S.R. (TUS) 90/-; COLLARO JUNIOR studio P.U. £4/10/-. AUTOCHANGERS. B.S.R. (UAS), £6/19/6; UAS STEEED £7/19/6. B.S.R. (UA14) latest model, £7/19/6. COLLARO CONQUEST, £7/19/6. COLLARO CONTINENTAL £8/19/6.

BARGAINS GARRARD PLAYER UNITS BARGAINS PLAYER UNITS SINGLE PLAYERS WIGHER PLAYERS Model 48P 26/17/6. Carr. 3/6. Model ATA Mt. 2, 27/19/6. Carr. 3/6. Model ATA Mt. 2, 27/19/6. Carr. 3/6. AUTOGRANGERS. Model RC210, With plug-in GCS Head. 10, gns. Carr. 4/6. Transcription Auto Changer Model "A" just released £18/19/6. Curr. 5/-.

AUTO CHANGER RI PLAYER KIT RECORD

A.C. Supply 200v.-250v. A.C. Supply
200v.-25v-tone
cabinet-7amous
B.S.R. Monarch 4speed, fall mixer,
10-record gram
unit. Ful-fi
rtil pick-up
with dual styll
for Std. L.T.
recordings. 2valve amplifier
with quality
neg, feedbask
circuit, volume
and tone comand tone comand tone comformer, NOT the live chass:s type as often
offered in cheap commercial models.
A recommended buy while stocks last!

A recommended buy while stocks issii Ready wired 2-valve Amplifier, complete with 6in. bigh flux speaker.

6in. high flux speaker.

23/19/6; P. & P. 2/6

Two-tone Cabinet, 15in.×13in.×6in.

23/3/s.- P. & P. 3/6

Collaro Conquest (190 v. mode).

Complete 2 unit kit at apocial Autumn

Rargain price.

£12/19/6, Carr. 7/6

Simple assembly, a screwdriver only required.

TRANSISTORS BYA-1st Grade

New	Reduced Pr	rices
MAZDA	MULLARD	G.E.C.
KA101 14/6	OC70 9/6	GET114 9/6
X A102 18/8	OC71 12/6	GET15 12/6
XA103 15/-	OCT72 15/-	Newmarket
XAI04 18/-	OC44 23/6	"Goldtop"

XB102 10/- OC46 21/- V15/10F XC101 10/6 Cermsplum Diodes OA70 2/9; OA81 3/8; GEX34 4/-.

NEW BOXED VALVES GUARANTEED

IT4 6/- IB5, I857/6 384,3V4 7/6 5Z4 9/- 6K7 5/- 6K9 7/6 6Q7 7/6 6V6 6/6 DAF96 9/- DF96 9/- DK96 9/-	EABC80 8/6 ECC84 9/6 ECC80 9/6 ECL80 10/6 ECL80 10/6 EF90 8/- EF96 12/6 EF91 5/- EL41 9/6 EL84 8/6	EZ81 7/8 MU14 8/- PCC84 9/6 PCF80 9/6 PCL83 12/6 PL81 12/6 PL82 9/6 PL83 10/8 PY80 7/8 PY81 9/6 PY81 9/6
DK96 9/-	EY51 9/6	PY82 7/6
DL96 9 -	EY86 10/-	U25 12/6

SPECIAL PRICE PER SET 1R5, IT4, 185 or 384 or 3V4, 25/-DK96, DF96, DAP96, DL96, 35/-6K8, 6K7, 6Q7, 6V6, 5Z4 or 6X6, 32/6.

JASON FM TUNER UNITS

Designer-approved kits of parts for these quality and highly popular tuners available as follows:

STANDARD MODEL (FMT)—as pre-viously extensively advertised. COM-PLETE KIT, 5 gas., P. & P. 2/6. Set of 4 spoc. walvas, 20/4...

Set of 5 spec. valves, 37/8.

MODEL JTV2. Self-powered Switch
Tuned Bi-B2-B3 AM/FM Unit. 5 preset stations, AFC and AGO circuits.
Complets Kit incl. ready-built and
valved Turret Tuner, Bi3712/6, P. & F.
3/6. 4 spec. valves, 32/6 extra.


MERCURY 2 similar to JTV2 less power
pack. Complete Kit han ready-built
turret unit 10 sms. P. & P. 3/6. 4 spec.
valves 25/6.

NEW JASON COMPREHENSIVE F.M.
HANDBOOK, 2/6 post free. 48hr. Aligument Service, 7/6, P. & P. 3/6.

MAINS TRANS. AND QUALITY OUTPUT TRANS. Mid. in our own workshops to top grade spec. Fully interleaved and impregnated. Enquiries welcomed for small production runs, prototypes or individual jobs.

TRANSISTOR PORTABLE

Famous manufacturer's 6x1 design based on Mullard and G.E.O. developments. Printed circuit, 6BVA 1st grade transistors, XA102, XA101 (2), OA70, XB103, XC101 (2) or equivalents. Quality components only supplied to ensure best results at attractive price. Set of 6 BVA Translators and Diode, P. & P. 6d. . 70/-



KNOBS. Modern Continental types, walnut and ivory.
14in. dia. with GOLD RING 1/- ca. Ditto with GOLD CENTRE 1/3 ea.
1/1 in. dia. with GOLD RINGS 9d. ca. Ditto with GOLD CENTRE 10d. ca.
1_ARGE STOCKS—SEND YOUR ENQUIRIES.

Handbook and Circuit details, post free

CRT HTR ISOLATION TRANSFORMERS CRT HTR ISOLATION TRANSFORMERS
Now improved types, low capacity, small size and tag terminated, A.C. 200/250 v. Secondaries Nii, +25%, +50% BOOST for 2 v., 4 v., 6.3 v., 10.5 v., 12 v. or 13 v. tubes.
12/6 each. P. & P. 1/6.

COAX 80 ohm CABLE

Now only 6d. a yard.

High grade low loss Cellular Air Spaced Polythene—in. diam.— Pamous mfr.

BARGAIN PRICES-SPECIAL LENGTHS

20	veli	١.						6			5	1/-	P.	åt	P.	1/6
40	ydi	١.									1	7/6	P.	di	Ρ.	24.
	yde										2	5/-	P.	δi	P.	3/
Co	uple	eF	١,	1	k	3	;	C	al	ble	E	ad i	ock Soc	et ke	te,	1/e

RE-GUNNED TV TUBES NEW REDUCED PRICES

... and now 12 months' guaranteel

All tubes rebuilt with new heater, cathode and gun assembly . reconditioned virtually as new.

12in. £5, 14in. £5/10/-. 17in. £6, etc.

10/- part exchange allowance on old tube

Carr. and ins. 10/-. Compre-hensive stocks-quick delivery.

CONDENSERS—Sliver Mica. All pret values, 2 pl. to 1,000 pl., 6d. cach. Ditto ceramics 9d cach. Tubulars 450 v. T.G.C. etc., 0.01 mid.-01 and 1,7350v., 9d. cach. C.2-1,750v., 1/- cach. 2.5 Hunts 1/6. .5 T.C.C. 1/9. .001 6kv. 5/6. .001 20 kv. 9/6. RESISTORS—FULL RANGE 10 ohms—10 megohms 20%, ½ w. and ‡ w. 3d., ‡ y. 5d. (Miget type modern rating), 1 w. 4d., 2 w. 9d., 10%, Hi-Stab, ‡ w., 5d., ‡ w., 7d., 5%, ½ w., 9d., 1% HI-STAB, ‡ w., 1/8 (10-100 ohms 2/-).

oums 2/*).

PRE-SET W/W POTS. T/V type; 25 ohms—
50K ohms 3/*. 50K—2 Mgs. (Carbon 2/*).

SPEAKER FRETT—Expanded Bronze anodised metal 8×8in, 2/3: 12×8in, 3/*;
12×12in. 4/6; 12×16in., 6/*; 24×12in.

9/*; 38×12in., 13/6, etc., etc.

TYGAN FRET (Contemporary pat,), 12 x 12ip. 2/-; 12 x 18in., 3/-; 12 x 24in. 4/-; etc. LOUDSPEAKERS—P.M. 3 ohms, 29tm., 29tm., 29tm., 21cm., 21cm

Electrolytics All Types New Stock TUBULAR CAN TYPES

25/25 v. 50/12 v. 1 9 8 + 8/450 v. 4/6 50/50 v. 100/25 v. 2/- 32 + 32/275 v. 4/6 8/450 v. 4/350 v. 2/3 50 + 50/350 v. 6/6 16 + 16/450 v. 6/6 60 + 250/275 v. 12/6 32 + 32/450 v. 6/6 100 + 250/275 v. 12/6

Comprehensive range in stock.

VOLUME ONTROLS—5 K—2 Megohms.
ALL LONG SPINDLES, MIDGET TYPE.
1tin. diam. Guar. 1 yr. LOG or Lin.
Ratios less Sw., 3/-. D.P. Sw., 4/6. Twin
gang stereo controls less Sw., 6/6. D.P. Sw
8/-.

7 VALVE AM/FM RADIOGRAM CHASSIS

Valve Line-up: ECC85, ECH81, EF89, EABC80, EL84, EM81, EZ80.

EL84, ÉM81, EZ80.

Three Wavebaad and Switched Gram positions Med. 200-500 m., Long I,000-2,000 m., VHF,FM 88-95 Me/s. Philips Continantal Tuning insert with permeability tuning on PM and combined AM/FM.

IF transformera, 460 Ke/s. and 10.7 Me/s. Dust core tuning all coils. Latest circuitry including AVG and Key. Feedback. Three watt output. Sensitivity and reproduction of a very high standard. Chassis size 131; 46 jin. Helpht 74 in. Edge Huminated glass dial 114; 83 jin. Vertical pointer. Horizontal station names. Gold on brown background. Magio-eye tuning

Magio-eye tuning Aligned and tested ready for use. £13.10.0 Carr. & Ins. 5/-Complete with 4 Knobs—walnut or ivory to choice. Indoor FM aerial 3/6 cvtra.

10 in. Rola (Heavy Duty)

8in. Goodmans special cone

Post & Pkg. 1/6.

As previously announced fresh supplies are now being received, but we regret some slight delay may be experienced in fulfilling orders for this popular item.

dolay may be experienced in fulfilling orders for this popular item.

ONLY A FEW ITEMS ARE LISTED FROM OUR COMPREHENSIVE STOCK. WRITE NOW FOR FULL BARGAIN LISTS, 3d.

Terms: C.W.O. or C.O.D., post and packing up to 11b. 7d.; 11b. 1/1; 3/b. 1/6; 5/b. 2/-; 10/b. 2/9.



RADIO COMPONENT SPECIALISTS

A.C. 300/250 v. operation

70 BRIGSTOCK RD., THORNTON HEATH, SURREY Established 1946.

Tel.: THO 2188. Hours: 9 a.m.-6 p.m. | p.m. Wednesday.

RECORDING TAPE BARGAINS ade. Brand new sealed boxes. EMI let grade. Long Play Stan 3in., 175ft. . 5in., 600ft. . 5in., 850ft. 7in., 1,200ft. 7/-19/-25/-31/5 9/-25/-31/6 45/-250ft. 8500 1,200ft. 1,800ft. SPARE REELS: Emitape, new, boxed. 3in. 3/-, 5in. 3/8, 5\$in. 4/-, 7in. 4/6. SPECIAL PURCHASE. Pamous manufacturers, 1st grade tape, in sealed white Standard Long Play 54n., 600ft. 15/5§in., 850ft. 16/6 7in., 1,200ft. 21/-850ft. 850ft. 1,200ft. 1,800ft. Plastic Tape Reels, special offer. Manufacturers' surplus. 3in. 2/9, 5in. 3/-, 5in. 3/3, 7in. 3/6.

2 WAVEBAND CAR RADIO KIT 12 v. operation Med. & Long Waves



Modern development of the famous Brimar Hybrid vibratoriess car radio circuit. Five latest type Brimar low voltage valves and power transistor. R.P. stage and permeability presiligned Cyldon Tuner Unit provide extremely good sensitivity and signal noise ratio. Printed circuit for easy construction and 7 × 4in. elliptical speaker for fidelity output. Self-contained in neat metal cabinet 8 × 7 × 2 in., with attractive calibrated dial. Speaker and power transistor stage mounted separately approx. 8 × 5 × 3in.

Complete Kit Bargain Price £12.19,6 PAP

Instruction-booklet and parte list available. 3/6 post free.

EXCITING NEW PRODUCT EXCLUSIVE TO RELDA



PICK-UP

MODEL FC-8 Induction Pick-up coil enabling conversations to be picked up without tapping of wires or special telephone circuits. Simply place telephone on the pick-up platform and connect lead to the input of any medium gain amplifier or direct to any tape, disc, or wire recorder. Brand new complete with 5ft. shielded cable

ONLY 16/- P. & P.

Relda Pick-up Coils require no Electrical connections—offer virtually unlimited use.



OSCILLOSCOPE MODEL 74

This basic scope represents one of the finest buys we have ever made. Contains Brilliance, Focus, Gain and 2-speed time base controls. Separate X plate terminals. Signal plate terminals. Signal generator modulated at 2 freqs, over 150-255 Mc/s.

VCR 139A tube, internal A.C. power pack and camplete circuit and technical details.

ONLY 97/6. Carr. 12/6.

PRECISION SIGNAL GENERATOR MODEL SWO-300. 150 Kc/s-300 Mc/s. An outstanding instrument specially designed to cover the wide frequency range from 150 kc/s-300 Mc/s, which covers all the requirements of equipment in general use. Specification:—FREQUENCY RANGE: 150 kc/s-150 Mc/s. on fundamentals (6 bands). 150 Mc/s-300 Mc/s on harmonics. CALIBRATION ACCURACY: within ±1 per cent. MODULATION: Internal and external. ATTENUATION: To —40 db. OUTPUT: Facilities for high and low. POWER SUPPLY: Internal 230 v. A.C. ACCESSORIES: Test leads and instruction manual. Size 7in. x 10in. x 5in. Only £14/19/6. P. & P. 5/6. FULLY GUARANTEED.



AMERICAN LIGHTWEIGHT HEAD SET

They're High and Low Impedance!



ONLY 15/-P. & P. 2/6

These H.S.30 phones are the smallest used by U.S. Air Force. 250Ω imp. using soft rubber miniature ear moulds for maximum music and voice reproduction of the finest quality. Supplied free is a small transformer unit with cord and plug which impedance up to 4,000 Ω.




COMMAND TRANSMITTERS

Complete with all Valves, Crystal etc.

COMMAND RECEIVERS

PERSONAL EARPHONE



socket. Model CR.5 Crystal Earpiece, high imp., Model MR-4 Magnetic Earpiece, low imp.



POST I/-

PORTABLE TRANS/RECEIVER SETS

ONLY 60/-EACH P. & P. 4/-. 2 for £6 post

20/-Set

Batteries

PANS/RECEIVER SETS
Designed for reliable voice intercommunication operating 19 to 10
miles depending upon obstructions
and elevation. Covers the whole
frequency range between 7.4-9 Mc/s.
and is fully tunable on both Trausmitter and Receiver. Operates from
standard dry batteries 3 v. L.T. and
120 v. H.T. Incorporates 3 valves: R.F.
Amplifier, I.F. Amplifier. Second
Detector, Output and Power Amplifier.
Supplied complete with all accessories
comprising dynamic sound powered headphomes, electro magnetic supersensitive
microphone, 4fs. aerial, junction box,
battery connection details and full circuit
diagram.

V.H.F. COMMUNICATION 1392 15 VALVE SUPERHET. Range 95-150 mc/s. (2 to 3 metres). RECEIVER Frequency

Gives reception of Police, Aircraft and Amateur transmissions. Valve line up: 1st and 2nd R.F. Amp. VR.136 (EF.54), 1st Local Oscillator; VR.65 (SP.61), 2 Oscillator Multipliers; VR.136 (EF.54), 3 1.F. Amp; VR.53 (EF.39); A.G.C. 6Q7; Outputs 615; Muting VR.92 (EA.50); Noise Limiter VR.92 (EA.50); B.F.O. 617; Mixer VR.136 (EF.54); Det. Mod. 6Q7. Slow motion tuning, normally crystal controlled, or tunable over 95-150 Mc/s. Power supply required: 240-250 volts at 80 mA., 6.3 volts at 4 amps. Size 19in. x 10in. x 10in. Standard Rack Mounting.

ONLY 26.5.0 CARRIAGE 15/-Gives reception of Police, Aircraft and Amateur



NEW! TRANSISTOR RADIOS With

Miniature Speaker Gives reception over Gives reception over the entire broadcast band. Each kit is supplied with all latest miniature parts including two transistors ferrite rod speaker to coloured plastic case the step by step illustrated instep illustrated in-structions. 4 x 3 x ½in. ONLY 27/6 P, & P, 1/6. Battery 1/- ex,

R.C.A. AR-88 RECEIVERS

SPECIFICATION:

Range: 73-550 kc/s and 1.48-30.5 mc/s.
Power Supply: 110/260 v. A.C.
Power Output: 2.5 W. into 2.5 or 600 ohm line or H.I.

Power Output: 2.5 W. into 2.5 or 600 ohm line or H.I. Headphones. Sensitivity: From 15 to 2.5 μ v per 500 mW. Image Ratio: From 1,000,000 at 60 kc/s to 200 at 28 Mc/s. Circuit: Two R.F. stages (65G7); Oscillator (6J5); Frequency Changer (6SA7); Three I.F. stages (65J7); A.V.C./Detector (6H6): Noise Limiter (6-6): Audio Amplifler (6SJ7); Power Output (6K6); B.F.O. (6-5): Voltage Regulator (VR-150); Rectifier (5Y3); I.F.—455 kc/s. Size: 19½ x 11 x 19½ in. Fully GUARANTEED. Model AR-88 LF., (37/10/-. Carr. 50/-.



1° dia. 70-6000 c/s re-ponse. Brand New Only 6/6 P. & P. 6d.

A C C U M U L A -TORS. 2 voits 16 (unspillable). A.H. Ideal for A.H. (unspillable).
Ideal for 6 and 12
volts supply, etc.
Brand new. Original
cartons. Size 4in. x
7in. x 2in. 5/8 each.
P. & P. 1/6. 3 for 15/-.
P. & P. 3/6. 6 for
27/6. P. & P. 5/-.





TRANSFORME VARIABLE

Input Voltage 230 v. continuously variable output from 0-260 v. ■ GOOD REGULATION. Output voltage is substantially independent of load. ■ SMOOTH CONTROL. Can be set closely to any output voltage within its range. ■ HIGH EFFICIENCY. Very low losses under all load conditions. ■ LONG LIFE. The same as that of any standard fixed-ratio power transformer when operated at rated loads. ■ SMALL SIZE. Smaller than any other type of control of equal power rating. ■ LINEAR OUTPUT VOLTAGE. Continuously adjustable from zero to 30% above line voltage by a 320-degree rotation of the knob. The dial is calibrated to read directly in output voltage at rated line voltage. ■ DIRECT-READING DIALS. All models are supplied with reversible directreading dials. Large white figures, easy to read at a distance. ■ MODERATE TEMPERATURE RISE. Less than 50 degrees C. for continuous use. ■ ADVANCED MECHANICAL DESIGN. Rugged construction—no delicate parts—protected with a strong iron cover.

Current rating 10 amps. £18.5.0

MODEL B.20

Current rating 20 amps. £32.10.0

Mail Orders:

(DEPT. W.) 32a COPTIC STREET, LÓNDON W.C.I.



Callers:

87 TOTTENHAM COURT ROAD, LONDON, W.I. MUS. 9606

Shop at RELDA for EVERYTHING IN ELECTRONICS

PROPS Walk-around Store

52 Tottenham Court Rd., London, W.I • Open 9-6, including Sats., Thurs. 9-1 • LANgham 0141

200 Amp WELDING GENERATORS



Relatively small, but really heavy-duty aircraft quality six-pole shunt-wound self-excited generator with six interpoles delivering 30 volts at up to 200 amps. Requires 8/10 h.p. between 600 and 3,300 r.p.m., clockwise or anti-clockwise rotation according to position of changeover links. Are very successfully driven from tractor take-off pulley or the like. 13in. long, 7in. dla.

ONLY £6.15.0 Carriage paid (U.K. only.)

100 Amp WELDING GENERATORS

Similar to 200 amp, generators described above, but of lesser capacity and approximately two-thirds £4.15.0 Carriage paid. (U.K. only)

30 KVA 115 Volt 400 c/s ALTERNATOR 432.10.0 250 Volt MOTOR-ALTERNATOR SET

Standard 200/240 volt single phase 50 cycle mains input giving 7 KYA of regulated 115 volt 400 cycles output. Input, output and excitation metered.


Full details on request £65.0.0



NOMOTRON DECADE COUNTER TUBES

NOMOTRON DECADE COUNTER TUBES
STC Type G10/241 latest type cold cathode, gas-filled, single pulse, uni-directional decade counter which illuminates numerals on tube face. Operating range—20 kc/s. Cathode output 40 volts, 3.7 mA.
HT supply 310 v. plus. Applications include: tachometers, counting and batching, frequency and time measurement, direct operation of electro-magnetic relays, sequential monitoring of up to 10 different waveforms, etc. Brand New, complete with special base and instructions.

32/6 post paid. 32/6 post paid.



TELEVISION OSCILLOSCOPE

Release of a small quantity of the latest version of the well known APN-4 Indicator Unit from the American Loran Airborne radio navigation system. This provides a golden opportunity to make a serious television servicing and development tool as described in the Wiveless World.

This is a nice looking piece of equipment with a really businesslike inside. Steel, double-decked chassis with fully screened 5CP1 tube in the centre, all high-grade capacitors and resistors, separate tag boards and layout diagrams for individual sections, etc. Modern circuit technique centred etc. Modern circuit technique centred around one type of valve (14 of 6SN7 double-triodes and 8 of 6H6, plus three 6S7 and one 6Sf7), and RCA. 100 kcs Crystal.

Brand New, with W.W. Circuit

£6/10

GEIGER COUNTER

Circuit embodies U.K.A.E.A. patent. Specially moulded case. Currently being supplied throughout the world. Three ranges—highly sensitive.—light—portable—visual and audible response—plus output socket. Idea for introduction to radiation measurement and nucleonic circuitry. Specially written 40-page instruction manual supplied. Batteries £2/15/3 extra.

KIT OF PARTS £4/17/6

Identical parts. Guaranteed per-Manual and printed formance. circuit plates for battery pack supplied (assembled pack £2/15/3 extra). Fully illustrated assembly Spares and service instructions. permanently available.





PORTABLE A.C./D.C. GENERATING SET

Self-contained 80 watt unit on compact chassis delivering 12 to 18 volts D.C. Size only 14x15x8in. Weight 46lb. Spring mounted air cooled petrol engine with fuel tank in base driving integral generator that has heavy duty bridge rectifier feeding D.C. terminal board. Miniature sparking plug. Filtered air intake.

Guaranteed serviceable.

£9 plus 10/carriage.

CARPENTER POLARISED RELAYS

G.E.C. SEALED RELAYS

5,000 ohm double-pole 12/6 changeover 12/6
70 ohm four-pole changeover 10/-670

ANTENNA INDICATOR Remote indication to within



Remote indication to within 1° on precision instrument type flush fitting black crackle indicator with 3in. dial calibrated in 2° steps plus the four cardinals. Simple D.C. wiring (6-30 volt) from specially wound potentiometer in sealed diecast housing with 1in.

drilled spindle transmits accurate signal of horizontal or vertical bearing.

MEGISTORS, 125, 1,000 or 10,000 MEGohms

Brand New, Post Free,

Glass encapsulated 10% tolerance high value resistors for minute grid current applications. Ideal for extending the range of sensitive meters or using in probes to provide a really high impedance input for VTVWs or 'Scopes. One of each value plus any chosen two, the 5 for 10/- post free by return.

3-INCH CIRCULAR SCALE MILLIAMMETER

American panel mounting "Radio Altitude" meter with modern (coil round magnet) movement giving beautifully steady deflection to reading on large dial boldly marked 1 to 4 with sub-divisions in tenths. Supplied with suppressed zero which requires 6.5 mA. for full scale deflection (0 = 1.5 mA.) but pointer is easily re-set to zero by moving conventional hair spring adjuster behind dial, when 5 mA. gives f.s.d. Rear housing incorporates on/off switch (operated by rotating small knob on front face) and 5-pin plug, two pins direct to meter and two to switch. Not new. 17/6, post free.

ROTARY RELAY. Superb, fast acting, brand new precision unit made by Price for RCA. Nominally 12 volt, but mighty lively on 6-volt supply. Two heavy duty single pole changeover contacts and one low current for external circuits, plus one break set that extends coil winding to reduce initial energising current to 50 mA. (at 6 v.) for holding. Solid milled armature, laminated steel frame, $2\frac{1}{6} \times 2\frac{1}{6}$ in. thick, moulded inset dielectric block. A highly recommended spares box buy at 7/6 each, post free.



VENNER TIME SWITCHES

Type T.S.2, first grade precision time switches as supplied to G.P.O. Comprises absolutely silent, self starting, 250 volt 50 c/s synchronous clock mechanism totally enclosed in heavy gauge brass case. Central drive takes detachable dial that revolves to operate sensitive on and off trips for external mains operated circuit. Self contained clock is easily detachable from rear mounting panel (self starting down to 80 v. and keeps running down to


Brand new, in original packings, and with dial and adjustable stops, post paid. 37/6



POWER HIGH OUALITY PACK

Admiralty Rectifier Unit Design 95, totally enclosed in heavy gauge attractive light grey case size 114in. high × 6in. wide × 14in. deep. Admiralty ratings: transformer 400-0-400 at 50mA, 6.3 v. at 1 Amp, 5 v. at 3 Amp for 5U4G. Insulation tested to 3 kV. Two 350 ohm 20 henry 80 mA chokes; Two 4 µF at 600 v. ceramic terminal square canned paper smoothing capacitors. Double pole mains switch, two 2A fuses and two spares all in screw-in holders on front panel. 3-pin 250 v. 50 c/s mains input, and 3-pin output with matching plug on short screened cable providing 650 v. D.C. and 6.3 v. A.C. with common earth. An unusually neat, attractive, high quality unit. Brand New, still boxed New, still boxed

50/- carriage paid. for only



KIT OF BEAM-ECHO AVANTIC PARTS

Due to the exclusive purchase of a large stock of parts originally intended for the Beam-Echo Avantic combined stereo control unit and power amplifier SPA.11 we are able to offer a kit of all the parts necessary to build this superb piece of equipment—complete to the last nut and bolt, with specially prepared assembly instructions, full circuitry and wiring diagrams, plus a full copy of the handbook—at the BARGAIN PRICE of £11 plus 7/6 carriage.

Abridged Specification. Two 7 watt channels switchable for either stereo or 14 watt monaural. Wide-range bass and treble controls, channel and phase reversal. Main and pick-up balance controls. Separate output on each channel for tape. 100-245v mains. Mains outlet socket and tuner power supply provided. Two p.u. and two tape and tuner inputs. 4,8, and 16 ohms output. Six valves and bridge circuit metal rectifiers. 2xECC83 and 4xECL 82. Less than 1% total distortion at 7 watts. Hum and noise 70 dB.

EHT POWER UNIT 846

A small, very neat, lightweight unit of most modern construction providing 1000 volt DC from rectification of self-generated AC. Unit employs a 6C4 oscillator and an EYSI EHT rectifier and incorporates its own HT and EHT smoothing. Requires only 12 or 24v DC for filaments and 250 volts of raw AC to provide the EHT for an oscilloscope etc. Unit also contains a 616 arranged as an independent multi-socket on front panel. Size: $4\frac{1}{2} \times 5\frac{1}{2} \times 5\frac{1}{2}$ in.

Brand New, complete with valves and circuit ... SNIP ... 25 -

bost baid.

1-30-A SIGNAL GENERATOR 100-156 Mc/s 1-30-A SIGNAL GENERATOR 100-156 Mc/s
Modern, portable, battery operated, 5 valve Signal Generator with
alternative crystal or master oscillator, either optionally modulated by
1,000 c/s Hartley oscillator. Large directly calibrated dial with precisions
slow motion drive. Five step and variable attenuator. Supplied with
matching black crackle carrying case for 6 and 135 volt batteries with 10ft.
supply cable, and metal cased 1 mA. test meter for checking crystal
resonance, etc. Brand new. £2/17/6 plus 7/6 packing and carriage.

1-95-A FIELD STRENGTH METER 100-156 Mc/s
Self-contained, tunable-input, valve-voltmeter with telescopic aerial and battery-fed diode rectifier and pentode amplifier for measuring field strength, presence of modulation, and approximate frequency of transmitter. Compensating circuit for state of 1\(\frac{1}{2}\) and 45 volt batteries. In attractive black crackle case. Brand new.
£2/5/- plus 5/- packing and carriage.



28 Volt DC To 115v I phase AC

Self-contained motor generator unit with complementary carbon pile voltage regu-lator, contactor and associated rectifier in lator, contactor and associated rectifier in separate compartment on same base. Continuously rated for 25/28 volts D.C. input with 360 VA output at 115 volts single phase A.C. at 1,600 cycles with a power factor of 1.0. Fan cooled with end plate for blast or internal cooling as required. Type 200. Ref. 5UB/5083. In first class condition. £4.10.0 carriage 7/6

24 Volt DC To 115v 3 phase AC Output 260 Watts. In first class condition. £12.10.0 carriage paid

200/220 Volt DC To 200/250v I phase AC

Output 260 Watts. New, in soundproof cabinet. 49.10.0 carriage paid

24 Volt DC To 26v I phase 400 c/s AC

Output 6 VA. Size 2\frac{1}{2}in. dia. x 4in. long on 1\frac{1}{2}in. high pedestal base. Instrument Instrument quality. As new. £1.10.0 carriage paid

BC.929 SCOPE UNIT

Neat, modern indicator unit especially suitable for quick conversion to attractive general servicing scope. (Suitable circuit diagram and all component values supplied.) Contains fully mumetal screened 3BP1 tube, intensity and focus controls, 3-position rotary switch and 8 potentiometers, plus pre-set, and a pre-set, potentiometers, plus 2×65H7, 2×6H6, 6G6, 6X5 and 2X2 valves. Designed for 24 v. D.C. or 400 c/s A.C. input. Size 14 × 8½in. square. Well known and deservedly popular buy. Offered new, less (unwanted) motor driven aerial 50/switching unit, for post paid.



400 CYCLE CHOPPER

Latest version of U.S.A. Servomechanisms 400 c/s chopper. High quality 6 v. vibrator oscillating between twin contacts for chopping external circuit. Hermetically sealed in octal based can.

Brand New **£2** post paid.

. CHROMEL/ALUMEL THERMOCOUPLE LEADS

7, 10 and 21 foot lengths of flat twin lead 7, 10 and 21 root lengths of flat twin lead -90% nickel, 10% chrome and 95% nickel, 5% aluminium. Total resistance 0.875 ohms. For use with millivoltmeter to read 0 to 1,000°C. Sheathed in heat resisting silicon rubber that will stand 200°C. Price, post paid, 7/6, 10/6 and 21/- respectively.



PROOPS

BROTHERS LTD., 52 Tottenham Court Road, London, W.I

Head Office and mail order enquiries LANgham 0141

Shop hours 9 a.m. to 6 p.m. Thurs. 9 a.m. to 1 p.m. OPEN ALL DAY SATURDAY

POST FREE SNIPS

Double pole knife changeover switch on porcelain base.			
Stemens high-speed relays. 1,000-0-1,000 ohm coils			
Pyrex Aerial Insulators. Four 3in. OR one 8in			7/6 5/-
U.S.A./British co-ax. adaptors. Four for			
G.P.O. mechanical counters. 0-9999			7/6
Bulgin Type M microswitches, new	. 4	for	11/6

RECEIVER TYPE 88

Highly stable, specially accurately calibrated, Marconi design, RAF communications receiver covering 2-20 Mc/s in 4 bands with built-in 600 kcs Xtal reference oscillator for checking dial which can be reset by special panel trimmer control. 11 Valves: 3x6K.7, 6K8, 6J5, 3x6Q7, 6H6, Y63 tuning indicator and VR150-30 voltage regulator. Two stage IF with 8 tuned circuits, Xtal controlled B.F.O. Four position selectivity with audio filters for narrow bandwidth C.W. Fast and slow AVC, high and low noise suppression. A plug-in unit with additional mixer provides a "listening through "guard channel of either 2-4 or 4-7\(\frac{1}{3}\) Mc/s. Receiver $16\(\frac{1}{3}\) \text{y} \text{Y} 11in. Power pack 8 \times 9 \text{Y} 11in. Complete with 200-250 volt AC (or 12v. DC) power pack type 360, and operating and alignment instructions. Used, but in very good condition. Guaranteed serviceable. A sound$

buy indeed at £13.10.0 carriage paid.

ETCH-YOUR-OWN PRINTED

Each contains over 60 sq. in. of laminated board and sufficient chemicals to make dozens of printed circuits, plus comprehen-sive instruction book giving

outs ready for etching. High-quality materials—completely safe to handle—carefully prepared to ensure fine definition and uniform results without laboratory control.



VARIABLE SPEED HYDRAULIC GEARBOX

This specially made oil-filled casing houses an hydraulic torque conversion unit originally precision made by Westinghouse from high quality materials for the U.S. Government at an acquisition cost exceeding £150 each. Highly suitable for lathe head drive, workshop variable speed power take-off, etc.

Basically the unit is a back-to-back mounted, oil submerged, variable displacement hydraulic pump (input shaft) feeding a reversible hydraulic motor (output shaft) so that variation of the pump displacement by manual control gives very fine selection of output speed from zero up to 6% below input speed while a changeover valve in the supply lines to the motor provides instantaneous reverse at any speed. Recommended input speed 500-1,000 r.p.m., maximum power 1½ h.p. Both shafts lin. dia. with Woodruff key.

Tested and fully guaranteed, supplied complete with technical data and performance curves for the remarkable price of £16 only, carriage paid.

POST PAID VALVE BARGAINS

7Z4, EY91, 6AM5, 6AM6, 6C4, 6AL5, CV71 (neon
stabiliser) any 4 for 10/-
6SN7 4 for 12/6; TT15 32/6; QVO.4/7 9/6
Brand New CV.139A CRT. Boxed
STC Miniature Silicon Diodes, 50 volt Peak Inverse.
Output 15v. 0.5A, DC

POST PAID TRANSISTOR BARGAINS

OC.170	27/6;	OC.16	37/6;	Goldtop	V30/10	DP	21/-
Also lead	ding m	ake of 3	v trans	istors		4 for	10/-
Mullard	0A81	Diodes				10 for	10/6

PROOPS BROTHERS LTD.



D.C. GYRO & SERVO MOTOR-CI AUTO PILOT

Beautifully engineered Minneapolis-Honeywell precision gyro, totally enclosed in sealed light-alloy housing about 8 in. cube. Automatic erection and precession correction. Large diameter Dessyn type transmitting potentiometers provide signals corresponding to the magnitud of the deviation of gimbal arms. Powerful D.C. motor coupled through a differential reduction gear to a 4 in. spur driving gear integral with 3 in. dia. spiral groove cable driving drum. Two powerful solenoic clutches and corresponding brakes hold drum rigidly in position o set free for "neutral." Nominally for 26-volt operation, but operate at 12 volts. Size 10×6×8 in.

This is the attractive lightweight American Radio Altimeter that This is the attractive lightweight American Radio Altimeter that superseded the British version. A complete 14-valve radar set covering 420-460 Me/s it ideal for conversion to radio control of models or 70 cm. work. It embodies three self-contained sub-units in separate detachable aluminium cases, follows:



TRANSMITTER A push-pull feed-back oscillator tuneable either side of 445 Mc/s., frequency modulated at 100 c/s by a particularly robust moving coil transducer. Two 955 high frequency acorn valves. Case size only $3\frac{1}{2} \times 6\frac{1}{2} \times 2$ in. plus 2×2 in. dia. for transducer.

RECEIVER

Tuneable to transmitter frequency. Size $3\frac{1}{2} \times 6\frac{1}{2} \times 2in$. Two 9004 acorn valves.

AUDIO AMPLIFIER

Self-contained RC coupled 12SH7, 12SH7 and 12SJ7. Size 3×5×14in. Amplifies the received signal which is passed to detector circuit giving a D.C. voltage proportional to the difference between the transmitted and received (reflected) signal to operate internal relays which pass appropriate correction signals to autopilot and supply external indicator (5 mA meter).

MAIN CHASSIS

The main chassis carries the 3 sub-units and has a further three 12SH7 one 12SJ7, two 12H6 and one VR150 regulator, three 1% wire-wound resistors, one 4-pole changeover relay, two SPCO relays, three twinganged pre-set potentiometers, trimmers fuses, etc. Power supply is derived from a 27-volt dynamotor (charging rate for 24 v. supply) delivering 285 volts at 75 mA.

BRAND NEW, a very useful buy indeed at only £2 plus 7/6 carriage.

Well known American airborne equipment covering 100 to 156 Mc/s. BC625 transmitter has a 6G6 Crystal oscillator with the 2nd harmonic fed to a 12A6 and an 832 tripler stage and finally to an 832 power amplifier giving 8 watts. The BC624 superhet receiver has a 9003 RF and Mixer, three 12SG7 12 Mc/s IF's, 12C8 Detector, 12J5 Audio, and 12AH7 oscillator using 8 to 8.72 Mc/s crystals. AVC, Noise Limiter, and Squelch provided. Output transformer provides 50, 300 and 4,000 ohms. Successful conversion to 2 metres was fully described in CQ. Circuit diagram (unmodified) supplied. In good used condition.

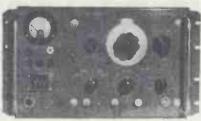
Receiver, chassis only, 10/-

Transmitter, chassis only but including modulation transformer, post paid.

PROOPS BROTHERS LTD., 52 Tottenham Court Road, London, Head Office and mail order convidence of the control of

Shop hours 9 a.m. to 6 p.m. Thurs, 9 a.m. to 1 p.m. OPEN ALL DAY SATURDAY

PRECISION SIGNAL GENERATOR CT53. A modern laboratory standard instrument still in current use



FEATURES

Vernier tuned, Triple screened, 6-Band coil turret covering 8.9 to 300 Mc/s with 72 ohm output from 100 mV down to 1 µV.

Precision decade ladder and silver slide wire attenuator calibrated in voltage and

0-90db. Variable carrier level monitored by cathode follower and VTVM. CW or modulated 30% by 1,000 c/s Sine or Square wave (variable mark/space ratio). External mod, by sine wave from 50 c/s to 10 kc/s. or pulses down to ?\(\alpha\) Sec. Seven B7G Valves, Potted "C" core transformers, Paper capacitors, Stabilised H.T. Selected spare oscillator, pre-aged spare monitor, 100\(\alpha\) A meter. Mains, H.T., Bias and Filament supplies fully RF filtered. Combined cabinet/rack mounting case, Pressure sealed, Desicator, Panel Mains voltage adjustment, Triple fused, in fact, "the lot"!

Offered straight from Service use, complete with calibration book, cables, circuit diagram and principal technical information, checked serviceable and fully guaranteed.

Plus 15/- for careful packing and carriage

£17.10.0



TWIN TURE INDICATORS

Attractive, lightweight, black crackle box $11 \cdot \times 7 \times 13\frac{1}{2}$ in, deep with $4 \times 2\frac{1}{2}$ in, and $3\frac{1}{2} \times 3$ in, square windows on front panel for twin 5FP7 tubes. Neat arrangement of appropriate (independent) controls and variable scale illumination. Totally enclosed detachable magnetic-focusing coils. All connections to rear sockets. Ideal TV monitoring unit as used by many amateurs. Used, but in very good condition, tubes guaranteed O.K. £1/10/0 carriage paid.

MOBILE PUBLIC ADDRESS AMPLIFIERS

Output 10 watts. Made by B.S.R. 12 v. D.C. Supply. Used but in good working order. £3.15.0. Carr. 10/-. A few only less power supply at £2..10.0, Carr. 7/6.

CRYSTALS

British 7-inch Spacing.

3.5 Mc/s-3.8 Mc/s. inc.

7.0 Mc/s.—7.3 Mc/s. inc. 8.0 Mc/s.—8.1 Mc/s. inc. 9/6 ea. Post Paid.

American 1-inch Spacing. F.T.241A.

Available from 20.1 Mc/s.—27.9 Mc/s. in 100 Kc/s. Steps. Fundamental Frequencies 1/54th of the above. 9/6 ea. Post Paid.

Any Crystal Between 2.2 Mc/s.—9.0 Mc/s. Excluding

Brand New, Individually Tested, Fully Guaranteed

LOW-VOLTAGE. HALOGEN-QUENCHED, GEIGER - MUELLER TUBES

Working voltage 400-450. Highly sensitive. Effective length 11.8 cm. Background count 90/minute. Response 30,000 counts/minute. 80-volt plateau. Standard British 4-pin base, stainless iron electrode. Ideal for basic experimentation and instructional demonstration. Circuits of simple all transistor and conventional valve counter circuits supplied on request with each tube.

WALKIE-TALKIES Type 46

This is a later type than those previously available. A really serious job of sound design, crystal controlled, 10 mile range, transmitter and receiver covering any one frequency between 4125 and 7100 kes in 25 kes steps with standard crystal supplied—or any spot frequency between 3600 and 9000 kes with special crystal supplied to order. Brand new, complete with headphones, throat mic., whip-antenna, plugs and leads. Size: 12 x 4 x 64in. Weight 84ib.

Price, with standard crystal

with chosen shot frequency.

with chosen spat frequency crystal £7/15/0 carriage paid

Batteries required; 150, 15, and 3 volts. Transistorised converter to operate from 6v. or 12y, D.C. \$8/10/0 extra

Cold Cathode Trigger Tubes

A sub-miniature cold cathode valve developed by Ericsson primarily for computor work, these GTR. 120W tubes have great pessibilities in a number of experimental electronic automatic control circuits. They have an Anode-Cathode running voltage of 95 to 140 at 4.5 mA, and at 290 anode volts require a trigger current of only 250 microamps to cause the anode to take over the discharge. Typical ionization time = 90 microseconds. They will withstand up to 310 v. with zero trigger voltage without self-igniting.

without self-igniting

MAINS TRANSFORMERS

200-250 volt 50 c/s. post paid 18 70mA. 6.3v at 2A. 4v at 2A. 18 70mA. 6.3v at 2.5A. 5v at 2A. 18 120mA. 6.3v at 3.5A. 5v at 2A.

6.3v at 4A.

6.3v at 8A. 5v at 2A plus 4v at 2A and 6.3v at 2A.

Supplied complete with full performance data in original packs of 100 at the Special Price of

per 100 post boid

10/6 17/6

27/6

8/-

ELECTRIC STOP-WATCH OPERATOR

Simple aluminium stand 4in. square and high with powerful twin solenoids operating a pivoted bar that depresses knob of stop-watch when it is fitted into clips provided on front panel. Designed for precise remote control by 24 volt line to terminals at rear, but works satisfactorily off 12-volt supply. A very useful buy (without watch) for 11/6 post free.

TRANSISTOR AMPLIFIER

Printed circuit, 500 milliwatt push-pull output. Input and output transformers of 3 ohms impedance with two OC.71 and two OC.72. Supplied complete with all condensers, resistors, volume control, etc. 52/6 post paid for only Input 9 volts.

5 Filament only: Special offer

Type 1, 250-0-250 at 70mA. 2, 300-0-300 at 70mA. 3, 350-0-350 at 120mA. 4, 350-0-350 at 300mA.

Complete Units with control boxes.

FOR EXPORT ONLY. PLEASE ENQUIRE.

1934 & 1935 TRANSMITTER/RECEIVER

TRANSMITTER £4 10 0 ... £2 5 0 I.F. STRIP

0

MODULATOR ... £1 5 0 ... £1 10 0

Carriage Paid. WITH CIRCUIT DIAGRAM AND CONVERSION DETAILS.

RECEIVER

PROOPS BROTHERS LTD., 52 Tottenham Court Road, London, Head Office and mail order enquiries Data No. Shop hours 9 a.m. to 6 p.m. Thurs. 9 a.m. to 1 p.m. OPEN ALL DAY SATURDAY

HARVERSON SURPLUS CO. LTD.



HARVERSON SUPERHET 4 KIT

A medium and long wave A medium and long wave superhet, incorporating two I.F. stages modern B9 valves (UCH81, UBF89, UCL83, U785), built-in fer-rite rod aerial. All you need incorporating supplied, from theoretical wiring diagram to last nut

and bolt (main components ready mounted), including an attractive contemporary styled cream plastic cabinet with gold trimmings. Size 114 x 44 x 64in. PRICE £6.12.6. Post 3/6

£5.10.0 STEREOPHONIC AMPLIFIER

Complete with 2 Loudspeakers

Plus 4/6 P. & P.

This is a compact amplifier embodying the latest features and giving a high standard of reproduction, with ample volume. Supplied complete with valves (ECL82, ECL82, EZ80), panel, knobs, etc., and two specially selected 3 Ω matched loudspeakers. We only have a few, and we will never be able to repeat this offer at such a low price! Don't risk disappointment! Order now!

MONAURAL **AMPLIFIER**



This amplifier as illustrated, made by a leading manufacturer. Mul ECC83, EL84 x EL84, EZ80. Mullard valves Bass Treble and Volume on remote panel. Elegant Knobs. OUR PRICE one month only £4/16/6, plus P. & P. 3/6.

CONDENSER/RESISTOR PARCEL

50 mixed P.F. Condensers and 50 mixed Resistors. An assortment of useful values. All popular sizes—all new—a must for the serviceman and constructor ONLY 10/-

COSSOR C.R.T. SNIP 108K 10-inch. New and boxed,

15/-, plus 6/- P. & P. 75K 10-inch. New and boxed, 15/-, plus 6/- P. & P.

ION TRAP MAGNETS To suit the above, 2/9 each. P. & P. 3d.

SPEAKER FRET

Super quality heavily woven fret, 54 inches wide. Usual price, 50/- per yard. P. & P. 1/-. yard. OUR PRICE 12/6 per yard.

TRANSISTOR BARGAINS

- ALL MULLARD FIRST GRADE -OC72 12/-OC72 Matched Pair... 25/-OC45 Green Spot... OC45 Blue Spot.... 15/-OA41 Diode 3/6

Postage on all above 6d.

SPECIAL OFFER DON'T MISS THIS

MULLARD OC. 76 10/6 MATCHED PAIR €1.0.0

Post and packing 6d.

THIS MONTH'S BARGAIN! SUPERHET CHASSIS

Complete and ready for your cabinet, 4 valve superhet chassis. Complete with valves, ferrite aerial, dial and knobs. Valve line up—UCH81, UBF89, UCL83, UY8S. Long and Medium wave coverage.

PRICE £4.19.6 P. & P. 3/6.

CYLDON 12 CHANNEL TURRET TUNERS

TRANSISTOR RECORD PLAYER CASE

A few only—Transistor record player cases in light grey cloth—complete with motor board. Size: 12 x 8 x 6in. 18/6 each. P. & P. 1/9.

MIDGET I.F. TRANS & COILS

A pair of midget 465 kc/s l.F. transformers, plus LW and MW coils, OUR PRICE 10- per set. P. & P. 1/9. Set of l.F. transformers for transistor superhet. 12/6. P. & P. 1/9.

HARVERSON'S A.M. RADIOGRAM CHASSIS



A chassis of distinction, by a famous maker. Covering Long, Med. & Short Waves, plus. gram position, this chassis (Size 15½ x 7 x 6½ in. high) incorporates the latest circuitry, using fully delayed A.V.C., and negative feedback. Controls:—Tone, Vol.-On/Off, W/Change (L.M.S. & Gram) Tuning. Tapped input 200-250 v. A.C. only. An attractive brown and gold illuminated dial with matching knobs, make

this one of the most handsome, in addition to being one of the best performing chassis yet offered. Complete with valves (ECH81, EF89, EBC81, EL84, EZ81), knobs, output transformer, leads etc. OUR PRICE ONLY plus 4/6 post and packing.

BARGAINS IN GRAM & TAPE EQUIPMENT

The WORLD FAMOUS E.M.I. ANGEL TRANSCRIPTION P.U. (Model 17A)



A Pick-up for the connoisseur originally priced at £17/10/0. The last remaining few offered at £4.10.0 Plus P. & P. S/-.

PICK-C	75	CARII	CIDGE	
B	AR	GAINS		
STUDIO P				17/6
ACOS HIC	H	G		17/6
E.U. POW	ER	POIN	Γ	12/6
RONETTE				18/6
G.C.Z	1			16/6
	D 9	D 1/		,

- RECORD CHANGERS -

GARRARD	RC 120/D 1 RC 120 Mk RC 120 Mk RC 121 Mk RC 121 Mk RC 121/40	Mk. 2 . 4D . 4H . I . 4H	7-speed 11 17 17 11 11	12 12 13 14 15 15	ger	£9 £9 £9 £11 £11	00000	0 0 6 6 6	
COLLARO	RC 54 RC 594 Conquest Challenger	4-speed	autochai		1 0,0	£6 £7 £6 £7	19 19 12 19	6 6 6	
B.S.R.	Monarch U TU8 4-spee					£6 £2	19	6	

NOTE: Any of the above with Stereo Cartridge and Fittings, 16/- extra.

Carriage and ins. on each of above S/- extra.

- TAPE DECKS -

LATEST B.S.R. MONARDECI	ols	1	3≩in.	per £7	sei	c.,	
plus 5/6 carriage and insurance TRUVOX MK. III TAPE DECK.	(tapes ex	tra).					

RECTIFIERS FOR BATTERY CHARCERS

12 v. !	amp.					5/	_
12 v. 2	amp.					B/	
12 v. 3	amp.		٠.			D/	
12 v. 4	amp.					4/	
	5 amp		6.		R	5/	-

WIRE WOUND **POTS**

12 Wire wound Colvern Pots-all different values 10/6 P. & P. 9d.

SLOW MOTION TUNERS

500-500 Twin gang condensers with geared slow motion drive. 3/6 each. 36/- per doz. P. & P. 6d.

83 HIGH STREET, MERTON, S.W.19

CHErrywood 3985/6/7

HARVERSON'S SUPER STEREO KIT

The product of a world-renowned manufacturer, this stereo amplifier is composed of a number of compact "ready-built" units, only requiring interconnection. This system has the big advantage of being easily adaptable to fit any cabinet. Each unit is extremely well made from first-grade components, and all valves employed (ECL82, EZ80 range) are genuine Mullard. The comprehensive instructions supplied with each kit make the simple interconnection of units easy even for the novice.

THE KIT COMPRISES ...

TWO MIDGET AMPLIFIERS each capable of 3W output. The reproduction is good, enabling you to get the best from both your stereo or monaural recordings. Both amplifiers are complete with well-designed output transformers providing perfect matching to standard $3-7\Omega$ loudspeakers, and have remote bass, treble and volume controls. Size $5'' \times 2\frac{1}{2}'' \times 3''$ high (each amplifier).

CONTROL UNIT, this is a flying panel fitted with three 2-gang potentiometers, enabling the bass, treble and volume controls of each amplifier to be positioned in the most convenient place in your layout. These dual controls are equipped with attractive cream and gold knobs and an escutcheon is provided for the complete panel.

SEPARATE POWER PACK complete with valve rectifier, although of midget size (5" \times 2" \times $3\frac{1}{4}$ " high), provides power for complete amplifier equipment.

ISOLATED MAINS TRANSFORMER of robust construction is a separate unit and may be mounted independently.

VOLTAGE SELECTION PANEL. Consisting of a panel fitted with the "valve base" type of mains input selector and a channel output socket.

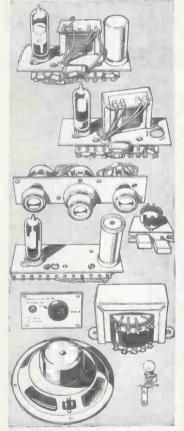
ONE LOUDSPEAKER, a good quality 5-Inch speaker, specially selected for this equipment. (Note: The second speaker may be purchased from us for an additional 14/6.)

CREAM DOUBLE PUSH BUTTON SWITCH of attractive design gives positive on/off switching action.

INDICATOR LIGHT. This pilot light provides visual indication that the equipment is operating, and is complete with an attractive gold-finished escutcheon.

59/6

THE PERFECT PARTNER! B.S.R. MONARCH U.A. 12 STEREO CHANGER Especially suitable for the above amplifier. A few only. OUR BARGAIN PRICE ONLY £9.0.0 plus 5/- carr.



										-			,	
	GUARA	NTEED V	ALVES	* N	EW and	BOX	(ED #	PROMPT	DESPATO	H * P	OST 6d.	per valve	extra	
ACHLDDD	EBF80 9/-	EF91(BVA)		4/6 PX		U25	13/- VP130		P 10/-:6AT6	8/-16K6Q	r 6/6.7B8	5/6/128G	7/35W4	7/-
9/3	EBF89 9/-	8/		9/3 PY			11/9 VP23	6/- 1IA	6/- 6AU6	9/9 6K7G7		7/6 128H		
AC/P 7/-	EBL21 22/-	EL32 4/		8/- PY			25/- VP41	8/- 1LD	3/- 6B8C	3/9 6K8G		7/6 128J7	5/6 42	7/6
AC/P4 7/-	EBL31 22/-	EL33 18/		28/- PY			14/- VP13:		9/9 6BA6	7/- 6K25	18/6 7D6	12/6 128K		15/6
ACSPEN DD 25/9	EC31 7/- ECC81 7/6	EL38 24/ EL41 9/		10/3 PY 9/6 PZ		U50 U76	7/6 VR22(7/- 6BE6	7/6 6L1	14/6 7H7	8/6 128N		GT 8/6
DD 25/9 AC6PEN 6/-	ECC82 7/-	E1.42 9			N4DD		10/6 VR10	2/9 184 5/30 185	9/9 6BG6G 6/- 6BH6		7/6 7Q7	8/6 128L7		10/9
ACVP1/59/3	ECC83 8/8	EL81 15/		16/-	25/-		11/9	7/6 1T4	5/6 6BJ6	8/6 6L6M 8/6 6L7G	9/- 787 7/- 7 Y 4	9/- 8/- 12SQ7	14/- 50CD	6G
ATP4 3/8	ECC84 9/8	EL84 8/			N4VA		15/6 VB110		1/3 6BR7	11/9 6L18	10/3 8D2	2/6 1487	8/- 00CD	28/6
AZ1 9/3	ECC85 9/-	EM84 8/		G/-	14/-		10/6 VR150		25/- 6BW6	8/6 6L19	14/~ 9D2	3/3 15D2	7/3 50L6	
AZ81 11/2	ECF80 11/3	EM80 9/			N25 5/6		28/-	7/- 2X2	4/- 6BW7	8/- 6N7GT		11/9 19AO		10/9
B36 14/-	ECF82 12/S	EM81 9/	6 KTZ41	3/3 PE	N46 6/6	UABC80		A 3/3 3A4	8/8 6C4	3/9 6P28	25/- 10C2	16 9 19BG		0/0
CBL31 22/9	ECH21 22/-	EY51 9/	3 MH41	6/6 PE	N38322/-	UAF42	8/9 VU39	MU SASGT		6/- 607G	7/- 10F1	14/6 20D1	5/ 90	21"
CCH35 22/9	ECH42 9/-	EY86 9/	3 ML4	8/- PE	N220A	UBC 41	8/6 12/1	4) 8/6 3D6	4/6 6C6	4/6 6Q7GT		14/6 20F2	05/- 00	8/-
CL4 11/9	ECH81 8/6	EZ40 7/		16/-			8/9 VU111		7/6 6C31	7/- 68A7G		9/- 20L1	25/n 142B	
CL33 18/~	ECL80 9/3	EZ41 7/			N45DD		10/- W21	11/9 3Q5GT		28/- 6807	7/- 10LD	11 9/6 20P1	25/- 185B	F 30/-
CY31 15/9	ECL82 9/9	EZ80 6/		7/-	25/-		10/6 W76	7/- 384	7/- 6D6	4/8 68H7	5/6 10P1	3 16/6 20P3	22/- 210D	DT 4/3
CV73 5/9	EF22 8/-	EZ81 6/			NA4 14/6		15/6 W77	8/- 3V4	8/- 6CH6	9/9 6SJ7	8/- 10P1	4 18/- 20P4	25/- 210 VI	PT 3/3
D36A 6/-	EF36 4/6	EZ90 7/			12M 7/6	UCH42	9/9 W72	9/9 4D1	2/9 6F6G	7/- 68K7	5/6 12A6	6/- 20P5	22/- 83	9/9
DAF'96 8/3	EF87A 14/-	E1148 1/		LS/- QP		UCH81	9/9 X22	16/9 5R4GY		7/- 68L7G				9/9
DF96 8/6	EF39 5/3	FC13 6/		18/6 R1			15/6 X41C	16/9 5U4G	6/3 6F1	13/- 68N7G			1 8/0	
DH 63 11/6 DH101 11/8	EF40 18/6 EF41 9/8	FW4/500 9/3 GTIC 25/3		8/6 SP		UCL83	11/6 X1013 8/8 Y63	11/6 5V4 8/6 5Y3G	10 9 6F13	13/- 68Q7	8/9 12AU		9/- 302	9/9
DK96 8/8	EF42 10/3	GZ32 11/		5/- SP				9/9 5¥3GT	7/6 6F15 7/8 6F17		11/3 12AU		7/6 304	9/9
DL96 8/6	EF50 8/9	H30 4/		3/3 SP		UF89	8/6 Z21	9/9 5Z4G	8/6 6F33	11/9 6U5/60 16/6	16/- 12AX 18/- 12BA		9/6 305	9/9
DL145 9/8	EF508YL	H63 9/		8/6 T4		UL41	8/6 Z309	61° 57436	9/6 6H6	2/3 6U5G	8/- 12BE		18/6 306	9/9
DM70 7/-	6/6	HL23DD8/					25/- Z359	7/- 6A7	10/8 6H6GT	2/3 6U7G	8/- 12C8	8/6 30F5	9/9 807	6/-
DN41 16/6	EF54 5/6	HL22 6/				UL46	25/- LA3	3/- 6A8G	8/6 6J5GT	4/8 6V6G	5/6 12E1	32/6 30FL1	9/9 954	1/9
EA50 1/8	EF55 9/3	HL41 8/3		1/6 TP		UL84	8/6 1A5G7		6/- 6J5M	8/- 6V6GT		3/3 30L1	18/6 955	3/9
EABC80 8/6	EF80 7/-	HN309 23/		3/6 TP			18/6 1A7GT		5/3 6J6	5/6 6X4	7'- 12,50		19/- 956	3/3
EAF42 9/8	EF85 7/-	K40N 8/		8/8 U1	0 9/9	UU8	25/- IC2	11/ 6AK5	6/- 6J7G	6/- 6X5G		T 10/- 30P12	11/9 5763	-,
EB34 1/9		KF35 8/-		4/8 U1			11/9 TOLOT	11/0 6AL5	6/- 6J7M	8/8 6X5GT	0.0 120 16	21 10/" ODDIA		10/9
EB41 8/-	EF86 11/6	KK32 20/0		1/9 U1			11/9 IC5GT	11/9 3AM5	11/9 6K7G	3/9 6/SOL2		GT 7/- 30PLI	11/9 9002	5/
EBC 33 6/8	EF89 8/-	KLL32 3/-		8/- Ul		UY41	7/_ ID5	11/9 6AM6	4/8 6K7M	6/3 7B6		GT13/- 35L6G	T 9 3 9004	, 5/-
EBC41 8/9	EF91 5/6	KT2 4/1	3 PL83 1	11/- U2:	2 7/6	UY85	6/6 LD6	11/9 6AQ5 -	7/- 6K3Q	7/- 7B7	8/- 12Q7	GT 7/- 25 Y.5	9/3 9006	5/ -

Electronics (FLEET ST.) LO

DEPT. B

152/3 FLEET ST., LONDON, E.C.4

Telephone: FLE 2833

Saturdays 9-1 Business hours: Weekdays 9-6.

STOCKISTS FOR THE FOLLOWING

AMPLIFIERS, STEREO MONAURAL, BY: VERDIK AND QUAD ARMSTRONG ROGERS W.B.

V.H.F. TUNERS BY: ARMSTRONG T.S.L. QUAD

ROGERS, etc.

HI-FI SPEAKERS BY:
GOODMAN W.B.
PLESSEY T.S.L
WHARFEDALE G.E.G W.B. T.S.L. G.E.C. LORENZ

Definitely the last of the remaining stocks of the

AVANTIC BEAM - ECHO HI-FI EQUIPMENT

SP21 STEREO PRE-AMP CONTROL UNIT

A twin channel pre-amp control unit, has 6 inputs for each channel PMPUT SENSITIVITY for 250 M/V or 1.5 V output TUNER 100 and 250 M/V. Tape 100 M/V flats 250 M/V. PICK-UP 5 and 50 M/V. Frequency response: 40 c/s. to 15 Kc/s. TAPE OUTPUT 50 M/V., continuously variable bass and treble controls, loudness control and stereo balance control. Power required 6.3 V. at 1.3 amp. A.C. 350 v. at 5 M/A D.C. Will match any hi-fi amplifer. Manufacturer's price £28/10/-. OUR PRICE now £16/19/6. CAT. and packing 10/-.

AVANTIC PL6-21

AVANTIC PL6-21

High quality monaural power amplifier and preamp, compactly housed and suitable for shelf mounting or cabinet. Two EL84 three Eff86, one ECC83, one EZ81. 30 watts peak; speaker impedance, 4, 8 or 16 ohms. Sensitivity: 4M/V on pickup, 3M/V on tape, 100H/V on tuner, Intermod. distortion 1% at 10W equivalent Sinewave output. Maker's price £28/10/-.

OUR PRICE 19 gns. Post and packing 10/-

AVANTIC SPAII Stereo Amplifier A twin channel amplifier and pre-amp., pushpull output, 10W peak each channel, rumble filter speaker impedance 4, 8 and 16 ohms. Tape output: 100M/V. Continuously variable treble and bass, stereo balance control. Input sensitivity: for 7W, 100M/V radio; 100M/V tape; 650M/V pickup. Manufacturer's price 28 gns. OUR PRICE 19 gns. Post and packing 10/-. STEP 11 stereo pick up pre-amp. unit £4/14/6. STEP 21 **AVANTIC SPAII Stereo Amplifier** P. & P. 2/6. STEP 21 stereo tape pre-amp., £4/14/6. P. & P.

2/6.

ANOTHER SPECIAL HI-FI STEREO OFFER
The famous SP21 Stereo Pre-Amp. Control Unit
specification as above with 2-10 watt ultra linear
power amplifiers, push-pull output, sensitivity
40 M/V for 10 watts output. Harmonic Distortion for 10 watts output. Harmonic Distortion for 10 watts at 1,000 CPS 1%. Hum,
75DB at 10W, output impedances 3, 8 and 16 ohms
Spare power for tuner 250V at 35M/A and 6.3V
at 2 amps, voltage 200/220 A.C. Valves EF86
ECC83, 2-EL84, EZ81, the 3 units making a high
quality stereo combination. OUR PRICE
£39/17/6. Carr. and packing 30/A FFW ONLY

A FEW ONLY

STEREO REPRODUCERS

3 watts each channel. Using 2-ECL82, 1-EZ80, 3 watts each channel. Using 2-ECL82, 1-EZ80, separate balance and tone controls, volume on/off switch, designed for crystal pickup, two tone cabinet 13 x 11 x 5in, blue and grey or beige and grey, 2 matching corner speaker cabinets 10in, wide, 20in, high, 7in, deep, with 8 x 5in, HI-Fitux speakers complete, price £13/19/6. Carr, and packing 5/-.

************* DECCA PORTABLE AMPLIFIER. As supplied in famous DECCAMATIC III.
Complete with small cream knobs. Full range tone and volume controls. Employs ECL82 valve, Metal Rectifier. Size 3 x 3½ x 8 ½in. Only 59/6 plus 2/6 P. & P.
SPECIAL CELESTION 8 x 6in. elliptical high flux loudspeaker to fit. 30/- plus 1/- P. & P.

THE NEW JASON range for CONSTRUCTORS

JTV2 Tuner completely assembled ready

JTV2 Tuner completely assembled ready for use £25/71-.

FMTI FM Tuner, In kit form for cabinet mounting. One of the most popular tuners. Up to 60 miles normal range. Including valves £6/15/-. Power pack kit £2/14/9.

FMT2. In kit form with free standing case with power pack. Including valves £8/19/6.

FMT3. Variable tuner 88-108 mc/s. Variable AFC control dual limiters, approx. 80 mile range, including valves £10/19/6.

JTV2 Tuner self powered switched tuner for FM and TV sound. Both BBC and iTA as required, including valyes £13/19/6.

MERCURY II switched FM/TV sound tuner in kit form for building into cabinet, including valves, £10/10/-. Power pack kit, £2/14/9.

EVEREST 6 s/het transistor portable, p/pull output, high quality speaker, matched transistors, neatly designed case, aerial input for use in car, complete kit £13/19/9. EVEREST 7 transistor s/het portable, p/pull output, high quality speaker, extra RF stage. neatly designed cabinet, aerial input for use in car, all components complete £15/18/9. 2/6 post and pkg. on all the above, S.A.E. for details.

THE POPULAR "VERDIK QUALITY TEN"

10 watt push-pull ultra linear Hi-Fi amplifier with 10 watt push-pull ultra linear Hi-Fi amplifier with pre-amp. control unit. Amplifier Valves EF86, ECCB3, 2-EL84, EZ81. Sensitivity 40m/V for 10 watts, output impedance, 4,8 and 16 ohms, spare supply for tuner, 200/250V, A.C. Pre-Amp. valve EF66. INPUTS Radio 100m/V, cape 100m/V, GRAM LP 50m/V, 78 60m/V, MIC 10m/V, output socket for recording direct to tape recorder Treble between —10DB and +12DB at 10KCS. BASS between —10DB and +12DB at 20c/S. Finished in grey, green, stone enamel, control panel Finished in grey, green, stone enamel, control panel in gold lettering, fully guaranteed. Original price 20 gns. OUR PRICE £14/19/6. P. & P. 7/6.

ANOTHER MANUFACTURERS SURPLUS BARGAIN

The Cossor 4 valve s/het portable. L. and med. wave bands, 5in. speaker, using Ever Ready B126 90VHT, 9AD35 1½ VLT batt. Attractive 2-tone finish in red and grey. Dimensions 9 x 8½ x 4½in. Original price 15 gns. Our price £7/19/6 plus P. & P. 3/-. Batts. 10/- extra. Also suitable mains unit. Original price 63/-. OUR PRICE 39/6 plus 2/- P. & P.

COSSOR BATTERY ELIMINATOR

39'6 plus 2'- Post.

HI-FIDELITY TAPE HEADS
Made by famous manufacturer, Brand new,
Upper or lower track, record/play-back, high
impedance giving up to 12,000 c.p.s. at 74 f.P.S.
output 5 m/volts at 1 KC at 74 l.P.S. Erase heads low impedance.

Only 39/6 per pair. Post I/-. State upper or lower track.

TAPE DECK OFFERS

B.S.R. MONARDECK, uses .52 tape spool-twin track. Single speed, 32 1.P.S. at £8/19/4 twin track. Sing Post & Pkg. 5/-. Post & Pkg. 5/-. Suitable tape amplifier for B.S.R. deck. Completely assembled, 3 watt o/put, valve line u ECC83, ECL82, EL84, metal rectifier, magic eyelvel indicator, frequency response 60 c/s--9,00 c/s, inputs for radio, gram, mlc., superimpose, Ider for monitoring, impedance, tone control, volum control. Dimensions 11½in. x 4in. deep x-6½it high. OUR PRICE £9/15/-. P. & P. 3/6.

FOR TAPE RECORDER CONSTRUCTORS

The new Collaro studio tape deck, using 3 motor 3 speeds at 18, 38 and 79 1.P.S., will take 71 spools, push button controls, £12/19/6, 5/- por and pkg. Well designed tape recorder amplifie (not a kit) for the studio deck, incorporatin Mlc/Gram/Radio Inputs, ext. loudspeaker, superimposing switch, with matching knobs, steparatel mounted mains transformer. Frequency respons 60-10 k/c 3DB at 7.51.P.S., magic eye level Indicato Using ECC83, ECL82 and EM85 and metrectifier. Assembly instructions. The 2 unit 225/10/- complete. Crating and insurance, 17/. Suitable Acos mic. 40 for above; 25/-. A repeat of our previous popular offer. The Collaro Mk. IV tape transcriptor tape decl 217/10/-, crating and carr. 11/6.

The new ARMSTRONG TAPE RE-AMPLIFIER PABO-3, high quality unit, can be use with any Hi-Fl equipment will operate most tay decks, equalisation for tape speeds 3\frac{1}{2}, 7\frac{1}{2}, 151.P.S. can play prerecorded tapes. Valve line up, EF8 ECC82, EM81 and OA81 diode, freq. respons 30-17,000 C.P.S. at 51.P.S. 40-13,000 C.P.S. at 51.P.S. Mic/radio/gram inputs. 20 watts maximup power required, attractive control panel. Complete 16 gns. 3/6 post & pkg. Power pac 62/19/6 extra.



BRAND NEW TY TUBES
CHEAPER THAN REBUILDS
All brand new in famou maker's cartons. (i) 17in rectangular aluminized 6
HRTS. 3 A. current; max anode voltage 16 kV. Usu price £17/5/-. OUR PRIC
(2) 14in. rectangular Tube, 6.3 heaters; .3 am current; max. anode 14 kV.; ion trap; extern conducting coating; B12A base. £7/9/6. Cratin and carriage 12/6.

conducting coating; b12A base. Eriziv. Classiand carriage 12/6.
(3) Ferranti 9in. Tube, round white fluorescence 4 v. heater, max. anode voltage 7 kV. OU PRICE 25/-. Crating and carr. 11/6.

A SNIP FOR CONSTRUCTORS

Build the Labgear Audio Output meter. Two ranges—25 milliwatts to I watt, I watt to 100 watts. Accuracy 5W. Input impedance 3, I and 600 ohms. Printed circuit. All components including 0-IMA moving coil meter and silve hammertone enamel case. Kix complete with instructions 59/6, post and pkg. 1/6.

FOR STEREO ENTHUSIASTS
The new Eagle Stereo balancer audio watt
meter will balance your stereo speaker
system, compensating for variation of acoustics and unmatched speakers. Ideal for
monitoring audio outputs, suitable as a
recording level indicator for your tape
recorder, an improved advantage over
"magic eyes." The AUDIO WATT METER
assists In aligning AM and FM receiver, meter
is calibrated for 0-30 watts for both 3 and 15
Impedances. Cabinet in grey. 7 Gns. P.&P.2/6

TRANSFORMERS

Pri: 230v. 50 c/s. Sec.: 450-0-450v. 220 mA. 5v. 3 amps., 6.3 v. 5 amps., 6.3 v. 3 amps. 42/10/-. Pri: 230 v. 50 c/s. E.S. Sec.: 500-0-500 v. 500 mA. 6.3 v., 500 mA., 6.3 v. 5 amps., 5 v. Pri: 230 v. 60 c/s.

Fris: 230 v. 50 c/s. Sec.: 6.8 v. 5 amps., 6.3 v. 1 amps., 6.3 v. 3 amps., 6.3 v. 1.5 amps., 6.3 v. 2 amps., 6.3 v. 3 amps., 6.3 v. 1.5 amps., 6.3 v. 2 amps., 6.3 v. 3 amps., 6.3 v. 4 amps. £1/12/6. Carr. 5/- each item.

MAINS ISOLATING TRANSFORMER (Gresham). Pri. 230/250 v. Secs. 240-0-240 v. 15. amps., 5 v. 12.5 amps. Potted. Size 7in. x 7½in. x 10½in. Weight 50 lb. Ideal for obtaining. TWO ISOLATED 240 v. lines at 360 watts each. Perfect condition. 80/-. Carr. 10/-. L.T. TRANSFORMERS for Battery Chargers etc. All Pri. 220/250 v. Tapped 50 cycles. Type 048B. Sec. 24, 30, 36 v. 6 amps. 4 x 4 x 4in. £2/9/6. Type 053A. Sec. 12, 24, 30 v. 10 amps. 4 x 5 x 5in. £4/4/-. Carr. 3/6 each item.

AUTO TRANSFORMERS. 0-110, 205, 225, 245 v. Fully shrouded. Terminal block connectors.

Econnectors. Type 063A. 500 w., 4 x 5 x 5in. £3/7/6. Carr. 3/6. Type 064A. 750 w. 4 x 6 x 5in. £3/17/6. Carr. 3/6 Type 065A. 1,000 w. 4 x 7 x 5in. £4/17/6. Carr. 5/-6 kV/A. AUTO TRANSFORMER. 250/110 v.

50 cycles (fully tapped primary and secondary). Capable of 25% over actual rating. Brand new and unused, 415. Carr. 20/-. 20 kV/A. AUTO-TRANSFORMER. 230/115 v. 50-60 cycles, by Jefferies Transformer Co., U.S.A. Perfect condition, 620. Carr. 20/-CONSTANT VOLTAGE TRANSFORMER 190-260 v. primary, sec. 115 v. at 1½ kV/A. (listed at 2 kV/A). Brand new and unused. £25 or £45 per pair. Carr. 10/- each.
E.H.T. TRANSFORMER. 8,000-0-8,000 at 400 mA. Primary 230 v. 50 cycles. Oil filled.

E.H.T. TRANSFORMER. 8,000-0-8,000 at 400 mA. Primary 230 v. 50 cycles. Oil filled. New and in original crates. £25. Carr. 10/-. E.H.T. TRANSFORMER. 1,800-0-1,800 at 1 kV/A. 230 v. 50 cycles primary. Fully tropicalised. New and boxed. £6/10/-. Carr. 10/-. E.H.T.ZTRANSFORMER. 1,100-0-1-1,100 at 250 mA. plus 4 v. L.T. Pri. 200/250 v. at 50 cycles. £5. Carr. 10/-.

HEAVY DUTY REGULATING RESISTOR. 0.25 ohm. 200 amps. Wheel control. £4/15/-. Carr. 10/-.

CONDENSER, oil filled. 240 mfd. 230 v. A.C. or 600 v. D.C. Made in U.S.A. Size 2 lin. x 5\frac{1}{2}in. x 9\frac{1}{2}in. Brand new in original cases. £7/10/-. Carr. 5/-.

ROTARY CONVERTER. 24 v. D.C. input. 230 v. A.C. output at 250 watts. Complete with starting switch. New and unused. £15. Carr. 7/6.

with starting switch. New and unused. £15. Carr. 7/6.
ROTARY CONVERTER. 24 v. D.C. to 230 v. A.C. 50 cycles, 150 watts. Brand new and unused. £8/10/-. Carr. 7/6. Ditto, 100 watts £6/9/6. Carr. 7/6.
ROTARY CONVERTER. Ex-Govt. 12 v. D.C. input, 230 v. A.C. output 50 cycles at 135 watts. Complete in carrying case with lid. Volcage control, sliding resistance, mains switch and 0-300 v. A.C. flush meter. In good condition. £10. Carr. 10/-.
Motor only, without case, etc. Brand new and unused. £8/10/-. Carr. 5/-.

S.T.C. SELENIUM METAL RECTIFIERS. F/B, FOR BATTERY CHARGERS, ETC. NEW AND FULLY GUARANTEED. 6 or 12 v, 1 amp. 10/-; 12 v, 2 amp. 7/6; 24 v, 2 amp. 15/-; 12 v, 2 amp. 15/-; 24 v, 3 amp. 25/-; 12 v, 4 amp. 15/-; 24 v, 4 amp. 30/-; 12 v, 6 amp. 20/-; 24 v, 6 amp. 32/6; 12 v, 10 amp. 35/-; 24 v, 10 amp. 70/-.

A.C.-D.C. RECTIFIER POWER SUPPLY UNITS

110/230 v. A.C. 50 cycles input, 100/110 v. D.C. output max. 2½ amp. Brand new and unused. 44/10/-. Carr. 7/6.
230 v. A.C. 50 cycles input, 200/220 v. D.C. output at 3/4 amps. approx. Good condition. 410. Carr. 10/-.
200/250 v. pri. 110 v. sec. at 4 amps. max. Brand new and unused. £8/10/-. Carr. 10/-.
Type 67. 200/230 v. A.C. 50 cycles input, 240-0-240 v. D.C. output at 1½ amps. (Yalve rectification.) Fitted with switch fuses, regulator and overload controls. Brand new in maker's original crates. £10. Carr. 10/-.

R.C.A. AR88-D RECEIVER Mint condiction. Freq. coverage \$40 Kc/s., 32 Mc/s. 450. Carr. 20/s. Also L.F./s.available. Freq. coverage 75-550 Kc/s., 1.5-30 Mc/s. 445. Carr. 20/s.

GEE BROS. (RADIO) LTD.

15 LITTLE NEWPORT STREET, LONDON, W.C.2, GER. 6794/1453

ADJOINING LEICESTER SO. TUBE STATION-Open 9-6 Weekdays, 9-1 Sat.

OUALITY TEST EQUIPMENT

WAVEMETER CLASS D. Freq. band 1,900 Kc/s. to 8,000 Kc/s. (158-

Kc/s. (158-37.5 metres) in two ranges, 1,900 Kc/s.-4,000 Kc/s. also 4,000 Kc/s.-8.000 Kc/s. Supply 6 v. D.C. input. Complete with twin crystal, spare vibrator, headphones,

original in-struction manual and transit case. Condition as new. £5/5/-.
EVERSHED AND VIGNOLES MEGGER
EVERSHED AND VIGNOLES MEGGER
CIRCUIT TESTER (low reading ohm meter).
2 ranges 0-3, 0-30 ohms. The perfect meter
for continuity and polarity testing, complete
with test leads and ready to use. Brand new.
Only £4/17/6. P. & P. 3/-.

RBIDGE MEGGERS. Evershed and Vignoles



Series 2 condition. 250 v. **£22**. Carr. paid. Leather case avail-able at 20/extra.

MARCONI SIGNAL GENERATOR. TYPE
TF511-F/1. Covering 10-18 Mc/s. 33-58 Mc/s.
150-300 Mc/s. In very good condition. Complete with full technical data and instructions.
Unrepeatable at only £12/10/-. Carr. 20/-.
BRAND NEW CRYSTAL CALIBRATOR
No. 10. (Battery
powered 1.4 v. valves.)
Complete with full
working instructions,
circuit diagram. Carry-



working instructions, circuit diagram, carrying haversack. connecting lead and spare valves. Frequency valves. Frequency range: 1.5 to 10 Mc/s. (nominal) but can ac-

range: 1.3 to 10 Mc/s. (nominal) but can actually be used up to 30 Mc/s. Weight 5lb. Size 7 x 7½ x 4in. Size 7 x 7½ x 4in. Size 7 x 7½ x 4in. ONLY £4/19/6. P. & P. 2/6. MULLARD BRIDGE. Type GM. 4140/1. Mains operated from 100-250 v. A.C. Will test resistances from 0.1 ohm to 10 megohms and condenser from 10pf. to 10mfd. Good condition and complete with instruction booklet. £6/19/6. P. & P. 2/6. TAYLOR VALVE TESTER Model 47A. Input 200-250 v. A.C. Will test all types of English and American valves with filaments from 1.1 v. to 117 v. Perfect condition. Complete with full instruction nanual, £12/10/- Carr. pald. Also MODEL 45A available at £10/10/- VALVE TESTER TYPE 4, 200/230 v. A.C. input. Ex-Govt., in good condition, with des-

VALVE TESTER TYPE 4, 200/230 v. A.C. input. Ex-Govt., in good condition, with descrip, live book containing circuit diagram of Instrument and how to test valves from 1.4 v. to 40 v. With valve holders for Brlt. 4, 5, 7 pin and Octal, U.S., 5 and 7 pin, I/Octal, side contact large Brit., 4 and 9 pin. Acorn and diode. Housed in substantial wooden case with hinged lid. Few only, to clear at £5/19/6. Carr. 7/6.

G.P.O. RACKS 19in. Heavy duty all steel Standard drilling. 5ft. 6in. angle uprights. £3/10/-. Carr. 15/-. 6ft. channel uprights. £5. Carr. 15/-.

10-LINE TELEPHONE SWITCH-BOARDS. For the complete control of 10 extensions (Tele. "F" etc.). Complete with jacks, leads and operator's hand set. Good condition. £9/19/6. Carr. 10/6.
TELEPHONE SETS (TELE "F'

Carr. 10/6.
TELEPHONE SETS (TELE "F")
Housed in Bakelite cases, complete with built-in ringing generators and batteries. Ideal between two or more positions up to practically any distance. Tested before despatched. ONLY 70/-. P. & P. 3/6. 2 sent for 66/10/-. Carr. paid.
TELEPHONE CABLE. Twin one-mile drums (Don 8), £5. Carr. 20/-. Single one-mile drums (Don 3), 50/-. Carr. 7/6.
12 VOLT D.C. AMPLIFIER (Parmeko, Ardente). As new. 15 watt output with 2-EL35's in push-pull. Mike and gram. inputs, tapped output transformer, 69/19/6. Carr. 10/6.
(Suitable hand microphone for above 30/- extra.) EXPONENTIAL HORNS by famous manufacturer of P.A. systems, 15 watt, 25in. long, 20in. square flare 15 ohms speech coil. (Tannoy). Good condition. £7/10/-. Carr. 10/-. NEW P.M. HEAVY DUTY SPEAKERS. Complete with O.P. trans., in all steel bluegrey double grilled cabinet. 6in. 30/-. 8in. 32/6. Carr. 3/6 each.
RE-ENTRANT LOUD HAILERS (Ex-Govt.). Heavy duty 20 watts all-metal 15 ohms. Diameter 15in. leavet 15in. l

RÉ-ENTRANT LOUD HAILERS (Ex-Govt.). Heavy duty 20 watts all-metal 15 ohms. Diameter 15in., length 15in. (approx.). Good cond. £6/10/-. Carr. 10/-. Ditto. Brand new, £8. Carr. 10/-. HEAVY DUTY ALL STEEL TRIPOD STANDS (as illus. Sept. issue). Adjustable, every 6in. to approx. 9ft. 6in. when fully extended. (Folds up to only 4ft. 6in. for storage.) Suitable for outdoor speakers, public address systems, flood-lighting, etc. OUR PRICE £3/10/-. Carr. 5/-. (ideal stand for the above loud hailer.)
TRUYOX/TANNOY LOUD-HAILERS.

With 180 ohm line transformer and condenser, Impedance 7½ ohms, handling capacity 8 watts. Complete in slope-front wooden case. Brand new 25/-. Carr. 4/6.

BAKERS "SELHURST" SPEAKERS ALL BRAND NEW.

ALL BRAND NEW.

SPECIAL NEW ARRIVAL! "ISin. VISCOUNT AUDITORIUM." IS ohms at
400 c.p.s., 35 watts. Flux density 18,000.

OUR PRICE £15.
"12in. P.M." IS ohms, 15 watts, 30-14,000
c.p.s. Our price £4/10/-.
"AUDITORIUM" 12in., 15 ohms, 12 watts,
35-18,000 c.p.s. Flux density 14,500. OUR
PRICE £7/10/-.
"SUPER HI-FI 25" 12in., 15 ohms, 25 watts.

"SUPER HI-FI 25" 12in., 15 ohms, 25 watts 25-20,000 c.p.s. Flux density 17,600. OUR PRICE £9/9/-, Full descriptive specification available. S.A.E.

MOVING COIL MICROPHONE. Complete with 12k. screened lead. £2/10/-. CRYSTAL MICROPHONE. Complete with 12k. screened lead. £2/10/-. Both are recommended for professional use. MICROPHONE STAND (Telescopic). With heavy 8in. dome black crackle base, chromium stand with screw top extends to 5ft. 4in. Will fit above mikes, etc., £2/10/-. Carr. 3/6. CRYSTAL STICK MICROPHONE (G.B.C. MC-24). High fidelity, metal cased, fitted switch and screened lead. 35/-.

COLLARO "STUDIO" TAPE TRANS-COLLARO "STUDIO" TAPE TRANS-CRIPTORS. Brand new in original cartons 3 speeds. \\\\^1_4, 3\\\^2_4, 7\\\\^1_2\) i.p.s. 3 motors, digital counter, etc. Complete with 7in. spool instructions and fixings. A.C. 200/250 v. operation. SPECIAL PRICE £12/10/- only. RECORDING TAPES. Super quality P.V.C. 1,800ft. L.P. 7in. spools, 30/-; 1,200ft, 5td. 7in. 19/-; Empty 7in. spools 3/9 each. Send S.A.E. for current Tape Bargain List.

NEW AND UNUSED ACCUMULATORS 12 v. 25 A.H. 45/-. Carr. 7/6.
2 v. 100 A.H. 75 actual (ex-Govt.) with carrying handle. Size 6½ x 6½ x 3½in. 15/- each. Carr. 3/6.
2 v. 16 A.H., as above. 7½ x 4 x 2in., 5/- each.
P. & P. 2/-. 6 for 24/-. P. & P. 10/-.

AIRBORNE TRANSMITTER RECEIVER AIRBORNE TRANSMITTER RECEIVER TYPE 1986. A mobile 10-channel crystal controlled V.H.F. Tx/Rx. covering 124.5/156 Mc/s. I.F. band width 23 kc/s. Complete (less external attachments) in metal case, with all valves and 24 v. rotary power unit. Used but in first-class condition. ONLY £8/19/-. Carr. paid. Also, complete with control box and all necessary connecting leads, £12, cars. paid.

1961 BARGAINS

in ELECTRONIC EQUIPMENT offered

UNIVERSAL ELECTRONICS

For LABORATORIES

DUMONT FREQUENCY USM-32 Miniature Oscil-loscope 115v. AC power supply. 2½in.-2½in. tube. 0.1v. RMS volt/inch. 10 MEASUREMENTS GENERAL RADIO Type LR1 160 kc/s-10 mc/s...... £200 0 0 supply. 24in. 24in. tube. 0.1v. RMS volt/inch. 10 cps.-4 me/s. ± 24b freq. response. 1 megohm, 28 µµi impedance. 16-200,000 µs timebase. 1-10,000 µs marker. Calibrated vertical amplifier. Trigger 1-2 µs, 45 cps.—516 kc/s. RPS. Attenuator. Cathode follower. Detector probes. NEW. £125 0 0 R.C.A. Wavemeter Type TE149. Accuracy .005%, 2 kc/s-20 mc/s. New, unused. Complete spares and technical manual in £10 10 0 transit case transit case £10 10 U BENDIX Type Frequency Meters:— BC(221, 125 kc/s-20mc/s. £50 0 0 TS173, 90-450 mc/s. £175 0 0 TS174, 90-250 mc/s. £175 0 0 TS175, 80-1900 mc/s. £150 0 0 LM. Preq. Meters, 12520 mc/s. £45 0 0 TS186D Freq. Meter, 10010,000 mc/s. Write for quotation. TS69/AP, 350-1000 absorption £45 0 0 monitor Type 56. High speed pulsed triggered Oscilloscope. Time base 10-20,000 microseconds. Time intervals measured by call-brated X shift ±2%. Y shift meter (up to 500 volts). Ex-Govt. Resonable condition, complete with power supply.... LAVOIE LA6 100-500 me/s, Accuracy .001%. Write for MULLARD High Speed Valve Tester with cards... £10 0 0 £65 0 0 MARCONI Audio Oscilla-MARCONI Universal Im-METROPOLITAN VICKERS pedance Bridge Type 373D£55 0 0 SIGNAL GENERATOR EQUIPMENT AIRMEC AM. FM. Type CT212. AM. 85 kc/s. 32 mc/s. FM. 16 kc/s. 32 mc/s. 1 microvolt 0.1 attenuator MICROWAVE EQUIPMENT meter set mod. and set carrier 0-30 kc/s. F.M. de-vistion. 150-250 a.c. or 12 V. d.c. operation. 12 V. d.c. operation. AS NEW complete..... £45. 0 0 MARCONI Spectrum Analyser, TF984 2,900-3,150 £100 0 0 Valves, type 707A, 728A, from, each £5 0 0 MARCONI Video Osc. | ARCONI Video Oec. | Type 885 and 885/1, 25 c/m. | 2.125 c/m. | 2.120 WAYNE KERR WAYNE KERR 8 Band Q Meter. Designed to measure the time constant, and therefore the "Q" of any 8 band echo box having a time constant between 1 and 8 µs. As NEW condition. Price and details on request. 726 Klystrons. Magnetrons, Waveguide and Microwave components. £75 0 0 E.M.I. Type QD/051, 30 ke/s,-100 mc/s,.... £22 10 0 ADVANCE Type D1. £45 0 0 R.C.A. Type 710, 370-560 mc/s. £35 0 0 BOONTON Type 84, 300-1000 mc/s. £220 0 0 HEWLETT PACKARD Type MI-18733 Range 520-1300 mc/s. Accuracy ±1%. Output voltage 1µV to 100mV. Impedance 1 LV to 100mV. Impedance 50 ohms. Reconditioned completely; with calibration charts and guaranteed accuracy Type 200 A0, Adulo Oucillator, 20 c/s, 20 kc/s, in three bands. Output, 5 watts into 50, 200, 600, -6000 ohms. Metered input an output. Calibrated attenuator Type 200A, 35 c/s. 35,000 c/s. 2 watts. 230 0 0 K BAND **OSCILLOSCOPES** COSSOR Type 339 ...

£35 £115 £125 £70 0 0 0 0 0 0

ō

£35 0 £35 0 ň

1049

ERSKINE Type 13 ... £45 DUMONT Type 241 ... £35 MULLARD Type E800 £35

Tuneable Cavity Valves NEW. Unused 3 cm....

Valves,

Further details of the above and com-prehensive catalogue and Supplement of Equipment available to laboratory engineers.

£5 0 0

RADIO & T.V. Servicemen For

į.					Little Co.
	TAYLOR Model 20A. Circuit Analyser	£14	0	0	HAM RECEIVERS
	30A. Oscilloscope	£22	10	ŏ	R.A.C. AR88LF 245 0 0
	32A, Oscilloscope 2 c/s 100 c/s. with triggering.	£50	0	0	MARCONI CR100 £20 0 0
ĺ	45C, Mutual Conductance Valve Tester	225	0	0	CR150£50 0 0
	454 Volve Toster	a a	0	Ö	EDDYSTONE 640 £22 10 0
Ĺ	65B. Signal Generator.	£15	0	0	740£30 0 0 840£40 0 0
)	45B, Valve Tester 65B, Signal Generator, 100-20 mc/s. 67A, Signal Generator,	29	10	0	HAMMARLUND Super
	100 kc/s240 mc/s	£27	0	0	Pro £30 0 0
	94A, TV#Waveform and Alignment Generator 4-				HALLICRAFTERS
	220 mc/s	£50	0	0	8X28 £40 0 0 New \$38E. £28 0 0
;	92A, Sweep Oscillator, 0-250 mc/s	£24	0	0	New S27, 30 mc/s140
,	171A Electronic Testmeter			ŏ	New S27, 30 mc/s140 mc/s. New S27CA 130 mc/s
	T.V. Pattern Generator. Type WG44. New £62.				230 me/s £50 0 0
	Our price, as new	£37	0	0	WRIGHT & WEIRE
	Ditto, Band One only	£25	0	0	Rec/playback heads. Type FR7, unused £1 15
	BEAMAC Cathode Ray Tube Tester, New 240.				HEATHKIT DX100
	Our price, as new	£30	0	0	(U.S.A.) type. New built. 275 0 0
,	AVO Valve Characteristic				ZENITH 1000 Transis- tor Portable Ali-Waye
,	Meter Roller Panel Valve Tester.	£45	0	0	Transoceanic. As new. \$110 0 0
)	(All modern valves can be				MARCONI Mercury
)	tested with this instru- ment with suitable Adap-				Marine Receiver, 16 kc/s. 40 kc/s. 4 mc/s. In good
	tors)	£10	0	0	condition £125 0 (
)	Latest Valve Data Book for both	£1	10	0	Many others for personal shappers
)	R.C. Bridges, as new, in		10	0	Many others for personal shoppers Inspection invited.
)	R.C. Bridges, reasonable	7		_	AUDIO ITEMS
)	R.C.L. Bridge, as new	£25	10	0	
	Model 40 AvoWeter	210	10	Ŏ	WRIGHT & WEIRE Tape Head R.P. Type FR4 £1 15 (
)	Model 7 AvoMeter Model 8 AvoMeter	£19	ő	Ō	COLLARO Erase 15
	AvoMinors AC/DC AvoMinors, AC/DC, latest	£6	0	0	MARRIOT Rec/Play Head £1 0
	type		10	0	B.S.R. TC8 Xtai
•	ALFA Meter. AC/DC 0-1200 V. New, complete				cartridge £1 5 (TC8/s cartridge £1 15 (
	0-1200 V. New, complete with leads, 0-2 milliamp				TC8/s cartridge 21 15
	range	£5	0	0	AUDIO OSCILLATORS
	FERRANTI AC/DC				FURZHILL 0-10 kc/s £20 0
	Meters, 0-600 v. 0-25,000 ohms	.00	10	0	MARCONI 0-10 kc/s £15 0
9			10	U	B.S.R. 0-16 kc/s £28 0
9	MURPHY Pattern Generators, Band I only	€45	0	0	HEATHKIT O Meter
	Band I and III	£70	Ŏ	ŏ	(U.S.A. built and guaran- teed) £45 0 (
1					SMALL CRYSTAL
-					SMALL CRYSTAL OVEN, 3½" x 3" x 2½".
					230 v. A.C. and 12 v. type, each
	UHF RECEIVERS				
	Type AN/APR4. UHF				S PLEASE NOTE

4. UHF
Range 40-
115 v. A.C.
5-60µV.
can be sup-
n I.F. stage
ds, 4 com-
tely Write for quotation.
5, 1,000
c/s. Xtal
F-2 Video,
2 output.
115 v. A.C.
£125 0 0
Variable Air

Condenser. Duai range.		
35 pf615 pf. New. Un-		
We can quote for calibration.	0	0
we can quote for campration,		

AR88D	£50	0	0
MARCONI CR100		0	0
740840	£30 £40	0	000
HAMMARLUND Supe	ЭГ		
Pro	£30	0	0
HALLICRAFTERS			
SX28 New S38E New S27, 30 mc/s140	£40 £28	0	0
mc/s. New S27CA 130 mc/s.	£35	0	0
230 me/s	£50	0	0
WRIGHT & WEIRE Rec/playback heads. Type			
FR7, unused	£1	15	0
HEATHKIT DX100	OME	_	
(U.S.A.) type, New built	275	0	0

Marine Receiver, 16 kc/s. 40 kc/s.-4 mc/s. In good condition AS NEW ny others for personal shoppers. Inspection invited.

UDIO ITEMS			
VRIGHT & WEIRE Tape Head R.P. Type FR4	£1	15	(
COLLARO Erase		15	(
ARRIOT Rec/Play Head	£1	0	(
S.S.R. TC8 Xtai cartridge TC8/s cartridge	£1 £1	15 15	

AUDIO OSCILLATO	RS		
FURZHILL 0-10 kc/s	£20	0	-
MARCONI 0-10 kc/s	£15	0	-
B.S.R. 0-16 ke/s	£28	0	-
HEATHKIT Q Meter (U.S.A. built and guaran-			
teed)	£45	0	,

MALL CRYSTAL OVEN, 3½" x 3" x 2½". 230 v. A.C. and 12 v. type,

PLEASE NOTE

All equipment under Laboratory heading is reconditioned to makers' specifications and guaranteed.

Those listed under other headings are guaranteed in good working condition.

Our laboratory can undertak reconditioning of electronic instruments or realignmen of receivers to original speci-fication complete with fication complete month Guarantee.

UNIVERSAL ELECTRONICS

22-27 LISLE ST., LEICESTER SQUARE, LONDON, W.C.2 Tel: GERrard 8410 & 4447

Shop Hours: 9.30 a.m. to 6.0 p.m. Thursday 9.30 a.m. to 1.0 p.m OPEN ALL DAY SATURDAY

DOUBLE BEAM 'SCOPE'



For D.C. & A.C. **APPLICATIONS**

Engineered to precision standards, this high-grade instrument is made available at the lowest possible price, incorporating the essential features usually associated with inxury instruments. This "SCOPE" will appeal particularly to Service Engineers and Amateurs. A high rain, extremely stable differential Y-Amplifer (30 mV/c.M.). Provides ample sensitivity with A.C. or D.C. inputs. Especially suitable for measurement of transistor operating conditions where maintenance of D.C. levels is of paramount importance. Push-Pull X amplifier, Flyback suppression; Internal Time base Sean Waveform available for external use; pulse, output available for checking T.V. Line O/P Transformers, etc.; Provision for external X 1/P and GRT. Brightness Modulation. A.C. mains 200/250 v. 219/17/9. plus P. & P. 7/6 or 50/- deposit, plus P. & P. 7/6 and 12 monthly payments of 33/4.

FULL 12 MONTHS' GUARANTEE INCLUDING VALVES AND TUBE

ALIGNMENT ANALYSER TYPE MC12

A.C. MAINS, 200/250 voits. Provides:—
"WOBBULATOR" (SWEPT PREQUENCY)
OPERATION, for FM/TT alignment linear
frequency sweep up to 12 Mo/s. From
400 Kc/s—30 Mo/s. CAPACITANCE
MEABUREMENT. Two ranges provided
0-60 pf. and 0-120 pf. SPECIAL PAGILITY enables true resonant frequency, of any
tuned circuit I,F. transformer, etc. to be
rapidly determined. Cash price 26/19/6 and
5/- P. & P. H.P. terms 25/- deposit and 5/P. & P. and 6 monthly payments of 21/6.



00000

CHANNEL TUNER

Will tune to all Band I and Band III stations. BRAND NEW by famous manufacturer. Complete with P.C.C. 84 and P.C.F. 80 valves (in series) I.F. 16-19 or 33-38. Also can be modified as an aerial converter (instructions supplied). Complete with knobs.

32/6 Plus 3/6 P. & P.

HEATER TRANSFORMER
To suit the above, 200-250 v. 6/- Plus 1/6 P. & P.

B.S.R. MONARCH UA8 with FUL-FI HEAD



4-speed plays 10 records 12in., 10in. or 7in. at 16, 33, 45 or 78 r.p.m. Intermixes 7in., 10in. and 12in. records of the same speed. Has manual play position; colour brown. Dimensions: 12jin. x 10jin. Bpace required above baseboard 4jin., below baseboard 2jin. Fitted with Ful-Fi turnover crystal head. £6/19/6. Plus 5/-P. & P.

STEREO HEAD £7/19/6 Plus 5/+ P. & P.

LINE E.H.T. TRANSFORMER

With built-in line and width control. 14 KV. Scan coll, 90° deflection, on ferrite vokes. Frame O.P. transformer 500 pf. 18 KV. smoothing condenser. Can be used for 14in., 17in. or 21in. tubes.

Complete with culrcuit diagram. 29/6
4/- P. & P.

As Above

£2.10 Plus

but for 625 lines FOCUS MAGNET suitable for the above (state tube), 10/-. 2/6 P. & P.

MAINS TRANSFORMERS

All with tapped primaries 200-250 volts.

0-160, 180, 200 v., 60 ms., 6.3 v. 2 amps., 10/6, 280-0-280, 80 ms., 6.3 v., 2 amp., 6.3 v., a mp., 10/6. 350-0-350, 70 ms., 6.3 v. 1 amp., 6.3 v. 2 amp., 10/6. 250-0-250, 70 ms., 6.3 v., 2 amp., 10/6. 250-0-250, 70 ms., 6.3 v., 6

SURFACE BARRIER TRANSISTORS 7/6 each.

type SB 305, 15 Mc/s.

100% AUDIO TRANSISTORS

5/- each.

BATTERY RECORD PLAYER AND AMPLIFIER

Incorporating 45 r.p.m. "Starr" motor, "Acos" orystal pick-up, 3 transistor push-pull amplifier complete with transistors. Output 500 milliwatts, 49/8 plus 3/6 P. & P.

SIGNAL



£6/19/6

GENERATOR

Covering 100 Kc/s.-100 Mc/s. on fundamentals and 100 Mc/s. to 200 Mc/s. on harmonics. Metal case 10lm. x 6 lm. x 5 lm., grey bammer finish. Incorporating three miniature vaives and Metal Rectifier. A.C. Msins 200/250 v. Internal Modulation of 400 c.ps. to a depth of 30%. Modulated or unmodulated Br., output continuously variable 100 millivoits C.W. and mod. switch. variable A.F. output. Incorporating magic-eye as output indicator. Accuracy plus or minus 2%.

2%. Or 25/- deposit and 6 monthly payments of 21/6. Post & Packing 5/- extra.

SIGNAL GENERATOR

Coverage 120 Kg/s. —230 Kc/s. 2.75 Mc/s. —900 Kc/s. —27.5 Mc/s. 2.75 Mc/s. —8.5 Mc/s., 8 Mc/s. —28 Mc/s., 16 Mc/s. —6.6 Mc/s., 28 Mc/s. —6.6 Mc



£4/19/6 Or 25/- deposit and 4 monthly payments 21/6. P. & P. 5/- extra.

SIGNAL & PATTERN GENERATOR

£6/19/6

ov p s of \(\begin{align*}{0cm} \) \(\begi



CYLDON TURRET TELETUNER

1 F 34/38 Mcs. Brand new complete with biscuit for channels 2, 4, 8 & 9.

less valves 10/- plus 2/6 P. & P. (Valves required P.C.C., 84 & P.C.F. 80.) Pair of knobs to suit above, 3/6.

3-TRANSISTOR POCKET RADIO

INCORPORATING MINIATURE SPEAKER

Plus GERMANIUM DIODE and PRINTED CIRCUIT

Size $3\frac{1}{4} \times 4 \times \frac{7}{8}$ in.

Incorporating Ferrite Rod Aerial, Two Surface Barrier Transistors and one Audio. Tunable over medium and long waves.

To build 39/6 Plus I/6 P. & P. ALL PARTS SOLD SEPARATELY Circuit diagram 1/6, free with kit.



All transistors guaranteed 100%



8 WATT PULL AMPLIFIER
COMPLETE WITH CRYSTAL MIKE AND
Sin. LOUDSPAKER
A.C. mains 269/260 v. Size 104in. x64in.x
2/lin. Innorporating 6 valves. Hr. pen,
2 triodes, 2 output pens, and rectifier.
For use with all makes and types of pick-up and mike. Negative feed-back. Two inputs,
mike and grams, and controls for same.
Separate controls for Bass and Treble lift.
Response flat from 40 cycles to 15 Kels.
±2 40; 4 4h. down to 20 Ke/s. Output
8 watte at 5% total distortion. Noise level
40 db down, all bum. Output transformer
tapped for 3 and 16 ohm speech coils. For
use with 8td. or L.P. records, musical
instruments such as Guitars, etc.

244.19.6 Plus P. & P. 7/6.
monthly payments of 23/-.

Or £1 deposit, plus P. & P. 7/6 and 4 monthly payments of 23/-.

AMPLIFIER PORTABLE

On printed circuit for A.C. Mains 200/250 v. Size 4in. x 3in. with tone and volume control. Valves: ECL82 and EZ80, 39/6. P. & P. 2/6

RADIO AND T.V. COMPONENTS (ACTON) LTD. 23A, ACTON HIGH STREET, LONDON, W.3

GOODS NOT DESPATCHED OUTSIDE U.K. ALL ENQUIRIES S.A.E.

T.C.O. "CATHODRAY" VISCONAL TYPES. 1 mfd., 2 kV, wkg, 7/8 each. 0.25μF., 4 kV. wkg, 7/8 each. 0.15μF., 5 kV. wkg., 7/8 each. 0.15μF., 5 kV. wkg., 7/8 each. 0.15μF., 5 kV. wkg., 7/8 each. 0.5μF., 5 kV. wkg., 7/8 each. 0.5μF., 2.5 kV. wkg., 6/8 each. 0.25μF., 2.5 kV. wkg., 6/8 each. 0.025μF., 6 kV. wkg., 7/8 each. 0.025μF., 2.5 kV. wkg., 6/8 each. 0.0025μF., 6 kV. wkg., 6/8 each. 0.0025μF., 6 kV. wkg., 6/8 each. 0.0025μF., 5 kV. wkg., 6/8 each. 0.0025μF., 2.5 kV. wkg., 4/8 each. 0.0025μF., 2.5 kV. wkg., 4/8 each. 0.0025μF., 2.5 kV. wkg., 4/8 each. 0.0025μF., 3 kV. wkg., 4/6 each. 0.0025μF., 3 kV. wkg., 4/6 each. 0.0025μF., 3 kV. wkg., 4/6 each. All the above are tubular and mounting.

BLOCK PAPER TYPES. 10 mfd., 1,500 v. wkg. 15/- each, post 3/6. 8 mfd, 1,200 v. wkg. 11/6 each. 6 mfd. 500 v. wkg. 5/6 each. 4 mfd. 800 and 750 v. wkg. 4/6 each. 4 mfd. 1 kV. 5/6 each. 4 mfd. 1 kV. wkg. 6/6 each.



25FT. AERIALS

Super quality very heavily galvanised steel tubes, no guy ropes needed, four 5ft. 2in. dia. steel tubes fit into eeramic insulated base, these are then pegged to the ground. Aerial mast in four sections steel tubes 21in. dia., tapering to lin. at top of mast. Complete aerial with all poles, base and stakes, etc., £12/10/-. Weight packed 21 cwt.



GRAHAM GEARED MOTORS

115 v. A.C., 1/6th H.P., variable speed box 0-166. Size of unit, 14 x 9 x 8in. £8/10/-, Carr. 10/-.

INDICATOR UNIT Type I-182-c (U.S.A.) 3in. tube 3DPl, 1 rectifier 2 x 2 and 3 x 6AG5, with controls, etc. In a neat metal box 11 x 6 x 6in., 50/- each. Post 2/6. ROTAX CONVERTORS Type 8A, 24 v. D.C. input, 115 v. A.C. at 1.8 amps., 400 c.ps. 3-phase. Just the job for the laboratory or experimenting. £6/10/- each. Carr. 7/6 ea. U.S.A. B-B/APN-4 RECEIVERS, designed for RDF. Valves 1-68N7, 4-68K7, 1-VR105, 1-5U4G, 1-68L7, 3-684G, 2-879/2, 1-68J7, all GT type. Complete unit with transformers, condensers, etc. As new, first-class condition. Price 65/- each. Packing and carriage 7/6.

MODULATOR UNITS, MD 7/ARC5. 2 x 1625. 12J5, VR150. Modulation transformer, 5 Relays, etc., 32/6 each. Post 3/6.

MOVING IRON METERS. 0-100 amps. 6in. scale, at £2; 90-180 v., 4in. scale at

35)-. Fost 31-.

AMERICAN L.T. TRANSFORMERS. Potted type, finished in black crackle and very conservatively rated. (1) 230 v., input 2 x 6.3 volts CT, at 3 amps. and 6.3 volts at 3 amps. output, 18.3 each. (2) 250 volt input, 2 x 6.3 volts at 3 amps., and 6.3 volts CT, at 3 amps. output, 17/6 each. (3) 230 volts input, 28 volts at 2 amps. and 2 volts at 1 amp., 12/6 each. (4) 230 volts input, 3 x 6.3 volts at 3 amps. CT, 1, 6.3 volts 3 amp, 22/6 each. (All these transformers are new and boxed, please include postage 3/6 each.)

CATHODAY TUBES, CV 1526 (3EGI) 3 inch fil. 4 voits. Anode 1,300 voits, Base same as 1394, U12. 35/- each. Carriage 2/6. Or 1525, Ideal tube for the small scope, 35/- each, Packing and carriage 2/6. Brad new.

AMERICAN COMPUTERS AN-II-70A. Single parallax. Contains 8 relays 10 k., 2 change-over plat. contacts, 8 relays 300 ohms, 2 change-over silver contacts (all relays are small type,) 9 x 6V6 small GT., 3 x 6X5 GT., and 2 6SNT. Seven small D.O. motors 27 v. 6 selsyn motors, 10 small microswitches. Plus gears, condensers, ball bearings and pots, etc. This unrepeatable bargain. £10 cach.

DOUBLE PARALLAX AN-II-70-9. Similar to the above but larger, etc., weight 140lb. Brand new. £12/10/- each. Carr. £1.

DESK TELEPHONES (standard type No. 1) complete with the handset and cord ready to connect to line, £2/15/- each. Post 3/6, or £5 a pair.

MOTOR ASSEMBLY. Servo unit, C-1 11 A G1020. 26 volts D.C. Auto pilot. New in cartons. Price £3/10/: each. Carriage 7/6. C-1 Auto pilot flight gyro unit. Price £3/10/: each. Carriage 6/.

VARIABLE RESISTORS, 3 ohms 10 amps., 18/6 each. Post 3/-.

TRANSFORMERS (drop thro' type). 110 and 230 volts pri., 275-0-275 at 125 mls., 6.35 v. at 0.9 amps., 6.4 v. at 4 amps. Size 4 x 4 x 41m., 22/6 each. Post 3/-.

6.35 v. at 0.9 amps, 0.4 v. at 4 amps. one 4 x a x agm., 22/10 caun. rues oy.

ROTARY CONVERTORS. 24 volts D.C., input 11 amps., 230 volts A.C., output at
80/100 watts D.C., regulated, voltmeter 0.300, starter and controls, also fuses on
the front of the panel. Finished in grey, size 24 x 15 x 10 in. £17/10/- each.

DESYNN METER MOVEMENTS. 24 v. D.C., 12/6 each, 1/6 post.

RACKS U CHANNEL IRON 24 each, other types from £2, carr. 7/6.

MICROPHONES C.3. Carbon insert, 7/6 each, post 1/6. G.P.I. breast set carbon insert, 7/6, post 1/6. insert, 7/6,

BC 640 MODULATION TRANSFORMERS. 50 watts, 39/6 each, 3/6 post. Silica BC 640 MODULATION TRANSFORMERS. 50 watts, 39/6 each, 3/6 post. Shica gel in 16 oz. bags, 5 for 5/r, post 2/6.

PRECISION RESISTORS. 3x1 meg. on panel, 1% tol. 5/6 each, 1/- post. 25-way cable, P.V.C. 14/440., 4/6 per yard, plus post.

APREA RECEIVER. 1,000 to 6,000 Me/s., £35 each.

L.Z. FREQ. METER AND SIGNAL GEN. BC 1277A, £25 each.

PRESSURE GAUGES. 6in. scale mm.h.g., 0-250, 50/- each, post 3/6.

AIRCRAFT GAUGES. 0-100 temp., 0-200lb. per sq. in., 0-10lb., all in one case. New, boxed, £2 each, post 2/6.

RELAYS. 12 voit D.C., semi-rotary 3 p., DT., heavy duty, 7/6 each, 2/6 post.

INDICATOR UNIT, with two 5FP7 tubes, etc. £2. Post 3/6.
LIST AVAILABLE SEND 6d, IN STAMPS.

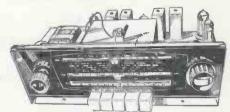
PLEASE INCLUDE POSTAGE ON GOODS

TERMS C.W.O. All goods offered are ex-W.D. S.A.E. for enquiries.


3-B TRULOCK ROAD, TOTTENHAM, N.17

Phone: Tottenham 9213 & 9330

BRAND NEW AM/FM (V.H.F.) CHASSIS AT £13.6.8. (P. & P. 10/-)



Tapped input 220-225 v. and 226-250 v. A.C. ONLY.
Chassis size 15 × 63 × 54m. high. New manufacture. Dial 14; x4m. in gold and black.
Pick-up Extension speaker, Ae. E., and Dipole sockets. Five "piano" push buttons
OFF, L.W., M.W., F.M. and Gram. Aligned and tested.
Overs 1,000-1,900 M., 200-500 M.; 88-99 Mc/s.
Valves E269 rect, ECHSI, EFS9, EABCS0, ELS4, ECCS5. Speaker and Cabinet
to fit chassis, 47/6.
10 × 6in. ELIJPTICAL SPEAKER, 20/- to purchasers of this chassis.
TERMS:—(Chassis 25/7/6 down inc. carr.—and 6 Monthly Payments of 30/or with Cabinet and Speaker 25/10/- down and 7 monthly Payments of 32/-.
Some tarnished but fully working unused chassis at 210 (10/- carr.).



3-VALVE AMPLIFIER (INCL. RECT.)

Capable of giving 4 watts. Mains and output transformer. Valves EOC83, EL84, EZ86 3 Controls, volume, bass and treble. On/Off switch. Fully guaranteed. Chassis size 6\(\frac{1}{2}\) \times 3 \times 2\(\frac{1}{2}\)in, with 7 \(\times 4\)in. elliptical speaker or 6\(\frac{1}{2}\)in, round (Goodmans); state which.

ONLY 67/- (3/- P. & P.).

STUPENDOUS OFFER! TUNER 13-CHANNEL

I.F. 34-38 Mc/s. complete with valves PCF80 and PCC84. I.F. 34-38 Me/s. complete with valves PCF80 and PCC84. Removed from chassis but in working order. 15/= (2/6 P. & P.) Knobs 2/6 extra. Some tuners less valves 7/6.



50 SILVERED MICA AND CERAMIC CONDENSERS, 10/-, 50 RESISTORS 5/-. ALL NEW

NEW WAXED TUBULARS, 350 v. or above, 3 of each. .001, .002, .005, .01, .02, .05, .1mF. .25, .5mF, Total 21 for 4/6, (post 9d.) Not more than 3 of one type.



By well-known manufacturer for superhet. Tvs with 35-38 Mc/s. I.F. For all areas; covers all 13 channels. Switch gives BBO and two 1TA selections. Buits G.E.C. sets BT45-43, 4544 5144, 5543, 5642 and 6641 without altera-Has ITA and BBC co-axial societs and separate gain controls. WITH VALVES PCF80 and PCG84, 22/6 (P. & P. 3/-).

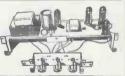
GRAMOPHONE 2.2.6 (P. & P. 3/-).

GRAMOPHONE AMPLIFIER



PUSH-PULL AMPLIFIER £4/15/-. 3/- P. & P.

Brand new 200-240 A.C. mains, treble and vol. controls flying panel. With F valves EZ80, ECC83 and 2-EL84 giving full 8 w. Chassis 12 × 3 × 3 in. With o.p. trans. for 2-3 ohm speaker.



A Quality Tape Recorder. Valves EZ80, ECC83, ECL82, DM70 Record Level Indicator, Acos Crystal Mike, 850ft, Emitape, Extra spool. 33in./sec. B.S.R. Monardeck (1) Vol. (2) On/On Tone. (3) Ext. L.S. (4) Monitor. (5) Radio Input. (6) Mike input, Fast forward and reverse controls. Cabinet size 14 x 11½ x 7in. Today's Best Value at 17 6ns. (10/. P. & P.). Low Interest Terms: £4 down and 5 monthly payments of £3. Write for descriptive leaflet.

Terms include carr.



LISTEN WITHOUT INTERFERENCE

Fully built V.H.F./F.M. Set. Mullard permeability tuner. 88-95 Mc/s. Metal (Blue and grey) cabinet 12 x 71 x 6in. ONLY £8/8/- (4/- carr.). Cheap room dipole 10/-, 300 ohm twin feeder, 6d. yd. With 12 months' guarantee.

Valves ECC85, 2-EF91, ECL82 & 2 diodes.

Delivery by return, C.O.D. 2/- extra. Terms: Cash with order or one-third down and balance plus 7/6 (up to £7/10/-) in equal four monthly payments. Balance over \$7/10/- add 1/- in. £l and pay in not more than 6 monthly payments. See special terms for A.M.-F.M. chassis. All new goods unless stated. Send 6d. for 20-page catalogue. SATISFACTION GUARANTEED. Posted orders to Camberley.

GLADSTONE RADIO 56 Stokes Croft, Bristol. 247, New Road, Copnor, Portsmouth, Hants. (Portsmouth and Bristol closed Wednesday)

RADIO CLEARANCE LTD.

TRADE **ENOUIRIES** INVITED

27 TOTTENHAM COURT RD., LONDON, W.I The oldest Component Specialists in the Trade

Telephone: **MUSEUM 9188** EST. 30 YRS.

THE "MIRACLE" STUPENDOUS SUCCESS OF FOLLOWING THE NOW INTRODUCE FOR

"CONTESSA"

A really remarkable 2-Band 6-Transistor Superhet Kit as displayed at the Radio Hobbies Exhibition.

The Contessa is the professional looking set with the professional performance.

Study these brilliant features which cannot be found in any other kit-

- Waveband coverage of 530 kc/s to 1,620 kc/s and 160 kc/s to
- Assured reception of at least a dozen stations in daylight!
 Large clearly-calibrated station-named dial.
 Internal high-gain Ferrox aerial.

- 5: I ratio slow motion tuning. Fitted with the latest 1200-line high-flux loudspeaker
- Power of 410 milliwatts from the single-ended push-pull final
- Specially designed aerial matching coil for use in a CAR. Only first grade fully-guaranteed Mazda matched transistors and diodes are used.
- Double tuned IF transformers for maximum gain and knifeedged selectivity.
- Fully drilled printed circuit panel marked with component numbers.
- The two-colour case measures 10 x 7½ x 3½in, and weighs approx. 4 lbs. when assembled.

 Battery lasts 4 months with normal usage.
- Book supplied with detailed assembly instructions, diagrams Anyone can build this set—everything supplied—just a
- soldering iron required.

Inclusive price for all associated components, cabinet and battery, complete in every detail.

(or our BUY AS YOU BUILD SCHEME, any parts sold separately. Send for comprehensive descriptive Manual and Parts List, 3/6 post free.)

£11-10-0

MOULDED TROPICAL PAPER CONDENSERS

MOULDED TROPICAL PAPER CONDENSERS Small, non-inductive, insulated, high-prade Canaeltors, 150 v. Wkg., 15 Mid. 5% 10d. 22 Mid. 10%, 9d. 2 Mid. 10%, 9d. 25 v. Wkg., 688 Mid. 9d. 1 Mid. 17], 22 Mid. 10%, 9d. 25 v. Wkg., 688 Mid. 9d. 1 Mid. 17], 22 Mid. 2%, 144. 1 Mid. 10%, 17, 500 v. Wkg., 680 pF., 1,000 pF., 1,500 pF., 200 pF., 0,22 Mid., 03 Mid. 10d. each. 620 dF., 1,002 Mid., 03 Mid. 10d. each. 62 Mid. 27 w. 50 Mid. 11d. each. 1 Mid. 11d. 25 Mid. 17. 5 Mid. 17. 50 v. Wkg., 470 pF., 10%, 820 pF., 1500 pF., 200 pF., 8d. each. 5,000 pF., 63.00 pF., 9d. each. 622 Mid. 10d. 1,000 v. Wkg., 1,500 pF., 9d. 6,800 pF., 10d. ol. Mid., 1,500 v. 1/-. 12 Mid., 15 Mid., 1/1 each.

VALVE HOLDERS

4 pin UX, 7d. 7 pin Brit. Par. 3d. 7 pin Brit. Porc. 4d. Int. Octal Pax. 3d. Internat. Octal McMurdo 6d. Mazda Octal Pax. 3d. Loctals Amp. 6d. E7G Pax. 6d. E7G P.T.F.E. 8d. B7G Cer. with satdle and valve retaining spring 1/-. B8A Pax. 4d. B8A Amp. 6d. B8A Cer. 8d. B9A Cer. 6d. B9A Cer. with saddle and valve retaining spring 1/-. B9A Cer. with addle and valve retaining spring 1/-. B9A Cer. skirted 1/-. B9A Cans. 6d. B9A printed circuit 10d. B7G Valve cans 6d. EY86 High Voltage holders 1/3.

VARIABLE GANG CONDENSERS

Twin Gang ,0005 Mid. 21in. x 2in. x 17in. Spindle 5 in.

Min. Twin Gang .0005 Mtd. 22in. × 14in. × 11in. Spindle 2in. 5/8, with Trimmers 6/6, and Dust cover

7/6. AM/FM 2-Gang Condensers. b00+20 pF., 3/6.

DISC CERAMIC CONDENSERS 500 v. Wkg. 8.2 pF., 470 pF., 500 pF., .001 Mfd., .002 Mfd., .0025 Mfd., .003 Mfd., .005 Mfd. 6d. each. .01 Mfd. 9d.

TRANSISTOR COMPONENTS

SUB MINIATURE ELECTROLYTIC CONDENSERS Most with sleeves, all at 2/3 each.

1. Mid. 50 v., 25 Mid. 15 v., 5 Mid. 50 v., 1 Mid. 10 v., 25 v., 2 Mid., 6 v., 15 v., 70 v., 4 Mid., 12 v. 5 Mid. 25 v., 6 Mid. 3 v., 6 v., 15 v., 30 v., 10 Mid. 3 v., 6 v., 15 v., 30 v., 10 Mid. 6 v., 25 w., 16 Mid. 3 v., 6 v., 12 v., 50 Mid. 15 v., 25 Mid. 12 v., 30 Mid. 3 v., 6 v., 12 v., 50 Mid. 6 v.

SUB MINIATURE TRANSISTOR COILS
Set of 3 I.F. Transformers 470 Kc/s plus Oscillator

coil.
As specified for Mazda Circuits 23/6 complete.
As specified for Mullard Circuits 23/6 complete.
WTC oscillator Coils for Jackson or Plessey Gang 4/6
each. WTC 470 kc/s. I.F. Transformers 4/- each. 7/6 pair.

SUB MINIATURE CARBON POTS

5K., 50K., 220K., 330K., 1M, 2/-. 5M with switch,

4/6. 5K., 1/6, 500K preet 1/-. 1M Transistor Pots
2/-. 5K Transistor Pots 1/6.

FULLY MOULDED TRACK POTS (Diameter Jin. 8HORT SPINDLES) 2/6 each. 1000, 2500, 4000, 5000, 1k., 2k., 2.5k., 5k., 10k., 25k., 50k., 100k., 250k., 500k., 1M.

SUB MINIATURE METALLISED PAPER CON-DENSERS (in. x fin. 100 v. working. .005 Mfd., .0022 Mfd., .002 Mfd., .001 Mfd., 8d. each. .02 Mfd., .04 Mfd. Price 9d. each.

MIN. POLYSTYRENE CONDENSERS 10 pF., 50 pF., 59 pF., 75 pF., 82 pF., 100 pF., 125 v. wkg. 6d. each. 300 pF., 350 pF., 390 pF., 470 pF., 560 pF., 1,000 pF., 1,200 pF., 4,000 pF., 9d. each.

TV PRESET CONTROLS

Knurled knob and 6BA fixing holes. Diam. lin. 100 Ω 5K, 10K., 25K., 50K., 100K., 200K., 250K., 500K., 1.5M., 2M., 1/3 each. 25K wirewound 1/6.

SWITCHES ROTARY

Switches Rotary Size 1 fin dia 2in, sindles. Price 2/11 each. 1 pole 10 way. 1 pole 12 way. 2 pole 2 way. 2 pole 3 way. 2 pole 4 way. 2 pole 5 way. 2 pole 6 way. 3 pole 3 way. 3 pole 4 way. 4 pole 3 way.

POTMETERS CARBON—HI-GRADE
Moulded Tracks. Diam. 1½m., 2½m. spindles. 5K.,
10K., 25K. Linear only. 50K., 100K., 250K., 500K.,
1M., 2M. Log or Linear, less switch, 2/8 each. With switch 4/8. TRANSFORMERS

Audio Output Trpes 5,000 to 3Ω 3/9. 30,000 to 3Ω 4/8. Universal CRT Boosters with tapped primaries 2 v. 6.3 v. 13 v. 25% boost all taps, 10/6. Filament Transformers, centre tapped, 6.3 v. 1.5 amps., output, 5/8; 3 amps. 9/8. Charging Transformers, tapped all voltages 2 amp., 14/3; 4 amp. 16/6.

MODERN TV COMPONENTS
Ferrox Line O/P Transformers, 16 kV. U25 10/6. (90°
Types 12/8.) Frame O/P transformers to match 4/8.
Scanning Coils to match 10/8. (90° types 12/6.) Panel containing 6 preset pots 5/· Smoothing Choker; 2 Hy.
250 mA. 3/11. 1.9 Hy. 250 mA. 2/11. 1.3 Hy. 250 mA.

226. G.E.C. Metal Rectifier 250 v. 250 mA. 10/-. 34 Meg. I.F.T. 1/6 ca. 38 Meg. I.F.T. (link) 2/- ca. Masks 14in.. 17in. and 21in. 2/6, 3/6, 4/6 (plus 2/6 p.p.).

MISCELLANEOUS

Crocodile clips 4d. Coax. Plugs and Sockets 2/2 per pair. Condenser clips lin., 1\(\frac{1}{2}\)in., 1\(\frac{1}{2}\)in., and 1\(\frac{1}{2}\)in. 6d. ea. Parmeko Bmoothing Choke 8/9 Hy. 100 ma. 6/6, 590 pF. 15 Kv. moulded Condensers 2/6. WX2s Westector 6d. Transitor Twin gang condensers 387+166 pF. ex. equip. 4/8. VDrator Hash Chokes 1/-. Ext. Loudspeaker panel with switch 1/-.

We have an extensive range of Waxed Paper Condensers (average price 5d. each). Metallised Paper Condensers (average price 11d. each) and Wirewound resistors 5/6/7-watt types (average price 1/- each).

All Electrolytic Condensers as advertised in May 1960 issue still available.

STAMPED AND ADDRESSED ENVELOPE with any enquiry please. But regret no lists or catalogues—our stocks move too quickly!

PLEASE ALLOW FULL POSTAGE AND PACKING CHARGES

TERMS OF BUSINESS: CASH WITH ORDER OR C.O.D. ON ORDERS OVER 10/-.

The Valve Specialists

BENTLEY ACOUSTIC CORPORATION LIMITED 38 CHALCOT ROAD, LONDON, N.W.1

Telephone: PRIMROSE 9090

Nearest Underground: Chalk Farm

EXPRESS POSTAL SERVICE! ALL ORDERS DESPATCHED SAME DAY AS RECEIVED.

WIRELESS WORLD

Terms of business—Cash with order of C.O.B. only. Post/Packing charges fd. per item. Orders over £3, post free. C.O.D. 2/6 extra. Any parcel insured sgainst damage in transit for 6d. extra. We are open for personal shoppers. Mon-Fri. 8.30-5.30. Sats. 8-30-1 p.m.

Latest catalogue of over 1,000 different valves, also metal ractifiers, volume controls, electrolytic condensers. transistors, germanium diodes, valve holders, and Rivac miniature valves, with full terms of business, price 6d.

All valves boxed, fully guaranteed, and new facturers stock or government stores surplus. First-grade goods only, no seconds or rejects, enquire for any type not listed. S.A.E. please,

CLEAN AND SILENT UP TO 100 WATTS WITH THE FELGATE ELECTRONIC INVERTER MK II



FROM 210/250 VOLTS D.C. NO MOVING PARTS FREQUENCY CONTROL

Manufactured by

McCARTHY RADIO AND ELECTRONICS LIMITED

STUDLAND HALL, STUDLAND STREET, LONDON, W.6.

SERVO & ELECTRONIC SALES LTD.

SERVO & ELECTRONIC

SALES LTD.

SUNVIG HOT WIRE VAC SWITCH RELAY CONTROLLERS. F102-3 230 v., load 2 kw., 30/- (3/-).

F203-8 230 v., load 7 kw., 45/- (3/-). 2.5 kW. SIMMESSTATS 15/- (1/6). EHT RECTITIERS 366 HT10

300 v., 4/- 38EHT20 600 v., 5/- 38EHT50 1.8 kv.,
10/-, 38EHT20 500 v., 5/- 38EHT50 1.8 kv.,
136/-, all at 2 ma. (1/-). EHT TRANSFORMERS
230 v. Ac. 0.9.5 kv., 25/-, 36EHT358 6.5 kv.,
230/-, all at 2 ma. (1/-). EHT TRANSFORMERS
230 v. Ac. 0.9.5 kv., 3 ma., herm. sid., 55/- (3/6).

EHT GAPACITORS Viscomed 0.02 (nil kv., 12/6

CHT GAPACITORS Viscomed 0.02 (nil kv., 12/6

CHOLT GLES 4 kv. 18 kv.) ELCOTROSATIO
Ing case, Everett Edgeumbe, brand new, 27/10/(3/6). 0-10 kv. 3in, fush, TURNER M.23 26/10/(2/6). A.0. AMMETERS 2½ n. 0-40 amps., 50 cps MI,
12/6 (2/-). MILLIAMMETERS 0.200 ma., 2½ n.

Hush, 10/- (2/-). COMMUNICATION RECEIVERS.

Type Ř.107 1.2 to 1/5. Mo/s. in 3 ranges, 9-valve

superhet. 3 Kc/s., or 7.5 Kc/s. bandwidth, 100-250 v.

50 cps or 12 v. D.C. supply. Sensitivity 2-dy. in

exc. cond. £14/10/- (25/-). Type R.206 50 Kc/s.

12 v. D.C. subply. Sensitivity 2-dy. a superhet.

6.7, 2.5 or 3Kc/s. bandwidth, 100-250 v. 50 cps or 12 v. D.C. supply. Sensitivity 2-dy. in

exc. cond. £14/10/- (25/-). Type R.206 50 Kc/s.

12 v. D.C. subply. Sensitivity 2-dy. a superhet.

6.7, 2.5 or 3Kc/s. bandwidth, 100-250 v. 50 cps or 12 v. D.C. subply. Sensitivity 2-dy. a superhet.

6.7, 2.5 or 3Kc/s. bandwidth, 100-250 v. 50 cps or 12 v. D.C. subply. Sensitivity 2-dy. a superhet.

6.7, 2.5 or 5Kc/s. bandwidth, 100-250 v. 50 cps or 12 v. D.C. subply. Sensitivity 2-dy. a superhet.

6.7, 2.5 or 5Kc/s. bandwidth, 100-250 v. 50 cps or 12 v. D.C. subply. Sensitivity 2-dy. a superhet.

6.7, 2.5 or 5Kc/s. bandwidth, 100-250 v. 50 cps or 12 v. D.C. subply. Sensitivity 2-dy. a superhet.

6.7, 2.5 or 5Kc/s. bandwidth, 100-250 v. 50 cps or 12 v. D.C. subply. Sensitivity 2-dy. a superhet.

6.7, 2.5 or 5Kc/s. bandwidth, 100-250 v. 50 cps or 12 v. D.C. subply. Sensitivity 2-dy. a superhet.

6.7, 2.5 or 5Kc/s. bandwidth, 100-25

carriage in brackets.

Post orders to 1, Hopton Parade, Streatham, High Road, Loudon, S.W.16.

Callers to 43 High Street, Orpinaton, Kent. Tel.: Orpington 31066 and Streatham o165.

TERMS: nett C.W.O. or monthly approved accounts.

"BARGAINS WITH PERSONAL SERVICE"
COMMUNICATION RECEIVERS R209, .55-30 Mc/s.
In 6 ranges, 100/250 v. A.C. or 12 v. D.C. high quality receiver complete with power pack and connecting plugs. 222/10/-, carr. £1/10/-. R.107, 1.2-17 Mc/s.
9 vaives, 100/250 v. A.C. or 12 v. D.C. £12/10/carr. £1/10/-. MARCONI CR100, £19, with noise limiter £21, carr. £1. H.R.O. SENIOR, with power pack and connecting plugs. £22/10/-5, carr. £1/10/-. R.1132a, 100/-10 mc/s. £1/-10/-. R.1132a, 100/-10 mc/s. £1/-10/-. Carr. £1/-10/-. Carr. £1/-10/-. Carr. £1/-10/-. Carr. £1/-0/-. Carr. £1/-0/-. Carr. £1/-0/-. Carr. £1/-0/-. Carr. £1/-0/-. Carr. £1/-0/-. 24/-. 24/-0. C.-230 v. A.C. 125 watts. £2/-0/-. 230 v. A.C. approx. 135 watts by Lancashire-Crypto in portable ventilated case with lends, brand new in original packing case, £8/10/-, carr. 10/-. BATTERY CHARGES, 200/250 v. A.C. inputs, 1 ph. and 3 ph., 36 v. D.C. 63 mps and other outputs, inquiries invited. MIFE ALKALINE BATTERIES, 12 volt. 25 a.b. tested and charged. £4/17/6, carr. £1/-. Post £1/-. 10/-. Ditto 6 volt 73 a.h., storage or starter brand new and unused. £5/10/-, carr. 10/-. MRIOMETER, No. 19 set parts. £1/-0/-. STRIPS, No. 19 set parts. £1/-20 v. A.C., 36/-carr. 10/-. MRIOMETER, No. 19 set parts. £1/-20 v. A.C., 36/-carr. 10/-. MRIOMETER, No. 19 set parts. £1/-20 v. A.C., 37/-6, post 5/-. POWER PACKS, 115/230 v. A.C., 37/-6, post 5/-. POWER PACKS, 115/230 v. A.C., 37/-6, post 5/-. POWER PACKS, 115/-230 v. A.C., 37/-6, post 5/-. POWER PACKS, 115/-230 v. A.C., 37/-6, post 5/-. POWER PACKS, 115/-230 v. A.C., 37/-6, post 5/-. POWER PACKS, 10/-0-10 v. Carr. £1/-0-10 v. A.C., 37/-6, post 5/-. POW

A. J. THOMPSON, "EILING LODGE," Codicote, Hitchin, Herts. Phone: Codicote 242.

C.R.T. BOOSTER TRANSFORMERS

For Cathode Ray Tubes having Heater/cathode short circuit and for C.B. Tubes with failing emission. Full installation instructions supplied. Type A. Low Leakage windings. Optional Boost 25% and 50%. Tapped mains primartes:

4 volt 12/6 each 12/6 each 12/6 each 12/6 each 6.3 volt 10.8 volt

13.3 voit 12.6 each OUR LATEST SUPERIOR PRODUCT. Type A2. High Quality. Low capacity, 10/15 pf. Optional boost 25%, 50%, 75%. 16/6 each Type B. Mains input. Low capacity. Multi-Output 2, 4, 6.3, 10 and 13 voits. Optional boost 25% and 50%. Buttable for all Cathode Ray Tubes 21/-

| 10 % | Suitable for all Cathode Ray Tubes 21/| RESISTORS | All proferred values | 20% | 10 ohms to 10 meg., 4 w., 46:, 1 w., 46:, 1 w., 64:, 1 k., 8d:, 2 w. 1/| RIGH STABILITY. | 1% | 2/| Preferred values | 10 ohms to 10 meg. Ditto 5% 3d., 100 10 5 meg. 3 watt | WHR-WOUND RESISTORS | 1/3 | 1/3 | 1/3 | 1/3 | 1/4 | 1/4 | 1/4 | 1/4 | 1/4 | 1/4 | 1/4 | 1/4 | 1/4 | 1/4 | 1/4 | 1/4 | 1/4 | 1/4 | 1/4 | 1/4 | 1/4 | 1/4 | 1/4 | 1/4 | 1/4 | 1/4 | 1/4 | 1/4 | 1/4 | 1/4 | 1/4 | 1/4 | 1/4 | 1/4 | 1/4 | 1/4 | 1/4 | 1/4 | 1/4 | 1/4 | 1/4 | 1/4 | 1/4 | 1/4 | 1/4 | 1/4 | 1/4 | 1/4 | 1/4 | 1/4 | 1/4 | 1/4 | 1/4 | 1/4 | 1/4 | 1/4 | 1/4 | 1/4 | 1/4 | 1/4 | 1/4 | 1/4 | 1/4 | 1/4 | 1/4 | 1/4 | 1/4 | 1/4 | 1/4 | 1/4 | 1/4 | 1/4 | 1/4 | 1/4 | 1/4 | 1/4 | 1/4 | 1/4 | 1/4 | 1/4 | 1/4 | 1/4 | 1/4 | 1/4 | 1/4 | 1/4 | 1/4 | 1/4 | 1/4 | 1/4 | 1/4 | 1/4 | 1/4 | 1/4 | 1/4 | 1/4 | 1/4 | 1/4 | 1/4 | 1/4 | 1/4 | 1/4 | 1/4 | 1/4 | 1/4 | 1/4 | 1/4 | 1/4 | 1/4 | 1/4 | 1/4 | 1/4 | 1/4 | 1/4 | 1/4 | 1/4 | 1/4 | 1/4 | 1/4 | 1/4 | 1/4 | 1/4 | 1/4 | 1/4 | 1/4 | 1/4 | 1/4 | 1/4 | 1/4 | 1/4 | 1/4 | 1/4 | 1/4 | 1/4 | 1/4 | 1/4 | 1/4 | 1/4 | 1/4 | 1/4 | 1/4 | 1/4 | 1/4 | 1/4 | 1/4 | 1/4 | 1/4 | 1/4 | 1/4 | 1/4 | 1/4 | 1/4 | 1/4 | 1/4 | 1/4 | 1/4 | 1/4 | 1/4 | 1/4 | 1/4 | 1/4 | 1/4 | 1/4 | 1/4 | 1/4 | 1/4 | 1/4 | 1/4 | 1/4 | 1/4 | 1/4 | 1/4 | 1/4 | 1/4 | 1/4 | 1/4 | 1/4 | 1/4 | 1/4 | 1/4 | 1/4 | 1/4 | 1/4 | 1/4 | 1/4 | 1/4 | 1/4 | 1/4 | 1/4 | 1/4 | 1/4 | 1/4 | 1/4 | 1/4 | 1/4 | 1/4 | 1/4 | 1/4 | 1/4 | 1/4 | 1/4 | 1/4 | 1/4 | 1/4 | 1/4 | 1/4 | 1/4 | 1/4 | 1/4 | 1/4 | 1/4 | 1/4 | 1/4 | 1/4 | 1/4 | 1/4 | 1/4 | 1/4 | 1/4 | 1/4 | 1/4 | 1/4 | 1/4 | 1/4 | 1/4 | 1/4 | 1/4 | 1/4 | 1/4 | 1/4 | 1/4 | 1/4 | 1/4 | 1/4 | 1/4 | 1/4 | 1/4 | 1/4 | 1/4 | 1/4 | 1/4 | 1/4 | 1/4 | 1/4 | 1/4 | 1/4 | 1/4 | 1/4 | 1/4 | 1/4 | 1/4 | 1/4 | 1/4 | 1/4 | 1/4 | 1/4 | 1/4 | 1/4 | 1/4 | 1/4 | 1/4 | 1/4 | 1/4 | 1/4 | 1/4 | 1/4 | 1/4 | 1/4 | 1/4 | 1/4 | 1/4 | 1/4 | 1/4 | 1/4 | 1/4 | 1/4 | 1/4 | 1/4 | 1/4 | 1/4 | 1/4 | 1/4 | 1/4 | 1/4 | 1/4 | 1/4 | 1/4 | 1/4 | 1/4 | 1/4 | 1/4 | 1/4 | 1 1/3 1/6 2/-3/3

-50,000 ohms. 10 12,000 onms.—30,000 onms. 10
WIRE WOUND POTS, 3 w.
Pre-set Min. T.V. type
Knurled Blotted knob.
All values 25 ohms to 25 K.
3/- ea., 30 K., 50 K., 4/Ditto \(\frac{1}{2} \) w. Carbon Track,
30 K. to 2 Meg., 3/-

10 w. 3/3
WIRP-WOUND POTS. 4 w. Standard size Pots. long Spindle High Grade. All values 50 ohms to 50 K. 6/6: 100 K., 7/6. W/W EXT. SPEAKER CONTROL 100, 3/-. eavy duty 50 mA. 4/6. Multi-

30 A. to 2 Meg., 3/-, | CONTROL 10 Ω, 3/-. O/P TRANSFORMERS. Heavy duty 50 mA. 4/6. Multiratio push-pull 7/6. Mininture 3V4, etc. 4/6. Hygrade Push-Pull 10 watt, 15/6. Push-pull 20 w. 6k. or 8 k. 30/-. LF. CHOKES. 15/10H 60/65 mA. 5/-. 10H 85 mA., 10/6. 10 H 120 mA., 12/8. 10H 150 mA., 14/-.

MAINS TRANSFORMERS 200/250 v. A.C.

STANDARD 250-0-250, 80 mA., 6.3 v. 3.5 a.

tapped 4 v. 4 a. Rectifier 6.3 v. 1 a., tapped 5 v.

or 4 v. 2 a. Ditto 350-0-350 ... 1 a., tapped 5 v.

MINIATURE 220 v. 20 mA., 6.3 v. 1 a. ... 10/8

MIDGET 220 v. 45 mA. 6.3 v. 2 a. ... 15/6

SMALL, 200-0-200 60 mA., 6.3 v. 2 a. ... 17/6

SMALL, 200-0-200 65 mA., 6.3 v. 2 a. ... 17/6

STANDARD, 250-0-250, 65 mA., 6.3 v. 3.5 a. ... 17/6

HEATER TRANS, 6.3 v. 14 a., 7/6; 3 amp. ... 10/6

GENERAL FURPOSE LOW VOLTAGE. Outputs 3, 4, 5, 6, 8, 9, 10, 12, 15, 18, 24 and 30 v. at 2 A. ... 22/6

AUTO, TRANS. 150 w., 0, 10, 120, 200, 250, 250 v. 22/6

AAIADDIN FORMERS and cores, itn. 8d; itn. 10d. 0.3in. FORMERS 5937 or 8 and Cans TVI or 24in. 9q. 2vin. or 9in. 9q. 2vin. or 9in. 9q. 2vin. or 9vin. or 9in. 9q. x 14in. q. 2vin. vin. or 5in. 9vin. or 9in. 9q. x 14in. q. 2vin. or 9in. 9q. x 15in. q. 2vin. or 9in. 9vin. 0vin. 9vin. 9

CRYSTAL MIKE INSERT by Acos 6/6 Precision engineered. Size only 2 × 18 in.

ACOS CRYSTAL STICK MIKE 39-1. Bargain 35/-.

MIKE TRANSF, 50:1, 3/9 ea., 100:1 Potted 10/6. LOUDSPEAKERS PM. 3 OHM. 5in. Rola, 17/6. 6in. x 4in. Rola, 18/-. 10in. x 6in. Rola 27/6. 6jin. Rola 18/6. 8in. Rola, 21/-. 8in. Plessey, 19/6. 10in. R.A. 30/-. 12/-. 12in. Baker 15 wt. 3 ohm. and 16 ohm models, 90/-. 12in. Baker foam suspension 15 w. 15 ohm, £6. 12in. HIGH-FI Master £17/10, 20 c.p.s. to 17 k.c.s.

I.F. TRANSFORMERS 7/6 pair 465 ko/s, slug tuning miniature can $1\frac{1}{2} \times \frac{1}{2} \times \frac{1}{2}$ in. High Q and good bandwidth. By Pye Radio. Data sheet supplied Weymouth I.F. Standard size 465 ko/s., 12/6 pair.

Weymouth Jr. Standard size 465 kols., 12/6 pair.

CRYSTAL DIODE G.E.C., 2/-. GEX34, 4/-. 40 Circuits 3/H.R. HEADPHONES. 4,000 ohms, brand new, 15/- pair.

WITCH CLEANER Fluid, squire spont, 4/3 time. 1 pair.

WIN GANG CONDENSERS. 360 pt. Miniature, 1 pin.

X. 1 pin. X. 14m. 10/-. Midged: Singido 1 prim. 1 pin.

Yalix. 1 pin. 1

THE HI-GAIN BAND 3 PRE-AMP Cascode circuit using Valve ECC84. 17db gain. Kit 29/6 less power; or 49/6 with power pack. Plans only 6d.
Also Ban I version same prices.
(PCC84 Valve if preferred)

1961 RADIOGRAM CHASSIS



THREE WAVEBANDS FIVE VALVES S.W. 18 m.—50 m. LATEST MULLARD M.W. 200 m.—500 m. ECH81, EF89, EBC31, L.W. 800 m.—2,000 m. EL64, EZ80 C200 w. 4 way switch. Short-Medium-Long-Gram. A.C.C. and Negative Feedback, 4.2 watts. Chassis 13½m. x 5½m. x ½m. Glass Dial Size 10 x 4½m, horizontal or vertical. Two Pilot Lamps. Four Knobs. Wainnt or Vivry. Aligned and calibrated. Chassis isolated from mains.

BRAND NEW £9.10.0 Carr 4/6 MATCHED SPEAKERS 8in. 17/6; 10in. 25/-; 12in. 30/-

PLAYER MONARCH RFCORD



BUILD IT YOURSELF using BSR

MONARCH AUTOCHANGER U. A. 8 READY BUILT 3W. AMPLIFIER HANDSOME PORTABLE CASE HIGH FLUX 6in. LOUDSPEAKER

FULL INSTRUCTIONS supplied Total Price £12.10.0

PLAYER RECORD BARGAINS



4 Speed Autochangers, BSR, U.A.8

CYLDON TURRET TELETUNER

I.F. 33/38 megs, complete with frame-grid valves. 30C1 and 30L15. (LT 16v. 3a.) With coils for channels 1 to 5 & 8 to 11. Latest model. Brand new price. 45/-, operating data & circuit supplied. Ideal for "F.T." Olympic.

VOLUME CONTROLS

Midget size: Midget size:
Long spindle, Guaranteed
1 year. All values.
5 K. ohms up to 2 Meg.
No switch. D.P. Sw.
3/- 4/6
Linear or Log Tracks. 80 Cable Coaxial

Senii air spaced, lin. dia. Ideal Band III Losses cut 50% 6d yd. FRINGE QUALITY AIRSPACED 1/- yd.

COAXIAI, PLUGS ... 1/- LEAD SOCKETS ... 2/-PANEL SOCKETS ... 1/- OUTLET BOXES ... 4/6 BALANCED TWIN FEEDER per yd. 6d., 80 Q or 300, TWIN SCREENED BALANCED FEEDER 1/6 yd., 80 ohm

ALUMINIUM CHASSIS. 18 s.w.g. Plain, undrilled, with 4 sides, riveted corners and lattice fixing holes with 2½ in. sides 7×4 in. 4/6; 9×7 in., 5/9; 11×7 in. 6/9; 13×9 in., 8/6; 14×1 in., 10/6; 15×14 in., 12/6 and 18×16×3 in., 16/6.

BLACK CRACKLE PAINT. Air drying, 3/- tin.
P.V.C. CONN. WIRE, coloured, single or stranded 2d. yd.
NEON MAINS TESTER SCREWDRIVERS, 5/CORED SOLDER RADIOGRADE, 4d. yd., 4lb. 2/6.
PAXOLIN 1/16in. × 8in. × 10in., 1/6. 10N TRAFS 5/-.

AMERICAN MAGNETIC RECORDING TAPE FERRODYNAMICS "BRAND FIVE"

16/-	MYLAR DUPONT	
18/6	Super High Fidelity	
23/6	Double Play	
25/-	5in. 1,200 feet 3	7/6
35/-	7in. 2,400 feet 6	0/-
all size	8	3/-
	18/6 23/6 25/- 35/- d leaffe	18/6 Super High Fidelity 23/6 Double Play 25/- 5in. 1,200 feet 3

RECTIFIERS, RM1, 5/-; RM2, 6/-; RM3, 8/-; RM4, 16/-; RM5, 20/-; PC31, 27/6; 14A86, 17/6; 14A100, 21/MINIATURE CONTACT COOLED RECTIFIERS, 250 v.
50 mA., 7/6; 60 mA., 8/6; 85 mA., 9/6; 200 mA., 21/-;
300 mA., 27/6; Full Wave 250 v. 120 mA., 15/COILS, Wearlte "P" type 3/- each. Osmor Midget." Q"
type ad/, dust core from 4/- each. All ranges.
TELETRON, L. and M. T.R.F. with reaction, 3/6.
TERRITE ROD AERIALS, M.W., 8/6; M. & L. 12/6.
T.R.F. COILS, A/HF, 7/- pair, R.F. CHOKES, 2/6.

JASON F.M. TUNER COIL SET, 29/-. H.F. coil aerial coil. Oscillator coil two I.F. transformers. 10.7 Mc/s. Detector transformer and heater chokes. Circuit and component book, using four 6AM6 2/6. Complete kit FMIT with Jason Calibrated dial and 4 valves, £8/5/-. With new Jason Cabinet FMT2, £2 extra.

CONDENSERS. New Stock. 001 mfd, 7kV. T.C.C, 5/6: 20 kV., 9/6. 1 mfd, 7kV. 9/6. 100pf, to 500 pf. Micas, 8/d. Tubuiar 800 v. 0.001 to 0.05 mfd, 9d; 0.1 1/1.-0.25, 1/6; 0.5 1/9; 0.1/350 v., 9d; 0.11/1.000 v., 1/9; 0.1 mfd, 2,000 v., 1/9; 0.001 mfd, 2,000 v., 1/9; 500 pf., 20 kV., 9/6: CERAMIC CONDS. 500 v. 0.3 pf. to 0.01 mfd, 9d SILVER MICA CONDENSERS. 10% 5 pf. to 500 pf., 1/s: 600 pf., to 3,000 pf., 1/3.

CLOSE TOLERANCE (1± pf.) 1.5 pf. to 47 pf., 1/8. DITTO 1% 50 pf. to 815 pf., 1/9; 1,000 pf. to 2,000 pf., 2/TRIMMERS. Ceramic 30, 50, 70 pf., 9d.; 100 pf., 150 pf., 1/3. 250 pf., 1/8. 600 pf., 750 pf., 1/9. Phillips, 1/- ea.

NEW ELECTROLYTICS. FAMOUS MAKES TUBULAR TUBULAR CAN TYPES

1/350 v 2/-	50/350 v 5/8	16/500 v 4/-
2/350 v 2/3	100/25 v 2/-	32/350 v 4/-
4/450 v 2/3	250/25 v 2/6	100/270 v 5/6
8/450 v 2/3	500/12 v 3/-	2,500/3 ▼ 4/-
8/500 v 2/9	8+8/450 v. 3/6	5,000/6 v 5/
16/450 v 3/-	8+16/450 v. 3/9	8+16/500 V 7/-
16/500 v 4/-	8+16/500 v. 5/6	32+32/450 ▼. 6/~
32/450 ▼ 3/9	16+16/450 v. 4/3	50+50/350 v. 7/-
25/25 v 1/9	16+16/500v. 6/-	64+120/350v. 11/6
50/50 v 2/-	32+32/350v. 4/6	100 + 200/275v.12/6
	DGE SELENIUM B	ECTIFIERS, 2.6 or
	9; 2 a. 11/3; 4 a.,	
TT A. TA with.' O.	COOPERADO Man	- d leavest 200/050
CHARGER TRANS	SFURMERS. 1app	ed input 200/250 v.
for charging at 2, 6	or 12 v., 14 a., 15/6;	2a., 17/6; 4 a., 22/6.
Charger circuit fre	e. AMMETERS, 4	a., and 5 a., 13/6.
OH SECTION SECTION SEC		

NEW at	d boxed V	ALVES	90 day guarante	e
1R5	7/6,6L6G	10/6 EA50		/€
185	7/6 6N7M	6/6 EABC80	8/6 EY86 10	ij.
1T4	6/- 6Q7G	7/6 EB91	6/- HABC80 12	16
2X2	3/6 68A7M	6/- EBC33 .	. 8/6 HVR2A 6	16
384	7/6 68J7M	6/6 EBC41 .	. 8/6 MUI4 1)/
3V4	7/8 68N7	6/6 EBF80	10/- P61 3	16
5U4	7/6 6V6G	6/6 ECC84 .		16
5¥3	7/6 6X4	7/6 ECF80 .	. 9/8 PCF80 9	16
5Z4	9/6 6X5	6/6 ECH42	10/6 PCL82 11	16
6A.M6	5/- 12A6	7/6 ECL80	10/6 PEN25 6	/(
6BE6	7/6 12AT7	8/- ECL82	10/6 PL82 10	10
6BH6	9/6 12AU7	8/- EF39	5/6 PY80 7	16
6BW6	9/8 12AX7	8/- EF41	9/6 PY81 9	16
6D6	6/- 12BA6	8/6 EF50		/€
6FG6	7/6 12BE6	8/6 EF80	8/- SP61 3	10
6H6GT	3/6 12K7	6/6 EF86	14/6 UBC41 9	10
6J5	5/8 1207	6/6 EF92	5/6 UCH42 9	16
6J6	5/6 35L6		5/- UF4I 9	/(
6J7G	8/6 35Z4	7/6 EL41		11
6K6GT	6/8 80	9/6 EL84	8/6 UY41 8	3/
6K7G	5/- 807	5/3 EZ40	7/6/U22 8	3/
6K8G	7/6/954	1/6 EZ80	7/6/U52 7	/(

48-HOUR MAIL ORDER 337 WHITEHORSE RD. WEST CROYDON

28/

TUBES and CIRCUITS

(A New Gernsback) By G. J. Christ.

Postage 1/-

1961 EDIT. WORLD RADIO HAND-BOOK, 16/-. Postage 1/-.

RADIO & ELECTRONICS by J. H. Reyner. Vols. 1, 2. Set £5/5/-. Postage free. TELEVISION ENGINEERS' POCKET BOOK by J. P. Hawker. 12/6, Postage 8d.

A TO Z IN AUDIO by G. A. Briggs. 15/6. Postage 9d.

VIDEO TAPE RECORDING by J. Bernstein. £3/12/-. Postage 1/-. REFERENCE MANUAL OF TRAN-SISTOR CIRCUITS, Mullard Pub. 12/6.

Postage I/-. TAPE RECORDER MANUAL by W. S. Sharps. 21/-. Postage 1/-.

FUNDAMENTALS OF SEMICONDUCTORS by M. G. Scroggie. 23/-. Postage 9d.

RADIO VALVE & TELETUBE MANU-AL. No. 7 Brimar. 6/-. Postage 9d.

COMPLETE CATALOGUE I/-

THE MODERN BOOK CO.

BRITAIN'S LARGEST STOCKISTS of British and American Technical Books

> 19-21 PRAED STREET LONDON, W.2

> > Phone: PADdington 4185 Open 6 days 9-6 p.m.

The **VZ** ELECTRICAL

METERS, we can supply and repair within 7-14 days; to B.S.89: Moving coil, moving iron, electrostatic, thermocouple, also multirange meters, meggers, pyrometers, etc.

AUDIO EQUIPMENT, we supply and repair: Tape recorders, amplifiers, tuners, etc.

Write or phone:

311 EDGWAREROAD, LONDON, W.2 Phone: PADdington 4515

-Sonic V Portable-TAPE RECORDER



- Manufactured with finest British materials. All frequencies within the range of 40-
- Can be used as a straight amplifier having two speakers to which 5.3 watts are de-livered (max. rating 9.5 watts).
- 3-speed recording on four-track tape.

Erase head can be switched off to enable superimposing of recordings, etc.

Price of twin track, complete with crystal microphone, tape, spare spool, telephone adaptor, and lead with jack plugs for recording radio or records. FOUR TRACK MODEL 50 GNS.

GENERAL SONIC RADIOS

92 Caledonian Road, N.1-Ter, 0322

MALVYN ENGINEERING WORKS

Engineers to the Radio and Electronic Industrie Manufacturers of: Chassis, Small Pressings, Machined Components, Wiring and Mechanical Assemblies. to specification.

Single and Production Quantities

7 CURRIE STREET, HERTFORD, HERTS.

Telephone: Hertford 2264 =

WALTRAK pocket audio oscillator, transistorised, 1,000 c.p.s., supplied complete with battery, probe, etc. Excellent technical reviews, ideal for circuit checking, etc. £6/10/- subject. WAL GAIN transistorised pre-amplifiers, many applications, supplied complete with battery, phono plugs, screened lead, etc. Mono £5, Stereo £7/10/- subject.

Fuli technical literature.

WELLINGTON ACOUSTIC LABORATORIES LTD. Farnham, Surrey Farnham 6461

POST PAID-CUT PRICE TOOLS

POST PAID—CUT PRICE TOOLS
WHIT. OPEN END SPANNERS, drop forged
and plated, set 6, ½in. to ½in., 13/6. POCKET
NEON TESTER, with retractable screwdriver,
5/-. 5in. SIDE GUTTERS, 5/6. 5in PLATED
ROUND NOSE TAPERED PLIERS, 5/6.
7in. FLAT NOSE BOX JOINT TAPERED
PLIERS, 8/6. 7½in. COMBINATION PLIERS,
6/-. TUB. HACKSAWS (Eclipse type), 11/6.
H.S. TWIST DRILLS. Set 7, ½in. to ½in.,
4/-. Full size in wallet, 6/-. Set of 18—9/6.
OUR FAMOUS TRANSFORMERS. Input
200/250. Output tapped 3 to 30 v. 2 a. or
tapped 5, 11, 17 v. 5 a. Each 24/6. P.P.
F.W. METAL RECTIFIERS, 12/6 volt, 1a.
7/6; 3 a., 13/-; 4 a., 17/6; 6 a., 27/6; 24 v.
2 a., 23/6.
TOGGLE SWITCHES DPDT 3/6. SP 1/9.

2 a., 23/6. SP 1/9, MIGRO SWITCHES. MAKe and Break, 5/6. MAINS TRANSFORMER AND RECTIFIER giving 12 v. 1 a. D.C. Output. 19/6. P.P. And with Output 30 v. 2 a., 33/6. P.P. NIGKEL NIFE BATTERIES. 1.2 volt 2.5 amp. Size 3×2½× lin. Practically everlasting. 6/- or 3 for 16/-. 4 for 21/-. Ex W.D. MORSE KEYS. 3/6, 6/- and 8/6. 1,000 NEW S.T.C. FREQ. GRYSTALS. 10,555 k/c to 19,872 k/c 5/6 each. Lists available. PAXOLIN PANELS 12×6×jim. 3/6 P.P. W/W RHEOSTATS. 1 a., 2/6. 850ft. P.V.C. TAPE. Finest quality, 800ft. reels, 19/-.

reels, 19/-.

12 v. MINIATURE RELAYS. 1½×1½×1in.

Wgt. 1½ ozs. S.P.C.O. 9/3. S.P.C.O. & 3M, 10/6.

UNISELECTOR SWITGHES. 50 v. D.C.

6 bank 25 way and 3 bank 50 way, all tested and guaranteed, 30/- each, in lots of 25 or more plus carriage. Or 37/- each. P.P.

10,000 STROWGER RELAYS. Open to offers.

12 v. D.C. RELAYS. 2 make 6/-; 2 for 11/6.

BENGH GEARED GRINDER. 5×1in. stone 31/6. 6in. 33/-.

31/6. 6in. 33/-. BENCH VICE. 2½in. with clamp.

Lists sent on request. All post paid.

THE

RADIO & ELECTRICAL MART

P.O. BOX 9 G.P.O., TUNBRIDGE WELLS,



The finest method for cleaning records

Already over 200,000 enthusiastic users

THE "Dust Bua"

AUTOMATIC GRAMOPHONE RECORD CLEANER PATENT No. 817,598

Price reduced to 17/6 (plus 5/10 purchase tax) from your local dealer or

CECIL E. WATTS LTD.

Consultant and Engineer (Sound Recording and Reproduction) Darby House, SUNBURY-on-THAMES, MIDDX.

AN UNPRECEDENTED SUCCESS!!

After the successful introduction for general release, of our Combined VALVE, COMPONENT AND TOOL BOX, as advertised and shown in the "Wireless World," November issue page 162

GEO-PAT SUPPLIERS LTD.

announce

through demand of enquiries, the release of all their Service Engineers products, which includes 5 models of the popular Combined VALVE, COMPONENT AND TOOL BOXES, the "Standard," "Superb," "Slimense," "Smallsize" and "Senior." From as little as £2 5s, supplied with or without tools. The greatest value available!

Workbenches for Television, Radio and Tape Recording Engineers, also for Domestic Appliance Mechanics from only £20. Trade Discounts available.

For full details without obligation write:

GEO-PAT SUPPLIERS LTD., LAMBRIDGE STREET LARKHALL, BATH. Tel.: 64803

COIL WINDING

High quality coil winding carried out for transformers, chokes, telephone equipment and relays. Quantity production a speciality.

Vacuum impregnation with solventless varnish to RCS 214 where required.

Contractors to the Admiralty, Air Ministry, Ministry of Supply, G.P.O. and Electricity Boards.

A.I.D. and A.R.B. approved.

FRASER SPELLER TRANSFORMERS LTD.

Sydenham Road, London, S.E.26

Telephone: Sydenham 8818/9

MI EI SC FF PF OUT ON &

DEPENDABLE RADIO

12a TOTTENHAM STREET, LONDON, W.I. (2 minutes Goodge Street Station. Opp. Heals in Tottenham Caurt Road.) Phone LANgham 7391/2 Hours of Business 9-6 (Mon. to Fri.) Terms: Cash with order or C.O.D. Callers welcome.



POST OFFICE RELAYS **TYPE 3,000**

BUILT UP TO YOUR SAMPLES OR

PROTOTYPES 24-hour service

Large Stocks always available

COMPONENT PARTS ALL PLATED

Yokes, 4/- each. Armatures, 1/3 each. Adjustable, 1/9 each. Spindles, 1/9 each.

Top plates, 3d. each. Bottom plates, 3d. each. Spindles, 1/9 each. Armature Screws, adjustable, 4d. each.

BUILD UPS CONTACTS

Fixing Screws (with insulators), 2d. each. Buffer Blocks, 6d. each. COIL VALUES

DOILD	910		4 P	7-6			
	Silve	r Platinum			Si	ngle 1	win
1. C/O	1/3	4/-	Up to	100 0	Ohms	3/-	5/
2. C/O	2/6	9/-	21 22	500	11	4/-	6/-
3. C/O	3/6	12/-	21 22	1,000		5/-	7/-
4. C/O	4/6	16/-	97.10	5,000	11	6/6	8/6
6. C/O	6/6	24/-	11 11	10,000	9.9	9/-	
8. C/O	8/6	32/-	22 11	20,000	22	14/-	_
Other build			99 11	40,000	19	16/-	
types of rela			99 99	80,000	. 22	to or	
specification.		zrel		*Slugge	d coils	extra.	

SIEMENS HIGH SPEED CO RELAYS

250+250 ohms Twin Coils 7/6 1,000+1,000 ohms Twin Coils 10/6 1,700+1,700 ohms Twin Coils 17/6 1/6 Post and Packing on all relays.

G.E.C. MINIATURE SEALED RELAYS

	OILIOI TITITO OIL			
No.	Ohms	Build Ups	Voltage	Price
Z530005	2	2 C/O	1.3 v.	12 6
Z530008	670	2 C/O	24 v.	19 6
Z530010	40	2 C/O 2K	7 v.	17 6
Z530014	2	1 C/O	1.3 v.	10 6
Z530015	40	1 0/0	6 v.	12 6
Z530016	180	1 C/O	12 v.	19 6
Z530018	2,500	I C/O	48 v.	£1 2 6
Z530019	2,500	2 C/O 2K	1.3 v.	14 6
Z530020	2	4 C/O	1.3 v.	16 6
Z530021	2	2M	1.3 v.	10 6
Z530022	2	IM IB	1.3 v.	12 6
Z530023	2	2B 2M	1.3 v.	12 6
Z530024	40	2M	6 v.	12 6
Z530025	40	IM IB	6 v.	12 6
Z530026	40	2B 2M	6 v.	15 0
Z530027	180	2M	12 v.	17 6
Z530028	180	IM IB	12 v.	17 6
Z530030	670	2M	24 v.	17 6
Z530031	670	IM IB	24 v.	17 6
Z530034	2,500	IM IB	48 v.	£1 2 6
Z530480	670	2B 2M	24 v.	19 6
Z530430	5,000	2 C/O	48 v.	£1 9 6
Z530429	2,500	2 C/O	48 v.	£1 2 6
2000127				

S.T.C. MINIATURE SEALED RELAY 4184GD 4190HC 700 20 24 19 6 170 2C 17 6 SEND FOR LISTS

1/6 Post and Packing on all relays JEE.

ROTARY TRANSFORMERS

Delivery ex stock. Quotations on application.

H.T. 31 Input 11.5 v. Output 250 v. at 120 m.A.

N.T. 32 Input 11.5 v. Output 490 Output 490 v. at 65 mA.

AS SUPPLIED TO GOVERNMENT DEPARTMENTS
AND LEADING MANUFACTURERS. NEW AND BOXED.

ROTARY TRANSFORMERS Made by DELCO

TYPE 1, 27/6. P. & P. 3/6. TYPE 2, 37/6. P. & P. 3/6. Type 1. Dual voltage 12 or 24 v., input 265 v., 120 mA, output; 500 v., 26 mA. output.

Type 2. 12 v., input 275 v. 110 mA. output; 500 v., 50 mA. output.



Tubes Carr. & GUARANTEED HIGHEST QUALITY-NEW LOW PRICES

ERRANTI TYPES ROCESSED IN UR OWN FAC- ORY.	9/10in. 12in. 14in. 15/17in.	6 Months REVACUUMED £1-10-0 £2- 0-0 £2-10-0 £3- 0-0 £4- 0-0	12 Months REGUNNED £3- 0-0 £4- 0-0 £4-10-0 £5- 5-0 £6-10-0	12 Months NEW TYPES Mw 31/74 £4-10-0 Mw 36/24 £5-15-0 Mw 43/64 £6-15-0

4-SPEED RECORD PLAYERS 13 CHANNEL TV'S

Latest Turntable, together with lightweight Staar Gaiaxy dual sapphire crystal turnover pick-up head. Amazing value (Pick-up only 19/-). 23/10/- Carr. 3/- B.S.B. Monarch UA8 26 15 0 GARRAED RB120D MKII 29 7 6 B.S.B. Latest UA14 27 19 0

STEREO OUTFITS Consisting of two 3 valve (10F3, 10P14, UU9) 3-watt mains amplifiers each complete with 8in. loudspeaker in neat bakelite cases with independent controls, together with UA8 Stereo changer and screened leads. Unrepeatable £11/10/-!

AMPLIFIERS ONLY 49/- EACH.

UAS STEREO CHANGERS B.S.R. Monarch Autochangers fitted with quality Stereo Cartridge. Truly amazing value at £6/19/- TABLE MODELS, FAMOUS MAKES.
Absolutely complete
These sets are unequalled in value due to
huge purchase direct from source. They are untested and are not guaranteed to be in working order. CARR. ETC. 15/-

12"-£3.19 14"-£6.19

ALSO 12" 5 CH. TV's 55/-

TRANSISTORS: RED 4/6 48/- doz. WHITE SPOT 6/6, 69/- de

PM SPEAKERS Top Make: Guarantee $\frac{\sin 8}{-3} = \frac{5 \sin 1}{7 \times 4} = \frac{10 \sin 1}{10 \times 6} = \frac{13}{-3}$

I.T.V. CONVERTERS

with power pack. Very compact External fitting. Band change switch. Listed £7. 38 Meg. Turret Tuners, complete with Colis and Valves. 39/-.

VALVES

BY RETURN OF POST GHARANTEED 3 MONTHS NEW LOW PRICES 10% DISCOUNT SPECIAL OFFER of any SIX VALVES marked in black type (15% in dozens). Post: 1 valve, 6d.; 2-11, 1/-. FREE TRANSIT INSURANCE. All valves are new or of fully guaranteed ex-Government or ex-equipment origin. Satisfaction or Money Back Guarantee on goods if returned unused within 14 days.

B34 1/6 B34 1/	ENS1 16/- EY81 9/- SMAIL 9/- EY86 6/8 EZ40 6/9 EZ41 7/- EZ80 6/9 EZ81 7/- GTTC 7/- GZ32 8/9 GZ34 12/6 HABC69 9/- KT33 C 6/6 KT36 9/- KT34 6/6 KT61 9/- KT36 14/- KT66 12/6 KT61 14/- KTW61 5/6 KTW65 6/6 KTW66 5/6 KTW68 4/9 KT263 3/6 KT61 8/- KTW61 8/- KT96	T41 7.8 U14 8.6 U14 8.7 U18 8.6 U22 8.7 U25 13.7 U33 8.7 U33 8.7 U33 8.7 U33 8.7 U35 9.7
BB1 3/9 BB1 3/9 BB3 3/9 BB3 3/9 BB3 14/9 BF80 8/6 BB21 14/9 BB21 14/9 BB3 2/9 BB3 14/9 BB3 14	SMALL 9/- EY86 8/6 EZ40 6/9 EZ41 7/6 EZ80 6/9 EZ81 7/- GZ32 8/7 GZ32 8/7 GZ32 8/7 GZ34 12/6 HABC69 HABC69 HABC69 KT36 9/- KT44 6/6 KT56 9/- KT45 8/6 KT61 9/- KT46 14/- KT96 3/- KT9	U18 8/69 U224 7/69 U244 7/76 U25 13/76 U26 10/ U31 8/76 U33 11/ U35 8/69 U37 28/6 U50 14/
BG33 5/- BG41 8/6 BC81 7/9 BC91 7/9 BC91 8/6 BC91 7/9 BC91 8/6 BF99 8/6 BF99 8/6 BF99 8/6 BF99 8/6 BF99 8/6 BC91 21/- BC92 3/9 CC32 4/- CC32 4/- CC32 4/- CC32 4/- CC32 6/9 CC33 7/6 CC34 8/9 CC34 8/9 CC35 8/3 CC36 8/3	EY86 8/6 6/9 EZ41 6/9 EZ41 7/6 6/9 EZ41 7/6 6/9 EZ81 7/3 6/9 EZ81 7/3 6/1 6/1 6/1 6/1 6/1 6/1 6/1 6/1 6/1 6/1	U22 6/9 U24 7/9 U25 13/6 U26 13/6 U31 8/3 U33 11/7 U35 8/9 U50 6/7 U51 9/6 U51 9/6 U51 19/6 U52 15/7 U30 12/6 U30 12/6 U339 11/7 U30 29/7 U30 20/7 U30 20/7 U3
BO41 8/6 BO51 7/9 BF80 8/6 BF80 8/6 BL21 14/- C031 9/6 C031 9/6 C031 9/6 C032 4/- C034 8/9 C035 6/9 C036 8/3 C080 10/3 C084 8/9 C081 8/3 C080 8/3 C081 14/- C084 8/9 C081 8/3 C081 8/3 C081 8/3 C081 8/3 C081 8/3 C081 8/3 C081 8/3 C081 8/3 C081 8/3 C081 8/3	EZ40 6/9 EZ41 7/6 EZ80 6/9 EZ81 7/3 GTIC 7/- GZ32 8/9 GZ34 12/6 HABC69 9/6 HABC69 9/6 KT33C 6/6 KT36 9/- KT44 6/6 KT61 9/- KT45 8/6 KT61 14/- KT96 14/- KT96 4/3 KT96 14/- KT96	U24 7/8 U25 10/- U25 10/- U31 8/3 U33 11/- U35 8/9 U37 28/6 U59 5/6 U991 9/6 U281 8/6 U282 15/- U399 12/6 U399 11/- U399 12/6 U399 11/- U399 12/6 U399 11/- U391 11/-
BG41 8/6 BG81 7/9 BF80 8/6 BL21 14/- BL31 21/- GG32 3/9 GC31 9/6 CC32 4/- GC34 8/9 CC35 6/9 CC81 5/6 CC83 7/6 CC84 8/9 CC85 8/3 CC80 10/3 CC84 8/9 CC81 8/3 CC84 8/3 CC86 8/3	EZ41 7/6 EZ80 6/9 EZ81 7/3 GTIC 7/7 GZ32 8/9 HABC89 9/6 HL41DD9/9 HYR2 7/6 KT336 6/8 KT348 9/7 KT61 9/7 KT61 19/7 KT704 14/7 KT704 1	U24 7/8 U25 10/- U25 10/- U31 8/3 U33 11/- U35 8/9 U37 28/6 U59 5/6 U991 9/6 U281 8/6 U282 15/- U399 12/6 U399 11/- U399 12/6 U399 11/- U399 12/6 U399 11/- U391 11/-
BCS1 7/9 BFS0 8/6 BFS0 8/6 BFS0 8/6 BFS0 8/6 BFS0 8/6 BFS0 8/6 BCS1 14/- BCS2 3/9 CCS3 9/9 CCS3 4/- CCS3 6/9 CCS3 6/9 CCS3 8/3 CCS3 7/6 CCS4 8/9 CCS5 8/3 CCFS0 10/3 CFS0 10/3 CFS0 10/3 CFS0 8/3 CCFS0 8/3	EZ41 7/6 EZ80 6/9 EZ81 7/3 GTIC 7/7 GZ32 8/9 HABC89 9/6 HL41DD9/9 HYR2 7/6 KT336 6/8 KT348 9/7 KT61 9/7 KT61 19/7 KT704 14/7 KT704 1	U25 13/8 U26 10/10 U31 8/3 U33 11/10 U35 8/9 U50 6/- U51 8/9 U50 26/6 U191 9/8 U291 8/6 U292 15/- U301 11/- U309 12/6 U339 11/- U403 99/- U403 99/- U404 99/- U405 16/6 U406 12/6 U406 12/6 U407 16/6 U408 16/6 U
BF80 8/6 BP89 8/6 BL91 14/- BL91 21/- C52 3/9 CC31 9/6 CC32 4/- CC35 6/9 CC31 5/6 CC82 6/6 CC83 7/6 CC84 8/3 CC84 8/3 CCF80 10/3 CF80 9/9 CH21 14/- CH82 8/3 CL80 8/3 CL82 10/-	EZ80 6,9 EZ81 7,3 GTIC 7,- GZ32 8,9 GZ34 12,6 HABC69 9,6 HABC69 9,6 KT36 9,- KT36 9,- KT36 9,- KT45 8,6 KT61 9,- KT61 14,- KT96 14,- KTW61 5,6 KT96 4,9 KT96 14,- KTW61 5,0 KT96 14,- KT96	U26 10/- U31 8/3 U33 11/- U35 8/9 U37 28/6 U59 5/6 U991 9/6 U281 8/6 U282 15/- U301 11/- U309 12/6 U399 11/- U309 12/6 U399 12/6 U399 11/- U403 9/- U403 9/- U404 9/- U404 1/- U404 1/- U405 1/- U405 1/- U406 1/- U406 1/- U406 1/- U406 1/- U407 1/- U408 1/-
BF89 8/6 BL21 14/- C52 3/9 CC31 9/6 CC32 4/- CC35 6/9 CC35 6/9 CC35 6/9 CC81 5/6 CC82 6/8 CC83 7/6 CC84 8/9 CC85 8/3 CF80 10/3 CF80 10/3 CF80 10/3 CF80 10/3 CF80 18/3 CF80 8/3 CH81 8/3 CL80 8/3 CL81 8/3 CL81 8/3 CL81 8/3	EZB1 7/3 GT1C 7/- GZ32 8/9 GZ34 12/9 HABGG9 9/6 HL41DDD9/9 KT33C 6/8 KT33C 6/8 KT34 8/- KT45 8/6 KT61 19/- KTW61 5/6 KTW61 5/6 KTW63 4/9 KTW64 5/3 MU14 8/- KTZ63 5/3 MU14 8/- KTZ63 11/- N78 15/- N78 15/-	U31 8/3 U33 11/- U35 8/9 U37 28/6 U50 6/7 U50 5/8 U291 18/6 U292 15/- U301 14/- U309 12/6 U309 12/6 U309 12/6 U309 12/6 U309 12/6 U309 12/6 U309 12/6 U304 12/6 U305 12/6 U305 12/6 U306 12/6 U307 12/6 U308 12/6
BL21 14/- BL31 21/- C52 3/9 CC31 9/6 CC32 4/- CC35 6/9 CC81 5/6 CC83 6/6 CC83 6/6 CC83 6/6 CC83 6/6 CC83 6/6 CC83 7/6 CC85 10/3 CF80 10/3 CF80 10/3 CF80 10/3 CF80 10/3 CH21 14/- CH81313/11 CH42 8/9 CL80 8/3 CL80 8/3 CL80 10/-	GTIC 7/- GZ32 8/9 GZ34 12/6 HABC69 9/6 HABC69 9/6 HVE2 7/6 KT33C 6/6 KT36 9/- KT44 6/6 KT61 9/- KT46 14/- KT66 12/6 KT61 14/- KTW61 5/6 KTW65 4/9 KTW65 4/9 KT04 18/- KTW65 11/-	U33 11/- U35 8/9 U37 29/6 U50 6/- U52 5/6 U191 9/6 U291 8/6 U292 15/- U301 14/- U309 12/6 U329 11/- U403 9/6 U801 29/- UABC80 8/9 UABC80 8/9 UABC41 8/3 UBC81 10/-
BL31 21/- CC31 3/9 CC31 9/6 CC32 4/- CC35 6/9 CC81 5/6 CC82 6/6 CC83 7/6 CC84 8/9 CF82 9/9 CH21 14/- CH3313/11 CH42 8/9 CH81 8/3 CL82 10/-	GZ32 8/9 GZ34 12/6 HABGG9 9/6 HL41DD9/9 HYR2 7/6 KT33C 6/6 KT33C 6/6 KT45 8/6 KT61 9/- KT45 14/6 KTW61 14/6 KTW61 14/6 KTW63 4/9 KTW63 4/9 KTZ63 4/9 KTZ63 4/9 KTZ63 11/- KTZ63 11/- KTZ63 11/- KTZ63 11/- KTZ63 11/- KTZ63 11/- KTZ63 11/- KTZ63 11/- KTZ63 14/6	U35 8/9 U37 28/6 U50 28/6 U52 5/6 U52 5/6 U281 8/6 U282 15/- U301 14/- U309 12/6 U329 12/6 U339 11/6 U403 1/6 U403 1/6 U404 29/- UABCS 8/9 UAF42 9/- UBCS 10/-
C52 3/9 CC31 9/6 CC32 4/- CC34 9/- CC35 6/9 CC81 5/6 CC82 6/6 CC83 7/6 CC83 7/6 CC84 8/9 CC85 8/9 CC85 10/3 CF80 10/3 CF80 10/3 CF80 10/3 CF80 8/3 CT80 8/3 CT80 8/3 CT80 10/4 CH81 8/3 CL80 8/3 CL80 10/-	GZ34 12/6 HABC69 9/6 HL41DD9/9 HYF2 7/6 KT336 9/- KT34 6/6 KT34 6/6 KT44 6/6 KT45 8/6 KT61 12/- KT61 12/- KTW61 5/6 KTW63 4/9 KT1263 5/3 MU14 8/- N78 15/- N78 15/- N78 15/-	U37 28/6 U50 6/- U52 5/6 U191 9/8 U291 8/8 U292 15/- U300 12/6 U399 12/6 U399 12/6 U399 12/6 U403 9/6 U403 9/6 U404 9/- UABC80 8/9 UABC80 10/- UABC1 10/-
CC31 9/6 CC32 4/- CC35 6/9 CC35 6/9 CC81 5/6 CC82 6/6 CC83 7/6 CC84 8/9 CC85 8/3 CF80 10/3 CF82 9/9 CH21 14/- CH3313/11 CH42 8/3 CH42 8/3 CC180 8/3 CC180 10/3	HABGG9 9/6 HL41DD9/9 HVR2 7/6 KT33C 6/8 KT33C 6/8 KT36 9/- KT44 6/6 KT45 8/6 KT61 9/- KT66 12/6 KT81 14/- KTW61 5/6 KTW63 5/3 MU14 8/- N37 11/- N78 15/- P41 4/6	U50 6/- U52 5/6 U321 8/6 U281 8/6 U282 15/- U301 14/- U309 12/6 U329 12/6 U339 11/- U403 9/6 U361 29/- UAF42 9/- UAF42 9/- UAF41 8/- UBC1 10/-
CC32 4/- CC34 9/- CC35 6/9 CC81 5/6 CC82 6/6 CC83 8/9 CC85 8/3 CCF80 10/3 CF80 19/3 CF82 9/9 CH21 14/- CH8313/11 CH42 8/9 CH81 8/3 CL82 10/-	HL41DD9/9 HVR2 7/6 KT33C 6/8 KT36 9/- KT44 6/8 KT61 9/- KT66 12/6 KT81 14/- KTW61 5/6 KTW63 4/9 KTZ63 5/3 MU14 8/- N37 11/- N78 15/- P41 4/8	U52 5/8 U191 9/8 U281 8/6 U282 15/- U301 14/- U309 12/6 U339 11/- U403 9/6 U801 29/- UABC80 8/9 UAF42 9/- UB41 8/- UB61 1/-
CC34 9/- CC35 6/9 CC81 5/6 CC82 6/6 CC82 6/6 CC83 7/6 CC85 8/3 CF80 10/3 CF82 9/9 CH21 14/- CH313/11 CH42 8/9 CH81 8/3 CL80 8/3 CL80 10/-	HYR2 7/6 KT33C 6/8 KT36 9/- KT44 6/8 KT45 8/6 KT61 9/- KT61 14/- KTW61 5/3 KTZ63 5/3 MU14 8/7 N78 15/- P41 4/6	U191 9/8 U281 8/6 U282 15/- U301 14/- U329 12/6 U329 12/6 U339 11/- U403 9/6 U801 28/- UABC80 8/6 UAF42 9/- UB41 8/- UBC41 8/- UBC41 18/- UBC41 18/-
CC35 6/9 CC81 5/6 CC82 6/6 CC83 7/6 CC84 8/9 CC85 8/3 CF80 10/3 CF82 9/9 CH21 14/— CH8313/11 CH42 8/9 CH81 8/3 CL80 8/3 CL80 10/—	KT33C 6/8 KT36 9/- KT44 6/8 KT45 8/8 KT61 9/- KT66 12/6 KT81 14/- KTW61 5/6 KTW63 4/9 KTZ63 5/3 MU14 8/- N37 11/- N78 15/- P41 4/6	U281 8/8 U282 15/- U301 14/- U309 12/6 U339 11/- U403 9/8 U801 29/- UABC80 8/9 UAF42 9/- UB41 8/3 UBC81 10/-
CC81 \$/6 CC82 6/6 CC83 6/6 CC83 8/3 CC85 8/3 CF80 10/3 CF82 9/9 CH21 14/- CH8313/11 CH42 8/9 CCH81 8/3 CL80 8/3 CL80 10/-	KT36 9/- KT44 6/8 KT45 8/8 KT61 9/- KT66 12/6 KT81 14/- KTW61 5/6 KTW63 4/9 KTZ63 5/3 MU14 8/- N37 11/- N78 15/- P41 4/6	U282 15/- U301 14/- U309 12/6 U329 12/6 U339 11/- U403 9/6 U801 29/- UABC80 8/9 UAF42 9/- UB41 8/- UBC41 8/3 UBC81 10/-
CC82 6/8 CC83 7/6 CC85 8/9 CC85 8/3 CF80 10/3 CF82 9/9 CH21 14/- CH8313/11 CH42 8/9 CH81 8/3 CL80 8/3 CL80 10/-	KT44 6/8 KT45 8/6 KT61 9/- KT66 12/6 KT81 14/- KTW63 4/9 KTZ63 5/3 MU14 8/- N37 11/- N78 15/- P41 4/6	U301 14/- U309 12/6 U329 12/6 U339 11/- U403 9/6 U801 29/- UABC80 8/9 UAF42 9/- UB41 8/- UBC41 8/3 UBC81 10/-
CC82 6/8 CC83 7/6 CC85 8/9 CC85 8/3 CF80 10/3 CF82 9/9 CH21 14/- CH8313/11 CH42 8/9 CH81 8/3 CL80 8/3 CL80 10/-	KT45 8/6 KT61 9/- KT66 12/6 KT81 14/- KTW61 5/6 KTW63 4/9 KTZ63 5/3 MU14 8/- N37 11/- N78 15/- P41 4/6	U301 14/- U309 12/6 U329 12/6 U339 11/- U403 9/6 U801 29/- UABC80 8/9 UAF42 9/- UB41 8/- UBC41 8/3 UBC81 10/-
CC83 7/6 CC84 8/9 CC85 8/3 CF80 10/3 CF82 9/9 CH21 14/- CH8313/11 CH42 8/9 CH81 8/3 CL80 8/3 CL80 8/3	KT45 8/6 KT61 9/- KT66 12/6 KT81 14/- KTW61 5/6 KTW63 4/9 KTZ63 5/3 MU14 8/- N37 11/- N78 15/- P41 4/6	U309 12/6 U329 12/6 U339 11/- U403 9/6 U801 29/- UABC80 8/9 UAF42 9/- UB41 8/3 UBC81 10/-
CC84 8/9 CC85 8/3 CF80 10/3 CF82 9/9 CH21 14/— CH8313/11 CH42 8/9 CH81 8/3 CL80 8/3 CL80 10/—	KT61 9/- KT66 12/6 KT81 14/- KTW61 5/6 KTW63 4/9 KTZ63 5/3 MU14 8/- N37 11/- N78 15/- P41 4/6	U329 12/6 U339 11/- U403 9/6 U801 29/- UABC80 8/9 UAF42 9/- UB41 8/- UBC81 10/-
CC85 8/3 CF80 10/3 CF82 9/9 CH21 14/- CH8313/11 CH42 8/9 CH81 8/3 CL80 8/3 CL82 10/-	KT66 12/6 KT81 14/- KTW61 5/6 KTW63 4/9 KTZ63 5/3 MU14 8/- N37 11/- N78 15/- P41 4/6	U389 11/- U403 9/6 U801 29/- UABC80 8/9 UAF42 9/- UB41 8/- UBC41 8/3 UBC81 10/-
CF80 10/3 CF82 9/9 CH21 14/- CH8313/11 CH42 8/9 CH81 8/3 CL80 8/3 CL82 10/-	KT81 14/- KTW61 5/6 KTW63 4/9 KTZ63 5/3 MU14 8/- N37 11/- N78 15/- P41 4/6	U403 9/6 U801 29/- UABC80 8/9 UAF42 9/- UB41 8/- UBC41 8/3 UBC81 10/-
CF82 9/9 CH21 14/- CH8313/11 CH42 8/9 CH81 8/3 CL80 8/3 CL82 10/-	KTW61 5/6 KTW63 4/9 KTZ63 5/3 MU14 8/- N77 11/- N78 15/- P41 4/6	U801 29/- UABC80 8/8 UAF42 9/- UB41 8/- UBC41 8/3 UBC81 10/-
CH21 14/- CH8313/11 CH42 8/9 CH81 8/3 CL80 8/3 CL82 10/-	KTW63 4/9 KTZ63 5/3 MU14 8/- N37 11/- N78 15/- P41 4/6	UABC80 8/9 UAF42 9/- UB41 8/- UBC41 8/3 UBC81 10/-
CH8313/11 CH42 8/9 CH81 8/3 CL80 8/3 CL82 10/-	KTZ63 5/3 MU14 8/- N37 11/- N78 15/- P41 4/6	UAF42 9/- UB41 8/- UBC41 8/3 UBC81 10/-
CH42 8/9 CH81 8/3 CL80 8/3 CL82 10/-	MU14 8/- N37 11/- N78 15/- P41 4/6	UB41 8/- ИВС41 8/3 UBC81 10/-
CH81 8/3 CL80 8/3 CL82 10/-	N37 11/- N78 15/- P41 4/6	UBC81 10/-
CL80 8/3 CL82 10/-	N78 15/- P41 4/6	UBC81 10/-
CL82 10/-	P41 4/6	
		LUBESO 8/9
CL83 14/6	P61 2/3	UBF89 8/6
F22 12/-	PABC8011/-	UBL21 14/6
F36 3/3	PCC84 7/9	UCH21 14/6
		UCH42 8/6
	PCC89 13/9	UCH81 9/-
		UCL82 11/8
F42 7/6		UCL83 13/6
F50-BR2/-		UF41 8/6
F50-AM2/6		UF42 7/9
F54 3/3	PCL84 9/9	UF80 9/-
F80 5/9	PEN25 4/6	UF85 9/-
F85 7/-	PEN45 7/3	UF86 14/6
		UF89 7/3
		UL41 7/6
F91 3/9		UL44 12/6
		UL46 9/8
		UL84 8/-
	DI GO WO	
		UU6 12/6
		007 9/6
		UY1N 11/-
		UY41 6/6
		UY85 7/-
	PY81 7/-	VB150/305/6
	PY82 7/-	X65 11/-
M34 8/6	PY83 8/-	X66 11/-
	PZ30 11/-	X78 14/6
	R19 12/6	X79 16/6
	SP41 2/6	Y63 6/3
		Z66 7/6
	Fig.	Free

List of 1000 Special Offers 6d. Callers always welcome.

TECHNICAL TRADING

350-352 FRATTON ROAD, PORTSMOUTH POST: 2 lbs. 1/6, 4,lbs, 2/-, 7 lbs. 2/9, 15 lbs. 3/6. No C.O.D.

16/6

12/6

7/6

4/9

60/-

6/6

9/6

23/-

RESISTANCE WIRES

EUREKA-CONSTANTAN

Most Gauges Available

NICKEL-CHROME

MANGANIN

COPPER WIRE

ENAMELLED, TINNED, LITZ, COTTON AND SILK COVERED

SMALL ORDERS PROMPTLY DESPATCHED B.A. SCREWS, NUTS, WASHERS,

soldering tags, eyelets and rivets, EBONITE and BAKELITE PANELS.

TUFNOL ROD, PAXOLIN TYPE COIL FORMERS AND TUBES, ALL DIAMETERS SEND STAMP FOR LIST TRADE SUFPLIED

POST RADIO SUPPLIES

33 Bourne Gardens, London, E.4

Phone: CLissold 4688

A. K. & L. G. SMITH LIMITED

Wholesalers and Distributors of Electrical and Electronic Appliances, Household, Etc.

38. Nunhead Lane, Peckham, London, S.E.15

REBUILT T/V TUBES " 64 15 0 15"-17" £5 5 0 12"-14" £4 15 0 21" £7 15 0

ALL TUBES GUARANTEED FOR 12 MTHS. 15/- ALLOWED ON YOUR OLD BULB. CARRIAGE AND INSURANCE EXTRA.

VACUUM ELECTRONIC LTD. 35 SACKVILLE ST., LONDON, W.I. Phone REG. 6404

TAPE RECORDER SOUND HEADS

Monaural.

R/P & Erase.

2 Track Stereo.

R/P & Erase.

R/P & Erase.

HOME & EXPORT

Full specifications, technical data, with samples available to the Trade on request:-

BRADMATIC PRODUCTIONS LTD

124, ALBERT ROAD BIRMINGHAM, 21 **ENGLAND**

EXCLUSIVE

OUR OWN MAKE OF PLAYER CASES AND CABINETS IN WAL-SPECIALLY TO HOUSE ANY TRANSCRIPTION DISTRICT TOR AND PICK-UP, FROM £5.

WRITE FOR DETAILS.

ALSO-WE BUY AND SELL GOOD HI-FI EQUIPMENT

H. C. HARRIDGE

8 Moor St., Cambridge Circus, W.1 Open Daily Except Thursday.

P. A. MARRIOTT & CO., LTD.

Specialists in the manufacture of Magnetic Recording Heads

284a WATER RD., WEMBLEY MIDDLESEX. WEM 7493

REBUILT TV TUBES
FULLY GUARANTEED 12 MONTHS
Complete New Gun fitted in every Tube

NU-GUN TELETUBES LIMITED 3 The Mews, Duckett Rd., Harringay, London, N.4. Telephone: MOUntview 2903

"ALL your TV Components from one Source"



Reblacements Ltd.

Direct TV Replacements Ltd. offer same day despatch service for the Television Retailer, Television Engineering and Industry.

138 LEWISHAM WAY, NEW CROSS, S.E.14

TIDeway 6666 Grams: Flibak, London, S.E.14

Instrumentation at its best . . .





SIFAM ELECTRICAL INSTRUMENT CO. LTD. WOODLAND ROAD, TORQUAY Tel. 63822/3/4



RECORDING TAPF BARGAINS !

SPECIAL OFFER BRAND NEW

EXCELLENT QUALITY BOXED @ 5in. 600ft. 12/6 5\frac{1}{2}in. 1,200ft. 21/-5in. 900ft. 18/- 7in. 1,200ft. 21/-5\frac{1}{2}in. 850ft. 18/- 7in. 1,800ft. 32/6 P.P. 1/- one Tape; 1/6 two Tapes. Money Back Guarantee. Send for Lists.

DICKINSONS of Pall Mall Ltd.
(Dept. W.W.)

11 Royal Opera Arcade, Pall Mall, S.W.1
(Behind Her Majesty's Theatre in the -Haymarket) -

WORLD RADIO HANDBOOK 1961 by JOHANSEN

Postage 1/-T.V. Engineers Pocket Book, new 3rd ed. by Hawker. Postage 1/- ... Mullard Reference Manual of

Transistor Circuits. Postage I/A to Z in Audio, a new book by
Briggs. Postage I/Beginners Guide to Radio, new 5th 12/6 15/6

Postage 6d.
adio, T.V. Industrial Tube and
Transistor Equivalents Manual. Radio, Postage 9d. Oscilloscope Techniques by Haas.

Postage I/-he A.R.R.L. Radio Amateurs Handbook 1961. Postage I/9 32/6

UNIVERSAL BOOK CO. 12 LITTLE NEWPORT STREET LONDON, W.C.2 (adjoining Lisle Street)

BARGAIN OFFER ---

surplus

White Spot R.F. Transistors at 4/6 each. POST FREE

Our Component Lists for 3d, Stamp Money Back Guarantee on all Items

NEO MAIL ORDER SUPPLIES 2A MAXWELL RD., PORTSMOUTH

DAMAGED METER?

Have it repaired by Glasers Reduce overheads by having your damaged Electrical Measuring Instruments repaired by L. Glaser & Co. Ltd.



We specialise in the repair of all types and makes of Voltmeters, Ammeters, Mictrange Test Meters, Electrical Thermometers, Recording Instruments, etc. As contractors to various

As contractors to various Government Departments, we are the leading Electrical Instrument Repairers in the Industry. For prompt estimate and speedy delivery send defective instrument by registered post, or write to Dept. W.W.

L. GLASER & CO. LTD. 96-100, Aldersgate Street, London, E.C.1 Tel.: Monarch 6822

Listen round the world with the

EDDYSTONE 840A

Communications Receiver

AC/DC 110/240 volts Continuous Coverage 30 mc/s (10 metres) to 480 kc/s (610 metres)

PRICE £55 Webb's extended terms, deposit £11.0.0 and 12 payments of £3.17.9 or 18 payments of £2.13.4

WEBB'S RADIO

14 SOHO STREET, LONDON, W.1 Telephone GERrard 2089/7308

YOU can further your career with

CREI ADVANCED ELECTRONICS EDUCATION

C.R.E.I. home study courses in Electronics are the culmination of 33 years of working closely with leading private companies and Government agencies in the United States. The result is a modern advanced programme of education comparable in technological content to that offered by technical colleges.

C.R.E.I. (London) as the European Division of The Capitol Radio Engineering Institute of Washington, D.C., are now able to offer these courses to you, with the same individual tuition methods which have made our courses outstanding in the United States.

The demand for C.R.E.I.-trained men is shown by the fact that more than fifty corporations and Government agencies in the U.S.A. have agreements with C.R.E.I. for enrolment of employees under company sponsorship.

Specialised Courses are available in:-

Mathematics for Electronic Engineers,

Automation.

Radar.

Servo.

C.R.E.I. have recently compiled a complete course in Nuclear Engineering Technology.

(C.R.E.I. courses have been officially approved in the United Kingdom for the purpose of part refund of fees to members of all three Services.)

If you have had at least two years practical experience in electronics or the equivalent please write for full particulars and detailed programmes to: Dept. W.2.

C.R.E.I. (LONDON), 132/5, SLOANE STREET, LONDON, S.W.I

Telephone: SLOane 8277/9



DO-IT-YOURSELF TRAINING TECHNIQUE in RADIO & ELECTRONICS YOU LEARN while you BUILD.

Simple ... Practical ... Fascinating ...

ANNOUNCING-after years of successful operation in other countries—the latest system in home training in electronics introduced by a new British training organisation. AT LASTa simple way of learning-by practical means-the "how and why" of electronics with the minimum of theory and no mathematics! FOU LEARN WHILST BUILDING actual equipment with the components and parts which we send youand you really have fun whilst learning! And afterwardsyou have a first-rate piece of home equipment plus the knowledge of how it works and how it can be serviced.

THIS NEW SYSTEM brings you an exciting new opportunity at a very moderate cost-and there are NO MATHEMATICS! Post the reply coupon TODAY for FREE Brochure, to Britain's Leading Radio Training Organisation.

BUILD YOUR OWN :-• RADIO EQUIPMENT

• HI-FI INSTALLATION • TEST EQUIPMENT

AND LEARN AS YOU DO IT



LOTS OF INSTRUCTIVE EXPERIMENTS AT HOME! No Mathematics



To: RADIOSTRUCTOR (Dept. G106) Reading, Berks.

Please send Brochure without obligation to

Address ... (812) ...

BRITAIN'S LEADING ELECTRONIC TRAINING ORGANISATION

United Kingdom Limited

CUSTOMER ENGINEERING

Due to continued expansion, International Business Machines, the largest company of its kind in the world, requires this year approximately 130 additional Customer Engineers to be responsible for the installation, maintenance and efficient working of IBM's whole range of Data Processing Equipment including computers, calculators and electro-mechanical accounting machines. Applications are invited to fill the following vacacies:

1. COMPUTOR ENGINEER. Applicants (age 21-30) should be of H.N.C. (Electronics) standard or have a sound background in general electronics with emphasis on pulse circuitry. A knowledge of computer or calculator techniques would be an advantage but is not essential. Computer Engineers selected for the vantage but is not essential. Computer Engineers selected for the IBM 700 series machines must be prepared to spend a training period of 5/6 months in France or the United States. For the IBM 650 and RAMAC systems, training is given in the United Kingdom or Germany. Excellent starting salaries are offered based on qualifications and experince.

2. ACCOUNTING MACHINE AND CALCULATOR ENGINEER. Applicants (age 21-30) should have the ability to handle complex electro-mechanical machines and have a sound background in electronics obtained by study for a National or City and Guilds certificate or through practical experience in industry or the Armed Forces. Starting salaries are between £600 and £750 per annum. Salary increases are awarded solely on ability and performance. Promotion prospects to computers or to supervisory/managerial appointments are excellent.

Preliminary interviews will be conducted at the IBM offices which are located throughout the United Kingdom. Applications should be made in writing to the

Personnel Manager
IBM United Kingdom Limited
101 Wigmore Street, London W.1
quoting reference CE/WW/2

BERKELEY NUCLEAR LABORATORIES

LABORATORY TECHNICIANS

required in the Nuclear Instrumentation Reactor Physics, Graphite and Solid State Physics Sections of the Physics Division at Berkeley, Gloucestershire, for the following appointments:

A General
To assist the scientists in the Division in
a variety of work, including mechanical
and electrical measurements, and the setting
up and operating of experimental rigs and
equipment. Candidates should preferably
possess an O.N.C. or equivalent qualifications in applied physics, electrical, electronic or mechanical engineering.

tronle or mechanical engineering.

B. Photographic

To provide a technical photography
service to the whole laboratory, including
the preparation of material for research
reports and other publications, processing,
and maintenance of dark room facilities.
Experience is desirable in (a) industrial
photography, or (b) general laboratory
work, with a keen interest in photography
either professional or as a hobby.

C Electronic C. Electronic

For maintenance and construction work
in electronics associated with nuclear
instruments. Candidates should preferably
possess O.N.C. or equivalent qualifications in
applied physics or electronic engineering.
Whilat previous experience in related
work is an additional qualification, training
will be provided where necessary.

SALARIES within the range £650-£940 p.a. according to qualifications and experience.

A 38-hour 5-day week is worked. The

A 30-aour 5-asy week is worked. The posts carry superannuation rights.

APPLICATIONS stating age. qualifications, experience, present position and salary, and indicating post applied for, to the

Personnel Officer, Central Electricity Generating Board, 24/30, Holborn, London, E.C.1. Quote "Lef. WW/455."

WESTLAND AIRCRAFT LTD. SAUNDERS-ROE DIVISION

BLOCK

PLEASE

23,1,61

have vacancies for

ENGINEERS

to work on the trials and further development of "Black Knight" at High Down, Isle of Wight, and in Australia.

Applicants, who should have experience in one of the following:

Control Data Reduction Ground Electrics **Ground Measurements** Guidance Instrumentation Telemetry Trials Mechanical Engineering

or in an allied field, together with enthusiasm and initiative, should forward details of their careers to

The Personnel Officer (WW/79) Westland Aircraft Limited, Saunders-Roe Division, East Cowes, I.W.

ATOMIC ENERGY RESEARCH ESTABLISHMENT. HARWELL

requires an

ELECTRONICS TECHNICIAN

preferably with experience of pulse or nuclear instrumentation.

To be responsible for system fault diagnosis and repair of nuclear measur-ing, data collection and processing ing, dat systems.

The Establishment's experimental re-search work relies very much upon these systems which include: much upon

PARTICLE DETECTION ANALOGUE/DIGITAL CONVERSION INFORMATION STORAGE

DATA PROCESSING AND DISPLAY

The work offers scope for initiative and includes installation of systems, functional tests, calibration, servicing and maintenance and possibly staff supervision.

STARTING SALARY: According to experience within the following range: £1,015—£1,160 p.a.

Applicants should have served a

recognised apprenticeship or have had equivalent training, and have a wide experience in Electronics. H.N.C. or equivalent an advantage.

Housing and superannuation schemes. Send POSTCARD for details to Personnel Manager (186645—), U.K.A.E.A., A.E.R.E., Harwell, Didcot, Berks.

TECHNICAL

TRAINING

in radio television

electronics engineering with



The decision is Yours. To be a success in your chosen career; to qualify for the highest paid job; to control a profitable business of your own. Ics home-study courses put your plans on a practical basis; teach you theory and practice; give you the knowledge and experience to take you, at your own pace, to the top.

Choose the RIGHT course :

in radio and television engineering industrial television radio and television servicing radio service and sales whf/fm engineering, electronics computers and programming

A.M.BRIT. I.R.E.; City and Guilds Telecom. Technicians.

C. & G. Radio and T.V. Servicing (R.T.E.B.).

C. & G. Radio Amateurs Certificates.

LEARN-AS-YOU-BUILD

Practical Radio Course

Gain a sound knowledge of Radio and T.V. as you build YOUR OWN 4-VALVE T.R.F. and 5-valve superhet radio receiver, Signal Generator and High-quality Multimeter. At the end of the course you have three pieces of permanent and practical equipment and a fund of personal knowledge and skill . . . ICS Practical Radio courses open a new world to the keen Radio amateur.



THERE ARE ICS COURSES TO MEET YOUR NEEDS AT EVERY STAGE OF YOUR CAREER

FILL IN AND POST THIS COUPON TODAY

You will receive the FREE 60-page ICS Prospectus listing examinations and ICS technical courses in radio, television and electronics PLUS details of over 150 specialised subjects. Other ICS courses include:
MECHANICAL, MOTOR, FIRE,
CHEMICAL, ELECTRICAL AND
CIVIL ENGINEERING . . . SELLING AND MANAGEMENT,
ARCHITECTURE, WOODWORKING, FARMING, GARDENING,
ART, PHOTOGRAPHY.

PLEASE STATE ON COUPON SUBJECT IN WHICH YOU ARE INTERESTED.

	INTERNATIONAL CORRESPONDENCE SCHOOLS
ı	DEPT. 223, INTERTEXT HOUSE, PARKGATE ROAD, LONDON, S.W.II
Ī	
	PLEASE SEND ME FREE BOOK ON
1	
П	NAME

ADDRESS

OCCUPATION AGE 2.61

Make Your Ability PA

UNLIMITED OPPORTUNITIES exist today for "getting on"...but only for the fully trained man. Let I.C.S. tultion develop your talents

and help you to success.

STUDY IS EASY with I.C.S. guidance. The courses are thorough. Printed manuals, fully illustrated, make study simple and progress sure.

YOUR ROAD TO SUCCESS can start from here—today. Complete this coupon and post it to us, for full particulars of the course which interests you. MODERATE FEES INCLUDE ALL BOOKS.

Take the right course now. . . ADVERTISING Gen. Advertising, Retail & Dept. Store, Copywriting ART Oil & Water Colour Commercial Illustrating BUILDING BUILDING
Architecture, Clerk of Wks.
Building Construction
Bricklaying, Quantity Surv.
CIVIL ENGINEERING
Highway Eng., Struct. EngreConcrete Engineering Concrete Engineering
COMMERCE
BOOKkeeping, Accountancy
Office Training, Costing,
Secretaryship, Storekeeping
Shorthand & Typewriting
DRAUGHTSMANSHIP
Architectural, Mechanical,
Maths, & Machine Drawing
Drawing Office Practice Drawing Office Practice Structural Drawing

ELECTRONICS
Industrial Electronics
Computers & Maintenance FARMING Arable & Livestock
Farm Machinery Maint,
Pig & Poultry Keeping
Market Gardening

FIRE ENGINEERING I.F.E. Examinations Fire Service Promotion GENERAL EDUCATION Good Eng., Foreign Langa. G.C.E. subjects at ordinary or advanced level HORTICULTURE Complete Gardening Flower & Veg. Growing MANAGEMENT MANAGEMENT
Business Management
Hotel Management
Office Management
Industrial Management
Personnel Management
Work Study, Foremanship

Police Entrance Exam.
RADIO, T.V. & ELECTL.
Radio Servicing & Engr.
T.V. Servicing & Engr.
Radio Constru. (with kits)

Work Study, Foremanship Madio Constru. (with kits)
MECHARICAL & MOTOS SELLING
ENGINEERING
ENGINEERING
Engineering Maths., Weld's
Diesel Engines and Locos.
Inspection, Wishop Pract.
Well'ITING FOR PROFIT
Running and Maintenane Free-Lance Journalism
(many other subjects)

And many other subjects.

PHOTOGRAPHY Practical Photography P.D.A. Examination

POLICE Police Entrance Exam.

INTENSIVE COACHING for all principal examinations, including C.I.S., A.C.C.A., I.C.W.A., B.I.M., A.M.I.Mech.E., Brit.I.R.E., I.Q.S., City & Guilds of London Institute, R.H.S., etc.

Start today the I.C.S way!

(Dept. 222R) Intertext House, Parkgate Rd., London, S.W.11 Send FREE book on..... Name Address....

INTERNATIONAL CORRESPONDENCE SCHOOLS

DRAUGHTSMEN

We have a requirement for a large number of Designers and Draughtsmen at all levels experienced in:

Electronic and Computer equipment Airframe Structures

Hydraulic Systems

Radio or Scientific Instrumentation

Structural, Mechanical and Electro-Mechanical devices

HOUSING ASSISTANCE MAY BE **POSSIBLE**

ATTRACTIVE SALARY PROSPECTS

Applications to be sent to:—Technical Personnel Officer, c/o Dept. C.P.S., English Electric House, Strand, London, W.C.2, quoting reference WW1399.

ENGLISH ELECTRIC AVIATION LTD

Guided Weapons Division London - Luton - Stevenage

VACANCIES FOR RESEARCH AND DEVELOPMENT CRAPTSMEN IN GOVERNMENT SERVICE AT CHELTENHAM

Experience in one or more of the following:—
(1) Maintenance of radio communication receivers.
(2) Sub-assembly lay out, wiring and testing of radio
(3) Cabling, wiring and adjustment of telephone type
equipment.
(4) Fault finding in and maintenance of electronic
apparatus.
(5) Maintenance of teleprinter or cypher machines
and associated telegraph equipment.
Basic Pay \$9/98 per week plus ment; pay, assessed
at interview and based on ability and experience as
under:—

under—
ORDINARY RATE 10/- to 50/- per week.
SPECIAL RATE 50/- to 100/- per week.
Opportunities for permanent and pensionable posta
Five-day week; good working conditions; single
accommodation available.
Apply in writing to:—
Personnel Officer,
G.O.H.Q. (RDC/3),
G.O.H.Q. (arence Street,
Cheltenham, Glos.



UNITED KINGDOM ATOMIC ENERGY AUTHORITY

DOUNREAY EXPERIMENTAL REACTOR ESTABLISHMENT

Instrument Mechanics (Physical and Electronic) and Instrument Electricians

There are vacancies in the Instrument Department for men with experience in the maintenance of instruments for the measurement of pressure, flow and temperature, electronic instruments, radar and television and for electricians with experience in the maintenance of temperature recorders and electromagnetic relays. Applications are invited from men with experience of instruments in industry or with appropriate experience in H.M. forces.

The rate of pay is £13.7.0d. for a 44 hour five day week and there is a superannuation scheme. Housing will be made available to married men and there is accommodation for single men and married men awaiting housing.

Facilities are available for further education and promotion prospects are good.

Application forms and further information can be obtained from Recruitment Officer, Dounreay E.R.E., Thurso, Caithness, Scotland.

RADIO AND TELEVISION DEVELOPMENT

A well known Company in the Midlands, Manufacturers of Radio and Television Equipment, has vacancies in its Design and Development Laboratories for experienced:-

- (a) Development Engineers
- (b) Television and Radio Engineers
- (c) Mechanical Designers and Draughtsmen
- (d) Technical Assistants

for expanding Contracts and Commercial programmes. Opportunities exist for development work on all types of Radio Communications and colour television.

Applications stating qualifications, experience and salary required should be addressed in confidence to the Personnel Manager, Box No. 2489 c/o "Wireless World."

ELECTRONIC DEVELOPMENT ENGINEER

required

to lead a small team engaged in the development of commercial communication equipment. Applicants should have a degree or equivalent qualification and some years experience as Project Engineers. Preferred age range: 30/35 years.

NON-CONTRIBUTORY PENSION SCHEME AND LIFE INSURANCE. 5 DAY WEEK. EVENING INTERVIEWS ARRANGED.

Write giving details of education, qualifications and past experiences to:-

> PERSONNEL MANAGER MULTITONE ELECTRIC CO. LTD., 12/20 UNDERWOOD STREET, N.I.



ELECTRONIC DIGITAL COMPUTERS-RESEARCH AND DEVELOPMENT

LEO Computers Ltd. is about to expand its Research, Design and Development teams in order to extend and diversify its activities in the computer field. Men who are keen to work in a stimulating environment with outstanding prospects for rapid advancement are invited to apply for positions where they will be able to make a substantial contribution towards the success of our activities.

Vacancies exist for Physicists (P), Mathematicians (M) and Engineers (E), if possible with relevant experience, for work in the following fields:

- Component analysis for selection and utilisation (P or E)
- Evaluation of electro-mechanical equipments to be linked to the computer. (E)
- Specifying functional requirements for new computer systems (M, P or E)
- Development of electronic circuits. (P or E).

Successful applicants will be offered positions, on the monthly staff at Intermediate or Senior level according to previous experience and qualifications (from H.N.C. to advanced degrees).

Quarterly assessments of progress will allow the able man to proceed rapidly to the high income range. Some financial assistance towards the cost of removal to the London area will be offered where appropriate.

To those whose applications seem suitable, full descriptive literature will be sent with an invitation to meet Dr. Pinkerton, Research Director, at our laboratories in North West London.

Write giving details of career to:

Personnel Manager.

LEO Computers Limited, Hartree House, 151a-159a Queensway, London, W.2.

ST EDITION OF ENGINEERING OPPORTUNITIES

Have you sent for your copy?

ENGINEERING OPPORTUNITIES is a highly informative 156-page guide to the best paid engineering posts. It tells you how you can quickly prepare at home for a recognised engineering qualification and outlines a wonderful range of modern Home Study Courses in all branches of Engineering. This unique book also gives full details of the Practical Radio & Elec-tronics Courses, administered by our Specialist Electronics Training Division the B.I.E.T. School of Electronics, explains the benefits of our Employment Dept. and shows you how to qualify for five years promotion in one year.

We definitely Guarantee "NO PASS - NO FEE"

Whatever your age or experience, you cannot afford to miss reading this famous book. If you are earning less than £25, a week, send for your copy of "ENGINEERING OPPORTUNITIES" today—FREE.

Etc., etc.

BRITISH INSTITUTE OF ENGINEERING TECHNOLOGY (Incorporating E.M.I. Institutes) (Dept. SE/22), 29 Wright's Lane, London, W.8

WHICH IS YOUR PET SUBJECT?

Mechanical Eng., Electrical Eng., Civil Engineering, Radio Engineering, Automobile Eng., Aeronautical Eng., Production Eng., Building, Plastics, Draughtsmanship, Television, etc.

GET SOME LETTERS AFTER YOUR NAME!

A.M.I.Mech.E. A.M.I.C.E. A.M.I.Prod.E. A.M.I.M.I. A.I.O.B. A.F.R.Ae.S. B.Sc. A.M.Brit.I.R.E. City & Guilds Gen, Cert. of Education

PRACTICAL

Basic Practical and Theoretic Courses for beginners in Radio, T.V. Electronics, Etc., A.M.Brit. I.R.E. City & Guilds Radio Amateurs' Exam. R.T.E.B. Certificate P.M.G. Certificate Practical Radio

Radio & Television Servicing Practical Electronics Electronics Engineering Automation

INCLUDING TOOLS!

The specialist Electronics Division of B.I.E.T. (incorporating E.M.I. Institutes) NOW offers you a real laboratory trainreal taboratory train-ing at home with practical equipment. Ask for details.

B.I.E.T. SCHOOL OF **ELECTRONICS**

POST COUPON NOW!

Please send me your FREE 156-page "ENGINEERING OPPORTUNITIES" (Write if you prefer not to cut page)

열

ADDRESS.

SUBJECT OR EXAM
THAT INTERESTS ME

OPPORTUNITIES NONE PRINC

KIND B.I.E.T. IS THE LEADING ORGANISAT

TECHNICALLY TRAINED by



IN RADIO, TELEVISION AND ELECTRONIC ENGINEERING

Opportunities in Radio Engineering and allied professions awalt the I.C.S. trained man. I C S Courses open a new world to the

RADIO AND TELEVISION ENGINEERING; RADIO AND TV SERVICING; ELECTRONICS. COMPUTERS & DATA PROCESSING, etc.

I C S Courses give very real help to the man setting up his own business or facing a technical career in the radio industry. Examination Courses for: - British Institution of Radio Engineers City & Guilds TELECOMMUNICATION TECHNICIANS, C. & G Radio & TV Servicing (R.T.E.B.) and C. & G. Radio Amateurs

LEARN-AS-YOU-BUILD PRACTICAL RADIO COURSE Build your own 4-valve TRF and 5-valve superhet radio receiver Signal Generator and High-quality Multimeter.

FILL IN AND POST THIS ICS COUPON TODAY It brings the FREE ICS Prospectus containing full particulars of 1 C S courses in Radio, Television and Electronics.

INTERNATIONAL CORRESPONDENCE **SCHOOLS**

_	_			_
/	A WHO	LE W	OR	LD
0F	KNOW	LED	GE	îor
he	KEEN	STI	IDE	NT

International Correspondence Schools (Dept. 222P), Intertext House, Parkgate Road, London, S.W.II
NAME
ADDRESS
2.61

TWO DEVELOPMENT ENGINEERS

required by leading manufacturers of aerials for V.H.F. and U.H.F. bands, member of well-known public group of companies. This is a specialised and fascinating field of enquiry allowing far more scope for improvement on existing techniques than offered by ordinary problems of standard circuitry. Laboratory is adequately equipped and new instruments will continually be acquired as needs dictates.

Cheerful, informal atmosphere, energetic policy, Company canteen, parking facilities. Senior Engineer should have full technological certificate, City and Guilds and/or Grad. Brit. I.R.E. or better. Junior accepted at lower qualifications. Development guided by Technical Director, M.Brit.I.R.E., S.M.I.R.E. Salaries according to qualification and ability, but in all cases to present-day standards. Application in strictest confidence to Box No. 2683 c/o "Wireless World."

RADIO TECHNICIANS CIVIL AVIATION

Men aged 19 or over for interesting work providing and maintaining aeronautical providing and maintaining aeronautical telecommunications and electronic naviga-tional aids at aerodromes and radio stations in the U.K. Fundamental knowledge of radio or radar with some practical experience essential; radar with some practical experience essential; training provided on special types of equipment. Salary according to age and station, approx. £670 at age 25 rising to £795. Prospects of permanent pensionable posts. Good opportunities for those who obtain O.N.C. In Elec. Eng. or certain C. and G. Certificates for promotion to posts with maximum salaries of £950, £1,085, £1,335. Apply to the Ministry of Aviation (Est. 5(a)/RT), Berkeley Square House, London, W.I, or to any Employment Exchange (quoting Order No. Westminster 3552).

MORSE CODE TRAINING Get your Radio Operator's Licence the easy way!

: IIIIIIIIIIIII

CANDLER has taught MORSE CODE by correspondence for

50 years.
On Land, Sea and in the Air and in every Continent, you will find first-class Radio Operators who have learnt their profession or excelled as Amateurs the CANDLER WAY. Write for the Candler "Book of Facts" without obligation and see for yourself how fascinating the Candler Method of teaching the Morse Code can prove. You may if you wish pay can prove. Y as you learn.

CANDLER SYSTEM

(55W) 52b ABINGDON RD., LONDON, W.8 Candler System Co., Denver, Colorado, U.S.A.



A FIRST CLASS JOB IN THE G.P.O.

ME THING LEANS JUB IN THE G.P.O. Men between the ages of 20-35 are required to work in Central London on Installing and maintaining elements of the control London on Installing and maintaining clements, up to the age of 45, will be accepted, if they have the experience which is particularly suitable. Commencing pay la £9 16a per week rising to £12 2s. Men who show ability to progress, will be given every opportunity to qualify for Technical Officer posts on which the salary is £400 a year rising to £850. Further promotion is available.

Apply in writing stating age and experience to:—
Chief Regional Engineer (Ref. S/D2A(XS)),
London Telecommunications Region,
Waterloo Bridge House,
Waterloo Road,
London, S.E.I.

UNITED KINGDOM ATOMIC ENERGY AUTHORITY

THE RADIOCHEMICAL CENTRE AMERSHAM, BUCKS

requires

ELECTRONIC INSTRUMENT TECHNICIANS

in the Instrumentation Section of the Physics Department.

To be responsible for the calibration and maintenance of the wide range of electronic instruments used for radiation measurements throughout the Centre. A National Certificate and supervisory experience would be an advantage.

To assist with the above work.

Applicants for both posts should have served a recognised apprenticeship or have bad equivalent training. The work requires considerable experience of pulse, high voltage or electrometer circuit techniques.

The Centre manufactures and distributes radioisotopes and is situated 25 miles N.W. of London on the edge of the Chilterns.

SALARY: Post I: £1.015—£1.160 p.a.
Post II: £845 (at age 26)—£1.015 p.a.
Assisted housing an l superannuation schemes; 5-day week.

Send POST CARD for application form to The Personnel Officer, The Radio-chemical Centre, Amersham, Bucks., quoting reference 1552/43.

CENTRAL ELECTRICITY GENERATING BOARD, SOUTH WESTERN DIVISION

Assistant Engineer (Instruments) required at Berkeley Nuclear Power Station.

Superannuation Scheme. Salary, N.J.B. Class "M₃" Grade 12—Scale 9—£1,115-£1,245 per annum.

Grade 12—Scale 9—£1,110-£1,229 per annum.

Applications are invited for the above post from men with a thorough theoretical and practical knowledge of electronic equipment and its servicing. The successful applicant will be engaged on high-grade servicing of all electronic and semi-conductor devices associated with nuclear reactors. The duties will also include assisting in the training of Instrument Mechanics in the electronics field. Opportunities will be provided for gaining experience in conventional power station equipment.

Applications on Form A.E.6/ACT obtainable from the Division Secretary, 26, Oakfield Road, Bristol, 8, should be completed and returned by 10th February, 1961. Please quote reference WW/AV/176/60.



UKAFA

INSTRUMENT ENGINFERS

are required by the United Kingdom Atomic Energy Authority, Development and Engineering Group, at Risley near Warrington, to take charge of small teams of Assistant Engineers and Draughtsmen in the Instruments Design

The duties call for experience in the physical or electronic fields of instrument engineering. A sound understanding of automatic control theory and applica-tion is necessary. For the tlon is necessary. For the electronics posts knowledge and experience of automatic information processing and logical switching techniques is desirable.

The work is concerned with the design, installation and commissioning of measuring and control systems for chemical plants and nuclear reactors. The most modern techniques are employed and the engineers selected must be imaginative, forceful and receptive to new ideas.

Candidates must either have an Honours Degree or equivalent in Physics, Chemical or Electrical Engineering with at least three years appropriate industrial or research experience, or they must be corporate members or be currently applying for corporate membership of a senior professional Institution. They should be able to direct the work of others and able to control project instrumentation from the preliminary estimate to final acceptance testing.

Starting salary will be assessed on the scale £1,370 to £1,825, according to qualifications and experience. This scale is at present under review.

Housing Assistance Schemes. Contributory Superannuation.

Send postcard for application form quoting reference 432/J48, to

THE APPOINTMENTS OFFICER, U.K.A.E.A.,

Development and Engineering Group Headquarters, Risley, Warrington, Lancashire Closing Date: 31st January, 1961.

MINISTRY OF AVIATION

E.I.D.

ELECTRONIC INSPECTORS

required for

Radio, Radar, Components & Electrical Ancillaries at Bromley & Woolwich.

Varied and interesting work with opportunities for gaining valuable experience and further training. Excellent Promotion Prospects.

Pay 257/6d.—272/6d. (with prospects of further progression to 297/6d.) for a 5-day week. Skilled men apply, stating experience, to:

ELECTRICAL INSPECTION DIRECTORATE (W.W.) AO/L

Aguila, Golf Road, Bromley, Kent

VACANCIES IN GOVERNMENT SERVICE

A number of vacancies, offering good career prospects, exist for:—
RADIO OPERATORS
CYPHER OPERATORS
TELEPRINTER OPERATORS
FEMALE

A number of vacancies, offering good career prospects, and career prospects and career prospects are career prospects.

MALE AND FEMALE Write, giving details of education, qualifications and experience to:-

Personnel Officer, G.C.H.Q. (3/R.C.O.), Foreign Office, 53, Clarence Street, Cheltenham, Glos.

BUSINESS MAN SEEKS

inventive and practical Radio Engineer with some capital and desire to become own boss. View launch Manufacturing Radio Electronic Business-London area.

Box No. 3019 c/o "Wireless World"

TRAIN FOR A CAREER IN TEACHING ENGINEERING SUBJECTS

Persons aged between about 25 and about 45, with good industrial experience, are invited to apply for training as FULL-TIME TEACHERS OF ENGINEERING SUBJECTS IN TECHNICAL COLLEGES AND SCHOOLS.

EXCELLENT CAREER PROSPECTS
NEXT COURSE: SEPTEMBER 1961 TO JUNE, 1962
Applicants should hold suitable qualifications, e.g. a university degree, associate or graduate membership of a professional institution, Higher National Certificate, Final or Full Technological Certificate of the City and Guilds of London Institute.

NO TUITION FEES
PERSONAL, MAINTENANCE, DEPENDANTS',
AND TRAVELLING GRANTS PAYABLE.
For details write immediately, quoting S/19, to either
The Director, Bolton Training College, Manchester Road, Bolton.
The Director, Huddersfield Training College, Holly Bank Road, Huddersfield.
The Principal, Garnett College, 83 New Kent Road, London, S.E.1.
The Director of Education (Wolverhampton Training College), Education Offices.
North Street, Wolverhampton.

RADIO POLICE

INSPECTORS OF POLICE (SIGNALS) required by GOVERNMENT OF NYASALAND

Choice of contract terms for 1 tour 2-3 years with 10% gratuity or permanent and pensionable terms. Commencing salary according to age and experience in scale rising to £1,285. Initial outfit grant and annual uniform allowance. Free passages. Liberal leave on full salary.

Candidates of good education and physique, normal vision without glasses, must have sound knowledge of H.F. and V.H.F. fixed and mobile simplex and duplex radio telephone systems and low power petrol/electricity chargers and alternators.

Apply to Crown Agents, 4 Millbank, London, S.W.1, for application form and further particulars, stating, age, name, brief details of qualifications and experience and quoting reference M2A/50901/WF.

RADIO MAINTENANCE TECHNICIAN

Police Department, GOVERNMENT OF NORTHERN RHODESIA

requires Radio Maintenance Technicians on agreement for one tour of 3 years with prospect pensionable employment. Salary according to experience in scale rising to £1,260 a year. Fending the outcome of salaries review a special laterim silowance at rate of 5% of salary is at present payable. Prospects of promotion to Telecommunications officer (maximum salary £1,315) and Chief Telecommunications Officer (maximum salary £1,490). Married accommodation, with heavy furniture available immediately at sub-economic rent, e.g., on salary of £745 rent is £45 a year. Free passages. Liberal leave on full salary.

Candidates should be between 22 and 35 years, of good physique, and possessing maths, and physics at G.C.E. "O" level standard. They should have sound knowledge of installation and maintenance of modern low and medium power V.H.F. static and mobile equipment, H.F. transmitters and receivers including 35.B. and petrol generator and diesel electric sets.

Apply to CROWN AGENTS: 4, Millbank, London, 8.W.1. for application form and further particulars, stating age, name, brief details of qualifications and experience and quoting reference WAZi60829/WF.

ELECTRONICS ENGINEER

There is a continuous demand for test equipment caused through the increasing complexity of modern valves. We require an experienced electronics engineer to design such test equipment.

Experience of pulse circuits and a sound fundamental knowledge of oscilloscopes is essential,

Preferably applicants should possess a degree in electrical engineering or physics or equivalent qualifications and be within the age range 25 to 40.

Salary will take into account experience, qualifications and age.

Send brief résumé of experience, qualifications, etc., to:

Group Personnel Services,

THE ENGLISH ELECTRIC COMPANY LTD. English Electric House, Strand, London, W.C.2 quoting ref WW1590C.

BROADCASTING ENGINEER TRAINING

Required by the GOVERNMENT OF UGANDA Information Department. Appointment on contract for 1 tour of 30/36 months in first instance. Commencing salary according to age and experience up to maximum in scale rising to £1,566 a year. Salary scales under review. Outfit Allowance £30 payable in certain circumstances. Free passages. Liberal leave on full salary.

Candidates must have teaching experience, ability to give theoretical instruction in telecommunication subjects and practical instruction in maintenance and operation of medium-power broadcasting transmitters, studio control and recording equipment.

Apply to CROWN AGENTS, 4, Millbank, London, S.W.1, for application form and further particulars, stating age, name, brief details of qualifications and experience and quoting reference M2A/50941/WF.

TECHNICAL CORRESPONDENT

(25/50)

required to join existing team in busy Service Department office. Sound knowledge of good-class domestic radio and TV receiver principles and defects and ability to dictate advisory letters to dealers essential.

38½-hour week (Monday/Friday); staff canteen; pension and insurance scheme.

Please apply by letter giving age, education, experience, salary required, to

M. J. H. BRADY, ESQ., BUSH RADIO LIMITED, MORTLAKE ROAD, KEW, SURREY

The Manchester College of Science and Technology

Sackville Street, Manchester, I

A Senior Technician or a Chief Technician required in the Chemistry Department to join a chemistry research group and specifically to control and operate a High Resolution Nuclear Magnetic Resonance Spectrometer. Previous experience in this technique is not essential, but candidates should have a good knowledge of electronics or applied physics, and be interested in the further development of the technique for use in chemical research.

Salary—Senior Technician £700.£765 per annum (with additions for approved qualifications).

-Chief Technician £825-£925 per

40-hour week. Superannuation scheme.

Applications with full details quoting reference
No. C.6, to The Bursar.

Closing date: 14th February, 1961.

ELECTRONIC INSTRUMENT MAINTENANCE AND TEST ENGINEERS

Experience Tektronix and Hewlett-Packard preferred but not essential. This is a Staff appointment with 37½-hour week and non-contributory pension and life insurance scheme. Employment initially at Highgate, after April at Camden Town, where canteen facilities will be offered. Write in confidence or telephone.

F. R. G. Webb .
LIVINGSTON LABORATORIES
LIMITED

Retcar Street, London, N.19.

ARC 6251

ASSISTANT ENGINEERS (RADIO) URGENTLY REQUIRED BY DIRECTORATE OF CIVIL AVIATION EAST AFRICA HIGH COMMISSION

Appointment on contract for one tour of 36 months in first instance. Salary according to age and experience in scale, (including Inducement Pay) rising to £1,341 a year. A Salaries Revision Commission is in East Africa and this salary scale is likely to be increased early in 1961. Gratuity 13½% of total salary drawn. Outfit Allowance £30. Free passages. Liberal leave on full salary.

Candidates over 28 years of age, should possess at least two second year and preferably one third year C. & G. Certificate in Telecommunications Principles or Radio and have had at least 3 years' experience in erection and maintenance of ground station transmitters, radio and radar navigational aids and aerial systems.

Apply to CROWN AGENTS, 4 Millbank, London, S.W.1, for application form and further particulars, stating age, name, brief details of qualifications and experience and quoting reference M2A/51200/WF.

FOR THE FIRST TIME IN THIS COUNTRY

THE WORLD'S FAIRY TALES DRAMATIZED ON TAPE

Told by MELANIE SCOTT

Complete Set of 4 Reels containing 16 different stories

Price: 29/6 per 5" Reel of Four Stories

Postage: 1/6 per tape

From: H. B. TRADING CO. 60-66 Wardour Street, W.1



MULLARD SOUTHAMPTON WORKS

TEST EQUIPMENT DESIGN ENGINEERS

TEST EQUIPMENT DESIGN ENGINEERS With the continuing expansion of our Southampton Works, opportunities are available for Design Engineers to enter the field of Transistor and other Semi-Conductor device manufacture. Successful applicants would be concerned with the design and development of automatic equipment for both D.C. and R.F. testing of the Semi-Conductor devices being developed. Applicants should be of H.N.C. or degree standard and preferably having some experience in the Electronics Test Equipment field. However, a period of training will be given, in order to familiarise those chosen with the new techniques involved. Applications in writing, giving experience to date, age and full personal details to the Personnel Officer, Mullard Southampton Works, Millbrook Industrial Estate, Southampton, quoting reference T.19.

"Mullard" is the Trade Mark of Mullard Limited.

Mullard Limited.

£800 - £1,000

AND EXPENSES FOR PRIVATE CAR FOR HIGH GRADE TELEVISION SERVICE ENGINEERS

Must be fully equipped technically with sound practical back-ground and have eye to future prospects.

IMMEDIATE VACANCIES Write with full details.

Box No. W.W. 3071 c/o "WIRELESS WORLD"

(735/736)

UNICAM INSTRUMENTS LIMITED

This Company specialises in the production of high quality optical instruments for use in spectrum analysis and has an international reputation as a leader in this field. At all stages of manufacture the best standards of workmanship are needed.

We have vacancies for men with electronic experience for testing. Radar and Radio Technicians with fault finding experience would be

suitable.

If you have the kind of back-ground which you think would fit you for this interesting work in a pleasant University City, please let us have full details of your qualifications and experience.

Write to: The Works Manager, Unicam Instruments Limited, Works, Cambridge, Arbury reference E.S.48. quoting

Development **Engineers**

The Laboratories of the Domestic Equipment Division of the Company are concerned with the development of the complete range of domestic radio and television. The high standard of design and development engineering achieved has resulted in increased demand for the services of the laboratories. This, in turn, has created a number of vacancies at all levels of staff connected with the design of:



TELEVISION RADIO. CAR RADIO TAPE RECORDERS

and

Draughtsmen

In these positions every opportunity exists for demonstrating individual ability leading to increased responsibility and advancement. If you feel that you have the necessary ability to work on any of the above equipments and that you can show evidence of reasonable success in the fields of development engineering on domestic radio and television or mechanical design, we will be pleased to receive details of your qualifications and experience which should be addressed for the attention of the attention of the

PERSONNEL MANAGER, THE PLESSEY COMPANY LIMITED VICARAGE LANE, ILFORD, ESSEX

Hawker Siddeley Aviation

GUIDED WEAPONS

A. V. ROE & CO. LIMITED WEAPONS RESEARCH DIVISION

ELECTRONIC TECHNICIANS LABORATORY ASSISTANTS

- (a) layout and wire prototype and experimental electronic equipment to sketches and verbal instructions
- (b) capable of testing experimental and prototype equipment.

The Division is situated on an airfield in rural Cheshire, close to housing and shops and on main bus routes. A superannuation scheme is in operation and there are good Canteen facilities.

Applications quoting Ref. No. WRD!R64|W should be addressed to:

THE PERSONNEL MANAGER,
A. V. ROE & CO. LTD., Greengate, Middleton, Manchester.



LOUDSPEAKER DESIGN ENGINEER

An Engineer is required by The Gramophone Company Ltd., for loudspeaker design and development. In addition to the development of domestic loudspeakers the post involves the design of professional loudspeakers and enclosures.

Applicants should have some experience in this field and should have at least O.N.C.

Please write, quoting ref.: GR/D/3 to:-

> Personnel Manager, E.M.I. Ltd., Blyth Road, Hayes, Middx.

9.E.C.

SEMICONDUCTORS

The Research Laboratories of The General Electric Company Limited, East Lane, Wembley, Middlesex, are extending their laboratory dealing with reliability studies on semiconductor devices of all kinds. Vacancies exist in this new work for men or women as

- 1 Graduate Statisticians.
- 2. Electronic Equipment Designers—Graduate or H.N.C. level.
- Technical Assistants—O.N.C. or "A" level in Mathematics or Science subjects.
- Laboratory Assistants—"O" level in Mathematics or Science subjects.

Please apply in writing or by telephone to the Staff Manager (ref.: RGB/254/T), giving age and brief particulars of experience and qualifica-

DIGITAL COMPUTORS

Resulting from continued expansion in the computer field, a number of vacancies have arisen for

Graduate Electronic Engineers and for Technicians of O.N.C. standard.

The additional staff are needed for technical supervision and mainten-ance of Digital Computer Installations.

Vacancies exist in London and Birmingham, Manchester and Hull.

Training will be provided for this interesting work and there are opportunities for rapid promotion to positions of responsibility. Salaries are generous and in proportion to ability.

Please write to Personnel Manager, THE NATIONAL CASH REGISTER CO. LTD., 206-216 Marylebone Road, London, N.W.1.



5 Hanway Place, London, W.1. Tel. MUS 7472

FOR GOVERNMENT DEPARTMENTS LABORATORIES AND EXPORT.

BC221 FREQUENCY METER

Crystal controlled heterodyne with individual numbered calibration book with check points. 0.01% accuracy.

Limited quantity tested and guaranteed at less than half price previously offered

....£19'10'-

ALTHAM RADIO CO., LTD., JERSEY HOUSE, JERSEY STREET, MANCHESTER, 4.

INSTRUMENT REPAIRS

DON'T WAIT. TAKE ADVANTAGE OF OUR QUICK SERVICE, COMPETI-TIVE PRICES AND GUARANTEED REPAIRS

We specialise in the repair and conversion of the following :-

MULTI-RANGE METERS.
AMP-VOLT-WATTMETERS.
ELECTRONIC AND ALL ALLIED
MEASURING EQUIPMENT.
SPC. LABORATORY EQUIPMENT.

LEDON INSTRUMENTS LTD. 96, Deptford High St., London, S.E.8. TIDEWAY 2689

PARKE, DAVIS & COMPANY

Require a LABORATORY TECHNICIAN for their PHARMACOLOGICAL RE-SEARCH LABORATORIES, preferably with some ex-perience of general laboratory workshop practice, and building workshop practice, and building of electronic apparatus from specifications. Training will be given in the specific requirements on the job, with opportunities for further study. Applicants should be 18+years of age, preferably with a G.C.E. "A" level in Physics. Terms of employment are attractive. They include a 5-day, 37½ hour week, generous salary scale and contributory life assurance plan. Staff restaurant.

restaurant.

Please apply to: Personnel Manager, Parke, Davis & Company, Staines Road, Hounslow, Middlesex.

Fidelia



Our present range includes: Fidelia Major AM/FM tuner unit with pre-amp. tone controls, etc., B. F. stage on all wavebands, variable selectivity, etc. Price 227/4/-, or with the Major amplitier, 242/14/-. Fidelia Imperial, VHF tuner. Price 215/5/-, or with pre-amp. and tone controls, 219. Fidelia Preciton, switched VHF tuner. Price 214/6/-, or with pre-amp. and tone controls £19. Fidelia Major amplifiet, £18.



Full details willingly on request (6d. for postage is appreciated.)

ELL RO TELSCOMBE ROAD TELSCOMBE N. Brighton, SUSSEX.
Tel.: Peacehaven 3156

ASSISTANT CONTROLLER OF POSTS AND TELEGRAPHS SARAWAK

Qualifications: Candidates (not over 45) must be A.M.I.E.E. or Grad. I.E.E. or possess a degree or diploma conferring exemptions from the Institution's examinations and must have had at least five years' practical experience with a large telecommunications organisation. sation

Dutiest The installation and main-tenance of all types of telecommunica-tion equipment including 12, 5 and single channel V.H.F. and H.F. Radio networks and small automatic ex-

Terms: On contract for one tour of three years with salary at appropriate point in the scale £1,386-£2,324. Gratuity payable. Free passages, Child Education, and outfit allowances. Generous leave.

Write Director of Recruitment, Colonial Office, London, S.W.I. giving full names, age, qualifications and experience and quoting BCD 108/24/01/ D26.

"AS-NU" REGUNNED T.V. TUBES

Supplied from stock, and despatched by British Railways same day.
COMPLETE NEW GUNS fitted in every tube and fully guaranteed for TWELVE MONTHS.

		M	ulla	rd		M	iazd	a
12in.		£4	10	0		£4	10	0
14in.		£4	15	0		£5	10	0
15in.						£6	0	0
16in.		£6	10	0			_	
17in.		£5	10	0		£5	17	6
21in.		£8	10	0		£8	10	0
	Plus	10/	- ca	rr.	and	ins.		

Other types available. Please contact:

J. P. WRIGHT

la Shotton Street Doncaster

Sole Distribution Agent

Phone: DON 2636 or 66252

TRANSMITTER AERIAL DESIGN **ENGINEER**

The Broadcast Equipment Division of E.M.I. Electronics Ltd. has a vacancy for a Transmitter Aerial Design Engineer to be concerned with the design of antennae arrays, combining filters and diplexers for television and V.H.F. sound transmitters.

Applicants should be graduate Engineers with a strong interest in the theoretical and mathematical basis of the V.H.F. technique involved. This appointment, which will entail working both in the laboratory and in the field, commands a very good starting salary and prospects.

Please write, giving full details and quoting Ref. EL/5/B1, to:

Personnel Manager E.M.I. ELECTRONICS LTD., HAYES, MIDDX.

MORE AND MORE USERS FIND THAT ADDING ACCESSORIES DOUBLES THE VALUE OF THEIR BENDERS



This UNIQUE BENDER

Quickly and Accurately Forms

Angles, Channels, Sections, Boxes, Lids, Trays, Chassis Brakets, Clamps Clips, Shrouds, etc.

The RO-20 and RXX-26 are becoming "essential equipment" for Electronics, Radio, T.V. and General Research work. Many now prefer the RZ-26.

The RO-20 is similar in general design and finish to the RX-20 shown above, but is lighter and less expensive. Obtainable only direct or through leading tool merchants.

For 6-page Folder write to:-

A. A. TOOLS (w)

197a Whiteacre Rd., Ashton-u-Lyne

UNITED KINGDOM ATOMIC ENERGY AUTHORITY PRODUCTION GROUP

INSTRUMENT MECHANICS

Windscale and Calder Works, and Chapelcross Works require experienced men with knowledge of electronic equipment and/or industrial instrumentation for fault diagnosis, repair and calibration of a wide range of instruments used in nuclear reactors, radiation laboratories and chemical plant. This interesting work involves the maintenance of instruments using pulse techniques, wide band low noise amplifiers, pulse amplitude analysers, counting circuits, television and industrial instruments used for the measurement of pressure, temperature and flow.

Men with Services, Industrial or Commercial background of radar, radio, television, industrial or aircraft instruments are invited to write for further information. Training Courses in Specialised Techniques are provided for successful applicants having suitable Instrumentation background.

Married men living beyond daily travelling distance will be eligible for housing. A lodging allowance is payable whilst waiting for housing. Working conditions and promotion prospects are good.

Applications to:

Works Labour Manager, Windscale and Calder Works, Sellafield, Seascale, Cumberland

Works Labour Manager, Chapelcross Works, Annan, Dumfriesshire, Scotland.

Z. & I. AERO SERVICES LTD.

Head Office: 14 South Wharf Road. London. W.2

Tel.: AMBassador 0151/2

Cables: ZAERO, LONDON

A.R.B. Approved Stockists

RETAIL BRANCH (personal callers only): 85 TOTTENHAM COURT ROAD, W.2. Tel.: LANgham 8403 Please send all enquiries, correspondence and Mail Orders to Head Office

SIGNAL GENERATORS

TF-144G MARCONI, 85 kc. to 25 Mc/s, 1µV-TV output. 605B, 9.5 kc, to 30 Mc/s., 511V-100 mV, output.

10a, 5.5-52 Mc/s., 1µV-100 mV. output.

TF390G MARCONI, 16-150 Me/s., .14V-100 mV. output. TF-517F MARCONI, 18:58 and 150-300 Mc/s., output

GRS04, 7.5-330 Mc/s., 1µV.-20 mV. output.

CT53, Wayne-Kerr, 8.9-300 Mc/s., 1µV-100 mV. output. 101, 400-600 Mc/s., output 30 mV. max.

Measurement Corp. Type 84, 300-1,000 Mc/s., $\pm \mu V$. 100 mV. output.

BC-1277, 2,700-3,400 Mc/a,

TS-14, 3,200-3,370 Mc/s.

TS-45, 8.700-9.525 Mels.

TS-35, 8 700-9,500 Mc/s.

TS-13, 9,305-9,445 Mc/s.

Further details and prices on request.

HETERODYNE WAVEMETERS

TS-173 Heterodyne Crystal Controlled Frequency Meters, range 90 to 450 Mc/s. Individual Calibration Books with numerous crystal check points. Accuracy -00.5% nominal and .01% interpolation. Power required: dry batteries 6V and 135V. PRICE, fully overhauled and guaranteed.

TS-175 Heterodyne Crystal Controlled Frequency Meters, range 80, to 1,000 Mels., otherwise as above. PRICE fully overhauled and guaranteed £210 0 0

MARCONI TYPE TF-783 PRECISION HETERODYNE WAVEMETER. Range 3 to 15 Me/s. on fundamentals, extensible to at least 30 Me/s. by using barmonics. Accuracy better than 005%. Crystal Reference Oscillator giving check points every 20 and 200 ke/s. Direct calibration with linear interpolation. Power supplies 230V. mans. PRICE. fully overhauded and garanteed 275 0 0

ALSO BC-221 and LM-14 FREQUENCY METERS. Prices and details on application.

HIGH SPEED OSCILLOSCOPES

AIEMEC TYPE 830 SINGLE BEAM. Time Base range .05 sec. to 1.5µsec. triggered or free-running. Frequency response 30 c/s. to 20 Mc/s. on low gain and up to 1 Mc/s. on high gain. Adjustable E.H.T. Yoltage. Mains operation £110 0 0

AIRMEC TYPE 723 SINGLE BEAM. Time Base 1µsec. IEMEC TYPE 728 SINGLE BEAM. Time Base 1,sec. to .5 millises sweep, triggered or free-running. Amplifier Frequency Response D.O. to 5 Mc/s. for sensitivity of 200 mV/cm. and 30 of 30 to 50 kc/s. for sensitivity of 20 mV/cm. Adunationation brilliance control. Adjustable EHT Voltage. Mains operation 275 0 0

EMI TYPE 3794TA HIGH SPEED WAVEFORM VIEW-ING OSCILLOSCOPE. Time Base 1.5µsec. to 50 m/sec. triggered or free running. "V" amplifier provides sensitivity of 2 to 120 mm/V. Time rise 07µsec. Frequency response D.C. to 5 McJs. for 2.5 6h. down. Time measurements range 1.µsec. with an accuracy of ±2%. Voltage measurements range 0-500 V. D.C. or 2.M.S. in six ranges, with accuracy of 3% F.S.D. Mounted on a trolley, with mains power supply unit P.P. 50/- 290 0 0

COSSOR TYPE 1035 DOUBLE BEAM. Time Base 15µsec. to 150 millisec. triggered or free running. Y1 Amplifier gain 3 to 3,000, with frequency response up to 7.0 Mc/s. for low gain and up to 60 ke/s. for high gain. Y2 Amplifier directly calibrated in Volts.

SOLARTRON TYPE 300. Time Base range .75µsec. to 100 m/sec. Adjustable Delay. "Y" Shift Voltmeter. Amplifier provides sensitives from ± 1 to ± 500 V. with a response varying from 5 Me/s. to .75 Me/s. Sinusoidal calibration waveforms are provided at 1 Mo/s, 100 ke/s and 10 ke/s, with an accuracy of ± 5%. P.P. 20/- £60 0 0

TS-34/AP PORTABLE OSCILLOSCOPE. 2in. Cathode Ray Tube magnified to 3in. Field. Time Base 10 to 50,000 c/s. free running and 5, 50 and 250µsec. single stroke sweep. 1µsec. internal calibrating pulse. Input 1 to 1 V. for lin. deflection max. 115 V. A.C. operation. Complete with cables and probe £50 0 0 Packing and carriage £1 per instrument.

PEN RECORDERS

PEN RECORDERS

TRIP CHART PATTERN SWITCHBOARD MOUNTING
PEN RECORDERS.—

1 mA. D.C. F.S.D., Chart Speed 3in./min. 6in. Chart.
Electrically driven. £55 0 0

5 mA. D.C. F.S.D., Chart Speed 3in./min., 6in. Chart
Electrically driven. £50 0 0

2.5-0-2.5 mA. D.C. F.S.D., Chart Speed 3in./min., 6in.
Chart Electrically driven. £50 0

Extra for fitting an additional "operation" pen energised by a solenoid £5 0

All Recorders are supplied complete with suitable strip charts.

charts.

Other speeds and ranges are also available. Please write for full details.

AUDIO EQUIPMENT

BEAT FREQUENCY OSCILLATORS

B.S.R. LO-50, 0-16,000 c/s., 5 W. output £30 0 0

B.S.R. LO-800B, 0-50,000 c/s., 5 W. output £80 0

FURZEHILL No. 1 Mk. V, 0-10,000 c/s., 2 W. output £22 10 0

MARCONI TF-195L, 0-43,000 c/s, 2 W. output £65 0 0

R-C OSCILLATORS

VIDEO OSCILLATORS
MARCONI TF-885A, 25 c/s. to 5 Mc/s. sin
50 c/s to 150 kc/s squarewave. 1W. output

GENERAL RADIO 700A, 50 c/s to 5 Mc/s. £70 0 0

ALL THE ABOVE EQUIPMENT IS FULLY OVERHAULED AND GUARANTEED FOR TWELYE MONTHS.

MODERN UHF TEN CHANNEL CRYSTAL CONTROLLED FM & AM TRANSMITTING & RECEIVING EQUIPMENT

As used by the Admiralty for Ship-to-Ship and Ship-to-Shore Communication Frequency Range: 277-283 mc/s. Power Output: 10 Watts.



TRANSMITTER UNIT Dimensions: 18" × 14" × 21". Weight: 140 lbs.

Basic Channel Spacing 100 kc/s.

Both Transmitter and Receiver Unit are housed in separate cabinets with their respective Mains Power Supply Units for 115 and 230 V. A.C. operation; Transmitter and Receiver use separate sets of Crystals (Glass bulb type with B7G base), operating on 27th harmonics. In the Receiver Unit this frequency is heterodyned with the I.F. frequency to obtain receiving frequency. Channel selection as well as selection of the type of transmission (FM or AM) are made individually and locally by switches on the transmitter and receiver panels. Deviation Range is 12 kc/s ± 3 kc/s, max. Transmitter frequency response is 300-10,000 c/s. Receiver Sensitivity 4µV. Receiver Power Output 2 W. into 600Ω line or loudspeaker.

PRICE, of complete installation consisting of transmitter unit, receiver unit, microphone, and headphone, all fully tested and guaranteed, without crystals £230 0 0

EXPORT ENQUIRIES INVITED.



RECEIVER UNIT Dimensions: 16" × 15" × 19". Weight: 94 lbs.

AVO ELECTRONIC TESTMETERS

Mains operated Electronic Universal Test Instrument

Mains operated Electronic Universal Test Instrument offering the following facilities:—
Current: D.C. 25-100-250μA-1-2.5-10-25-000-250mA-1A
Voltage: D.C. 250mV-1-2.5-10-25-100-250-1000V
A.C. 1-2.5-10-25-100-250-1000V
Resistance: 1000M Ω, 100k Ω, 1000 Ω,
A.F. power: 500mW and 5W into an impedance of 5000, 2000, 800, 25, 10 and 5 Ω.
Capacity: 5μF and 50μF,

AVO CR BRIDGES

Portable Mains Operated Serviceman's Component Bridge. Banges of measurements; Capacity from 5mmF. to 50 mF.; Resistance from 5 ohms to 50 megohms, Valve Voltmeter from 0 to 15 V. RMS: Neon Leakage Indicator. Power Factor measurements in %.

PRICE pp. 10/- £9

NEW FOREIGN MADE POCKET



Basic Movement 300μA. tivity 1,000 Ω/V. A.C. a and tivity 4,000 ft/v. A.C. and D.C.
Ranges: 10-50-250-500-1,000V. D.Q.
and A.C. 1-100-500mA. D.C.,
2K/200K ohms. Accuracy: 3%
FSD and D.C., 5% FSD on A.C. 10% on. Resistance scale. Dimensions: 5½in. × 3½in. × 2½in. Complete with test leads with prods and 1.5V cell, fully guaranteed 80/-.

REVERSIBLE 12 V. D.C. MINIATURE MOTORS

Power approx. 5 watts at 7,000 R.P.M. Dimensions 14 in. long x 14 in. dia. Shaft 0.77 in. dia. x 4 in. long. Centre of reversing switch integral with the motor. Self-lubricating sintered bronze bearings. PRICE, Self-lubricating sintered brand new, 15/6 post free.

TYPE 3 POWER UNITS

Mains operated fully smoothed power supply unit riding 180-270 H.T. and 6.3V. 4A A.C. 19in. Emilliameter and Voltmeter. Rack Mounting. Second-bagood condition and guaranteed. p.p. 13/-. £3 10

WESTINGHOUSE SELENIUM RECTIFIER POWER UNITS
Input 115/230V., fully smoothed and fused. Ou adjustable from 80 to 140V. D.C. by means of time coarse tap switches in the secondary winding. Maxin current 400mA. continuous. Dimensions: 174m. 104m. deep × 34m high. p.p. 7/6.

STILL AVAILABLE

BC-624 RECEIVER UNITS AND BC-625 TRANSMITTER UNITS as illustrated and described in the previous issues of the "Wireless World". FRICE 25; and 22/6 respectively plus 5/- p.p. Chassis only, less valves but complete with all other components 7/6 each, plus 3/8 p.p.



RATCHET MOTORS 12 v

1 Amp. (Impulse Motors).. 5.75 Packing and postage 1/6

P.O. BUZZERS

 P.O. RELAYS

 Type 800, 600 Q Coll, 2 C.O. Contacts.
 6/6

 Type 3000, 500 Q Coll, 2 C.O. contacts.
 6/6

 p.p. 1/6 per relay.

200µA PORTABLE ADMIRALTY

PATTERN METER
2½ in. Round Flush Mtd. Modern Movement Meter
enclosed in a waterproof die-cast case fitted with rubber
feet and carrying strap. Phone jack connection. Unused.
p.p. 2/6 £2 0 0

METERS	
50µA DC MC 24in, Rd. Fl. Panel Mtd	45/-
50μ DC Me 4jin. Sq. Fl. Mtd. SIFAM	
200µA DC MC 2in. Rd. Ft. Mtd	
200 MA DC MC 21in. Rd. Fl. Mtd	35/-
200μA DC MC 2lin. 8q. Fl. Mtd	35/-
500µA DC MC 21in, Rd. Fl. Panel Mtd	17/6
1-0-1mA DC MC 21in. Bd. Fl. Mtd., Sealed,	
Calibr. 0-100/200/400 Volts/mA	22/6
10-0-10mA DC MC 21m. Rd. Fl. Mtd	15/-
30mA. DC MC 21in. Rd. Fl. Mtd.	15/-
50mA DC MC 2lin, Rd. Fl. Mtd.	
200mA DC MC 2in. Rd. Fl. Mtd	
1 Amp. DC MC 21in. Rd. Fl. Mtd.	12/-
2 Amps DC MC 24in, Rd, Ft, Mtd.	17/6
5 Amps DC MC 24in. Rd. Fl. Mtd.	
8 Amps R.F. Th-C., 21tn. 8q. Fl. Mtd.	
10 Amps DC MC 21in. Rd. Fl. Mtd.	17/6
20 Amps DC MC 2in, Rd. Proj. Mtd	
40 Amps DC MC 2in, Rd. Proj. Mtd	6/6
30-0-30V DC MC 21in. Rd. Fl. Mtd	15/-
18-36V DC MC 2in. Rd. Pt. Mtd., Suppressed	20.
Zero, reading range 18-36V.	15/-
150V AC Ml 2in. Bd. Fl. Mtd	20/-
150V AC MI 24in, Rd. Fl. Mtd	20/-
150V DC MC 2 in. Rd. Fi. Mtd	20/-
300V AC MI 2 in. Rd. Fl. Mtd	20/-
Piease add 2/6 in £ for packing and postage.	

3-RANGE MICRO-MILLIAMMETER



Basic movements 50μA D.C. M.C. Ranges of 50μA, 250μA and 1mA switched by a trigger switch in the back, geared with sliding scale having separate graduations for each range. Instrument is fitted with leads for soldering to test prods or crocodile clips (not Instrument is fitted supplied)

brand new, 15/6 post free.	winding key p.p. 2/-, 27/6 supplied)	- 50/-
Draid new, 15/6 post free. OA2	TESTED AND GUARANTEED VALVES 9003 6/- EF92 3/6 VR54 1216 2/- 389/44 3/- 808 12/6 1629 6/- 6654 10/- 5963 7/- 12150T 3/8 544K 25/- 813 70/- 1632 6/- 6670 10/- 5963 7/- 1286V 10/- 76 5/- 815 40/- 2050 7/6 5687 10/- 5963 7/- 1280T 3/- 83	1/6 4/8 4/- 5/- 1/6 1/- 6/- 3/6 3/6 2/6 4/- 4/6
185 6/s 6AB4 5/s 68L7GT 8/6 175GT 6/s 6AD4 20/s 68N7GT 4/s 6AB7 7/s 68Q7 6/s 7/s 68Q7 6/s 7/s 68Q7 6/s 7/s 68Q7 6/s 68Q7 6/s 68Q7 6/s 6/s	CATHODE RAY TUBE Type Dia. Vh Va1 Va2 Va2 Va3 Va3 Va3 Va3 Va3 Va3 Va4 Va4 Va4 Va4 Va5 Va5 Va6	7/- 3/- 7/- 4/- 4/6 8 5/6 2 5/6
3A5 5J- 6B4G 4J- 7B6 4J- 3B22 2QJ- 6B7 6J- 7C4 4J- 6B8 6J- 7C5 7J- 3B28 2QJ- 6B76 6J- 7C7 5J- 3B29 3DJ- 6C4 2J- 6B76 7J- 7C7 5J- 3B29 3DJ- 6C8 7J- 7C7 5J- 3C15 3DJ- 6C8 7J- 7C7 7J- 3C15 3DJ- 6C8 7J- 7C8 3J- 3C8 3J-	Type C.V. Vh V. Res V Is mAlliput O'put Frequency Base Fries C.V. Res. C.V. Vh V. Res V Is mAlliput O'put Frequency Base Fries C.V. Res. C.V. C.	10/- 40/- 15/6 30/- 30/- 3/- 30/- 6/- 5/-
3V4 6/6 6G6G 2/6 12AT7 6/- 4B28 15/- 6H6 1/6 12AU7 6/- 4B31 120/- 6H6GT 1/3 12AX7 7/- 4C35 60/- 6J4 8/- 4E27 60/- 6J5 4/6 12E1 20/-	4350: VA—7-13V; VA pk22kV; Output 222kV peak. Frequency 3300mc/s. 235 0 0 EF71 10/- UF80 7/6 EF72 5/6 UL94 8/- UL94 8/	10/- 10/- 5 5/-

WE URGENTLY REQUIRE AND PAY HIGHEST PRICES FOR MODERN TEST EQUIPMENT (e.g., Signal Generators, Oscillators, Microwave Test Sets, etc.). COMMUNICATIONS RECEIVERS (especially U.H.F. and E.H.F. Ranges), AIRCRAFT RADIO COMMUNICATION AND RADIO NAVIGATION EQUIPMENT, SPECIAL VALVES, MAGNETRONS, KLYSTRONS, ETC.

EX A.M. RECEIVERS TYPE R-1359, HALLICRAFTER \$27C RECEIVERS (Range 130-210 Mc/s). AND UNMODIFIED BC-348 RECEIVERS REQUIRED IMMEDIATELY.

z. & i. Aero Services Ltd.

RETAIL BRANCH: 85 TOTTENHAM COURT ROAD, W.2. Tel.: LANgham 8403 Head Office: 14 SOUTH WHARF ROAD, LONDON, W.2. Tel.: AMBassador 0151/2 Please send all correspondence and Mail Order to the Head Office.



Beautifully styled rexine covered cabinet Beautifully styled rexine covered cabinet in Red/Beige with carrying handle. Size 14½ x13×9½in. Storage comp. in lid for tapes and mike. Speed 3¾in. per second. Compact set using latest 5 valve amplifier with 4-stage amplification and separate valve for Bias osc. 2 controls. Contains 7×4in. elliptical speaker and incorporating B.S.R. Tape deck. 5¾in. standard tape. 3 months' guarantee. Ins. and carr. 12/6. Deposit 28 plus ins., Carr., and 20 payments of 17/-.

B.S.R. MONARCH			
4-speed autochanger	£6	19	6
COLLARO CONQUEST			
4-speed autochanger	£7	19	6

TELEPHONE SETS

X.W.D. Wireless remote control unit. E.M.K.II (ZA11954). Including morse tapper, switched, jack plugs, etc. Less phone. Ins. and carr. 3/6.



110 v., 6 v. or 12 v. (special adaptor for 200/250 v., 10/- extra). Automatic solder feed including 20ft. reel solder and spare parts. It is a tool for electronic soldering or car wiring. Revolutionary in design. Instantly ready for use and cannot burn. In light metal case with full instructions for use. Post 3/6.



Quality Tape Recorder at this amazing reduced price. 7in. 1,200ft. Standard reels. Latest Studio 3-speed Deck, 17, 32, 71 I.P.S. Includes Twin Tracks, Reverse counter, Pause control and magic eye recording indicator. Volume and tone control, superimpose switch. 3 watts output. Attractive design cabinet in beige. Size 19in. x 13in. × 8in. Ins. & carr. 12/6.

EXTRAS: Microphone 27/6. Tape 25/-.

AMPLIFIERS. 12 months' guarantee

MK. D5. 39/6

Simple circuit employing ECL80 triode pentode output valve giving 3 watts output. A.C. only. Mains isolated. Single control for volume and on/off switch with knob. P. & P. 3/6.

MK. D2A.

Latest design incorporating negative feedback, giving 4 watts undistorted output. Valves: ECL82, triode pentode and contact cooled metal rectifier. Tone and volume control panel on flying leads with compact amplifier chassis suitable to mount under modern autochangers to give easy mounting in small cabinet. A.C. only. Mains isolated. Output for 2-3 ohms.

As above de luxe model, with separate tone controls for treble and bass.

PORTABLE AMPLIFIER 69/7 (Salvage)

3 valves. 5 watts output. Size 7×5×4in. An ideal amplifier for stereo record players, Tape Recorders, Microphone, Baby Alarm, etc. Volume and tone controls. 200-250 v. A.C./D.C. P. & P. 4/6.

TAPE RECORDER AMPLIFIER

NEW LOOK AMPLIFIER

stereo attachment.

cabinet, carrying handle. Contains high flux 8 n. speaker. A.C. mains. 3 valves: 10F3, 10F14, U404. Max. output 5 watts. 14× 11× 6\\ \frac{1}{1} \text{complete} \text{complete} = 0 \text

T.V. TUBES 12 months' guarantee

REPLACEMENT, REBUILT

GUN etc. Carr. & Ins. 15/6.

21 in. TUBE £8.10.0 £2 allowed 17 in. TUBE £7.10.0 £2 on old tube

12, 14, 15 in. TUBES £1 allowed on old tube

-TERMS AVAILABLE OVER 20 WEEKS-

PLAYER RECORD CABINET

Exceptional offer. A lightweight portable player Cabinet in Rust or Cream. Famous manufacturer. Size 14½ x11½ x6in. Complete with moulded deck board of attractive design. Takes B.S.R. TU9 single player; 2 control Amplifier; 5in. round Speaker. Post, packing and ins. 4/6.

BARGAIN SPEAKER 5/9 8in. P.M. Retion quality. Repaired cone defect not affecting reproduc-8in. P.M. SPEAKER As above but with output transformer. 6/9

As above out with output transformer.

9/9

Perfect quality. Fitted output transformer.

ELLIPTICAL SPEAKERS

8×3in. and 7×4in. Brand new. P. & P. on each 2/9 9/9 15/9



Compact, well designed 5 valve amplifier. Output 3.5 watts. Valves: ECC83, ECL82, 6BW6, EL84, EM84, EZ80. Input for mike, radio and gram. Dia. 8½ × 3 × 4½in., ins. and 8in. P.M. Speakers fitted into polished cabinets. Standard matching to any receiver. (Complete.) Switch and flex included. P. & P. 3/9.

6BW6, EL84, ENION, Dia. 8½ × 3×4¾in., III. radio and gram. Dia. 8½ × 3×4¾in., III. carr. 4/6. Terms. EXTRAS: Knobs 2/6 per set. Beautiful dial plate. Complete with sockets 17" T.V.'s Modern CHASSIS, modified. Complete 17in. TUBE. VALVES -

59/6

Brown/Ivory

SPEAKER - KNOBS. Tuned ITV/ BBC. Ready to use, fully guaranteed, TUBE 12 months, CHASSIS and VALVES 3 months. Cabinet to fit £1/11/6 if ordered with set. Salvage. Set-tube-cabinet despatched separately. Carr. & Ins. on set £1/5/-; on Cabinet 8/6.

Fully assembled sets delivered 75 miles London.

DELUXE TAPE RECORDER CABINET

Beautifully made ONLY 29/9 Tape Recording ONLY 29/9
Cabinet. Size: 13×10½×7in. Covered in two-tone coloured rexine cloth. Stylish design. Carrying handle with detachable lid. Easily adapted to Record Player Cabinet. Exceptional value at this very low price. P. & P. 4/6.

STEREO RECORD PLAYER CABINET

with extension speaker cabinet AT THE AMAZING 99'6

> Portable 1960 Show Model in two-tone colours. Extension speaker cabinet secured in lid. Size $18 \times 14 \times 81$ in. high. This stereophonic player complete, retails at 35 gns. in the shops today. Ins. and carr. 5/6.



RECORD PLAYER CABIN PL 5

Avatone Petite, 8 gns., reduced from 13 gns. Smart two-tone colour scheme with sturdy carrying handle and fittings contains 4-speed single player unit and elliptical speaker, size 12×101× 6in. Insurance and carriage 9/6, terms available.

RECORD PLAYER CABINET R.P.2

PLESSEY T.V. CHASSIS FOR SPARES

13 valve holders. 56 resistances. 54 condensers. 4 transformers. Chokes 250 m/a. Metal rectifiers 300 volts @ 250 m/a. Fuse panel. Focus magnets. Plugs. Sockets. Carr. 7/6.

(LONDON) LTD.

621/3 Romford Road, Manor ILF 6001/3 Park, E.12. Send for a FREE CATALOGUE

Made by famous manufacturer. In polka dot leather-ette. Size: 16×14½×8½in. deep. Carr. and ins 4/6. Will take B.S.R. Monarch Autochanger, 26/19/6; 7in. x 4in. Elliptical Speaker 15/9; Our Mk. D2A Portable Amplifier 79/6.



Wireless World Classified Advertisements

Rate 9/- for 2 lines or less and 4/8 for every additional one or part thereof, average lines 6 words. Box Numbers 2 words plus 1/-. (Address replies: Box 0000 4/0 "Wireless World" Dorset House, Stamford St., London, S.E.1.) Trade discount details available on application. Press Day March 1961 issue, Thursday February 2nd. No responsibility accepted for errors.

WARNING

Readers are warned that Government surplus Readers are warned that Government surplus components and valves which may be offered for sale through our displayed or classified columns carry no manufacturers' guarantee: Many of these items will have been designed for special purposes making them unsuitable for civilian use, or many have deteriorated as a result of the conditions under which they have been stored. We cannot undertake to deal with any complaints regarding any such items purchased

NEW RECEIVERS & AMPLIFIERS

NEW RECEIVERS & AMPLIFIERS

DUAL push-pull 10W AM/FM stereo quality chassis, inc. pre-amp tape and 2 Highflux speakers, leaflet.—Bell Sound Products. Marlborough Yard, Archway, London, N.19. [0186]

THE world-famous "Globe King" kit; new and improved version; complete with all parts, chassis, coils and valve, together with all parts, chassis, coils and valve, together with Easy-Build" charts and instructions; a highly efficient one valve short wave radio with band spread tuning; hundreds of testimonials, 79/6 postage paid.

H.P. RADIO SERVICES, Ltd., 49-51, County Rd., Liverpool, 4, Estab. 1935. [0203]

RECEIVERS AND AMPLIFIERS—
SURPLUS AND SECONDHAND
RECEIVERS A.R.88, excellent; from £35.—
L. Solioman, Ltd., Beaufort St., Manchester, 3, Tel. Bla, 4571.

MANO. Beautiful St., Manchester, 3, Tel. Bla, 4571.

HRO Rx's, etc., AR88, CR100, BRT400, G209, S640, etc., etc., in stock.—R. T. & I. Service, Ashville Old Hall, Ashville Rd., London, E.11 Ley. 4986.

TRANSMITTING EQUIPMENT
SURPLUS AND SECONDHAND

COMPLETE B.T.H. marine rader unit for sale, serial No. RAD.225, complete in own housing.—Easton Bros., Strand, Swansea. Tel. 52242.

NEW TEST EQUIPMENT

HEATHKITS can now be seen in London and purchased on easy terms; free brochure—Direct TV Replacements, Ltd., Dept. W.W. 23/2, 138, Lewisham Way, S.E.14. Tideway 6666.

HETERODYNE frequency meter. BS-221, 128Kc/s-20Mc/s, TS-174, 20Mc/s-250Mc/s, TS-175A, 85Mc/s-1,000Mc/s. Receiver-Indicators, APN-9A Receivers, S-36A, 27Mc/s-145Mc/s, S-27CA, 125Mc/s-220Mc/s, R.D.O., 38Mc/s-4,000Mc/s. AR-88S, Eddystone 358X, 40Kc/s-32Mc/s; £16/10, etc.—F; V. Wight, 4a, Nepal Ave., Atherton, Manchester. [0019]

TEST EQUIPMENT—SURPLUS AND SECONDHAND

SIGNAL generators, oscilloscopes, output meters, wave voltmeters, frequency meters, ulti-rans, ease etc., etc., in stock.—R. T. & I. Service, Ashville Old Hall, Ashville Rd., London, E.11. Ley. 4986.

TEST EQUIPMENT WANTED

OSCILLOSCOPE type 13A urgently required; highest price paid.—P.C.A. Radio, Beavor Lane, Hammersmith, W.6. [0261

NEW COMPONENTS

DLUGS and sockets.

MORE than 1,000,000 in stock, covering over 50 different ranges, British and American; stock list on application to—SASCO., Nutfield, Surrey. Tel. Redhill 5050.

Surrey. Tel. Redhill 5050. [9223]

LINE output transformers and scan coils for most makes, exact replacements, from 25/- used, and 45/- new; send s.a.e. for imm. quote; just a few examples from our extensive range in stock; add 2/6 for p. & p.; telephone orders sent same day c.o.d. NEW L.O.P.T.s for Pye V4/V7, VT4/VT5. 52/6; scan coils for above, 62/6. Ferranti L.O.P.T. 14T5/4, 17T3/4, 45/-; Ferguson 929/6/8 L.O.P.T., 69/6; Murphy 240/250 L.O.P.T., 62/6; Bush TV24, 67/6; TV43, 67/6 L.O.P.T.s. Ltd., 28, Brockley Cross, S.E.4. Tid. 5594, and 112, Camberwell Rd., S.E.5. [0334 COMPONENTS—SURPLUS AND


COMPONENTS—SURPLUS AND SECONDHAND

TRANSISTOR Heat Shunt for soldering, 3/6:
also kits built complete.—Details: 6.
Hooker Rd., Heartsease. Norwich, Nfk. [9410

Hooker Rd., Heartsease. Norwell, Nas. SEND for catalogue No. 14—500 illustrated items; 2/6 post free—Arthur Sallis Radio Control, Ltd., 95 (c) North Rd., Brighton.

look. and hear the difference!

A Partridge Transformer makes a world of difference to any equipment-you'll have noticed how many of the better designs specify Partridge. Make sure you're not missing anything. See your dealer today or post the coupon today for full details of the latest types.



Illustrated is a "C" Core Transformer recently developed for electronic equipment. Transformers of similar construction are available for High Fidelity reproduction.



To: Partridge Transformers Ltd., Roebuck Road, Chessington, Surrey. I would like the latest Partridge Catalogue information.

NAME

NEW GRAMOPHONE AND SOUND EQUIPMENT

GLASGOW.—Recorders bought sold exchanged cameras, etc., exchanged for recorders or vice versa.—Victor Morris, 34, argyle St., Glasgow C.2. [020]

HIPI equipment tape recorders, record players; no arguments; we will make a deal with you.—The High-Fidelity Cenere, 61, West St., Dorking [9384]

"EROICA" RECORDING STUDIOS (Sst. 1949).—For the better class tape recorders for industry, research, music and private use: Ferrograph, Brenell, etc.; complete recording service; music for industry, tape/disc.—31, Peel St., Eccles, Manchester. Eccles 1624, Studio, Director Thurlow Smith, A.R.M.C.M. [0122]

TAPE recorders; Ferrograph, Vortexion, Brenell, Telefunken, Reflectograph, & Fl. Cord.
TAPE Deckurken, Reflectograph, & Fl. Cord.
TAPE Deckurken, Reflectograph, & Fl. Cord.
TAPE Deckurken, Dulct Deckurken, Amplitus, Dulct Deckurken, Amplitus, Dulct Deckurken, All tapes & accessors. Specialists in Audio & Sound Recording, The Cord.
HIRE purchase fecilities available.
LAMBDA RECORD COMPANY, Ltd., 95, Liverpool Road, Liverpool, 23, Great Crosby 4012.

GRAMOPHONE AND SOUND EQUIPMENT—
SURPLUS AND SECONDHAND
FERROGRAPH 3A/NH, in London; £50; excellent cond.—Box 2810. [0132]

FEB. 1-15, annual sale of tape-recorders and accessories.—Sound News Productions, 10, Clifford St., London, W.1.

RECORDING tape; save up to 30%; send for list; also 50 second-hand recorders in stock.

—E. C. Kingsley & Co., 132. Tottenham Court Rd., London, W.I. Eus. 6500.

HIGH quality microphones for disposal, S.T. Hand C. 4033 Cardiold microphones, second-hand, in good working condition, £20 each; R.C.A. LMI 6203 microphones (600, 250 and 50 ohms) reconditioned, £15 each; secondhand, in working condition, £13 each, —C. W. O. Moss Empires, Sound Dept., Cranbourn Mansions, Cranbourn St., W.C.2

PRE-RECORDED TAPES

PRE-RECORDED tapes—Unique 40-page catalogue listing all makes, mono, stereo, 7½ and 5½ 1.p.s.; send 2.6, refundable on first tape record purchased.—Dept. TR5, Teletape Ltd., 33, Edgware Rd., W.2. Pad. 1942.

TAPE RECORDING, ETC.

A SK your dealer for American Ferrodynamics "Brand Five" recording tapes; the best tape value! [0258]

RENDEZVOUS RECORDS offer comprehensive 78,45/35 tape to disc recording facilities.—Leafiet from 19, Blackfriars St., Manchester. 3.

TAPE to disc recording, microgroove LP, from 27/6, 45 rpm EP 20/-, 78 rpm 11/-; 48-hour return service; finest quality: s.a.e. for comprehensive leaflet to—A. D. Marsh ("Deroy" Sound Service), 52, Hest Bank Lane, Hest Bank, Lancaster. Tel. HB. 2444, 1921

BRAND new recording tape, 7in reels 1.800ft Long Play \$1/-, 5½in 1,200ft L/P 22/6, 5in 900ft L/P 17/6; other grades, 7in X1.200ft 16/6, 5½ X550ft 15/3, 5in X600ft 12/-; Super quality, 7in 19/3, 5½in 15/5, 5in 13/9; P. & P. 1/- per regel: EMPTY plastic reels, 7in 2/10, 5½in 2/8, 4in 2/2- each; P. & P. pald.
GUARANTEED satisfaction.—A, Marshall & Son, Ltd., 18, Cricklewood B'way, London, N.W.2, Gladstone 0161/2.

TAPE/DISC/TAPE transfer editing; copying; if quality and durability matter (especially with L.P.s from your precious tapes), consult Britain's oldest transfer service; new tape recorders supplied with a 2-year free service guarantee; latest American tape (Columbia, Ferrodynamics), 1,800ft., 55/-, now available.—Sound News Productions, 10, Clifford St., London, W.1. Reg. 2745.

CABINETS

MODERN radiogram cabinet. recently cost £10; will take £5.—Heywood, Lancs. [9398

FOR SALE AND WANTED ADVERTISMENT FORM TURN TO PAGE No. 177

EXCLUSIVE OFFERS

*	Avo Radiao Meters No. 1	£12	10
*	Ekco Radiac Meters No. 2	£14	0
*	Fleming 1025B Radiation Monitors	£25	0
*	G.R.C. 1391A Beta Survey Sets (portable)	£60	0
*	E.M.I. 3794W Waveform Monitors	£175	0
*	Dowty High Speed Registers	£6	0
*	Sola 2 kVA C.V. Transformers	£16	0
*	Ferranti 7 kVA Automatic Voltage Regu-		
	lators	£35	0
*	Edwards Speedivac Pumps, 230 v. A.C.	£28	10
*	Metro Vickers Metrovae Pumps	£22	10
*	American Twin Teletype Tables	£5	C
*	150ft. Steel Tubular Masts	£95	0
*	85ft. Steel Tubular Masts	£50	0
*	75ft, Plywood Masts	£35	0
*	Western Electric Teletype Terminals	£75	0
*	3KV 500 mA. Power Supply Units	£25	0
*	DFG-20 Direction Finders	£20	0
*	SCR-506 Direction Finders	£35	0
*	SCR-503 Crossed Loop D/F Sets	£25	0
*	Phileo No. 43 Transmitters, 350 w	£75	0
*	5ft, P.O. Backs	£3	10
*	Folding Bench Lights, 3 section	£2	5
*	Creed Morse to 5 unit Code Converters	£95	0
*	Philips Electronic 5 digit Counters, up to		
	100 per second	£22	10
*	Avo Geiger Counters	£12	10
*	E.H.T. Power Supply Units 3 kV,		
	0.5 amp. in cubicle	£25	0
*	Erskine 13a DB Oscilloscopes	£35	0
*	Cossor 339 DB Oscilloscopes	£12	10
de	GE Computer Voltage Regulators 24v	£1	0
*	Airport Runway Floodlights on stands		
	1 kW	£10	0
*	Precision Mains Filter Units, 2 amps	1	.0/-
	RCA 5-element Yagi Arrays, 420 Mc/s.	£3	0
	R.201 Triple Diversity Receivers	£125	0
	Muirhead Ipots	£8	10
	1		

AERIAL EQUIPMENT, Whips, Beams and Microwave. Poles and Masts up to 85ft., 70 different types in stock.

RECEIVERS from 15 Ke/s to 650 Mc/s, 60 kinds

TRANSMITTERS, 50 types, Mobile and fixed, up to

CABINETS and RACKS. American and British, open and closed, 30 patterns from 12in. to 9ft.

POWER SUPPLIES. Over 100 varieties giving up to 30,000 volts from standard and off standard inputs.

TRANSFORMERS. 300 patterns in stock of all sizes to 20 kVA for power and 5 kW for Radio and 2 kW. for Audio and Modulation, lists available.

TELEGRAPH and TELEPHONE APPARATUS of all kinds include Frinters and Perforators for Mores, 6, 6, 7 mit sood also Transmitters and Converters and Carrier and Channelling equipment. Filters, Repeaters and Fower supplies for all the above in British and American versions.

40-page List of over 1,000 items in stock available -keep one by you.

RELAYS and CHOKES. Over 100 types American post-war—a pleasure to use and look at—ask for special list—others in stock include Miniature, Polarised Post Office, afteraft, Control and Starting Relays, Chokes, open and potted, vary from one inch mu-metal to 100-amp, power types—list available.

NUCLEAR GEAR—includes Scalers, Counters, Registers, Ratemeters, Dosimeters, Probes, Monitors, etc. Special list on request.

TEST EQUIPMENT. 200 different items of British and American test gear and hundreds of types of Meters available.

We have a large quantity of " bits and pieces" we cannot list-please send us your requirements as we can probably help—all enquiries answered.

P. HARRIS

ORGANFORD -DORSET

WESTBOURNE 65051

VALVES

VALVE cartons by return at keen prices; send 1/- for all samples and list.—J. & A., Boxmakers, 75a, Godwin St., Bradford 1.

A NOTHER special valve offer from Walton's, of Wolverhampton. Any 12 (or 12 of one type) of the following valves for only 20/-carriage paid.

277, TDD4, PEN46, 6B8, HD4, EF80, EF50, 6D6, VR18, EF91, 6F1, VR22, 2C54, EL52, 6AM6, 10F1, PEN220A, V65, VU111, 6AL5, 6K7, EB34, KT35C, CV54, 6BW6, AC2 PENDD, VU120A, 6C6, EB91.

ALL these valves are boxed and are new or ex equipment, in which case they are electronically tested before despatch.—Walton's Wireless Stores, 15, Church St., Wolverhampton.

ECLAIMED valves, tested and perfect, huge stocks modern and obsolete, all one price, 5/- plus 6d postage each; delivery by return.— Lewis, 46, Woodford Ave., Gants Hill, Ilford, VALVES WANTED

NEW valves wanted any quantity, best cash price by return.—Stan Willetts, 43, Spon Lane, West Bromwich, Staffs. Tel. Wes. 2392.

A LL types of valves British or American transmitting and receiving; keenest cash prices paid. What have you to offer?—Write or call Lowe Bros. 9a, Diana Place, Euston Rd., N.W.1. Tel. Euston 1636-7. [9124

PROMPT cash ofter for your surplus brand new valves, speakers, components, test instruments, etc.—R.H.S., 155, Swan Arcade, Bradford, 1. [0190]

Bradford. 1.

WANTED, all types of communications receivers and test equipment.—Details to R. T. & I. Service, Ashville Old Hall, Ashville Rd, London, E.il. Ley. 4986. [0163]

URGENTLY wanted, manuals or instruction books, data, etc. on American or British Army, Navy or Air Force radio and electrical equipment.—Harris. 93, Wardour St., W.I. Gerrard 2504. [917]

Gerrard 2504. [917]

WANTED, good quality communication RYS tape recorders, test equipment, domestic radios, record players, amplifers, valves, components, etc., estab. 18 years.—Call, send or phone Ger 4638, Miller's Radio, 38a. Newport Court, Leicester Square, W.C.2. [9173]

PROMPT cash for the purchase of surplus stocks of televisions, tape recorders, radios, amplifiers and domestic electrical appliances of every description, substantial funds available.—Spears, 14. Watling St., Enudehill, Manchester. Blackfriars 9432 (5 lines). Bankers: Midland Bank. Ltd. [0216]

REPAIRS AND SERVICE ROULTON'S OF BRADFORD.

LOUDSPEAKER, pressure unit, and microphone repairs, D.C.B., cone assemblies and field collin in cartons, service and satisfaction guaranteed. —D. C. Boulton, 154 Thornton Rd., Bradford, 1, Tel. 22338.

MAINS transformers wound to any specifica-IVI tion.

MOTOR rewinds and complete overhauls; firstclass workmanship; fully guaranteed.

F.M. ELECTRIG Co., Ltd., Potters
Warser Gate, Nottingham. Est. 1917. Tel.

54898.

WE undertake the manufacture of trans-formers singly or in quantities to any specification; all work guaranteed for 12 months.

months.
LADBROKE Transformer Co., Ltd., 820a.
Harrow Rd., London, N.W.10. Tel. Ladbroke
0914. [0222

0914. LUCAZA
TRANSFORMERS.—Suppliers to B.B.C.,
I.T.A., and leading radio manufacturers,
single or long runs, prompt delivery, home and
export, rewinds to all makes.
FORREST TRANSFORMERS, Ltd., Shirley,
Sollhull, Warwickshire. Telephone Shirley 2435,
[0128]

PEAKER repairs, cones fitted, fields and clock coils wound, guaranteed satisfaction, prompt service.—L. S. Repair Services, Pluckley, Ashford, Kent,

TRANSFORMERS to any specification, singles, small or large batches, quick and efficient service, competitive prices, estimates.—Messrs. Newman & Son, 1. Grove Crescent, South Woodford, E.18.

MISCELLANEOUS

LECTRICAL connectors.

MORE than 1,000,000 in stock, covering over 50 different ranges, British and American; stock list on application to—SASCO., Nutfield, Redhill, Surrey. Tel. Redhill 5050. [9224]
METALWORK, all types cabinets, chassis, racks, etc., to your own specification, capacity available for small milling and capstan work up to lin bar. PHILPOTT'S METAL WORKS, Ltd., Chapman St., Loughborough. [0208]
VIDICON P810 television camera tube, as new,

VIDICON P810 television camera tube, as new, approx. 2/3 hours use, well under half its original cost; £28.—81. Wellington Rd., Edgbaston, Birmingham, 15. Midland 0972. [9396] CABLE, full or random coils, 10% to 20% under list prices; conduit, 5% to 10% under list; request new catalogue.—British Distributing, 591, Green Lanes, London, N.8.

SOUTHERN RADIO'S WIRELESS BARGAINS

TEST METERS. POR-TABLE. 3½ x 3½ x 2½ln. D/C. M/C. Ranges 0-5,000 ohms; 0-60 mA.; 0-3 volts; 0-1.5 volts. Range can be extended to suit individual requirements by addition of resistances.

NEW AND TESTED. 12/6 each plus 2/- P. & P. SPECIAL QUANTITY PRICES: 12 for £7. Car-riage pâid U.K. (ex. sea

METERS. 30-0-30 and 3-0-3 volts combined ranges with prods, 15/e.

ATTACHMENTS for "38" TRANSMITTER-RECEIVERS Mark II.

HEADPHONES 15/6 per pair; THROAT MICRO-PHONES 4/6; JUNCTION BOXES 2/6; AERIALS.

No. 1 2/9, No. 2 5/3; WEBBING 4/-; HAVER. SACKS 5/6; VALVES. A.R.P.12 4/6, A.T.P.4 3/6; SET OF FIVE VALVES 19/-. Postage on each leem except valves 1/6 extra.

RECORDING BLANKS. Brand new. Ready for cutting. 13in. 6/- each or 15 complete in metal case, £4.

RESISTANCES. 100 assorted useful values. New wire end 12/6. NEW. CONDENSERS. 100 assorted Mica; Tubular;

etc., 15/-. NEW.
CONTACTOR TIME SWITCHES. 2 impulses per sec., in case, 11/6.

REMOTE CONTACTOR. For use with above. 7/6.

LUFBRA HOLE CUTTERS. Adjustable in

to 3\(\frac{1}{4}\)in. For Metal, Plastics, etc., 7/-.

MAGNETS. Strong Bar type, 2 x \(\frac{1}{4}\)in., 1/6 each. MORSE TAPPERS. Midget type, 2x ±1n., 1/6 each.
MORSE TAPPERS. Midget type 2/9; Standard
3/6; Heavy type on base, 5/6. ALL BRAND NEW.
MORSE PRACTICE SET. TAPPER with
BUZZER on base. Complete with battery, 12/6.
BRAND NEW.

PACKARD-BELL AMPLIFIERS. Complete. BRAND NEW, with valves, relay, etc., etc., 17/6

TRANSMITTER-RECEIVERS. Type 18. Mark III: ALL BRAND NEW COMPLETE with 6 valves in carrying case. £4/17/6. Carr. paid. ATTACHMENTS for "18" TRANSMITTER-

RECEIVERS Mark III.
HEADPHONES 15/6 per pair. HAND MICRO-PHONES 4 a., 12/6. AERIALS 5/9; MORSE KEY 6/6; VALVES. ARP12 4/6, A.R.B 7/6, A.T.P.4
3/6; SET OF SIX VALVES 25/-. Postage on each item except valves 1/6 extra.

R.109 RECEIVERS. SHORTWAVE 1.8 to 8.5 mc/s. Complete with six valves. Vibrator pack for 6 volts. Built-in speaker. In metal case. £5. BOMBSIGHT COMPUTERS. Recent purchase, ex-R.A.F. Ideal for experimenters. A wealth of gears, motors, blowers, etc., etc. 43/12/6 carriage paid.

QUARTZ CRYSTALS, TYPES F.T.241/F.T.243.

QUARTZ CRYSTALS. TYPES F.T.241/F.T.243. Z-pin, şin. space. Frequencies (F.T.243) 5,700 kc/s. to 8,650 kc/s. (F.T.241) 20 Mc/s. to 38.9 Mc/s. (54th and 72nd harmonics). 4/6 each. BRAND NEW. TWELVE ASSORTED CRYSTALS 45/-. BRAND NEW. HOLDERS FOR BOTH TYPES 1/3. Customers ordering 12 crystals can be supplied with lists of frequencies for their choice.

CRYSTAL CASES. FT.241/243 types. 10/6

STAR IDENTIFIERS. Type I.A-N. covers

both hemispheres. 5/6. COMMAND RECEIVERS. B.C. 454 3-6 Mc/s. B.C. 455 6-9 Mc/s. Complete with 6 valves. New condition. 47/6 each.

DYNAMOTORS FOR ABOVE. 28 volts.

VISUAL INDICATORS (10Q/4). Type With 2 meter movements and two neons. In cover, 12/- each, New

TRANSPARENT MAP CASES. Plastic 14in. x 102in. Ideal for Maps, Display, etc., 5/6. Post or carr. extra. Full list Radio Books, etc., 3d.

SOUTHERN RADIO SUPPLY, LTD.

II, LITTLE NEWPORT STREET, LONDON, W.C.2. GERrard 6653

AUDIX SOUND **SYSTEMS**

ANNOUNCE

A new and complete range of

SOUND EQUIPMENT

for

- PUBLIC ADDRESS
- HOSPITALS
- SCHOOLS
- FACTORIES
- RAILWAYS. BITC.

Write for Illustrated Literature

to

AUDIX LTD. STANSTED BSSBX

TELEPHONE: STANSTED 3132

NOTICES

THE ASSOCIATION OF PROFESSIONAL RECORDING STUDIOS, Ltd. To protect and encourage the interests of member studios engaged in electrical sound recording.—Write to the General Secretary, A.P.R.S., Flat 4, 34A, Arterberry Rd., London, S.W.20. [0173 CAPACITY AVAILABLE

RADIO components made to order.—Bel Sound Products, Marlborough Yard. N.19. COMPETITIVE quotations given for proto-type and production runs with quality control.—Cave, Smith & Co., Ltd., Hereford, [9350]

SITUATIONS VACANT

LOUIS NEWMARK, Ltd.

LEADING company in the design of auto pilots for helicopters are expanding their facilities at their development laboratories at Croydon and have the following vacancies to be filled immediately.

ENGINEERS and Assistant Engineers with degree or H.N.C. and experience in the field of light electrical engineering electronics, electron mechanical devices or semi conductors, to work on the development, installation and flight testing of automatic pilots. Salary commensurate with experience. Pension scheme—Apply in writing giving full particulars to: Personal Officer, Louis Newmark, Ltd., Prefect Works. Purley Way, Croydon, Surrey. [0335] CENTRAL London firm requires competent organiser of postal and equipment sales. Australiant tube reconditioner requires ex-

A USTRALIAN tube reconditioner requires ex-perienced man to take charge of new plant in Sydney; accommodation provided.—Write de-tails to Box 3014. c/o Wireless World. [9400

in Sydney; accommodation provided.—Write details to Box 3014. c/o Wireless World. [9400]
ENGINEER required for servicing electronic organs, Manchester area, must have musical ability, state experience and salary required.—Box 2975, c/o Wireless World.

RADIO mechanics.—Permanent and pagorable vacancies exist for young men experienced in the assembly, installation and testing of HF and VHF telecommunications equipment, preferably in connection with aviation ground services.

STAFF will be based at the Engineering Division of the Company, address below, but their main duties will take place overseas for varying periods installing telecommunications equipment. Whilst overseas a generous daily allowance is paid.

EX-SERVICES personnel of fully skilled categories are particularly welcome to apply. APPLICATIONS to the Personnel Officer. International Aeradio, Ltd., Hayes Rd., Southall, Middlesex. [0263]

Middlesex. [0265]
TELEVISION engineers required for central service department and shops in various parts London; top wages, commission and pension scheme.—Apply: J. & F. Stone. Ltd.. Edgware Rd., The Hyde, Hendon, N.W.9. Tel. Col. 7061.

Col. 7061.

WANTED radio and electronics engineers, preferably conversant with cx-Government equipment, for Paddington area, salaries well above average.—Please apply to Z & I Aero Services, Ltd., 14, South Wharf Rd., W.2. Amb. 0151.

Services, Ltd., 14. South Whait Ru, w.2. Amount of the control of

World.

ELECTRONIC testers required, should be educated up to O.N.C. standard and have had experience of servicing and fault finding, or have taken an R.A.F. Wireless Fitters course. APPLY Personnel Officer, Decoa Navigator Co., Ltd., 247, Burlington Rd. New Malden, Surrey. Tel. Maiden 7711.

ELECTRONIC whreman with several years experience required by Clarendon Laboratory, University of Oxford. Salary according to age on scale £450-750 p.a. Child allowances, 32 working days leave, pension scheme.—Write giving full details of training and experience to the Administrator. [9405]

Testing rule decade to the Administrator. Igence to the Administrator.

TEST engineers.—Applications are invited from test engineers with previous industrial experience of testing radio communications. receivers and transmitters; successful applicants will be offered positions on the company's permanent staff; starting salaries commensurate with qualifications and experience.—Apply in writing, giving full details, to Personnel Officer. Rediffon, Ltd., Broombil Rd., S.W.18.

Officer, Reditori, Etc., 10252


LABORATORY Technician (Physics Department), Queen Mary College (University of London), Mile End Rd., E.1. Salary according to ability on scale £490-20 or 25-£675 p.a. plus London Weighting up to £45 p.a. and in some cases plus £30 p.a. special qualification award; 5-day week, 4 weeks annual leave, persion scheme.—Letters only to Registrar (P.T.), giving full details of age, experience, present work.

armstrong

HIGH QUALITY RADIOGRAM CHASSIS

STEREO 12 Mk. 2


42 GNS



The most complete chassis ever produced, combining AM and FM Tuners, a Stereo Control Unit and two High Fidelity Amplifiers in one compact unit. Eight watts push-pull output from each amplifier provide a total of 16 watts for both mono and stereo. Other-features include automatic frequency control on VHF; ferrite aerial, two IF stages and miniature tuning indicator for medium and long waves; inputs for tape recording, play-back, pick-ups and stereo radio (should this come about); separate wide range bass and treble controls and balance control; booster units available for low output pick-ups; alternative matching for any loudspeakers.

STEREO 55

32 GNS



A junior version of the Stereo 12 Mk. 2 provid-A junior version of the Stereo 12 Mk. 2 providing ten watts output, five watts from each amplifier and covering the VHF and medium wavebands. Ideal for a complete hi-fi system where the higher power output of the Stereo 12 Mk. 2 is not required. Like the Stereo 12 Mk. 2 is can be used for mono only/and a second loudspeaker added at a later date.

JUBILEE Mk .2

29 GNS

A hi-fi mono chassis giving eight watts push-pull output and covering VHF, medium and long bands. Tape recording and playback inputs.

AF 208

22 GNS

An AM/FM chassis providing 5 watts output and covering the full VHF and medium wave-bands. Tape recording and playback inputs.

Post this coupon or write for descriptive literature or call at our Holloway showroom for full demonstration. Open 9-5 including Saturdays.

NAME

ADDRESS

..... W.F.C.

ARMSTRONG WIRELESS & CO. LTD. Warlters Road, London, N.7

Telephone: NORth 3213 -

SOLDERING BOUIPMENT

(REGD TRADE MARK)

PRECISION INSTRUMENTS

Comprehensive range-Robust and Reliable Light weight - Rapid heating - Bit sizes 3/32 in. to 3/8 in. -"PERMABIT" or - All Copper bits - All voltage ranges 6/7 v. to 230/250 v. - Prices from

ALSO

- PLASTIC CABLE STRIPPERS.
- MINIATURE SOLDER POTS.
- HEAT GUARDS.
- DONG LIFE BITS.

--- ADAMIN The new range of micro-soldering instruments. Weights from 4-oz. Bit dia. 1/32in. Have you had details?

Brochure S5 on request from the sole proprietors and manufacturers with 28 years' experience in this field.

LIGHT SOLDERING DEVELOPMENTS LTD. 28 Sydenham Road, Croydon, Surrey Phone: CROydon 8589 Grams: Litesold Croydon

RANSFORMERS

Since 1931 all types, single and 3-phs, 6w to 12 KVA, over 1,000,000 during the war, UL Output

SOUND SALES LTD.

Works & Laboratories: West Street, Farnham, Surrey Farnham 6461



YOU are invited to apply for a copy of our illustrated brochure and price list which gives full details of our wide range of

QUARTZ CRYSTAL UNITS

which are renowned for their

Accuracy & Reliability

THE QUARTZ CRYSTAL CO. LTD.

Q.C.C. Works. Wellington Crescent, New Malden, Surrey

SITUATIONS VACANT

SITUATIONS VACANT

CIRCUIT Designers and Circuit Laboratory
Engineers required for design and testing
of automatic telephone exchange systems and
other similar projects. Candidates should have
had previous experience of this work and preferably have at least an O.N.C. or an intermediate grouped C. & G. certificate. Knowledge of Crossbar Switching or totalisators
would be an advantage. Good salary paid
to selected applicants. Pension scheme after
qualifying period.
WRITE giving full details of qualifications and
experience to the Personnel Manager. Eriosson
relephones. Limited, Beeston, Nottlingham,
quoting Ref. DA/1. [O160]

quoting Ref. DA/I. [0160]

OVERSEAS. Electronic technicians are required by an oil exploration company with headquarters in the U.K. Men should be single on joining. Work will include the maintaining and operating of field equipment often under conditions of desert, jungle and swamp. The equivalent of an H.N.C., with practical experience in electronics, is essential. Tours overseas are of up to two years, followed by home leave.—Write with full particulars, covering any time spent in the Forces, to Box 2228.

International Aeradio Ltd., has periodic vacancies overseas for Radio Technicians, City and Guilds Intermediate Telecoms. an advantage but not essential if applicant has considerable experience installation/maintenance H.F./V.H.F. low/medium power comms. Equipment; applications ex-service personnel of fully skilled categories welcomed; posts are permanent and pensionable; normally accommodation is provided with tax free emoluments equated to local conditions; additional marriage and child allowances; free air passages and insurance; kit allowance; generous U.K. leave; apply in writing.—Personnel Manager, 40, Park St., W.1.

St., W.1. [10262]

ELECTRONICS technician in the Nuclear Physics Group of the Department of Physics for Pulse C circuit development, Queen Mary College (University of London), Mile End Ed., E.1; appointment will be made at a point in either the technician or senior technician grade according to experience and qualifications. Salary scales: Technician, 490-20 or 25-£675 p.a. plus London Weighting up to £45 p.a. and in some cases plus £30 p.a. special qualification award, Senior Technician, £690-25-£815 p.a. plus London Weighting (above) and in some cases plus £30 or £50 special qualification award; 5-day week, 4 weeks annual leave, pension scheme—Letters only to Registrar (PA), giving full details of age, experience, present work.

giving full details of age, experience, present work.

[9394]

EXPERIMENTAL Officers, Ministry of Power, 2 pensionable posts at Safety in Mines Research Establishment, Sheffield, for men or women at least 26 and normally under 1 on 31.12.61. One post is concerned with the ignition of inflammable gases by electric spraking and involves construction, testing, and use electronica apparatus for the investigation of electrical discharges and the flames initiated by them; the other is concerned with the design, construction, installation, and calibration of a wide variety of electronic measuring apparatus. Qualifications: H.N.C. or equivalent, in applied physics or electrical engineering, and at least 5 years' experience in the design, construction, and testing of equipment in one or more of the following fields: electronic pulse circuits, servomechanisms, small mechanisms, electronic computors, audio-frequency equipment. Knowledge and experience of use of transistors desirable but not essential Salary scale £1,045-£1,285. Promotion prospects.—Write Civil Service Commission, 17, North Audley St., London, W. for application form, quoting \$1,94-95/61/SMRE. Early application advised.

[9406]

FOREMAN aerial rigger, driving licence, references, etc.—Box No. 2570. [9367

ELECTRONIC engineer specialising in electronic control equipment for the paper converting and packaging industries and with widespread connections throughout Scotland and England, seeks appointment in United Kingdom as sales agent for continental or American manufacturer.—Inquiries in the first instance, please, to BM/BNP, London, W.C.1.

QUALIFIED Electrical Engineer requires part-time work in the London area; development, sales, manufacture undertaken; state type of work.—Box 3126.

TECHNICAL TRAINING

LEARN Radio and Electronics the New Practical Way! Very latest system of experimenting with and building radio apparatus—"as you learn"—Free brochure from Dept. W.W.10. Radiostructor, 40, Russell St., Reading, Berks.

CTTY & GUILDS (electrical, etc.) on "No Pass—No Fee" terms, over 95% successes.
—For details of modern courses in all branches of electrical engineering, applied electronics, automation, etc., send for our 148-page Handbook—free and post free.—B.I.E.T. (Dept. 388A), 29, Wright's Lane, London, W.8. [0017]

STUDY radio. television and electronics with the world's largest home study organization; Brit.I.R.E.; City & Guilds; R.T.E.B., etc.; also practical courses with equipment; no books to buy.—Write for free prospectus, stating subject, to I.C.S., Intertext House, Parkgate Rd. (Dept. 442), London, S.W.11.

LONDON CENTRAL RADIO STORES

B 29 RECEIVERS. 60-600 ke/s medium and long wave

JB.29 ERCEIVERS. 60-600 ke/s medium and long wave bands. For callers only. £5.

TIME SWITCHES, VENNER. 8-day clockwork, 250 v. Al. Thoroughly reconditioned and guaranteed, 32/6 including post and packing.

10-WAY PRESS BUTTON INTER-COM TELE-PHONES, in Bakelite Gase with junction box. Thoroughly overhauled. Guaranteed. £6/15/-.

DESK PHONES. Complete with Hand Set and Dial 0-9 in Bakelite Case. £3/12/6.

PROJECTION LAMPS. Pre-focus 100 v. 300 w. in new condition, 3/6.

PROJECTION LAMPS. Pre-focus 100 v. 300 w. in new condition, \$16.

P.25 V.H.F. RECEIVERS in metal case. Weight 37 lb. Size approx. 21½ v.9 x 6 jin., 57 / 6.

C.R. VISION UNITS complete with VCR97. Size approx. 21½ v.9 x 6 jin. In metal case. 37 / 6.

HIGH-SPEED ELECTRO-MAGNETIC COUNTERS. Ex-Govt. 0-9,999, 25 / 50 v. D. C. Size 4 x 1 x 1 in. Single coil 2,300 \(\text{Q} \) or single coil 500 \(\text{Q}, 18 / 6. \)

VENNER TIME SWITCHES. For switching on/off lighting and power. Reconditioned as new. In ironclad cases, 10 amp., 75/-; 16 amp., 85/-; 20 amp., \$55/5/-.

ingular cases, 10 amp., 75/-; 15 amp., 85/-; 20 amp., 25/5/-.

25/5/-.

25/5/-.

25/5/-.

25/5/-.

25/5/-.

25/5/-.

25/5/-.

25/5/-.

25/5/-.

25/5/-.

25/5/-.

25/5/-.

25/5/-.

25/5/-.

25/5/-.

25/5/-.

25/5/-.

25/5/-.

25/5/-.

25/5/-.

25/5/-.

25/5/-.

25/5/-.

25/5/-.

25/5/-.

25/5/-.

25/5/-.

25/5/-.

25/5/-.

25/5/-.

25/5/-.

25/5/-.

25/5/-.

25/5/-.

25/5/-.

25/5/-.

25/5/-.

25/5/-.

25/5/-.

25/5/-.

25/5/-.

25/5/-.

25/5/-.

25/5/-.

25/5/-.

25/5/-.

25/5/-.

25/5/-.

25/5/-.

25/5/-.

25/5/-.

25/5/-.

25/5/-.

25/5/-.

25/5/-.

25/5/-.

25/5/-.

25/5/-.

25/5/-.

25/5/-.

25/5/-.

25/5/-.

25/5/-.

25/5/-.

25/5/-.

25/5/-.

25/5/-.

25/5/-.

25/5/-.

25/5/-.

25/5/-.

25/5/-.

25/5/-.

25/5/-.

25/5/-.

25/5/-.

25/5/-.

25/5/-.

25/5/-.

25/5/-.

25/5/-.

25/5/-.

25/5/-.

25/5/-.

25/5/-.

25/5/-.

25/5/-.

25/5/-.

25/5/-.

25/5/-.

25/5/-.

25/5/-.

25/5/-.

25/5/-.

25/5/-.

25/5/-.

25/5/-.

25/5/-.

25/5/-.

25/5/-.

25/5/-.

25/5/-.

25/5/-.

25/5/-.

25/5/-.

25/5/-.

25/5/-.

25/5/-.

25/5/-.

25/5/-.

25/5/-.

25/5/-.

25/5/-.

25/5/-.

25/5/-.

25/5/-.

25/5/-.

25/5/-.

25/5/-.

25/5/-.

25/5/-.

25/5/-.

25/5/-.

25/5/-.

25/5/-.

25/5/-.

25/5/-.

25/5/-.

25/5/-.

25/5/-.

25/5/-.

25/5/-.

25/5/-.

25/5/-.

25/5/-.

25/5/-.

25/5/-.

25/5/-.

25/5/-.

25/5/-.

25/5/-.

25/5/-.

25/5/-.

25/5/-.

25/5/-.

25/5/-.

25/5/-.

25/5/-.

25/5/-.

25/5/-.

25/5/-.

25/5/-.

25/5/-.

25/5/-.

25/5/-.

25/5/-.

25/5/-.

25/5/-.

25/5/-.

25/5/-.

25/5/-.

25/5/-.

25/5/-.

25/5/-.

25/5/-.

25/5/-.

25/5/-.

25/5/-.

25/5/-.

25/5/-.

25/5/-.

25/5/-.

25/5/-.

25/5/-.

25/5/-.

25/5/-.

25/5/-.

25/5/-.

25/5/-.

25/5/-.

25/5/-.

25/5/-.

25/5/-.

25/5/-.

25/5/-.

25/5/-.

25/5/-.

25/5/-.

25/5/-.

25/5/-.

25/5/-.

25/5/-.

25/5/-.

25/5/-.

25/5/-.

25/5/-.

25/5/-.

25/5/-.

25/5/-.

25/5/-.

25/5/-.

25/5/-.

25/5/-.

25/5/-.

25/5/-.

25/5/-.

25/5/-.

25/5/-.

25/5/-.

25/5/-.

25/5/-.

25/5/-.

25/5/-.

25/5/-.

25/5/-.

25/5/-.

25/5/-.

25/5/-.

25/5/-.

25/5/-.

25/

mikes, 9/6.
ASSORTED RESISTANCES. Accuracy ±5%, 5/6

per 100.
TECHOMETERS. 0-3,500, 25/-, new and boxed,
THROAT MICROPHONES. 3/- each. THROAT MICROPHONES. 3/- each.
SOUND-POWERED HAND SETS. 17/6.
CENTRE ZERO METERS. 1-0-1 m/A, 25/-.

All prices include carriage

23 LISLE ST. (GER. 2969) LONDON, W.C.2

Closed Thursday 1 p.m. Open all day Saturday

BRASS, COPPER, DURAL. ALUMINIUM, BRONZE ROD, BAR, SHEET, TUBE, STRIP, WIRE

3,000 STANDARD STOCK SIZES
No Quantity too small. List on Application.

H. ROLLET & Co., Ltd. 5 Chesham Place, S.W.I. BELgrovia 4300 ALSO AT LIVERPOOL, BIRMINGHAM, MANCHESTER, LEEDS

ODDIE FASTENERS



THE FASTENER WITH ENDLESS APPLICATIONS - SIMPLE - POSITIVE SELF-LOCKING. MADE IN A VARIETY OF TYPES AND SIZES.
SPECIAL FASTENERS TO SUIT CUSTOMERS' REQUIREMENTS. WIDELY USED IN THE RADIO INDUSTRY.

Illustrated brochure and other information will gladly be sent on request

DEPT "WW"

Oddie, Bradbury & Cull Ltd., Southampton

Tel. 55883 Cables: Fasteners, Southampton

"RECO" TRANSISTOR

" RECO " TRANSONA-3 (3 transistors)

M/L waves. Ferrite rod aerial. Tuning condenser. Home, Light and Radio Luxembourg, too. Complete kit with easy-build plans and "Sonotone" miniature earpiece 55/-. Post, etc. 2/6.



NEWI " RECO " PUSH-PULL SIX



RIT (6 transistors and 2 diodes). M/L waves. Sensitivity of a superhet (2 RF stages). Tonal quality of a TRF. Performance as Transisma? sigen-3 but full loud-speaker strength. speaker strength.
9,000 lines 3in. loudspeaker with full-tone output. Without doubt

the finest value in transistor kits today. Competitively priced at £6/19/6, post, etc. 2/6. (Case $6\frac{1}{2} \times 4\frac{1}{2} \times 1\frac{1}{2}$ in. approx.)

" RECO " TRANSIGEN-3 (3 transistors).



M/L waves and T.B.

M/L waves and T.B.

High-grain ferrite
rod aerial XA104
(Ediswan) RF stage.
On test (50 miles
London) tuned In

Home, Light, Third, AFN, Radio Luxembourg
and many others at good headphone strength.
A really fine transistor kit complete with
easy-build diagrams, and "Sonotone" min
ear-piece 69/6. Post, etc. 2/6. (Case 6½ x 4½ x
1½in.)

" RECO " PUSH-PULL FOUR (4 tran-

sistors) M/L waves with 2 S/W coils free upon request. 3in. HIGH - GRADE speaker affording speaker affording fine tonal quality Ferrite rod aerial. Bias sensitivity volume contro



Complete kit with easy-build diagrams £4/19/6. Post, etc. 2/6. (Uses 4½v. flash-lamp battery.)

"RECO" PUSH-PULL FIVE (5 transistors). M/L waves and T.B. Indoors or outdoors this brilliant radio brings Home and Continental stations to your finger tips. 3in. Golden-Tone Speaker. Ferrite Rod Aerial. EDISWAN XCI01's (350 mw.). Push-pull output stage. Gleaming pale blue styrene case with speaker grille in red. Complete kit with easy-build diagrams £5/19/6. Post etc. 2/6. Dorset customer writes:—" Makes fine car radio."

"RECO" SUPER TRANSIGEN-4 (4 transistors) as Transigen-3 but with 3in. speaker. Complete kit £4/19/6. Post, etc. 2/6. (XAI04, XBII3, XCI01, XCI01.)

"RECO " AMAZON-3 (3 transistors), Medium waves with 2 \$/W coils upon request. Tonal quality above average. Sensitive reflex circuit. Complete kit with super B.A. reproducer and attractive plastic case 55/-, post, etc. 2/6.

All transistors used in our kits are EDISWAN FIRST GRADE.

Overseas customers please add 3/6 extra for

Circuits only and parts price list 2/6 for 6. AFTER SALES SERVICE

RADIO EXCHANGE COMPANY HARPUR STREET, BEDFORD (Opposite Co-op). Phone 2367

Closed Sat. I p.m.

TUITION

Maintenance Certificates.—Information from College of Technology, Hull.

TV and Radio—A.M.Brit.I.R.E., City and Radio—A.M.Brit.I.R.E., City and Radio—A.M.Brit.I.R.E., City and Guilds, R.T.E.B. Cert., etc., on "No Pass—No Fee" terms, over 95% successes.—For details of exams, and home training courses (including practical apparatus) in all branches of radio, TV and electronics, write for 148—page Handbook—free—B.I.E.T. (Dept. 397A).

29. Wright's Lane, London, W.8. [0016]

TIND TV set troubles in minutes from that great book. The Principles of TV Receiver Servicing, 10/6, all book houses and radio wholesalers.—If not in stock from Secretary, I.P.R.E., 20, Fairfield Rd., London, N.8. [0089]

PREE from the I.P.R.E.; Syllabus of famous Fradio and TV courses; membership conditions booklet, 1/-; sample copy The Prac. Radio Engineer. 2/- post free.—Secretary, 20, Fairfield Rd., London N.8. [0088]

WIRELESS.—See the World as a radio officer

field Rd., London N.8. [0088]

WIRELESS.—See the World as a radio officer in the Merchant Navy; short training period, low fees scholarships, etc., available boarding and day students; stamp for prospectus.—Wireless College, Colwyn Bay. [0018]

ADIO and TV servicing, all aspects from basic principles, guaranteed coaching for City & Guilds, R.T.E.B. Cert., Brit.I.R.E., etc. Study at home under highly qualified tutors. No books to buy.—Write for free prospectus stating subject, to I.C.S., Intertext House. Parkgate Rd. (Dept. 442A), London, S.W.11. [0033]

"How and Why" of Radio and Electronics Way, Postal instructions based on hosts of experiments and equipment buildings carried out at home. New Courses bring enjoyment as well as knowledge of this fascinating subject.—Free brochure from Dept. W. W.12 Radiostructor, 40 Russell Street, Reading, Berks.

A. M.I.Mech.E. A.M.Brit.I.R.E. City & M. Guilds. G.C.E., etc., bring high pay and security: "No Pass—No Fee" terms; over 95% successes.—For details of exams, and courses in all branches of engineering, building, electronics, etc., write for 148-page Handbook—free.—B.I.E.T. (Dept. 387B), 29, Wright's Lane, London, W.8. [0118

HOW to use ex-Gov, lenses and prisms. Nos 1 & 2, 2/6 ea.; lists free for s.a.e.—H. W English, 469 Rayleigh Rd., Hutton, Brentwood

SELL by post—receive cash by post! Learn man crder trading, unlimited trade expansion; Mailmethods Manual shows how; details, s.a.e.—Mailmethods (M.15) Co., 170, Old Christchurch Rd., Bournemouth. [9330]

Christchurch Rd., Bournemouth.

A DVANCED Theory of Waveguides." By L. Lewin. Sets out various methods of treating problems arising in work on this complex subject. The author has selected for discussion a number of topics as representative of the field in which the centimetre-wave engineer is engaged, many of the examples being concerned with the rectangular waveguides. 30% net from all booksellers. By post 51% from Iliffe Books Ltd., Dorset House, Stamford St., London, S.E.1.

all booksellers. By post 31/- from lifte Books Ltd. Dorset House, Stamford St., London, St. London, Lo

FULL-TIME courses for P.M.G. Certificates, G.G.L.I., Telecommunications and Radar from College of Technology, Hull. CABINET for

EXTENSIVE RANGE OF **CABINETS FROM £4-7-6**



This beautifully designed Contemporary Cabinet can be supplied in Oak, Walnut or Mahogany veneer and has a waxed semi-matt finish. This cabinet can be fitted with any of the latest Hi-Fi units.



This elegant cabinet is available in veneered figured walnut and polished to a high gloss in a medium shade. Gold embellishments are an attractive feature of the design. Pin. black legs are normally fitted. A three sliding door system reveals emple storage room and space for equipment.



100 CHASE SIDE, SOUTHGATE, N.14 Telephone: Palmers Green 3733

A SHORT LIST FROM

OUR VAST STOCK.
COSSOR "TRAVELLER'S FRIEND"
4 TRANSISTOR POCKET RADIO
Complete kit of parts to build this wonderful set. Size 6 x 3½ x 1½ins. Weight
17 ozs. Printed circuit, ferrite aerial,
2in. speaker. Original price 18 gns.

£7-19-6 Complete P. & P. 2/6

"EASY SIX" PORTABLE TRANSISTOR

Printed circuit, ferrite aerial, 5in. speaker, push-pull output. Long and Medium push-pull output. Long a waves. Complete kit of parts.

£9-15-0 P. & P. 1/6

LABGEAR AUDIO POWER OUTPUT

Build this wonderful meter in an evening. Two ranges: 25 mW neter in an evening. Accuracy 5%. Complete kit.

£2-19-6

TAPE DECKS
COLLARO STUDIO TAPE TRANSCRIPTOR
3 motors, 3 speeds 1½, 3½, 7½. Push button
controls.
LIST PRICE 16 GNS.

£12-19-6

P. & P. 3/6

P. & P. 2/-

TRANSISTORS
P.N.P. Junction types.
AUDIO, suitable for high gain and low freq. amplifiers, and for output stages up to 250 milliwatts. Double spot—yellow and

5/-R.F. suitable for medium and low freq. oscillators, freq. changers and I.F. amplifiers (1.5 to 8 Mc/s.). Double spot—yellow

7/6 Each Type TS1. Suitable for all audio applications.

Post 6d.

One dozen 35/- post free Special prices quoted for large quantities.

STEREOPHONIC HI-FI

AT ALMOST HALF LIST PRICE WHILE EXISTING STOCKS LAST. BRANE IN MAKER'S CARTONS—100—250 VOLTS—SMALL DEPOSIT SECURES.

PL6/21 10 WATT MONAURAL AMPLIFIER AND COMBINED PRE-AMPLIFIER CONTROL UNIT 5 Inputs. Size 14½in. wide, 9in. deep, 4in. high. LIST PRICE £29-8-0 CARR. & INS. 7/6.

SPA11 STEREO AMPLIFIER AND PRE-AMPLIFIER

Twin 10 watts output, 3-dimensional Monaural reproduction by combining both channels, 3 inputs for each channel. Size 14½ in. wide, 4in. high, 8½ in. deep.

LIST PRICE 229-2-0

19 GNS.

CARR. & INS. 7/6

STEP 11 STEREO PICK-UP PRE-AMPLIFIER UNIT

Size 7 × 4 × 2 in. LIST PRICE £6-16-6 £4-19-6 CARR. & INS. 7/6

RECORD CHANGERS

B.S.R. U.A.8 complete with latest "ful-fi" cartridge £6-19-6 Steren £7-19-6

£7-19-6 COLLARO CONQUEST 4 Speed auto

GARRARD RC120 4 Speed auto 9 GNS. COLLARO JUNIOR 4 Speed Single £3-15-0 Play Complete with Arm and P.U. P. & P. 3/6.

CRYSTAL DIODES
General Purpose GEXOO, each 1/-, per doz. 9/All other types in stock. All types of Sub min.
Condensors and Resistors. Send S.A.E. for our



DL7-35 POWER 54 watt peak output. Freq. response 5 c/s-30 Kc/s ± 0dB. Two of these can be used in conjunction with SP21/2

Pre-Amp. Con-trol Unit for stereophonic reproduction. Size 14½ in. long, 9in. wide, 8½ in. high.

£16-19-6

CARR. & INS. 12/6

SPECIAL OFFER TO ALL OUR CUSTOMERS Two DL7-35 Power Amplifiers and one SP21/2 Stereo Control Unit at a special price of

price of 47 GIVS.

Ideal for use in clubs, halls, public performances, etc.



SP21/2

STEREO PRE-AMPLIFIER CONTROL UNIT Twin channel. Designed primarily for use with two DL7 35 Power Amplifiers. Six inputs for each channel.

LIST PRICE 228-10-0

£16-19-6

CARR. & INS. 7/6

RROW ROAD LONDON, W.9. TEL.: CUNNINGHAM 9536 Hours of business: 9 a.m. to 6 p.m. Open all day Saturday Opposite Paddington General Hospital. Buses 18B & 36 pass the door. 378 HARROW ROAD

ARDENTE ACOUSTIC LABORATORIES LIMITED

(One of the E.M.I. Group of Companies)

Due to our continued expansion there are a number of interesting vacancies in our Laboratories. The wide range of this Company's interests ensures variety in our development work.

The salaries we offer are attractive, the conditions of work are pleasant and carry the usual benefits plus superannuation.

We have vacancies in the following departments:-

COMPONENTS DIVISION

Senior Development Engineers required for the development of Miniature and Sub-Miniature Electronic Components, Switches, Potentiometers, etc.
QUALIFICATIONS: B.Sc.; H.N.C. Electro Mechanical Engineering; Experience of designing for large scale production an advantage.

HEARING AID

Senior Development Engineers

OUALIFICATIONS: B.Sc.; H.N.C. Electro Mechanical Engineering.

TEST GEAR LABORATORY

Development Engineer for specialised test apparatus for the Laboratory and Factory. QUALIFICATION: H.N.C.

Calibration and Repair Engineer

QUALIFICATION: Experience of the maintenance and repair of Electronic Equipment, Radio and T.V.

Applications to the CHIEF ENGINEER. ARDENTE ACOUSTIC LABORATORIES LTD.. 8/12, Minerva Road, London, N.W.10.

CABINETS, ENCLOSURES AND **EQUIPMENT BY STAMFORD**

Specialising in Enclosures to Goodmans Write for new illustrated list. specifications.



Only 5%

SPEAKERS

Speakers supplied. See " EQUIPMENT " listed below.

Corner Enclosure in three sizes.

three sizes.

(a) For Axiette, Price (2) 1018/6 or 43/8 deposit and 9 pymnis 200 and 12. Price 213/13/- or 54/8 deposit and 9 pymnis 26/1 monthly, (c) For Axiom 300 or the 3. Way system including ABU No. 172. Price 217/15/3 or 71/- deposit and 9 pymnis 34/- monthly.

HI-	PIDELIT	Y	EQUIP	ME	NT			
interest	charged			an	d I	I.P.	Terms	for
	equi	pn	ient.					
RS			Cash			Der	H.P.	m/s

O A LANDING			u.	Liep.	TO III's
Goodmans 8" Axiette	. 6	12	1	26/5	6/4
" 8" Triaxiette	13	10	0	54/-	12/10
" 10" Axiom 110	5	0	0	20/-	6/4 12/10 4/10
, 10" Axiom 110 10" Axiom 112	8	10	0	34/-	8/2
12" AX10m 300	-113	- 5	9	34/ - 45/2	10/10
Trebay 5K/20XX.	7	0	o	28/-	6/9
Miday 650	n	10	0	38/-	0/3
Wharfedala 8° Column 9/145	0	10	11	00/-	010
Trebax 5K/20XL Midax 650 Wharfedale 8' Column 8/145 8' Super 8/FS/AL	0	10	11	201-	0/0
" o Super S/FS/AL	0	19	11	28/- 28/- 33/4	0/8
", .10 Golden/FBB	8	6	?	83/4	8/-
Whiteleys WB 10° HF 1012	4	15	0	19/-	4/7
" WE 10" HF 1016	7	12	4	30/6	7/6
", 10° Golden/F8B Whiteleys WB 10° HF 1012 WE 10° HF 1016 Elac 4 speaker HPP/2	10	16	3	43/3	10/5
LOUDSPEAKERS-COMPLETE	S S 1	ST	EMS		
Goodmans AL/100	23	10	0	94/-	22/7
a AL/120			0	118/-	28/4
Sherwood I	32		0	130/-	31/2
Wharfedale W2			0	118/-	28/4
, W3			Ď	158/-	37/11
OTTO (O	39		ő	158/-	37/11
GRAM UNITS ETC.	UU	10	0	100/-	01/11
	-				0010-
Lenco GL 58/580	23		8	95/4	22/10
Garrard 301 Strobe		18	4	95/8	23/-
Garrard 4 HF (Mono)	18	9	9	74/-	17/9
Garrard TA Mk. II (Mono)	8	10	0	34/-	8/2
Garrard 4 HF (Stereo)	19	4	8	76/11	18/6
Garrard TA Mk. II (Stereo)	8	4	11	37/-	8/11
Garrard 210		13	5	50/8	12/3
Collaro RP 594 (Stereo)	11	18	6	47/9	11/6
Decca FF88 Pick-up	21	0	0	84/-	20/2
AMPLIFIERS				0.27	20120
Leak TL 12 Plus/Vari III	0.4	3.0	^	10010	0045
			0	138/8	33/5
Rogers Junior	17		0	68/-	16/4
Leak Stereo 20/Vari III	55	9	0	221/10	
Quad 22 and 2 Amps		0	0	280/-	
Jason J2 10	40	19	0	163/10	39/4
TUNERS					
Leak Trough Line Mk. II	33	15	0	135/-	32/6
Acoustical Quad F.M	28	17	6	115/8	27/8
Rogers Junior Switched	15	1	10	60/7	14/7
CHASSIS					
Armstrong Jubilee Mk. II	30	Я	0	121/10	29/3
Armstrong Jubilee Mk. II Stereo 55	33	12	0	134/5	32/6
Giorna 10 Mile TT	44	2	Ö	176/5	
TAPE	4.3	a.	٧.	21010	rol_x
Brenell 3-Star Recorder	60	10	0	049/9	50/5
Mile W Deele	00	10	0	243/7 117/7 96/-	60 (0
, Mk, V Deck Mk, V Amplifier	04	0	0	001	00/0
" Mk. V Amplifier	25	U	U	201-	1207=



P76 FOR STEREO OR MONAURAL, 4ft. wide Record torage. Deck 17 × 16in. Control Panel 15 × 16in. Ygan Grille. also supplied with full length motor board, mitting record storage. Price £22/10/- or 90/- deposit nd 9 payments 41/6.

Write for lists for Equipment, Cabinets and Enclosures, We specialise in supplying any equipment currently available. Demonstrations at our Weymouth Terrace Showroom. Our Products are supplied in oak wainut and mahogany veneers finished in shade required. Delivery 12/6 England and Wales. 25/- Scotland.

Delivery 12/6 Engiand and wass. 26/3- Scotlind.

4/88/98 Weymouth Terrace, of Hackney Road, A/08/08 Weymouth Terrace, of Hackney Road, ONDON, E.2.

Showroom hours: Menday-Saturday, 9.30 to 5.30.
Late night Wedneday, 7, 9.30 to 5.30.

Directions: No. 6 bus from Liverpool Street Station to the Odeon, Hackney Road, walk back two turnings.

A. L. STAMFORD LTD. (DEPT. H4)

BUYING A IS MUCH MORE THAN JUST BUYING

A LOUDSPEAKER

A Duode is first and foremost the most NATURAL sound reproducer made. It will bring you the greatest joy in full measure from good radio or record Each Duode is individually hand-made and very critically listened to before being passed out. It is not just one more off a line.

Every Duode has its own number and many bring friendly helpful links often lasting ever the years.

No Duode is ever entirely written off, however old. All models from 1948 onwards can be fitted with the latest frame and cone at very reasonable cost.

DUODES ARE THE HNEST LONG TERM I

INSIST on hearing a DUODE.

Ask your dealer, or write directly to

DUODE LTD.

24 DINGWALL RD., CROYDON, SURREY

METERS

All makes of Single and Multi-range instruments repaired and recalibrated

Prombt Service All work guaranteed Priority for urgent



NEW RANGE OF METERS 2 ½ " TO 5" SCALED TO REQUIREMENTS. DELIVERY 10-14 DAYS

E.I.R. INSTRUMENTS LIMITED 329 Kilburn Lane, London, W.9 Tel: LAD 4168

TELEPRINTERS PERFORATORS REPERFORATORS TAPE READERS

Pen Recorders, Terminals and V.F. Telegraph multi-channel units; Testing Equipment, Test Frames, Telephone Carriers and Repeaters; Signalling Rectifiers and Relays, Transformers, Transmit and Receive Filters; Repeating and Retardation Coils; Racks, Relay Bases, Uniselectors, Remote Control Transmitters, British, American and German Equipment Equipment.

BATEY & CO., GAIETY WORKS, Akeman Street, Tring, Herts. Tel.: TRING 2183 and 2310

COYNE'S NEW PIN-POINT SERIES THEADACHES OUT OF TAKES SERVICING PROBLEMS!



Pin-Point TV troubles in 10 minutes

Find the exact sound rind the exact sound or picture trouble in ANY TV set from 700 possibilities! Latest edition now has 332 pages of solid TV servicing information; 300 diagrams, check char's 31/6. Postage 1/-.

SPECIAL OFFER

Circle Book No. 1 on coupon, send only 16/3 after 7 days, and 16/3 in 30 days, making a total of 32/6 including postage.

No. 2 Pin-Point **Transistor** troubles in 12 minutes

Trouble-shoot type of circuit in ALL transistorized equip-ment! 525 pages; hun-dreds of illustrations; 120 check charts. 47/6, postage 1/6. Circle Book No. 2 ou coupon.



Simple Check Chart System Saves Time

These amazing practical handbooks with an ENTIRELY NEW METHOD

show you how to find the trouble in ANY TV, or transistor circuit FAST! Index tells you where to look; famous Check-Charts help you pin-point the exact trouble in minutes! The on the job books quickly pay for themselves in profitable new business and valuable time saved!

TRY ANY FOUR BOOKS ON NO RISK FREE TRIAL OFFER

Application of Radio and T.V. No. 3. Application of Radio and I.V. Principles. 299 pages.

No. 4. Radio, Television and F.M. Receivers, 403 pages

No. 5. Radio & T.V. Circuits. 334 pages

No. 6. Latest Instruments for servicing 26/-261-26/-No. 6. Latest Instruments for servicing Radio-T.V. 367 pages No. 7. Practical Television Servicing and Trouble Shooting Manual. 406 pages 26/-34/-Televison Scrvicing Cyclopedia 47/6 Transistor Gircuits, 410 pages 39/6 No. 10. Coyne Technical Dictionary

No. 11. Television and Radio Handbook 16/-

SEND NO MONEY USE TIME PAYMENT PLAN AT NO EXTRA COST IF YOU WISH

Just mail coupon for free trial. After 7 days send only low price or return books and pay nothing! If you keep more than one book, send 11 after 7 days and 11 each month until completed (maximum four books). To buy one book send one half in 7 days, one half in 30 days.

MAIL COUPON NOW FOR FAST RETURN SERVICE

TO:

SIM-TECH BOOK COMPANY,

Mail Order Division, DEPT. W.5, Gaters Mill, West-End, Southampton, Hants. Rush the books circled below for 7-day FREE TRIAL

Name

Address

..... County.... Tick here if enclosing full price, we pay postage. Same 7 day money-back guarantee.

Postage £2 or less 1/-, £3 or more 1/6d.

OVERSEAS ORDERS, PLEASE PAY FULL AMOUNT, MONEY BACK GUARANTEE IF NOT SATISFIED.



COMPONENT DISTRIBUTORS

Guaranteed components-

made specially for us:-

1/6

1% tol. SILVER MICA CAPACITORS 84 standard values always in stock. 00pF 9d. 1200-2000pF -3000pF 1/3 3300-5000pF 2200-3000pF

P.V.C. COV'D ELECTROLYTIC CAPACITORS Bias 1/6 to 2/8. Smoothing 1/7‡ to 3/3 Dual 4/3 to 6/-. Full List No. 16. 12m. dis. CAN TYPES 350/500 V. from 4/-

14tn. dia. POTENTIOMETERS 2in. shaft 10K, 25K, 50K, 100K (linear), 250K, 500K, 1M, 2M (log.) 3/-. With switch 4/6.

MINIATURE MAINS TRANSFORMER Pri. 0-200-220-240 v. Sec. 250 v. 40 mA., 6.3 v. 1.5 amp Stack size 2½ × 1½ × 1½in., 14/6.

CELLULOSE WADDING for resonance damping, 40 ply 36in. wide, 5 yd. roll 18/1, post 3/-.
Sole distributors for this area.

IMPORTED HIGH STABILITY RESISTORS Miniature half-watt 5% "Preferred value" range (144 values — $12\,\Omega$ to $10\,M\,\Omega$). Very popular line 6d. ea.

WIMA "TROPYDUR" PAPER CAPACITORS
Flat oval shape. Small size. Glazed surface.

mfd.	tol.	250V	500V	mfd.	tol.	250V	500V
.01	20%	6d.	7d.	.15	10%	1/1	1/2
.015	20%	6d.	7d.	.22	10%	1/3	1/4
.022	20%	8d.	9d.	.25	10%	1/3	1/4
.033	20 %	8d.	94,	.33	10%	1/4	1/6
.047	20%	9d.	10d.	.47	10%	1/6	1/9
.05	20%	9d.	10d.	.68	10%	1/7	2/3
.068	20%	10d.	11d.	1.0	10%	2/1	2/6
.1.	10%	1/-	1/1				

"SURPLUS" HIGH STABILITY RESISTORS Largest selection available. 145 stavalues plus many others.

5% 1W. 71d. 2% 1W. 10d. 1% 1W. 1/3	₩. 9d. ₩. 1/-	1W. 10 d. 1W 1/3 1W. 1/9
	Resistors 1W. 3d.,	

AND, OF COURSE, OUR OWN PRODUCTS Precision-made ALUMINUM

BLANK CHASSIS

Commercial quality, half-hard 16 s.w.g. Same day service. ANY SIZE to nearest I/16in. 2, 3 or 4 sided. Max. length 35in., depth 4in. Specials dealt with promptly. 4in., 4in. or 4in. flanges (inside or oetside). 6d. each extra. Elveted or soldered corners 6d. each extra.

Price Guide (normal chassis only):—
Total area of material including waste:

48 sq. in. 4i- 176 sq. in. 8i- 304 sq. in. 12i80 sq. in. 5i- 208 sq. in. 9i- 336 sq. in. 13i112 sq. in. 6i- 240 sq. in. 10i- 368 sq. in. 14i144 sq. in. 7i- 272 sq. in. 11i- and pro rata
post 1/3 post 1/6 post 1/6
Quantity and trade discounts. Finishes arranged for
quantities of 25 or over.

PANELS
Any size up to 3ft. at 4/6 sq. ft.
Postage (sq. in.):—72 9d.; 108 1/3; 144 1/6;
432 1/9; 576 2/-.

THE WELL-KNOWN COOPER-SMITH

HI-FI AMPLIFIERS

Each the best in its class-

yet you can build it yourself!

		IT		BU	JILT	
STEREO Control Unit				£15	0	-
STEREO Main Amplifier	£13	13	0	£16		
Mk. II Control Unit	£7	17	6	£10		
B.P.I. Main Amp. 10/12 W.	£12	5	0	£14	5	
20W. Power Amplifier	£21	2	6	£23	12	
'PRODIGY', 8/9W. Integrated	£12	10	0	£15	15	
BANTAM' 3/4W. Integrated			0	£8	5	
Building instruct			eac	ch.		
(Bantam 1/6	; 20 W	· 5)			

Please add postage for all orders under £2

H. L. SMITH & CO. LTD

287/289 EDGWARE ROAD, LONDON, W.2 Telephone Paddington 5891/7595

ALL makes and ALL types

from stock 12" £4-15-0

14" £5- 9-0

£5-15-0

COD or CWO. Carriage and Ins. 716.

10/- GLADLY REFUNDED ON 14", 15", 17" SIZES IF YOU RETURN YOUR OLD TUBE.

FACTORY REPROCESSED AND COMPLETELY AS GUARANTEE

12 MONTHS' NEW TUBE

NEW GETTERS RE-GRAPHITED

FITTED NEW MULLARD MAZDA EMISCOPE ETC. GUNS MICRO-FINE ALUMINISED

> NEW SILVER SCREEN

ALL MATERIALS AND COMPONENTS USED IN THE MANUPACTURE OF THESE TUBES ARE COMPLETELY NEW EXCEPT THE GLASS ENVELOPE WHIGH PRIOR TO MANUPACTURE WAS CARREVULLY INSPECTED TO MEET THE STANDARD OF THE ORIGINAL NEW ENVELOPE.

PICKERSLEIGHS ROAD MALVERN, WORCS. MAL. 3798

AWSON

36/50 SWG VERY HIGH SPEED TENSIONING & DE-REELING



This well known model, recently modified, but still 'only £13/17/6 has trebled its very high performance (4,300ft. per min. from a 3½in. dia. recl). The principle is unchanged—"a Flying start from a stationary supply reel," with a rotating arm. Patented clutch provides:—tension independent of reel's weight, fast starts and stops and a constant reversive pull which keeps wire taut but unstrained. Most of the U.K. leaders in radio and electronics are saving time and money by this method which eliminated the varying inertia of a revolving reel. "If your reels are still turning, better use a Shawndel varying inertia of a revolving reel. "If your reels are still turning, better use a Shawndel Flyer."

SHAWNDEL FLYERS LTD., OLYM-PIA HOUSE, 72 QUEEN STREET, MAIDENHEAD, BERKS, ENGLAND. Tel. 890 and 5723.

NAME

..... W.W. 261.

LOUDSPEAKER **ENCLOSURES** AND AMPLIFIER CONSOLE CABINETS

A. DAVIES & CO. (Cabinet Makers) 3 PARKHILL PLACE (off Parkhill Road) LONDON, N.W.3 GULLIVER 5775 Few minutes walk Belsize Park Underground

ASSISTANT TO THE CHIEF ENGINEER PAINTON & CO. LTD.

Manufacturers of high quality components for the Electronics Industry, are expanding their activities and wish to appoint an Assistant to the Chief Engineer. Applicants must be graduates in Physics or Electrical Engineering, have experience in the design and development of Electronic Components and be able to carry executive authority. This is a staff appointment with superannuation scheme. Applications to the Personnel Officer, Kingsthorpe, Northampton.

HARRINGAY SUPPLIES 345 HORNSEY ROAD, N.IS ARC 4107

TELEPHONES "F" TYPE

Complete in fitted case portable, range up to miles, suitable for factories, buildin sites, offices, etc. 2 complete sets sites, offices, etc 2 complete sets— £6/10/-. Carr. 5/-



RE-ENTRANT LOUD HAILERS Dia, 15in. Heavy Duty Metal, new and unu £8/10/-. Carr. 10/-.

p/p 1/6. Other types of small 1 or 24 v. motor in stock.



TRANSFORMERS

DC out at 2.5 amp., £8/0/0.

DISTRIBUTION BOARDS 12 × 6 fitted with 200/300 v. AC volt meter, two 15 amp. fuses, two 3-pin output socket 1 mains input socket 18/6, post 3/6.

FIRM NEAR KINGS CROSS, SS CROSS, LONDON, HAVE VACANCIES FOR EXPERIENCED

ELECTRONIC ENGINEERS


They must have specialised knowledge in amplifying equipment.

Good salary and working conditions. Write in strict confidence to: Box. No. 1372 c/o "Wireless World."

N TANNOY N

The leading namé in sound affairs

WEST NORWOOD SE2 Tel: Gipsy Hill 1131 (7 lines)



25s. net by post 26s.

from leading booksellers

"An intelligent guide to a profoundly important technological evolution."

THE DIRECTOR

ELECTRONIC COMPUTERS

Principles and Applications

T. E. Ivall

A non-mathematical introduction to the operating principles of electronic computers, primarily written for technicians, engineers and students with some knowledge of electronic or radio techniques. Both digital and analogue computers are covered, there is a chapter on recent developments and finally the evolution of the more "intelligent" machines of the future is discussed.

Published by

Iliffe Books Ltd. Dorset House Stamford St. London S.E.1

Use this Form for your Sales and Wants To "Wireless World" Classified Advertisement Dept., Dorset House, Stamford Street, London, S.E. I PLEASE INSERT THE ADVERTISEMENT INDICATED ON FORM BELOW RATE: 9/- for TWO LINES. 4/6 every Additional Line, Average six words per line. Name and address to be included in charge if used in advertisement. Box No. Allow two words plus I/Cheques, etc., payable to "Wireless World" and crossed "& Co." Press Day, Thursday, February 2nd for March, 1961

Please write in block letters with ball pen or pencil.

NUMBER OF INSERTIONS.....

REMITTANCE VALUE......ENCLOSED

INDEX TO ADVERTISERS

A.A. Tools Acoustical Mfg. Co., Ltd	Govt., Comm. H.Q. 158, 161 Govt. of N. Rhodesia 162 Govt. of Nyasa 162 Govt. of Uganda 162 G.P.O. 160 Gramophone Co., Ltd., The 29, 53 Grampian Reproducers, Ltd. 84	Radio & Electrical Mart
Batey W., & Co. 175	Hall Electric, Ltd.	Radio & Electrical Mart
Brandaeur, C., & Co., Ltd. 74 Brenell Engineering, Ltd. 4 Britain, Chas. (Radio), Ltd. 115 British Institute of Engineering nology Rookes Crystals, Ltd. 80 Brown S. G., Ltd. 58 Bulgin, A. F., & Co., Ltd. Edit 103 Bullers, Ltd. 48 Bush Radio, Ltd. 162	H.P. Radio Services, Ltd	Radio Exchange Co. The Radio Resistor, Ltd. 94 Radiospares, Ltd. 94 Radiospares, Ltd. 107, 156 Radiospares, Ltd. 107, 156 Radiospares, Ltd. 132, 135, 134 Rediospares, Ltd. 132, 135, 134 Rediospares, Ltd. 132, 135, 134 Redion, Ltd. 108 Relda Radio, Ltd. 108 Relda Radio, Ltd. 19 Ree, A. V., Ltd. 163 Rollet, H., & Co., Ltd. 163 Rollet, H., & Co., Ltd. 172 Salford Electrical Instruments, Ltd. 123 Samson Surplus Stores, Ltd. 124 Samson Surplus Stores, Ltd. 125 Service Trading Co. 130, 135 Service Trading Co. 130, 135 Service Trading Co. 150, 150 Samander Hose, Co. 150 Shawnfel Flyers, Ltd. 156 Shawnfel Flyers, Ltd. 156 Shawnfel Flyers, Ltd. 156 Shawnfel Flyers, Ltd. 156 Simith, G. W. (Radio), Ltd. 161 Smith, H. L. & Co., Ltd. 172 Southern Radio Supply, Ltd. 170 Southern Radio, Ltd. 154 Stamford, A. L. 155 Stamford, A. L. 175 Standard Telephones & Cables, Ltd. 49 Stern Radio, Ltd. 49 Stern Radio, Ltd. 48 Sugden, A. R., & Co. (Engineers), Ltd. 48
Candler System Co. 160 Carr Fasteners, Ltd. 57 Central Electricity Board 156, 160 C.G.S. Resistance Co., Ltd. 84 Channel Electronic Industries, Ltd. 52 Clyne Radio, Ltd. 126, 127, 128 Crawshay, P. B. 82 C.R.E.I. (London) 155 Crown Agents 164	Kempner, S., Ltd. 80 Keyswitch Co., The 42 Kolectric, Ltd. 64 Lasky's Radio. Ltd. 118, 119, 120 Lawson. Tubes 176 I&ak, H. J., & Co., Ltd. 111 Ledon Instruments, Ltd. 164 Lee Electronics 88 Lee Products (G.B.), Ltd. 93 Leo Computers, Ltd. 159 Lewis Radio Co. 66 Lewis Radio Co. 173 Light Soldering Developments, Ltd. 172 Linear Products, Ltd. 54	Stamford A. L. 175 Stamdard Telephones & Cables Ltd. 175 Standard Telephones & Cables Ltd. 49 Stern Radio, Ltd. 94 Stratton & Co. Ltd. Cover iii Sugden, A. R., & Co. (Engineers) Ltd. 48 Tannoy Products, Ltd. 176 Technical Suppliers, Ltd. 93 Technical Trading Co. 153
Daly (Condensers), Ltd. 68	Livingston Laboratories, Ltd 46, 162 London Central Radio Stores 172 Lucas, Joseph, Ltd 2	Trix Electrical Co., Ltd Edit. 101 T.R.S. Radio
E.I.R. Instruments, Ltd. 175 Electro-Acoustic Developments 164 Electro-Acoustic Industries, Ltd. 41 Electro-Methods, Ltd. 16, 56 Electronic Components 72	McCarthy Radlo & Electronics, Ltd. 150 Malvyn Engineering Works 152 Manchester College of Science & Technology 162 Marconi Instruments, Ltd. 77 Marconi's Wireless Telegraph Co., Ltd. 99 Marriott, P. A., & Co., Ltd. 154	U.K.A.E.A
Electronic Precision Equipment, Ltd. 113 "Electronic Technology" 38 Electronics (Fleet Street), Ltd. 144 Electronics Winds Ltd. 22	Ministry of Aviation	V.Z. Electrical Service 152
English Electric Co., Ltd	M.S. Radlopost Co. 15 Mullard. Ltd. 3, 15, 32, 39, 75, 98, 163 Multicore Solders. Ltd. Cover iv Multitone Electric Co., Ltd. 17, 158 National Cash Register Co., Ltd. 88 Neo Mail Order Supplies 154 Nu-Gun Teletubes 154	Watts, Cecil E
Fane Acoustics, Ltd. 86 Ferranti, Ltd. 23 Fortiphone, Ltd. 56 Fraser Speller 152 Fringevision, Ltd. 52	Oddie, Bradbury & Cull, Ltd 172	Wirecomp Electronics



The EDDYSTONE'880'

HIGH Present-day radio communications services call for a receiver with a most exacting performance, particularly as regards frequency stability and setting, allied to ease of control.

The Eddystone "880" High Stability Communications Receiver has been designed expressly for STABILITY use in professional communications systems and the specification reaches the high modern standards required. Many refinements are incorporated and the versatility is such as to make the receiver eminently suitable for such applications.

The special principles employed result in an exceptionally high degree of frequency stability giving in fact the benefit of crystal control with the flexibility of continuous coverage. The tuning range of the receiver is from 500 kc/s to 30-5 Mc/s and the long-term drift does not exceed 50 cycles: **RECEIVER** Particular care has been taken to reduce spurious responses to an absolute minimum and the figures for such characteristics as cross-modulation, blocking, inter-modulation and image ratio are extremely good. The electrical performance is well maintained in every way and conforms to accepted professional standards.

High "front-end" selectivity is provided by two fully tuned r.f. stages and all tuning is accomplished with a single knob. The tuning rate is linear and the large, clear scale shows only the range in use. The frequency to which the receiver is tuned can be read off easily to within one kilocycle. Radiation at any frequency has been reduced to a remarkably low figure. In practical operation, the "880" possesses marked superiority in rendering signals at maximum intelligibility.

Professional and communication organisations are invited to write for full technical specifications. Demonstrations arranged on request.



ufactured STRATTON & CO. LTD. BIRMINGHAM 31



SOLDER RINGS

for automatic processes

SAVBIT FOR INDUSTRY Ersin Multicore Savbit

Solder containing 5-coresofnon-corrosive flux is supplied to factories at bulk prices on 7 lb. reels. The popular 16 and 18 s.w.g. diameters are suitable for most soldering processes. Supplies area!so available on 1 lb. reels.

ue to the installation of extra plant, Multicore are now able to supply virtually any diameter of solder ring in any gauge and in most of the standard alloys, Solder rings simplify automatic soldering techniques and the soldering of enclosed joints, Multicore Solder Rings ensure a first-class joint every time because of the even flow of solder and flux which is obtained.

ERSIN MULTICORE SAVBIT SOLDER

Ersin Multicore Savbit Solder extends the life of copper soldering-iron bits by up to ten times. A small percentage of copper incorporated in the alloy prevents absorption of copper from the bit. In all other respects the characteristics of Ersin Multicore Solder remain the same. Soldering speed is not reduced and efficiency is increased because the bits are kept in good condition. Saybit solder has been tested-and proved on many-production lines and leading manufacturers-all over the world use it.

SAVBIT FOR THE ENGINEER

Approximately 170 ft. of 18 s.w.g. Savbit solder is supplied on a convenient I lb. reel packed in a carton. Price: 15/- per reel (subject).



BIB TAPE ACCESSORY KIT



The Bib Tape Accessory Kit contains everything needed for editing and classifying tapes including: Bib tape splicer and cutter (available separately at 18/6); six spare cutters; package of 24 Bib tape reel labels (available separately at 2/6); spool of splicing tape and Bib data cards. 28/6 (subject).

It's the COPPER IN SAVBIT SOLDER that gives up to 10 times bit life

SAVBIT FOR THE HOME

The Size I Carton contains approximately 53 ft. of 18 s.w.g. Savbit solder. Also supplied in 14 and 16 s.w.g. sizes. Price 5/- per carton (subject). There is also

a home constructor's pack of 60/40 Alloy at 2/6 per reel (subject).

SOLDERS LIMITED . MULTICORE WORKS .. HEMEL HEMPSTEAD . HERTS Telephone: BOXMOOR 3636