

# electronics and communications



I R E ELECTRONIC CONFERENCE GUIDE ISSUE DIIZI

> SCRREDROUGH ONT 8 EASTGATE CRES MR F W PREZIOSI

World Radio History

OEL

CYC

EBM

# LITTON ALL-INERTIAL AUTOMATIC NAVIGATOR INSTALLED IN AN OPERATIONAL FIGHTER



NEW PROOF OF LITTON'S CONTINUING CONTRIBUTIONS TO THE DEVELOPMENT OF INERTIAL NAVIGATION IS FURNISHED BY THE LN-3-2B AUTOMATIC NAVIGATOR THAT IS NOW BEING INSTALLED IN CANADA'S CF-104 FIGHTER.

Three - hundred - and - sixty - degree freedom of aircraft maneuver on every axis is made possible by fourgimbal isolation of the Litton stable platform that keeps the system's accelerometers aligned in inertial space. Voltage signals from the accelerometers are transmitted to a computer where they are integrated to compute vehicle position components.

In addition, an adapter unit provides 27 outputs of pitch, roll and heading angles and ground speed to other equipment in the aircraft such as bombing computer and autopilot.

In flight, tight servo loops hold all sensitive elements of the stable platform at null regardless of acceleration. Any relative motion between the gyro case, which is fixed to the platform, and the floated gyro rotor, which is fixed in space, is sensed and corrected to keep the platform including accelerometers oriented to vertical and north. Any acceleration along an axis produces an accelerometer torquer current which is proportional to the applied acceleration. This torquer current holds the accelerometer at null, and the same signal is transmitted to the navigation computer.

Litton Systems (Canada) Ltd. is playing an increasingly vital role in Canada's CF-104 program. At its Rexdale facility the company is undertaking:

- The manufacture of electronic sub-systems for the LN-3.
- The final test and calibration of the complete LN-3 system.
- The design and manufacture of ground support and other special purpose electronic test equipment.
- The training of R.C.A.F. and industry personnel.
- After-sales service including provision of spares and field representation.
- Maintenance, repair and overhaul.



EXAMINING LN-3 STABLE PLATFORM UNDER TEST AT LITTON'S WOODLAND HILLS, Callf. Facility are L-r: Vic Symonds, Litton-Gamada: P. Luth, Litton-Galif; D. Belyea, DDP.

These programs are being carried forward by engineers and technicians specializing in inertial navigation and related techniques.

If you have experience in fire control, analog, servo or gyro systems this may be your opportunity to gain further knowledge in this continuously expanding field in Canada with one of the world's leaders in inertial navigation systems. Opportunities also exist for field service representatives. To apply, write to Personnel Manager, Litton Systems (Canada) Limited, 123 Rexdale Blvd., Rexdale, Ontario.





# MARCONI TUBES OFFER EXTRAS THAT COUNT

Extras above and beyond the call of business — personal, helpful service . . . a sincere interest in your problems . . . speedy delivery when you're in a jam. These are the extra benefits you get when you specify Marconi Radiotrons. As well, you get the famous Marconi quality — rigid manufacturing standards . . . finest components . . . expert craftsmanship . . . careful testing. When next you order, remember the extras that count. Insist on Marconi Tubes.

### ELECTRONIC TUBE AND COMPONENT DIVISION

# CANADIAN **Marconi** COMPANY 1830 BAYVIEW AVENUE, TORONTO 17, ONTARIO


For complete details check No. 15 on handy card, page 91 ELECTRONICS AND COMMUNICATIONS. September, 1961

World Radio History

# TO PLUMB NEW DEPTHS

**IN SOUND,** Northern Electric Research and Development Laboratories built a floating anechoic chamber. Although the appearance of this room is weird, its purpose is perfection; for here, there are no echoes, reflections or vibrations to distort the accuracy measurements of sound waves. Wedges of Fiberglas, five feet long, project towards the middle of the room from all six surfaces, so that the equipment under test is completely surrounded by a mass of sound absorbent material. This anechoic chamber is being used to test microphones, speakers, telephone transmitters and receivers, intercom systems and other communications equipment. The chamber is an important new asset, but it represents just a fraction of the total facilities and personnel dedicated to the quest for progress in communications at the Research and Development Laboratories of Northern Electric Company Limited.

# **RESEARCH AND DEVELOPMENT LABORATORIES**





SERVES YOU BEST



Arthur E. Maine, P.Eng., editor R. C. Poulter, P.Eng., associate editor Ron Wood, assistant editor William Bowers, art editor Jerry Davey, photo editor

H. E. Dallyn, manager Derek Reynolds, advertising manager Nevill A. Campling, production manager Diana King, asst. production manager Brian Mottershead, circulation department

L. R. Kingsland, president K. E. Gould, executive vice-president Paul A. Irwin, secretary-treasurer

Published by AGE PUBLICATIONS LIMITED 450 Alliance Avenue, Toronto 9, Ontario Telephone RO. 2-7225

Publishers of Beverage Alcohol Reporter Restaurants and Institutions Automatic Heating/Plumbing/Air Conditioning Food Service Equipment Supplier Canadlan Gas Journal

MONTREAL J. R. "Tom" Graham Suite 616-1, 1500 Stanley St. Montreal 25, Que. Telephone VI 4-6782

WEST COAST Dillenbeck-Galavan, Inc. 266 South Alexandria Avenue, Los Angeles 4, California

U.K. and EUROPEAN REPRESENTATIVE Norman F. Keenan Regency House, 1 Warwick Street, London, W.1, England

Indexed in the Canadian Business and Technical Index of the Toronto Public Library.

Subscription Rates: Canada, British Possessions and United States: 1 year — \$5.00; 2 years — \$9.00; 3 years — \$12.00. Foreign: 1 year — \$10.00.

Member Canadian Circulations Audit Board

Authorized as second class mail by Post Office Dept., Ottawa



PRINTED IN CANADA

# electronics . and communications

Canada's pioneer journal in the field of electronics and communications engineering

# contents SEPTEMBER, 1961 Vol. 9 No. 9

- **39** High "g" telemetry a new tool for research by M. Letarte and L. E. Moir
- 43 The BMEWS heavy surveillance radar
- 46 Value engineering
- 47 1961 IRE Canadian Electronics Conference Guide List of exhibitors "From the IRE executives" Summaries of technical papers "In retrospect" by Major C. L. Richardson Feature Products Booths and attending personnel IRE Conference news Product locator

# departments


- 11 CRTPB newsletter
- 14 The industry's business
- 19 Engineer's file folder
- 24 EIA news
- 26 Industry personnel
- 84 Defense industry barømeter
- **84** Letters to the editor
- 87 The international scene
- 89 Briefing the industry
- **91** Technical literature briefs
- **98** Forthcoming meetings
- 99 Close-up
- 108 Editorial

### COVER STORY

This pattern of precision gears forms part of the mechanical tuning drive of the AN/ARC-552 UHF airborne transceiver. It is manufactured by Collins Radio Co. of Canada Ltd. for use by the RCAF, NATO and other air forces. The drive permits the automatic tuning of any one of 3,500 communication channels.

# HAMMOND Epoxy - Protected Transformers

- 1. Epoxy Filled, Metal Cased, Hermetically Sealed Power Transformer. Primary 115 v, 50-60 cycles. Secondary 1 6.5 v., 0.45 amp. Secondary 2 6.5 v., 9.5 amp.
- Epoxy Encapsulated, High Voltage Filament Transformer. Primary 117 v., 50-63 c.p.s. Secondary 36 v., 0.5 amp. (18,000 volts R.M.S. Test).
- 3. Encapsulated 3 Phase 400 c.p.s. 675 va., 6 Phase Rectifier Transformer.
- 4. Cast Epoxy Toroid Transformer for transistorized power supply.
- 5. Epoxy Encapsulated, Low Capacity High Voltage Pulse Transformer. Primary 10 ohms, 20... Sec., 10 kv. peak working. Secondary 75 ohms.
- 6. Epoxy Encapsulated Isolating Transformer. Primary 115 v., 380 to 420 cycles. Secondary 115 v., 0.15 amp.
- 7. Cast Epoxy Sub-miniature Transformer. Primary 20,000 ohms. Secondary 5,000 ohms.



# High Performance Lightweight Transformers FOR MILITARY AND OTHER EXACTING REQUIREMENTS!

Hammond Cast, Potted and Epoxy Encapsulated Transformers utilize a Hammond developed, modified epoxy resin with "vacuum cycle" application. In impregnating the transformer original insulation is improved and efficiency increased.

Hammond Epoxy-Protected Transformers have exceptional resistance to moisture, contaminants, temperature variation and physical shock. They should be considered wherever lightweight and high performance are essential, and as a possible alternative to hermetically sealed construction.



Canada's leading jobbers stock Hammond Transformers.

HAMMOND MANUFACTURING COMPANY LIMITED • GUELPH, ONTARIO, CANADA For complete details check No. 31 on handy card, page 91

**World Radio History** 

ACTUAL SIZE

NE

FRC

**PRODUCT** Advances

Transitron

# TMD-914 and TMD-916 DIFFUSED SILICON MICRODIODES MICRO-EQUIVALENTS of the 1N914 and 1N916

Duplicating the specifications of the popular 1N914 and 1N916, these microminiature very fast switching silicon diodes offer low capacitance and are designed for use in extremely high speed transistorized computer circuitry. Their durable construction in an allglass package features TRUE hermetic sealing and a unit capable of providing long-term reliability under extreme environmental conditions.

Recovery time: 0.004 micro-second.

SPECIFICATI	ONS	AT	25°C
-------------	-----	----	------

	TMD-914	TMD-916
Maximum Forward Voltage at 10mA	1 Volt	1 Volt
Maximum Inverse Current at 20V	.025 µ A	.025µA
Minimum Inverse Voltage at 100µA	100 Volts	100 Volts
Maximum Capacitance at 0 Volts	4 μμF	2 µµF
a further information write for Bullati	DD 710	

For further information, write for Bulletin PB-71C.

# 6.3 VOLT CERTIFIED SILICON VOLTAGE REFERENCES

Now, for the first time in the industry, silicon voltage references that have exhibited voltage stabilities as low as  $\pm.002\%$  for 1000 hours are being CERTIFIED and offered by Transitron. These significant features are associated with each unit:

 Actual readings recorded periodically over 1000 hours included with each certification document.

 Serialization of units for convenient reference to their production and life test histories at Transitron.

Manufacturers of missiles and precision instruments who require a stable voltage reference of small size and weight may look to Transitron for these references which are certified at point of purchase.

Туре	Certified* Voltage Stability (%)	Voltage Range at I <sub>z</sub> == 7.5mA at 25°C (Volts) Min. Max.		Temperature Stability Maximum Voltage Change (+25°C to +100°C) at I z= 7.5mA (Volts)	Maximum Dynamic Resistance at I <sub>Z</sub> = 7.5mA at 25°C (Dhms)
1N3501	± 0.01	6.2	6.5	±0.006	12
1N3502	+ 0.01	6.2	6.5	± 0.003	12
1N3503	± 0.005	6.2	6.5	± 0.006	12
1N3504	± 0.002	6.2	6.5	± 0.006	12

ACTUAL SIZE

\*Voltage References certified for voltage stability observed during 1000 hours operation.

For further information, write for Bulletin TE-1352F-1.

# SEE US AT CANADIAN IRE - BOOTH 134

Transitron LECTRONIC CORP. OF CANADA, LTD. 1229 The Queensway, Toronto 18, Ont. • CLifford 9-5461

SALES OFFICES IN PRINCIPAL CITIES THROUGHOUT THE U.S.A. AND EUROPE • CABLE ADDRESS: TRELCO For quantities 1-999 call your nearest Transitron Industrial Distributor.





MODEL SMG-57 Sweep Marker Generator Continuous coverage from 3 to 260 MC. Complete with 4.5 MC crystal. Calibrated to 1% accuracy. Vernier dials. Wired \$139.95



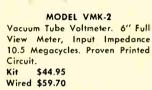
MODEL OSK-1 5" Oscilloscope Kit. 5" C.R.T., Push-Pull Horizontal and Vertical Amplifiers. Kit \$59.95 Wired \$99.50

MODEL 12-22 Dynamic Mutual Conductance Tube Tester. Versatile Portable; Tests both European and American Tubes for Shorts, Leakage and Quality. Self-Clean-

ing Lever Switches. Kit \$149.50 Wired \$199.50



MODEL MK-3 Multi-Range Multimeter. 20,000 Ohms/Volt, Molded Case, Unbreakable Meter Front. Wired \$39.95





 MODEL
 9-99

 Tube
 Tester

 Kit
 \$69.95

 Wired
 \$99.95



MODEL CRT-38 Picture Tube Tester & Rejuvenator Wired \$44.95



MODEL TM-7 Pocket Multimeter Wired \$29.95



MODEL 1001 Multi-Range VOM Kit \$39.50 Wired \$49.95



MODEL VMK-1 Vacuum Tube Voltmeter Kit \$39.20 Wired \$53.95



MODEL MK-2 VOM Pocket Meter Wired \$14.95



MODEL MT-6D Pocket Meter Wired \$24.95



MODEL MK-1 Multi-Range Multimeter Kit \$39.50 Wired \$47.50



MODEL PD-3 Pocket Meter Wired \$13.95



MODEL RFG-3 Signal Generator Kit \$29.95 Wired \$39.95



MODEL SWG-58 Sweep Generator Wired \$97.95 MODEL MHG-48 Marker Generator Wired \$87.95

Ajax, Ont.

Business Address

Town or City \_\_\_\_

Name\_



Stark Electronic Sales Company

Please send me illustrated catalogues.

MODEL RFG-2 Signal Generator Kît \$54.95 Wired \$67.85 MODEL LSG-10 Signal Generator Wired \$39.95

Prov.\_

	-		-
	1	7	<b>R</b>
	12	č.	
	-		
-	12.00	***	-

MODEL BJ-1 Condenser Analyzer Wired \$34.95



MODEL TR-60 Transistor Checker Wired \$34.95




MODEL 5A2M AC-DC Radio \$23.90 with Cabinet MODEL 5A-3 AC Radio Kit Kit \$26.75



MODEL KE-S Audio Level Indicator Wired \$6.95 MODEL KED Stereo Level Indicator Wired \$12.95





Class V-up to 100 operations per second.

# where extra high speed and long life are both important

# Helpful selection data Class V Series

LIFE EXPECTANCY More than 1 billion operations, without change, maintenance or adjustment

> OPERATING SPEED Up to 100 operations per second

> > OPERATE TIME Approx, 3 milliseconds

CONTACT LOAD RATING Will switch 250 volt-ampere loads with max. of 5 amps, 500 volts

TEMPERATURE RANGE Minimum — 30°C (freezing point of mercury). Maximum 107°C internal (melting point of poffing material).

VIBRATION 10 G, 10-500 c.p.s. (no mechanical damage). The new Class V Relay by Automatic Electric, is designed to meet the exacting requirements of data processing equipment, automatic control devices, and high-speed keying circuits. A mercury-wetted-contact relay, it can make 100 transfers a second, with an operate time of 3 milliseconds and no trace of contact bounce. Effective life is more than 1 billion operations.

Because of its unique construction, the new Class V requires no maintenance whatsoever. Contact and armature assemblies are hermetically sealed in a glass capsule with a high pressure hydrogen atmosphere, and mercury wetting renews the contacts continuously, eliminating both wear and welding problems. The relay is wax-potted and enclosed in a rugged steel cover. With its standard octal plug it can be installed in seconds.

If you would like further details, call or write Automatic Electric Sales (Canada) Limited, 185 Bartley Drive, Toronto, Ontario. Branches across Canada.

AUTOMATIC ELECTRIC Subsidiary of GENERAL TELEPHONE & ELECTRONICS

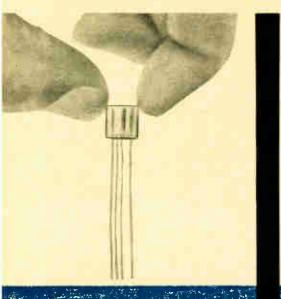


AN ORGANIZATION SERVING CANADIAN INDUSTRIES WITH COMMUNICATION AND CONTROL SYSTEMS

VISIT US AT BOOTH 563 AT THE IRE SHOW. For complete details check No. 9 on handy card, page 91

ELECTRONICS AND COMMUNICATIONS. September, 1961

# PHILIPS ALLOY DIFFUSED TRANSISTORS -



# 300

# THE PHILIPS ALLOY DIFFUSED TECHNIQUE:

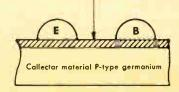
The Alloy Diffused Transistor is built up on a wafer of P-type germanium. To decrease the resistance between the emitter and base pellets and therefore the base resistance, a pre-diffusion process is used which gives a controlled depth of N-type material on the surface of the wafer. Two metal pellets, B for the base, and E for the emitter are placed together on one side of the wafer, Pellet B contains only N-type impurities, while pellet E contains both N and P types.

When this assembly is heated to an appropriate temperature in a gaseous atmosphere, germanium dissolves into the metal pellets until saturation is reached. The impurities in pellets B and E diffuse into the germanium wafer beyond the depth of the pre-diffused layer.

The P-type impurities in pellet E diffuse very slowly and penetrate only a negligible distance into the wafer. The N-type impurities in both pellets B and E have a high rate of diffusion and penetrate further into the wafer to form an N-type layer.

> Basic campanents of Allay Diffused transistar before heating N-type prediffused layer

Pellet with N and P-type impurities to farm emitter and base Pellet with N-type impurities to farm ahmic cantact with N-layer base



In the two years since their introduction into Canada by Philips alloy diffused transistors have earned broad and enthusiastic acceptance by Canadian equipment manufacturers. Through strict control of important device parameters, the alloy diffusion process produces the advantages of high input impedance, high output impedance, very low feedback capacitance and low

preferred quality range

for 100 kcs. to 250 Mcs. at mass production prices!

noise, resulting in high overall gain without neutralizing, and narrow spread in transistor performance.

### NOW PHILIPS OFFERS A PREFERRED RANGE OF ALLOY DIFFUSED TRANSISTORS FOR ALL APPLICATIONS FROM 100 kcs. TO 250 Mcs.!

These	e were	e the fore	runners:				
Туре	Vce.	Ic	Dissipation	IcBo	Noise Factor	Power Gain	Application
AF114	20 V	10mA	80m W	1.2µA	8db at 100Mc	14db at 100Mc	R.F.Amplifier for use at 100Mc.
AF115	20V	10mA	80m W	1.2µA	3db at 10Mc	*conversion gain 23db* at 20Mc	R.F.Amplifier up to 27Mc and converter up to 100Mc.
AF116	20 V	10mA	80 m W	1.2µA	3db at 10.7 Mc	25db at 10.7 <mark>Mc</mark>	R.F.Amplifier up to 16Mc and 10.7Mc I.F.Amplifier
AF117	20V	10m A	80mW	1.2µA	1.5db at 1Mc	42db at .45Mc	R.F. and I.F. Amplifierand converter in Broadcast
These	e new	transisto	rs are now a	vailable	:		receivers.
AF102	25V	10m A	80mW	2µA	6db at 200Mc	13db at 200Mc	R.F.Amplifier for use up to 260Mc.
AF118	50V	30mA	(with cooling fin) 250mW	5µA	f <sub>1</sub> = 175Mc	Coe 13µµF.	Medium power Video Amplifier.
AFZ11	12V	10mA	80m W	4µA	6db Maximum at 100Mc	10db at 100Mc	Low noise R.F.Amplifier for 100Mc.

### These alloy diffused types for special professional applications are now becoming available:

- ASZ21 Ultra high speed switching transistor. Average total switching time 0.13 u Sec.
- ASZ23 Specially manufactured avalance transistor for very high speed pulse work. Typical autput pulse of 1 m u sec.
- ATZ10 P-N-P-N Switch. Suitable for ring counters up to 30kc or as a speech contact in telephone exchanges.
- AUY10 High frequency, high power alloy diffused transistor. V<sub>cB</sub> 75, lc 750 mA and minimum cut-off frequency 60Mc. For use as R.F. power amplifier or as a high speed core driver.

For more detailed information and application data, write



For complete details check No. 52 on handy card, page 91

World Radio History



### **Committee Activities**

The Broadcast Committee met in July to consider drafts of three specifications, RSS-150, RSS-151 and RSS-156. In dealing with RSS-150, "Auxiliary equipment for use with AM Broadcast Transmitters in the 535-1605 Kc/s band", the Committee indicated that the Planning Board's interest in this specification is probably limited to frequency monitors, modulation monitors, phase monitors and remote metering devices. The most significant aspect of the work of this Committee was the expeditious handling of the standards which resulted in the early authorization of stereophonic broadcasting in Canada. (See announcement in "Briefing the Industry")

Meeting in Montreal in July the Maritime Committee considered and completed a lengthy agenda including a number of recommended changes to RSS-160 and RSS-117. Consideration of RSS-104 is held over for a meeting scheduled in early September.

The Special Committee on General Services Band Radio met in Toronto on August 9, to complete its final recommendations on RSS-136. Meeting the following day, the Executive Committee considered the final recommendations and suggested two minor changes. If the Committee agrees to the changes, the recommendations could be in the hands of the Official Board for voting before the end of August. This would enable the recommendations to be in the hands of the Department of Transport before the end of September.

### New Drafts Issued

RSS-139 sets forth the minimum standards required for type approval of Land and Mobile Stations FM or PM Radiotelephone Transmitters and Receivers operating in the 30-50 megacycles band with 20 kilocycles channel separation. The draft specification has been referred to the Land Fixed and Mobile Committee for consideration.

The Department of Transport has requested comments from the Planning Board regarding Radio Standards Procedure 104. This is the procedure for Having Type-Approval Tests of radio equipment performed at the Radio Regulations Engineering Laboratory, in Ottawa. The format has been revised to conform with other departmental Procedures and Specifications. Sponsor organizations and Committee Chairmen have been invited to submit comments or suggestions to the Planning Board for transmittal to the Department by early September.

### **Representatives Named by NCATA**

E. R. Jarmain, London TV Cable Service Limited, has been named by the National Community Antenna Television Association as main representative to the Canadian Radio Technical Planning Board with H. R. Young, Peterborough Television Transmission Company Limited as alternate. Mr. Jarmain's address is 13 King Street, London, Ontario. Mr. Young's address is 636 Bolivar Street, Peterborough, Ontario.

# Douglas Randall Ltd. offers prizes at IRE

Visitors to Douglas Randall's Booths (Nos. 442, 444 & 446) can win a Polaroid - Land camera by submitting ideas for digital logic using standard modules. Best two schemes will win prize awards for their authors.





**PARDON US FOR NAME-DROPPING** But the reasons why so many major names have chosen to associate with us are likely to be the same reasons you should also. After all, we are the leading electronic supply house in Canada—we do offer instock, in quantity merchandise at guaranteed factory prices—we do make quite a

H



point of quick service. If those aren't

enough reasons, we can give you more.

Try us anytime.




radio company limited

# Industrial Sales Division

555 Wilson Ave., Toronto ME 5-6181 Direct Order RU 9-4353 Telex subscribers call 02-2647

For complete details check No. 3

# See **IBM.** 1620 Desk Size Engineering Computer in operation at the IRE Conference



# An outstanding low-cost engineering and scientific computer with small system convenience—large system features

This solid state computer was designed for scientific research, engineering and management science computations. Complex computations can be performed on a continuous or production basis.

The IBM 1620 is powerful and fast (solves a set of ten simultaneous equations in 20 seconds). It is easy to use and does not require air conditioning, so installation and operating costs are kept at a minimum.

A wide variety of programs is available, including both FORTRAN, designed especially for engineering and research calculations, and GOTRAN, the more simplified computer language. Demonstrations at the IRE Conference will include applications for many phases of industry and science.

> Delegates are invited to visit the IBM Booths to see the 1620 in operation and to discuss the application of the IBM 1620 to their own engineering problems.

INTERNATIONAL BUSINESS MACHINES COMPANY LIMITED Don Mills (Toronto), Ontario Branches in principal cities



\*Trade Mark

For complete details check No. 38 on handy card, page 91

World Radio History



Collins 32MS-1A Single Sideband Transceiver delivers mobile communication dependability you can count on. This versatile unit is at home on land in jeep, truck, car and as a fixed station at your headquarters . . . or in marine or aircraft installations. By adopting the 32MS-1A as basic equipment for your network, you eliminate the need to stock more than one set of spare parts. Maintenance and training problems are reduced, too. The 32MS-1A system provides your operator with a choice of either SSB or compatible AM operation on any of the four preset frequencies in the 1.6-15.0 mc range. And . . . all functions, including channel selection, are controlled by pushbuttons for ease of operation even by your unskilled personnel. A power output of 100 watts PEP (50 watts AM) can be obtained from plug-in power supplies of either 12 v dc, 28 v dc or 115-230 v ac, 50-400 cps single phase power sources.

COLLINS

■ Get complete details about the 32MS-1A from your authorized Collins dealer, or write Collins Radio Company of Canada, Ltd., 11 Bermondsey Road, Toronto 16, Ontario.

FISSECCE





# the industry's business

Prime Minister opens Alaska Hwy. communications system



Attending the recent opening of the new microwave communications system along the Alaska Highway were from the left: J. D. Houlding. President. RCA Victor Company Ltd., Prime Minister Diefenbaker, Erik Nielsen. M.P. Yukon Territory, and J. R. White, General Manager, Canadian National Telecommunications.

The world's most advanced microwave communications system was officially placed into operation in Western Canada July 22, by the Right Honorable John Diefenbaker, Prime Minister of Canada.

Built by RCA Victor Company, Ltd. under prime contract to Canadian National Railways, the \$25 million system provides greatly improved telephone and telegraph facilities along the Alaska Highway stretching 1,300 miles from Grand Prairie in northwestern Alberta to Mount Dave on the Yukon-Alaska border.

This communications triumph initially will be able to provide up to 600 telephone voice channels — their performance substantially exceeding the recognized standards for such communications systems according to John D. Houlding, president of RCA Victor Company, Ltd.

With relatively minor changes additional microwave channels can be added to the system, as each one is capable of carrying 600 voice channels or, alternatively, television programs, Mr. Houlding noted.

Mr. Houlding paid tribute to the Canadian engineers of Canadian National and RCA Victor for having completed the project within the unprecedented period of 21 months under conditions that would have required three to four years normally. The RCA Victor MM-600 equipment used in this microwave system is the result of many years of research and development in the field of radio relay equipment and systems in Montreal.

The new system basically consists of 42 microwave stations, located at approximately 30 mile intervals adjacent to, or within distances of up to 15 miles from the Alaska Highway.

These stations consist of building, towers, power plants, access roads, aerial-tramways, and all electronic equipment, and are designed for completely automatic, unattended operation.

A special feature of this new facility is an unattended supervisory maintenance communications system. Every station in each of the five major sections of the system is interconnected by a party line voice channel.



Map showing route of new telegraph and telephone facilities along the 1,300-mile Alaska Highway.

# Pat on the back for Litton (Canada)

D. A. Golden, deputy minister of Defense Production and Air Vice Marshall A. C. Annis, Air Officer Commanding. AMCHQ, visited the Rexdale plant of Litton Systems (Canada) Limited. They complimented the management and staff for their accomplishment in "ahead of schedule" deliveries of two Canadian LN-3 Inertial Navigation Systems for the RCAF's CF-104 supersonic fighter.

Here seen greeting the visiting dignitaries is J. M. Bridgman, vice-president and general manager of Litton Systems (Canada) Limited. From left to right, Mr. Bridgman, Air Vice Marshal Annis, Dr. W. Jacobi, vice-president of Litton Systems Inc., and Mr. Golden.

Continued on page 24



World Radio History



ACTUAL SIZE

# ... even the water's WETTER!

GENERAL INSTRUMENT knows that semiconductor reliability largely depends upon the standards of purity that are maintained during manufacture. Super clean environment is an essential; but even the water used in chemical processing of components and junctions before they are hermetically sealed is rendered so pure at GENERAL INSTRUMENT that there is literally nothing left but concentrated "wetness"! For the "purist" this means a resistivity of fifteen megohm-centimeters, or an impurity level of two parts per hundred million! During rinsing cycles, for example, every component is so cleansed —every microscopic crevice so sterilized—that the finished product is cleaner than a surgeon's scalpel. Why such perfection?...because these techniques assure GENERAL INSTRUMENT customers the use of the most uniform, reliable semiconductors available today.



GENERAL INSTRUMENT SEMICONDUCTOR DIVISION OF GENERAL INSTRUMENT F. W. SICKLES OF CANADA LIMITED 151 Weber Street South, Waterloo, Ontarlo

GERMANIUM — SILICON — SELENIUM TRANSISTORS • DIODES • RECTIFIERS "ZENERS" • THERMOELECTRICS SEMICONDUCTOR CIRCUIT MODULES

Visit us at the IRE Canadian Electronics Conference — Booth 459 For complete details check No. 29 on handy card, page 91 ELECTRONICS AND COMMUNICATIONS, September, 1961




# ACTIVATED ROSIN CORED SOLDER

Enthoven Superspeed solder is designed especially for speedy and easy soldering. The truly remarkable core cross-section is coupled with highest quality metals (no adulterant additives.)

NEW ... A revolutionary cored solder for ALUMINUM. Completely effective with an ordinary hand-soldering iron.

OTHER ENTHOVEN PRODUCTS: Solid solders, standard and special pre-forms, washers, rings and pellets. Fluxes of all kinds.

# ADD QUALITY AT LOW COST TO YOUR TV AND HI-FI PRODUCTION LINE



R. & A. Loudspeakers are manufactured by a precision technique which ensures a high standard of reliability in the finished speaker. • "Buzzes" and "rattles" are weeded out • External magnetic field is eliminated • Ensures accuracy of alignment • Dust proof • Thirteen models — a range for every requirement.

99% OF R. & A. LOUDSPEAKERS GO INTO COMMER-CIALLY BUILT RADIO AND TELEVISION SETS.

> Used by Canada's Leading Original Equipment Manufacturer



# the versatile

- in - state - the second

# SOLDERING IRON

# the most revolutionary soldering iron ever invented

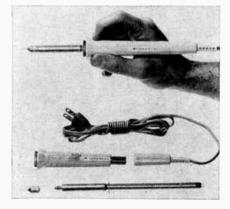
Only Ungar Electric Tools could have produced this revolutionary new soldering iron! More than a decade ago, Ungar research developed the first low wattage, high temperature pencil type iron giving industry lower operating cost! This same forward thinking then pioneered interchangeability of components for maximum operational economy.

In the slim, functionally-designed PERMA COOL IMPERIAL handle, Ungar introduces a completely new heat sink principle. A double cushion of air, combined with five heat transition surfaces, evenly dissipates heat, keeping the handle cool and comfortable at body temperature all day long.

• Interchangeable Cord Sets

IMPERIA

- Long-life Heat Cartridges
- 42 Interchangeable Tips





For complete details check No. 26 on handy card, page 91

# → Booth 350



# Exclusive Canadian Representatives for

- COMPUTER MEASUREMENTS CO. Electronic counters and accessories
- ELECTRO PRODUCTS LABORATORIES, INC. Magnetic pick-ups and proximity switch controls
- ERIK A. LINDGREN & ASSOCIATES R.F. screen rooms
- P. R. D. ELECTRONICS INC. Microwave test equipment
- VIDAR CORPORATION Analogue to frequency and frequency to analogue converters
- WELDMATIC, DIV/UNITEK Impulse welding equipment
- GREIBACH INSTRUMENTS CORPORATION Precision meters for extreme accuracy
- HEWLETT-PACKARD COMPANY Comprehensive line of electronic test equipment DC through microwave
- KINTEL, DIVISION OF COHU ELECTRONICS, INC. Wide range of DC instrumentation and closed circuit television
- MANSON LABORATORIES INC. Frequency standards and specialized communications equipment
- SIERRA ELECTRONICS CORPORATION Transmission line test equipment. RF power measurement equipment
- SKYDYNE, INC. Test equipment transit cases and mobiles
- H. H. SCOTT INC., INSTRUMENT DIVISION Sound measuring and analyzing instruments audio frequency laboratory instruments
- TEL-INSTRUMENT ELECTRONICS CORP. Voltage regulators and vibration calibrators TV test equipment, AC power supplies

EXTENSIVE STOCK FOR IMMEDIATE DELIVERY - FACTORY WARRANTY SERVICE

# ATLAS INSTRUMENT CORPORATION LIMITED

SALES OFFICES IN OTTAWA, MONTREAL, VANCOUVER 50 WINGOLD AVE., TORONTO 19, ONTARIO

For complete details check No. 8 on handy card, page 91



# THE FINEST INSTRUMENT FOR ALL-PURPOSE TESTING ...

# WESTON Model 901 Group Now better than ever

Weston's matched line of Model 901 portables are well known for sustained accuracy and dependability under general test conditions. This modern group of AC and DC multi-range instruments consists of ammeters, voltmeters and wattmeters covering a wide range of measurement.

**Designed for critical use,** the Model 901 DC series is now accurate to 0.25%. Hand-calibrated mirror scales are combined with knife edge pointers to eliminate parallax errors. Widely-spaced markings on 5.5-inch long scales facilitate readability. The Model 904 AC series is now stocked in multi-range, frequency-compensated versions only.

**Excellent for field use,** these portables are housed in rugged plastic.

Other features include wide, shadow-reducing windows which are specially treated against electrostatic effects, and self-shielded mechanisms that offer positive protection against external magnetic influences.

For your information, call or write Daystrom Limited,

1480 Dundas Hwy. East, Cooksville, Ontario 5430 Ferrier Street, Montreal 9, Quebec

A subsidiary of Daystrom Inc., or any office of Northern Electric Co. Ltd.

Wester Model fol Group contrast of Model for DC in humoria, Model Kit AG Increment, Model NG AC Restlan Types, and Model NS AC and DC Single Press Watmanias Protection teacher contring cause are available for pill models.



Daystrom-Weston Instruments are now MADE IN CANADA, to Canadian Standards.

WESTON INSTRUMENTS DIVISION

Reliability by Design World Leader in Measurement and Control

For complete details check No. 24 on handy card, page 91

ELECTRONICS AND COMMUNICATIONS, September, 1961

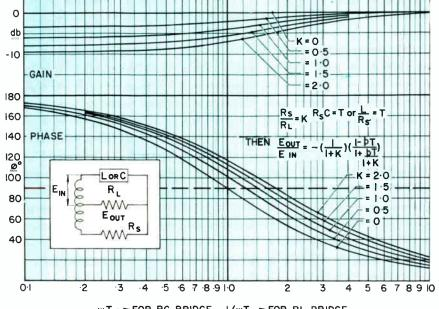
6108

# engineer's file page No. 1

# Fast design of linear phase-shifters

### by A. E. Maine

The Bridge Phase-Shifter shown in the inset of Figure 1 is frequently used in low power control circuits where it is inherently capable of producing a phase shift of a sinewave signal over a range of nearly 180°. The design of bridge phase shifters is a very simple matter if the load resistance can be regarded as being infinite as is often possible in the design vacuum tube circuits. In the case of transistor applications, this assumption can rarely be made and the presence of a finite load complicates the design process. For this reason the two charts given on this page have been drawn; their use enables most designs to be quickly worked out as suggested by the following example.



wT -- FOR RC BRIDGE , I/wT -- FOR RL BRIDGE

### ON FIG.

### TYPICAL PROBLEM

A three-phase Static Inverter requires a 90° signal to be developed from a 400 c/s single-phase supply at a level of 4 volts into 5009 using an RC bridge. Establish circuit values and the total VA required from the source.

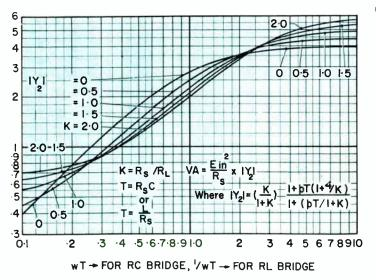


FIG. 2 PHASE SHIFTER IMPEDANCE FUNCTION

<b>3</b> . I.	PHASE	SHIFTER	TRANSFER	FUNCTIO

# Solution

(1) The ratio of output VA and total circuit VA varies with the phase angle  $(\Phi)$  and the value K. Suitable values lie in the range 0.5 to 1.0. A starting value of 0.5 is taken.

(2) From Figure 1. the value of  $\omega$  T, for K = 0.5 and  $\Phi = 90^\circ$  is given as 1.22, and the attenuation (from the upper part of the diagram) is 1.6 dB.

(3) Evaluating for T, T =  $1.22/2\pi f = 0.485 \text{ mS}$ .

(4)  $T = CR_s$ , therefore C = 1.94 uF, say, 2 uF nominal. (5) 1.6 dB corresponds to a ratio of 1.2, therefore  $E_{10}$ becomes  $4 \times 1.2 = 4.8$  VRMS.

(6) Total input  $VA = E_{1n^2}/R_s \times ||Y||$ . From Figure 2 and T = 1.22 and K = 0.5, ||Y|| = 2.85. Therefore  $VA_{in} = 262 \text{ mVA}.$ 

### Design summary $R_{I_{*}} \equiv$

$R_{\rm h} = 500\Omega$	$\mathbf{E}_{0} = 4  \mathbf{VRMS}$
$R_{\star} = 250\Omega$	$\mathbf{E}_{in}$ = 9.6 VRMS-CT.
C = 2 uF	$VA_{tn} = 262 \text{ mVA}$
$\Phi$ = 90°	$VA_{out} = 32 mVA$

The main use of the design charts is that they enable many designs to be roughed out in order that some aspect, for example, a preferred component value, may be incorporated and an optimum result obtained. The procedure for LR phase shifters is much the same as for CR types but care should be taken to use the chart abscissae for the reciprocal of  $\omega$  T. Also to be noted is that significant errors can occur if the Q of the inductor is low, say, below 10. In these circumstances a more detailed network analysis should be made.

For a re-print of this page, circle (1) on the Reader Service Card or write to The Editor, Electronics & Communications, 450 Alliance Ave., Toronto 9, Ontario

# Index

# FILE NO. TITLE 1 Fast design of linear phase - shifters 2 2 5 7 8 9 10 11 12 13 14 15 16 17 18 19 20 21 22 23 24

### a new department . . . . . . .

.... if you have developed a good design method, compiled some useful design charts, tables or other material, it's probably the very thing for the engineer's file page send it your contribution will be valuable along to engineers across the nation . . .

.... this handy folder will store your tear - out file pages from the index, filled in each month future issues provides a fast locator for your design data . . .

20

# communication electroni



an age publication

# See *Gertsch* for any problem in precision AC or DC Voltage dividers

complete Gertsch line includes over 500 models featuring:

- up to 0.0001% accuracy and linearity
- high input impedance
- low effective series impedance
- very low phase shift

Gertsch produces many types designed for bridging, isolation, and calibration

applications. Many models are available,

varying in turns ratio, input impedance,

and other specifications.





# SHAFT-ORIVEN RATIOTRANS

-precision shaft-angle to AC voltage ratio transducers, with the ratio reading visible through a window in the case. Units are driven by  $\frac{1}{4}$  shafts, and supplied in either 100-turn or 1000-turn models.

You can set the ratios on these RatioTrans® by almost any method, from simple, manual in-line decade, to coaxial rotary set, proportional shaft position, or remote binary selection. MIL Spec. types available.

bertsc

GERTSCH PRODUCTS, INC.

Represented by:

# ALLAN CRAWFORD ASSOCIATES LTD.

4A Finch Ave. W., Willowdale, Ont. BA 5-7391



RT-10R

# **STANDARD RATIO TRANSFORMERS**

Sixteen models of these variable, tapped auto-transformers are stocked, differing in mechanical construction, type of switching, number of decades, degree of resolution, max. input voltage, etc. Models available, either case-or rack-mounted.



# **RATIO STANDARDS**

Combining precision RatioTrans with precise resistive dividers, these units offer the ultimate in accuracy (up to .0001%), for calibration and instrument standard labs. Available in 6 combinations of AC & DC sections.



- for automatic checkout equipment and other programmed devices. Gertsch units accept decimal, binary-coded decimal, or straight binary data arriving from punched tape or card readers. Units can be designed to customers applications.



# **COAXIAL SWITCH RATIOTRANS**

These small, lightweight instruments, accurate to 0.001%, are available in 2 typesone a  $2\frac{1}{2}$  diameter unit qualified to MIL Specs...the other a  $3\frac{1}{2}$  diameter unit, economically priced.

CRT models are available with up to 6-place resolution, and in a variety of decade arrangements. Gertsch also manufactures a complete line of coaxial-switched resistive dividers.

All types are built to typical Gertsch quality standards...many units available from stock. Requests for specials will be given prompt attention. For complete data, request Cat.  $\pm 6$ .

22

World Radio History

21

LENKURT ... recognized leader in telecommunication systems • carrier • microwave • data and telegraph • supervision and control • military electronics

# TYPE **81A** EXCHANGE TRUNK CARRIER

STITCHED WIRING COMPLETELY TRANSISTORIZED designed for SIMPLE MAINTENANCE RELIABILITY

The Lenkurt Type 81A Exchange Trunk Carrier has been designed for growth. It readily lends itself to changing conditions and increased capacity requirements with a minimum of trouble and expense. Easily replaced plug-in circuits and the recommended once a year routine adjustment attest to its simplicity of maintenance; whereas stitched wiring and complete transistorization ensure the maximum in reliability. For further information contact Lenkurt Electric Co. of Canada, Ltd., 7018 Lougheed Highway, North Burnaby, P.O., Vancouver, B.C., or any of the district offices in major cities across Canada.

# GROWTH

# LENKURT ELECTRIC



of the district offices in major cities across Canada. **GENERAL TELEPHONE & ELECTRONICS** "Be sure to visit us at our booth #559 at the I.R.E. Canadian Electronics Conference, October 2, 3 and 4." For complete details check No. 42 on handy card, page 91

SUBSIDIARY OF

ELECTRONICS AND COMMUNICATIONS, September, 1961 World Radio History



response; AF harmonic distortion; carrier frequency stability; normal load characteristics; input impedance; and methods of measurement. New EIA Membership Five new memberships in two Divisions are announced. Sperry-Gyroscope Company of Canada Ltd., Montreal; Standard Telephones & Cables Manufacturing Co. (Company) Ltd. also of Mantreals and Dur

Electronic

Tndustries

Association

of Canada

news

**Broadcast Transmitter Standard Approved** 

transmitters approved for installation in Canada.

Gyroscope Company of Canada Ltd., Montreal; Standard Telephones & Cables Manufacturing Co. (Canada) Ltd., also of Montreal; and Pye Canada Limited of Toronto have joined the Electronics Division. Components Division memberships are approved for Daystrom Limited of Cooksville, Ontario, and the Federal Wire and Cable Division, H. K. Porter Company (Canada) Ltd. of Guelph, Ontario.

by R. T. O'Brien

A new Canadian Standard has been approved by Electronics Division

Entitled, "CRS-19, EIA of Canada Standard for AM Broadcast Transmitters (540-1600 KC)" the Standard sets forth the recommended

Chairman W. S. Kendall and Director of Engineering R. A. Hackbusch. Originating in the Electronics Division's Broadcast Equipment Engineer-

ing Committee the document is intended for application to all broadcast

minimum performance requirements in the power source; the power output capability; modulation capability; carrier shift; audio frequency

Main representative to the Association for Sperry is R. H. Littlefield, Director of Contracts; Standard Telephones is represented by T. C. Lewis, Component Sales Manager; J. W. Paddon, acting General Manager, represents Pye Canada Limited; Federal Wire and Daystrom are represented by J. B. Clarke, General Sales Manager, and H. W. Cowan, Vice-President and General Manager, respectively.

## Committee Appointment for P. J. Heenan

Dave Knapp, Chairman of the Components Division, has announced the appointment of P. J. Heenan, Centralab Canada Limited, Ajax, as Chairman of Components Division Tariff Committee.

Mr. Heenan, a Director of EIA and very active in Components Division affairs, was Vice-Chairman of the Committee and succeeds former chairman J. R. Longstaffe, Renfrew Electric Company Ltd., Toronto, who has relinquished his duties as chairman of this important committee after many years of valuable service to the industry on tariff matters. Mr. Longstaffe will continue his tariff activities in EIA, however, as Chairman of the Resistors Group.

# the industry's business

Continued from page 14

# Interprovincial to distribute "Vibroground"

Exclusive Canadian distribution of the new Vibroground resistivity measuring instruments employed in the cathodic protection and corrosion field has been awarded to Interprovincial Corrosion Control Co., Ltd. of 1150 Plains Road East, Burlington, Ontario, by the manufacturers, Associated Research, Inc. of Chicago, U.S.A.

# Aerovox Canada first to give two-year warranty

A two-year warranty is now in effect on Aerovox capacitors and resistors sold through all industry markets. This is the first major change in product warranty made by a manufacturer of these components in recent years. A one-year warranty has been traditional in the electrical and electronic components industry.

Continued on page 94



For complete details check No. 36



# STACKPOLE matches every requirement

If you have a burning yearning for improved resistor dependability coupled with on-time deliveries, here's a hot tip:

In Performance Stackpole Coldite 70<sup>+</sup> fixed composition resistors go well beyond MIL-R-11 requirements—with added dividends in load life, moisture resistance and humidity characteristics. For extra reliability, their carbon resistance elements and outer insulating shells are cold-molded of similar materials. These are formed by a new process into a solid, homogeneous structure that remains free from catastrophic failure or erratic changes in resistance in severe environments.

In Production Stackpole Coldite 70+ Resistors re-

CANADIAN STACKPOLE LIMITED 550 Evans Avenue, Toronto 14, Ontario Telephone: CLifford 5-2373 main one of the easiest components to solder either by dip or iron. They're the only resistors having leads that are solder dipped—not once, but twice—in addition to the usual tin coating. That's why leads stay smooth and tarnish free even after months in storage.

In Appearance it's hard to match their smooth, glossy finish and uniform, easily-read color codes. And this attractive appearance lasts even after scrubbing with solvents.

Stackpole Coldite 70<sup>+</sup> Resistors are available in MIL-R-11 Type RC-20 (½-watt), Type RC-32 (1-watt), and Type RC-42 (2-watts)... in all standard resistance values, and at ordinary resistor prices.



CERAMAG® FERRITE CORES · VARIABLE COMPOSITION RESISTORS · SLIDE & SNAP SWITCHES · CERAMAGNET® CERAMIC MAGNETS · FIXED COMPOSITION CAPACITORS · BRUSHES FOR ALL ROTATING ELECTRICAL EQUIPMENT ELECTRICAL CONTACTS · GRAPHITE BEARINGS, SEAL RINGS, ANODES · HUNDREDS OF RELATED CARBON & GRAPHITE PRODUCTS.

# industry personnel





Norris

Davis

# Two new appointments at Welwyn Canada

Welwyn Canada Limited have announced the appointment of K. R. Davis, as a director of the company. Mr. Davis assumes responsibility for direction of sales activities for North America. He was formerly assistant director of sales for the Canadian market.

R. Wilton, vice-president and general manager, also announced the addition of C. A. Norris to the company's administrative staff. Mr. Norris is well-known to the Canadian electronics industry. He held the positions of chief engineer with I.R.C. Canada and later general manager of Copper Wire Products. This was followed by extensive experience with Remington-Rand in Canada, where he was engaged in activities associated with their Computer Division.

### **DOT** retirements

William Elliott Connelly, MBE, 67, superintendent of common carrier and landlines in the Transport Department's telecommunications branch retired on August 11.

A DOT employee with one of the longest records of service, Mr. Connelly has contributed to the forming of the Canadian Overseas Telecommunication Corporation and was active in the work of the International Telecommunications Union. Of major significance is his contribution to the planning for the round-the-world telephone cable system now being established by commonwealth countries.

Harold Edgar Walsh, MBE, 65, chief of the design and construction division in the Department of Transport's telecommunications branch retired on August 28.

In 1946 he was honored with an MBE in recognition for his direction of the establishment of aviation navigation radio aids during the war to serve the requirements of home defense and Commonwealth training. He was also awarded the Coronation Medal in 1953.

# New chief engineer for Essex Electronics

The appointment of J. E. Kalfus as chief engineer of Essex Electronics of Canada Ltd. was announced by Bernard M. Goldsmith, president of the parent company Nytronics, Inc., Berkeley Heights, New Jersey.

Mr. Kalfus has had extensive experience as an electronics development engineer with such organizations as Canadian G.E., Pye Canada Ltd., and Philips Canadian, and in addition he has been associated with the University of Toronto, as a lecturer.



Walker

Kalfus

# **U.K.** lecture tour for Dr. Walker of UBC

Dr. George Walker, research professor in the department of electrical engineering at the University of British Columbia, has been invited as a visiting professor to four British universities under a scheme sponsored by the British Council.

Dr. Walker will give lectures at the Universities of Oxford, Cambridge, London and Sheffield on research work in the field of microwave electronics which is being carried out at UBC by a group under the direction of Dr. Walker

# **Radionics name Zieba** as field sales engineer

Radionics Limited, Montreal 9, Que. announce the recent appointment of Edward S. Zieba as field sales engineer for the Toronto and Western Ontario area.

Mr. Zieba has established a new Toronto office. Mailing address is P.O. Box 9, Downsview, Ontario.

# Senior Department of **Transport** appointment

Cecil Mornington Brant, P. Eng., chief of technical and policy co-ordination in the Department of Transport's Telecommunications Branch, has been appointed deputy director, Air Services, Transport Minister Leon Balcer announced early this month. The appointment comes into effect September 5.

Mr. Brant succeeds Dr. Thomas G. How, as the third and last appointee in a six-year program under which senior officers in the department have received special training on a rotating basis.

# **Railway & Power Engineering** increase sales force

The following appointments and transfers in the Aviation Division of Railway & Power Engineering Corporation Limited, are announced by R. J. Conrath, division manger.

Harry A. Talbot has been transferred to Ottawa where he becomes the Ottawa District representative. He has been with the company for eight years has served as a technical sales representative in Toronto.

Raymond R. Finney recently joined the company and was appointed technical sales representative in the Montreal area.

Kenneth E. Norwood takes a position as technical sales representative in Toronto. He has been with the company for four years and was previously responsible for aviation activities in Vancouver. This position will be assumed by Gordon Marshall who has been district manager in that area for several years.





Talbot





Paddon

# Pye appoints Paddon

Pye Canada Limited has named John W. Paddon as general manager of the company. Mr. Paddon has been associated closely with Canadian electronics, both in government and industry, for the past 20 years. He is a senior member of the Institute of Radio Engineers.

# jenie at your command-

2

2060-5

# the CALL director

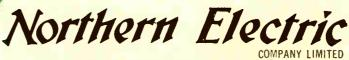


The 30-button CALL director helps secretaries handle more calls, streamlines office operation.

From Northern Electric comes a new-style genie . . . the CALL director telephone. It's the versatile virtuoso of modern business communications. To reach many interoffice extensions—just press a button. To hold a telephone conference—just press a button. To connect outside calls to others—just press a button. The CALL director is available with 12, 18 or 30 buttons and many features to save precious business time.

The CALL director telephone is another step forward in the seience of business communications by Northern Electric, who design and manufacture most of Canada's telephones and related equipment.

Northern's extensive experience in this field, along with their creative engineering and design personnel and modern manufacturing facilities are at your command. Branches are strategically located across Canada to serve you.



SERVES YOU BEST

ELECTRONICS AND COMMUNICATIONS. September, 1961

Snap-in removable crimp contacts FROM THE ORIGINATOR OF THE GOLDEN-D

Visit us at the I.R.E. Show Booth 452

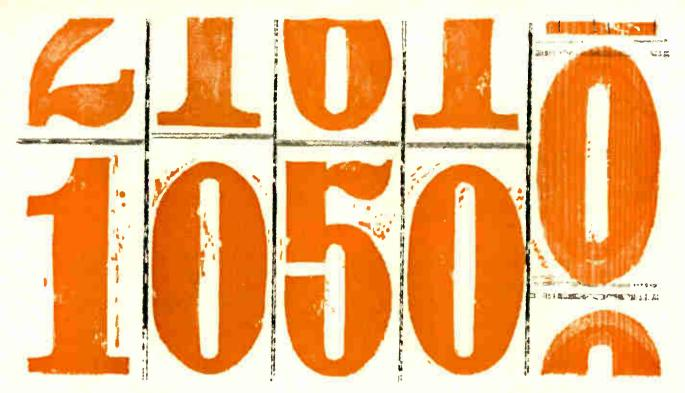
CANNON Golden-D Mark II Subminiature, the crimp snap-in version of the famous "D" line, is available for immediate delivery! MATES WITH ORIGINAL D MONOBLOC INSULATORS SNAP-IN REMOVABLE CRIMP CONTACTS DESIGNED TO MS 3190 CADMIUM PLATED, GOLD IRIDITE FINISH SHELLS FIVE SIZES WITH 9, 15, 25, 37, and 50 CONTACTS PROBE-PROOF CLOSED ENTRY SOCKET CONTACTS LOW ASSEMBLY COST FOR THE USER. Wherever maximum

reliability is needed in a subminiature multicontact plug for both military and industrial applications — specify the Golden-D Mark II...*it is engineered to deliver superior performance by the world's most experienced manufacturer of electrical connectors.* Write for D-8 Catalog.



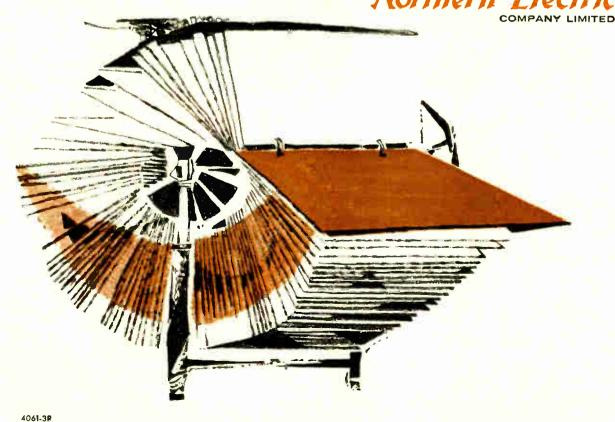
CANNON ELECTRIC CANADA LIMITED 130 Bartley Drive, Toronto 16, Ontario

For complete details check No. 18 on handy card, page 91

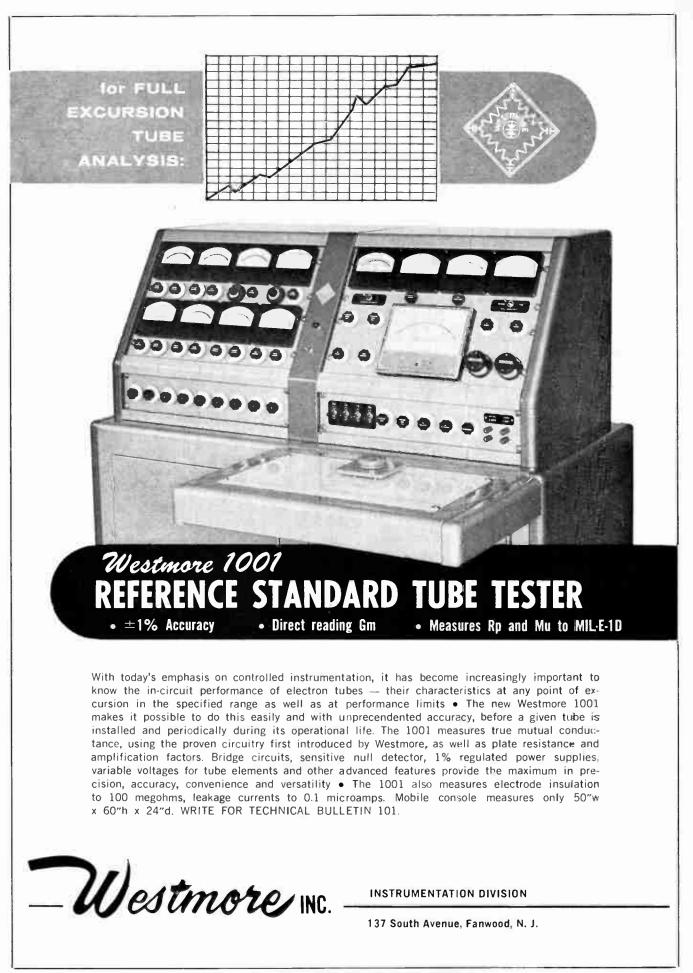


# MORE THAN 10,000 ITEMS AVAILABLE

for immediate shipment from stock. Into our system of inventory control we have introduced methods compatible with the accuracy and efficiency found only in electronic data processing programmes. Data compilation that has heretofore taken days can now be accomplished in minutes providing a type of sales-service that makes it easy for our customers to do business with us. For communications equipment, wires and cables, electrical supplies and apparatus, call




For complete details check No. 49 on handy card, page 91 ELECTRONICS AND COMMUNICATIONS, September, 1961



For complete details check No. 73 on handy card, page 91

### Eliminate chart analysis with 5000 -DIGITAL 4500 4000 3500 -READOUT 3000 2500 RECORDING 2000 1500 1000 500 63 243 9 3 0 3 6 9 0 5 2 0 F. Π -3 6 100 - 200 **OVER 200** 75-100 50 - 75 0 - 50 MICROVOLTS MICROVOLTS MICROVOLTS MICROVOLTS MICROVOLTS



The Digital Recorder is available in standard five- or tencounter versians (others to special order) for standard rack mounting, in moisture- and dust-proof CEMA 12 housings, or in wood cases for bench or portable use. Wide ranges of sensitivity, scales and value group arrangement are feasible.

Your inquiries are invited.

From Bach-Simpson Limited comes the ideal "survey" recorder — presenting its story as quickly as the counters can be read — eliminating timeconsuming chart or tape analysis. Total survey time can be hours or weeks, and the need for skilled and constant maintenance is gone along with the tapes, pens and ink. Anyone can read it.

Designed to record any function (e.g. Voltage, temperature, field strength) which, with the use of a suitable transducer, can be displayed on a panel meter, it operates by sampling the function value at preset intervals (from 1 sec. to 20 min.). Counter readings record the number of times this value has been found to be in each "value group" or subdivision of the functions range. With a sampling rate compatible with the rate of change of the function, these readings, multiplied by sampling interval, yield the total time that the value of the function fell within each value group.

As a result, where a statistical record of function behaviour rather than a complex minute-by-minute tracing of its variations is required, the Digital Recorder is the simple, economical answer.



For complete details check No. 10 on handy card, page 91



# low-cost Tektronix Oscilloscopes with 5-inch CRT's ... require only 7 inches of standard rack height

# Tektronix Type RM561

A new, rack-mount, laboratory oscilloscopebasically an Indicator which accepts a wide range of plug-in units in both channelsthe Type RM551 offers the type and degree of performance demanced for particular applications in the dc-to-4 mc region.

Indicator Unit......f.o.b. foctory.......\$450.00 (without plug-in units---which range from \$50 for a basic amplifier to \$250 for the versatile dual-trace unit.)



Besides the 5-inch rectangular crt, other features of the Indicator Unit include: 3.5 KV accelerating potential, 3 cm by 10 cm viewing area, Z-axis input, 6 calibrated square-wave voltages from 1 mv to 100 volts (available at the front panel), regulated dc heater voltage thru separate regulator circuitry, regulated dc supply which operates between 105 to 125 volts or 210 to 250 volts, 50-60 cycles to provide 85 watts of power for the plug-in units.

The plug-in units drive the crt deflection plates driectly, house appreximately 3/3 of the circuitry, contain minimum components and controls.

Eight plug-in units are presently available. These include two time-base units—one with 21 calibrated sweep rates from 1 µsec/cm to 5 sec/cm, 5X magnifier, extremely adaptable triggering facilities, external input to sweep amplifier units. The signal-amplifier units range from basic units (with passband from dc to 400 kc at maximum sensitivity, sensitivity approximately 1 v/cm with attenuation provided by variable potentiometer at the input) to more complex units including those for differentialinput, dual-trace, and wide-band applications.

In addition, plug-in units under development include those for puise-sampling, four-trace work, high-gain measurements, strain-gage and other transducer applications.

You can even design your own circuitry into Meleton units available.

# Tektronix Type RM503

A new, complete-unit, rack-mount oscilloscope, the Type RM503 features practically identical horizontal and vertical amplifiers, 21 calibrated sweeps, five degrees of sweep magnification, extremely adaptable triggering facilities.

A differential-input X-Y Oscilloscope, the Type RM503 ideally suits curve-plotting applications using the X-Y method of operation, as well as most other laboratory applications in the dc-to-450 kc region.





Vertical and Horizontal Amplifiers Frequency Response-dc to 450 kc (at 3 db down).

Sensitivity-1 mv/cm to 20 v/cm in 14 calibrated steps, variable uncalibrated from 1 mv/cm to 50 v/cm.

Differential input and constant input impedance at all attenuator settings.

Sweep Range and Magnification

Linear Sweeps—1 µsec/cm to 5 sec/cm in 21 calibrated rates, variable uncalibrated from 1 µsec/cm to 12 sec/cm.

Sweep Magnification-2, 5, 10, 20, or 50 times. Triggering Facilities

Fully automatic, recurrent, or amplitude-level

selection on rising or falling slope of signal, with AC or DC coupling, internal, external, or line.

Tektronix Cathode-Ray Tube

5-inch crt at 3KV accelerating potential provides bright trace on 8 cm by 10 cm viewing area.

Amplitude Calibrator

500 mv and 5 mv peak-to-peak square-wave voltages available.

Regulated Power Supplies

All critical dc voltages—and the input-stage heaters of both amplifiers—are electronically regulat d.

For a demonstration of either of these versatile low-cost rack-mount oscilloscopes, please call your Tektronix Field Engineer.

Tektronix, Inc. P. O. BOX 500 · BEAVERTON, OREGON / MILChell 4-0161 · TWX-BEAV 311 · Cable: TEKTRONIX

CANADIAN FIELD OFFICES TORONTO FIELD OFFICE 3 Finch Ave. East Willowdale, Ontario Phone: Toronto, BAldwin 5-1138

MONTREAL FIELD OFFICE 3285 Cavendish Blvd., Suite 160 Montreal, Quebec Phone: HUnter 9-9707

SEE THE NEWEST TEKTRONIX INSTRUMENTS AT IRE-CEC BOOTH 160 For complete details check No. 67 on handy card, page 91

World Radio History

# Transitron IN PI ANNOUNCES **NEW DEVELOPMENTS** IN ITS ADVANCED LINE OF...

### IN THE HIGH POWER RANGE. THE TRANSITRON UNITS FEATURE: the widely accepted stud-mounted package, pioneered by Transitron low saturation resistances voltages to 100 volts reliability-tested specifications Write for Bulletin TE-1355-1210 Minimum DC Maximum Maximum Typical Collector Common Fower Collector Type Dissipation Voltage Emitter Saturation

	at 160°C Case (Watts)	(Volts)	Current Gain at 2 Amps β	(Ohms at 2 Amps)
2N1616	30	60	15	0.7
2N1617	30	80	15	0.7
2N1618	30	109	15	0.7
2N1210	30	60	15	0.7
2N1211	30	80	15	0.7
2N1620	30	100	15	0.7

# IN THE INTERMEDIATE POWER RANGE, THE NEW TRANSITRON UNITS FEATURE:

- <sup>1</sup>/<sub>16</sub>" nex base stud-mounted package saturation resistances under 3 ohms (2N1647-50 series)
- guaranteed Betas over normal operating
- voltage ratings as high as 200 volts (2N2018-21 series)
- true intermediate power capability
- Write for Bulletins TE-1355S and TE-1355-2018

Туре	Maximum Collector Voltage BVCEX (Volts)	Maximum Power Dissipation at 100°C Case (Watts)	Micimum DC Common Emitter Current Gain at 500 mA B	Minimum Collector Breakdown Voltage at 50 mA BVceo (Volts)	Typical Saturation Resistance (Ohms)
2N2018	150	20	20	125	3.5
2N2019	200	20	20	140	3.5
2N2020	150	20	40	125	3.5
2N2021	200	20	40	140	3.5
2N1647	80	20	15	60	1.9
2N1648	120	20	15	80	1.9
2N1649	80	20	30	60	1.9
2N1650	120	20	30	80	1.9

The widest range of silicon power transistors is now available as the result of Transitron's development of an advanced line of competitively priced silicon transistors in the intermediate and high power ranges.

Electrical and mechanical advantages of the Transitron devices include low saturation resistances, voltages up to 200 volts, and solutions to heat dissipation problems that have long plagued designers. Included in this broad line are a number of silicon power transistors that Transitron is marketing at prices geared to the budget of the industrial designer!



ALSO AVAILABLE 2N1047-50 and 2N1047A-50A SERIES OF INTERMEDIATE POWER SILICON TRANSISTORS for applications which require the single-ended, stud package.

Write for Bulletin TE-1355-1047

**ANOTHER** TRANSITRON EXCLUSIVE:



# **STANDARD LINE**

**OF NATURAL CONVECTION COOLERS** 

Transitron has recently canvassed the market for the best available natural convection coolers. Under laboratory conditions, research engineers conducted a series of unbiased tests to determine which coolers possess the best heat dissipation capabilities for Transitron power semiconductors.

As a result, Transitron now offers a new standard line of four natural convection coolers, backed by extensive applications know-how. Transitron is thereby the first company to offer its customers a systematic and continuing program of service for the solution of annoying heat dissipation problems.

For further information, write for Application Notes AN-1355C and Bulletin TE-1355-1.

# SEE US AT CANADIAN IRE - BOOTH 134

ranciti ELECTRONIC CORP. OF CANADA, LTD. 1229 The Queensway, Toronto 18, Ont. • CLifford 9-5461 SALES OFFICES IN PRINCIPAL CITIES THROUGHOUT THE U.S.A. AND EUROPE . CABLE ADDRESS: TRELCO

# See these <u>two</u> new recorders by AMPEX at the IRE Canadian Electronics Conference

Ampex of Canada Limited now makes two more fine machines available to you in scientific research and industry. You are invited to inspect the new FR-100C all solid-state analog recorder, and the VR-8000 closed circuit television recorder at the Ampex display at the IRE Canadian Electronics Conference, Automotive Building, Exhibition Park, Toronto, October 2 through 4. BOOTH 152.


**AMPEX OF CANADA LIMITED**, 1458 Kipling Avenue North, Rexdale, Ontario. Instrumentation Products: 607 Commonwealth Building, Ottawa, Ontario.





# the FR-100C

A general purpose, all solid-state recorder/reproducer housed in a single 19-inch cabinet rack, the FR-100C has 300 kc wide band frequency response ---20 kc with FM record. Combined with a transport proved in more than 2,500 critical applications around the world, the system is capable of either Direct, FM, PDM or PCM (serial and parallel) recording and reproducing.




# the VR-8000

A new Videotape\* recorder specifically designed for closed-circuit television applications, giving 5 meg. band width at half the cost of a standard four-headed machine. In the VR-8000 "helical scan" recorder, a single head traces one single track in a 26-inch diagonal along two-inch tape. It will record up to 2 full hours.

\* T.M. AMPEX CORP.

# Just published!

- 50 PAGES OF THE MOST COMPLETE MAGNET WIRE INFORMATION
- 30 PAGES OF TABLES
- FULLY ILLUSTRATED THROUGHOUT



This new Phillips Magnet Wire Catalogue out this month gives full information on all insulations and types. Insulations include Enamel, Formel, Polyester, Polyurethane, Nylon and Thermoplastic resins, as well as glass, Daglas, paper, cotton and various combinations of these. Covers, all standard sizes in both sound and rectangular shapes, the most complete range available in Canada. Get your copy now !

	a must for winding shops	٨
	<ul> <li>contains valuable information for Electronics engineers and technicians</li> </ul>	
3	Chillips Electrical Geompany IMITE	
	WIRE & CABLE	
	HEAD OFFICE — Brockville, Ontario. BRANCHES — Halifax, Montreal, Ottawa, Toronto, Hamilton, Winnipeg, Edmonton, Vancouver.	 1_


# MAIL THIS COUPON AT ONCE!

L	· ·
 	Phillips Electrical Company Limited, Brockville, Ont.
   	Please send me my copy of the new Phillips Magnet Wire Catalogue.
1	NAME
	ADDRESS
	COMPANY
1	CITY
1_	

For complete details check No. 54 on handy card, page 91

The Canadian affiliate of the British Insulated Callender Callender

Cables Group



Three phase Regomatics are housed in modern floor-type steel cabinets.

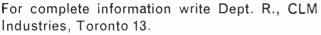
# For Substation Battery Float-Charging

**NEW REGOMATIC CONSTANT VOLTAGE RECTIFIERS FROM CLM.** The Regomatic control system consists of a fast response static magnetic-semiconductor circuit and is based on the closed loop feedback control principle.

Regomatic rectifiers have all necessary features to properly float and charge storage batteries. Regomatics are available for 11-22, 22-26, 28-31 and 60-66 cell lead acid batteries and their nickel-alkaline equivalents . . . in standard, single and three-phase units.

The Regomatic is short-circuit-proof. It has good load sharing characteristics when operated in parallel, low output ripple and minimum wave form

distortion. It allows a choice of AC input voltages and provides a wide range of DC output.








DIVISION OF McGRAW-EDISON (CANADA) LIMITED For complete details check No. 14 on handy card, page 91

World Radio History







Your choice of many auxiliary actuator designs



Single-pole double-throw (With quick-connect terminals)



Single-pole double-throw



Single-pole double-throw (Extra-long life, mushroom head plunger)

# MINIATURE BUT MIGHTY

...WITH NEW, HIGHER CAPACITIES! This versatile series of basic switches combines miniature size with new, higher electrical capacities. Switch cases and plungers are available in different plastic materials to meet varying requirements. Special high-temperature versions with synthetic mica cases withstand temperatures up to 600°F. Contact arrangements include double-throw, normally-open or normally-closed, with a choice of terminals. Models are available which conform to applicable requirements of Military Specification MIL-S-6743. "V3" Series basic switches are especially adaptable to multiple cam-operated gang-mounted systems and are also used as switching elements in many of our enclosures and assemblies. Further information in Catalog 63. Ask your nearby Honeywell office or write Honeywell Controls Limited, *Precision Components Division*, Toronto 17, Ontario.



See Honeywell at the IRE Show, Booth 351

For complete details check No. 35 on handy card, page 91 ELECTRONICS AND COMMUNICATIONS, September, 1961



DX



We are pleased to announce that, effective June 1, 1961, Amphenol Canada Limited, Toronto, Ontario, acquired exclusive rights and responsibility to manufacture and sell in Canada all electronic components made by RF Products in the United States. Specifically covered by this agreement are both "ipc" and "Amphenol" ©oaxial Connectors, "DK" Coaxial Switches and "Amphenol" Coaxial Cable.

# AMPHENOL CANADA LIMITED


Toronto • Montreal • Ottawa

```
Calgary
For complete details check No. 58 on handy card, page 91
```

# ELECTRONICS IN RESEARCH

Letarte

Shadowgraph of ballistic model showing bow waves and turbulent wake at a velocity of 5,000 feet per second.



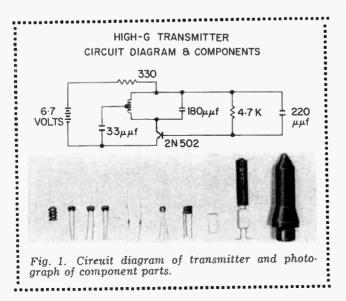
# High "g" telemetry – a new tool for research

Both authors are with The Canadian Armament Research & Development Establishment, Quebec. Mr. Letarte is Head of the Instrumentation Section and Mr. Moir is with the Aero-physics Wing.

External instrumentation has served the field of ballistics research for a number of years. Advanced researches into model stability and plasma phenomena have shown the need for telemetry carried within the test vehicle. Article describes most recent developments of new electronics to fulfill this requirement.

# by M. Letarte and L. E. Moir

The application of the ballistic range technique to the solution of aerodynamic problems involves firing scale models from guns into a controlled atmosphere where the desired measurements are made. These measurements may be external or internal to the model. External measurements such as photography and yaw card, or signature card, methods for determining the model trajectory (1)(2) have been successfully carried out for many years. On the contrary, it is only recently, with the development of the High "g" Telemetry, that internal measurements such as temperature at the stagnation point, stability data of models in flight, pressure distribution around the model, radiation intensity from inside the model, behavior of the model during the impact, and many others are now possible. On full scale models, internal measurements are easily made because the launching accelerations are rather low, and the space limitations are not too severe. It is



ELECTRONICS AND COMMUNICATIONS. September, 1961

the purpose of this article to report on the progress made on the internal measurement problem at the Canadian Armament Research and Development Establishment (CARDE).

#### Early work

Early work on this project was started in 1958. The aim of this program was to develop a system where the final product would be light, compact and capable of withstanding the very high accelerations encountered in the gun. The simplest system is that in which a radio frequency oscillator is frequency modulated directly by a transducer. This system has a great advantage in that its frequency response is high but, on the other hand, only one channel of information can be telemetered. To increase the number of channels an FM-FM system has to be developed where the transducer frequency modulates a subcarrier oscillator which, in turn, frequency modulates the transmitter. As a first step in this program, simple oscillator circuits were developed and in tests subjected to accelerations up to 225,000 g's. The purpose of this early work was to establish the feasibility of the system and to prove out various components.

One of the circuits used for these tests appears in Figure 1 which illustrates all the components and the unit at various stages of production. This RF oscillator is a standard Hartley type, in which the number of components has been minimized. The tank coil serves as the RF radiator as well as the inductive element of the tuned circuit, The radiated power is very low (a few microwatts) but is sufficient for the near field antenna system which is used in CARDE ranges. For applications requiring higher power as, for example, vertical firings, the transmitted power can be increased by coupling the tank coil to the metallic portion of the vehicle which then serves as the antenna.

A special projectile was developed to serve as a vehicle in which practical telemetering systems could be assessed. The projectile weighed 2.1 pounds and when subjected to a 225,000 g acceleration, could be launched at velocities higher than 6,000 ft./sec. using a conventional 3.125" smooth bore gun. With the same projectile, but employing the light gas gun, velocities up to 12,000 ft./sec. could be realized.

In the construction of these units (3)(4) the need for compactness made it necessary to eliminate mounting boards and to use three-dimensional construction. The circuits of all packages are tested on a breadboard and then assembled so they will fit a  $\frac{5}{2}$ " diameter mould. Figure 2 shows a typical telemetering unit at three different stages of production. Before each potting,

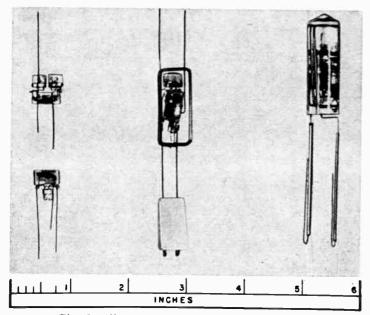


Fig. 2. Illustrating the steps in the production of a telemetering unit.


the unit is cleaned so the araldite will bond to all the surfaces for maximum strength. For the second potting, the unit is wrapped with fiberglass cloth and then placed in a plexiglass mold. The mold is placed in a pool of araldite and then evacuated by applying a vacuum to the top of the mold. This process impregnates the fiberglass with araldite and forms a very strong package when the epoxy has hardened. The package is then machined so it can be screwed into the aluminum carrier. Figure 3 shows some of the components which have been tested successfully. It can be seen that quite a few transistors survive the gun loads. To achieve this result, most of these transistors have to be potted internally where experience has indicated that transistors with low  $I_{\mathbf{e}_0}$  have the best chance of surviving the potting process: the mesa type transistors are particularly suited for this type of work.

The success of this early work proved the feasibility of the high "g" telemetry system and a basis was laid for subsequent designs.

# **Temperature measurement methods**

Typical test conditions at a velocity of 5,000 ft/sec, involve a temperature rise at the model's stagnation point of the order of  $1000^{\circ}$ F. This temperature is measured by a glass backed heat transfer gauge located appropriately on the model. Higher temperatures are obtained in a range of 10 mm of Hg and a velocity of 12,000 ft/sec. Fig. 3. Components successfully tested showing peak acceleration forces applied.

# TRANSISTORS



The temperature gauge developed for this measurement consists of a thin layer of Hanovia platinum paint deposited with an airbrush on a highly polished pyrex pellet. The gauge is baked at a temperature of  $1250^{\circ}$ F in a well ventilated oven. After slow cooling at room temperature, the thickness of the platinum film is less than 1 micron. The nominal resistance of the gauge can be accommodated in the range 200 ohms to 1500 ohms with a temperature coefficient of 0.00125 per degree F.

Figure 4 shows the circuit diagram of the first units fired. The gauge is connected in parallel with the emitter resistance of the multivibrator circuit which forms the sub-carrier oscillator. Any change in the resistance is translated by a change in the frequency of the multivibrator. The value of the resistance in parallel with the gauge depends on the temperature change expected and the resolution required. The higher the value of this resistance the greater the resolution or the lower the temperature change that can be measured. An X-ray photograph of the complete telemetering package is shown in Figure 5.

The instrumentation layout for the recording of the telemetry signal is given in Figure 6. A two-wire transmission line made of copper tubing  $\frac{3}{4}$ " in diameter runs parallel to the line of fire for the complete length of the range. This transmission line is terminated at both ends into its characteristic impedance (300Q). The line is then matched to a receiver. The output of the receiver is fed to a monitoring scope for visual observation during firing, and to an Ampex CP/100 for the recording of the sub-carrier frequency over the complete length of the range. The tape is then slowed down by a factor of as much as 1024 so the sub-carrier frequency response pen recorder. This permits a very accurate analysis of the record for the complete flight.

### **Temperature flight tests**

Many projectiles were fired using the system described but the early results were not as expected. On many occasions the recorded signal indicated that the gauges at the beginning of the trajectory were short circuit and then gradually were reaching the open circuit condition. It was very difficult to explain these failures since it was hardly conceivable there was enough ionization at 4,600 ft/sec to account for the short circuit condition. The open circuit condition could be explained by ablation of the platinum film as

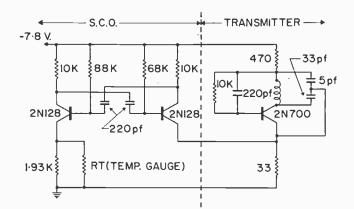


Fig. 4. Circuit diagram of 'high-g' temperature measuring telemetering system.

some of the projectiles were launched at muzzle velocities as high as 6,300 ft/sec.

One trial firmly, established that the telemetry unit was operating satisfactorily. Three projectiles were fired with the temperature gauge completely embedded inside the projectile so the gauge would not have contact with the plasma sheet. In the three cases the frequency recorded was the same as the preflight calibration frequency. Certain modifications were made to the system including the circuit changes shown in Figure 7 and these contributed to much improved results. The gauge was baked at a higher temperature and the temperature cycling time was increased which made the bond of the platinum gauge to the pyrex pellet much stronger. Then the surface of the gauge was covered with a coat of silicon monoxide to protect it from any ionization present in the shock wave. The gauge was mounted inside a brass hemispherical nose. The metallic part of the nose was grounded to the negative side of the power supply to remove any electrostatic charge which could come in contact with the nose. The gauge was insulated from the metallic nose by a thin ring of mica.

Five rounds were fired with the modified system, and the results obtained are presented in Figure 8. All the curves have been normalized so they may be compared together. The fifth curve is not shown on this figure because of a malfunction in the telemetering system which occurred during flight.

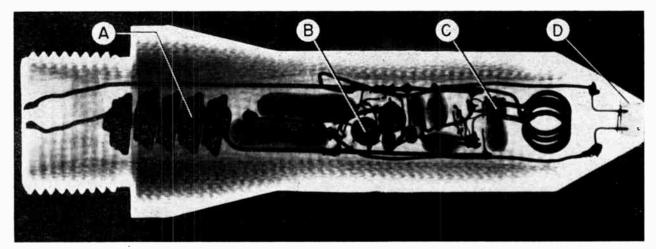


Fig. 5. X-ray photograph of complete telemetering package.

ELECTRONICS AND COMMUNICATIONS, September, 1961

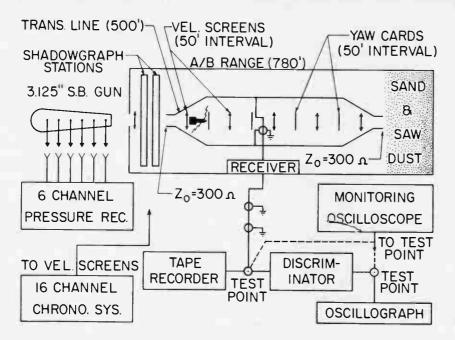


Fig. 6. Block diagram showing layout of high "g" telemetering instrumentation.

One experimental curve has been compared with one obtained using the ALWAC computer and was based on the heat transfer rate equation for stagnation point heat transfer to a blunt body of revolution in hypersonic flow (given in reference 5). The shapes of both curves and the time of their maximum temperature were found to be in agreement, but not their amplitudes. Part of this disagreement may be explained because the gauge was recessed and the theoretical curve had been calculated for a hemispherical pyrex nose while the experimental gauge was only a flat pyrex pellet 1/4" in diameter and mounted on a hemispherical brass nose. Probably the main diagreement was due to a spurious frequency shift of the sub-carrier oscillator. If an accurate temperature measurement is required, it is imperative that compensation be made for this frequency shift. One way of doing this is to calibrate the sub-carrier oscillator frequency during flight. The input of the sub-carrier oscillator may be switched electronically between a calibrating resistor and the temperature gauge. With this system datareduction of the record becomes more tedious but the accuracy of the results is greatly improved.

# Stability data measurements

For stability investigations of models, discreet measurements of model attitude have been used successfully for substitution into the equations of motion. The advantage of a continuous record of accelerations is obvious: five accelerometers mounted in a projectile provide all the information necessary to deduce the stability derivatives of the model.

In order to test the techniques which has been fully described <sup>(6)</sup>, airborne units containing as many as three accelerometers, either mounted in the nose or at the center of gravity of the projectile, have been developed and fired successfully. The accelerometers mounted in these units are miniature units, model 512 produced by the Columbia Research Laboratory. The small size of these units, as well as their ruggedness and high sensitivity, makes them suitable for this type of work.

One of the circuits developed for stability telemetering is shown in Figure 9. The output of the accelerometer is fed to a multi-stage high-input impedance amplifier and an 'attenuation' capacitor is added to the circuit to keep the signal within the working range of the amplifier. The signal is then fed to the base circuit of the transmitter for frequency modulation.

Figure 10 shows a four-fin dart model together with its telemetering package before assembly, which has been fired successfully. This model was subjected to 50,000 g's and launched at a velocity of 2,000 ft/sec. The results obtained with telemetry were compared with those gathered from two series of yaw cards (thin paper screens through which the model passes) along with the trajectory: the agreement between the two methods was found to be exceedingly close.

Other models subjected to 100,000 g's and fired at a muzzle velocity of 5,000 ft/sec have also exhibited excellent agreement with yaw-card data, thus firmly establishing the validity of the method.

Of some interest is the fact that an attempt was made to recover a 2-channel telemetery projectile in order to salvage the accelerometers. To this effect, two boxes, 10 ft. long, one filled with dry sawdust and the other with foam rubber, were mounted in the trajectory near the butt. Unfortunately, the projectile hit a  $2 \times 4$ wood frame before going through the boxes, hit another  $2 \times 4$  before penetrating 17 ft. inside the butt (a mixture of sand and sawdust). The projectile was recovered and was still working, an X-ray photograph showing the internal electronics to be perfectly intact. In addition to this two-channel unit, another model was launched with three accelerometers mounted inside. The

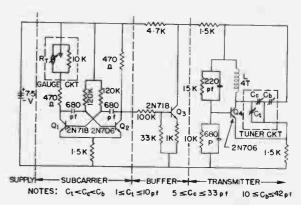


Fig. 7. Circuit diagram of modified temperature telemetering system.

recorded signal was very strong, but inter-modulation of the sub-carrier frequencies rendered data reduction very difficult. This particular projectile was fired through yaw cards in order to compare the results obtained by telemetry with those obtained by yaw card techniques. Passage through the cards, at approximately 1 mS intervals, was accompanied by interference with the transmitted signal. The mechanism whereby this interference is produced, is not understood at the present time and enquiries, into heavy ionization effects and mechanical shock are being made.

For the present, filtering techniques have been attempted for separating the individual signals, but the noise resulting from the yaw cards interrupt the RF signal and make it impossible to use standard discriminating techniques for separating the individual signals.

# Conclusion

This article has outlined electronic methods developed for measurement of temperature at the stagnation point, and stability data of ballistic models in flight. Some of the results obtained have been reported herein.

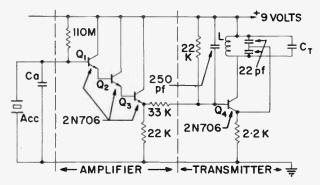


Fig. 9. Circuit diagram of single channel yaw measurement telemetering system.

Other measurements such as infra-red radiation and plasma property studies are currently under investigation. For the infra-red measurement, a lead sulphide detector mounted behind a quartz window has been successfully tested in the laboratory with a breadboard circuit. This circuit also included an in-flight calibration of the signal received. On the other hand with a double Langmuir probe it will be possible to measure the degree of ionization present in the plasma sheet of a hypervelocity projectile. The circuitry developed for these two measurements is similar to that developed for temperature measurement and preliminary firings have already been made.

Before concluding, one point should be mentioned: on many occasions during this program units have shown they could withstand much higher accelerations than the ones quoted. On one occasion a model in flight hit a 2" aluminum pipe and broke into two pieces sustaining a calculated deceleration of over 500,000 g's. One piece contained the complete RF oscillator and was still operating when a new battery supply was added in the laboratory. Survival of electronic packages after severe impacts appear to have tremendous applications, an important example being the hard-landing of equipment on the moon. Successful application of this technique, evidently, would be of great help to many outer space research scientists.

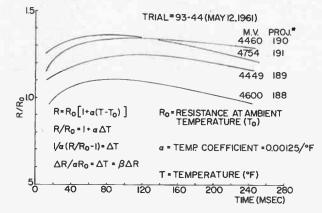


Fig. 8. Normalised temperature telemetering results.

### References

- 1. Bull, G. V.; Aeronautical Studies in the Aeroballistic Range, CARDE Report 302/57, July 1957.
- Thomas, Miss M. E.; Yaw Card Reduction Techniques, CARDE TM AB:29, November 1957.
- Letarte, M.; A Miniaturized Telemetry System for Guns and Rocket Firing — Status Progress, CARDE TM 255/59, July 1959.
- 4. Letarte, M. and Moir, L. E.; A High g Telemetry System for Gun and Rocket Firing (U), Presented at the First Electronic Packaging Symposium at the University of Colorado, CARDE TM 351/60, August 1960.
- 5. Detra, Kemp, and Riddell; Addendum to "Heat Transfer to Satellite Vehicles Re-entering the Atmosphere, Jet Propulsion, Vol. 27, pp. 1256-1257, December 1957.
- Mantle, P. J. and Phillips, L. W.; The Extraction of Stability Data by Means of Telemetry from Configurations Tested in Ballistic Range (U), CARDE TM AB-70, March 1961.





Fig. 10. Photograph of a four fin dart and telemetering package used for stability measurements.



LOGISTICS

Fig. 1. Model shows how radars installed at the U.S. Air Force stations at Thule, Clear, will detect ballistic missiles as they rise over polar regions.

# The BMEWS heavy surveillance radar

Article gives thumbnail sketch of giant surveillance radars and outlines the immensity of the logistics problems arising from their installation.

If a ballistic missile attack is launched against North America from across the north polar regions it will be detected far out in space by huge radar fans scanning the top of the world as shown by the model illustrated in Figure 1. Each radar thrusts out curtains of signals, effective out to three thousand miles and provides up to fifteen minutes warning of a possible attack.

Designated the AN/FPS-50, these "king-size" surveillance radar systems were developed, produced and installed by the General Electric Company's Heavy Military Electronics Department in Syracuse, N.Y., under a subcontract from the Radio Corporation of America.

Briefly, this is how the BMEWS surveillance radars detects missiles.

As the radar's antenna system probes the sky over the northern polar regions, it radiates narrow fans of RF energy at two different degrees of elevation above the earth's surface. These fans are scanned simultaneously across the face of the huge antenna reflector

by means of high-speed scanning switches and a massive array of feedhorns, forming two horizontal detection fans one above the other.

If a missile passes through the lower fan, radar pulses are returned and detected by super-sensitive receivers. From these radar echoes, the position and velocity of the missile is determined. Seconds later, as the missile passes through the upper fan, radar echoes again are picked up and position and velocity co-ordinates are measured. The ballistic missile's trajectory then can be calculated from these co-ordinates since the missile is in "free flight" (unpowered phase of its trajectory) as it passes through the radar fans. Calculation of the missile's trajector permits prediction of the impact area, impact time and area of launch. Data processing equipment installed at the radar stations rapidly computes this data and flashes a warning to the North American Air Defense Command Headquarters in Colorado Springs, and also to retaliatory strategic striking forces.

Heart of the mammoth surveillance radar subsystem is a combination transmitter-receiver unit. This unique equipment sends out an extremely short burst of radio frequency energy at a power level measured in multimegawatts. After each pulse, the transmitter shuts down and extremely sensitive receivers listen for any tiny echo reflected from a target, which might be a nosecone smaller than a barrel and 3,000 miles out



Fig. 2. Bank of high voltage transformers and rectifiers for supplying 120,000 volt DC power to transmitter. Photograph shows units undergoing test at G.E.'s high power radar laboratory, Syracuse.

in space. The power level of the return echo, is typically of the order of 10<sup>-15</sup> watt.

The high power energy transmitted is generated by banks of nine-foot high Klystron tubes mounted in shielded power amplifier cabinets and located in the two transmitter buildings. Rows of high voltage regulators, transformers, rectifiers and giant capacitors, shown in Fig. 2, make up the power supply section of the transmitter,

More than 2 miles of aluminum waveguide, which resembles conventional air ducts, have been installed to direct the radio frequency energy generated by the transmitters through a 1,500-foot long enclosed, tunnel to the scanner buildings, located directly in front of each of the three antenna reflectors. An additional 12 miles of waveguide have been installed in the scanner buildings to "pipe" the energy from the high speed, mechanically rotated scanning switches (Fig. 3)

Fig. 4. Pick-up truck is dwarfed by 70-ft. long steel latticework backstays which support the three 900-ton antenna reflectors.



Fig. 3. Being tested (in background) is the high-speed scanning switch housed in large tank. Switch handles multi-megawatt pulses and milli-micro-microwatt return signals.

to the hundreds of radar feedhorns. Arranged in upper and lower banks, these feedhorns reflect the RF energy off the 17-storey high reflectors at precisely the right angles for the required spatial coverage. Twelve active de-icing heater units (4 per scanner building), capable of providing a total of 2,500,000 BTU/Hr., keep the feedhorn windows free of ice during the sub-zero Alaskan winter.

Each of the three torus-shaped steel reflectors illustrated in Fig. 4, measures 165 feet high and 400 feet wide and weighs 900 tons. The massive steel structures are designed to withstand severe cold, earthquake conditions, and winds up to 110 mph, as well as a 1/2" coating of ice. Twenty trusses and twenty 70-foot long steel latticework backstays support each of the antennas. Some 10,000 cubic yards of concrete were used to anchor the reflector to their 120 foundation footings and related concrete structures.

In all, an estimated 12,500 packaging units representing 8,000 tons of equipment were shipped to Clear, Alaska for installation in the surveillance radar subsystem. Approximately 852,000 lbs. of equipment were airlifted to the site to meet the accelerated operational schedule.

The complexity of the logistics and transportation problem can be visualized by the antenna steel alone which comprised approximately 2,500 pieces weighing a total of more than 4,850,000 lbs., and requiring 205





Fig. 5. The complexity of the electronic equipment which makes up the BMEWS surveillance radar subsystem is evidenced by this RF Switching cabinet shown being assembled at the General Electric Company's plant.

# PROJECT MANAGEMENT

# Value engineering

"Value engineering", a new concept in engineering management that is expected to help meet the challenge of the competitive '60s, has been inaugurated on a company-wide scale by Hughes Aircraft Company, Culver City, Cal.

Value engineering, according to Anthony R. Tocco, who will head the program at Hughes, can be described as "a scientific approach to the attainment of required function at the lowest cost." More specifically, as applied by a military contractor, it is an objective appraisal of a project from the standpoint of specifications, design and manufacture. Thus value engineering has a dual interest in a product: 1) that the product meet its requirements, and 2) that it do so at the lowest possible cost.

The new technique recently has been attracting increasing interest in the aircraft and electronics industry. On the West Coast, Hughes, which produces airborne armament control systems, Falcon air-to-air guided missiles and other military electronic equipment, is the first company to adopt a formal value engineering program on the corporate level.

In practice, a company value engineer normally exercises his function during three states of a project 1) specification review, 2) design review, and 3) hardware analysis.

Specifications are studied because they are often the primary cause of the high cost in an end item. A critical review of the "specs" by a value team comprised of the value engineer, the project engineer and a marketing representative can uncover areas of "over specification". In such instances the value team establishes what it believes to be the minimum requirements, and initiates waiver requests to the customer. Such critical examination by contractors is now officially encouraged by many military agencies. railroad cars for shipment. Complexity of 220 cabinets of electronic equipment and monitor and control consoles, which comprise the radar sub-systems installed at each site, is indicated by the following component totals.

320,000	resistors	-,	relays
72,890	capacitors	610,000	individual
65,716	diodes		components
	transistors	2,275	printed wire boards
31,920	connectors	504	miles of cabinet
10,542	tubes		wiring

In addition 700,000 wiring connections, both solder and crimp type; 13,300 pieces of electrical cable in varying lengths and totalling approximately 2,000,000 feet, were used to inter-connect these cabinets of electronic equipment. Over 1,200 test cables were supplied to check out the equipment yielding an estimated total cable weight of 190 tons.

Fourteen miles of aluminum waveguide weighing some 1,400 tons were installed to direct high power RF energy from banks of transmitters through the long passageways to the six high speed scanner switches, and to the hundreds of feedhorns.

General Electric reports that over two hundred highly skilled engineers and technicians are accommodated on site to install and set-up the complete radar sub-system.

Periodic design reviews are held to assure a balanced "trade off" of essential characteristics as the design progresses. Here the value engineer may serve as chairman of a design review panel consisting of representatives from the project office, manufacturing, materiel, reliability, quality control, design and others as required.

A second look at the product after start of production affords the value engineer an opportunity to determine what changes are necessary to improve its value. This analysis is generally conducted on the unit level with a functional study being made to determine the lowest cost that can achieve the desired performance.

Individual accomplishments often seem small, but the cumulative effect on a large project can result in savings of hundreds of thousands of dollars. Even on small equipment savings can be significant. In the Hughes Communications division, for example, it was recently found that a vacuum tube shield costing 65 cents was being used on an item already in production. Someone found a shield costing only 8 cents that would do the job as well. A call to the value engineer, quickaction and co-operation by purchasing and manufacturing resulted in cancellation of the balance of orders on the old shield and a substitution of the cheaper one. Net savings: \$3,557.

A basic difference between value engineering and "efficiency programs" sometimes promoted by companies, it is pointed out, is the fact that value engineering cannot be legislated. To be effective it must be understood and supported by all levels of management and by the engineering, purchasing and marketing staffs in an organization. Its success depends on voluntary effort and on individuals using good judgment, creative thinking, evaluation and good human relations on the job.

World Radio History

# ELECTRONICS AND COMMUNICATIONS. September, 1961

World Radio History

# ... from the IRE executives ...

# Dr. L. V. Berkner — International IRE President

The IRE Candian Electronics Conference has become one of the outstanding events in the world of electronics. It is significant that this should be so, for as the expanding field of electronics knows no borders, the IRE as an international organization knows no boundaries.

It is certain that out of the work of this Conference will come important contributions to the progress of electronics science and art. The Board of Directors of IRE joins me in expressing our compliments for your achievements and our best wishes for continued success.

# B. R. Tupper — Director Canadian Region

Canada's development as a nation has depended always on communications. In the beginning it was the canoe, and in rapid succession the lake boat, the railway and the highway. Next we see the civil engineer stepping aside briefly for the electrical engineer to introduce the telegraph and telephone. Quickly the radio engineer came along with network radio, carrier telephone and microwave techniques. Today we are launching a Canadian satellite to probe the ionosphere; tomorrow communications will be in space.

But through all the development of our vast nation communications on a person-to-person basis continues to be one of the most vital factors in our everyday life. Documentation of all researches, verbal interplay and visionary thinking are all part of man-to-man contacts.

May the 1961 IRE Canadian Conference be the site of many man-to-man contacts; may it encourage further documentation and verbal interplay; and may it also foster visionary thinking.

# F. J. Heath — General Chairman IRE Executive Committee

Since the institute was organized in 1912. it has striven for increasing standards in science, literature and education. Meetings, Symposia and Conferences are proving to be a most valuable means to meet these aims. It is my earnest hope, and the hope of all those who are working with me that our IRE Canadian Electronics Conference will continue to serve the advancement of the art in its application to human needs.

Your participation will enable our Conference to be an outstanding success.









# **IRE CANADIAN CONFERENCE PROGRAM**

Dates	October 2 - 3 - 4, 1961.
Location	Automotive Building, Exhibition Park, Toronto.
Exhibit Hours	Monday, October 2nd $-10:00$ a.m. to $6:00$ p.m. Tuesday, October 3rd $-10:00$ a.m. to $6:00$ p.m. Wednesday, October 4th $-10:00$ a.m. to $8:30$ p.m.
Technical Sessions	Monday, October 2nd       —       2.30 p.m. to       5:00 p.m.         Tuesday, October 3rd       —       10:00 a.m. to       12:30 p.m.         2:30 p.m. to       5:00 p.m.         Wednesday, October 4th       —       10:00 a.m. to       12:30 p.m.         2:30 p.m. to       5:00 p.m.         2:30 p.m. to       5:00 p.m.         2:30 p.m. to       5:00 p.m.
Registration	At the Convention Building during exhibit hours. Fee is \$1.00.
Convention Banquet	Tuesday, October 3rd — 7:30 p.m. at the Queen Elizabeth Bldg.
	Monday, October 2nd — 5:00 p.m. to 7:00 p.m. at the Automotive Building. (Tickets — \$3.00).
Ladies Headquarters .	Royal York Hotel.

# **Program of technical papers**

Monday, October 2

Afternoon Session, 2:30 - 5:00 p.m.

# 1 COMPUTERS IN CONTROL



1136 The Future in Real-Time Control by Computers

J. Kates, Traffic Research Corp. Ltd., Toronto, Ontario.

Because of their high operating speeds. electronic computers can greatly compress the time scale familiar to human beings. Observations and computations requiring many manhours of effort prior to taking certain action may be performed by a computer in a fraction of a second.

Similarly, a computer can greatly expand the normal time scale by providing a permanent record of rapidly occuring events for later study.

This has made possible great developments in real-time control where a single electronic computer may be used to operate a complex physical system in a completely automatic manner.

# 1137 Controlling Traffic by Electronic Computers

J. Kates, Traffic Research Corp. Ltd., Toronto, Ontario. An outline is presented of how realtime control by computers is being put to use and what is in store in the near future. For illustration, there is described a fully-automatic traffic signal system using real-time computer control. This system has been under study in an experimental area of Toronto for over a year.

# 1138 TCA Reservec Systems

L. R. Richardson, Trans-Canada Air Lines, Montreal, Quebec.

At the present time Trans-Canada Air Lines is completing the installation and commencing to check out a large scale data processing system which is to be placed in operational service by the end of this year.

The system consists of a large number of input-output devices called transactors, which are located in varying numbers at most operating centers across the country. A real time communication network connects all operational points with a data processing center which is located in Toronto.

This paper describes the operating system and some of the factors which enter into its design. Attention also is given to the future system wherein a greatly expanded operation is obtained. 1139 Reservec Equipments

H. G. Helwig, Ferranti-Packard Electric Ltd., Toronto, Ontario.

The operational requirements of the Trans-Canada Air Lines data processing system have demanded the design of a number of unique equipments. This paper describes these equipments and outlines the design problems and eventual solution.

# **2** COMPONENTS



1067 Reliability Measurement and Prediction for Solid Tantalum Capacitors

G. H. Didinger, Jr., Kemet Co., Division of Union Carbide Corp., Cleveland, Ohio.

Both long term and accelerated life tests have demonstrated the unusual reliability of solid tantalum capacitors. The details of these test programs are given and the correlation of accelerated with non-accelerated results is established. In addition, the physical and mathematical foundations of the accelerated test methods are presented. This includes a distribution of ordered failure times whose linear map is sensitive to all three classical lifetime intervals.



# INSTITUTE OF RADIO ENGINEERS 1961

# **Canadian Electronics Conference**

Exhibition Park, Toronto — October 2, 3 & 4



electronics · and communications

# **CONFERENCE GUIDE**

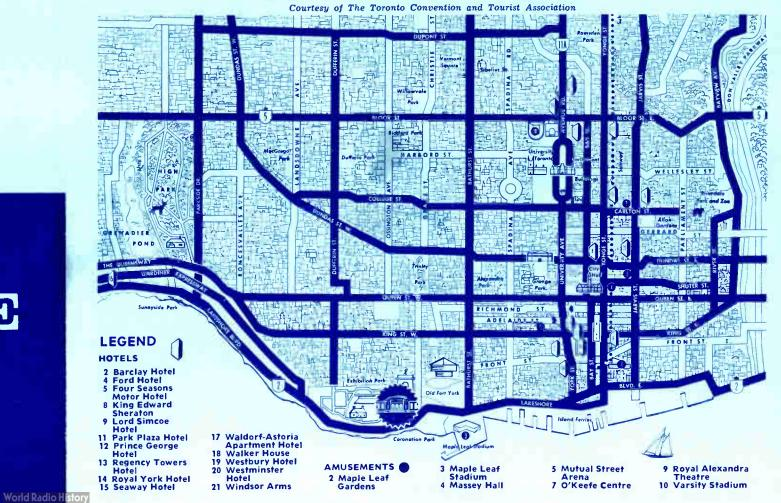


an age publication

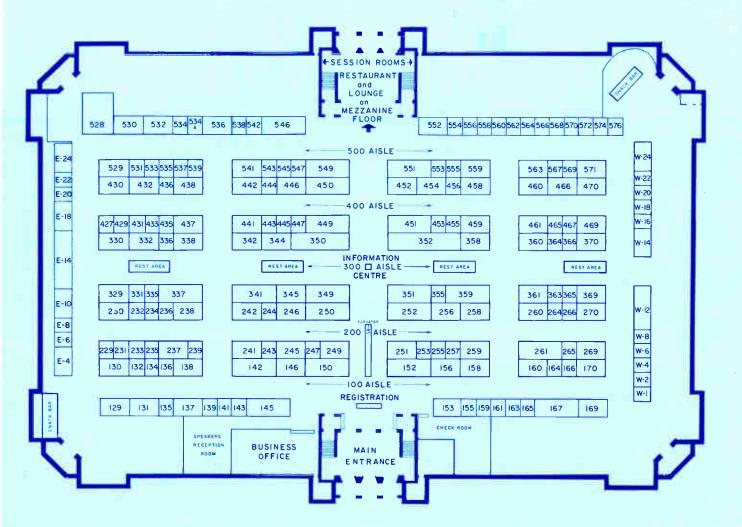
# **CONFERENCE TIMETABLE**

	WHERE				
WHEN		SHEAF	MAPLE ROOM	BEAVER	ANCHOR
Monday October 2 2.30 P.M. 5 P.M.	1 Computers in Control	2 Components	3 Radio & TV Broadcasting	4 Plasma Physics	5 Medical Electronics
Tuesday October 3 10 A.M. 12.30 P.M.	6 Computer Design and Applications	7 Semi- conductors I	8 Communica- tions Systems I	9 Microwave Techniques	10 Circuit Design I
Tuesday October 3 2.30 P.M. 5 P.M.	11 Business Data Processing	12 Semi- conductors II	13 Communica- tions Systems II	14 Millimeter & Sub- Millimeter Waves	15 Circuit Design II
Wednesday October 4 10 A.M. 12.30 P.M.	16 Pulse Transmission & Radar	17 Reliability	18 Antennas & Propogation	19 Parametric & Negative Resistance Amplifiers	20 Radiation Instrumenta tion
Wednesday October 4 2.30 P.M. 5 P.M.	21 Import & Export Problems (Panel Discussion)	22 Education (Panel Discussion)			

# DOWNTOWN TORONTO



# **Official floor plan-Automotive Building**



# Locate booths from floor plan above

# Alphabetical list of exhibitors showing booth numbers

	Booth No.	Boo	oth No.
Abbey Electronics Ltd.	142 & 241	Bayly Engineering Ltd. 247	& 249
The Ahearn and Soper Company Ltd.	W-12	Beatty Bros. Ltd.	465
Airtron Canada Ltd.	349	Beckman Instruments Inc., Helipot Division	243
Alfax Paper & Engineering Company Inc.	470	Beechey Enterprises	158
Alpha Aracon Radio Co. Ltd.	136	Behlman Engineering Company	155
malgamated Electric Corp.	454	Belden Manufacturing Company	236
merican Electrical Heater Company	558	F. W. Bell Inc.	
merican Electronics Laboratories Inc.	562	Bishop Sons & Co. Ltd.	335
merican Superior Electric Co. Ltd.	369	Boston Insulated Wire & Cable Co. Ltd.	543
mpex of Canada Ltd.	152	Brian Engineering Ltd.	137
mphenol Canada Ltd.	358	Brown Boveri (Canada) Ltd.	535
ndrew Antenna Corp. Ltd.	156	Burgess Micro Switch Company	
stral Electric Co. Ltd.	461	Burndy Canada Limited	460
Itlas Instrument Corporation Ltd. 34	2. 344 & 350		
Atlas Polar Co. Ltd.		Canadian Applied Research Ltd.	260
Atlas Radio Corp. Ltd. 34	2. 344 & 350	Canadian Astronautical Society	500 44
utomatic Electric Sales (Canada) Ltd.		Canadian Electronics Engineering	266
utotronics, Inc.		Canadian General Electric Co. Ltd.	250
viation Electric Ltd.	251	Canadian Marconi Company	
vro Aircraft		Canadian Motorola Electronics Company	
		Canadian Patents & Development Ltd.	
ach-Simpson Ltd.	120 8 200	Canadian Westinghouse Co. Ltd., Electronics D	241
arnard Stamp & Stencil Ltd.	ISU OL 277	Canadian Wilbur B, Driver Co. Ltd., Electronics D	11. 450
arnes Engineering Co. Inc.	150	Cannon Electric Canada Ltd.	
Bausch & Lomb Optical Co. Ltd.	1.11		
sausen & Lomb Oprical Co. Ltd.		Capitol Radio Eng. Institute	163

#### Centralab Canada Ltd. 541 C. P. Clare Canada Ltd. 238 Collins Radio Co. of Canada Ltd. 551 **Conway Electronic Enterprises** 560 & 576 Allan Crawford Associates Ltd. 167 & 169 **Croven Limited** 270 CTS of Canada Ltd. 370 Cushing & Nevell Ltd. 445 Dale Electronics Ltd. 332 **Daystrom Limited** 528 **Delevan Electronics Corp.** 165 **Department of Transport** Main Entrance A. Deskin Sales Corp. 265 & 269 **Digital Equipment Corporation** 161 Edwards High Vacuum (Canada) Ltd. 538 Eitel-McCullough, Inc. 556 544 W-16 155, Elder Electronics Electro Impulse Labs. Inc. **Electro Instruments** 536 135 Electro Sonic Supply Co. Ltd. Electrodesign Ltd. **Electromechanical Products** 155 Electronic Marketing Co. of Canada Ltd. W-22 **Electronic News** W-16 Electronic Research & Development Co. Ltd. 542 **Electronics and Communications,** 435 Age Publications Ltd. EMI-Cossor Electronics Ltd. 266 433 Erie Resistor of Canada Ltd. Esna Canada Ltd. E-20 **Etelco Canada Limited** 531 259 Ferranti-Packard Electric Ltd. Ferritronics Ltd. 443 Len Finkler Ltd. 360 Garrett Manufacturing Co. 153 General Electric Co., Voltage Regulator Products Section 352 General Instrument - F. W. Sickles of Canada Ltd. 459 General Radio Co. 252 The Glendon Instrument Company Ltd. 467, 469 & W-18 Hackbusch Electronics Ltd. 129 Hammond Manufacturing Co. Ltd. 441 461 164 Hellerman Canada Ltd. John Herring & Company, Ltd. 350 W-8 Hewlett-Packard Company Hexacon Electric Company Hickok Electrical Instrument Co. 239 Honeywell Controls Ltd., Precision Components Div 351 M. J. Howard & Co. Ltd. E-4 Hysol (Canada) Ltd. 253 166 The Institute of Radio Engineers 553 242 Instronics Ltd. International Business Machines Co. Ltd. Jerrold Electronics (Canada) Ltd. 342, 344 & 350 **Kay Electric Company** 534 Keithley Instruments Inc. 255 George Kelk Ltd. Kemet Company, Div. of Union Carbide Corp. 530 & 532 Kester Solder Co. of Canada Ltd. 545 **Kistler Instrument Company** 155 Lake Engineering Co. Ltd. 432, 436 & 438 Leesona Corporation 552 Leland Electric Co. Ltd. 466 Lenkurt Electric Co. of Canada Ltd. 559 Licon Division, Canada Illinois Tools Ltd. E-6 Litton Industries 430 458 Litton Systems (Canada) Ltd. E. 0 Mag

Booth No.

Universal Instruments Corp.

Ward Leonard of Canada Ltd.

Willer Engineering & Sales Co.

Yokogawa Electric Works Ltd.

Wholesale Radio & Electronics Ltd.

The Wind Turbine Co. of Canada Ltd

Vacuum-Electronics Corp.

W. R. Watkins Co. Ltd.

Whittaker Electronics Ltd.

Vitro Corporation

Westmore Inc.

White Radio Ltd.

E. G. Lomas	
Magna Electronics Ltd.	546
McCurdy Radio Industries Ltd.	
B. H. McGregor	437
Measurements Corp.	456
Melcom	530
Mel Sales Ltd. 530	
Millivac Instruments, Inc.	

	h No.
Modular Electronics Ltd.	539
Muirhead Instruments Ltd.	138
Multitone Electronics Limited	AA7
Monnone Liechonics Limited	
	_
National Fibre Co. of Canada	. 338
National Research Council, Radio and Electrical Engineering Division Nilfisk Limited	
Electrical Engineering Division	330
Nilfisk Limited	W-1
Northern Electric Co. Ltd. E-14 &	E-18
Northern Industrial Products	150
rectification indestitut i reductis	137
Pfeiffer Electronic Laboratories	427
Philips Electronics Industries Ltd.,	
Philips Electronics Industries Ltd., Electronic Equipment Group	. 549
Philips Electronics Industries Ltd., Tubes, Semiconductors & Components Depts. 146 &	
Semiconductors & Components Depts. 146 &	§ 150
PIC Design Corp.	244
Polytronics Co.	431
Potter & Brumfield, Division of AMF Canada Ltd	555
Precision Electronic Components Ltd	250
Precision Electronic Components Ltd. Premier Metal Housings Ltd.	
Premier Metal Housings Ltd.	204
Prentice-Hall of Canada, Ltd.	. 345
Probescope Co. Inc.	. 570
Quan-Tech Labs Inc.	574
Dadle Companyate 14d	250
Radio Components Ltd. Radio Trade Supply Ltd.	350
Radio Trade Supply Ltd.	W-2
Radionics Ltd. 451 &	533B
Douglas Randall (Canada) Ltd. 442, 444 &	<b>446</b>
Raytheon Canada Limited	261
Radionics Ltd.451 &Douglas Randall (Canada) Ltd.442, 444 &Raytheon Canada LimitedRCA Victor Company, Ltd.Rest Filter States and States	349
Rentrew Electric Lo. Ltd., IKL Resistor Divisio	358
Renfrew Electric Co. Ltd.,	
Struthers-Dunn Relay Division	250
Bogon Bres Inc.	14/ 4
Rogan Bros. Inc.	
	VV-0
Rohn Manufacturing Co.	336
Rohn Manufacturing Co. R-O-R Associates Ltd. 258 &	336
Rogan Bros. Inc. Rohn Manufacturing Co. R-O-R Associates Ltd. 258 & RUF Corporation	155
H. P. Ruggles, Co. Ltd.	E-22
H. P. Ruggles, Co. Ltd.	E-22
H. P. Ruggles, Co. Ltd.	E-22
RUP Corporation	E-22
RUF Corporation H. P. Ruggles, Co. Ltd. Rutherford Agencies Ryerson Institute of Technology	E-22 232 529
RUF Corporation H. P. Ruggles, Co. Ltd. Rutherford Agencies Ryerson Institute of Technology Sealectro Corporation	E-22 232 529
RUF Corporation H. P. Ruggles, Co. Ltd. Rutherford Agencies Ryerson Institute of Technology Sealectro Corporation Sensitive Research Instrument Corp.	E-22 232 529 234 53A
RUF Corporation         H. P. Ruggles, Co. Ltd.         Rutherford Agencies         Ryerson Institute of Technology         Sealectro Corporation         Sensitive Research Instrument Corp.         Shakespeare Co. (Canada) Ltd	155 E-22 232 529 234 53A
RUF Corporation         H. P. Ruggles, Co. Ltd.         Rutherford Agencies         Ryerson Institute of Technology         Sealectro Corporation         Sensitive Research Instrument Corp.         Shakespeare Co. (Canada) Ltd	155 E-22 232 529 234 53A
RUF Corporation         H. P. Ruggles, Co. Ltd.         Rutherford Agencies         Ryerson Institute of Technology         Sealectro Corporation         Sensitive Research Instrument Corp.         Shakespeare Co. (Canada) Ltd	155 E-22 232 529 234 53A
RUF Corporation         H. P. Ruggles, Co. Ltd.         Rutherford Agencies         Ryerson Institute of Technology         Sealectro Corporation         Sensitive Research Instrument Corp.         Shakespeare Co. (Canada) Ltd.         E. J. Sharpe Instruments of Canada Ltd.         D. T. Shaw Company         Sigma Instruments Incorporated	155 E-22 232 529 234 53A W-20 571 343 341
RUF Corporation         H. P. Ruggles, Co. Ltd.         Rutherford Agencies         Ryerson Institute of Technology         Sealectro Corporation         Sensitive Research Instrument Corp.         Shakespeare Co. (Canada) Ltd.         E. J. Sharpe Instruments of Canada Ltd.         D. T. Shaw Company         Sigma Instruments Incorporated         A. C. Simmonds & Sons Ltd.	155 E-22 232 529 234 53A W-20 571 343 341 2 250
RUF Corporation         H. P. Ruggles, Co. Ltd.         Rutherford Agencies         Ryerson Institute of Technology         Sealectro Corporation         Sensitive Research Instrument Corp.         Shakespeare Co. (Canada) Ltd.         E. J. Sharpe Instruments of Canada Ltd.         D. T. Shaw Company         Sigma Instruments Incorporated         A. C. Simmonds & Sons Ltd.         246 &	155 E-22 232 529 234 53A W-20 571 343 341 2250 139
RUF Corporation         H. P. Ruggles, Co. Ltd.         Rutherford Agencies         Ryerson Institute of Technology         Sealectro Corporation         Sensitive Research Instrument Corp.         Shakespeare Co. (Canada) Ltd.         E. J. Sharpe Instruments of Canada Ltd.         D. T. Shaw Company         Sigma Instruments Incorporated         A. C. Simmonds & Sons Ltd.         Sola-Basic Products Ltd.	155 E-22 232 529 234 53A W-20 571 343 341 250 139 E-8
RUF Corporation         H. P. Ruggles, Co. Ltd.         Rutherford Agencies         Ryerson Institute of Technology         Sealectro Corporation         Sensitive Research Instrument Corp.         Shakespeare Co. (Canada) Ltd.         E. J. Sharpe Instruments of Canada Ltd.         D. T. Shaw Company         Sigma Instruments Incorporated         A. C. Simmonds & Sons Ltd.         Sola-Basic Products Ltd.	155 E-22 232 529 234 53A W-20 571 343 341 250 139 E-8
RUF Corporation         H. P. Ruggles, Co. Ltd.         Rutherford Agencies         Ryerson Institute of Technology         Sealectro Corporation         Sensitive Research Instrument Corp.         Shakespeare Co. (Canada) Ltd.         E. J. Sharpe Instruments of Canada Ltd.         D. T. Shaw Company         Sigma Instruments Incorporated         A. C. Simmonds & Sons Ltd.         Sola-Basic Products Ltd.         Spaulding Fibre of Canada Ltd.	155 E-22 232 529 234 53A W-20 571 343 341 250 139 E-8 569
RUF Corporation         H. P. Ruggles, Co. Ltd.         Rutherford Agencies         Ryerson Institute of Technology         Sealectro Corporation         Sensitive Research Instrument Corp.         Shakespeare Co. (Canada) Ltd.         E. J. Sharpe Instruments of Canada Ltd.         D. T. Shaw Company         Sigma Instruments Incorporated         A. C. Simmonds & Sons Ltd.       246 &         Sinclair Radio Laboratories Ltd.         Spaulding Fibre of Canada Ltd.         Stark Electronic Sales Co.	155 E-22 232 529 234 53A W-20 571 343 341 250 139 E-8 E-8 569 237
RUF Corporation         H. P. Ruggles, Co. Ltd.         Rutherford Agencies         Ryerson Institute of Technology         Sealectro Corporation         Sensitive Research Instrument Corp.         Shakespeare Co. (Canada) Ltd.         E. J. Sharpe Instruments of Canada Ltd.         D. T. Shaw Company         Sigma Instruments Incorporated         A. C. Simmonds & Sons Ltd.       246 &         Sinclair Radio Laboratories Ltd.         Spaulding Fibre of Canada Ltd.         Stark Electronic Sales Co.	155 E-22 232 529 234 53A W-20 571 343 341 250 139 E-8 E-8 569 237
RUF Corporation         H. P. Ruggles, Co. Ltd.         Rutherford Agencies         Ryerson Institute of Technology         Sealectro Corporation         Sensitive Research Instrument Corp.         Shakespeare Co. (Canada) Ltd.         E. J. Sharpe Instruments of Canada Ltd.         D. T. Shaw Company         Sigma Instruments Incorporated         A. C. Simmonds & Sons Ltd.         Sola-Basic Products Ltd.         Spaulding Fibre of Canada Ltd.	155 E-22 232 529 234 53A W-20 571 343 341 250 139 E-8 E-8 569 237
RUF Corporation         H. P. Ruggles, Co. Ltd.         Rutherford Agencies         Ryerson Institute of Technology         Sealectro Corporation         Sensitive Research Instrument Corp.         Shakespeare Co. (Canada) Ltd.         E. J. Sharpe Instruments of Canada Ltd.         D. T. Shaw Company         Sigma Instruments Incorporated         A. C. Simmonds & Sons Ltd.       246 &         Sinclair Radio Laboratories Ltd.         Sola-Basic Products Ltd.         Stark Electronic Sales Co.         Strippit Tool & Machine Co.         Syntron (Canada) Ltd.	155 E-22 232 529 234 53A W-20 571 343 341 250 139 E-8 E-8 569 237
RUF Corporation         H. P. Ruggles, Co. Ltd.         Rutherford Agencies         Ryerson Institute of Technology         Sealectro Corporation         Sensitive Research Instrument Corp.         Shakespeare Co. (Canada) Ltd.         E. J. Sharpe Instruments of Canada Ltd.         D. T. Shaw Company         Sigma Instruments Incorporated         A. C. Simmonds & Sons Ltd.         Sola-Basic Products Ltd.         Spaulding Fibre of Canada Ltd.         Stark Electronic Sales Co.         Strippit Tool & Machine Co.         Syntron (Canada) Ltd.         Tasso Agencies, Emile	155 E-22 232 529 234 53A 571 343 341 250 139 E-8 569 237 337 331
RUF Corporation         H. P. Ruggles, Co. Ltd.         Rutherford Agencies         Ryerson Institute of Technology         Sealectro Corporation         Sensitive Research Instrument Corp.         Shakespeare Co. (Canada) Ltd.         E. J. Sharpe Instruments of Canada Ltd.         D. T. Shaw Company         Sigma Instruments Incorporated         A. C. Simmonds & Sons Ltd.         246 &         Sinclair Radio Laboratories Ltd.         Sola-Basic Products Ltd.         Spaulding Fibre of Canada Ltd.         Stark Electronic Sales Co.         Strippit Tool & Machine Co.         Syntron (Canada) Ltd.         Tasso Agencies, Emile         Tektronix, Inc.	155 E-22 232 529 234 53A W-20 571 343 341 2500 139 E-8 569 237 331
RUF Corporation         H. P. Ruggles, Co. Ltd.         Rutherford Agencies         Ryerson Institute of Technology         Sealectro Corporation         Sensitive Research Instrument Corp.         Shakespeare Co. (Canada) Ltd.         E. J. Sharpe Instruments of Canada Ltd.         D. T. Shaw Company         Sigma Instruments Incorporated         A. C. Simmonds & Sons Ltd.         Sola-Basic Products Ltd.         Sola-Basic Products Ltd.         Stark Electronic Sales Co.         Strippit Tool & Machine Co.         Syntron (Canada) Ltd.         Tasso Agencies, Emile         Tektronix, Inc.         The Telegraph Condenser Co.	155 E-22 232 529 234 53A W-20 571 343 343 343 341 250 139 E-8 569 237 337 331
RUF Corporation         H. P. Ruggles, Co. Ltd.         Rutherford Agencies         Ryerson Institute of Technology         Sealectro Corporation         Sensitive Research Instrument Corp.         Shakespeare Co. (Canada) Ltd.         E. J. Sharpe Instruments of Canada Ltd.         D. T. Shaw Company         Sigma Instruments Incorporated         A. C. Simmonds & Sons Ltd.         Sola-Basic Products Ltd.         Sola-Basic Products Ltd.         Stark Electronic Sales Co.         Strippit Tool & Machine Co.         Syntron (Canada) Ltd.         Tasso Agencies, Emile         Tektronix, Inc.         The Telegraph Condenser Co.         Telegraph Condenser Co.	155 E-22 232 529 234 53A W-20 571 343 341 250 139 E-8 569 237 331 331 160 131 170
RUF Corporation         H. P. Ruggles, Co. Ltd.         Rutherford Agencies         Ryerson Institute of Technology         Sealectro Corporation         Sensitive Research Instrument Corp.         Shakespeare Co. (Canada) Ltd.         E. J. Sharpe Instruments of Canada Ltd.         D. T. Shaw Company         Sigma Instruments Incorporated         A. C. Simmonds & Sons Ltd.         Sola-Basic Products Ltd.         Sola-Basic Products Ltd.         Stark Electronic Sales Co.         Strippit Tool & Machine Co.         Syntron (Canada) Ltd.         Tasso Agencies, Emile         Tektronix, Inc.         The Telegraph Condenser Co.         Telegraph Condenser Co.	155 E-22 232 529 234 53A W-20 571 343 341 250 139 E-8 569 237 331 331 160 131 170
RUF Corporation         H. P. Ruggles, Co. Ltd.         Rutherford Agencies         Ryerson Institute of Technology         Sealectro Corporation         Sensitive Research Instrument Corp.         Shakespeare Co. (Canada) Ltd.         E. J. Sharpe Instruments of Canada Ltd.         D. T. Shaw Company         Sigma Instruments Incorporated         A. C. Simmonds & Sons Ltd.         Sola-Basic Products Ltd.         Sola-Basic Products Ltd.         Stark Electronic Sales Co.         Strippit Tool & Machine Co.         Syntron (Canada) Ltd.         Tasso Agencies, Emile         Tektronix, Inc.         The Telegraph Condenser Co.         Telegraph Condenser Co.	155 E-22 232 529 234 53A W-20 571 343 341 250 139 E-8 569 237 331 331 160 131 170
RUF Corporation         H. P. Ruggles, Co. Ltd.         Rutherford Agencies         Ryerson Institute of Technology         Sealectro Corporation         Sensitive Research Instrument Corp.         Shakespeare Co. (Canada) Ltd.         E. J. Sharpe Instruments of Canada Ltd.         D. T. Shaw Company         Sigma Instruments Incorporated         A. C. Simmonds & Sons Ltd.         Sola-Basic Products Ltd.         Sola-Basic Products Ltd.         Stark Electronic Sales Co.         Strippit Tool & Machine Co.         Syntron (Canada) Ltd.         Tasso Agencies, Emile         Tektronix, Inc.         The Telegraph Condenser Co.         Tele-Radio Systems Ltd.         Tenny Engineering Inc.         Tensor Electronic Development Corp.	155 E-22 232 529 234 53A W-20 571 343 341 250 139 E-8 569 237 337 331 160 131 170 532 558
RUF Corporation         H. P. Ruggles, Co. Ltd.         Rutherford Agencies         Ryerson Institute of Technology         Sealectro Corporation         Sensitive Research Instrument Corp.         Shakespeare Co. (Canada) Ltd.         E. J. Sharpe Instruments of Canada Ltd.         D. T. Shaw Company         Sigma Instruments Incorporated         A. C. Simmonds & Sons Ltd.         Sola-Basic Products Ltd.         Spaulding Fibre of Canada Ltd.         Stark Electronic Sales Co.         Strippit Tool & Machine Co.         Syntron (Canada) Ltd.         Tasso Agencies, Emile         Tektronix, Inc.         The Telegraph Condenser Co.         Tele-Radio Systems Ltd.         Tensor Electronic Development Corp.         Terminal Radio International Ltd.	155 E-22 529 234 53A W-20 571 343 341 250 139 E-8 569 237 331 160 131 170 532 568 537
RUF Corporation         H. P. Ruggles, Co. Ltd.         Rutherford Agencies         Ryerson Institute of Technology         Sealectro Corporation         Sensitive Research Instrument Corp.         Shakespeare Co. (Canada) Ltd.         E. J. Sharpe Instruments of Canada Ltd.         D. T. Shaw Company         Sigma Instruments Incorporated         A. C. Simmonds & Sons Ltd.         246 &         Sinclair Radio Laboratories Ltd.         Sola-Basic Products Ltd.         Spaulding Fibre of Canada Ltd.         Stark Electronic Sales Co.         Strippit Tool & Machine Co.         Syntron (Canada) Ltd.         Tasso Agencies, Emile         Tektronix, Inc.         The Telegraph Condenser Co.         Tele-Radio Systems Ltd.         Tenny Engineering Inc.         Tenny Engineering Inc.         Terminal Radio International Ltd.         Texas Instruments Incorporated	155 E-22 232 529 234 53A W-20 571 343 341 139 E-8 569 237 331 160 131 170 532 558 537 W-24
RUF Corporation         H. P. Ruggles, Co. Ltd.         Rutherford Agencies         Ryerson Institute of Technology         Sealectro Corporation         Sensitive Research Instrument Corp.         Shakespeare Co. (Canada) Ltd.         E. J. Sharpe Instruments of Canada Ltd.         D. T. Shaw Company         Sigma Instruments Incorporated         A. C. Simmonds & Sons Ltd.         Sola-Basic Products Ltd.         Sola-Basic Products Ltd.         Stark Electronic Sales Co.         Strippit Tool & Machine Co.         Syntron (Canada) Ltd.         Tasso Agencies, Emile         Tektronix, Inc.         The Telegraph Condenser Co.         Tele-Radio Systems Ltd.         Tenny Engineering Inc.         Tenny Engineering Inc.         Terminal Radio International Ltd.         Texas Instruments Incorporated         John R. Tilton Ltd.	155 E-22 232 529 234 53A W-20 571 343 341 250 139 E-8 569 237 331 160 131 170 532 568 537 W-24 132
RUF Corporation         H. P. Ruggles, Co. Ltd.         Rutherford Agencies         Ryerson Institute of Technology         Sealectro Corporation         Sensitive Research Instrument Corp.         Shakespeare Co. (Canada) Ltd.         E. J. Sharpe Instruments of Canada Ltd.         D. T. Shaw Company         Sigma Instruments Incorporated         A. C. Simmonds & Sons Ltd.         246 &         Sinclair Radio Laboratories Ltd.         Sola-Basic Products Ltd.         Spaulding Fibre of Canada Ltd.         Stark Electronic Sales Co.         Strippit Tool & Machine Co.         Syntron (Canada) Ltd.         Tasso Agencies, Emile         Tektronix, Inc.         The Telegraph Condenser Co.         Tele-Radio Systems Ltd.         Tenny Engineering Inc.         Tenny Engineering Inc.         Terminal Radio International Ltd.         Texas Instruments Incorporated	155 E-22 232 529 234 53A W-20 571 343 341 250 139 E-8 569 237 331 160 131 170 532 558 537 W-24 132 361

Transitron Electronic Corporation of Canada Ltd. 134

E-10

453 A

155

547

455

566 236

256 449

260

235

W-14

232, 234 &

Booth No.

ELECTRONICS AND COMMUNICATIONS, September, 1961

49 50

World Radio History

Mean life is charted as a function of definition of failure, confidence level, temperature, applied voltage, and capacitor rating. With these data, the reliability engineer is enabled to achieve his objectives.

# 1098 Improved Aluminum Electrolytic Capacitors

F. J. Burger and D. M. Cheseldine, The Telegraph Condenser Co. (Canada) Ltd., Toronto, Ontario.

Results are presented of work done at The Telegraph Condenser Co. (Canada) Ltd., Toronto and sponsored by the Canadian Defense Research Board, having as its objective the development of an aluminum electrolytic capacitor with an extended temperature range.

It is demonstrated that etched foil aluminum electrolytics can be made with a performance comparable to that of tantalum foil capacitors, both operating within the temperature range -55 C to +125 C.

Such aluminum electrolytics should compare favorably with plain foil tantalum capacitors in cost, volume and weight per cv, maximum working voltage and absence of strategic materials in their construction.

# 1013 Computer Program for Electro-Mechanical Relay Design and Analysis

P. Nador, Northern Electric Co. Ltd., Montreal, Quebec.

A computer program has been developed for the LPG-30 computer which enables the relay designer to calculate the electrical characteristics of a relay when its structural parameters are given. Its logic is based on a step-by-step analysis of the relation between the variables involved. The program uses the actual hysteresis curve of the iron to perform the calculation and takes care of any change in spring load during operation. It also makes calculations economical by producing a curve of coil current, armature velocity, armature displacement, flux, torque, and some other variables as a function of time, in about one to two hours.

While the method has been developed for wire spring type relays, it can be extended to other types. Work is still in progress to increase the accuracy of the calculation by using a better approximation of the actual magnetic circuit.

# 1122 The IF Circuit Module — A New Type of Component for Communications Receivers

G. G. Armitage and B. Tennent, Ferritronics Ltd., Willowdale, Ontario.

Through the use of coils wound on

subminiature ferrite bobbins, threaded ferrite cup cores and of PADT transistors, the IF strips of communications receivers have been packed into compact, hermetically sealed, pre-tuned components. This ensures built-in optimum performance, reliability and standardization of an important section of such receivers for all frequency ranges and simplifies maintenance.

# 3 RADIO & TV BROADCASTING



# 1051 The Mount Royal Multiple Transmitting Antenna System

N. Tomcio, Canadian General Electric Co. Ltd., Toronto, Ontario.

Due to the topology of Montreal, the best location for transmitting antennas is on top of Mount Royal. To preserve the aesthetic aspects of this park, authorities would permit only one antenna system to be erected. The Canadian Broadcasting Corp., prime owner of the existing antenna support structure atop Mount Royal, prepared specifications for a multiple antenna system which includes 5 TV antennas (some for multiplex operation), 2 FM antennas (4 channels). 4 VHF and 2 UHF comunication antennas, and antennas for 3 microwave systems. The paper discusses the principle design aspects and performance characteristics of the transmitting systems with particular reference to the antennas.

# 1057 Transistorized Switching of Television Video Signals

M. F. Macpherson, RCA Victor Co. Ltd., Montreal, Quebec.

Of the three main switching systems for routing video signals within a television plant, the use of semiconductors offers the greatest number of advantages. Switching can be accomplished more rapidly than with electromechanical relays, and the actual signal paths can be kept to a minimum. Also, the switching action can be automatically related to the system timing so that the transition between pictures can be made to occur in the Vertical interval between television fields. This paper describes a basic switching system which can be expanded to increase the number of inputs and outputs to suit the particular installation. The switching system used at CFTO-TV, Toronto, is used to illustrate one typical end result of system planning where transistorized components are employed.

# 1039 A Design Method for Tuning and Phasing Circuits

R. G. de Buda, Canadian General Electric Co. Ltd., Toronto, Ontario.

This paper deals with tuning and phasing networks for AM broadcast antenna arrays, and with a method which has been developed to design these networks.

An overall antenna network consists of a number of circuit elements in separate locations. Because of this, they are sometimes considered as entities. The new method of analysis, however, considers them all as part of the one network and calculates component impedances by using, as parameters, the components currents (which can be selected by the designer). This method allows accurate control over the component currents and ratings. Also, the greater freedom of design permits the use of assymmetrical tee and pi circuits in preference to tank circuits.

1151 To be announced

# 4 Tutorial Session on PLASMA PHYSICS



1030 The Earth's Plasma Environment C. O. Hines, Defense Research Telecommunications Establishment, Defense Research Board, Ottawa, Ontario. The earth's atmosphere is appreci-

ably ionized from a height of 100 km upwards, while the sun's ionized corona extends as far outwards as the earth and beyond. These two plasma of which at least one is domains dominated by a strong magnetic field provide gigantic natural laboratories for the study of hydromagnetic processes, and their interaction on occasion gives rise to some of the most interesting of terrestrial phenomena. The present paper reviews the current picture of our plasma environment, and outlines some of the processes that are thought to occur within it.

# 1142 Magnetohydrodynamics

J. D. De Leeuw, The Institute of Aerophysics, University of Toronto.

Some fundamental aspects of magnetohydrodynamics will be considered. The inter-action between the flow of a conducting gas and an electromagnetic field has a dual character. In the first place the motion of the gas through the field induces currents which modify the field. Secondly the induced currents modify the flow and also the gas as a consequence of the forces that result from the presence of the induced currents in the mag netohydrodynamic field. The nor

ELECTRONICS AND COMMUNICATIONS, September, 1961

5

dimensional parameters controlling the importance of these distinct interacting mechanisms will be discussed.

A few examples of magnetically influenced gas flows will be given such as the generation of power, the magnetohydrodynamic pump and the possible uses of magnetohydrodynamic principles for the generation of thrust in space vehicles. In addition some laboratory experiments making use of shock-tubes will be mentioned.

## 1143 To be announced

#### 1144 Semiconductor Plasmas

M. Glicksman, RCA Laboratories, Princeton, New Jersey.

Many of the effects peculiar to plasmas, such as avalanche ionization, self-pinching, hydromagnetic waves and various types of instabilities may also be observed in semiconductors. In this case the plasmas will consist of free electrons (or holes) and ions bound to the lattice, or of free electrons and holes. Their behaviour shows both similarities to and differences from that seen in normal gaseous plasmas. Methods of producing semiconductor plasmas and studying their properties are described. Observations of the plasma effects listed above are interpreted and related to our general knowledge of plasma phenomena.

#### 1145 Thermonuclear Plasma

M. P. Bachynski, RCA Victor Co. Ltd., Montreal, Quebec.

The process of obtaining a net energy yield from the "fusing" together of certain light nuclei is a problem of considerable importance in the field of high temperature plasma physics. This paper reviews the attempts which have been made at ignition, control and diagnosis of the thermonuclear fusion reaction. Consideration is given to confinement schemes, stability requirements, energy loss mechanisms, heating and diagnostics of the plasma.





1099 Physical Evaluation of a Polarographic PO<sub>2</sub> Sensor and Its Application as a Hypoxia Warning Device

Institute of Aviation Medicine, Toronto, Ontario.

Details to be announced.

#### 1111 Impedance Measurements and Electrical Stimulation of the Canine Heart during Hypothermia.

J. A. Hopps and O. Z. Roy, Radio and Electrical Engineering Division, National Research Council, Ottawa, Ontario.

Cardiac impedances and stimulation responses of normothermic and hypothermic canine hearts were studied at the Banting Institute, Toronto. As sub-threshold and at defibrillating current levels, impedance varied inversely with current. The depolarized muscle impedance at normal temperature varied from 45 to 60 ohms, for a 2-ampere current. The capacitive reactance of the cell membrane increased the impedance at low frequencies. When current was normalized to a constant value no impedance change was noted in hypothermia.

Interrupted DC bias potentials and conventional square-wave or exponential-decay pulses controlled the heart at lowered temperature, but were unable to sustain blood pressure. Several procedures are reported.

## 1152 The Use of Gamma Ray Pulse Height Analyzers in Medical Research

K. G. McNeill, University of Toronto.

The characteristic gamma radiation associated with many radio-isotopes, in conjunction with sensitive detectors and circuits capable of differentiation between electrical pulses of different sizes, enables one to undertake clinical investigations hitherto difficult or impossible. Descriptions of the appartus necessary and the types of experiment possible are given.

#### 1153 Automatic Time Analysis of Eye Movement Films

E. Llewellyn Thomas and M. R. Howat, Defense Research Medical Laboratories, Toronto, Ontario.

This paper describes appartus for automatically producing a time analysis of the records produced by an optical eye marker head camera. This record consists of an 8 mm motion picture film which shows the scene in front of the subject with a bright spot superimposed upon it indicating his eye fixations and movements.

The film is projected onto a matrix of self-generating selenium cells. As the eye spot moves around the scene, it energizes the cell on which it falls. Thus, through a two-stage transistor amplifier and relay, it controls the recording device. A film produced by the camera will be shown, together with its analysis. 1155 Electromyography of the Diaphragm: Direct Recording Technique in the Rabbit

J. V. Basmajian and W. H. Boyd, Department of Anatomy, Queen's University, Kingston, Ontario.

A long series of rabbits had multiple (up to 16) electrodes implanted in their diaphragms at open operation. Following complete post-operative recovery of the rabbits, the wires leading from these electrodes can be connected to an electromyograph and recordings made along with spirometry under "normal" conditions. A color film demonstrates the techniques of implanting the specially designed electrodes and the experimental procedure for simultaneous spirometric and electromyographic recordings.

# **Tuesday, October 3**

Morning Sessions, 10 a.m. - 12:30 p.m.





#### **1128 Computer Applications**

E. A. Racicot, Remington Rand Ltd., Toronto, Ont.

The general pattern in data processing has been an after-the-fact accounting in traditional areas. However, certain users have transcended conventional application to gain in economy and control. Inventory control problems have underlined the inadequacy of recording only the past.

These and similar breakthroughs have caused an evolution in the concept of data processing to one of a "nervous system" of the organization. As a consequency, there is a demand today for computers which will control increasing company telecommunications, co-ordinate, within hours rather than weeks, the action of an extended organization, and keep crucial control information current.

This paper presents UNIVAC's experience in this area and the type of equipment now available.

1062 The Development and Application of a Conditional Probability Computer

H. C. Ratz, G. H. M. Thomas and R. J. A. Buhr, University of Saskatchewan, Saskatoon, Saskatchewan.

This special purpose computer measures time-weighted frequencies of occurrence of all the possible patterns arising from its five binary inputs. These frequencies are used to estimate certain conditional probabilities which can be used to infer complete input patterns when only partial patterns are presented to the computer.

This computer can be used as an adaptive code-correcting device. For suitable codes, when the input pattern contains an error, the computer will automatically select the nearest of several code words, and will adapt itself to slow change in vocabulary. Another application is optimizing a simple process. This is being done presently for a process simulated by an analog electrical network. Preliminary results are favorable.

## 1053 Direct Experimentation with Adaptive Digital Random Networks

# **G. S. Glinski and J. Therrien**, University of Ottawa, Ontario.

This paper describes an experimental set-up used to study the properties of random digital nets, with regard to their ability to "learn", and their reliability. Transistorized neurons are interconnected at random to form a net which, at the start of experiments, has no well - defined logical properties. The net adjusts its response to correspond to a norm set by the experimenter.

Each learning experiment consists of a learning period and a test period. In the learning period, pulse patterns are applied and the right response forced. In the test period, one checks if the net has learned properly. Investigation of the reliability of the net consists of noting the changes in the properties of the net as some of the cells fail.

The paper describes an experimental net using 16 neurons.

# 1064 Cascaded Switching Networks Two-Input Flexible Cells

K. K. Maitra, Stromberg Carlson, Rochester, New York.

A logically flexible element is one which can be adjusted at will to perform different logical functions at different times. Switching networks constructed of such flexible elements seem to contribute to improved system performance. Especially promising future applications of flexible logic elements lie in the areas of self-organizing networks and adaptive systems.

This paper considers a particular type of adjustable switching network which is structurally a cascade of 2input, 1-output, completely flexible logical cells. The results presented in this paper include the characterization of the class of n-place switching functions realizable by a generalized n-input cascade, test for realizability of an arbitrary n-place function and synthesis of realizable n-place functions by n-input cascaded networks.



1125 A Survey of Four-Layer Semiconductor Switches

**D. H. Lewis, Ferranti-Packard Electric** Ltd., Toronto, Ontario.

The basic principles of operation of four-layer devices are described, using, as far as possible, an equivalent circuit composed of familiar semiconductor devices. This is used to facilitate examination of the pertinent device parameters.

Then a classification of four layer switches is made. Possible conflicts in the device optimization process are examined to emphasize compromise in characteristics which must be accepted.

It is hoped that some information will be available on device failure mechanisms. The paper concludes with a brief discussion of some applications.

#### **1052 Semiconductor Networks**

W. A. Adcock, Texas Instruments Inc., Dallas, Texas.

The formation of complete electrical networks utilizing semi-conductor materials is described. The emphasis has been on digital circuits and the feasibility of forming a limited variety of linear circuits has also been demonstrated.

The semi-conductor network program includes design and manufacture of these devices and application to equipments. The latter effort includes the solving of problems of interconnections, power dissipation, and maintenance at the equipment level.

Semi-conductor networks were initially based upon the design and existing circuits. This capability has been extended by research investigations of semi-conductor phenomena. The most significant applivation may be the unique combination of semi-conductor capabilities with system requirements.

#### 1072 Analysis of Charge Storage in Transistors

J. M. Stewart, RCA Victor Co. Ltd., Montreal, Quebec.

The transient response characteristics of junction transistors are considered, using the concepts of charge control instead of the more usual small-signal parameters. The significance of stored charge in determining the rise, fall and delay times is discussed for nonsaturated operation of transistors, along with the effects of the collector and emitter transition capacitance. The discussion emphasizes the operation of the transistor in the saturation mode. An analysis is presented to show that recovery time from saturation (storage time) of any transistor is characterized by a single time constant T, which determines the excess stored charge which must be extracted from the transistor. Factors governing the value of T. such as bulk and surface lifetime, are discussed. T. is shown to be independent, to a first approximation, of collector current and degree of saturation for all transistor structures except the mesa, but including the epitaxial mesa. Finally, a model is proposed to explain the strong dependence of T<sub>a</sub> on collector current in the mesa structure and a description is given of a simple means of measuring the value of T. for any transistor using a constant current technique.

# 1126 High Precision Fast Switching Tunnel Diodes

H. Schindler, A. G. Stanley and V. Vulcan, General Instrument Corp., Hicksville, Long Island, N.Y.

There is a widespread requirement in the electronics industry for a fastswitching tunnel diode with the peak current held constant to within very close tolerances. Such a device finds application as a threshold switch for industrial control systems and as a trigger pulse generator for precise timing applications. In response to several requests, a germanium tunnel diode with switching times down to 0.5 nsec and peak current constant within  $\pm 2$  per cent has been developed at General Instrument. This paper describes the method of producing the diodes, the controls available over the diode's characteristics, and some possible applications.

# 8 COMMUNICATIONS SYSTEMS — 1



ROOM

1003 Engineering and Systems Advances in 6 Ge Medium-Route Microwave Systems

**F. S. Fraser, Lenkurt Electric Co. of Canada Ltd.**, Vancouver, B.C.

Detailed information is presented to show how design improvements were carried out in IF amplifier, baseband noise and response characteristics, baseband regulators, and power supplies. These improvements will now allow the inherent flexibility of backto-back repeaters, while still meeting long haul requirements for mediumroute microwave systems.

## 1090 Signal Loss Due To Ice, Snow And Leaves In Horizontally Mounted Microwave Antennas

F. R. Willis, Andrew Corp., Chicago, Illinois. The accumulation of foreign material in horizontally-mounted parabolic antennas will produce a serious loss in signal in microwave relay systems. This paper presents the results of a series of tests performed to determine the extent of this loss for ice, snow and leaves. The analysis of these results and a mathematical study give an indication of the cause of the loss.

# 1075 A Baseband Combiner for TD-2 Microwave Systems

E. J. Henley, Western Electric Co., New York, N.Y.

This paper discusses the development of a baseband combiner for use on light-route military and commercial TD-2 microwave systems. Improved signal-to-noise performance, as well as error-free transmission of teletype or comparable data signals were the prime objectives. The design minimizes service interruptions due to equipment trouble as well as operating errors.

## 1019 A New Microwave Tower for Heavy Route Applications

J. E. H. Donovan, Alberta Government Telephones, Edmonton.

When the Alberta Government Telephones were requested to extend their existing microwave network from Edmonton, north to Grande Prairie and to have it completed, for the opening of the Alaska microwave link this year, it became obvious that there would not be sufficient time to locate sites, fabricate and erect self-supporting towers such as used with the TD-2 microwave system. It was, therefore, decided to use guyed towers.

The original requirements were for a minimum tower load of four cornucopia antennas, circular waveguide, filters and associated hardware. Several VHF antennas, and in one or two cases, two 10-ft. paraboloids and other assorted antennas added to the tower load. No more than 1 deg. twist, or  $\frac{1}{2}$  deg. deflection could be permitted under 100 mph wind with tower structure and attachments coated with  $\frac{1}{2}$ in. ice. Slides and photographs will be used with this paper to describe the main construction features of the towers and erection problems. Figures on cost of installation and maintenance will also be given.



# BEAVER

1036 Millimeter Wave Generation Using Ferrites

G. W. Williams and A. W. Smith, Defense Research Telecommunications Establishment, Defense Research Board, Ottawa, Ontario.

Ferromagnetic resonance in ferrite is a nonlinear system which may be used for generating harmonics. A ferrite sample is placed in a waveguide and located in a DC magnetic field which determines its resonant frequency. The microwave magnetic field perpendicular to the DC field drives the sample at resonance, and a second harmonic field is generated parallel to the DC field. Experiments are described at 10 Gc and 35 Gc which produced a maximum output of 20 watts. The effect of sample shape and magnetic properties on the output are of the technique is determined by described. The upper frequency limit available magnetic field, or in some cases, by the internal anisotropy field of the sample.

## 1130 Generation of Microwave Harmonics in an Electrodeless Discharge

**C. B. Swan**, University of Toronto, Toronto, Ontario.

This paper briefly reviews the theoretical basis for the production of harmonic power in a microwave discharge. Previous work is discussed and reasons are suggested for the very poor conversion efficiencies reported. The author has used a 2.9 Gc CW source in the power range 10-50 watts. By containing the discharge in a small quartz vessel, and with special attention given to the configuration of the electric fields, conversion efficiencies of 20 per cent, 5 per cent and 2 per cent have been obtained for the 2nd, 3rd and 4th harmonics respectively.

It is concluded from these experiments that high electric field gradients in the discharge are essential for efficient harmonic generation. The microwave techniques used to obtain these results are described in detail. Problems involved in scaling the device to millimeter wavelengths are considered.

#### 1034 A Microwave Interferometer Using High-Resolution Focussed Beams for Plasma Studies

R. A. Hayami, Defense Research Telecommunications Establishment, Defense Research Board, Department of National Defense, Ottawa, Ontario.

A microwave interferometer using high resolution focussed beams has been developed to study the plasmas created by hypersonic projectiles in ballistic ranges. Large aperture lenses are used to produce a microwave fence normal to the line of flight of the projectile by stacking a number of pencil beams focussed along a vertical axis through the lime of flight. Comparison of the integrated phase shifts in the different beams transmitted through the plasma gives a measure of the diameter of he plasma column, and hence the average electron density. While the system described operates at 35 Gc, with spatial resolution in the focal plane of 0.5" (1.5 times the wavelength), it is adaptable to millimeter wavelengths with correspondingly better resolution.

## 1024 A Hi-Q Open Resonant Cell for Microwave Spectroscopy

J. Cummins, Canadian Armament Research and Development Establishment, Defense Research Board, Quebec, Quebec.

Dielectric rod waveguides operating in the  $HE_{11}$  mode have unique properties which make them particularly suitable for the construction of hi-Q resonators with the additional advantage, for a certain type of spectroscopic work, of being open structures.

Such a cell is studied here systematically as a lossy transmission line. A model is proposed for the mathematical analysis of the resonator by flow graph techniques. A simple measurement procedure is described whereby very high Q can be measured accurately within  $\pm 2$  per cent without recourse to highly stabilized sources.

# 10 CIRCUIT DESIGN



1093 An Improved RC-Coupled Monostable Flipflop

J. Rywak, Northern Electric Co. Ltd., Ottawa, Ontario.

A two-transistor monostable circuit is proposed whose features of interest are its relative insensitivity to temperature effects, noise or transients in power supplies, and its fast recovery after self-reset.

Design equations are derived for use in calculating the "operate" or ON time, and amplitude of tolerable transients in positive and negative power supplies. Typical applications and methods of control are also suggested.

#### 1114 Temperature and Noise Effects in Simple Transistor Choppers

J. H. Simpson, Radio and Electrical Engineering Division, National Research Council, Ottawa, Ontario.

The performance of low-level transistor choppers is analyzed with the help of the large-signal equations of Ebers and Moll. The validity of the theoretical results concerning both magnitude and variation with temperature of the chopper errors is verified by measurements on a dozen modern general-purpose transistors.

Methods of compensating for the errors of one-transistor and two-transistor (balanced) chopping circuits and their variation with temperature are described. The design of a low noise amplifier stage which receives the chopper output is also discussed and an arrangement capable of detecting differences of the order of 0.1 uv between two DC signals is described.

#### 1113 A Direct - Coupled Complemen-

tary-Symmetry Audio Amplifier R. S. Richards, Radio and Electrical Engineering Division, National Research Council, Ottawa, Ontario.

This paper describes the design of a transformerless audio frequency amplifier which operates from a single voltage DC supply and which is able to provide very nearly the maximum power theoretically available from the supply, provided that transistor breakdown voltage and maximum current ratings are not exceeded. At full output power the total harmonic distortion and the intermodulation distortion are less than 0.1 per cent and 1 per cent respectively.

The principal design problem is to satisfy the conflicting requirements of providing full drive to the output stage and of obtaining adequate bias stability; in the solution presented, a separate DC amplifier senses and corrects for changes in bias: this is shown to be a logical and simple development from a well-known two-stage feedback amplifier.

#### 1092 Harmonic Distortion in Transistors at Audio Frequency

E. F. Johnson, Northern Electric Co. Ltd., Ottawa, Ontario.

Input and output transfer characteristics for alloy and double diffused transistors are derived and analyzed for harmonic distortion. The distortion arises from the non-linear form of the transfer characteristics and is found to be expressible as a function of the transistor current gain, base emitter and collector resistances, load and generator resistances and signal amplitude. Grounded base and grounded emitter configurations are studied and graphs suitable for quick evaluation of distortion up to three harmonics are provided. Some numerical examples are quoted.

# Tuesday, October 3

Afternoon Sessions, 2:30 - 5:00 p.m.



#### 1133 The Dissemination of Information for the Toronto Stock Exchange

H. McLachlan, Canadian National Telecommunications, Toronto, Ontario.

This paper provides a brief history of the Toronto Stock Exchange, and describes the three main systems used for dissemination of information to stock brokers. They are: (a) the high-speed stock ticker communications network over which all sales transactions and the latest bid and asked quotations are transmitted to more than 400 tickers located in 75 Canadian and four United States cities; (b) the dial ticker system whereby brokers in Toronto dial a 3-digit stock number to receive a printout of the latest bid and asked prices on 600 of the more active stocks; (c) the automatic quotation display board system, which is an electromechanical display which is automatically up-dated each time a change in bid and asked prices occurs on the trading floor.

NOTICE

A Conference Proceedings will not be published.

### 1134 High - Speed Document Sorting from Magnetic Ink Characters

G. W. L. Davis, Ferranti-Packard Electric Ltd., Toronto, Ontario.

This paper describes the history of the use of bank cheques for payment of accounts and examines the extremely rapid growth of the use of this medium in the last twenty years. The growth pattern has made it necessary to mechanize wherever possible the handling of these documents. The methods by which the actual transfer of funds is made are examined and the way in which a machine readable code was developed are considered in some detail. Following the development of this code the methods of sorting are examined and a comparison was made between the various techniques involving digital and dictionary types of operation. The current state of the art in this field is discussed and the feasibility of incorporating both the sorting and accounting functions in one pass is examined.

Various refinements to suit individual needs are considered and the extreme flexibility which the presence of a code-mark on a cheque offers is described.

World Radio History

1001

1140 Some Problems of Data Processing Applications

R. Fallis, Computing Devices of Canada Ltd., Ottawa.

This paper deals with the barriers and short-comings of some electronic data processing systems' applications that must be overcome if an installation is to be a success. Some of the characteristics of both punched card and electronic data processing systems are discussed.

Management requirements and responsibilities are presented. Certain requirements of data processing and how they affect the type of computer required for a successful operation, are also presented.

#### 1141 The Management Operating System for Manufacturing Industries

**R. Carroll,** International Business Machine Co. Ltd., Toronto, Ontario.

The use of computers for Management Control in the manufacturing industries has developed rapidly in the last two years. One of the most advanced systems is the "management operating system' developed by IBM to assist customers to design systems for Electronic Data Processing Equipment.

This sophisticated production control system illustrates the integration and control of six functions: (1) forecasting, (2) materials planning, (3) inventory management, (4) scheduling, (5) dispatching, (6) operations evaluation.

# 12 SEMICON-DUCTORS --- II



1080 The Utilization of Planar Techniques to Improve Yield and Reliability in Diffused Diode Structures.

**G. P. Zenner**, Northern Electric Co. Ltd., Montreal, Quebec.

In 1960 the first successful manufacture of planar devices was announced. In the planar design of diodes, the device is fabricated in its final configuration during the diffusion operation. The improved characteristics of planar diodes over the conventional diodes is attributed to the location of the junction under a thermally grown passive oxide layer which remains on the finished device.

The fabrication of planar diodes involves various techniques and processing like oxide masking, photo-etching and metalic evaporation.

Electrical measurements taken on finished devices indicated that leakage current is 100 times smaller than in conventional diodes. The breakdown point (i.e. the breakdown voltage) is sharper and more defined. For a large number of diodes made from the same material the voltage-current characteristic is almost identical between wafers.

The planar structure can be used for practically any diode device on the market.

#### 1006 Failure Mechanisms in Mesa and Planar Silicon Transistors

**G. H. Li and A. G. Stanley,** General Instrument Corp., Hicksville, Long Island, N.Y.

Mechanical failure of silicon wafer material in mesa and planar devices can result in increased leakage current, erratic electrical characteristics and open or shorting contacts. Controlled experiments on silicon transistors with wafers of different thicknesses show that the failure rate obeys a Poisson distribution. A special chart has been developed at General Instrument for graphic evaluation of transistor reliability data, and studies show that the failure rate or probability of defect formation is directly proportional to the maximum surface stress.

A high percentage of defects or cracks is introduced during contacting, or gold wire bonding operations. This mainly arises from using too high a bonding pressure. To reduce this, and still obtain satisfactory bonds, an improved aluminum evaporated strip has been developed. The paper includes microphotos of the old and improved strips for comparison.

# 1081 Epitaxial Varactor Diodes for Microwave Power Applications

D. Walsh, Northern Electric Co. Ltd., Montreal, Quebec.

This paper is concerned with the design and fabrication of high voltage breakdown varactor diodes using epitaxial grown silicon. The structure is the diffused mesa type, the junction being located in a thin high resistivity epitaxial layer, which is formed on a very low resistivity substrate by vapor deposition. Arsenic is chosen as the n-type impurity in the substrate so that impurity diffusion into the epitaxial layer from the latter is kept to a minimum. Unlike conventional varactor diodes both low series resistance and high voltage breakdown can be achieved simultaneously. Cut-off frequencies as high as 200 Gc have been obtained with breakdown voltages greater than 30 volts. Applications discussed are harmonic generation and mixers.

1073 An Analysis of the Transient Response of P-N-P-N Devices

J. M. Stewart and J. C. Boag, RCA Victor Co. Ltd., Montreal, Quebec.

In recent years several papers have appeared in the literature describing the design and electrical performance of various types of four-layer p-n-p-n or p-n-p-n two and three terminal semiconductor devices. To a large extent emphasis has been placed on the use of these devices in power applications and, although a few have been designed to carry as much as 50 to 100 amperes of current in the "on" condition. In these power applications, the prime criteria are not switching speed and low storage time. It is the purpose of this paper to describe an investigation of the static and transient characteristics of one of the triode p-n-p-n structures — the Germanium Thyristor, paying particular attention to the question of switching speed. The properties of the electron-injecting collector contact and the electron current gain are described as functions of collector current and temperature, while analytical expressions for the rise, fall and saturation times are derived and compared with measurement. Although this analysis is done specificaly for the thyristor, it is applicable in general to any p-n-p-n structure. Finally the design of a simple blocking oscillator is presented in order to demonstrate the advantages of using p-n-p-n devices in such circuits. The design of a simple triggered nanosecond pulse generator is also described which produces pulses of 50 volts maximum amplitude across 50 ohms with pulse-width controllable from 10 nsec to 1 usec with rise and fall times of 3 nsec and a maximum repetition rate of 5 Mc.





## 1060 Descriptions and Some Design Consideration on a Microwave Radio Relay Equipment

E. Podraczky and M. C. Kiryelejza, RCA Victor Co. Ltd., Montreal.

In modern communications systems, increasing emphasis is being placed on economy. This results in a desire for low initial cost and low operating expense. At the same time, performance is being upgraded, and CCIR standards are specified for the majority of installations. The design engineer is faced with the problem of obtaining the best balance between performance and cost. This paper consists of two parts. The first describes the type RCA MH-300-2 radio equipment and its performance; the design philosophy is outlined in the second part.

The radio equipment described is an FM, 300 voice multiplex channel system operating in the 1700-2300 Mc band. It is capable of carrying monochrome TV signals. With 300 channel loading, the CCIR standard of performance is obtained, and up to 480 channels can be carried with slightly

# reduced performance.

## 1118 A Modern Medium-Route Microwave System

T. W. Purdy, Canadian Motorola Electronics Co., Toronto, Ontario.

A description is given of some of the techniques employed in the design of a new communications system. A basis 240-channel system has capacity doubled using a new 1-for-2 switch permitting one protection channel for two operating channels. The "piggyback" method of coupling this system to one in a different frequency band leads to efficient use of hardware and reduces tower loading requirements. Modern transistorized alarm and control circuits monitor the system operation. The ultimate noise performance of a microwave system can be determined using noise loading techniques. Field results obtained on this system are presented in graphical form.

#### 1004 Multiplex Equipment for Use on Light-Route Radio

H. R. Heron and R. L. Weeks, Lenkurt Electric Co., Vancouver, B.C.

This paper discusses factors to be considered in the design of multiplex for light-route radio, with particular emphasis on reliability, accessibility, carrier frequency synchronization and stackability. Built-in signalling compatible with the present day needs in toll switching plant, yet sufficiently low in cost for these low cross section systems, is also described. Slides and sample units illustrate the mechanical concepts.

# 1069 The Use of Broad-Band Radio for a Studio Transmitter Link

J. E. Konrad, Brown-Boveri (Canada) Ltd., Montreal, Quebec.

This paper describes the application of Brown-Boveri RT6 broad-band radio for use as a studio transmitter link. The major requirements of this equipment are outlined and the relevant specifications given. Special features of the RT6 system are described as they relate to the operational characteristics of the equipment. Brief reference is made to the use of this equipment for multi-channel operation with the type Mk3 multiplex system.





1146 Generation of Millimeter and Submillimeter Waves

**P. D. Coleman**, University of Illinois, Urbana, Ill.

Theoretical and experimental results on the frequency conversion properties of a microwave plasma in the low millimeter range are presented. A simple analytical treatment of the problem yields results which are in excellent agreement with experiment in multipliers up to and beyond the 7th harmonic and in frequency adders.

Recent results on the megavolt electronics approach to submillimeter wave problem are given. Transition radiation, Fabry-Perot resonators, and Cerenkov couplers using scalar and tensor media are discussed. Transition or annihilation radiation beam couplers have now been explored up to the 42nd beam harmonic frequency. Beam excitation of a Fabry-Perot resonator at 35 Gc is described.

### 1147 Propagation of Millimeter and Submillimeter Waves

F. G. R. Warren, RCA Victor Co. Ltd., Montreal, Quebec.

The factors affecting propagation in the millimeter and submillimeter wave region of the spectrum differ from those which are predominant at longer wavelengths. Quantitative differences arise because in this frequency range even the smaller details of structure of both natural and man-made objects may have dimensions of many wavelengths. There are also qualitative differences resulting from absorption bands due to molecular resonances in atmospheric gases at these frequencies.

The significance of these factors in the propagation of millimeter and submillimeter waves is outlined. Guided propagation and plasma effects are discussed briefly.

#### 1148 Masers

J. A. Giordmaine, Columbia University, New York, N.Y.

Details to be announced.

#### 1149 Application of Solid State Materials at Millimeter Wave Lengths

G. S. Heller, Lincoln Laboratories, Massachusetts Institute of Technology, Lexington, Mass.

Details to be announced.



#### 1012 Circuit Design Automation

J. P. Hesler, General Electric Company, Syracuse, N.Y.

This paper describes methods of utilizing computers as tools for the improvement of circuit reliability. It is mainly concerned with the development of programs to solve the equations of synthesis for drift-tolerant circuits. The first step is derivation of equations using "worst-case" design criteria. The second step is programming a digital computer to solve the equations, and the third step is verification of the programs through laboratory measurements. Programs have been written for the following circuit topologies: (1) symmetrical base-return, flip-flops; (2) non-symmetrical, base-return, flip-flops; (3) iterative NAND-NOR circuit; (4) special purpose NAND-NOR circuit. The paper discusses the direct and indirect advantages of the program, and describes three areas in which the work is being extended.

#### 1043 Optimum Design of Sampled-Data Control Systems

**D. W. C. Shen,** Moore School of Electrical Engineering, University of Pennsylvania, Philadelphia, and General Dynamics/Electronics, Rochester, New York.

This paper describes the application of least square filtering and z-transform technique to synthesize the physically realizable transfer function of a feedback control system when random signals corrupted by noise are sampled before filtering. The optimum transfer function cannot be factorized by the conventional method because the expression contains both the continuous and the sampled functions. The difficulty can be circumvented by sampling the expression again, computing the response for positive time only, and then evaluating the limit as the sampling period tends toward infinity. A simple example shows that under least square optimization the holding circuit should be a polygon-approximate predictor.

# 1063 Computer Study of Partially

Neutralized Transistor Amplifiers G. H. Cohen and D. Platnick, University of Rochester, New York.

The "black box" approach to transistor IF amplifier design is most expedient. However, for a satisfactory understanding of the behavior of transistor amplifiers the equavelent circui (inaccurate as it may be) is still use ful. The hybrid pi equivalent circui has been shown to be accurate a frequencies below alpha cutoff.

In the design of narrow band ampli fiers the normal pi equivalent circui is quite valid and leads to simple expressions for potential stability transducer gain and bandwidth. Sim plifying assumptions have been made and results compared with a machine solution using the complete hybrid p parameters.

The paper also discusses the effect that imperfect neutralization in the amplifier configuration has on per formance. When the effects of engineering approximations are known one can devise a logical design procedure based on the equivalent circuit The paper extends analysis to include more than one iterative stage where the effect of imperfect neutralization becomes more pronounced.

# 1021 Two-Variable Feedback Contro Systems

E. V. Bohn, University of Britisl Columbia, Vancouver, B.C.

Two-variable feedback systems are a special class of the more genera multivariable system. They are o particular interest due to their rela tively frequent occurrence in practice Systems of this type have been ana lyzed by Krasovsky using a complex number method and by Newman usin matrix methods. Both of these method are restricted to assymmetrical inter connections.

This paper discusses the use of sys tem eigenvalues as a means of deter mining system stability for a genera multivariable system. If this method is applied to the two-variable assym metrical connection, considerably morinsight into system stability is ob tained. A more direct comparison with single-variable compensation method becomes possible.

# Wednesday, October 4

Morning Sessions, 10 a.m. - 12:30 p.m.





1087 Transmission of Radar Picture Over Telephone Lines by Slowed Down Video

T. W. R. East, Raytheon Canada Ltd. Waterloo.

Video signals from an air traffic con trol radar are converted into a signa of less than 1.5 kc bandwidth in a dual gun storage tube. By suitable modula tion on an audio carrier, this signal is transmitted through a telephone circuit of wirephoto quality. At the receiving end, the signal is detected and written into a second dual-gun storage tube. TV readout is used to display the result on TV monitors. The transmitting and receiving equipment are described, the specification on the telephone circuit given, and overall performance described.

## 1102 Use of the Switched Message Network for Data Transmission K. B. Harris, Bell Telephone Co. of Canada, Montreal.

New techniques are being developed to permit the use of a switched message telephone network for the transmission of data from one business machine to another. They will encompass a broad range of speed capabilities and meet a variety of performance requirements. They will necessitate close co-ordination with the business machine manufacturers to ensure compatibility. A close look will be required to consider: 1) Amplitude frequency response; 2) Net loss; 3) Noise; 4) Envelope delay-frequency characteristics; 5) Compandors and echo suppressors and their turnaround time. The present offerings, classed at Data-phone 100, 200, 400, and 600, are illustrated and their capabilities and limitations discussed.

#### 1007 Comar - A Contour Mapping **Radar System**

H. E. Lustig, General Instrument Ltd., Westbury, Long Island.

COMAR is an airborne radar system for the generation of a terrain elevation contour record. All points on a terrain, whatever their elevation, are located by true vertical projection onto a horizontal reference plane. The paper describes the basic theory of COMAR, a proposed implementation, and the results of an error analysis carried out to establish realistic expectations for vertical and horizontal location capabilities.

1074 Synthesis of an Optimal Set of Radar Track-While-Scan Smoothing Equations

T. R. Benedict and G. W. Bordner, Cornell Aeronautical Laboratory, Buffalo, N.Y.

Performance-measure are described which realistically reflect both noisereduction and manoeuver - following capability of radar track - while - scan system. Illustrations are given which compare various smoothing equations on the basis of this per performancemeasure. Finally, a set of position and velocity tracking equations is synthesized by a calculus - of - variations technique. The synthesized set is

optimum for both position and velocity tracking within the given performance sense, in the class of all fixed parameter, linear tracking equations. The resulting optimally synthesized set characterizes the commonly termed " $\alpha - \beta$ " tracker.

# **17** RELIABILITY





# 1027 Application of Parts in Military **Electronic Equipments**

A. P. Harris, Canadian Military Electronics Standards Agency, Dept. of National Defense, RCAF, Ottawa, Ont.

The "application" of parts is defined as matching the performance of parts to the conditions of stress they encounter inside the equipment under field conditions. The stress conditions are fundamentally electrical and environmental. The natural and induced environments are discussed and the deterioration of parts under these conditions reviewed. The steps to correct application are mentioned. When the equipment specification states a quantitative reliability requirement the problem is complicated by the necessity for determining the failure rate of each part and assessing its contribution to the failure rate of the equipment.

# 1086 The Exponential Failure Distribution as Related to Reliability

J. T. Hanes, Canadian Arsenals Ltd., Toronto, Ontario.

This paper explains why the failure rates of component parts must be known in order to predict the Mean Time Between Failures of an equipment design. The exponential distribution is desirable for the designer and there is evidence that it is found in practice. The exponential case is described and mean life derived. Parts life tests are dealt with and confidence limits of life estimates simply explained. Limitations of the exponential hypothesis are discussed. The replacement type life test is considered and related to the equipment life test. The paper is given from the engineer's standpoint without attempting any advanced statistical mathematics.

#### 1023 A Critical Review on the Reliability of Components

A. Simoni, Precision Electronic Components (1956) Ltd., Toronto, Ontario.

The tendency of individuals and committees in charge of determining reliability of components is to use mass test procedures. And it has been suggested that manufacturers should

be obliged to test their components in large quantities to provide statistical information. However, the economics of large-scale testing are such that it is not practical to test components for more than one stress condition, namely load life. This provides no information on other stresses which can lead to failure.

This paper presents some examples of failures in components due to stresses other than load life. It also suggests solutions to the problem of determining quality and reliability of components.

#### 1132 Some Aspects of Accelerated Life Testing

G. Lengyel, Ontario Research Foundation, Toronto, and H. Lysons, Secretary, Electr. Component Research and Development Committee, Defense Research Board, Ottawa, Ontario.

The possibility of carrying out an accelerated life test depends on the existence and knowledge of a mathematical relationship between aging factor and life, such as the Arrhenius law. But there are limits af applicability. In functional life testing simulating service conditions, more than one aging factor is applied simultaneously. This causes difficulties in evaluation of test results, and comparison of data from different laboratories becomes almost impossible even when tests are carried out under rigorously specified conditions. Application of one aging factor at a time yields more fundamental knowledge.

Failure mechanisms deserve considerable attention, as they may give valuable information to improve the quality and reliability of the product. The failure mechanism must also be known to set up reasonable failure criteria for the life test. This paper gives an example for an ambiguous failure criterion from experience with transformers at Ontario Research Foundation. The paper also discusses economy of life tests. The main cost factors are the time required for a test and the number of samples to be tested. Increased acceleration of testing, and its limits are described.

**18** ANTENNAS & PROPAGATION



1031 Experimental Frequency - Stable Transmissions at 80 kc from a Transmitter at Ottawa

J. S. Belrose, Radio Physics Laboratory, Defense Research Telecommunications Establishment, Defense Research Board, Ottawa, Ontario.

The accuracy of frequency comparison of distant radio wave transmissions is limited by doppler shifts caused by ionospheric variations. At HF, the doppler shift introduces errors of the order of 1 part in 107 to 108, but in the VLF and LF range, the reflecting layers of the ionosphere are quite stable throughout large portions of the day, and frequency comparison is often possible within a few parts in 1010 or 1011. The Radio Physics Laboratory is operating an experimental frequency-stable 80-kc transmitter at Ottawa, and phase variations of the received signal at Churchill are being recorded. From the recordings, the mean relative drift between the terminal oscillators can be obtained, and the departures of the phase from that predicted by the mean drift curve are due almost entirely to propagation variations. These results are discussed, and some effects of ionospheric disturbances are indicated. The main emphasis of the paper is, however, concerned with methods of phase comparison, a subject of wide-spread, current interest because of application to world-wide time-frequency synchronization.

#### 1032 Frequency Sounding as an Aid to Air-Ground HF Communications

J. P. Murray and G. W. Jull, Defense Research Telecommunications Establishment, Defense Research Board, Ottawa, Ontario.

Recent trials have demonstrated the effectiveness of ionospheric sounding as an aid to HF air-ground communications, particularly on long northern flights at auroral zone latitudes during ionospheric disturbances. Sporadic E modes of propagation were found to be useful for HF communications for a large percentage of the time during severe disturbances, when normal modes of propagation had failed. Reception quality on any one assignment often changed considerably in short periods of time, and complete blackouts across the HF band were experienced. To minimize the effect of blackouts, it was necessary to pass traffic with minimum delay when suitable propagation conditions were found by sounding.

## 1117 Radiation Patterns and Impedance of a VHF/UHF Dipole Antenna Inside a Supporting Tower

J. Y. Wong, Radio and Electrical Engineering Division, National Research Council, Ottawa, Ontario.

The problem of a vertical dipole antenna located inside a metal latticetype tower is investigated. In order to compute the radiation pattern, the actual configuration is approximated by an idealized two-dimensional model. The analysis assumes that the longitudinal tower members are small and act as uniform scatterers. Results of pattern and impedance measurements are presented for practical towers of triangular and rectangular cross section to demonstrate the feasibility of this type of antenna structure for providing omnidirectional coverage.

#### 1084 High Speed Analog Simulation of Antenna Arrays

J. Gilbert, Canadian Armament Research and Development Establishment, Defense Research Board, Quebec, Quebec.

This paper describes a high-speed analog simulator for synthesizing twodimensional antenna arrays. The method of simulation utilized enables the computation of the overall amplitude radiation produced by a number of radiators arbitrarily distributed on a plane without placing any restriction on the orientation of their respective radiation patterns. Because of the high frequency response of transistorized computing elements specially designed for the simulator, the radiation characteristics of a given array can



be visually displayed either on a cathode ray tube or a slow pen recorder. The positions and currents of the individual radiators are directly determined by dial calibrated potentiometers. In this manner, trial-anderror design procedures are largely simplified, since the effects of changes on the parameters of the array can be continuously monitored. In practice, the method of simulation has the advantage of requiring only a limited number of basic computing elements for the various problem operations.





A. C. Hudson, Radio and Electrical Engineering Div., National Research Council, Ottawa, Ontario.

A negative-resistance type parametric amplifier operating at 1300 Mc has been designed and built in the laboratories of the National Research Council. The amplifier is of the nondegenerate, variable-capacitance diode type and is pumped at X band. The noise factor of the amplifier and following mixer is 2 db.

The amplifier will be on display, and experience gained in construction and test of this device will be described. Flight trial results and other tests performed on an operating surveillance radar will be presented.

## 1042 Circuit Impedance Effects in a Non-Degenerate Parametric Amplifier

**D. G. Vice,** Northern Electric Co. Ltd., Ottawa, Ontario.

From the general energy relations which have been developed for nonlinear reactive elements under the influence of a high frequency pump and lower frequency signal, it is shown that the terminating impedances presented to each of the various sideband and harmonic frequencies determine the characteristics of the resulting device.

This paper derives some expressions for the energy relationships under various sideband frequency terminating impedance conditions, and then shows how these effects are demonstrated in a practical circuit. Bandwidth and tuning considerations are included.

## 1127 Synthesis of Negative Resistance Amplifiers

Norman L. Weinberg, Applied Physics Group, Air Arm Div., Westinghouse Electric Corp., Baltimore, Md.

This paper presents a synthesis technique for determining the element values and the performance of a negative resistance microwave amplifier utilizing a circulator. The general procedure is based on the synthesis of the input impedance of a lossless network terminated by a negative resistance, after the required impedance is derived from the gain function. The low pass equivalent ladder network is obtained for amplifiers having the Butterworth, Tschebyscheff, and elliptic responses. Application of the synthesis procedure yields the terminating shunt capacitance for the general order Butterworth and Tschebyscheff amplifiers. This leads to expressions for normalized bandwidth and graphs are presented which indicate the bandwidth improvement achieved at the expense of pass band ripple. The technique can be applied to many suitable functions enabling the engineer to synthesize and evaluate the device.

1097 Noise Characteristics of Tunnel Diodes and Tunnel Diode Amplifiers

J. Shewchun, University of Waterloo, Waterloo, Ontario.

This paper examines the basic mechanisms by which a tunnel diode contributes thermal and shot noises to electrical circuits, and hence attempts to establish a limiting criterion on the noise figures of oneport and two-port amplifier configurations. Mathematical expressions are developed to express the noise characteristic of a diode, but it is shown that the work involved in obtaining a numerical evaluation exceeds that involved in obtaining an equally acceptable value through a graphical analysis of a measured characteristic. The importance in having an explicit relationship for the noise characteristic lies in the ability to prescribe physical specifications for manufacturing a tunnel diode giving a minimum noise.

# 20 RADIATION INSTRUMENTA-TION



1154 The Ontario Radiation Protection Laboratory — Equipment and Program

**E. O. Braaten**, Industrial Hygiene Branch, Department of Health, Toronto, Ontario.

The unique construction and specialized instrumentation of The Ontario Radiation Protection Laboratory is discussed in relation to the requirements for measuring radiation from natural and artificially produced radio-active material found near reactors, uranium mines, refineries etc. A general program relating to these objectives is described.

## 1071 Low Noise Transistor Preamplifier for Use with Silicon Junction Alpha Particle Detectors

A. J. S. Davidson, RCA Victor Co. Ltd., Montreal, Quebec.

Some factors in the design of a transistor preamplifier for optimum resolution of pulse heights from a silicon junction particle detector are discussed. The charge amplifier feedback configuration is found preferable to compensate for variation in the detector capacitance. The output noise is calculated, taking into account the detector noise and an analysis is presented of the signal to noise expected of a transistor input stage. The effect of pulse shaping networks on signal to noise ratio is considered for the case where the signal is a decaying exponential waveform. Measurements on an amplifier designed on these principles are described giving a noise line width (f.w.h.m.) of 18 kev with a 12 pf input capacitance.

### 1070 An Alpha Particle Contamination Monitor Using Silicon Junction Detectors

J. C. Boag, RCA Victor Co. Ltd., Montreal, Quebec.

An alpha particle detecting portable monitor has been developed utilizing 8 large area pn silicon junction detectors. The active area of each detector is 2 sq. cm, providing a total area of 16 sq. cm. When used for detection of distributed sources of alpha activity, the sensitive area may be as large as 40 sq. cm depending on the arrangement of the detectors.

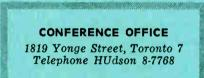
The paper describes briefly the principle of operation of silicon pn junction radiation detectors and discusses suitable input configurations for measuring the detected signal. An analysis is presented of the signal-to-noise ratio readily obtainable using high frequency drift transistors.

The design of a simple linear count rate indicator is described, with a discussion of accuracy expected on random counts. The monitor covers the range 0 to 2 x 10<sup>6</sup> counts per minute in four switched decades, and has been designed to be insensitive to variations in transistor parameters, and temperature in the range  $-30^{\circ}$ C to  $+50^{\circ}$ C.

#### 1135 A High-Speed Analog to Digital Converter

W. F. Korczynski, Computing Devices of Canada Ltd., Ottawa, Ontario,

A newly developed solid state 400channel pulse height analyzer uses an encoder for analog to digital conver-



sion which takes advantage of a twostep process to permit high speed with a relatively low clock frequency. The input signal charges a capacitor to the peak value of the pulse. The capacitor is subsequently discharged in steps equal to 10 channel widths until its potential is reduced to a value corresponding to the 13th channel level. Discharging then proceeds in steps equal to single channel width until the base line potential is reached. A 10-volt pulse, with channel width set at 25 millivolts, is encoded in approximately 50 usec. Excellent linearity is achieved except in the first few channels.

1154 Details to be announced.

# Wednesday, October 4

Afternoon Sessions, 2:30 - 5:00 p.m.

# 21 Panel Discussion on IMPORT & EXPORT PROBLEMS

TOTEM

Moderator: R. Story, Vice-President and General Manager, Radio Valve Co. Ltd., Toronto, Ontario.

A panel of leading executives in the Canadian electronics industry will deal with the various aspects of the import and export of electronic products. Their joint experience gained in discussions with the industry, government, as well as with representatives of the U.S. industry, ensure a highly interesting session on this controversial topic. Panel members are:

W. H. Jeffery, Vice-President and General Manager, Philco Corporation of Canada, Don Mills, Ontario.

W. S. Kendall, Marketing Director, Computing Devices of Canada, Ottawa, Ontario.

# 22 Panel Discussion on EDUCATION



Moderator: Prof. A. D. Moore, Electrical Engineering Department, University of British Columbia, Vancouver, British Columbia. Chairman of the IRE Canadian Region Education Committee.

A panel of experts who are well acquainted with the various types of technical education in electronics and in the placement of the graduates of these courses in both industry and government organizations, will discuss these and other problems involved in choosing a career in electronics. Panel members are:

**B. R. Myers,** Chairman, Department of Electrical Engineering, University of Waterloo, Ontario.

**C. M. Jackson**, Principal, Western Ontario Institute of Technology, Windsor, Ontario.

**R. C. Poulter**, Director of Education, Radio College of Canada, Toronto, Ontario.

W. F. McMullen, Engineering Personnel Manager, Canadian General Electric Co. Ltd., Peterborough, Ontario. H. R. Smyth, Head of Navigational Aids, Radio and Electrical Engineering Division, National Research, Council, Ottawa, Ontario.



A distinguished contributor to electronics in Canada, Major Richardson was the first Chairman of the Cana-dian Section of IRE in 1925.

### Major C. L. Richardson, P.Eng.

# In retrospect

"looking ahead" and "forward thinking" are catch phrases of our times . . . occasionally, a pause to look back is in order . . . this invited article by a distinguished Canadian engineer provides such an interlude ... Editor

My father, the late Prof. C. G. Richardson, F. G. S., onetime head of the Department of Chemistry, Ontario Veterinary College, once remarked: The great industrial revolution in England took place during the lifetime of his father, and that the greatest scientific progress had taken place during his own lifetime. I might likewise say "The development and progress in the science of wireless communication and its concomitant fields, now covered by the generic term "Electronics" has occurred during my lifetime."

The inquiring minds, who over a period of time, contributed their bits and pieces of knowledge to the mosaic extend as far back to the year 1729 in England, when Stephen Gray gathering together threads of prior knowledge, in pointing out the difference between conductors and insulators of electricity.

Following along the years, we come to the contributions of many inquiring minds, each investigating phenomena; formulating theories; laws, and often producing crude apparatus of demonstration. The list is long and distinguished: Volta's chemical battery in 1793; Humphrey Davy's 200 cell battery at the Royal Institution in 1809 to demonstrate the effects of high voltage; and many others. From 1813 followed the work of Oersted, Ohm. Ampere, Leyden, Wallaston and Arago. By 1830, the genesis of wire telegraphy began.

Farraday and Henry's work led to that of Heinrich Ruhmkoff in 1851, and the development of the Ruhmkoff coil, now known as an induction coil.

Facsimile of the original Articles of Association of the Canadian IRE Section.

This was the basic instrument for the production of Hertzian waves in 1887. and is the point of departure from wire to wireless telegraphy.

From thereon followed the investigations into the phenomena of high frequency oscillations by such scientists as Lord Kelvin, Clerk Maxwell, Kirchoff, Pupin, Edison and John Stone.

The story of wire telephony begins with Alexander Graham Bell's telephone in 1876, and its development and expansion together with wire tele-



# The Canadian Section -The Institute of Radio Engineers

Whereas - there are a considerable number of members of the Institute of Radio Engineers, resident in Canada, and ~

- Whereas in order to obtain greater co-operation in the practice of the Radio Art, and to extend the interests of the Institute, a
- the Radio Art, and to extend the interests of the Institute, a section has been duly organized as per Section Dy-Laws of Che Institute of Radio Engineers, and ~ Whereas at the organization of said section held on the 2nd of October-1923, in the Iluditorium of the Ward St Works of the Canadian Cleneral Electric Co., Itd. Coronto, Canada, it was by unanimous vote ~ Presolved-that the Board of Direction of the Institute be petitioned to authorize the formation of this Section, and the the
- and that the~
- Board of Direction shall be pleased to permit this Bection, to be known as-
- The Canadian Section of Che Institute of Radio Engineers



ELECTRONICS AND COMMUNICATIONS. September, 1961

graphy was both on a practical and commercial basis. Telephony without wires was to come later.

From Roemer's observation of the eclipses of the moons of Jupiter, he deduced that light travelled at about a speed of 186,000 miles per second, and Maxwell concluded that light waves must be electromagnetic. Hertz detected them; Marconi harnessed them to signalling and Pupin made them the bearers of sound. Thus Bell's work came into the orbit of communication without wires.

In an article, short as this, one cannot digress or detail credit to the work of the many contributors in this field except to bring to notice the highlights of development and the main personages, such as Sir Oliver Lodge, Dr. J. A. Flemming, Wm. H. Preece, Braun, Slaby, Arco, Zennick, R. A. Fessenden, Nikola Tesla, Poulsen, and Prof. Pickard, etc. were the outstanding scientists at this time.

The breakthrough and fundamental element of modern electronics was Dr. Lee DeForest's three element tube in 1907, it was in part developed from Flemming's valve coupled with the Edison effect. It is strange that Edison somehow missed this important development in history. However, the three element tube led a host of investigators on a new round of discovery and we are presented with the names of Arnold, Hazeltine, Hogan, Logwood, Langmuir, Morecroft and Espenchied I came into the picture when

Marconi sent the letter "S" across the Atlantic, from St. John's, Newfoundland to Poldhu in Cornwall on Dec. 21, 1901. The world was electrified in 1909 by the "Republic" and Jack Binns in the rescue operations, the first time at sea. I followed the developments through publications and experimentation to the years 1914. I made most of the apparatus by hand, from crystal detectors, coherers, to magnetic detectors or "Maggies". Made my own transmitters, wound induction coils, tuners, jiggers and other equipment. Later experimented with Flemming valves and DeForest's Audios. I still have a pair of N.E. R205-D tubes.

The next breakthrough came when the A.R.R.L. group set up short wave transmissions from the U.S. to Androscoggin, Scotland in December 1921. The results were to direct attention to the use of short wave instead of long wave transmission which was more costly. Short waves lead to the study of skip-distance communication, also it eventually led to microwave techniques.

From now on there appeared a new series of study and investigations with the names of people like Dr. G. A. Campbell, F. B. Jewett, E. H. Colpitts, Van der Bijl, Alexanderson, Dubilier, Collins, Meissner, Cady, A. W. Hull, E. W. Kellog, Carl Dreher, A. W. Rice, R. V. L. Hartley, Dr. Goldsmith, and Melville Eastham and R. A. Baker.

Canada had her inquiring minds too, I am reminded of some of them like Alexander Roach, R. A. Weagant, Arthur H. Morse, Col. Arthur Steel, Prof. Rosebrugh, D. P. R. Coats, J. O. G. Cann, Ted Rogers, Keith Russell, Dr. Ormond Solandt, Prof. B. deF. Bailey, and George Eaton.

It will be appreciated, that I have made an inadequate survey of the past. Today, the horizon has expanded enormously which will continue for some time to come. Electronics embraces many fields and now we come to Robert Watson-Watts' Radar, Direction finders, Sonar, Television, complex landing and guidance systems, microwave communications, telemetering systems for space flight to say nothing of computers and self-organizing electronic brains. In one sense we may say the wheel has turned full cycle in which crystal detectors have now become transistors!

To me, it is fascinating to look back over the last decades of progress in the science of electronics. The meeting ground for scientists and engineers from all over the world has been the Institute of Radio Engineers which began its corporate life May 13, 1912. The Canadian Section of this great organization was formed in 1926 and I had the honor of being its first chairman. The 1961 Canadian **Electronics Conference viewed against** these early beginnings, is surely a source of great satisfaction to all those many dedicated persons, who over the years have helped the Institute to achieve its present world-wide status as a senior scientific body.


... on the following pages ... our special Feature Product section ...

a preview of products selected by the exhibitors to be on show at the I.R.E. Exhibition . . . make enquiries directly at booths or circle product numbers on the Reader Service Card, page 91. For other products on display, consult the Product Locator Department beginning on page 77.

For further information on Feature Products use Readers' Service Cards on pages 91 and 92

# **Mixer-preamplifier**

Shown at Booth 533 — Item 2 The smallest available microwave front end assemblies are offered in LEL's new mixer-preamp series, model XBO-8. Combin-



ing an Orthomode mixer and a Nuvistor IF Ing an Orthomode mixer and a Nuvisior IF preamp, the device features small size, low power drain, lower cost and excellent noise figures, less than 8 db in the X-band model. Units with conventional tubes are available in the range of 3.95 to 10.5 KMC. Power gain is 22 db, IF is 30 or 60 Mcs. E. G. Lomas, 227 Laurier Ave. West, Ottawa, Ont.

## Solid tantalum capacitors

Solid fantalum capacitors Shown at Booth 530 — Item 5 Kemets Company's new 75-volt solid tan-talum capacitors, the highest rated units of their kind, have been designed for mili-tary and commercial appleations that re-quire high reliability features combined with miniaturization, and meet or exceed some of the most rigid requirements of MIL-C-26655A. The operating range for the 75 volt capacitors is from  $15^{\circ}$  Ct  $0 + 125^{\circ}$ C. They are furnished in 14 standard EIA capacitance values, ranging from .1 to 15 microfarads in tolerances of  $\pm 20$ , 10, and 5 per cents.

5 per cents. Melcolm, 1969 Avenue Road, Toronto 12, Ontario.

#### Tuned amplifier and null detector


Shown at Booth 25. - Item 8 An unusually versatile and compact in-strument Type 1232-A, measures only  $8'' \ge 5'' \ge 734''$ . In addition to its main use as a



bridge detector with its high sensitivity of bridge detector with its high sensitivity of 1  $\mu$ v it has applications as a preamplifier, a tuned audio amplifier and an audio spectrum analyzer. Completely transistorized and battery operated, the unit is housed in a G-R rack bench cabinet. General Radio Compary, 9 Floral Parkway, Toronto 15, Ont.

# Quadruple flip-flop packages

Shown at Booth 161 - Item 3 Type 4216 is a four flip-flop shift register package with shift and parallel read-in gates. Level inputs are by 1500 ohm capa-



citor diode gates. Two pulse inverters are included to drive each set of the above gates. It may be used for parallel-to-serial conversion. Type 4213 flip-flop package may be used for connections as a shift or buffer resister, and Type 4214 was designed to meet set-reset applications. Digital Equipment Corp., 146 Main St., Maynard, Mass.

# Aluminum solder

Shown at Booth 461 - Liem 6

Shown at Booth 461 — Leem 6 Belling & Lee Ltd. manufacture a rosin ored solder specifically for the soldering of aluminum and the majority of aluminum alloys. It's most successful on light gauge components and wires in the radio industry, but is highly suitable for fluorescent lamp caps made of aluminum. It may be used with an ordinary soldering iron under normal hand soldering conditions. Should be of interest to Radio and Lamp indus-tries, for chassis soldering and also used in lightweight TV cameras. Astral Electric Co., Ltd., 44 Danforth Road, Scarborough, Ontario.

# Analog and digital recorders

Shown at Booth 152 - Item 9 The FR-100C analog and digital recorders feature all solid state electronics, capable of either Direct, FM, PDM or PCM, (serial

and parallel) recording and reproduction, up to 300 KC.

A video loop unit records up to 30 seconds of 4 MC information using a stationary head and 1300 ips tape speed. Ampex of Canada Ltd., 1458 Kipling Ave. North, Rexdale, Ont.

# Slo-Syn translator

Shown at Booth 369 --- Item 4 A pulse-to-step converter called Slo-Syn translator type ST-150 is available for use in programmed positioning, remote position-



ing and indicating applications. This device is designed to convert low level signal pulses or square waves into the correct switching sequence needed to drive a Slo-Syn Syn-chronous Motor at 200 discrete steps per revolution.

The American Superior Electric Co., Ltd., 174 Evans Ave., Toronto 18, Ont.

# Precision breadboard development kits

Shown at Booth 244 - Item 7


Shown at Booth 244 — Item 7 These kits include Precision 1, 2, and 3 gears, ultra precision shafting, adjustable hub clamps, engraved disc and drum dials, miter and bevel gears, miniature-multi-jaw coupling, anti-backlash gear assemblies, shaft hangars, speed reducers, differentials, non-metallic spur gears, fine pitch "certi-fied" racks, universal joints, precision tool components, universal multi-ratio gear box, miniature chain and sprockets, spiroid gears, and adjustable bellows couplings.

and adjustable bellows couplings. PIC Design Corp., 477 Atlantic Ave., East Rockaway, Long Island, N.Y.

# Illuminated push button switch

Shown at Booth 363 - Item 10

Burgess micro switch Model 3AA14, is a solonoid hold push botton switch panel mounted by either barrier or flange mount-operating position if coil is energised. Avail-




ing. Switch may be depressed and held in Ing. Switch may be depressed and held in able with momentary action and alternate action. Circuiting is 2 pole or 4 pole, 5 amps resistive to 250 AC. Four lamps illuminate the display panel which acts as a button for operating switches. Burgess Micro Switch, 5 Brooklyn Ave., Toronto 8, Ont.

For further information on Feature Products use Readers' Service Cards on pages 91 and 92

#### Shaft position coder

Shown at Booth 364 - Item 11 The Kelk shaft position coder Model 541 is an analogue-to-digital converter which accepts a shaft rotation input and delivers



electrical outputs which express the instantaneous angular position of the input shaft in decimal circuit form. It is designed so only one output per decade is possible at any time and ambiguity of output repre-sentation is impossible. Magnetic circuits are used for switching to reduce friction

George Kelk Ltd., 5 Lesmili Road, Don Mills, Ont.

# IF filter test set

Shown at Booths 342, 344 & 350 — Item 14 The Jerrold IF-filter test set Model 1701 is a laboratory or production test instru-ment which is particularly useful in the quantitative and comparative measurement of filters in the 2 to 70 MC range that exhibit dynamic ranges of approximately 80 db. In addition it accurately measures and compares gain, loss and VSWR of other electronic components within the specified range. Test sets with a range to 100 mc are available on special order. An accessory, the Jerrold Model KSB-50 rf bridge will extend VSWR measuring capabilities. Jerrold Electronics (Canada) Ltd., 50 Wingold Ave., Toronto, Ont. Shown at Booths 342, 344 & 350 - Item 14

# Precision RMS decade voltmeter

Shown at Booth 138 - Item 17 Believed to be one of the most accurate AC voltmeters in the world, the Muir-head D-930-A precision RMS voltmeter



has a wide voltage range of 1 mV to 300 V and a useful frequency range of 5 c/s to 100Kc/s. Over the greater portion of this range the measurement accuracy is 0.05 per cent and the reading accuracy over the whole range is 0.025 per cent. Muirhead Instruments Ltd., 677 Erie St., Stratford, Ont.

### Automated soldering machine

Shown at Booth 545 - Item 12 Semi- or completely automated soldering is now possible on many components pro-duced in and for the industrial market with



Kester's universal soldering machine, SD-4 Model 1. This unique soldering machine is designed so the adapters can be varied to accommodate a variety of units to be soldered using Kester "Solderforms" to complete the automation.


Kester Solder Co. of Canada Ltd., P.O. Box 474, Brantford, Ont.

## Precise AC measuring instruments

Shown at Booth 235 — Item 15 YEW model SPF series instruments are designed for use in fields where precise AC measurement is required. These in-struments conform with the requirements for 0.5 per cent portable of the American Standard for Electrical Indicating Instru-ments. They employ a newly designed pure iron cup shield to minimize the external magnetic field influence. Scales are hand-calibrated and fitted with mirrors to eli-minate parallax errors. The instruments are designed to use in a horizontal position. Yokogawa Electric Works, Ltd., 40 Worth Yokogawa Electric Works, Ltd., 40 Worth St., New York 13, N.Y.

Voltage regulator

Shown at Booth 352 - Item 18 Inductrol induction voltage regulators and Sta-Vo-Trol static voltage regulators are now available. Inductrol regulators feature drift-free control, 100 per cent overload



capacity, 97 to over 99 per cent efficiency, and rugged and compact design. The Sta-Vo-Trol regulators feature zenerdiode sens-ing, rapid response, remote sensing, and compact size.

Voltage Regulator Products Div., General Electric Co., 100 Woodlawn Ave., Pittsfield, Mass

## Double vapour diffused junction rectifiers

Shown at Booth 331 - Item 13 Samples shown are from a wide range of double vapor diffused junction rectifiers



manufactured by Syntron (Canada) Limited. Peak inverse voltages cover the range from 50 to 1,500 volts. Units are supplied in various packaging configurations and all feature long operating life, low reverse currents and high rectifier efficiency.

Syntron (Canada) Ltd., 930 Queenston Rd., P.O. Box 10, Stoney Creek, Ont.

### Direct view storage tube

Shown at Booth 145 - Item 16 Shown at Booth 145 — Item 16 The EEV E-702 direct view storage tube is incorporated in a Remscope oscilliscope being used for the display and measurement of intricate electronic information in re-search and measurement laboratories. A series of separate signals can be recorded with this device and maintained for pro-longed periods. A feature of this tube is the storage of half-tone information and this permits the storage of pictorial information. The tube is incorporated in a Teleremscope to permit the electronic scanning of steel strips. strips. Canadian Marconi Co., 1830 Bayview Ave.,

Toronto 17, Ont.

# Miniature circular plugs

Shown at Booth 452 - Item 19 New KPT/KSP line of miniature circular Cannon Plugs are designed to meet re-quirements of MIL-C-26482. KPT general



duty plugs are available in seven shell styles and six service types. KSP plugs are similar, except they feature a non-con-ductive finish and a large flange located for rear panel mounting. Crimp type as well as solder pot contacts are available. Cannon Electric Canada Ltd., 160 Bartley Drive, Toronto 16, Ont.

For further information on Feature Products use Readers' Service Cards on pages 91 and 92

#### Transmission measuring set

Shown at Booth 170 - Item 20 The TMS-0100 swept-band transmission measuring set has been designed to meet the needs of the communications industry



for both initial testing and routine mainto root mining testing and rootine main-tenance. The instrument makes it possible to examine the transmission characteristics within a prescribed frequency band and display these characteristics on a repetitive basis on the face of a cathode ray tube

with long persistance. Tele-Radio Systems Ltd., 3633 Dundas St. W., Toronto 9, Ont.

# Self-supporting communications tower

Shown at Booth 336 - Item 23


The addition of three heavy duty 20 foot sections to the basic, self-supporting Rohn design has resulted in a new 170 foot com-munications tower. This gives the extra height and support needed to increase the rating, so it can be used for bigger and heavier jobe heavier jobs

This has lengthened the towers to new heights which will prove exceptionally valuable in communications construction. Prior to this time the Rokn self-supporting line of towers had a maximum height of 120 feet

Rohn Manufacturing Co., Box 2000, Peoria, ш

# **Communications** test equipment

Shown at Booth 349 - 1 em 26 Developed by RCA for precise measure-ment of performance on high capacity multi-channel telephone microwave relay systems designed to comply with CCIR/



CCITT recommendations. RF sweep gen-erator Type CG-75 features center fre-quency in range 1.6 2.6 kmc; sweep range 0 - 1 kmc; rate 60 cps (int.) or 01 - 2 kc (ext.); amplitude flatness  $\pm 0.1$  dk/50 mc or  $\pm 1$ db/1 kmc; and output 0 - 200 mw. RCA Vivtor Co., Ltd., 1001 Lenoir Street, Montreal, P.Q.

# Fully-transistorized computer

Shown at Booth 242 - Item 21 Designed for complex scientific and engi-neering computations, the powerful stored-program computer. Its solid-state compo-



nents and advanced computer circuits pronents and advanced computer circuits pro-vide reliable, high-speed operation. It con-sists of two modular units, a central process-ing unit and a paper tape reader and punch. Special design features include 20,400 digits of magnetic core storagc. International Business Machines Co. Ltd., Don Mills Road, Don Mills, Ont.

# Precision AC panel meters

Shown at Booth 351 — Item 24 Honeywell has announced extension of its product line to include a broad range of iron vane AC volt meters, ammeters, and milliammeters. They are matched style-wise to the line of DC meters and are available in the following ranges upit meters one to to the line of DC meters and are available in the following ranges: volt meters, one to 800 volts; ammeters, one to 800 amperes; and milliammeters, 10 to 800 milliamperes. The moving iron vane mechanisms feature magnetic damping, impregnated field coils, and selected fixed and moving iron material to provide long, trouble-free operation. Honeywell Controls Ltd., Precision Com-ponents Division, Vanderhoof Ave., Toronto 17. Ont.

17. Ont.

# Hermetically-sealed rotary switch

Shown at Booth E-6 — Item 27 Designed for landing gear applications, this rotary switch manufactured in Canada, has been incorporated in the Canadair CF-104. It's designed with contacts rated at 28 volts DC, 25 amps resistive. Temperature



range is  $-65^{\circ}$  to  $+250^{\circ}$ F. It has passed 10,000 cycles at 60 g's vibration and 1,000 cycles at 100 g's vibration. Two models are available: self-centering model  $35^{\circ}$  switch actuation and non-centering type with 185° travel travel.

Licon Switch Division, Canada Illinois Tools Ltd., 67 Scarsdale Rd., Don Mills, Ont.

#### Transistorized infra-red detector Shown at Booth 241 liem 22

A portable instrument designed to detect faults in high voltage transmission lines, may also be used in a variety of industrial



and research roles to determine temperaand research roles to determine tempera-ture differences or (in modified form) to make accurate temperature measurements One version has been used as an intrusion alarm. The instrument normally may be mounted on a tripod while it is being used. Canadian Patents and Development Ltd., National Research Council, Ottawa Ort.

# Epoxy copolymer dipping compound

Shown at Booth 253 - Item 25

Hysol 5034 is a single component, 100 per Hysol 5034 is a single component, 100 per cent solids eposy compound designed for dip coating. A substantial coating thickness can be applied in one application, with ex-cellent bond strength to steel, aluminum and many other materials. It has an ex-tended tank life. Typical applications include insulating electrical components, e.g. bus bar, capa-citors, coils, etc., and providing metal to metal bonds. This material can also be "B" staged, from a dipping compound to a film adhesive.

adhesive

Hysol (Canada) Ltd:, P.O. Box 53, Station R, Toronto, Ont.

Versatile sweeping oscillator Shown at Booth 534 - Item 28 Ligna-Sweep Model SKV is a 50 cps to 220 mc sweeping oscillator and frequency marker. It provides repetition rate of log and linear sweeps from 0.2 cps to 30 cps, manual frequency control, and high-level



AGC'd RF output. Another oscillator Sona-Sweep Model M is a 20 cps to 200 kc audio sweeping oscillator and frequency marker, which provides sharp pulse type crystal markers, stable sweep widths as narrow as 20 cms


20 cps. Kay Electric Company, Maple Avenue, Pine Brook, N.J.

ELECTRONICS AND COMMUNICATIONS, September, 1961

For further information on Feature Products use Readers' Service Cards on pages 91 and 92

#### Pulse height analyzer

Shown at Booth 469 - Item 29 This 5 Mc analyzer has 256 channels with a dead time of (13+0.2N) microseconds where N is the channel number. Channel



capacity is 65,535 counts and rise and fall times of ADC are 0.6 microseconds or faster, differential linearity is better than  $\pm 2.0$  per cent from channel 3 to 255, while integral linearity is 0.5 per cent or better for the same channel range.

The Glendon Instrument Co. Ltd., 46 Crockford Blvd., Scarborough, Ont.


#### Rotary switch

Shown at Booth 541 - Item 32 Shown at Booth 541 — Item 32 This rotary switch, series 600, has a dia-meter of  $1\frac{1}{4}$ " and was designed to meet MIL-S-3786 A. It's available with ceramic, phenolic or Mycalex sections. The switch can be supplied with adjustable or fixed stops with 30° or 60° indexing. It has up to 12 terminals on each side of the stator of which eight can be insulated. Contact resis-tance is 3 milliohms, current rating is 2 amps at 15 VDC and 250 ma at 110 VAC, and life text is 25,000 cycles minimum.

Centralab Canada Ltd., P.O. Box 400, Ajax, Ont.

### Long-life miniature relay

Shown at Booth 555 - Item 35 A small, rugged, high performance KHP series realy, model 4PDT, adds a new dimen-sion in reliability to electromagnetic switch-ing. This was designed to meet require-




ments of data processing, process control, etc. It is insulated with molded glass rein-forced alkyd and has a life in excess of 100 million mechanical operations. Contact ar-rangements are: 4 Form C (4PDT) and 2 Form Z (2PDT-DB).

Potter & Brumfield, 135 Oxford St., Guelph, Ont.

# Miniaturized DC potentiometer

Shown at Booth 534A - Item 30 The Model PC "PocketPot" is a .05 per cent accurate, miniaturized DC potentio-meter for use as an infinite impedance



calibrator and measuring instrument. Pocket Pot's uniqueness is that in spite of its small size, it is a completely self-contained, high accuracy potentiometer with internal galvanometer, standard reference source and direct "in line" dial readout.

Sensitive Research Instrument Corp., 310 Main St., New Rochelle, N.Y.

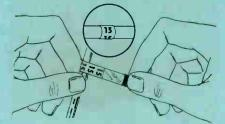
## Filtercons

Shown at Booth 433 - Item 33 This is the name applied to newly de-veloped three terminal, high frequency, low pass filters. Several advantages of the low pass filters. Several advantages of the designs are: the resistive component is magnetically induced and is effective only at high frequencies: negligible DC voltage drop is obtained since the only DC resis-tance present is that of the feed-thru wire itself which is less than 0.01 ohms; and units may be either soldered or bolted to the chastle. the chassis.

Erie Resistor of Canada Ltd., 7 Fraser Ave., Trenton, Ont.

# Self-adhering wire markers

Shown at Booth 159 - Item 36 These self-laminating, self-adhering and precoded E-Z-Code wire markers contain a transparent lamination extension which wraps around and over the coded part to



provide protection. Recommended for use in machine tool wire identification, switches, signals, etc., they are available in several sizes and lengths. They are also resistant to all conventional oils, greases, chemicals, etc

Northern Industrial Products, Ltd., 18 Coldwater Rd., Don Mills, Ont.

# Portable magnetometer

Shown at Booth 360 - Item 31 Type 327 is a sensitive precision instru-ment designed to measure the earth's magnetic field. The instrument was developed



to record observations of inclination, declination, total intensity, orthogonal compo-nent intensity and time variation. Absolute intensity range is 0 to 100,000 gammas; the frequency response of the device is  $0 \cdot 1$  cycle per second.

Canadian Applied Research, P.O. Box 4004, Terminal A, Toronto, Ont.

# Constant temperature oil bath


Shown at Booth 431 - Item 34 Shown at Booth 431 — Item 34 Model 804 constant temperature bath is designed to meet the stringent requirements of ASTM kinematic viscosity test D 445-60. However, it is useful in any application re-quiring precise temperature control. Its range is from 80° to 300°F. A temperature sensitive AC bridge circuit with a resistance thermometer in one arm is used to sense the bath temperature. The elimination of all moving parts and vacuum tubes gives it excellent long-term reliability. excellent long-term reliability.

Polytronics Co., 582 Bathurst St., Toronto 4. Ont.

# **High-speed** relay

Shown at Booth 563 - Item 37

A new Class V mercury-wetted-contact, hlgh-speed relay is available. Designed for use with computers, data-processing and control equipment, the relay has an operate




time of approximately 3 milliseconds. hermetically sealed glass capsule encloses the contact assembly and a small pool of mercury in a pressurized hydrogen atmos-phere. It has a life of more than one billion operations without wear. Automatic Electric Sales (Camada) Ltd., 185 Bartley Drive, Toronto 16, Ont.

For further information on Feature Products use Readers' Service Cards on pages 91 and 92

# Magnetic latching relay

Shown at Booth 238 - Item 38 Type LF magnetic latching crystal can relay is similar in internal design and ex-ternal appearance to the well accepted



Type F. The relay withstands exposure to Type F. The relay winstands exposure to even more severe environmental extremes, provides the "memory" of a latching device, and may be operated with relatively low power input. Two permanent magnets provide latching forces which hold the contacts in either of two stable positions. C. P. Clare Canada Ltd., 840 Caledonia Road, Toronto 9, Ont.

#### High vacuum coating unit

Shown at Booth 338 - Item 41 The Edwards high vacuum coating unit model 12E3 consists of a fully valved high vacuum pumping system developing a cham-ber pumping speed of 80 litres per second. Vacuum instrumentation is a combination of Pirani-Penning Gauge measuring chamber and foreline pressures. High tension power is supplied for ionic bembardment, and low tension power for source heating. A Variac is switched into either of these circuits to give fine control. Accessories are also avail-able to assemble a versatlle system. Edwards High Vacuum (Canada) Ltd., P.O. Box 515, Cumberland Ave., Burlington, Ont.

# Ultra-sensitive multimeters

Shown at Booth 504 - Item 44 The MV-07B is an ultrasensitive current and voltage multimeter, with ranges from 10 uV through 1000 V and 10 uuA through 1 mA. Accuracy is 1 per c-nt for volt ranges

# **Tuning fork resonant relays**

Shown at Booth 164 - Item 39 Stevens-Arnold tuning fork resonant relays are miniature, plug-in components installed at the receiving end of low cost



selective calling or remote control systems These vibrating reed relays operate only when energized at their rated frequency. This unique selective characteristic allows individual control of up to thousands of functions at the receiving end of a cable pair or radio channel. John Herring and Co. Ltd., 3468 Dundas St. W., Toronto 9, Ont.


### High-voltage VHF transistor

Shown at Booth 143 - Item 42 Shown at Booth 143 — Item 42 A high-voltage NPN silicon epitaxial mesa transistor, type 2N707A, has a collector-base voltage rating of 70 volts and a power dis-sipation of 1 watt. It is intended for VHF oscillator and Class-C amplifier applications. Capable of oscillating at frequencies in excess of 600 megacycles, it also features a low typical collector saturation voltage of 18 volts, and collector capacitance of 4 pico-farads. Applications for this transistor is in communications equipment, telemetry, etc. Canadian Motorola Electronics Co., 105 Bartley Drive, Toronto 16, Ont. Bartley Drive, Toronto 16, Ont.

# Studio transmitter program link


Shown at Booth 535 - Item 45

Shown at Booth 333 — from 43 Brown Boveri RT6 studio transmitter pro-gram link may be used as a music link between radio stations and their trans-mitting towers especially in FM installa-tions. It is characterized by small dimen-



and 2 per cent for amp ranges. It has

and 2 per cent for amp ranges. It has individual cal bration controls. The MV-279B ranges from 1 ohm full scale to 2.5 megohms full scale, with an accuracy of 1 per cent with 0.25 per cent accuracy full scale. Millivac Instruments, Inc., Box 997, Schenectady, N.Y.




sions, careful and robust construction, and reliable operation. The frequency range of standard series (RT 646) is 450-470 Mc/s; total number of switchable rf channels is four; maximum frequency deviation is 60 kc/s

Brown Boveri (Canada) Ltd., 1015 Beaver Hall Hill, Montreal, P.Q.

# Oscilloscope plug-in unit

Shown at Booth 160 — Item 40 For viewing up to four signals, either separately or in any combination, the Type M Plug-in Unit offers individual input ampli-




each with its own attenuator, varifiers — each with its own attenuator, vari-able gain, and vertical position controls. Triggered or free-running electronic switch-ing, positive or negative polarity, little or no cable switching ideally suit this 20 mv cm maximum sensitivity preamplifier for multiple-trace work. Tektronix Inc., 3 Finch Avenue East, Willowdale, Ont.

# Paper dielectric condensers

**Paper dielectric condensers** Shown at Booth 131 — Item 43 Supamolds are newly developed paper tubular condensers, the elements being molded into a new plastic material. They are of clean appearance with a closely con-trolled physical size and have been intro-duced to cater for the higher temperatures encountered in modern TV sets. The plastic casing offers good protection against the ingress of moisture and enables the IR of the condenser to remain at a high level the condenser to remain at a high level for long periods under adverse conditions. The Telegraph Condenser Co. (Canada) Ltd., 50 Bertal Road, Toronto 15, Ont.

#### Light route radio

Shown at Booth 559 — Item 46 Type 71 light-route radio is a family of low cost FM radio and associated equipment designed specifically to provide toll grade service for up to 24 multiplex voire chan-nels in the 150, 300 and 450 mc frequency bands and up to 48 channels in the 900 mc



band over distances of up to 10 hops. over shorter distances, but exact number of channels depends on equipment arrangement.

Lenkurt Electric Co. of Canada Ltd., 7018 Lougheed Hwy., North Burnaby P.O., Van-couver, B.C.

For further information on Feature Products use Readers' Service Cards on pages 91 and 92

# Flash photography system

Shown at Bouth 329 - Item 47 The Avro ultra-high-speed flash photog-raphy sytem provides a rugged, flexible, self-contained, two camera photography sta-



tion primarily designed for shadowgraph tion primary designed for shadowgraph applications in hypervelocity ballistic ranges; however it is adaptable to other uses of photographing high speed pheno-mena. Two air-filled spark gaps provide a light pulse of  $1.5 \times 10^{\circ}$  lumens for a dura-tion of 6.2 microseconds.

Avro Aircraft, Malton, Ont.

# Soldering tip cleaning sponge


Shown at Booth W-8 - Item 50

This pure cellulose sponge saves time and This pure cellulose sponge saves time and extends soldering iron tip life. It eliminates tip wear caused by abrasives, and contami-nation caused by use of wiping rags. Fine porosity holds more water and contains no damaging acids. Aluminum tray contains adequate water supply — keeps sponge wet This device cleans while tip is hot, without removing protective solder. The sponge is large enough for all size soldering tips used in industry. in industry.

Hexacon Electric Co., 161 West Clay Ave., Roselle Park, W.J.

# Digital recorder

Shown at Booths 130 & 229 - Item 53 The key feature of this digital recorder is its ability to record the frequency of occurence of 10 or more different events,




and present this in digital form. This allows the device to operate unattended for long periods. The elimination of pens, ink, etc., removes a major area of unrellability under unfavorable environmental conditions com-mon to conventional recorders.

Bach-Simpson Ltd., 1255 Brydges St., London, Ont.

# Voltage reference

Shown at Booth 134 - Item 48 A series of 6.3 volt voltage references with each device certified as to its stability after 1,000 hours of operating is now avail-



able. The certified voltage stability of the devices range from  $\pm 0.01$  per cent to  $\pm 0.002$  per cent. These units can serve as replacements for standard cells in many applications particularly in missiles. Transitron Electronic Sales Corp., 1229 The Queensway, Suite 9, Toronto 18, Ont.


# Microminiature soldering iron

Shown at Booth 558 - Item 51 Shown at Booth 558 — Item 51 Specifically developed for the soldering of microminiature components, this feather-weight electric soldering iron has a heat-ing element rated at only 221/2 watts input. It assures perfect soldered joints even where relatively large "heat sinks" are in-volved. Tip temperature is over  $700^{\circ}$ F. Its features include antiroll baffle — iron remains where it's placed, and simple inter-changeable cooper tips. changeable copper tips.

American Electric Heater Co., 6110 Cass Ave., Detroit 2, Mich.

# Transistor analyzer


Shown at Booth 360 - Item 54 For the ultimate in transistor analysis, Model 3490 offers among other features: three independent power supplies; collector



current to 10 amperes; input currents to 1 ampere; separate input and collector meters (4½") monitor emitter or base; continuously variable emitter or base voltage or current. Len Finkler Ltd., 1794 Avenue Road, Toronto 12, Ont.

### HF transfer voltmeter

Shown at Booths 247 & 249 - Item 49 Ballatine's Model 393 is a transfer device by means of which an unknown AC voltage may be measured with high accuracy in



terms of a DC voltage. Designed so the transfer impedance of the probe is uni-form from 25 cps to 30 Mc, its primary use will be in standards laboratories for calibration of rf signal sources, rf volt-meters, and the frequency response of amplifiers or other devices.

Bayly Engineering Ltd., First Street, Ajax, Ont.

#### Low noise transistor

Shown at Booths 432, 436 & 438 - Item 52 Shown at Booths 432, 436 & 438 — Liem 52 Fairchild announces Type 2N2049 transis-tor which has the lowest guaranteed noise figure of any transitor — germanium or slli-con. It has a passivated surface which reduces low-frequency flicker noise; middle frequency shot noise is masked by the higher signal-to-noise ratio due to the high gain. It also has very low leakage current which allows low current operation for lower noise without biasing difficulties. Lake Engineering Company Ltd., 123 Manville Road, Starborough, Ont.

## Radio termination unit

Shown at Booth 531 - Item 55 This unit provides the following facilities: subscriber service to a CB or automatic telephone exchange; tie line circuit between



two CB or automatic telephone exchanges; and multi-subscriber service into CB switch-boards over long distances, incorporates singing-suppressors and in-band signalling. The unit is supplied in a cabinet using standard 19" racks.

Etelco Canada Ltd., 199 Ashtonbee Road, Scarborough, Ont.

# **Exhibitors & Attending Personnel**

# **IRE Canadian Conference & Exhibition Toronto, Canada - October 2, 3, 4, 1961**

- Abbey Electronics Ltd., 555 Wilson Ave., Downsview P.O., Toronio, Ontario; S. Applebaum, L. McNabb, M. Moore, P. Manion, Wm. MacRae; Booth 142.
- The Ahearn and Soper Company Ltd., 840 Caledonia Road, Toronto, Ont. Booth W-12. Airtron Canada Ltd., 349 Carlaw Avenue, Toronto, Ontario; J. Muller, D. E. Lloyd, L. Albert; Booth 349.
- Alfax Paper & Engineering Company Inc., Washington Street, Westboro, Mass.; Booth 470.
- Alpha Aracon Radio Co. Ltd., 555 Wilson Avenue, Downsview, Ont.; L. McNabb, S. Applebaum, P. Manion, M. Moore, K. Gladstone, B. MacRae; Booth 136.
- Amalgamated Electric Corp., 384 Pape Ave., Toronto, Ontario; Booth 454.
- American Electrical Heater Company, 6110 Cass Avenue, Detroit 2, Michigan; Richard C. Oxley, Robert A. Kuhn, Frank W. Kuhn, Len Finkler; Booth 558.
- Amercan Electronics Laboratories Inc., 121 North 7th Street, Philadelphia 6, Pa.; Booth 562.
- American Superior Electric Co. Ltd., 174 Evans Avenue, Toronto 13, Ontario; J. S. Louden, P. R. James, R. Gibreath, R. E. Spencer, E. Crapser, E. Ziomek; Booth 369.
- Ampex of Canada Ltd., Rexdale, Ontario; J. E. Detlor, Ed Koller, Charles Wirth, Tom Pressley, Charles Norten; Booth 152.
- Amphenol Canada Ltd., 349 Carlaw Avenue, Toronto, Ontario; J. B. Partridge, A. C. Johnston, G. Burgess, James Van Laine, T. Jones, D. Lloyd, L. Albert; Booth 358.

- Toronto, Ontario; J. B. Janthöge, M. G. Johnston, G. Burgess, James Van Laine, T. Jones, D. Lloyd, L. Albert; Booth 358.
  Andrew Antenna Corp. Ltd., 606 Beech Street, Whitby, Ontario; Booth 156.
  Astral Electric Co. Ltd., 44 Danforth Road, Toronto, Ontario; D. W. Rippin, J. R. Hampton, D. Reid, G. G. Smith; Booth 461.
  Atlas Electric Co. Ltd., 44 Danforth Road, Toronto, Ontario; D. W. Rippin, J. R. Hampton, D. Reid, G. G. Smith; Booth 461.
  Atlas Instrument Corporation Ltd., 50 Wingold Avenue, Toronto 19 Ontario; L. C. Bradford, F. W. Sargeant, B. Feldman, A. L. Rosenthal, M. Kusmierak, Miss L. Starnino; Booths 342, 344 & 350.
  Atlas Polar Co. Ltd., 60 Northline Road, Toronto, Ontario; Booths 342, 344 & 350.
  Atlas Radio Corp. Ltd., 50 Wingold Avenue, Toronto, Ontario; Booths 342, 344 & 350.
  Autas Radio Corp. Ltd., 50 Wingold Avenue, Toronto, Ontario; Booths 342, 344 & 350.
  Automatic Electric Sales (Canada) Ltd., 185 Bartley Drive, Toronto 16, Ontario; A. C. Stewart, L. A. Halzelden, J. D. Breedon, B. H. Martin, W. R. Boast, R. W. Lindsey; Booth 563.
  Autotronics, Inc., P.O. Box 208, Florissant, Mo.; Booth 365.
  Aviation Electric Ltd., 200 Laurentian Blvd., Montreal, P.Q.; D. R. Taylor, D. Garbutt, J. H. Crisp, A. Ramsay, J. Teolis, F. Williams, L.L. Jones, A. J. Lewis, L. Balmforth, J. Scholefield, B. Ratcliffe, C. Groebler, Booth 251.
  Avro Aircraft, Malton, Ontario; J. E. Lockyer, L. H. Wise; Booth 329.
  Bach-Simpson Ltd., P.O. Box 484, London, Ontario; J. R. Bach, R. Wilton, H. Leah, G. F. Bates, G. Smith; Booths 130 & 299.
  Barnard Stamp & Stencil Lfd., Hamilton, Ontario; Booth 159.

- Barnes Engineering Co. Inc., Stamford, Conn.; Booth 159,
- Conn.; Booth 159. Bausch & Lomb Optical Co. Ltd., 16 Gros-venor Street, Toronto, Ontario; T. S. Jones, V. Ryland, R. K. Rogers; Booth 141. Bayly Engineering Ltd., Hunt Street, Ajax, Ontario; B. deF. Bayly, H. F. Philp, C. B. Joyce, R. J. Brimbecom, D. L. McPherson, C. E. Doeringer, R. H. Grignon; Booths 247 & 249.

- Beatty Bros. Ltd., Hill Street, Fergus, Ontario; Booth 465.
- Beckman Instruments Inc., Helipot Division, 3 Six Points Road, Toronto 18, Ontario; D. C. McNeely, K. Heller, G. Williams, B. James, L. Harris; Booth 243.
- Beechey Enterprises, 3212 Weston Road, Weston, Ontario; Booth 158.
- Behlman Engineering Company, 2911 Winona Avenue, Burbank, California; Winona Booth 155.
- Belden Manufacturing Company, 415 S. Kilpatrick Avenue, Chicago 44, Illinois; James F. Olson, R. Sharp; Booth 236.
- F. W. Bell inc., Columbus 12, Ohio; Booth 560.
- Bishop Sons & Co. Ltd., 108 Carnforth Road, Toronto, Ontario; Booth 335.
- Boston Insulated Wire & Cable Co. Ltd., 118 Shaw Street, Hamilton, Ontario; Alden C. Davis, Rudolph F. Berner, Stanley Wol-kowski, Edward McCosker; Booth 543.
- Brian Engineering Ltd., 5275 Van Horne Avenue, Montreal, Quebec; Booth 137.
- Brown Boveri (Canada) Ltd., 1015 Beaver Hall Hill, Montreal, P.Q.; H. G. Laett, J. E. Konrad, W. J. Gluck, W. Creighton, M. Colpitts, P. Hopkin, B. Manning; Booth 525 Booth 535.
- Burgess Micro Switch Company, 5 Brooklyn Avenue, Toronto, Ontario; E. J. Mulvey, C. G. Bell; Booth 363.
- Burndy Canada Limited, 1530 Birchmount Road, Scarborough, Ontario; Booth 460.
- Canadian Applied Research Ltd., P.O. Box 4004, Terminal A, Toronto, Ontario; D. J. Dalznell, W. V. O'Leary, G. J. Evans; Booth 360.
- Canadian Astronautical Society, c/o de Havilland Aircraft of Canada, Guided Missile Division, Downsview, Ont.; Booth 500M.
- Canadian Electronics Engineering, 481 University Avenue, Toronto 2, Ontario; H. Price, I. R. Dutton, C. A. King, R. E. Swan, K. Wichcombe; Booth 366.
- Canadian General Electric Co. Ltd., 214 King Street West, Toronto, Ontario; Booth 352.
- Canadian Marconi Company, 1830 Bayview Avenue, Toronto 17, Ontario; Mel Older-shaw, Jim Biscott, Harry Tracey, Ernie Morrison, Len McCormick, George Morton, Art Ferry, Sam Masson, Mike Mandl; Booth 145.
- Canadian Motorola Electronics Company, 105 Bartley Drive, Toronto 16, Ontario; H. M. Pipher, D. Hollingshead, Booth 143.
- Canadian Patents & Development Ltd., National Research Council, Ottawa, On-tario; J. R. Johnson, S. A. Gardiner; Booth 241.
- Canadian Westinghouse Co. Ltd., Electronics Canadian Westinghouse Co. Ltd., Electronics
   Division, Longwood Road, Hamilton, Ontario; F. R. Aitken, J. C. Wilder, J. J.
   Vitali, E. S. Cockle, H. J. Merritt, E. M.
   Hepburn, K. Jenner; Booth 450.
   Canadian Wilbur B. Driver Co. Ltd., 50
   Ronson Drive, Rexdale, Ontario; G. A.
   Fielding, F. J. McCulley, P. R. Flaherty;
   Booth 567
- Booth 567.
- Cannon Electric Canada Ltd., 160 Bartley Drive, Toronto 16, Ontario; George Heath-Wood, Jim Callan, Mike Scott, Gordon Whyte; Booth 452.
- Whyte; Booth 452. Capitol Radio Eng. Institute, Washington, D. C.; Booth 163. Dale Electronics Limited, 18 Curity Avenue, Toronto 16, Ontario; H. Smith, K. Beeby, K. Game; Booth 332.

- Centralab Canada Ltd., P.O. Box 400, Aja Ontario; R. P. Mitchell, D. H. McHug D. W. Noland, W. W. Roseborough; Boot 541
- C. P. Clare Canada Ltd., 840 Caledonia Roa Toronto 19, Ontario; V. H. Ames, R. I Schaeff, A. H. Royce, D. W. McEwer Booth 238
- Collins Radio Co. of Canada Ltd., Bermondsey Road, Toronto, Ont. Ontari Booth 551.
- Conway Electronics Enterprises, 1514 Eglin ton Ave. West, Toronto 10, Ontaria Booths 560 & 576.
- Allan Crawford Associates Ltd., 2 Fine Avenue, Willowdale, Ontario; Allan I Crawford, Olivia Radgett, Bernard I Roberts, James H. Smiley, John W. Zeven bergen; Booths 167 & 169.
- Croven Limited, 500 Beech Street, Whith Ontario; J. P. Jones, F. A. Worsley, W. Kent, H. Eberhardt, L. D. Hart; Booth 27
- CTS of Canada Ltd., 80 Thomas Stree Streetsville, Ontario; R. P. Scott, C. Meredith, A. S. Mackie, J. W. Hanley Booth 370.
- Cushing & Nevell Ltd., 181 Eglinton Av East, Toronto 12, Ontario; J. R. Simpson N. Conklin, N. R. White, D. Patterson, Sommerville, F. Keay; Booth 445.
- Daystrom Limited, 1480 Dundas Highwa East, Cooksville, Ontario; D. R. Best, V Clarke, G. Rosamond, C. H. Rutledge Clarke, G. Booth 528.
- Delevan Electronics Corp., East Auror New York; Booth 165.
- Department of Transport, Ottawa, Ontario Aain Entrance.

- Main Entrance.
  A. Deskin Sales Corp., 1091 Shorecret Avenue, Chomedey, Montreal 40, P.Q. A. Deskin, R. Zanctta, R. Deenan, V. Walters, J. Van Baaren, R. Dalton, M. Family, R. Lapetina; Booths 265 & 269.
  Digital Equipment Corporation, 146 Mai Street, Maynard, Mass.; Stanley C. Olser Harlan E. Anderson; Booth 161.
  Edwards High Vacuum (Canada) Ltd., P.C. Box 515, Cumberland Avenue, Burlington Ontario; P. W. King, G. E. Neapole, J. I. Morgan, F. R. Morgan, B. M. Stockdale Booth 538. Morgan, F Booth 538.
- Boorn 538.
  Bitel-McCullough, Inc., San Carlos, Cal fornia; Booth 556.
  Elder Electronics, 541 Brant Street, Burling ton, Ontario; Booth 544.
  Electro Impulse Labs. Inc., Red Bank, N.J

- Electro Impulse Labs. Inc., Red Bank, N.J. Booth W-16.
  Electro Instruments, 3540 Aero Court, Sa Diego 11, California; Booth 155.
  Electro Sonic Supply Co. Ltd., 543 Yong Street, Toronto, Ontario; Booth 536.
  Electrodesign Ltd., 9124 St. Lawrence Blvd Montreal, P. Q.; Booth 135.
  Electromechanical Products, Markham Road Agincourt, Ontario; A. G. Shack, J. N. DeGroot; Booth 155.
  Electronic Marketing Co. of Canada Ltd 6555 Cote des Neiges Road, Montreal, P.Q. F. Segal, R. Ryan, Wm. Gasoi, M. Mane: L. Vaughn, R. Kendall, D. Buell, E. Lacey Booth W-22.
  Electronic News, New York 3, N.Y.; Boot
- Electronic News, New York 3, N.Y.; Boot W-16.
- ic Research & Development Co 210-Ninth Avenue S.E., Calgary Electronic
- Electronic Research & Development Control, 210-Ninth Avenue S.E., Calgary Alberta; Booth 542.
   Electronics and Communications, Ag Publications Ltd., 450 Alliance Avenue Toronto 9, Ontario; H. E. (Bud) Dallyr Arthur E. (Mick) Maine, Derek Reynolds Bon Wood. Booth 425. Ron Wood: Booth 435.

ELECTRONICS AND COMMUNICATIONS, September, 1961

# **Exhibitors/Attending Personnel**

- EMI-Cossor Electronics Ltd., P.O. Box 525, Dartmouth Nova Scotia; W. Lindow, K. McDonald, W. Garrick, L. Young; Booth
- 266. Erie Resistor of Canada Ltd., 7 Fraser Unterio: J. J. Walsh, enue, Trenton, Ontario; J. J. Wals W. Deacon, E. J. Young; Booth 433. Avenue, F. W. D.
- Esna Canada Ltd., 12 Gower Street, Toronto 16, Ontario; F. G. Complin, P. F. Tyler, P. Brink Weaver, A. Taylor; Booth E-20.
- Etelco Canada Limited, 199 Ashtonbee Road, Scarborough, Ontario; Bryn Jones, M. Vail; Booth 531.
- Ferranti-Packard Electric Ltd., Industr Street, Mount Dennis; G. W. L. Davis, W Industry M. Lower, F. E. Paine, B. P. Hollander, H. H. Fouls; Booth 259.
- Ferritronics Ltd., 157 Willowdale Ave., Willowdale, Ont.; Booth 443.
- Len Finkler Ltd., 1794 Avenue Road, Toronto 12, Ontario; Len Finkler, Bob Rafton, George Welter, Bernie Glucksman, Don McCormack; Booth 360.
- Garrett Manufacturing Co., 4 Racine Rd., Rexdale, Ontario; Booth 153.
- General Instrument F. W. Sickles of Canada Ltd., 151 Weber Street South, Waterloo, Ontario; R. E. Seifert, J. McKerrow, C. W. Ambrose, C. A. Pipe, S. R. Mester, H. Nanson, F. J. Martin, J. Thompson; Booth 459.
- General Radio Co., 99 Floral Parkway, Toronto 15, Ontarlo; Art Kingsnorth, Dick Provan, Bill Galiltis, S. W. DeBlois, F. J. Pfaffmann; Booth 252.
- The Glendon Instrument Company Ltd., 46 Crockford Blvd., Scarborough, Ontario; S. A. Rybb, Ron Brighty, Al Byers, John Peterson; Booths 467, 469 & W-18.
- Peterson; Booms 407, 407 at W10.
  Hackbusch Electronics Ltd., 23 Primrose Avenue, Toronto 4, Ontario; R. A. Hack-busch, J. D. Hackbusch, H. B. Knap, C. W. Cranfield, L. A. Davidge; Booth 129.
- W. Cramend, L. A. Davidge, Boom I.F.
   Hammond Manufacturing Co. Ltd., Guelph, Ontarlo; C. Robinson, H. Iller, R. Brown, E. Britton, G. Godfrey, K. Hammond, L. Hammond, R. Hammond; Booth 441.
- Hellerman Canada Ltd., 44 Danforth Road, Scarborough, Ontario; David Reid, D. W. Rippin, H. Roy Gray; Booth 461.
- John Herring & Company, Ltd., 3468 Dundas Street West, Toronto 9, Ontario; M. L. Jacob, John Herring, Fred Utter, Tom Ure; Booth 164.
- Hewlett-Packard Company, 1501 Page Mill Road, Palo Alto, Calif.; Booth 350.
- Hexacon Electric Company, 161 W. Clay Avenue, Roselle Park, N.J.; Richard O. Johnson, James L. Grindrod; Booth W-8.
- Hickok Electrical Instrument Co., Cleveland, Ohio; Booth 239.
- Honeywell Controls Ltd., Precision Com-ponents Division, Vanderhoof Avenue, Toronto 17, Ontario; W. H. Seeley, J. C. Cowdrey, W. J. Rimmer, J. M. R. Findlay, J. C. Christie, P. J. Hudon, J. C. Wilkins; Booth 351.
- J. Howard & Co. Ltd., 1168 Edgeland Place, Ottawa, Ontario; M. J. Howard, Gene Egan, R. Latin, J. R. Copley; Booth E-4. Μ.
- Hysol (Canada) Ltd., P.O. Box 53, Station B, Toronto, Ontario; Russell H. Smith, David Caven, William Jenner, William Childs; Booth 253.
- The Institute of Radio Engineers, 72 West 45th Street, New York 36, N. Y.; Herbert A. White, William C. Copp; Booth 166.
- Instronics Ltd., P.O. Box 100, 11 Spruce Street, Stittsville, Ontario; Booth 553.
- International Business Machines Co. Ltd., Don Mills Road, Don Mills, Ontario; Booth 242.
- Jerrold Electronics (Canada) Ltd., 50 Win-gold Avenue, Toronto 19, Ontarlo; Booths 342, 344 & 350.

- Kay Electric Company, Maple Avenue, Pine Brook, N.J.; Karl Sturz, James Connor; Booth 534.
- Keithley Instruments Inc., Cleveland, Ohio; Booth 255.
- eorge Kelk Ltd., 5 Lesmill Road, Don Mills, Ontario; G. F. Kelk, H. E. Parkes; Booth 364. George Kelk
- Kemet Company, Div. of Union Carbides Corp., 11901 Madison Avenue, Cleveland 1, Ohio; Booths 530 & 532.
- Kester Solder Co. of Canada Ltd., P.O. Box 1012, 51 Bruce Street, Brantford, Ontario; Booth 545.
- Kistler Instrument Company, 15 Webster Street, North Tonawanda, New York: Booth 155.
- ake Engineering Co. Ltd., 123 Manville Road, Scarborough, Ontario; Art Ainlay, Frank Taylor, Ted Thompson, George Lake Gibson, Ray Turner, Andy Gardner, Ellis Greene, Nick Knowlton, Don McLean; Booths 432, 436 & 438.
- Leesona Corporation, P.O. Box 6088, Prov-idence 4, Rhode Island; W. T. Crocker, W. L. Rainford, C. J. Zaikowski, A. W. Wachta, W. J. Quinn, I. J. Marsh; Booth 522.
- Leland Electric Co. Ltd., 50 Crimea Street, Guelph, Ontario; Booth 466.
- Guelph, Untario, Bostin Lenkurt Electric Co. of Canada Ltd., 7018 North Burnaby P.O., Lougheed Hwy., North Burnaby P.O., Vancouver, B.C.; H. R. Herron, J. B. Tindall, S. T. Luck, R. C. Fawcett, J. L. Mathers; Booth 559.
- Licon Division, Canada Illinois Tools Ltd., 67 Scarsdale Road, Don Mills, Ontario; D. J. McTaggart, E. J. Kernohan, J. Roeser, B. Hincheliffe, W. Mitchell; Booth E-6.
- Litton Industries, Beverly Hills, California; Booth 430.
- Litton Systems (Canada) Ltd., 123 Rexdale Blvd., Rexdale, Ontario; A. E. Kennedy; Booth 458.
- . G. Lomas, 227 Laurier Avenue West, Ottawa, Ontario; E. G. Lomas, L. E. Lomas, V. Allnutt, R. W. Sprague, E. Stromsted; Booth 533. E .
- Magna Electronics Inc., 970 Broady Avenue, Toronto, Ontario; Booth 546. 970 Broadview
- McCurdy Radio Industries Ltd., 22 Front Street West, Toronto, Ontario; G. E. McCurdy, Norm Farr, Graham Fawcett, Ken MacKenzie, Wally Evan-Jones; Booth 245.
- B. H. McGregor, P.O. Box 156, Station H., Toronto 13, Ontario; Booth 437.
- Measurements Corp., Toronto, Ontario; Booth 456.
- Melcom, 1969 Avenue Road, Toronto 12, Ontario; Booth 530.
- Mel Sales Ltd., 1969 Avenue Road, Toronto 12, Ontario; Booths 530 & 532.
- Millivac Instruments, Inc., Box 997, Schenectady, New York; Imik Metzger, Donald Morey; Booth 564.
   Modular Electronics Ltd., Toronto 12, On-
- tarlo; Booth 539.
- Mulrhead Instruments Ltd., 677 Erie Street, Stratford, Ontario; R. W. Watler, Ian H. H. Smith, L. F. Purcer, R. A. Oliver; Booth 138.
- Booth 138. Multitone Electronics Limited, 130 Merton Street, Toronto, Ontario; T. W. Stoddart, G. W. Crossan, M. C. Patterson, H. J. Scheibner; Booth 447. National Fibre Co. of Canada, Ltd., 107 Atlantic Avenue, Toronto 3, Ontario; H. Frankel, S. Sinclair, D. Manley, R. Bogart, A. Christie; Booth 338. National Research Council, Radio and
- ational Research Council, Radio and Electrical Engineering Division, Ottawa, Ontario; G. A. Miller, A. W. G. Johnson; National Booth 330.
- Nilfisk Limited, Willowdale, Ontario; Booth W-1.

- Northern Electric Co. Ltd., 1600 Dorchester Blvd., West, Montreal, P.Q.; A. H. Gregory, C. E. Rickards, G. Woolnough, U. P. Ronald, J. S. Brown; Booths E-14 & E-18.
- Northern Industrial Products, 18 Coldwater Road, Don Mills, Ontario; Jerry Thomp-son, Doug Cunningham, Ken Kiteley; Booth 159.
- Pfeiffer Electronic Laboratories, Box 316, Trenton, Ontarlo; Booth 427.
- Philip Electronics Industries Ltd., Tubes, Semiconductors & Components Depts., 116 Vanderhoof Avenue, Toronto 17, Ont.; D. S. Simkins, P. Bas, V. Cummings, A. Booth, A. Yake, D. C. Morffit, J. Beardall, J. Pounder, R. Clark, K. Johnson, R. Hinze, N. Hill; Booths 146 & 150.
- Philip Electronics Industries Ltd., Electronic Equipment Group, 116 Vanderhoof Ave., Toronto 17, Ontario; A. Hutcheon, J. Valliant, H. L. Pollock, E. Batler, D. R. Stephenson; Booth 549.
- PIC Design Corp., 477 Atlantic Avenue, East Rockaway, Long Island, New York; Charles Keenan, Philip French, Al Mosher; Booth 244.
- Polytronics Co., 582 Bathurst Street, Toronto 4, Ontario; J. Zubko, E. Zubko, A. Wilczewski, B. Binelli; Booth 431.
- Potter, & Brumfleld, Division of AMF Canada Ltd., Oxford Street, Guelph, Ontario; Alan Laws, Garth Millard, Frank Eakin; Booth 555.
- Precision Electronic Components Ltd., 50 Wingold Ave., Toronto 19, Ontarlo; Booth 350.
- Premier Metal Housings Ltd., 5810 Smart Avenue, Montreal, P.Q.; Booth 264.
- Prentice-Hall of Canada, Ltd., 34 Davidson Road, Aurora, Ontario; Wallace Matheson, Eric Campbell, John Davis; Booth 345.
- Probescope Co. Inc., Port Washington, L.I., N.Y.; Booth 570. Quan-Tech Labs Inc., Boonton, N.Y.; Booth
- 574.
- Radio Components Ltd., 50 Wingold Avenue, Toronto 19, Ontario; Booth 350. Radio Trade supply Ltd., Toronto, Ontario;
- Booth W-2.
- Radionics Ltd., 8230 Mayrand Street, Mont-real, P. Q.; Stanley H. Ungar, George G. Beyrouty, Edward S. Zieba, Ray Delcamp; Booths 451 & 533B.
- Douglas Randall (Canada) Ltd., 126 Manville Road, Scarborough, Ontarlo; H. D. Randall, G. E. Geduld, A. I. Reid, P. Douglas Randall (Canada) Ltd., 126 Manville Road, Scarborough, Ontarlo; H. D. Randall, G. E. Geduld, A. I. Reid, P. Perryon, K. Feeney, R. Neill, E. M. Muldoon, J. Gallagher, R. Hurley, I. Goldberg; Booths 442, 444 & 446.
  Raytheon Canada Limited, P.O. Box 8, Waterloo, Ontario; Booth 261.
  RCA Victor Company, Ltd., 1001 Lenoir Street, Montreal, P.Q.; Booth 349.
  Renfrew Electric Co. Ltd., IRE Resistors Division, 349 Carlaw Avenue, Toronto, Ont.; J. W. Barnes, D. E. Lloyd, J. Duns-moor, P. Perrault, M. Hargraves, C. Pelz; Booth 358.
  Renfrew Electric Co. Ltd., Struthers-Dunn

- Renfrew Electric Co. Ltd., Struthers-Dunn Relays Division, 349 Carlaw Avenue, Toronto, Ontario; R. A. Bomer, J. Row-bottom, A. Shelson; Booth 358.

- bottom, A. Shelson; Booth 358.
  Rogan Bros. Inc., 8031 N. Monticello, Skokle, Illinois; J. J. Rogan; Booth W.6.
  Rohn Manufacturing Co., P.O. Box 2000, Peorla, Illinois; R. A. Kleine; Booth 336.
  R-O-R Associates Ltd., 1470 Don Mills Road, Ontarlo; J. S. Root, P. Philliban, R. Hansen, J. Wootten, W. Mainguy, R. Wood, J. Stemler; Booths 258 & 359.
  RUF Corporation, 21 Elm Avenue, Hudson, New Hampshire; Booth 155.
  H. P. Ruggies Co. Ltd., 88 Caroline Street North, P.O. Box 62, Hamilton, Ontarlo; Booth E-22.
  Rutherford Agencies P.O. Box 1012 Ct
- Rutherford Agencies P.O. Box 1013, St.

- Rutherford Agencies P.O. Box 1013, St. Laurent, Que.; Booth 232. Ryerson Institute of Technology, 50 Gould Street, Toronto, Ontario; Booth 529. Sealectro Corporation, 139 Hoyt Street, Mamaroneck, New York; Milan E. Robich, George E. Mohr; Booth 234. Sensitive Research Instrument Corp., 310 Main Street, New Rochelle, N.Y.; Earl Elliott, James Turner, Fred Ball, A1 McGuarrie: Booth 53A. Elliott, James Turner, Fred Ball, Al McQuarrie; Booth 53A. Shakespeare Co. (Canada) Ltd., Rexdale, Ontario; Booth W-20.

- J. Sharpe Instruments of Canada Ltd., 5080 Yonge Street, Willowdale, Ontario; E. 6080 Booth 571.
- . T. Shaw Company, 2340 Lucerne Road, Montreal 16, P.Q.; Booth 343. D.
- Sigma Instruments Incorporated, South Braintree, Mass.; Booth 341.
- C. Simmonds & Sons Ltd., L. Claude Simmonds, David S. Simmonds, G. Douglas Pettifer, W. A. Strangways, W. B. Campion, R. C. Ferguson, D. Ralph Snyder; Booths 246 & 250.
- Singuer; Boorlis 240 & 250. Sinclair Radio Laboratories Ltd., P.O. Box 179, 21 Toronto Road, Downsview, Ontario; P. Yachimec, W. V. Tilson, F. G. Buckles, R. G. Sears, P. Castrucci, E. Adams, T. Nagano, W. M. Pearce, J. Morrison, G. Demkiw, G. Sinclair; Booth 139.
- Sola-Basic Products Ltd., 377 Evans Avenue, Toronto, Ontario; J. R. McGovern, R. J. Bruce, F. C. Snider, J. W Roe, R. French; Booth E-8.
- Spaulding Fibre of Canada Ltd., 70 Coronet Road, Toronto 18, Ontaric; Booth 569.
- Stark Electronic Sales Co., Ajax, Ontario; M. J. Stark, Les Samuel, Larry Simons, Gord Micklewright, Ben Manis, Mrs. F. Moffatt, Mrs. K. Cunningham; Booth 237.
- Strippit Tool & Machine Co., 40 Hanson Road, Brampton, Ontaria; C. Somerton, J. Eimer, H. Cartwright, E. Taylor, J. Rutland, J. Rawlinson; Baoth 337.
- Syntron (Canada) Ltd., 930 Queenston Road, P.O. Box 10, Stoney Creek, Ontario; W. B. Armstrong, A. L. Dean, A. L. Fro-manger, J. S. Plewes, J. W. Potma; Booth 221 manger, J Booth 331.
- Tasso Agencies, Emile, Montreal 25, Quebec. Tektronix, inc., 3 Finch Avenue East, Willowdale, Ontario; Dale Brous, Bill Kladke, Marvin Crouch, Gordon Dickson, Ray Lislecki, Kerm Fleck, Dick Zahn, Lew Loebe; Booth 160.
- The Telegraph Condenser Co., 50 Bertal Road, Toronto, Ontario; Booth 131.

- Exhibitors/Attending Personnel
- Tele-Radio Systems Ltd., 3633 Dundas Street West, Toronto 9, Ontario; I. H. Nixon, P. A. Vatcher, M. E. Laidlaw, I. B. Lennox; Booth 170.
- Tenny Engineering Inc., 1090 Springfield Road, Union, New Jersey; Booth 532.
- ensor Electronic Development Brooklyn 33, N.Y.; Booth 568. Tensor Corp.,
- Terminal Radio International Ltd., New York 11, N.Y.; Booth 537.
- Texas Instruments Incorporated, Dallas, Texas; Booth W-24.
- John R. Tilton Ltd., 51 McCormack St., Toronto 9, Ont.; Booth 132.

- John K. Hildin Eldy, 51 McCollinack St., Toronto 9, Ont.; Booth 132.
  TMC (Canada) Limited, R.R. No. 5, Ottawa, Ontario; D. V. Carroll, H. C. Ashdown, A. G. Sheffield, C. A. White; Booth 361.
  F. V. Topping Electronics Ltd., 94 Laird Drive, Toronto, Ontario; Booth 257.
  Transitron Electronic Corporation of Canada Ltd., 168-182 Albion Street, Wakefield, Mass.; Lawrence W. King, Frank Wilkins, Jay McArthur; Booth 134.
  Universal instruments Corp., 139 E. Frederick Street, Binghamton, N.Y.; P. J. Wilson, F. H. Lawson, J. D. Ahearn, Gary Johnson, T. Gerlock; Booth E-10.
  Vacuum-Electronics Corp., Terminal Drive, Plainview, Long Island, N.Y.; Stanley H. Ungar, Marvin Elsenberg, Howard White; Booth 453A.
  Vitro Corporation, 919 Jesup-Blair Drive, Silver Spring, Md.; Booth 155.

- Voltage Regulator Products Section, General Electric Co., 100 Woodlawn Avenue, Pittsfield, Mass.; S. K. Billingsley; Booth 352.
- Ward Leonard of Canada Ltd., 1070 Birch-mount Road, Box 70, O'Connor Postal Station, Toronto 16, Ontario; W. R. Wiltshire, G. S. Brown, J. L. Proulx, P. Shaw, J. H. Kluge; Booth 547.
- W. R. Watkins Co. Ltd., 41 Kipling Avenue, Toronto 18, Ontario; Booth 455.
- Westmore Inc., Fanwood, N.J.; Booth 566. White Radio Ltd., P.O. Box 463, 41 West Avenue North, Hamilton, Ontario; Booths 232, 234 & 236.
- Whittaker Electronics Ltd., 1171 Whitmore Avenue, Ottawa 3, Ontario; Ernie Whitt-aker, Al Ingram, Ken Tinker, Bob Welsh, Rudy Ferrari; Booth 256.
- Wholesale Radio & Electronics Ltd., 66 Orfus Road, Toronto, Ontario; Booth 449.
- Willer Engineering & Sales Co., 676 Rich-mond Street West, Toronto 3, Ontario; Murray D. Willer; Booth 260.
- The Wind Turbine Co. of Canada Ltd., 145 Lucan Street, Waterloo, Ontario; Booth W-14.
- Yokogawa Electric Works, Ltd., 40 Worth Street, New York 13, N.Y.; Toshi Sasaki, Yugio Horie, Yasuo Karakisawa, Milton J. Stark, Les L. Samuel, Tony Kasperski; Stark, Les Booth 235.

# **IRE news features**

A special Conference presentation



The Executive Committee of the 1961 IRE Canadian Electronics Conference: (sitting, left to right) F. A. Ford, Recording Secretary; F. J. Heath, General Chairman; A. P. H. Barclay, Past Canadian Region Director and representing Bertram R. Tupper, 1961 Region Director; and E. L. Palin, EIA Liaison; (standing, left to right) A. R. Low, Technical Program; T. M. Lynd, Finance; G. G. Armitage, Social Activities; Ross Willmot, Public Relations and Publicity; Grant Smedmor, Conference Manager; R. J. A. Turner, Toronto Section IRE (1959-60); E. Vanderpol, Conference Management. Absent: G. C. Eastwood, Exhibits; L. M. Price, Registration and Reception; T. W. Purdy, IRE Region 8 Liaison; L. C. Simmonds, Vice-Chairman; H. R. Smyth, Awards; and Stuart D. Browlee, EIA Representative.

ELECTRONICS AND COMMUNICATIONS. September, 1961

# **Toronto Section IRE** fall program

The Institute of Radio Engineers, Toronto Section, has formulated its program for the 1961-62 session.

The first meeting will be held on September 11, 1961, at 7:30 p.m. at the Scarborough Field Station of the Meteorological Branch, Department of Transport.

A short address outlining the past history and present status of the Field Station will be given by an official of the station. A guided tour of the facilities including instrument test, radiation and air pollution instrumentation, radiosonde training program, etc., will follow.

The second meeting of the session concerned with microwave techniques, will be held on September 25, 1961.

# IRE displays first solar car



The IRC solar-powered car is the first one in history and will be displayed at the IRE Canadian Electronics Conference. It is planned to use this car to carry important guests of Canada's largest scientific conference and exposition. The raised panel on the roof carries the cells which utilize the sun's power to operate the car.

Highlighting the rapidly growing importance of solid-state devices the first solar-powered car in history is to be displayed at the IRE Canadian Electronics Conference. It is planned use the car to carry important guests of Canada's largest scientific conference and exposition.

The electric automobile, owned and operated by the International Rectifier Corporation, of El Segundo, California (Represented in Canada by Douglas Randall (Canada) Ltd., Booth 442), graphically demonstrates the commercial possibilities of silicon solar cells. Some 10,640 of these cells are mounted on top the 1912-vintage Baker Electric to form the largest solar panel ever assembled. They directly convert sunlight into electrical energy which, through the use of intermediate storage batteries, propels the car.

The cell array occupies an area of 25 square feet and is mounted on a light-weight fiber and plastic honeycomb of a type employed in space vehicles. Total weight of the complete structure is only 45 lb. The theoretical maximum output based upon 12 per cent efficient cells and optimum sunlight conditions is 200 watts. The interim, present standard, uses 5 per cent cells and provides a 100 W output at 115 V open circuit. Cost of the demonstration solar panel is reported to be \$15,000, but IRC forecasts a reduction to \$2,000-\$3,000, on a quantity production basis.

# International interest in the Canadian IRE Conference

Attendance at this year's Canadian Electronics Conference is expected to be at least 9,000 and with strong representation from many countries, especially the United States and the United Kingdom.

In regard to British interest, E & C has just learned that The Department of Trade and Commerce of the office of the Canadian High Commissioner in London, England, have requested copies of the Conference Program to meet the many enquiries that have been made about the conference in that country. Also it is learned that several Russian scientists will be travelling to Toronto especially for the conference.

These, and many other expressions of interest around the world clearly show that the IRE conference, for long, Canada's major scientific event, is now truly achieving international status and recognition.

# Industry future to be explored

"Foreign competition, merchandizing possibilities abroad, and the outlook for the domestic market will be topics of considerable discussion at the Conference," said Grant Smedmor, conference manager.

"As Canada's largest scientific event, the conference will provide an unparalleled opportunity for the Canadian Electronics Industry to demonstrate to Government agencies and the business community its accomplishments and potential."

# **IRE Social Activities**


The main social activities of the IRE Canadian Electronics Conference will be the cocktail party and banquet. George Armitage, Social Committee Chairman, has organized the former as essentially a get-together function and it will be held Monday, October 2. Admission is by ticket.

The main banquet will be held October 3, at 7:30 p.m. in the Queen Elizabeth Bldg. at the CNE grounds. Attendance has been limited to 300 guests. Dr. Lloyd V. Berkner, the International IRE president, will preside at this function.

A tour of the O'Keefe Centre will highlight this year's ladies activities during the conference. Mrs. George Armitage, chairman of the IRE Conference Ladies Social Committee has proposed a less formal set-up rather than an extensive program. Mrs. Armitage has located her headquarters in the Royal York Hotel. Accommodation for delegates is available at a number of excellent Toronto hotels and motels. Reservation should be made in advance.



# Canadian Astronautical Society brings Mercury and Black Brant to IRE show



Canadian research rocket Black Brant II, designed by Bristol Aero-Industries, Winnipeg, in association with CARDE who conducted basic R&D on the Black Brant I, also expected to be on display at the show.

The Mercury space capsule and the Bristol Black Brant research rocket will form the center-piece of The Canadian Astronautical Society's exhibit at the IRE Canadian Electronics Conference. The CAS booth (500M) will be located on the mezzanine floor and, as in previous years, will feature many items of astronautical interest.

The Mercury capsule, supplied to the society by NASA, will be an almost exact replica of the vehicles used in the recent United States sub-orbital shots and the exhibit will be arranged so close scrutiny of the capsule's internal arrangement can be made easily. The Black Brant presented, together with electronic telemetery packages, represents an all-Canadian effort in the research rocket field and were made available to the society by Bristol Aero-Industries, Winnipeg, Manitoba.

It is expected that other Canadian

The illustration shows an earlier version of the Mercury space capsule to be displayed at the Canadian Astronautical Society's booth (500M). Mercury score to date: two manned sub-orbital shots and one orbital un-manned.

# Canadian Conference chosen by several manufacturers for the unveiling of completely new equipment

Several manufacturers have announced that equipment and components never shown before will be displayed at the Canadian I.R.E. Electronics Conference. A brief sampling of some of these is given here. General Radio Co. (Canadian Branch office) of 99 Floral Parkway, Toronto 15, have announced the presentation of eight newly designed electronic instruments at their booth (No. 252). Highlighting these is the type 1130-A Digital Time and Frequency Meter. Newly developed circuitry enables this versatile instrument to count random events. measure frequency ratios compute phaseshifts and measure pulse characteristics in addition to its role as a frequency and time meter. Other instruments include a Vibration Calibrator, a new Frequency Standard and a Tuned Amplifier Null Detector. The Eitel-McCullough Company, (Booth 556) manufacturers of Eimac vacuum tubes will be showing a range of new vacuum tubes including the 3-400Z power triode primarily intended for zero bias Class-B amplifiers in audio or radio frequency applications. In the grounded-gird, cathode driven service, power gains as high as 20 times can be achieved. Another interesting tube to be shown by Eitel is the 4CX250R, a radial-beam tetrode for use in Class AB, amplifiers in situations where severe shock and vibration would preclude the use of other types. Plate dissipation in radio-frequency service with forced air cooling is 250 watts

World Radio History

items will be on show at the booth, including extensible antennas made by De Havilland for a variety of U.S. space vehicles. It has been reported that a full scale model of the Canadian Top-Side Satellite, also using the special antennas, may be available in time for display at booth. Other interesting exhibits on the CAS booth are understood to be forthcoming from the Canadian Armament Research and Development Establishment, Val Cartier, Quebec.



# They made the Conference possible -**IRE** committee members

#### **Executive Committee**

- F. J. Heath, General Chairman
- G. G. Armitage, Social Activities
- A. P. H. Barclay, Past Director, Canadian Region, IRE
- S. D. Brownlee, EIA Representative
- G. C. Eastwood, Exhibits
- F. A. Ford, Recording Secretary A. R. Low, Technical Program T. M. Lynd, Finance
- K. MacKenzie, Toronto Section IRE 1960-61
- R. C. Poulter, Regional Publications
- L. M. Price, Registration and
- Reception T. W. Purdy, Liaison - Canadian
- Region IRE L. C. Simmonds, Vice-Chairman
- H. R. Smyth, Awards
- B. R. Tupper, Director, Canadian Region, IRE
- R. J. A. Turner, Toronto Section IRE 1959-60

Past Chairmen:

- C. A. Norris 1956-57
- Dr. G. Sinclair 1958
- E. L. Palin 1959

#### **Advisory Committee**

- Air Vice-Marshall C. L. Annis, O.B.E., C.D., Air Officer Commanding, Air Materiel Command, RCAF - Armed Services Representative
- Dr. B. G. Ballard, Pres. Engineering Institute of Canada, Vice-Pres. (Scientific), National Research Council
- David Boyd, President **Canadian Aeronautical Institute**

- Dr. George McK. Dick, Past President, Engineering Institute of Canada Rene Dupuis, Vice-President,
- District 10, American Institute of **Electrical Engineers** Dr. G. S. Field, Chief Scientist,
- Defense Research Board
- R. A. Hackbusch, Director of Engineering, Electronic Industries Association of Canada
- James Key, Past President, Electronic Industries Association of Canada
- J. W. Kerr, President, Canadian **Electrical Manufacturers'** Association
- Dr. P. A. Lapp, President, **Canadian Astronautical Society**
- Dr. W. B. Lewis, Vice-President, **Research & Development, Atomic Energy of Canada Limited**
- T. R. McLagan, Past President, **Canadian Manufacturers' Association** Ian F. McRae, President
- **Canadian Nuclear Association**
- D. B. Mundy, Director, Electronics Branch, Department of Defense Production
- F. H. R. Pounsett, President, Canadian Radio Technical Planning Board
- Dr. F. S. Rivers, Chief Director, **Ontario Department of Education**
- Dwight S. Simmons, Past President, Association of Professional Engineers of Ontario
- Prof. G. F. Tracy, Head, Department of Electrical Engineering, University of Toronto
- J. S. Vanderploeg, President, **Canadian Industrial Preparedness**
- Association

# **Downtown Toronto hotel rates**

	APPROXI	MATE RATES		
HOTELS	Single	Twin	Bedsitting	Suites
Downtown				
Royal York	9.50-11.50	13.50-15.50	13.00-20.00	35.00 up
King Edward Sheraton	7.50-10.50	11.50-14.50	10.50-16.00	20.00 up
Lord Simcoe	7.50-11.50	13.50-15.50	14.25-19.00	22.50 up
Midtown				
Park Plaza	10.00-12.00	12.00-16.00	16.00-17.00	13.50 up
Westbury	10.50-12.50	14.50-17.50	16.50	27.50 up
Regency Towers	8.50-16.50	12.00-20.00		20.00 up
Frontenac Arms	5.50- 8.50	8.50-12.50	8.50-11.50	12.50 up
Westminster	5.50- 6.50	8.50- 9.00		14.00
Motels (Lakeshore)				
Seaway	8.50-9.50	12.00-13.00		
Universal	7.00	10.00		
Chancellor	6.00	8.00-10.00		

# Members of 1961 sub-committees

- **Technical Program Committee**
- A. R. Low, Chairman
- Dr. J. L. Yen, Vice-Chairman
- H. W. Jackson, Secretary
- J R Bain
- A. S. Best
- I. R. Dutton
- W. E. Hodges
- E. L. Kerridge W. M. Lower
- C. A. Norris
- J. R. Simpson
- Dr. S. V. Soanes

#### **Exhibits Committee**

- G. C. Eastwood, Chairman
- R. Adams, Vice-Chairman
- H. H. Schwartz

# Social Activities Committee

- G. G. Armitage, Chairman
- V. G. Cumming
- Other members to be designated

#### Ladies Social Activities Committee

- Mrs. G. Armitage, Chairman
- Mrs. A. P. H. Barclay
- Mrs. C. A. Norris
- Mrs. E. L. Palin
- Mrs. F. H. R. Pounsett

## **Exhibit Award Committee**

- H. R. Smyth, Chairman
- Dr. G. A. Miller
- S. F. Love
- O. L. Britney

#### **Registration and Reception Committee**

L. M. Price, Chairman

Other members to be designated

#### Conference Staff

Grant Smedmor, Conference Manager David Holland, Exhibits Edward Vanderpol, Technical Program

# **Exhibit Award Competition**

To stimulate electronic research and development in Canada, the IRE is again holding its Exhibit Award Competition in connection with the conference. One award will be given for the outstanding Canadian product and one for the outstanding Canadian component exhibited.

A special committee has been set up to handle the awards under the chairmanship of H. Ross Smyth, of the National Research Council. The awards will take the form of engraved sterling plaques and will be presented at the conference banquet, October 3.

### **Product Locator**

### **IRE Canadian Conference & Exhibition Toronto, Canada, October 2, 3, 4, 1961**

- R-O.R Associates Ltd. 258 & 359 ACOUSTIC EQUIPMENT R-O.R Associates Ltd. 258 & 359 ADVERTISING industrial , Cushing & Nevell Ltd. 445 ALARM EQUIPMENT Lenkurt Electric Co. of Canada Ltd. 559 ALLOYS, for glass hermetic. sales Canadian Wilbur B. Driver Co. Ltd. 567 ALLOYS, precision electrical resistance Canadian Wilbur B. Driver Co. Ltd. 567 ALLOYS, precision electrical resistance Canadian Wilbur B. Driver Co. Ltd. 567 ALLOYS, precision electrical resistance Canadian Wilbur B. Driver Co. Ltd. 567 ALPHA PARTICLE DETECTOR, demonstration equipment RCA Victor Co., Ltd. 349 AMMETERS Aviation Electric Ltd. 251 Millivac Instruments, Inc. 564 AMPLIFIERS R-O-R Associates Ltd. 258 & 359 AMPLIFIERS.

- MUTREAM Instruments Ltd. 136 ANEMOMETERS AND PROBES, hot wire Radionics Ltd. 451 & 533B ANTENNA, base station Andrew Antenna Corp. Ltd. 156 ANTENNAS Sinclair Radio Laboratories Ltd. 139 ANTENNAS, FM, multi-V Andrew Antenna Corp. Ltd. 156 ANTENNA, hublock Antew Antenna Corp. Ltd. 156 ANTENNA, microwave Andrew Antenna Corp. Ltd. 156 ANTENNA, microwave Andrew Antenna Corp. Ltd. 156 ANTENNA, microwave AnterNAS Hackbusch Electronics Ltd. 129 ANTENNAS Sinclair Radio Laboratories Ltd. 139 ATTENUATORS John Herring & Co. Ltd. 164 M L Howard & Co. Ltd. 164

- John Herring & Co. Ltd. 164 M. J. Howard & Co. Ltd. 144 Whittaker Electronics Ltd. 256

- BATH, kinematic viscosity test Polytronics Company 431 BATTERIES Ward Leonard of Canada Ltd. 547
- Ward Leonard of Canada Ltd. 547 BLOWERS 547 M. J. Howard & Co. Ltd. E4 Whittaker Electronics Ltd. 256 BOOKS, technical reference Prentice-Hall of Canada, Ltd.345 BOXES, decade Muirhead Instruments Ltd. 138 BREADBOARD KITS, precision PIC Design Corp. 244 BRIDGES, audio, RF and VHF The Glendon Instrument Co. Ltd. 467, 469 & W-18 BRIDGES, universal Muirhead Instruments Ltd. 138 BRIDGES, wheatstone Aviation Electric Ltd. 251 Muirhead Instruments Ltd. 138 BRIDGES, wheatstone, students The Glendon Instrument Co. Ltd. 467, 469 & W-18 BRIDGES, wheatstone, students The Glendon Instrument Co. Ltd. 467, 469 & W-18 BROADCAST EQUIPMENT Northern Electric Co. Ltd. E-14 & E-18

- CABINETS
- CABINETS Hammond Manufacturing Co. Ltd. 441 CABINETS, modular Electronics Marketing Co. of Canada Ltd. W-22 CABINETS, modular Electronics Marketing Co. of Canada Ltd. W-22 CABLE Lake Engineering Co. Ltd. 432, 436 & 438 CABLE ASSEMBLIES Lake Engineering Co. Ltd. 432, 436 & 438 CABLE ASSEMBLIES Lake Engineering Co. Ltd. 432, 436 & 438 CABLE BINDING DEVICES Hellerman Canada Ltd. 461 CABLES, aeronautical tow Boston Insulated Wire & Cable Co. Inc. 543 CABLES, coaxial Aviation Electric Ltd. 251 Boston Insulated Wire & Cable Co. Inc. 543 CABLES, coaxial Aviation Electric Ltd. 251 Boston Insulated Wire & Cable Co. Inc. 543 Northern Electric Co. Ltd. E-14 & E-18 CABLES, coaxial, heliax Andrew Antenna Corp. Ltd. 156 CABLES, microwave system control Boston Insulated Wire & Cable Co. Inc. 543 Northern Suited Wire & Cable Co. Inc. 543 Northern Electric Co. Ltd. E-14 & E-18 CABLES, infercom Belden Manufacturing Co. 236 CABLES, microwave system control Boston Insulated Wire & Cable Co. Inc. 543 CABLES, TV camera Boston Insulated Wire & Cable Co. Inc. 543 CABLES, mike Belden Manufacturing Co. 236 CABLES, TV camera Boston Insulated Wire & Cable Co. Inc. 543 CABLES, Underwater A.S.W. Boston Insulated Wire & Cable Co. Inc. 543 CABLES, Underwater A.S.W. Boston Insulated Wire & Cable Co. Inc. 543 CABLES, Underwater fow Boston Insulated Wire & Cable Co. Inc. 543 CABLES, Underwater fow Boston Insulated Wire & Cable Co. Inc. 543 CABLES, Underwater fow Boston Insulated Wire & Cable Co. Inc. 543 CABLES, Underwater fow Boston Insulated Wire & Cable Co. Inc. 543 CABLES, Underwater fow Boston Insulated Wire & Cable Co. Inc. 543 CABLES, Underwater fow Boston Insulated Wire & Cable Co. Inc. 543 CABLES, Underwater fow Boston Insulated Wire & Cable Co. Inc. 543 CABLES, UNDERES Electronics Marketing Co. of Canada Ltd. W-22 CABLE WRAPPING MATERIAL Len Finkler Ltd. 360 CALIBRATION CONSOLE, AC-DC Sensitive Research Instrument COTP. 53A

- - 53A
- CALIBRATION CONSULE, Sensitive Research Instrument Corp. CALIBRATION SOURCES, millivolt Radionics Ltd. 451 & CALIBRATORS . 451 & 533B
- CALIBRATORS CALIBRATORS, current/voltage high accuracy Digital Equipment Corp. ... 161
- CALIBRATOR, vibration General Radio Co. 252 CAMERAS, instrumentation Canadian Applied Research Ltd. 360 CAMERAS, oscilloscope Radionics Ltd. 451 & 533B CAMERAS, recording Bayly Engineering Ltd. 247 & 249 CAPACITORS 

   Ltd.
   247 & 249

   CAPACITORS
   Astral Electric Co. Ltd.
   461

   General Radio Co.
   252

   John Herring & Co. Ltd.
   164

   Hysol (Canada) Ltd.
   253

   Philips Electronics
   Industries Ltd., Tubes,

   Semiconductors &
   Components Depts, 146 & 150

   The Telegraph Condenser
   Co. (Canada) Ltd.

   CAPACITORS, aluminum
   A. C. Simmonds &

   A. C. Simmonds &
   Sons Ltd.
   246 & 250

   The Telegraph Condenser
   Co. (Canada) Ltd.
   131

   CAPACITORS, ceramic
   Ccntralab Canada Ltd.
   541

   Philips Electronics
   Industries Ltd., Tubes,
   Semiconductors &

   Components Depts.
   146 & 150
   A. C. Simmonds &

   Soms Ltd.
   246 & 250
   Sons Ltd.
   541

   CAPACITORS Components Depts. 146 & A. C. Simmonds & Sons Ltd. 246 & The Telegraph Condenser Co. (Canada) Ltd. CAPACITORS, ceramic, sub-miniature General Instrument—F. W. Sickles of Canada Ltd. CAPACITORS, decade, polystyrene 246 & 250 459 The Glendon Instrument Co. Ltd. ...... 467, 469 & W-18 CAPACITORS, electrolytic, extended temperature range aluminum The Telegraph Condenser Co. (Canada) Ltd. 131 CO. (Canada) Ltd. CAPACITORS, electrolytic subminiature The Telegraph Condenser CO. (Canada) Ltd. CAPACITORS, electrolytic hybridge 131 tubular The Telegraph Condenser Co. (Canada) Ltd. 131 CAPACITORS, fluorescent lighting ballast The Telegraph Condenser Co. (Canada) Ltd. 131 CAPACITORS, metallized film The Telegraph Condenser Co. (Canada) Ltd. 131 CAPACITORS, mica Len Finkler Ltd. The Telegraph Condenser Co. (Canada) Ltd. 360 131 CAPACITORS, molded tubular The Telegraph Condenser Co. (Canada) Ltd. 1 131
- Co. (Canada) Ltd. 131 CAPACITORS, mylar Philips Electronics Industries Ltd., Tubes, Semiconductors & Components Depts. 146 & 150
- CAPACITORS, paper/film The Telegraph Condenser Co. (Canada) Ltd. 131
- CIRCUIT PACKAGES Transitron Electronic Corp. of Canada Ltd. 134 circulator, ferrite four part Airton Canada Ltd. 349 CLEANING EQUIPMENT, Ultrasonic Electronics Marketing Co. of Canada Ltd. W-22 CLIPS, p Hellerman Canada Ltd. .... 461 CLOCKS, digital The Glendon Instrument Co. Ltd. 467, 469 & W-18 CLOSED CIRCUIT TV EMI Cossor Electronics Ltd. 266 CLUTCHES Whittaker Electronics Ltd. 256 COATING UNITS. high vacuum Edwards High Vacuum (Canada) Ltd. 538 COILS Whittaker Electronics Ltd. 256 COILS, epoxy molded Hysol (Canada) Ltd. 253 COILS, winding equipment Leesona Corporation 552 COMBINATION SYSTEMS Edwards High Vacuum (Canada) Ltd. 5 COMMUNICATIONS SYSTEMS The Wind Turbine Co. of Canada Ltd. W-538 W-14

COMMUNICATIONS TEST		
EQUIPMENT	CORDS, telephone	R-O-R Associates Ltd. 258
The Ahearn and Soper	Belden Manufacturing Co. 2 COUNTERS	Industron Electronic Cas
Co. Ltd. W- RCA Victor Co., Ltd. 3	12 A. Deskin Sales Corp. 265 & 2	
COMPANDOPS	COUNTERS, didital	Transitron Electronic Cor
Etelco Canada Ltd. 5	Ine Glendon Instrument	of Canada Ltd.
COMPARATORS		
Douglas Randall	the ward & Co. Ltd.	Sickles of Canada Ltd.
(Canada) Ltd. 442, 444 & 4	16 COUNTERS, electronic Atlas Instrument	I dustron Electronia Com
COMPARATORS, Impedance Whittaker Electronics Ltd. 2	Corp. Ltd. 342, 344 & 3	
COMPARATORS, wide band	6 COUNTERS, preset	General Instantium tunnel
Jerrold Electronics	6 COUNTERS, preset Philips Electronics	50 DIODES, germanium tunnel General Instrument—F. V Sickles of Canada Ltd. DIODES. silicon
(Canada) Ltd. 342, 344 & 35	moustries Ltd., Tubes	DIODES, silicon General Instrument—F. W Sickles of Canada Ltd.
COMPONENT HANDLING	O Semiconductors & Components Depts. 146 & 15	General Instrument-F. W
SYSTEMS	COUNTER-TIMERS, solid state	Sickles of Canada Ltd. Syntron (Canada) Ltd.
Universal Instrument Corp. E-1		D DIQUES, TUNNEL
COMPONENT LEAD FORMING	COUNTING FOUIDMENT	Transitron Electronic Corr
Willer Engineering &	R-O-R Associates Ltd. 258 & 35	- UI Canada Ltd
Sales Co. 26	CRAFTSCOPES	
COMPONENTS	Aviation Electric Ltd	
A. C. Simmonds &	CRIMPING TOOLS	Compaling Mr. 4
Sons Ltd. 246 & 25	Esna Canada Ltd. E-2 CRYSTALS	0 Electronics Co.
COMPONENTS, coaxial Andrew Antenna Corp. Ltd. 150	Phillips Electronics	Canadian Motorola DElectronics Co. General Instrument-F. W Sickles of Canada Ltd. R-O-R Associates Ltd. 258 & DIPPING COMPOUND, singl component
COMPONENTS, communication	Industries Ltd Flootnomia	R-O-R Associates Ltd. 258 &
whier Engineering &	CUTTERS provision 54	DIPPING COMPOUND, singl
Sales Co	Len Finkler Ltd	Hysol (Canada) Itd
COMPONENTS, electronic		DIRECTORIES, IRE
Aviation Electric Ltd. 251	DATA PROCESSING	The Institute of
COMPONENTS, handsets and cords	EQUIPMENT	Radio Engineers DISPLAY BOARD,
Etelco Canada Ltd 521	Ferranti-Packard	semiconductor
COMPONENTS, Industrial	Electric Ltd. 259 DATAPHONE EQUIPMENT	The Ahearn and Soner
control		Co. Ltd.
A. C. Simmonds &	Co. Ltd. E-14 & F.19	Polytronics Company
Sons Ltd. 246 & 250 COMPONENTS, micro Transitron Electronic Corp.	Co. Ltd. E-14 & E-18 DATA REDUCTION EQUIPMENT	DIVIDERS, voltage Polytronics Company DOSEMETER, portable x-ray The Glendon Instrument
Transitron Electronic Corp.	Electromechanical Products 155 R-O-R Associates Ltd. 258 & 359	
	DATA TRANSMISSION	Co. Ltd. 467, 469 & V DUPLEXERS
COMPONENTS, miniature Astral Electric Co. Ltd. 461	EQUIPMENT	Sinclair Radio
COMPONENTS, microwave	Northern Electric	Laboratories Ltd.
RAUIONICS LLG 451 8, 522D	Co. Ltd. E-14 & E-18 DELAY & LINEARITY TEST SET BCA VIETO CO.	
	RCA Victor Co., Ltd 240	ECHO SUPPRESSORS
Electronics Marketing Co. of Canada Ltd. W-22	RCA Victor Co., Ltd. 349 DELAY LINES	Etelco Canada Ltd.
	Beckman Instruments Inc., Helipot Div. 243 General Instrument—F. W. Sickles of Canada Ltd.	ELECTRICAL INDICATING
communication & signalling	General Instrument, F W	INSTRUMENTS Daystrom Limited
Hackbusch Electronics Ltd. 129 COMPONENTS, waveguide	Sickles of Canada Ltd. 459	Daystrom Limited Sensitive Research
E. G. Lomas 553	Sickles of Canada Ltd. 459 DEFLECTION YOKES General Instrument F W	Instrument Corn 5
E. G. Lomas 553 COMPONENT TESTERS	General Instrument—F. W.	ELECTROMETER, vibrating re The Glendon Instrument
Electronics Marketing Co. of Canada Ltd. W-22 R-O-R Associates Ltd. 258 & 359 COMPUTERS	Sickles of Canada Ltd 459 DELAY LINES	Co. Ltd. 467, 469 & W
R-O-R Associates Ltd. 258 & 359	Lake Engineering	ENGAPSULATIONS
	Co. Ltd. 432, 436 & 438 John R. Tilton Ltd. 132	Transitron Electronic Corp
International Business		of Canada Ltd. EQUIPMENT, carrier
Machines Co. Ltd. 242 CONNECTORS	National Fibre Co. of	
Douglas Bandall	Canada Ltd. 338 DETECTORS	Industries Ltd., Electronic
(Canada) Ltd. 442, 444 & 446	Whittaker Electronics Ltd. 256	Industries Ltd., Electronic Equipment Group
Sealectro Corp. 234 Whittaker Electronics 1 td acc		Ferranti-Packard
CONNECTORS, circular	Willer Engineering P	Electric Ltd
Amphenol Canada Ltd 358	DETECTORS Inferenced 260	equirment, uaraphone
Whittaker Electronics Ltd. 256 CONNECTORS, circular Anphenol Canada Ltd. 358 CONNECTORS, electrical multi-contact	Sales Co	Northern Electric Co. Ltd. E.14 & F.
Cannon Electric Canada Ltd 459		Co. Ltd. E-14 & E- EQUIPMENT, electro medical
CONNECTORS, MINIATURA	Automatia Electric C.I	Multitone Electronics Ltd. 4 EQUIPMENT, electronic National Research Council
	Automatic Electric Sales (Canada) Ltd. 563	National Research Council 3
Abbey Electronics	Whittaker Electronics Ltd. 256	
LLC. 149 P. 041	(Canada) Ltd. 563 Whittaker Electronics Ltd. 256 DICTATING EQUIPMENT, pocket Astral Electronic Co. Ltd.	EQUIPMENT, marking Barnard Stamp & Stencil Ltd. 2
	DIFFERENTIALS	EQUIPMENT, printing 2
Esna Canada Itd	John Herring & Co. Ltd. 164	EQUIPMENT, printing Barnard Stamp & Stencil Ltd. 23 EQUIPMENT teaching
Consoles, audio McCurdy Radio Industries	John Herring & Co. Ltd. 164 Whittaker Electronics Ltd. 256 DIGITAL CLOCKS	Stencil Ltd. 2
McCurdy Radio Industries	The Glendon Instrument	audie wienet
CONSOLES, supervisory service	Co. Ltd 467, 469 & W.18	Litton Systems
channel	Co. Ltd. 467, 469 & W-18 DIGITAL COUNTERS	(Canada) Ltd. 45
RCA Victor Co., Ltd. 349	The Glendon Instrumont	Litton Systems (Canada) Ltd. 45 EQUIPMENT, telegraph Etelco Canada Ltd. 53
CONTROL APPARATUS, electrical	Co. Ltd. 467, 469 & W-18 DIGITAL INDICATING AND	EQUIPMENT, telephone
Automatic Electric Sales		
(Canada) Ltd. 563	R-O-R Associates Ltd. 258 & 359 DIGITAL MODULES,	EQUIPMENT, ultrasonic cleaning Electronic Marketing Co.
CONTROL KNOBS Rogan Bros. Inc. W-6	Electronics Marketing Co	of Canada Lid
	Electronics Marketing Co. of Canada Ltd. W-22 DIGITAL MULTIMETERS	of Canada Ltd. W-2 EVAPORATING EQUIPMENT,
John Herring & Co. Ltd 164 CONTROL SYSTEMS SERVICE		Vacuum
Automatic Floaters SERVICE		Vacuum-Electronics Corp. 4534
Automatic Electric Sales	Co. Ltd. 467, 469 & W-18 DIGITAL READOUT DEVICE	EXCITER digitally August
CONTROLLERS, indicators	(Canada) Itd	F. V. Topping Electronics Ltd. 25
CONTROLLED Ltd. 130 & 299	(Canada) Ltd. 458	
Polytronics Company	DIGITAL RECORDER 458 Bach-Simpson Ltd. 130 & 299 DIGITAL TAPE HANDLER	
CONTROLS, lighting 431	DIGITAL TAPE HANDLER	FABRICATED PARTS, phenolite
COOLING Danada, Ltd. 370	DIGITAL VOLTMETERS	
(Canada) Ltd. 563 CONTROLLERS, indicators Bach-Simpson Ltd. 130 & 299 CONTROLLERS, temperature Polytronics Company 431 CONTROLS, lighting CTS of Canada, Ltd. 370 COOLING DEVICE, transistorized		Canada Ltd. 338 FABRICATORS
Lake Engineering	CU. LUI. 467 460 P. TT 10	Strippit Tool & Machine Co. 337
Co. Ltd. 432, 436 & 438 COOLING PACKAGES		ACSIMILE UNIT
Whittaker Electronics Ltd. 256	Douglas Randall	The Ahearn and Soper
Ltd. 256	(Canada) Ltd. 442, 444 & 446 World	Co. Ltd. W-12 Muirhead Instruments 1 td
	World	Radio misiol moti unients Ltd. 138

ephone	R-O-R Associates Ltd 250 to 250
anufacturing Co. 23	
Sales Corp. 265 & 26	9 DIODES, backward 134
digital	Transitron Electronic Corp.
ion Instrument	of Canada Ltd. 134 DIODES, germanium
467, 469 & W-1 ard & Co. Ltd. E	6 Canada Ltd. 134 8 DIODES, germanium 4 General Instrument—F. W. 5 Sickles of Canada Ltd. 459 Transitron Electronic Corp. 0 Canada Ltd. 134
electronic rument	Transitron Electronic Corp
d 342, 344 & 350	of Canada Ltd. 134
preset	General Instrument F W
ectronics s Ltd., Tubes, luctors &	Sickles of Canada Ltd. 459 DIODES, silicon General Instrument—F. W. Sickles of Canada Ltd. 459 Syntron (Canada) Ltd. 331 DIODES, tunnel Transitron Electronic Corp. of Canada Ltd. 134
luctors &	General Instrument—F. W.
LIS Depts, 146 & 150	Suptran (Ganada Ltd 459
MERS, solid state Ltd. 451 & 533B	DIODES, tunnel
EQUIPMENT	Transitron Electronic Corp.
ciates Ltd. 258 & 359 E <b>S</b>	of Canada Ltd. 134 DIODES, variable capacitance E. G. Lomas 553 DIODES, zener Canadian Motorola Electronics Co
ectric Ltd 251	E. G. Lomas 553
OOLS	Canadian Motorola
la Ltd E-20	Electronics Co. 143 General Instrument—F. W. Sickles of Conduction
ctronics	Sickles of Canada Ltd. 459
Ltd., Electronic t Group 549 ecision	Sickles of Canada Ltd. 459 R-O-R Associates Ltd. 258 & 359 DIPPING COMPOUND, single
ecision 249	
Ltd 360	Hysol (Canada) Ltd. 253 DIRECTORIES, IRE The Institute of
	The Institute of
SSING	Radio Engineers 166 DISPLAY BOARD,
kard	
EQUIPMENT	The Ahearn and Soper
	Co. Ltd. W-12 DIVIDERS, voltage
E-14 & E-18	DIVIDERS, voltage Polytronics Company 431 DOSEMETER, portable x-ray The Glendon Instrument Co. Ltd. 467, 469 & W-18 DUPLEXERS Sinclair Radio
E-14 & E-18 TION EQUIPMENT anical Products 155 ates Ltd. 258 & 359	The Glendon Instrument
ates Ltd. 258 & 359 MISSION	Co. Ltd. 467, 469 & W-18
	Sinclair Radio
ectric E-14 & E 10	Laboratories Ltd. 139
E-14 & E-18 EARITY TEST SET	
	ECHO SUPPRESSORS
struments Inc., 243	Etelco Canada Ltd. 531 ELECTRICAL INDICATING INSTRUMENTS
243	INSTRUMENTS Daystrom Limited
rument—F. W. Canada Ltd 459 YOKES	INSTRUMENTS Daystrom Limited 528 Sensitive Research Instrument Corp. 53A ELECTROMETER, vibrating reed The Glendon Instrument Co. Ltd. 467, 469 & W-18 ENCAPSULATIONS Transitron Electronic Corp. of Canada Ltd. 134 EQUIPMENT, carrier Philips Electronics Industries Ltd., Electronic Equipment Group 549 Ferranti-Packard Ferranti-Packard
TOKES	ELECTROMETER vibrating sad
rument—F. W. Canada Ltd 459	The Glendon Instrument
ering	ENCAPSULATIONS 467, 469 & W-18
ering 432, 436 & 438 n Ltd. 132	Transitron Electronic Corp.
	EQUIPMENT, carrier 134
e Co. of	Philips Electronics
	Equipment Group 540
ectronics Ltd. 256	EQUIPMENT, data processing
ering &	Ferranti-Packard Electric Ltd. 259
260	EQUIPMENT, dataphone
irra-reg	Electric Ltd. 259 EQUIPMENT, dataphone Northern Electric Co. Ltd. E-14 & E.18
ents & t Ltd	EQUIPMENT, electro medical
ectric Sales	Co. Ltd. E-14 & E-18 EQUIPMENT, electron medical Multitone Electronics Ltd. 447 EQUIPMENT, electronics Ltd. 447
d. 563	National Research Council 330
UIPMENT, pocket	EQUIPMENT, marking G Barnard Stamp & Stenell Ltd. 235
Co. Ltd 461	Stencil Ltd. 235
& Co. Ltd 164	EQUIPMENT, printing Barnard Stamp &
ctronics T+4 ore	Barnard Stamp & G Stencil Ltd. 235 EQUIPMENT, teaching,
	audio-visual
467. 469 & W.19	Litton Systems
Instrument	(Canada) Ltd. 458 G
467, 469 & W-18 ATING AND	Etelco Canada Ltd. 531 EQUIPMENT, telephone
DIEMS	Etelco Canada Ltd. 531 G
es Ltd. 258 & 359	EQUIPMENT, Ultrasonic cleaning Electronic Marketing Co.
	Electronic Marketing Co. of Canada Ltd. W-22 GI
u	VAPORATING EQUIPMENT
nstrument	Vacuum
467 460 P 117 40	Vacuum-Electronics Corp. 453A SCITER, digitally tuned GL
DEVICE L	F. V. Topping Electronics
DER 458	Ltd
td. 130 8- 200	GREATER STATE
ANDLER	National Fibre ARTS, phenolite
ETERS	Canada Ltd. 338
strument F	ABRICATORS
467, 469 & W-18 s Ltd. 258 & 359 F	Strippit Tool & Machine Co. 337

FANS Whittaker Electronics Ltd. 256 FERRITES 

 FANS

 Whittaker Electronics Ltd. 256

 FERRITES

 Philips Electronics

 Industries Ltd., Tubes, Semiconductors & Components Depts. 146 & 150

 FERRITES, four part circulator

 Airtron Canada Ltd.

 Airton Canada Ltd.

 Mational Fibre Co. of

 Canada Ltd.

 Concleating

 National Fibre Co. of

 Canada Ltd.

 Bausch & Lomb Optical

 Co. Ltd.

 FIBRE OPTICS

 Bausch & Lomb Optical

 Co. Ltd.

 FILM CHAIN, high resolution

 Northern Electric

 Co. Ltd.
 247 & 249

 Ltd.
 247 & 249

 Lake Engineering
 432

 Lake Engineering
 432

 Lake Engineering
 139

 The Telegraph Condenser
 130

 Co. Ltd.
 432, 436 & 438

 Sinclair Radio
 131

 FREQUENCY DETECTORS
 Willer Engineering &

 Sales Co.
 260

 FREQUENCY STANDARD
 252

 GALVANOMETERS The Glendon Instrument Co. Ltd. ....... 467, 469 & W-18 GAUGES Co. Ltd. 467, 469 & W-18 GAUGES 469 & W-18 GAUGES, precision Bausch & Lomb Optical Co. Ltd. 141 GAUGES, precision Bausch & Lomb Optical Co. Ltd. 141 GAUGES, resistance strain R-O.R Associates Ltd. 258 & 359 GAUGING SYSTEMS, micro Strippit Tool & Machine Co. 337 GEARHEADS Whittaker Electronics Ltd. 256 GEARS, precision Whittaker Electronics Ltd. 256 GENERATORS Douglas Randall (Canada) Ltd. 442, 444 & 446 GENERATORS, AC power Whittaker Electronics Ltd. 256 GENERATORS, post Allan Crawford Associates Ltd. 167 & 169 GENERATORS, random signal The Ahearn and Soper Co. Ltd. 467, 469 & W-18 GENERATORS, servo motor Beckman Instruments Inc., Helipot Div. 243 GENERATORS, signal Atlas Instrument Atlas Instrument Corp. Ltd. 342, 344 & 350 Bayly Engineering Ltd. 247 & 249 R-O-R Associates Ltd. 258 & 359 R-O-R Associates Ltd. 258 & 359 GENERATORS, sine and square wave The Glendon Instrument Co. Ltd. 467, 469 & W-18 GENERATORS, sweep Jerrold Electronics (Canada) Ltd. 342, 344 & 350 RCA Victor Co., Ltd. 349 Whittaker Electronics Ltd. 256 GENERATORS, synthesized sideband TMC (Canada) Ltd. 361 GENERATORS GENERATORS, thermoelectric General Instrument—F. W. Sickles of Canada Ltd. 459 GENERATORS, very low frequency waveform The Glendon Instrument Co. Ltd. 467, 469 & W-18 GLANDS, water sealing Hellerman Canada Ltd. 461 GLASS SEALS, hermetic Astral Electric Co. Ltd. 461 GRAPHIC RECORDING INSTRUMENTS R-O-R Associates Ltd. 258 & 359 GROMMETS A. Deskin Sales Corp. 265 & 269 Hellerman Canada Ltd. .... 461 GROUND SUPPORT EQUIPMENT Litton Systems (Canada) Ltd. 458

78

HEAT SINKS Douglas Randall	MA
(Canada) Ltd. 442, 444 & 446 HIGH FIDELITY EQUIPMENT	MA
HIGH VOLTAGE TESTERS	MA
Bayly Engineering Ltd. 247 & 249	t T
	MA
ICE DETECTOR, aircraft	MA
ICE DETECTOR, aircraft Canadian Applied Research Ltd. 360	No
INCREMETER, expanded scale Sensitive Research Instrument Corp. 53A	A
Instrument Corp. 53A INDICATORS, special Willer Engineering & Sales Co. 260 INDICATORS & RECORDERS,	aR
Sales Co. 260	ME
POP Accodiates Itd. 258 & 250	ME
INDUSTRIAL ADVERTISING	ME
INERTIAL NAVIGATIONAL SYSTEM Litton Systems	S' H
Litton Systems (Canada) Ltd. 458	ME
(Canada) Ltd. 458 INFRA-RED DETECTORS Canadian Patents & 241	v
Development Ltd. 241 RCA Victor Co., Ltd. 349 INSTRUMENTATION, high	ME
Vacuum	ME
(Canada) Ltd. 538	F
Electronic Marketing Co. of Canada Ltd. W-22	A
INSTRUMENTS John Herring & Co. Ltd 164	S
vacuum Edwards High Vacuum (Canada) Ltd. 538 INSTRUMENTATION, test Electronic Marketing Co. of Canada Ltd. W-22 INSTRUMENTS John Herring & Co. Ltd. 164 INSTRUMENTS, panel Bach-Simpson Ltd. 130 & 299 INSTRUMENTS, sound measurement	ME
INSTRUMENTS, sound measurement	ME
measurement Atlas Instrument Corp. Ltd. 342, 344 & 350 INSULATION TESTER	ME
Value dama Electric	ME
Works, Ltd. 235 INTERCOM SYSTEMS, television, transistorized McCurdy Radio Industries	ME
	B
INTERCOM TELEPHONES	ME ME
Etelco Canada Ltd. 531 INTERMODULATION TEST SET RCA Victor Co., Ltd. 349	ME
INVERTORS CTS of Canada, Ltd	B
	ME
JACKS, plugs and sockets Astral Electric Co. Ltd 461	MER
Astral Electric Co. Ltd 461	MER
LAMINATES, copper clad	ME
LAMINATES, copper clad National Fibre Co. of Canada Ltd. 338 LAMINATES, glass	B
National Fible Co. of	
Canada Ltd. 338 LAMINATES, glass base National Fibre Co. of	L
Canada Ltd	ME
LAMPS Automatic Electric Sales (Canada) Ltd. 563	ME
LAMPS, miniature	ME
Automatic Electric Sales (Canada) Ltd. 563 LAMPS, miniature Lake Engineering Co. Ltd. 432, 436 & 438 LANGUAGE LABORATORY Stark Electronic Sales Co. 237 LEAK DETECTORS Edwards High Vacuum (Canada) Ltd. 538	ME
Stark Electronic Sales Co. 237	ME
Edwards High Vacuum (Canada) Ltd. 538	fi
Vacuum-Electronics Corp. 453A LEXAN	ME
National Fibre Co. of Canada Ltd. 338	Т
LIGHTS, dial Willer Engineering & Sales Co. 260	ME
Sales Co. 260 LIGHTS, pilot Lake Engineering Co. Ltd. 432, 435 & 438	ME
Co. Ltd. 432, 436 & 438 LIGHTS, subminiature pilot	MIC
Whittaker Electronics Ltd. 256 LINE TRACING EQUIPMENT	A
Control Contro	MIC
LOADS, RF Aviation Electric Ltd 251	
Ltd. 247 & 249	B
LOUDSPEAKERS Astral Electric Co. Ltd. 461 A. C. Simmonds &	мц
A. C. Simmonds & Sons Ltd. 246 & 250	Т

MAGNETIC CORE MATERIALS Bayly Engineering	M
Ltd. 247 & 249	м
AGNETIC INK, test equipment Tele Radio Systems Ltd. 170 MAGNET WIRE, high temperature	
temperature The Telegraph Condenser Co. (Canada) Ltd. 131 MARINE EQUIPMENT Daystrom Limited 528	м
Co. (Canada) Ltd. 131 MARINE EQUIPMENT	M
	M
Northern Industrial Products 159 MEASURING EQUIPMENT	
Allan Crawford Associates Ltd 167 & 169 MEASURING EQUIPMENT,	м
attenuation	
R-O-R Associates Ltd. 258 & 359 MEASURING EQUIPMENT, phase	
R-O-R Associates Ltd. 258 & 359 MEASURING EQUIPMENT,	м
signal delay R-O-R Associates Ltd. 258 & 359 MEASURING EQUIPMENT,	M
strain and vibration	
R-O-R Associates Ltd. 258 & 359 MEASURING EQUIPMENT,	
ultra-high resistance Willer Engineering & Sales Co. 260 MEGOHMMETERS	м
The Clendon Instrument	M
Co. Ltd. 467, 469 & W-18 MEMORY DRUMS, magnetic Ferranti-Packard	
Ferranti-Packard Electric Ltd. 259	M
METERS	м
A. C. Simmonds & Sons Ltd. 246 & 250	м
Stark Electronic Sales Co. 237 METERS, AC, iron vane	
A. C. Simmonds & Sons Ltd. 246 & 250 Stark Electronic Sales Co. 237 METERS, AC, iron vane Honeywell Controls Ltd. 351 METERS, control Whittaker Floatnonics Ltd. 256	M
Whittaker Electronics Ltd. 256 METERS, digital time and	
frequency General Radio Co. 252	N.
Whittaker Electronics Ltd. 256	
METERS, expanded scale	N
Beckman Instruments Inc., Helipot Div. 243 METERS, FM deviation	
METERS, frequency General Radio Co. 252 METERS, high frequency Q Bayly Engineering	
Bayly Engineering Ltd. 247 & 249	N
Ltd. 247 & 249 METERS, impedance Muirhead Instruments Ltd. 138	
METERS, level R-O-R Associates Ltd. 258 & 359	01
METER, microwave phase Radionics Ltd. 451 & 533B	01
METERS, panel Abbey Electronics	
Ltd. 142 & 241 Beckman Instruments Inc., Helipot Div. 243	0
Helipot Div. 243 Len Finkler Ltd. 360	
Douglas Randall (Canada) Ltd. 442, 444 & 446	0
METERS, phase Whittaker Electronics Ltd. 256	0
METERS, RF Aviation Electric Ltd. 251	
METERS, sound level R-O-R Associates Ltd. 258 & 359	0
METERS, subminiature	
Whittaker Electronics Ltd. 256 METERS, time interval and	
frequency R-O-R Associates Ltd. 258 & 359	0:
METERS, vibration General Radio Co. 252 The Glendon Instrument Co. Ltd. 467, 469 & W-18	
The Glendon Instrument Co. Ltd. 467, 469 & W-18	0
METERS, video noise level The Glendon Instrument	0
CO. LIU 407, 405 & W-10	
METERS, volt ohm Len Finkler Ltd	0
MICROPHONES A. C. Simmonds &	0
Sons Ltd. 246 & 250 MICROPHONES, stereo	
Northern Electric Co. Ltd. E-14 & E-18	
MICROSCOPES	
Bausch & Lomb Optical Co. Ltd. 141 MILLIOHMMETERS	0
The Glendon Instrument Co. Ltd. 467, 469 & W-18	0
20. Dia. 10. 10. 10. a. W-10	

MIXER PREAMPLIFIER ASSEMBLIES E. G. Lomas 553 MODULES, education block Electronic Marketing Co. 0, 200
E. G. Lomas 553 MODULES, education block
Electronic Marketing Co. of Canada Ltd. W-22
MODULES, high power RF RCA Victor Co., Ltd 349
Aviation Electric Ltd
MOTORS
John Herring & Co. Ltd. 164 M. J. Howard & Co. Ltd. E4 Lake Engineering Co. Ltd. 432, 436 & 438
Co. Ltd. 432, 436 & 438 MOTORS, servo
Beckman Instruments Inc., Helipot Div. 243 Daystrom Limited 528 Muirhead Instruments Ltd. 138 Douglas Dawford
Muirhead Instruments Ltd. 138
(Canada) Ltd. 442, 444 & 446
The American Superior Electric Co Ltd 369
Daystrom Limited 528 Muirhead Instruments Ltd 138
Philips Electronics Industries Ltd., Electronic
Equipment Group 549 MULTICOUPLERS, low frequency
TMC (Canada) Ltd. 361 MULTIMETERS, digital
The Glendon Instrument Co. Ltd. 467, 469 & W-18
MULTIMETERS, untra-sensitive Millivac Instruments, Inc 564
Multrhead Instruments Ltd. 138 Douglas Randall (Canada) Ltd. 442, 444 & 446 MOTORS, synchronous The American Superior Electric Co., Ltd. 369 Daystrom Limited 528 Muirhead Instruments Ltd. 138 Philips Electronics Industries Ltd., Electronic Equipment Group 549 MULTICOUPLERS, low frequency TMC (Canada) Ltd. 361 MULTIMETERS, digital The Glendon Instrument Co. Ltd. 467, 469 & W-18 MULTIMETERS, untra-sensitive MILITATERS, untra-sensitive MILITATERS, untra-sensitive MILITATERS, Dards & E.14 Northern Electric Co. Ltd. E-14 & E-18 MULTIPLEY TONE SYSTEM
moeth Lex fore stateny
miniaturized TMC (Canada) Ltd. 361 MULTIPLIER, PHOTO-TUBES Bayly Engineering Ltd. 247 & 249
Bayly Engineering Ltd. 247 & 249
Liu
NAVIGATIONAL SYSTEMS, inertial
Litton Systems (Canada) Ltd. 458
General Instrument—F. W.
Lake Engineering Co. Ltd. 432, 436 & 438 The Telegraph Condenser Co. (Canada) Ltd. 131
NTLON
National Fibre Co. of Canada Ltd. 338
OHMMETER linear-precision
OHMMETER, linear-precision Millivac Instruments, Inc. 564 OPTICAL DEVICES, electronic Philips Electronics Industries Ltd., Tubes, Semiconductors & Components Depts 146 & 150
Philips Electronics Industries Ltd., Tubes,
Semiconductors & Components Depts. 146 & 150 OPTICAL INSTRUMENTS
Bausen & Lomb Optical
OPTICAL PARTS
Co. Ltd. 141
OPTICS, fibre Bausch & Lomb Optical
Co. Ltd. 141 OSCILLATORS
Atlas Instrument Corp. Ltd. 342, 344 & 350
The Ĝlendon Instrument Co. Ltd. 467, 469 & W-18 Tele Radio Systems Ltd. 170
Tele Radio Systems Ltd. 170 OSCILLATORS, backward wave Amalgamated Electric
Corp. Ltd
Radionics Ltd. 451 & 533B OSCILLATORS, decade
Muirhead Instruments Ltd. 138 OSCILLATORS, microwave
subminiature Electronic Marketing Co.
of Canada Ltd. W-22 OSCILLOGRAPHS, direct-writing
R-O-R Associates Ltd. 258 & 359
OSCILLOSCOPES Atlas Instrument Corp. Ltd
Corp. Ltd. 342, 344 & 350 Bayly Engineering Ltd. 247 & 249
Radionics Ltd. 451 & 533B R-O-R Associates Ltd. 258 & 359

R-O-R Associates Ltd. 258 & 359 OSCILLOSCOPES, digital readout Tektronix Inc. 160 OSCILLOSCOPES, portable Aviation Electric Ltd. 251

OSCILLOSCOPES, sampling, full scale Tektronix Inc. 160 OVENS, crystal Croven Limited 270 PAGING SYSTEMS Multitone Electronics Ltd. 447 PAGING SYSTEMS, selective radio Hackbusch Electronics Ltd. 129 PANELS PLIERS, precision Len Finkler Ltd. PLOTTERS, XY Allan Crawford Associates Ltd. 360 167 & 169 POLYRANGER, self-checking Sensitive Research Instrument Corp. 53A POTENTIOMETERS Daystrom Limited 528 John Herring & Co. Ltd. 164 Douglas Randall (Canada) Ltd. 442, 444 & 446 R.O.R Associates Ltd. 258 & 359 POTENTIONETERS, multi-turn Electronic Marketing Co. of Canada Ltd. W-22 POTENTIOMETERS, pocket-size Sensitive Research Instrument Corp. 53A POTENTIOMETERS, precision POTENTIOMETERS, precision wire-wound Beckman Instruments Inc., Helipot Div. 243 POTENTIOMETERS, trimming Beckman Instruments Inc., Helipot Div. 243 Electromechanical Products 155 POWDERS, acceve, duiding POWDERS, epoxy fluidizing Hysol (Canada) Ltd. 253 POWER RECTIFIERS, silicon General Instrument—F. W. Sickles of Canada Ltd. 459 POWER RECTIFIERS, selenium General Instrument—F. W. Sickles of Canada Ltd. 459 Sickles of Canada Ltd. 459 POWER SUPPLIES Bayly Engineering Ltd. 247 & 249 Allan Crawford Associates Ltd. 167 & 169 Electromic Marketing Co. of Canada Ltd. W-22 Tektronix Inc. W-22 Tektronix Inc. 160 POWER SUPPLIES, constant POWER SUPPLIES, constant current Whittaker Electronics Ltd. 256 Power SUPPLIES, DC Radionics Ltd. 451 & 533B Sola-Basic Products Ltd. E-8 Whittaker Electronics Ltd. 256 

 Whittaker Electronics Ltd. 256

 POWER SUPPLIES, semiconductor

 E. G. Lomas
 553

 POWER SUPPLIES, transistor

 The Glendon Instrument

 Co. Ltd.
 467, 469 & W.18

 Sola-Basic Products Ltd.
 E-8

 Willer Engineering & Sales Co.
 260

PREAMPLIFIER, four-trace	REC
piug-in Tektronix Inc. 160	REC
Tektronix Inc. 160 PREAMPLIFIER, transistor RCA Victor Co., Ltd. 349 PRECISION MACHINED PARTS Lebrergingering	REC
Lake Engineering	REC
Co. Ltd. 432, 436 & 438 PRESSURE SEALS Hellerman Canada Ltd. 461	REC
PRIMERSCOPES	B
Aviation Electric Ltd. 251 PRINTED CIRCUIT BOARD CLEANERS	REC
Electronic Marketing Co. of Canada Ltd. W-22	
PRINTED CIRCUIT CARD HOLDERS	R- Ti
A. Deskin Sales Corp. 265 & 269 PRINTED CIRCUIT BOARDS,	REC
epoxy coated Hysol (Canada) Ltd. 253 PRINTED CIRCUIT CARDS	REC
A. Deskin Sales Corp. 265 & 269 PROBES	REC
Douglas Randall (Canada) Ltd. 442, 444 & 446 PROCESSOR, Tri-Film	Ca
Canadian Applied	REF
Research Ltd. 360 PUBLICATIONS, periodical	G
Engineering 366	REF
Electronics and Communica- tions, Age Publications Ltd. 435	REG
Ltd. 435 PUBLICATIONS, technical and scientific	Tr REG
Cushing & Nevell Ltd. 445 A. C. Simmonds & Sons Ltd. 246 & 250	Ge
Sons Ltd. 246 & 250 PUMPING ACCESSORIES	Al
PUMPING ACCESSORIES Edwards High Vacuum (Canada) Ltd. 538	Aı
(Canada) Ltd. 538 PUMPING STATION, high vacuum	C. Et
Vacuum-Electronics Corp. 453A PUMPS, booster high vacuum Edwards High Vacuum	Jo La
(Canada) Ltd	Po
PUMPS, diffusion Edwards High Vacuum (Canada) Ltd. 538	Do
(Canada) Ltd. 538 PUMPS, high vacuum Edwards High Vacuum	А.
(Canada) Ltd. 538 PUMPS, vacuum rotary	w
Edwards High Vacuum (Canada) Ltd. 538	REL
and the second	REL
QUARTZ CRYSTALS Croven Limited	Re
Croven Limited	REI
RACKS	C. REL C.
Hammond Manufacturing Co. Ltd. 441	REL C.
Amalgamated Electric	REL
Corp. Ltd. 454 Canadian Westinghouse	a cu
Co. Ltd. 450 RADIO EQUIPMENT, amateur Daystrom Limited 528	REL
Northern Electric Co Ltd. E-14 & E-18	REL. Po
RADIO, light route	REL
of Canada Ltd. 559 RADIO RELAY EQUIPMENT	C. REL
RCA Victor Co., Ltd. 349 RADIO TERMINATION UNITS	Re
RADIO TOUR SYSTEM	REL
Multitone Electronics Ltd. 447 REACTORS	Po
Hammond Manufacturing Co. Ltd. 441	Wi
RECEIVER-DECODER, LF F. V. Topping Electronics	REL.
RECEIVERS, broadband	REL.
Philips Electronics Industries Ltd., Electronic	REL
Equipment Group 549 RECORD CHANGERS	Esi REL/
A. C. Simmonds & Sons Ltd. 246 & 250	Est REL/
RECORDERS Ampex of Canada Ltd 152	Ab
RECORDERS, airborne profile Canadian Applied	REPI
Research Ltd	REPI
RECORDERS, chart Radionics Ltd. 451 & 533B R-O-R Associates Ltd. 258 & 359	I

RECORDERS, digital
RECORDERS, tape, audio EMI Cossor Electronics Ltd. 266 RECORDERS, video Ampex of Canada Ltd. 152 EMI Cossor Electronics Ltd. 266 RECORDERS, video loop Ampex of Canada Ltd. 152 RECORDING SYSTEMS Bayly Engineering
Ampex of Canada Ltd 152
EMI Cossor Electronics Ltd. 266 RECORDERS, video 1000
Ampex of Canada Ltd. 152
RECTIFIERS
CTS of Canada, Ltd. 370
(Canada) Ltd. 442, 444 & 446
R-O-R Associates Ltd. 258 & 359 Transitron Electronic Corp.
of Canada Ltd. 134 RECTIFIERS, controlled
Transitron Electronic Corp.
of Canada Ltd. 134 RECTIFIERS, selenium Syntron (Canada) Ltd. 331 RECTIFIERS, silicon Canadian Motorola
Syntron (Canada) Ltd. 331 RECTIFIERS, silicon
Canadian Motorola Electronics Co. 143
Electronics Co. 143 Syntron (Canada) Ltd. 331 REFERENCE TONE GENERATING SET Tele Radio Systems Ltd. 170 DECEDENCES
GENERATING SET
Transitron Electronic Corp.
Transitron Electronic Corp. of Canada Ltd. 134
regulations for the section of the s
RELATS
Abbey Electronics Ltd. 142 & 241
Automatic Electric Sales (Canada) Ltd. 563 C. P. Clare Canada Ltd. 238 Etclco Canada Ltd. 531
C. P. Clare Canada Ltd. 238 Etelco Canada Ltd. 531
John Herring & Co. Ltd 104
Lake Engineering
Potter & Brumneid, Division
Douglas Randall
(Canada) Ltd. 442, 444 & 446 A. C. Simmonds &
A. C. Simmonds & Sons Ltd. 246 & 250 Ward Leonard of Canada
Ltd 547
RELAYS, electromagnetic Potter & Brumfield, Division of AMF Canada Ltd. 555
of AMF Canada Ltd. 555 RELAYS, industrial controls Renfrew Electric Co. Ltd., Struthers-Dunn Relay Division 358
Renfrew Electric Co. Ltd., Struthers-Dunn Relay
Division 358
Division 358 RELAYS, latching C. P. Clare Canada Ltd. 238 RELAYS, logic module C. P. Clare Canada Ltd. 238 RELAYS, mercury contact C. P. Clare Canada Ltd. 238 RELAYS, mercury plunger Philips Electronics Industries Ltd. Electronic
C. P. Clare Canada Ltd. 238
C. P. Clare Canada Ltd. 238
RELAYS, mercury plunger Philips Electronics
Printys Electronics         Industries Ltd., Electronic         Equipment Group       549         RELAYS, meter type         Daystrom Limited       528
RELAYS, meter type 549
Daystrom Limited 528
RELAYS, power Potter & Brumfield, Division of AMF Canada Ltd 555
of AMF Canada Ltd 555 RELAYS, printed circuit board
RELAYS, printed circuit board C. P. Clare Canada Ltd. 238
RELAYS, reed Renfrew Electric Co. Ltd.,
Struthers-Dunn Relay
of AMF Canada Ltd. 555
Willer Engineering & Sales Co. 250
RELAYS, sub-miniature
RELAYS, sub-miniature C. P. Clare Canada Ltd. 238
RELAYS, telephone C. P. Clare Canada Ltd 238
RELAYS, time delay, electro-
pneumatic Esna Canada Ltd. E-20
RELAYS, time delay, solid state Esna Canada Ltd. E-20
RELAYS, thermal
RELAYS, thermal Abbey Electronics Ltd. 142 & 241
REPEATER, underground
Etelco Canada Ltd. 531 REPEATER, voice
Philips Electronics
Philips Electronics Industries Ltd., Electronic Equipment Group 549
World Dadie

120 8. 200	RESINS, casting Hysol (Canada) Ltd. 253 RESISTORS
130 & 299 dio	Hysol (Canada) Ltd. 253 RESISTORS
ics Ltd. 266	RESISTORS         Dale Electronics Ltd.       332         CTS of Canada, Ltd.       370         Electromechanical Products 155       John Herring & Co. Ltd.       164         M. J. Howard & Co. Ltd.       253         Ward Leonard of Canada       144         Ltd       547
Ltd. 152 ics Ltd. 266	Electromechanical Products 155
ор	M. J. Howard & Co. Ltd 164
Ltd 152	Hysol (Canada) Ltd. 253 Ward Leonard of Canada
	RESISTORS, composition Renfrew Electric Co. Ltd., IRC Resistor Division 358 RESISTORS, cracked carbon
247 & 249	RESISTORS, composition Renfrew Electric Co. Ltd.
370	IRC Resistor Division 358
444 & 446	Phillips Electronics
444 & 446 1. 258 & 359 c Corp. 134	Industries Ltd., Tubes, Semiconductors &
c Corp. 134	Components Depts. 146 & 150 RESISTORS, deposited carbon
c Corp. 134	The Telegraph Condenser
134	Co. (Canada) Ltd. 131 RESISTORS, IRC
id. 331	Alpha Aracon Radio Co.
	Ltd. 136 Renfrew Electric Co. Ltd.,
143 143 331	IRC Resistor Division 358
	IRC Resistor Division 358 RESISTORS, molded metal film Renfrew Electric Co. Ltd.,
Ltd 170	IRC Resistor Division 358 RESISTORS, non-linear Philips Electronics
	Philips Electronics
c Corp. 134	Industries Ltd., Tubes, Semiconductors &
	Components Depts. 146 & 150 RESISTORS, ohmite
c Corp. 134	A. C. Simmonds &
ltage 364	Sons Ltd. 246 & 250 RESISTORS, precision Polytronics Company 431
	Polytronics Company 431
142 & 241	RESISTORS, precision film and wirewound
563	Renfrew Electric Co. Ltd., IRC Resistor Division 358
Sales 563 1td. 238 531	RESISTORS, variable
Ltd 164	RESISTORS, variable CTS of Canada, Ltd. 370 RESISTORS, wire-wound The Telegraph Condenser Co. (Canada) Ltd. 131 RESISTORS, wire-wound precision Polytronics Company 431
436 & 438	Co. (Canada) Ltd. 131
436 & 438 Division :d. 555	RESISTORS, wire-wound precision
	RESISTORS, variable
444 & 446	Polytronics Company 431 RESISTORS, variable Centralab Canada Ltd. 541 RESOLVERS
246 & 250 nada	Douglas Randall (Canada) Ltd. 442, 444 & 446 RETRACTARS, chassis and cable Electronic Marketing Co.
547	RETRACTARS, chassis and cable
tic Division	of Canada Ltd. W-22
d. 555 htrols	of Canada Ltd. W-22 <b>RHEOSTATS</b> John Herring & Co. Ltd. 164 A. C. Simmonds & Sons Ltd. 246 & 250 Ward Leonard of Canada Ltd. 547
). Ltd.,	A. C. Simmonds &
lay 358	Sons Ltd. 246 & 250 Ward Leonard of Canada
.td 238	Ltd
td. 238	SAMPLING UNIT, dual-trace
act .td. 238 nger	plug-in Tektronix Inc. 160
ctronic	SAMPLING UNIT, sweep plug-in
549	Tektronix Inc. 160 SAND, epoxy precoated
	Hysol (Canada) Ltd. 253
Division	SATELLITE COMMUNICATIONS DISPLAY
Division d 555	Northern Electric Co. Ltd. E-14 & E-13
it board td 238	SELECTIVE SIGNALLING
	SELECTIVE SIGNALLING EQUIPMENTS Tele Radio Systems Ltd 170
. Ltd., ay	SELECTOR SWITCHES
358	CTS of Canada, Ltd
Division	SEMICONDUCTOR CIRCUIT MODULES
d 555	General Instrument—F. W. Sickles of Canada Ltd 459
k	SEMICONDUCTOR, display board
tal 020	The Ahearn and Soper Co. Ltd. W-12
td. 238	SEMICONDUCTORS
td 238	Alpha Aracon Radio Co. Ltd. 136
lectro-	Lake Engineering
E-20	Co. Ltd. 432, 436 & 438 E. G. Lomas 553
lid state E-20	Philips Electronics Industries Ltd. Tubes
	Semiconductors &
142 & 241	Components Depts. 146 & 150 SHAFT POSITION CODER
nd	George Kelk Ltd
531	SINE WAVE INVERTERS Bayly Engineering
	Ltd
stronic 549	SLEEVING, insulated Hellerman Canada Ltd. 461
World Radio	History

SOCKETS, professional Philips Electronics	
Industries Ltd., Tubes,	
Semiconductors &	
Philips Electronics Industries Ltd., Tubes, Semiconductors & Components Depts. 146 & SOLDERING ACCESSORIES Hexacon Electric Co. Willer Engineering & Sales Co. SOLDERING DEVICES American Electrical Heater Co. Astral Electric Co. Ltd	150
SOLDERING ACCESSORIES	
Hexacon Electric Co.	W-8
Sples Co	000
Sales CO.	260
American Flootrical	
Hostor Co	EE0
Astrol Floatria Co. Itd	461
Astral Electric Co. Ltd. Hexacon Electric Co.	W-8
A. C. Simmonds &	**-0
Sons Ltd. 246 &	250
SOLDERS	200
Astral Electric Co. Ltd.	461
SOLDERS, aluminum	
Astral Electric Co. Ltd.	461
SOLDER TIP CLEANERS	
Hexacon Electric Co.	<b>W-8</b>
Willer Engineering &	
Sales Co.	260
OLENOIDS	
A. C. Simmonds & Sons Ltd. 246 &	
Sons Ltd	250
M I Howard & Co. Itd	
SOLID STATE SYSTEM	
CUPPENT DRIVERS	
Digital Equipment Corp	161
Astral Electric Co. Ltd. SOLDERS, aluminum Astral Electric Co. Ltd. SOLDER TIP CLEANERS Hexacon Electric Co. Willer Engineering & Sales Co. SOLENOIDS A. C. Simmonds & SOLENOIDS, rotary M. J. Howard & Co. Ltd. SOLID STATE SYSTEM CURRENT DRIVERS Digital Equipment Corp. SOUND MEASUREMENT INSTRUMENTS	
INSTRUMENTS	
Atlas Instrument	
Atlas Instrument Corp. Ltd. 342, 344 & SOUND SYSTEMS	350
SOUND SYSTEMS	
Hackbusch Electronics Ltd.	129
PEAKERPHONE	
Northern Electric Co. Ltd. E-14 & 1	
Co. Ltd E-14 & 1	E-18
PEAKERS	
Philips Electronics Industries Ltd., Tubes, Semiconductors & Components Depts. 146 & PONGE, solder tip cleaning Hexacon Electric Co.	
Semiconductors &	
Components Dents 146 &	150
PONGE solder tip cleaning	190
Hexacon Electric Co	W.8
TABILIZERS	
Amalgamated Electric	
Amalgamated Electric Corp. Ltd. TABILIZERS, high speed volt Polytronics Company TAFF LOCATION SYSTEM, "bersonal call" Multitone Electronics Ltd.	454
TABILIZERS, high speed volt	age
Polytronics Company	431
TAFF LOCATION SYSTEM,	
"personal call"	
Multitone Electronics Ltd.	447
TANDARD INSTRUMENTS	
TANDARD INSTRUMENTS,	
portable	
TANDARD INSTRUMENTS, portable Yokogawa Electric	
portable Yokogawa Electric Works, Ltd.	<b>2</b> 35
portable Yokogawa Electric Works, Ltd.	
portable Yokogawa Electric Works, Ltd. WITCHES Automatic Electric Sales	235
portable Yokogawa Electric Works, Ltd. WITCHES Automatic Electric Sales	235
portable Yokogawa Electric Works, Ltd. WITCHES Automatic Electric Sales	235
portable Yokogawa Electric Works, Ltd. WITCHES Automatic Electric Sales	235
portable Yokogawa Electric Works, Ltd. WITCHES Automatic Electric Sales (Canada) Ltd. Burgess Micro Switch Co. John Herring & Co. Ltd. Douglas Randall (Canada) Ltd. 442, 444 &	235
portable Yokogawa Electric Works, Ltd. WITCHES Automatic Electric Sales (Canada) Ltd. Burgess Micro Switch Co. John Herring & Co. Ltd. Douglas Randall (Canada) Ltd. 442, 444 & Ward Leonard of Canada	235 563 363 164 446
portable Yokogawa Electric Works, Ltd. WITCHES Automatic Electric Sales (Canada) Ltd. Burgess Micro Switch Co. John Herring & Co. Ltd. Douglas Randall (Canada) Ltd. 442, 444 & Ward Leonard of Canada Ltd.	235 563 363 164 446 547
portable Yokogawa Electric Works, Ltd. WITCHES Automatic Electric Sales (Canada) Ltd. Burgess Micro Switch Co. John Herring & Co. Ltd. Douglas Randall (Canada) Ltd. 442, 444 & Ward Leonard of Canada Ltd.	235 563 363 164 446 547
portable Yokogawa Electric Works, Ltd. WITCHES Automatic Electric Sales (Canada) Ltd. Burgess Micro Switch Co. John Herring & Co. Ltd. Douglas Randall (Canada) Ltd. 442, 444 & Ward Leonard of Canada Ltd.	235 563 363 164 446 547
portable Vokogawa Electric Works, Ltd. WITCHES Automatic Electric Sales (Canada) Ltd. Burgess Micro Switch Co. John Herring & Co. Ltd. Douglas Randall (Canada) Ltd. 442, 444 & Ward Leonard of Canada Ltd. WITCHES, coaxial Amdrew Antenna Corp. Ltd.	235 563 363 164 446 547
portable Vokogawa Electric Works, Ltd. WITCHES Automatic Electric Sales (Canada) Ltd. Burgess Micro Switch Co. John Herring & Co. Ltd. Douglas Randall (Canada) Ltd. 442, 444 & Ward Leonard of Canada Ltd. WITCHES, coaxial Amdrew Antenna Corp. Ltd.	235 563 363 164 446 547
portable Vokogawa Electric Works, Ltd. WITCHES Automatic Electric Sales (Canada) Ltd. Burgess Micro Switch Co. John Herring & Co. Ltd. Douglas Randall (Canada) Ltd. 442, 444 & Ward Leonard of Canada Ltd. WITCHES, coaxial Amdrew Antenna Corp. Ltd.	235 563 363 164 446 547
portable Vokogawa Electric Works, Ltd. WITCHES Automatic Electric Sales (Canada) Ltd. Burgess Micro Switch Co. John Herring & Co. Ltd. Douglas Randall (Canada) Ltd. 442, 444 & Ward Leonard of Canada Ltd. WITCHES, coaxial Amdrew Antenna Corp. Ltd.	235 563 363 164 446 547
portable Yokogawa Electric Works, Ltd. WITCHES Automatic Electric Sales (Canada) Ltd. John Herring & Co. Ltd. Douglas Randall (Canada) Ltd. 442, 444 & Ward Leonard of Canada Ltd. WITCHES, coaxial Amdrew Antenna Corp. Ltd. WITCHES, controlled Transitron Electronic Corp. of Canada Ltd.	235 563 363 164 446 547 358 156
portable Yokogawa Electric Works, Ltd. WITCHES Automatic Electric Sales (Canada) Ltd. John Herring & Co. Ltd. Douglas Randall (Canada) Ltd. 442, 444 & Ward Leonard of Canada Ltd. WITCHES, coaxial Amdrew Antenna Corp. Ltd. WITCHES, controlled Transitron Electronic Corp. of Canada Ltd.	235 563 363 164 446 547 358 156
portable Yokogawa Electric Works, Ltd. WITCHES Automatic Electric Sales (Canada) Ltd. Burgess Micro Switch Co. John Herring & Co. Ltd. Douglas Randall (Canada) Ltd. 442, 444 & Ward Leonard of Canada Ltd. WITCHES, coaxial Amphenol Canada Ltd. MiTCHES, controlled Transitron Electronic Corp. of Canada Ltd. WITCHES, high temperature Burgess Micro Switch Co.	235 563 363 164 446 547 358 156 134
portable Vokogawa Electric Works, Ltd. WITCHES Automatic Electric Sales (Canada) Ltd. Burgess Micro Switch Co. John Herring & Co. Ltd. Douglas Randall (Canada) Ltd. 442, 444 & Ward Leonard of Canada Ltd. WITCHES, coaxial Andrew Antenna Corp. Ltd. WITCHES, controlled Transitron Electronic Corp. of Canada Ltd. WITCHES, high temperature Burgess Micro Switch Co. WITCHES, illuminated push	235 563 363 164 446 547 358 156 134
portable Yokogawa Electric Works, Ltd. WITCHES Automatic Electric Sales (Canada) Ltd. Burgess Micro Switch Co. John Herring & Co. Ltd. Douglas Randall (Canada) Ltd. 442, 444 & Ward Leonard of Canada Ltd. WITCHES, coaxial Amphenol Canada Ltd. MITCHES, controlled Transitron Electronic Corp. of Canada Ltd. WITCHES, high temperature Burgess Micro Switch Co. WITCHES, lilluminated push button	235 563 363 164 446 547 358 156 134 363
portable Yokogawa Electric Works, Ltd. WITCHES Automatic Electric Sales (Canada) Ltd. Burgess Micro Switch Co. John Herring & Co. Ltd. Douglas Randall (Canada) Ltd. 442, 444 & Ward Leonard of Canada Ltd. WITCHES, coaxial Amdrew Antenna Corp. Ltd. WITCHES, controlled Transitron Electronic Corp. of Canada Ltd. WITCHES, high temperature Burgess Micro Switch Co. WITCHES, illuminated push button Burgess Micro Switch Co.	235 563 363 164 446 547 358 156 134 363 363
portable Yokogawa Electric Works, Ltd. WITCHES Automatic Electric Sales (Canada) Ltd. Burgess Micro Switch Co. John Herring & Co. Ltd. Douglas Randall (Canada) Ltd. 442, 444 & Ward Leonard of Canada Ltd. WITCHES, coaxial Amdrew Antenna Corp. Ltd. WITCHES, controlled Transitron Electronic Corp. of Canada Ltd. WITCHES, high temperature Burgess Micro Switch Co. WITCHES, illuminated push button Burgess Micro Switch Co.	235 563 363 164 446 547 358 156 134 363
portable Vokogawa Electric Works, Ltd. WITCHES Automatic Electric Sales (Canada) Ltd. Burgess Micro Switch Co. John Herring & Co. Ltd. Douglas Randall (Canada) Ltd. 442, 444 & Ward Leonard of Canada Ltd. WITCHES, coaxial Andrew Antenna Corp. Ltd. WITCHES, controlled Transitron Electronic Corp. of Canada Ltd. WITCHES, high temperature Burgess Micro Switch Co. WITCHES, illuminated push button Burgess Micro Switch Co. Honeywell Controls Ltd. Licon Division, Canada Illinois Tools Ltd.	235 563 363 164 446 547 358 156 134 363 351 E-6
portable Vokogawa Electric Works, Ltd. WITCHES Automatic Electric Sales (Canada) Ltd. Burgess Micro Switch Co. John Herring & Co. Ltd. Douglas Randall (Canada) Ltd. 442, 444 & Ward Leonard of Canada Ltd. WITCHES, coaxial Andrew Antenna Corp. Ltd. WITCHES, controlled Transitron Electronic Corp. of Canada Ltd. WITCHES, high temperature Burgess Micro Switch Co. WITCHES, illuminated push button Burgess Micro Switch Co. Honeywell Controls Ltd. Licon Division, Canada Illinois Tools Ltd.	235 563 363 164 446 547 358 156 134 363 351 E-6
portable Vokogawa Electric Works, Ltd. WITCHES Automatic Electric Sales (Canada) Ltd. Burgess Micro Switch Co. John Herring & Co. Ltd. Douglas Randall (Canada) Ltd. 442, 444 & Ward Leonard of Canada Ltd. WITCHES, coaxial Andrew Antenna Corp. Ltd. WITCHES, controlled Transitron Electronic Corp. of Canada Ltd. WITCHES, high temperature Burgess Micro Switch Co. WITCHES, illuminated push button Burgess Micro Switch Co. Honeywell Controls Ltd. Licon Division, Canada Illinois Tools Ltd.	235 563 363 164 446 547 358 156 134 363 351 E-6
portable Vokogawa Electric Works, Ltd. WITCHES Automatic Electric Sales (Canada) Ltd. Burgess Micro Switch Co. John Herring & Co. Ltd. Douglas Randall (Canada) Ltd. 442, 444 & Ward Leonard of Canada Ltd. WITCHES, coaxial Andrew Antenna Corp. Ltd. WITCHES, controlled Transitron Electronic Corp. of Canada Ltd. WITCHES, high temperature Burgess Micro Switch Co. WITCHES, illuminated push button Burgess Micro Switch Co. Honeywell Controls Ltd. Licon Division, Canada Illinois Tools Ltd.	235 563 363 164 446 547 358 156 134 363 351 E-6
portable Vokogawa Electric Works, Ltd. WITCHES Automatic Electric Sales (Canada) Ltd. Burgess Micro Switch Co. John Herring & Co. Ltd. Douglas Randall (Canada) Ltd. 442, 444 & Ward Leonard of Canada Ltd. WITCHES, coaxial Andrew Antenna Corp. Ltd. WITCHES, controlled Transitron Electronic Corp. of Canada Ltd. WITCHES, high temperature Burgess Micro Switch Co. WITCHES, illuminated push button Burgess Micro Switch Co. Honeywell Controls Ltd. Licon Division, Canada Illinois Tools Ltd.	235 563 363 164 446 547 358 156 134 363 351 E-6
portable Yokogawa Electric Works, Ltd. WITCHES Automatic Electric Sales (Canada) Ltd. Burgess Micro Switch Co. John Herring & Co. Ltd. Douglas Randall (Canada) Ltd. 442, 444 & Ward Leonard of Canada Ltd. WITCHES, coaxial Amdrew Antenna Corp. Ltd. WITCHES, controlled Transitron Electronic Corp. of Canada Ltd. WITCHES, high temperature Burgess Micro Switch Co. WITCHES, illuminated push button Burgess Micro Switch Co. MITCHES, illuminated push button Burgess Micro Switch Co. Hinois Tools Ltd. Licon Division, Canada Illinois Tools Ltd.	235 563 363 164 446 547 358 156 134 363 351 E-6
portable Vokogawa Electric Works, Ltd. WITCHES Automatic Electric Sales (Canada) Ltd. Burgess Micro Switch Co. John Herring & Co. Ltd. Douglas Randall (Canada) Ltd. 442, 444 & Ward Leonard of Canada Ltd. WITCHES, coaxial Andrew Antenna Corp. Ltd. WITCHES, controlled Transitron Electronic Corp. of Canada Ltd. WITCHES, high temperature Burgess Micro Switch Co. Hon aywell Controls Ltd. Licon Division, Canada Illinois Tools Ltd. WITCHES, hermetically seale landing gear Licon Division, Canada Illinois Tools Ltd. WITCHES, mercury Burgess Micro Switch Co.	235 563 363 164 446 547 358 156 134 363 351 E-6
portable Vokogawa Electric Works, Ltd. WITCHES Automatic Electric Sales (Canada) Ltd. Burgess Micro Switch Co. John Herring & Co. Ltd. Douglas Randall (Canada) Ltd. 442, 444 & Ward Leonard of Canada Ltd. WITCHES, coaxial Andrew Antenna Corp. Ltd. WITCHES, controlled Transitron Electronic Corp. of Canada Ltd. WITCHES, high temperature Burgess Micro Switch Co. Hon aywell Controls Ltd. Licon Division, Canada Illinois Tools Ltd. WITCHES, hermetically seale landing gear Licon Division, Canada Illinois Tools Ltd. WITCHES, mercury Burgess Micro Switch Co.	235 563 363 164 446 547 358 136 134 363 351 E-6 d E-6 d E-6
portable Vokogawa Electric Works, Ltd. WITCHES Automatic Electric Sales (Canada) Ltd. Burgess Micro Switch Co. John Herring & Co. Ltd. Douglas Randall (Canada) Ltd. 442, 444 & Ward Leonard of Canada Ltd. WITCHES, coaxial Andrew Antenna Corp. Ltd. WITCHES, controlled Transitron Electronic Corp. of Canada Ltd. WITCHES, high temperature Burgess Micro Switch Co. Hon aywell Controls Ltd. Licon Division, Canada Illinois Tools Ltd. WITCHES, hermetically seale landing gear Licon Division, Canada Illinois Tools Ltd. WITCHES, mercury Burgess Micro Switch Co.	235 563 363 164 446 547 358 136 134 363 351 E-6 d E-6 d E-6
portable Yokogawa Electric Works, Ltd. WITCHES Automatic Electric Sales (Canada) Ltd. Burgess Micro Switch Co. John Herring & Co. Ltd. Douglas Randall (Canada) Ltd. 442, 444 & Ward Leonard of Canada Ltd. WITCHES, coaxial Andrew Antenna Corp. Ltd. WITCHES, controlled Transitron Electronic Corp. of Canada Ltd. WITCHES, high temperature Burgess Micro Switch Co. WITCHES, illuminated push button Burgess Micro Switch Co. Honeywell Controls Ltd. Licon Division, Canada Illinois Tools Ltd. WITCHES, hermetically seale landing gear Licon Division, Canada Illinois Tools Ltd. WITCHES, mercury Burgess Micro Switch Co. WITCHES, micro Switch Co. WITCHES, micro Switch Co. WITCHES, micro Switch Co. WITCHES, micro Switch Co.	235 563 363 164 446 547 358 156 134 363 351 E-6 d E-6 363
portable Yokogawa Electric Works, Ltd. WITCHES Automatic Electric Sales (Canada) Ltd. Burgess Micro Switch Co. John Herring & Co. Ltd. Douglas Randall (Canada) Ltd. 442, 444 & Ward Leonard of Canada Ltd. WITCHES, coaxial Andrew Antenna Corp. Ltd. WITCHES, controlled Transitron Electronic Corp. of Canada Ltd. WITCHES, high temperature Burgess Micro Switch Co. WITCHES, illuminated push button Burgess Micro Switch Co. Honeywell Controls Ltd. Licon Division, Canada Illinois Tools Ltd. WITCHES, hermetically seale landing gear Licon Division, Canada Illinois Tools Ltd. WITCHES, mercury Burgess Micro Switch Co. WITCHES, micro Switch Co. WITCHES, micro Switch Co. WITCHES, micro Switch Co. WITCHES, micro Switch Co.	235 563 363 164 446 547 358 156 134 363 351 E-6 d E-6 363
portable Yokogawa Electric Works, Ltd. WITCHES Automatic Electric Sales (Canada) Ltd. Burgess Micro Switch Co. John Herring & Co. Ltd. Douglas Randall (Canada) Ltd. 442, 444 & Ward Leonard of Canada Ltd. WITCHES, coaxial Amdrew Antenna Corp. Ltd. WITCHES, controlled Transitron Electronic Corp. of Canada Ltd. WITCHES, high temperature Burgess Micro Switch Co. WITCHES, illuminated push button Burgess Micro Switch Co. WITCHES, hermetically seale landing gear Licon Division, Canada Illinois Tools Ltd. WITCHES, micro Burgess Micro Switch Co. WITCHES, micro Burgess Micro Switch Co.	235 563 363 164 446 547 358 156 134 363 351 E-6 d E-6 363 363
portable Vokogawa Electric Works, Ltd. WITCHES Automatic Electric Sales (Canada) Ltd. Burgess Micro Switch Co. John Herring & Co. Ltd. Douglas Randall (Canada) Ltd. 442, 444 & Ward Leonard of Canada Ltd. WITCHES, coaxial Amphenol Canada Ltd. WITCHES, controlled Transitron Electronic Corp. of Canada Ltd. WITCHES, high temperature Burgess Micro Switch Co. WITCHES, illuminated push button Burgess Micro Switch Co. Honaywell Controls Ltd. Licon Division, Canada Illinois Tools Ltd. WITCHES, mercury Burgess Micro Switch Co. WITCHES, mercury Burgess Micro Switch Co. WITCHES, mercury Burgess Micro Switch Co. WITCHES, micro Burgess Micro Switch Co. WITCHES, micro Burgess Micro Switch Co. WITCHES, micro Burgess Micro Switch Co. WITCHES, micro Burgess Micro Switch Co. MITCHES, micro Burgess Micro Switch Co. MITCHES, miniature Licon Division, Canada Illinois Tools Ltd.	235 563 363 164 446 547 358 156 134 363 351 E-6 d E-6 363
portable Vokogawa Electric Works, Ltd. WITCHES Automatic Electric Sales (Canada) Ltd. Burgess Micro Switch Co. John Herring & Co. Ltd. Douglas Randall (Canada) Ltd. 442, 444 & Ward Leonard of Canada Ltd. WITCHES, coaxial Amphenol Canada Ltd. WITCHES, controlled Transitron Electronic Corp. of Canada Ltd. WITCHES, high temperature Burgess Micro Switch Co. WITCHES, illuminated push button Burgess Micro Switch Co. Honaywell Controls Ltd. Licon Division, Canada Illinois Tools Ltd. WITCHES, mercury Burgess Micro Switch Co. WITCHES, mercury Burgess Micro Switch Co. WITCHES, mercury Burgess Micro Switch Co. WITCHES, micro Burgess Micro Switch Co. WITCHES, micro Burgess Micro Switch Co. WITCHES, micro Burgess Micro Switch Co. WITCHES, micro Burgess Micro Switch Co. MITCHES, micro Burgess Micro Switch Co. MITCHES, miniature Licon Division, Canada Illinois Tools Ltd.	235 563 363 164 446 547 358 134 363 363 351 E-6 363 363 363 263 363 263 263 263
portable Yokogawa Electric Works, Ltd. WITCHES Automatic Electric Sales (Canada) Ltd. Burgess Micro Switch Co. John Herring & Co. Ltd. Douglas Randall (Canada) Ltd. 442, 444 & Ward Leonard of Canada Ltd. WITCHES, coaxial Amdrew Antenna Corp. Ltd. WITCHES, controlled Transitron Electronic Corp. of Canada Ltd. WITCHES, high temperature Burgess Micro Switch Co. WITCHES, illuminated push button Burgess Micro Switch Co. WITCHES, hermetically seale landing gear Licon Division, Canada Illinois Tools Ltd. WITCHES, micro Burgess Micro Switch Co. WITCHES, micro Burgess Micro Switch Co.	235 563 363 164 446 547 358 156 134 363 351 E-6 d E-6 363 363
portable Yokogawa Electric Works, Ltd. WITCHES Automatic Electric Sales (Canada) Ltd. Burgess Micro Switch Co. John Herring & Co. Ltd. Douglas Randall (Canada) Ltd. 442, 444 & Ward Leonard of Canada Ltd. WITCHES, coaxial Amdrew Antenna Corp. Ltd. WITCHES, controlled Transitron Electronic Corp. of Canada Ltd. WITCHES, high temperature Burgess Micro Switch Co. WITCHES, illuminated push button Burgess Micro Switch Co. WITCHES, hermetically seale landing gear Licon Division, Canada Illinois Tools Ltd. WITCHES, micro Burgess Micro Switch Co. WITCHES, micro Burgess Micro Switch Co.	235 563 363 164 446 547 358 136 134 363 363 363 863 863 363 863 863 863 863
portable Yokogawa Electric Works, Ltd. WITCHES Automatic Electric Sales (Canada) Ltd. Jonn Herring & Co. Ltd. Douglas Randall (Canada) Ltd. 442, 444 & Ward Leonard of Canada Ltd. WITCHES, coaxial Andrew Antenna Corp. Ltd. WITCHES, controlled Transitron Electronic Corp. of Canada Ltd. WITCHES, high temperature Burgess Micro Switch Co. WITCHES, illuminated push button Burgess Micro Switch Co. Honeywell Controls Ltd. Licon Division, Canada Illinois Tools Ltd. WITCHES, hermetically seale Inding gear Licon Division, Canada Illinois Tools Ltd. WITCHES, micro Burgess Micro Switch Co. WITCHES, precision Burgess Micro Switch Co. WITCHES, precision Burgess Micro Switch Co. WITCHES, push button	235 563 363 164 446 547 358 134 363 363 351 E-6 363 363 363 263 363 263 263 263
portable Yokogawa Electric Works, Ltd. WITCHES Automatic Electric Sales (Canada) Ltd. Jonn Herring & Co. Ltd. Douglas Randall (Canada) Ltd. 442, 444 & Ward Leonard of Canada Ltd. WITCHES, coaxial Andrew Antenna Corp. Ltd. WITCHES, controlled Transitron Electronic Corp. of Canada Ltd. WITCHES, high temperature Burgess Micro Switch Co. WITCHES, illuminated push button Burgess Micro Switch Co. Honeywell Controls Ltd. Licon Division, Canada Illinois Tools Ltd. WITCHES, hermetically seale Inding gear Licon Division, Canada Illinois Tools Ltd. WITCHES, micro Burgess Micro Switch Co. WITCHES, precision Burgess Micro Switch Co. WITCHES, precision Burgess Micro Switch Co. WITCHES, push button	235 563 363 164 446 547 358 156 134 363 351 E-6 363 363 363 E-6 363 363
portable Yokogawa Electric Works, Ltd. WITCHES Automatic Electric Sales (Canada) Ltd. Jonn Herring & Co. Ltd. Douglas Randall (Canada) Ltd. 442, 444 & Ward Leonard of Canada Ltd. WITCHES, coaxial Andrew Antenna Corp. Ltd. WITCHES, controlled Transitron Electronic Corp. of Canada Ltd. WITCHES, high temperature Burgess Micro Switch Co. WITCHES, illuminated push button Burgess Micro Switch Co. Honeywell Controls Ltd. Licon Division, Canada Illinois Tools Ltd. WITCHES, hermetically seale Inding gear Licon Division, Canada Illinois Tools Ltd. WITCHES, micro Burgess Micro Switch Co. WITCHES, precision Burgess Micro Switch Co. WITCHES, precision Burgess Micro Switch Co. WITCHES, push button	235 563 363 164 446 547 358 156 134 363 351 E-6 363 363 363 363 363 438
portable Yokogawa Electric Works, Ltd. WITCHES Automatic Electric Sales (Canada) Ltd. John Herring & Co. Ltd. Douglas Randall (Canada) Ltd. 442, 444 & Ward Leonard of Canada Ltd. WITCHES, coaxial Andrew Antenna Corp. Ltd. WITCHES, controlled Transitron Electronic Corp. of Canada Ltd. WITCHES, high temperature Burgess Micro Switch Co. WITCHES, illuminated push button Burgess Micro Switch Co. Honeywell Controls Ltd. Licon Division, Canada Illinois Tools Ltd. WITCHES, hermetically seale Inding gear Licon Division, Canada Illinois Tools Ltd. WITCHES, micro Burgess Micro Switch Co. WITCHES, precision Burgess Micro Switch Co. WITCHES, precision Burgess Micro Switch Co. WITCHES, push button Burgess Micro Switch Co. Ilcon Division, Canada Illinois Tools Ltd. WITCHES, micro Burgess Micro Switch Co. WITCHES, precision Burgess Micro Switch Co. WITCHES, precision Burgess Micro Switch Co. WITCHES, push button Burgess Micro Switch Co. Ilcon Division, Canada Illinois Tools Ltd. WITCHES, precision Burgess Micro Switch Co. Ilcon Division, Canada Illinois Tools Ltd. WITCHES, precision Burgess Micro Switch Co. Lake Engineering Co. Ltd. John R. Titton Ltd.	235 563 363 164 446 547 358 156 134 363 351 E-6 363 363 363 E-6 363 363
portable Yokogawa Electric Works, Ltd. WITCHES Automatic Electric Sales (Canada) Ltd. John Herring & Co. Ltd. Douglas Randall (Canada) Ltd. 442, 444 & Ward Leonard of Canada Ltd. WITCHES, coaxial Andrew Antenna Corp. Ltd. WITCHES, controlled Transitron Electronic Corp. of Canada Ltd. WITCHES, high temperature Burgess Micro Switch Co. WITCHES, illuminated push button Burgess Micro Switch Co. Honeywell Controls Ltd. Licon Division, Canada Illinois Tools Ltd. WITCHES, hermetically seale Inding gear Licon Division, Canada Illinois Tools Ltd. WITCHES, micro Burgess Micro Switch Co. WITCHES, precision Burgess Micro Switch Co. WITCHES, precision Burgess Micro Switch Co. WITCHES, push button Burgess Micro Switch Co. Ilcon Division, Canada Illinois Tools Ltd. WITCHES, micro Burgess Micro Switch Co. WITCHES, precision Burgess Micro Switch Co. WITCHES, precision Burgess Micro Switch Co. WITCHES, push button Burgess Micro Switch Co. Ilcon Division, Canada Illinois Tools Ltd. WITCHES, precision Burgess Micro Switch Co. Ilcon Division, Canada Illinois Tools Ltd. WITCHES, precision Burgess Micro Switch Co. Lake Engineering Co. Ltd. John R. Titton Ltd.	235 563 363 164 446 547 358 156 134 363 351 E-6 363 363 363 E-6 363 363 363 363 363 363
portable Works, Ltd. WITCHES Automatic Electric Sales (Canada) Ltd. Burgess Micro Switch Co. John Herring & Co. Ltd. Douglas Randall (Canada) Ltd. 442, 444 & Ward Leonard of Canada Ltd. WITCHES, coaxial Andrew Antenna Corp. Ltd. WITCHES, controlled Transitron Electronic Corp. of Canada Ltd. WITCHES, high temperature Burgess Micro Switch Co. WITCHES, illuminated push bufton Burgess Micro Switch Co. Honeywell Controls Ltd. WITCHES, hermetically seale landing gear Licon Division, Canada Illinois Tools Ltd. WITCHES, micro Burgess Micro Switch Co. WITCHES, mercury Burgess Micro Switch Co. WITCHES, micro Burgess Micro Switch Co. WITCHES, micro Burgess Micro Switch Co. WITCHES, micro Burgess Micro Switch Co. WITCHES, micro Burgess Micro Switch Co. WITCHES, precision Burgess Micro Switch Co. WITCHES, precision Burgess Micro Switch Co. WITCHES, push button Burgess Micro Switch Co.	235 563 363 164 446 547 358 156 134 363 351 E-6 363 363 363 363 363 438
portable Vokogawa Electric Works, Ltd. WITCHES Automatic Electric Sales (Canada) Ltd. Burgess Micro Switch Co. John Herring & Co. Ltd. Douglas Randall (Canada) Ltd. 442, 444 & Ward Leonard of Canada Ltd. WITCHES, coaxial Andrew Antenna Corp. Ltd. WITCHES, controlled Transitron Electronic Corp. of Canada Ltd. WITCHES, high temperature Burgess Micro Switch Co. WITCHES, illuminated push button Burgess Micro Switch Co. WITCHES, hermetically seale landing gear Licon Division, Canada Illinois Tools Ltd. WITCHES, micro Burgess Micro Switch Co. WITCHES, micro Burgess Micro Switch Co. WITCHES, minature Licon Division, Canada Illinois Tools Ltd. WITCHES, mercury Burgess Micro Switch Co. WITCHES, minature Licon Division, Canada Illinois Tools Ltd. WITCHES, micro Burgess Micro Switch Co. WITCHES, precision Burgess Micro Switch Co. Lake Engineering Co. Ltd. 432, 436 & John R. Tilton Ltd. WITCHES, rotary Centralab Canada Ltd. Lake Engineering	235 563 363 164 446 547 358 156 134 363 351 E-6 363 363 363 E-6 363 363 363 363 363 363 363
portable Works, Ltd. WITCHES Automatic Electric Sales (Canada) Ltd. Burgess Micro Switch Co. John Herring & Co. Ltd. Douglas Randall (Canada) Ltd. 442, 444 & Ward Leonard of Canada Ltd. WITCHES, coaxial Andrew Antenna Corp. Ltd. WITCHES, controlled Transitron Electronic Corp. of Canada Ltd. WITCHES, high temperature Burgess Micro Switch Co. WITCHES, illuminated push bufton Burgess Micro Switch Co. Honeywell Controls Ltd. WITCHES, hermetically seale landing gear Licon Division, Canada Illinois Tools Ltd. WITCHES, micro Burgess Micro Switch Co. WITCHES, mercury Burgess Micro Switch Co. WITCHES, micro Burgess Micro Switch Co. WITCHES, micro Burgess Micro Switch Co. WITCHES, micro Burgess Micro Switch Co. WITCHES, micro Burgess Micro Switch Co. WITCHES, precision Burgess Micro Switch Co. WITCHES, precision Burgess Micro Switch Co. WITCHES, push button Burgess Micro Switch Co.	235 563 363 164 446 547 358 156 134 363 351 E-6 363 363 363 E-6 363 363 363 363 363 363 363

SWITCHES, selector CTS of Canada, Ltd. 370 SWITCHES, slide Lake Engineering Co. Ltd. 432, 436 & 438 Co. Ltd. 432, 436 & 438 SWITCHES, sub-miniature Licon Division, Canada Illinois Tools Ltd. E-6 SWITCHES, toggle John R. Tilton Ltd. 1:2 SWITCHLITES Whittaker Electronics Ltd. 2:66 SWICHOCS SYNCHROS M. J. Howard & Co. Ltd. TACHOMETERS, portable electric Yokogawa Electric Works, Ltd. 235 TAPE 

 TAPE

 Alpha Aracon Radio Co.

 Ltd.
 136

 TAPE, audio
 136

 EMI Cossor Electronics Ltd.
 286

 TAPE, video
 EMI Cossor Electronics Ltd.
 256

 TAPE, video
 EMI Cossor Electronics Ltd.
 266

 TAPE, video
 EMI Cossor Electronics Ltd.
 266

 TAPE video
 EMI Cossor Electronics Ltd.
 266

 A. C. Simmonds &
 Sons Ltd.
 152

 TAPE HANDLER, digital
 Ampex of Canada Ltd.
 152

 TAPE HANDLER, digital
 Ampex of Canada Ltd.
 152

 TAPE RECORDERS
 MocCurdy Radio Industries
 Ltd.
 245

 TAPE RECORDERS, professional
 EMI Cossor Electronics Ltd.
 266

 TAP WITCHES
 A. C. Simmonds &
 Sons Ltd.
 246 & 250

 TEACHING EQUIPMENT,
 audio-visual
 Litton Systems
 (Canada) Ltd.
 458

 TELEGRAPH DISTORTION
 MEASURING SETS
 Radionics Ltd.
 531

 TELEGRAPH EQUIPMENT
 Etelco Canada Ltd.
 531

 TELEGRAPH EQUIPMENT
 Etelco Canada Ltd.
 531

 TELEGRAPH EQUIPMENT
 Etelco Canada Ltd.
 531 TEST EQUIPMENT, semiconductor Willer Engineering & 260 TEST EQUIPMENT, wilbac automotive Bach-Simpson Ltd. 130 & 299 TEST INSTRUMENTS Daystrom Limited 528 TEST HYBRID SET Tele Radio Systems Ltd. 70

TETRODES, quick heating double Philips Electronics Industries Ltd., Tubes, Semiconductors & Components Depts. 146 & 150 THERMISTORS Douglas Randall (Canada) Ltd. 442, 444 & 446 THERMOCOUPLE, glass Polytronics Company 431 THERMOCOUPLES, miniature R-O-R Associates Ltd. 258 & 359 THERMOMETER, electronic The Glendon Instrument Co. Ltd. 467, 469 & W-18 THERMOMETERS, resistance Polytronics Company 431 THYRATRONS Amalgamated Electric Corp. Ltd. Corp. 454 TIMING EQUIPMENT Philips Electronics Industries Ltd., Electronic Equipment Group 549 TOOLS Alpha Aracon Radio Co. Ltd. 136 TOOLS, hole piercing and notching Strippit Tool & Machine Co. 337 

 Strippit 1001 & machine Co. 3.1

 TOOLS, wiring

 Hellerman Canada Ltd. 461

 TOROIDS

 A. Deskin Sales Corp. 265 & 269

 Lake Engineering

 Co. Ltd. 432, 436 & 438

 Whittaker Electronics Ltd. 256

 TORQUE MEASURING DEVICES

 M. J. Howard & Co. Ltd. E-4

 TORQUE, pickups and meters

 R-O.R Associates Ltd. 258 & 359

 TOWERS, AM

 Rohn Manufacturing Co. 336

 TOWERS, MM

 Rohn Manufacturing Co. 336

 TOWERS, VHF

 Rohn Manufacturing Co. 336

 TRANSDUCERS, pressure

 Electromechanical Products 155

 R-O.R Associates Ltd. 258 & 359

 TRANSDUCERS, temperature

 Electromechanical Products 155

 R-O.R Associates Ltd. 258

 TRANSDUCERS, temperature

 Electromechanical Products 155

 TRANSFORMERS

 Ferritronics Ltd

 Mammond Manufacturing

 Co. Ltd.

 Hammond Manufacturing

 Co. Ltd.

 TRANSFORMERS, constant

 Yoltage

 Sola-Basic Products Ltd.

 Sola-Basic Products Ltd.

 TOOLS, wiring Hellerman Canada Ltd. 461 TRANSFORMERS, distribution Sola-Basic Products Ltd. E-8 TRANSFORMERS, horizontal output General Instrument—F. W. Sickles of Canada Ltd. 459 TRANSFORMERS, I.F. General Instrument—F. W. Sickles of Canada Ltd. 459 TRANSFORMERS, pulse Lake Engineering Co. Ltd. 432, 436 & 438 TRANSFORMERS, wideband RF Whittaker Electronics Ltd. 256 TRANSISTOR ANALYZER Len Finkler Ltd. 360 TRANSISTOR RETAINERS Astral Electric Co. Ltd. 461 TRANSISTOR RETAINERS Astral Electric Co. Ltd. 461 TRANSISTORS Canadian Motorola Electronics Co. 143 Lake Engineering Co. Ltd. 432, 436 & 438 R-O-R Associates Ltd. 258 & 359 The Telegraph Condenser Co. (Canada) Ltd. 131 TRANSISTORS, geitaxial Northern Electric Co. Ltd. E-14 & E-18 TRANSISTORS, germanium General Instrument—F. W. Sickles of Canada Ltd. 459 TRANSISTORS, pilanar Northern Electric Co. Ltd. E-14 & E-18 TRANSISTORS, pilanar Northern Electric Co. Ltd. E-14 & E-18 TRANSISTORS, pilanar Northern Electric Co. Ltd. E-14 & E-18 TRANSISTORS, pilanar Northern Electric Co. Ltd. E-14 & E-18 TRANSISTORS, pilanar Northern Electric Co. Ltd. E-14 & E-18 TRANSISTORS, pilanar Northern Electric Co. Ltd. E-14 & E-18 TRANSISTORS, pilanar Northern Electric Co. Ltd. E-14 & E-18 TRANSISTORS, silicon General Instrument—F. W. Sickles of Canada Ltd. 459 Honeywell Controls Ltd. 351

E. G. Lomas Transitron Electronic Corp. of Canada Ltd. 553 134 TRANSISTOR SWITCHING TIME TEST SETS Radionics Ltd. 451 & 533B TRANSLATORS Douglas Randall (Canada) Ltd. 442, 444 & 446 (Canada) Ltd. 442, 444 & TRANSLATORS, pulse-to-step The American Superior Electric Co., Ltd. TRANSMISSION MEASURING SET The Glendon Instrument Co. Ltd. 467, 469 & W Tele Radio Systems Ltd. 369 & W-18 170 TRANSMITTER PROGRAM LINK Brown Boveri (Canada) Ltd. 535 

 TRANSMITTERS

 Amalgamated Electric

 Corp. Ltd.

 454

 TRANSMITTERS, broadband

 Philips Electronics

 Industries Ltd., Electronic

 Equipment Group
 549

 TRANSMITTERS, DOT, 1 kw Northern Electric Co. Ltd. E-14 & E-14 & E-18 TRIMMER RESISTORS CTS of Canada, Ltd. 370 CTS of Canada, Ltd. 370 TRIMMERS Dale Electronics Ltd. 332 Whittaker Electronics Ltd. 256 TRUNK CARRIERS Northern Electric Co. Ltd. E-14 & E-18 TUBE HOLDERS, heat dissipating Lake Engineering Co. Ltd. 432, 436 & 438 TUBES Amalgamated Electric 

 TUBES

 Amalgamated Electric

 Corp. Ltd.
 454

 Canadian Marconi Co.
 145

 TUBES, audio
 Amalgamated Electric

 Corp. Ltd.
 454

 TUBES, cathode ray
 Aviation Electric Ltd.
 251

 Bayly Engineering
 Ltd.
 247 & 249

 TUBES, cold cathode
 Philips Electronics
 Industries Ltd., Tubes, Semiconductors & Components Depts. 146 & 150

 TUBES, counter
 Philips Electronics
 Industries Ltd., Tubes, Semiconductors & Components Depts. 146 & 150

 TUBES, deflection, horizontal and vertical
 Philips Electronics
 Industries Ltd., Tubes, Semiconductors & Components Depts. 146 & 150

 TUBES, deflectronics
 Industries Ltd., Tubes, Semiconductors & Components Depts. 146 & 150
 531

 TUBES, feame grid receiving
 Philips Electronics
 Industries Ltd., Tubes, Semiconductors & Components Depts. 146 & 150

 TUBES, maicrowave
 Philips Electronics
 Industries Ltd., Tubes, Semiconductors & Components Depts. 146 & 150

 TUBES, receiving
 Philips Electronics
 Industries Ltd., Tubes, Semiconductors & Components Depts. 146 & 150


 TUBES, receiving
 Philips Electronics
 Industries Ltd., Tubes, Semiconductors & Components Depts. 146 & 150

 TUBES, receiving
 Philips E

TUBES, special quality Philips Electronics Industries Ltd., Tubes, Semiconductors & Components Depts. 146 & 15 TUBES, special purpose EMI Cossor Electronics Ltd. 26 TUBES, storage Canadian Marconi Co. 14 R-O-R Associates Ltd. 258 & 35 TUBES, travelling wave The Ahearn and Soper Co. Ltd. Amalgamated Electric Corp. Ltd. Radionics Ltd. 451 W-1 Radionics Ltd. 451 & 5331 TUBES, UHF Amalgamated Electric Corp. Ltd. 45 TUBES, wide band and low noise Amalgamated Electric Corp. Ltd. 45 TUBING Alpha Aracon Radio Co. Ltd. 13 TUNERS, LC John R. Tilton Ltd. 13 TUNERS, TV, automotive and FA General Instrument F. W. Sickles of Canada Ltd. 45: TURNTABLES McCurdy Radio Industries Ltd. 24 TV, closed circuit 451 & 5331 Ltd. TV, closed circuit The Ahearn and Soper Co. Ltd. TWEEZERS, precision Len Finkler Ltd. W-1 36 ULTRASONIC CLEANING EQUIPMENT Electronic Marketing Co. of Canada Ltd. W-2: General Instrument—F. W. Sickles of Canada Ltd. 45! VACUUM-TUBE VOLTMETER Bayly Engineering Bayly H Ltd. VALVES VALVES Vacuum-Electronics Corp. 4534 VAMISTORS Daystrom Limited 524 VALVES AND CONTROLS Edwards High Vacuum (Canada) Ltd. 534 VARACTOR Northern Electric Co. Ltd. E-14 & E-14 VOLTAGE DIVIDERS Muirhead Instruments Ltd. 134 VOLTMETERS Atlas Instrument Corp. Ltd. 342, 344 & 356 Aviation Electric Ltd. 251 Allan Crawford Associates Ltd. 167 & 166 Electromechanical Products 153 R-O:R Associates Ltd. 125 & 355 VOLTMETERS, decade Muirhead Instruments Ltd. 134 VOLTMETERS, decade Muirhead Instruments Ltd. 134 VOLTMETERS, selective R-O:R Associates Ltd. 258 & 355 Tele Radio Systems Ltd. 170 247 & 24 WATTMETERS, RF Aviation Electric Ltd. 251 WATTMETERS, UHF Tele Radio Systems Ltd. 170 WEIGHING SYSTEMS R-O-R Associates Ltd. 258 & 358 WIRE Aloha Aracon Radio Co. Aloha Aracon Radio Co. Ltd. 136 WIRE, alarm and order Northern Electric Co. Ltd. E-14 & E-18 WIRE, magnetic high temperature The Telegraph Condenser Co. (Canada) Ltd. 131 WIRE CONNECTORS Esna Canada Ltd. E-20 WIRE CONECTORS Esna Canada Ltd. E-20 WIRE CONECTORS STRIPPING EQUIPMENT Willer Engineering & Sales Co. 260 WIRE STRIPPERS Lon Finkler Ltd. 360 WIRE TUBING Abbey Electronics Ltd. 142 & 241

ELECTRONICS AND COMMUNICATIONS, September, 1961

81



Be sure to ATTEND the forthcoming

# IRE CANADIAN ELECTRONICS CONFERENCE

October 2nd, 3rd and 4th, 1961 at the Automotive Bldg. Exhibition Park Toronto, Canada

This is the one time during the year when the entire electronics industry in Canada meets. There will be exhibits of over 150 leading companies and 80 technical papers will be given, plus an opportunity for members of the industry to rub shoulders and compare notes.

Be sure to visit us at our exhibit #435 and tour the convention hall with the help of "E & C's" Conference Guide issue.



an age publication

# electronics and communications



For complete details check No. 27 on handy card, page 91

ELECTRONICS AND COMMUNICATIONS. September, 1961

### **Defense industry barometer** — DDP contract awards

Given below is a list of unclassified contracts for \$10,000 or more awarded to Canadian electronics companies by the Department of Defense Production during the month of July. Figures represent total dollar value of one or more contracts in each case.

Firm	item	dollar value
Airtron Canada Ltd. Renfrew, Ont.	electronic equipment	\$13,300
Ampex of Canada Ltd. Ottawa, Ont.	instrumentation, recorder/reproduce	r \$24,226
Atlas Instrument	oscilloscopes	\$11,098
Corporation Toronto, Ont.		
Automatic Electric	telephone equipment	\$79,604
(Canada) Ltd. Ottawa, Ont.		
Canadian Marconi Company Montreal, P.Q.	electronic tubes co-axial feeder equip	\$51,750 ment \$155,907

Firm	item	dollar value
Canadian Motorola Electronics Co. Toronto, Ont.	error detection and correction equipmen	nt <b>\$683,024</b>
Canada Wire and Cable Co. Ltd. Ottawa, Ont.	cables	\$169,690
Collins Radio Co. of Canada Ltd. Toronto, Ont.	spares for flight equipment	\$37,562
Computing Devices of Canada Ltd. Ottawa, Ont.	spectrometer	\$25,878
Domac Technical Sales Ltd. Ottawa, Ont.	signal generators	\$13,500
E.M.I Cossor Electronics Ltd.	sonobuoys	\$438,814

Dartmouth, N.S.



**SEE** the far reaching application of electronic equipment and techniques in every phase of industry, commerce, medicine and defence-dramatically portrayed in over 150 exhibits by leading Canadian, U.S. and overseas companies.

**HEAR** what the nation's leading scientists and engineers have developed or planned for the future in electronicsa highly informative program of eighty technical papers and two panel discussions.

**JOIN** with those engaged in the Industry and the thousands of users and potential users of electronic equipment who will attend this great three day programme.

**OCTOBER 2, 3 & 4, 1961** IRE CANADIAN ELECTRONICS CONFERENCE Automotive Bldg. — Exhibition Park, Toronto OFFICE: 1819 Yonge St., Toronto, Canada

Sponsored by the Conodion Region of the

PROGRAM MAILED UPON REQUEST For complete details check No. 37 on handy card, page 91

Institute of Rodio Engineers

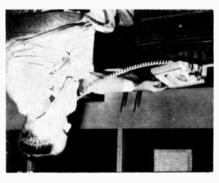
### Letter to the editor

Dear Sir:

On page 33 of the July issue you committed a grave gaucherie when you interfered with the digital dexterity of the operator by transposing right to left and thus converting a true blue right hand into a mere pinkie.

> Yours truly, Peter P. Vaughan, Canadian Westinghouse, Hamilton, Ont.

Reader Vaughan is thanked for drawing attention to the unfortunate right-to-left transposition of the photograph in the July issue. To set the record straight the corrected picture is reprinted herewith. - Editor.



#### **Cabinet** approves \$12 million 'survival' plan

The Cabinet has approved an Army plan to take control of any Canadian city hit by a nuclear blast. Defense contracts worth about \$12 million will go to the construction and communications industries.

Firm	item dol	lar value	Firm	item d	ollar value
Electronic Materials International Ltd. Ottawa, Ont.	electronic components	\$12,240	Raytheon Canada Ltd. Ottawa, Ont.	overhaul of electronic equipment electronic tubes	\$49,500 \$219,728
EDO (Canada) Ltd. Cornwall, Ont. H. S. Gellman & Co. Ltd.	repair of electronic equipment weapons system	\$74,995	Sperry Gyroscope Ottawa Ltd. Ottawa, Ont.	synch. repeater gyro compass	\$21,661
Toronto, Ont. Honeywell Controls Ltd. Toronto, Ont.	evaluation cable assemblies	\$131,453 \$15,938	Stewart-Warner Corporation of Canada Ltd. Belleville, Ont.	test-sets and accessorie	es <b>\$435,755</b>
Instronics Ltd. Stittsville, Ont. Mallory Battery Co. of	radio set harness communications receiver:		Sylvania Electric (Canada) Ltd. Montreal, P.Q.	electronic tubes	\$29,619
Canada Ltd. Toronto, Ont. National Telecommunication	batteries	\$15,186		electronic equipment transmitters cables	\$81,410 \$163,838 \$24,719
Supply Ltd. Ottawa, Ont. Northern Electric Co. Ltd.	telecommunication cable plant	\$39,075	Fort Garry, Man. Topping Electronics Ltd. Toronto, Ont.	electronic equipment	\$130,087
Ottawa, Ont. Plessey Co. of Canada Ltd. Montreal, P.Q.	teletype spares	\$85,376	Union Carbide Canada Ltd. Toronto, Ont. Varian Associates of	batteries klystrons	\$201,520 \$22,900
RCA Victor Co. Ltd. Montreal, P.Q.	radio-set harness	\$132,057	<b>Canada Ltd.</b> Georgetown, Ont.		

#### Manufacturing breakthrough leads to super energy permanent magnets

U.S. Magnet and Alloy Corporation announce a radically improved Alnico type magnet material that produces an energy product of 7,500,000 gaussoersteds, a full million BH greater than that of the best Alnico alloys hitherto available. Secret of the new material is a propriety process which permits 100 per cent grain orientation through the entire cross-section of the material. Photograph below, shows grain structure of new "Alnicus" material (left) compared with that of conventional magnet. Besides offering

a significant reduction in size of practical magnets, material can be formed into all the usual magnet shapes. Field of application is very wide and already highly successful motor and alternator designs have been produced. The company is presently making Alnicus magnets for nuclear resonance instruments and foresee a future for the material in beam-shaping of ion propulsion engines. Two grades of material are supplied: USM75 has a nominal energy product of 7.5 million gauss-oersteds, a residual Br of 13,900 gauss and a coercive force of 750 oersteds. Material type USM65 has BH of 6.5 million, Br of 13,500g and H<sub>c</sub> of 650. The density of both materials is 0.265 lb./cubic inch and the mechanical properties are hardbrittle. The company's address is 266 Glenwood Ave., Bloomfield, N.J.

# **IRE VISITORS!**

For your High Quality Component Requirements see our complete line of Precision Resistors.

Among those represented, many styles and types will be Vitreous, Silicone and Metal Housed.

> HS resistors: precision wire wound resistors, silicone sealed to provide protection against severe environmental conditions.

RHM resistors: precision wire wound for application of high power requirements, coupled with precision

tolerance.

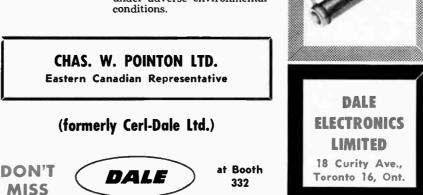


### NEW

NEW

NEW

Fixed power-type resistors from 5 to 225 Watts with outstanding performance under adverse environmental conditions.



For complete details check No. 22 on handy card, page 91 ELECTRONICS AND COMMUNICATIONS. September. 1961



For complete details check No. 63 on handy card, page 91

L. No. 64

3/16" BIt

LTD.

### The international scene

### Radio telephone speeds farming operations

Picture shows farm foreman in England using the new Pye transportable radio-telephone to report progress of work and arrange for the transfer of labor from one job to another. Weighing approximately 20 pounds and having a range of up to 20



miles — depending on location and frequency used — this new set can easily be carried by hand and yet gives all the advantages of a vehicle mounted set. It is already in use in many countries of the world.

The normal set works on one channel over frequencies between 25 and 174 megacycles on the HF band. The 12 volt 20 ampere-hour power pack simply clips on the bottom of the set, and is easily interchangeable for re-charging.

#### New computer organization formed in Europe

Announcement is made of the establishment of the European Computer Manufacturers Association (ECMA) with headquarters and secretariat in Geneva.

Members of the Association are companies which in Europe develop, manufacture and market data processing machines designed to process information for business, engineering, scientific and other similar purposes.

The object of the Association is to further the adoption of data processing standards for the benefit of users, and industry. It will work in close co-operation with various national and international standards organizations.

Continued on page 100

#### ANOTHER AEROVOX FIRST!

### NOW **2 YEAR** WARRANTY

### ON ALL AEROVOX CAPACITORS & RESISTORS

This reflects the willingness of Aerovox to take positive action as a pioneer and leader in the electronics industry. New laboratory facilities, production tools and machinery, manufacturing techniques, and quality control have all contributed to the significant advancements made in the design and production of Aerovox components.


While it costs more to be able to build-in this added customer value, there will be no immediate across-theboard price increase. For full details please contact:

### AEROVOX (CANADA LIMITED)

HAMILTON, ONTARIO

For complete details check No. 2 on handy card, page 91





### ... ALL IN ONE INSTRUMENT

# NEW JERRILD 900B SWEEP SIGNAL GENERATOR

Here's the last word in versatility and precision, the ultimate instrument for all your IF-VHF-UHF requirements. The new Jerrold 900B offers unusual stability in sweep widths as narrow as 10 kc and as wide as 400 mc. Frequency range 500 kc to 1200 mc.

#### \$1980<sup>00</sup> f.o.b. Philadelphia\*\*

\*Illustration of scope at left shows typical communications receiver response 4kc bandwidth at 7 mc. Illustration at right shows typical distributed amplifier response 2-220 mc.

\*\*Prices and specifications subject to change without notice.

> **ELECTRONICS CORPORATION** Industrial Products Division, Dept. **ITE-114** The Jerrold Building, Philadelphia 32, Pa.

Jerrold Electronics (Canada) Ltd., Toronto • Export Representative: Rocke International, New York 16, N.Y.

> WESCON BOOTHS 1002-1004 For complete details check No. 39 on handy card, page 91

- Built-in crystal-controlled harmonic markers at 1, 10, and 100mc intervals.
- Each marker output individually controls from front panel.
- Built-in variable-gain dc-coupled scope preamplifier with 200X gain.
- Built-in precision attenuator from zero to 50db in 10db steps.
- Accurately calibrated frequency dial.
- High-level metered output.
- Write for complete technical data.

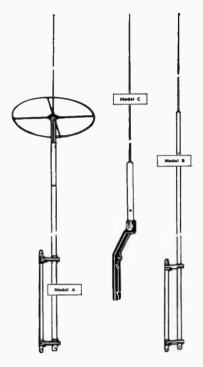
### JERROLD

STEEL & ENGINE PRODUCTS LTD.

> Head Office and Plant, Liverpool, N.S. Halifax, N.S. and St. John's, Nfid.

> > For complete details check No. 64





Designed for the toughest salt or fresh water operation.

Proven in performance and durability.

- A. With circular capacity hat. Attains signal output and efficiency not possible with conventional types.
- B. A standard type whip antenna of superior design and quality.
- C. Low cost loading coil and whip unit. Particularly for the smaller type craft.

All Stenpro-antennas are made of anodized aluminum, fibreglass insulated loading coils, and stainless steel whip sections.

Write for full details.

Available through branches of Canadian Marconi Company and marine dealers.



### Briefing the industry

#### Stereophonic radio broadcasts authorized in Canada

The Department of Transport and the Board of Broadcast Governors are ready to authorize radio stations to broadcast in stereo starting September 1. As the Federal Communications Commission in the U.S. has adopted the same standards for authorizing such broadcasts. Canadians and Americans in border areas will be able to receive each other's stereo programs. Under the system adopted by both countries and recommended in Canada by the Canadian Radio Technical Planning Board, the sounds picked up by two microphones are combined and broadcast as one signal over a certain FM channel. This enables listeners on non-stereo FM sets to receive the broadcast monaurally, However, the "difference" between the sounds picked up by the two microphones is broadcast as a second signal superimposed over the first one on the same channel. The second signal is not recognizable as music or speech when heard separately, but it makes for stereo reception when combined with the first signal. It will take a special receiver or adapter to receive the second signal.

#### Canadian Reliability Training Course announced

A Reliability Training Course, sponsored by the IRE and ASQC will be held Oct. 30-Nov. 4. The course, several of which have been conducted in the U.S.A., gives the theory, management and application of modern reliability techniques. The planned syllabus will be supplemented by well-known guest speakers from various fields of Reliability. Venue for meeting will be Hotel Sheraton, Mt. Royal, Montreal. Further details may be obained from L. C. Thomas, **Canadian Aviation Electronics** Ltd., Montreal, Quebec.

Canadians to participate in satellite project

Two Canadians due in London

late in August will start work with British scientists on a joint U.S.-U.K. project that will see two communications satellites in orbit next autumn.

They are O. L. Britney, chief engineer in the research, development and programing unit of the Department of Transport telecommunications branch, and his assistant, E. J. Klein. Both are from Ottawa.

Named Project Relay and sponsored by the U.S. National Aeronatutics and Space Administration (NASA), the communications experiment calls for one-way television transmission, a number of two-way voice channels and certain radiation measurements to test the survival of components in space.

Plans for a completely operational system call for the orbiting of some 30 satellites . . . when one falls below the horizon another replaces it. Additionally, complex ground tracking and communication stations are slated for construction in several countries.



For complete details check No. 50 on handy card, page 91

World Radio History



John W. Busacker Contact Electronics, Inc., Dallas, Texas

# MEET THE WORLD'S FINEST DISTRIBUTOR TEAM



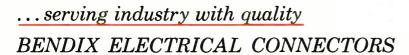
Lester Avnet Avnet Electronics Corporation Westbury, L.I., N.Y.

Robert Avnet

Avnet Corporation, Los Angeles, Calif.



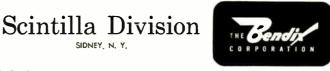
Harold H. Powell Harold H. Powell Co., Philadelphia, Pa.



Each member of this world's finest team heads an organization having experience, ability and facilities unmatched elsewhere in the field of connector distribution. The entire team works toward the same goal—fast, efficient supply of the Bendix® Electrical Connectors best suited to your exact needs.

They supply to industry a nearly incredible number of connectors—running into literally tens of thousands of models—through a system pioneered by Scintilla Division in 1953. This is the *component assembly* technique, which anticipates connector needs and even permits overnight deliveries when required.

Their strategically located stocks are both broad and deep—with factory assembly and quality control standards that are extensions of those we maintain in our own manufacturing operations. Remember when you need high-quality connectors—your Bendix distributor can be an indispensable member of *your* team!



Canadian Affiliate: Aviation Electric, Ltd., 200 Laurentien Blvd., Montreal 9, Quebec. Export Sales & Service: Bendix International, 205 E. 42nd St., New York 17, N. Y.

For complete details check No. 13 on handy card, page 91

#### APPLICATION FOR FREE SUBSCRIPTION

Please 
ADD my name to receive ELECTRONICS & COMMUNICATIONS Please 📋 CHANGE my address for mailings.

#### Note — Card must be completed in full to be valid.

My Name (Please Print)

Mail copies to my 🗌 home, or 🔲 business address as noted below.

Street City Zone Province

If you have recently CHANGED your address please note former address here:

#### Nature of Business

CENTS

13241

Company (State, when applicable, whether electronic equipment or components are manufactured, sold, or used in manufacturing, etc.) ARE YOU AN ENGINEER? Yes 🗋 No 🗔

Position Signature 9-61

BUSINESS REPLY CARD No Postage Stamp Necessary if Mailed in Canada

#### 5c POSTAGE WILL BE PAID BY

#### **ELECTRONICS AND COMMUNICATIONS**

#### **450 Alliance Avenue**

Toronto 9, Ontario

#### PLEASE SEND FURTHER INFORMATION ON FOLLOWING ITEMS AS NUMBERED BELOW. (All Literature & Product items Numbered) -

	2	□ 3	4	<b>5</b>	6	. 7	8				
<b>11</b>	<b>14</b>	<b>15</b>	16	□ 17	🔲 18	19	20	21	22	23	24
				<b>2</b> 9	<u> </u>	<b>1</b> 31	<b>32</b>	□ 33	34	□ 35	1 36
				8.5				- 45		47	CT 48
37	38	[] 39					44				_
<b>49</b>	50	51	52	🔲 53	54	55	🗌 56	L] 57	L] 58	59	0 🗋
<b>1</b> 41	62	63	64	65	66	67					
			L.J			_					

#### PLEASE SEND FURTHER INFORMATION ON THE FOLLOWING ADVER-TISEMENTS AS NUMBERED BELOW. (Key numbers in column overleaf)

13 25 37 49 61 73	2 14 26 38 50 62 74	3 15 27 39 51 63	☐ 4 ☐ 16 ☐ 28 ☐ 40 ☐ 52 ☐ 64	5 17 29 41 53 65	6 18 30 42 54 66	7 19 31 43 55 67	8         20         32         44         56         68	9 21 33 45 57 69	☐ 10 ☐ 22 ☐ 34 ☐ 46 ☐ 58 ☐ 70	<ul> <li>11</li> <li>23</li> <li>35</li> <li>47</li> <li>59</li> <li>71</li> </ul>	12         24         36         48         60         72
Name							. <b>P</b>	osition			
Comp	any										
Street						City			Prov		<u>ne m.m. p</u> .

World Radio History

9-61

#### TECHNICAL LITERATURE BRIEFS

Microwave crossguide couplers: 8-page, microwave crossguide couplers: o-page, color-illustrated, catalog XT-61 provides data on new series of microwave cross-guide couplers. Tech Associates, 23 St. Thomas Street, Toronto, Ont. Item 56

Relay catalog: descriptions, dimen-sions, technical specifications and prices are given for more than 450 variations of the 40 standard basic relays in this 8-page brochure. Potter & Brumfield, Division of AMF Canada Ltd., 135 Oxford Street, Guelph, Ont. Item 57

Selenium photovoltaic cells: bulletin No. 03-201-A discusses the features, selection and applications of an imselection and applications of an im-proved selenium photovoltaic cell. Day-strom Limited, 1480 Dundas Highway East, Cooksville, Ontario. Item 58

Wire-wound potentiometers: 12-page catalog from Clarostat for the OEM market details 14 different series of potentiometers, plus military versions. Tri-Tel Associates Ltd., 81 Sheppard Avenue West, Willowdale, Ont. Item 59

Millimeter wave tubes: 52-page catalog provides data and outline drawings of provides data and outline drawings of monitor diodes, noise tubes, high power floating drift tube klystrons, reflex klystrons, etc. Lake Engineering Co. Ltd., 123 Manville Road, Scarborough, Ont.

Item 60

Potentiometer and turns-counting dial: descriptive data for each Borg Micropot potentiometer and Microdial turns-counting dial is included in the brochure. Atlas Radio Corporation Ltd., 50 Win-gold Ave., Toronto 19, Ont.

Item 61

Panel meter specifications: data sheet covering panel meter (style 42) features photos and outline drawings, as well as specifications and modifications available. Helipot Division of Beckman Instru-ments, Inc., No. 3 Six Points Road, Toronto, Ont.

#### Item 62

Miniaturized solid state power pack: calalog 124 covers Hypac miniaturized high voltage solid state power packs. It provides full descriptive and specifica-tion data. Electronic Research Associa-tes, Inc., 67 Factory Place, Cedar Grove, N.J.

#### Item 63

Rigid PVC electrical conduit: 8-page Rigid PVC electrical conduit: 3-page, three-color brochure describes rigid PVC plastic pipe, recently approved for use as electrical conduit. Complete specifications and suggested applications are included. Lasco Industries, 1561 Chapin Road, Montebello, Calif. *Item 64* Item 64

Four-terminal test clips: ESI catalog Four-terminal test Clips: E.S. Catalog sheet C-31 describes Kelvin Klips and Klamps, precision accessories designed for making rapid, high accuracy four-terminal measurements even with relatively high lead and contact resistances. Electro Scientific Industries, 7524 S. W. Macadam Avenue, Portland 19, Oregon. liem 65

Industrial internal timers: bulletin "Electro-Time" models, that are tran-sistorized and eliminate motors, clutches and solenoids. Electro-Seal Corp., 938 North Avenue, Des Plaines, III. Item 66

Tunnel diode power source: 3-page technical bulletin covers Model TD6M, and provides full descriptive data, specification information and circuit des-cription of this new power source. Electronic Research Associates, Inc., 67 Factory Place, Cedar Grove, N.J. Item 67

BUSINESS REPLY CARD No Postage Stamp Necessary if Mailed in Canada

5c POSTAGE WILL BE PAID BY

#### **ELECTRONICS AND COMMUNICATIONS**

450 Alliance Avenue

Toronto 9, Ontario

	ASE SI		URTH	ER IN	IFORM rature		ON		WING		S AS
1 13 25 37 49 61	2 14 26 38 50 62	3 15 27 39 51 63	☐ 4 ☐ 16 ☐ 28 ☐ 40 ☐ 52 ☐ 64	5 17 29 41 53 65	6 18 30 42 54 66	7 19 31 43 55 67	<ul> <li>8</li> <li>20</li> <li>32</li> <li>44</li> <li>56</li> </ul>	9 21 33 45 57	10 22 34 46 58	11 23 35 47 59	12 24 36 48 60
							HT NC	E FOL	LOWIN	IG AD	VER-
1 13 25 37 49 61 73	2 14 26 38 50 62 74	3 15 27 39 51 63	□ 4 □ 16 □ 28 □ 40 □ 52 □ 64	5 17 29 41 53 65	6 18 30 42 54 66	• 19 31 43 55 67	8 20 32 44 56 68	9 21 33 45 57 69	10 22 34 46 58 70	11 23 35 47 59 71	12 24 36 48 60 72
Name							Po	sition			
Compa	ny							••••••••••••••••••••••••••••••••••••••			
Street 9 61						City			<u> </u>	·ov.	

BUSINESS REPLY CARD No Postage Stamp Necessary if Mailed in Canada

5c POSTAGE WILL BE PAID BY

**ELECTRONICS AND COMMUNICATIONS** 

#### **450 Alliance Avenue**

Toronto 9, Ontario




CENTS

13241

### INDEX TO ADVERTISERS

Page number is on the right. Key number for use with READER SERVICE CARD is on the left.

	SCRUICE CARD IS ON The	lett.
	Key No.	Page No.
	<ol> <li>Adcola Products Ltd.</li> <li>Aerovox (Canada) Ltd.</li> <li>Alpha Aracon Radio Co. Ltd.</li> <li>American Electrical Heater C</li> <li>Ampenol Canada Ltd.</li> <li>Arnold Engineering Co.</li> <li>Atlas Instrument Corp.</li> <li>Automatic Electric Sales</li> </ol>	87
	4. American Electrical Heater C	o. 102
	5. Ampex of Canada Ltd. 6. Amphenol Canada Ltd.	
	7. Arnold Engineering Co. 8. Atlas Instrument Corp.	IBC
ł	9. Automatic Electric Sales (Canada) Ltd.	10
6	10. Bach-Simpson Ltd	9
	11. Beckman Instruments, Inc.	
	12. Benco T. V. Associates Ltd. 13. Bendix Corp., The, Scintilla D	101
	16. Canadian Stackpole Co. 17. Canadian Westinghouse Co. Lt	25
	18. Cannon Electric Canada Ltd.	a. 93
	19. Clare & Co., C. P. 20. Collins Radio Co.	97
	<ol> <li>Canadian Marconi Co. (Electronic Tubes)</li> <li>Canadian Stackpole Co.</li> <li>Canadian Westinghouse Co. Lt.</li> <li>Cannon Electric Canada Ltd.</li> <li>Clare &amp; Co., C. P.</li> <li>Collins Radio Co.</li> <li>Crawford Assocs, Allan</li> </ol>	22
	22. Dale Electronics Ltd. 23. Daystrom Ltd. (Heath Division	85
	24. Daystrom Ltd. (Weston Division 25. Delevan Electronics Corp.	n) 17
	der bereiten der bereiten ber	103
	26 Fidon Industries of Grand	90
	28. Englehard Industries of	83
	Canada Liu.	97
		15
	31. Hammond Mfg. Co. Ltd.	101
	32. Hellerman Canada Ltd. 33. Hewlett-Packard Co	97
	<ol> <li>Hackbusch Electronics Ltd.</li> <li>Hammond Mfg. Co. Ltd.</li> <li>Hellerman Canada Ltd.</li> <li>Hewlett-Packard Co.</li> <li>Hickok Electrical Instrument Co.</li> <li>Honeywell Controls Ltd.</li> </ol>	D. 104
	36. I.R.C. Resistors Div of	. 37
	Renfrew Fiectric Co. Itd	. 24
	Ltd. 39. Jerrold Electronics (Canada) Ltd.	12
	40. Kay Electric Co	
	41. Kelk Ltd., George	
	42. Lenkurt Electric Co. 43. Litton Systems (Canada) Ltd.	23 IFC
	44. Mel Sales Ltd. 45. Milgray	. 95
	46. Nichols Ltd., R. H.	86
	<ol> <li>46. Nichols Ltd., R. H.</li> <li>47. Nichols Ltd., R. H.</li> <li>48. Northern Electric Co. Ltd.</li> <li>49. Northern Electric Co. Ltd.</li> </ol>	86
	49. Northern Electric Co. Ltd.	29
	50. Payette Radio Ltd. 51. Philco Corp. of Canada Ltd.	89
	52. Philips Electronics Industries Ltd.	
	55. Fhilips Electronics	
	54. Phillips Electrical Co Itd	98
		<sup>8</sup> 94
ł	(1956) Ltd. 56. Pylon Electronic Development Co. Ltd.	96
	57. Quality Hermetics Ltd.	
	58. R.F. Products	38
	59. Sinclair Radio Laboratories Ltd. 60. Snelgrove & Co. Ltd., C. R.	
	of. Sprague Electric International	83
	62. Stark Electronic Industries Ltd.	107
	<ul> <li>62. Stark Electronic Industries Ltd.</li> <li>63. Stark Electronic Industries Ltd.</li> <li>64. Steel &amp; Engine Products Ltd.</li> <li>65. Struthers-Dunn Relays Div., Renfrew Electric Co. Ltd.</li> </ul>	86 88
	65. Struthers-Dunn Relays Div., Renfrew Electric Co. Ltd.	04
	66. T.M.C. Canada Ltd.	94 106
	67. Tektronix, Inc.	32
	69. Transitron Electronic Corp.	
	<ol> <li>Tellurometer Canada Ltd.</li> <li>Transitron Electronic Corp. of Canada Ltd.</li> <li>Transitron Electronic Corp. of Canada Ltd.</li> </ol>	7
	71. Universal Electronics	33
	72. Welwyn Canada Ltd.	107 95
	73. Westmore, Inc.	30




# **NOW IN SERVICE**

#### ON THE 4400-5000 M.C. BAND ...

WESTINGHOUSE MICROSCATTER BRINGS YOU 4 OPERATING ADVANTAGES AT THIS HIGHER FREQUENCY

Canadian Westinghouse Company Limited pioneers in tropospheric scatter at 5000 mc have supplied equipment for service throughout the world. Operating results substantiate FOUR basic advantages for long range multihop trunk systems.

**1.** SIZE — Compact radio equipment allows trailer or fixed station installation. Small antennas, 10-28 feet in diameter with high gain. Close antenna



- spacing, minimum 18 feet centre to centre.

**2. PRIMARY POWER**—27 kw for 2 kw Quadrupal Diversity terminal, or 14 kw for 2 kw Dual Diversity terminal.

**3.** FREQUENCY — 4400-5000 mc . . . World Wide Licensing and assignments readily obtained.

4. UNATTENDED SITES—Designed for remote operation with proven reliability.

To relate MICROSCATTER to your problem, contact a Westinghouse communications specialist or write to Canadian Westinghouse Company Limited, Electronics Division, Hamilton, Canada.

Westinghouse Microscatter

For complete details check No. 17 on handy card, page 91 ELECTRONICS AND COMMUNICATIONS. September, 1961 61-A 745

#### Industry's business

Continued from page 24

#### New Arctic weather station installed with nuclear power source

The world's first isotope powered automatic weather station has now gone into operation in the Canadian Arctic. This was announced by the Department of Transport of Canada, the U.S. Department of Commerce — Weather Bureau, and the U.S. Atomic Energy Commission, in a joint statement released recently.

Capable of unattended operation for at least two years the station is designed for use in relatively inaccessible remote locations.

Unique feature of the eight foot long equipment is the nuclear heat source. This consists of a Strontium-90 heat generator and thermocouples within a sealed capsule and shielded by threequarters of a ton of lead. Batteries and electronic power converters are also provided. Core temperature of the heat source is only 70°F, but this provides sufficient thermo-energy to charge the batteries and power the transmitter. Transported by the Canadian ice-breaker John A. MacDonald, the station has been located on Sherwood Head near Resolute.

Temperature, pressure and windspeed signals have been received 'loud and clear' every three hours since installation.

#### Finkler appointed Canadian sales rep.

American Electrical Heater Company, 6110 Cass Avenue, Detroit 2, Michigan, recently announced the appointment of Len Finkler Ltd., 1794 Avenue Road, Toronto 12, Ont., as their Canadian sales representatives.



Stark Electronics to build this new plant in Ajax.

#### Big boom in teaching machines forecast for Ontario

Stark Electronic Sales Co. of Ajax, Ontario, have been instrumental in triggering off a \$10 million business boom in Ontario. They were the first company to install their Electronic Language Laboratory in a Canadian secondary school. The company's "Lingua Trainer" introduced last September into the curriculum of Toronto's Northern Secondary School on an experimental basis, has resulted in another two orders for the Language Laboratory in other schools. Last month the Toronto Board of Education accepted a Stark Electronic tender for the two systems for a total of \$40,600.

Continued on page 102



For complete details check No. 65 on handy card, page 91

# PRECISION ELECTRONIC COMPONENTS (1956) LTD.Image: Stress of the st

World Radio History

### For Microwave Measurements

consult



MEL SALES LTD.

A Leading Supplier of

Microwave Electronics Test Equipment

Canadian Representatives of:

**Boonton Electronics Corp. Communication Measurements** Laboratory Inc. Digitran, Div. Endevco Corp. Endevco Corp. Frequency Standards Inc. Instrument Development Laboratories Inc. **Kay Electric Company** Krohn-Hite Corp. Ling Electronics, Div. Altec Lansing Corp. Ling-Temco Inc. Narda Microwave Corp. **Optron Corporation Owen Laboratories Inc. Polarad Electronics Corp. Reflectone Electronics Inc.** Sanders Associates Inc. Sensitive Research Instrument Technology Instrument Corp. Tenney Engineering Inc.

We cordially invite you to visit us at I.R.E. Show Booths Nos. 530 and 532.



For complete details check No. 44 ELECTRONICS AND COMMUNICATIONS. September, 1961



- HANDLE MORE WATTS PER SIZE. This is particularly so in the higher resistance values.
- OFFER HIGHER RESISTANCE RANGES PER SIZE. For example, up to 47K in the 4W F32 size.
- ARE VIRTUALLY NON-INDUCTIVE.
- INSURE RELIABILITY. Comprehensive tests have proved that operating these resistors under the most arduous conditions will not cause failure.
- HAVE SUPERIOR SURGE AND OVERIOAD PERFORMANCE. The application of ten times the rated load for 5 seconds results in a typical resistance change of less than 0.5%.
- A PRICE AS COMPELLING AS THE PERFORMANCE . . . Resulting from control and efficiency in manufacture.

### UNIQUELY DIFFERENT AND RADICALLY NEW!

The Welwyn F Series power resistors are composed of a metal oxide element, bonded to a porcelain rod at red heat. This process results in a resistor which is extremely rugged, both electrically and mechanically. The durable coating is intended to provide an insulating cover rather than to protect the element which in itself is highly resistant to mechanical damage and effects of moisture.

WELWYN TYPE DESIGNATION	MAXIMUM LENGTH	POWER RATING	RANGE OF VALUES*
F32	29/32 inches	4 Watts	20 -~ to 47K
F33	1.5/16 inches	6 Watts	30 -~ to 56%
F34	1-23/32 inches	8 Watts	40 -~ to 68K
F35	2-3/32 inches	10 Watts	50 -~ to 75K

\*Rated Wattage may be dissipated up to that resistance value set by a potential limitation of 500 V/inch. Where less than full Wattage is involved, potentials up to 1000 V/inch may be applied.



World Radio History

elwyn Canada Limited

1255 BRYDGES ST., LONDON, ONTARIO

For complete details check No. 72 on handy card, page 91

### **Top Performance** and budget prices are features of these TWO NEW ΗΕΑΤΗΚΙΤ **TEST INSTRUMENTS!**



#### **HEATHKIT VACUUM TUBE VOLTMETER**

Specially designed for service bench use, the new Heathkit IM-10 features an oversize 6" 200 ua meter. Multi-colored scales and high contrast panel screen-ing show at a glance the correct range and scale to use for fast, easy reading of all measurements. Re-cessed, thumbwheel "zero" and "ohms" adjust controls guard against accidental change in settings. Accuracy and wide frequency response are possible through 1% precision resistors and husky capacitors. Separate 1.5 and 5 volt AC scales. The IM-10 measures AC and DC

voltages from 0 to 1500 volts in seven ranges; resistance from .1 ohm to 1000 megohms in seven ranges. DB calibrations are provided for relative voltage measurements with circuit components selected to give 10 db steps between ranges. Test leads included. Kit Model IM-10

\$48.95



#### **EXTRA-DUTY WIDE BAND** 5" OSCILLOSCOPE

Fresh new styling, husky new power supply and added con-trol features make the 10-30 an unbeatable value! Two extra sweep positions are provided in addition to the normal range for switch-selection of 2-preset sweep frequencies. Capacitors are provided to give frequen-cies of 30 cps and 7875 cps often used in TV servicing. By changing capacitor values any 2 preset frequencies can be made available. Other features include: wide band amplifiers, push-pull output positive trace push-pull output, positive trace position controls, excellent

linearity and lock-in characteristics and automatic sync circuit. Kit Model 10-30 \$89.95

Write for your free catalogue listing more than 200 easy-to-build HEATHKITS!



For complete details check No. 23 on handy card, page 91

### PBX SUPPLY



MODEL RTS-1

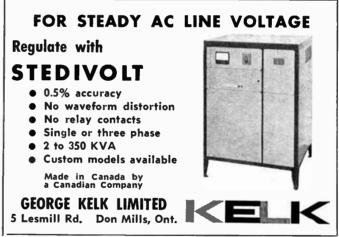
Features ringing, talking and signalling outputs with improved efficiency and regulation plus increased capacity in much less space.

#### IMMEDIATE SHIPMENT FROM STOCK

Write for further details to:



For complete details check No. 56 on handy card, page 91

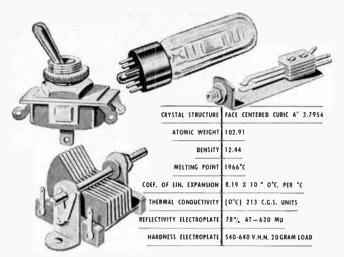


For complete details check No. 41 on handy card, page 91

#### ANNOUNCEMENT

Abbey Electronics to handle two new lines Abbey Electronics Ltd., of 555 Wilson Avenue, Toronto, have been appointed representatives for Hillburn Relays and Ideal Panel Meters. Products from these lines will be on show at Booths 142 and 241 at the Canadian Electronics Conference, October 2, 3, and 4, 1961.

Toronto firm announces change in name Final negotiations have been completed for the purchase of Cerl-Dale Limited, 18 Curity Avenue, Toronto 16, Ontario, by Dale Electronics Inc., a subsidiary of Hathaway Instruments. Dale Electronics has been a principal of Cerl-Dale for the past 2 years. A new name is being registered for the Canadian operation, namely Dale Electronics Limited, and Chas. W. Pointon Limited of Rexdale, Ontario, has been appointed as the firm's Eastern Canadian representative. An expansion program has been slated for the Toronto plant for the latter part of 1961 which will include larger plant facilities and additional products now being manufac-tured by the parent company in the States. An increase of 50 to 75 per cent employment is expected upon completion of the expansion program.



#### **RHODIUM PLATING RESISTS CORROSION**

Rhodium plating offers outstanding protection against surface corrosion under all atmospheric conditions. Used in electrical and electronic applications, it improves efficiency whenever a low-resistance, longwearing, oxide-free component is required . . . assures low noise level for moving components . . . provides positive action for components subject to long periods of inactivity . . . eliminates partial rectification and unwanted signals by keeping components oxide-free. Send for complete technical data.



512 King Street East Toronto, Ontario Canada

Sales Office: 660 St. Catherine St. W., Montreal, Que., Canada For complete details check No. 28 on handy card, page 91



For complete details check No. 32 on handy card, page 91 ELECTRONICS AND COMMUNICATIONS, September, 1961

For Long Life, Power Economy ...

Specify the NEW

TYPE LF relay shown (cover removed) is 2-coil design which controls entire latching operation within relay.(Actual size).

### CLARE LATCHING SUBMINIATURE crystal can **RELAY**

The new CLARE Type LF, magnetic latching subminiature relay offers designers simplified circuitry in small space by providing latching effect without transistors. Magnetic latching results in power economy.

The Type LF is available with either 2-coil or 1-coil configuration. The 2-coil relay allows complete control of the latching operation within the relay and provides an extremely compact operating unit. The 1-coil relay is somewhat more sensitive; it is adaptable to existing circuits where outside control is provided. The Type LF provides the same wide range of mounting arrangements and terminals as the CLARE Type F relay.



FOR NON-LATCHING OPERATION CLARE Type F SUBMINIATURE CRYSTAL CAN RELAY

The CLARE Type F relay is extremely fast and more than moderately sensitive. It is built to withstand temper-

ature extremes, heavy shock and extreme vibration. Contacts, rated at 3 amperes, are excellent for lowlevel circuit operations. Send for Design Manual 203.



For coil and mounting data on CLARE Type LF relay send for CPC-12. Address: C.P. Clare & Co., 3101 Pratt Blvd., Chicago 45, Illinois. In Canada: C. P. Clare Canada Ltd., 840 Caledonia Road, Toronto 19, Ontario. Cable address: CLARELAY.

Relays and related control components

For complete details check No. 19 on handy card, page 91

# PHILIPS NON-LINEAR RESISTORS



...engineered to the highest professional standards by the world's most experienced manufacturer of precision electronic products !

Applications for PHILIPS Voltage-Dependent Resistors include voltage stabilization for filament control and relay contact protection. Resistance is predictably variable

Since their resistance drops in direct relation to temperature increase, Negative Temperature Coefficient resistors (disc, rod, bead and vacuum sealed) by PHILIPS are key components in precision temperature measurement and control circuits. Applications range from micro-meteorology to central heating, from medical research to radio and television.

The small cadmium sulphide cell in the PHILIPS Light Dependent Resistor decreases resistance with any increase in light intensity. Dependable and available in a practical price range, these PHILIPS resistors are ideal for low-cost items like flashers and relays.

Through long experience in their development and manufacture, PHILIPS can produce non-linear resistors that are, batch to batch, the most dependable you can buy.

TYPE VDR

(Varistors)

TYPE NTC

(Thermistors)

TYPE LDR

For more detailed information and application data on the widest range of non-linear resistors—all immediately available from Canadian stocks—write on your letterhead to:



116 VANDERHOOF AVE., TORONTO 17, CANADA

SEE OUR EXHIBIT AT THE IRE SHOW-BOOTH 146-150 For complete details check No. 53 on handy card, page 91 98

#### FORTHCOMING MEETINGS

9th Annual Joint Engineering Management Conference sponsored by ASME, AIEE, ASCE, AIIE, AICHE, AIME, and IRE, is to be held in the Hotel Roosevelt, New York City, September 14-15, 1961. Non-members of sponsoring societies are welcome.

of sponsoring societies are welcome. 10th Annual Meeting of The Standards Engineers Society will be held at the Sherman Hotel, Chicago, Ill. September 18-20, 1961.

**Canadian Electronics Conference and Exposition** sponsored by the Canadian Region of The Institute of Radio Engineers, will be held in the Automotive Building at The Canadian National Exhibition Grounds, October 2-4, 1961.

October 2-4, 1961. The National Electronics Conference and Exhibition will be held October 9-11, 1961, at the International Ampitheatre, Chicago, Illinois.

8th Annual Symposium of The American Vacuum Society is to be held at Washington, DC, October 16-19 inclusive. Further details from AVS, Box 1282, Boston 9, Mass.

from AVS, Box 1282, Boston 9, Mass. 1961 Toronto High Fidelity Exposition of The Dominion High Fidelity Association, will be held in the Seaway Hotel 1926 Lakeshore Blvd. West, Sunnyside, Toronto, October 18-21 inclusive.

16th Midwest Conference of the American Society for Quality Control, October 19-20, at the Chase-Park Plaza Hotel, St. Louis, Missouri. More than 500 quality control personnel are expected to hear experts develop the theme "The Universality of Statistics'.

Statistics:. Interplanetary Spaceflight Symposium sponsored by CAI (Astronautical Section), CAS, UTIA and the David Dunlap Observatory, University of Toronto will be held in the Lecture Room, UTIA, Dufferin and Steeles, Toronto, on October 26-27. Sessions begin 9.30 a.m. Prominent Canadian and U.S. speakers, social events.




For complete details check No. 74 on handy card, page 91

6102

### close-up

a pictorial comment of your industry in action



Artist's conception of USAF's Haystack Hill Radio Research Facility, Tyngsboro, Mass., slated to be the most powerful in the world through use of 100,000 watt plug in transmitters being built by Radiation at Stanford under \$1.6 million contracts.

Pillars of super-power devised by International Rectifier Corporation, will form a giant rectifier "bridge" rated at 35 000 volt DC capacity at 55 amperes and represent the last stage in replacement of power vacuum tubes by solid state physics. Each column contains 360 separate rectifier cells.





Over 3,000,000 digital bits will be stored on these computer memory drums avaiting installation at Ferranti-Packard Electric Ltd. The rotation of these drums may be phase locked to simulate one large drum, 10" diameter and 60" long.



Engineer in General Electric Company Ltd. of England. Coventry, tests prototype super high frequency radio equipment of the type which will be supplied for a broadband radio link between Moncton, New Brunswick and Gore, Nova Scotia. This link will consist of two terminals and two repeater stations, and will form part of the Canadian east coast microwave network.

### Helipot<sup>®</sup>...

POTS : MOTORS : METERS

#### POTENTIOMETERS

The most complete lines of multi-turn and single-turn precision pots ... linear and non-linear. Also dials; delay lines; and a complete line of precision trimming pots.

#### SERVOMOTORS

Motor-generators, motors, velocity damps and inertia damps ... Sizes 8-11-15 & 18. Beckman<sup>®</sup> Servomotors feature the most rapid response in the industry ... models are available for both 26-volt and 115-volt operation, or anything in between.

#### METERS

Panel meters and expanded scale meters ... either commercial or ruggedized and sealed. A full range of sizes in voltmeters. ammeters, milliammeters, microammeters and frequency meters.

See us at Booth 243 at the Toronto IRE Show, October 2-4.



#### The international scene Continued from page 87

#### **Fixed** glass capacitors meet reliability goal

Achievement of the reliability goal for fixed glass capacitors used in production of the inertial guidance and flight control systems for the U.S. Air Force's Minuteman missile was announced jointly by Corning and the Autonetics Division of North American Aviation, Inc.

Corning is the first of the 13 high reliability contractors to Autonetics to produce component parts having a reliability factor of 99.9994 per cent during 1,000 operating hours.

#### **IRC's Japanese affiliate** will expand plants

International Rectifier Corporation disclosed July 18 a twostage expansion program to enlarge administrative and manufacturing facilities of its Japanese affiliate at Soya, Hatano, in the Kanagawa Prefecture, starting in August.

According to word received from IRC (Japan) Ltd., the plans call for an investment of approximately \$1,000,000 to increase the annual production rate from \$1,000,000 to approximately \$3,000,000 during 1963.

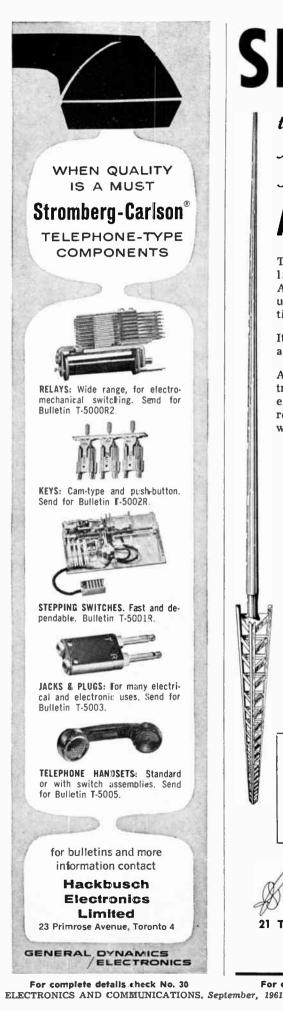
#### New projection color TV in UK

The Marconi Color Television Laboratories have recently completed the development of a new large screen color television projector. It accepts either separate red, green and blue signals, or a composite coded signal and projects a picture measuring 12 by 9 feet onto a screen 25 feet away. Each color channel has a separate 10 Mc/s bandwidth video amplifier which feeds 5 inch cathode ray tube projectors operating at 50 kV EHT. Optics consist of a concave glass reflector with an aspherical glass corrector plate focussing the picture in a flat plane.

The system gives excellent quality suitable for professional and scientific purposes. Equipment is slated for use in teaching hospitals and defense equipment

For complete details check No. 11 on handy card, page 91

World Radio History



# SELECT

the Sinclair Model **318** High Gain

### ANTENNA

The Model 318 is a low cost, lightweight Base Station Antenna designed to operate under severe climatic conditions.

It is completely protected by a sturdy fibreglass radome.

All metallic parts are specially treated to resist corrosion. The effects of icing are greatly reduced due to its wide bandwidth.

> Gain 7.5 db

Frequency Range 400-470 Mc.

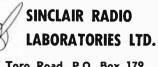
Pattern Omnidirectional Vertically Polarized

Power Rating 100 watts

V.S.W.R. 1.5 or less at design frequency

Bandwidth 10 Mc. for V.S.W.R. less than 2 to 1

> WRITE TO-DAY FOR COMPLETE CATALOGUE INFORMATION



21 Toro Road, P.O. Box 179, Downsview, Ont. ME. 5-1881

#### For complete details check No. 59 1961

# **ZWITTERION**\*

... the last word in the electronics dictionary. For the last word in

> Low-power UHF Transmitters (Translators) VHF Channel 2 - 13 470 - 960 Mc.

> > Transistor Amplifiers for community antenna installations

Automatic identification cquipment for Transmitters and Translators

**TV** distribution equipment

VHF-VHF, VHF-UHF, UHF-VHF channel converters

Hi-Qu Band pass filters and traps

Low-power VHF Transmitters (Translators) VHF-VHF

> Equipment for educational TV

> > AND

Allied products

CONTACT:

20042080888

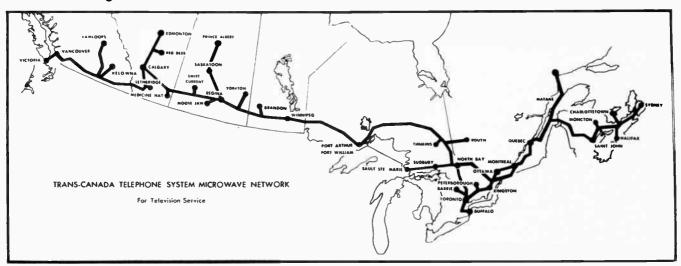


Television Associates Ltd. 27 Taber Road, Rexdale, Toronto, Ont.

A compound ion carrying both positive and negative charges. For complete details check No. 12

101

### Industry's business Continued from page 94



### \$11 million CTV microwave facility program

Spence Caldwell, president of CTV Television Network Ltd., recently announced that CTV and the Bell Telephone Company of Canada, acting on behalf of the Trans-Canada Telephone System have reached agreement concerning the building of a new national microwave facility for the new network. Total amount of the contract is estimated in excess of \$11 million.

Equipping the 3,900 mile communication link to carry live television for the network will involve additional installations in more than 130 of the telephone system's relay stations from coast to coast. In some cases equipment buildings at the bases of microwave towers will be enlarged, and in others, additional antennae will be installed. The map shows the route of the completed system.

Target date for modifying the Toronto-Vancouver section of the microwave system for the new network is September 1962 — a year earlier than originally thought — and for the Montreal-Halifax section, June 1963. The contract between CTV and the telephone system calls for a reversible channel, permitting east - west and west-east transmissions alternately, but when the additional equipment is installed, the system will be capable of transmitting television signals simultaneously in both directions, telephone officials say.

#### Leigh Instruments to open in Carleton Place

Work on renovation of the old Hawthorne Mill property is proceeding steadily in preparation for the opening of Carleton Place's new industry, Leigh Instruments Ltd.

The company will be engaged in the

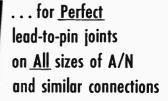
design and development of electronic and electromechanical components which have a wide application in Canadian and United States military and commercial electronic systems.

### Edo (Canada) designates new sales rep.

Edo (Canada) Limited, Cornwall, Ontario, has appointed A. Deskin Sales Company, 1091 Shorecrest (14th) Street, St. Martin, Montreal 40, P.Q., as its sales representative in the Maritime Provinces, Ontario and Quebec, for the Burnell line of products which Edo (Canada) manufactures and sells under exclusive franchise in Canada, Great Britain and other Commonwealth areas. Deskin Sales replaces Found Brothers Aviation Limited, Malton, Ontario, who formerly handled the sale of Burnell products.

Continued on page 104

Dansco GLO-MELT RESISTANCE SOLDERING



(Jassco) GLO-MELT


... for Fast-Efficient Accurate-Permanent connections.

POWER UNITS • HANDPIECES • ACCESSORIES for all jobs from Micro-Miniature to Heavy-Current connectors WRITE FOR DESCRIPTIVE LITERATURE, PRICES AND NEAREST DISTRIBUTOR

Characo GLO-MELT DIVISION AMERICAN ELECTRICAL HEATER COMPANY

For complete details check No. 4 on handy card, page 93

### NEW PORTABLE HIGH SPEED Pen Recorder



#### BY SEFRAM OF FRANCE

RECORDS: Vibration, Acceleration, Geophysical and electro-biographical phenomena.

The Sefram RAPIDGRAPH . . . specially designed for the recording of many transient phenomena down to 1/100 second or oscillatory phenomena up to 60 c.p.s. WITHOUT use of an amplifier.

Available in one, two and five channel units, Sefram Rapidgraphs feature a unique interchangeable pen system. Each pen unit is a self-contained galvanometer movement, and can be changed in a few seconds without tools. Inscription is in ink or electrical writing with eight paper speeds available.

> ALSO: NEW ULTRA SENSITIVE HYGROMETERS



RECORDING, INDICATING AND CONTROLLING

... so sensitive they show % RH difference between dry Silica Gel and  $P_2 O_8$ ; record, in less than 1 second, humidity at ground level and four feet above. Use in labs, drying ovens, dry gases and refrigerated atmospheres. Write for information or a demonstration to:



TELLUROMETER CANADA LTD. 1396 Merivale Road, Ottawa, Ont. Canadian Distributors for: Tellurometer Microdistancer Survey Fau


Tellurometer Microdistancer Survey Equipment • Sefram of France • Hydrodist • Aerodist • Viatec Hydrodensimeter • Shaw Molsture Meters.

For complete details check No. 68



REctor 2-4400

Zenith numbers in leading industrial areas TWX-NY1-4013/FAX-FQF



For complete details check No. 45 , 1961

World Radio History

ELECTRONICS AND COMMUNICATIONS. September, 1961

For complete details check No. 25





With the new Model 890, you can measure AC Beta—in circuit—with unmatched accuracy. The key to this new accuracy standard is the unique HICKOK-developed (patent-applied-for) method of neutralizing circuit impedance before tests are made. This effectively nullifies the loading effects of external circuit impedances and thereby eliminates the inaccuracies inherent in other methods.

The Model 890 also measures these other in-circuit parameters:  $R_{in}$  (transistor input resistance), Z Ohms (base-emitter circuit impedance), and  $I_c$ . Out-of-circuit measurements include AC Beta,  $I_c$  and  $I_{cbo}$ .

The Model 890 is an ideal maintenance, service and production line instrument for use in applications requiring measurement of soldered-in transistors.

#### Ask Your STARK Distributor For An 890 Demonstration !

HICKOK represented in Canada by:

STARK ELECTRONIC INSTRUMENTS LTD., Ajax, Ontario

#### Industry's business

Continued from page 102

#### Canada - U.S. study FM channel allocation

Steps have been taken to protect Canada's position in the matter of allocating FM channels in the Canadian-U.S. border areas, Transport Minister Leon Balcer announced August 10, in making public an exchange of letters between his department and the U.S. Federal Communications Commission.

The letters confirm a series of discussions between the Board of Broadcast Governors, the Transport Department and the FCC, in which both countries agreed to certain interim criteria in allocating frequency modulated broadcasting station channels along the border.

Further negotiations may follow after the FCC has completed a public inquiry into the entire question of FM channel allocation.

#### Litton acquires interest in German firm

Litton Industries, of Beverly Hills, California, has acquired an interest in C. Plath KG, of Hamburg, Germany, producer and world-wide distributor of high precision navigation instruments.


J. M. Bridgeman of the Canadian company revealed that Plath will be "an important member of the European industrial team that Litton is forming" to handle production of Litton inertial navigation equipment for NATO countries. He also said plans are underway for an exchange of technology with Plath and for the Germany company to co-operate in various Litton product development programs.

#### Army tank hauls cables

Fast thinking engineers of B.C.'s Telephone Company have put a World War 2 Sherman Tank to work hauling out four miles of traction cable which served the company's aerial tramway near Hope, B.C. With the gun turret replaced by winch and the heavy tank acting as an anchor, the 11-ton cable was pulled out and new one replaced. Working on the mountain side, having the greatest vertical rise in North America 4525 ft. in 10.300, the difficult feat was accomplished in two weeks. New cable has traction strength of 31 tons and hauls gondola for carrying maintenance engineers to company's microwave station located at top. The Hope station carries television programs and bulk of telephone circuits linking with Eastern Canada.

### HERMETICALLY SEALED CONNECTORS

designed and manufactured in Canada for specific Canadian electronic applications.



Typical of the many custom-engineered designs produced by Canada's only manufacturer of GLASS-TO-METAL hermetic seals, these intricate connectors illustrate our answer to the stringent demands of the electronic industry. If your application demands stability of performance and vacuum tightness through continuous temperature and pressure fluctuations, consult us for your needs.

Canadian manufacturers of hermetically sealed, Connectors, Plugs, Diode Enclosures, Transistor Stems, Headers, Stand-offs, Button Seals, Crystal Holders and Feed-thrus.

#### QUALITY HERMETICS LIMITED, 45 Hollinger Telephone P

ASSOCIATES — Hermetic Seal Corp., Arlington, N.J.

45 Hollinger Rd., Toronto 16, Ont. Telephone PLymouth 7-2869 Hermetic-Pacific Corp., Rosemead, Calif.

For complete details check No. 57 on handy card, page 91

Even in high-frequency and rapid switching types . . . .

# PHILCO offers you the complete – and completely reliable – line of transistors

can con T	hatever the type of transistor you require however demanding the application — you fill your requirements from the aplete, reliably-built line of Philco transistors. This table shows a typical assortment of lico transistors. The line also includes high-
free suc	quency and rapid-switching types, in the cessful development of which Philco engineers /e led the industry.
Ma	il the coupon below for further details
2N: Hig 2N: <b>Me</b> 2N Hig	F-UHF Microalloy defused base (MADT) types: 502, 2N501, 2N499, 2N504 yh-frequency Microalloy types: 393, 2N599, 2N600 dium-powered alloy junction types: 1125 yh-powered alloy junction types: 386, 2N387
	Philco Corporation of Canada Don Mills, Ontario.
	Please send brochure describing all types of Philco transistors.
	Name
	Address
-	Address

TRANSISTOR CENTRE CANADA PHILCO CORPORATION OF CANADA DON MILLS, ONTARIO

Industrial Semiconductor Distributors: ONTARIO -- ELECTRO SONIC SUPPLY CO. LTD., 543 YONGE ST., TORONTO. QUEBEC -- CANADIAN ELECTRICAL SUPPLY CO. LTD., 275 CRAIG STREET WEST, MONTREAL. NEW BRUNSWICK, NOVA SCOTIA, NEWFOUNDLAND --COMMERCIAL EQUIPMENT LTD., KING STREET, SAINT JOHN, NEW BRUNSWICK.

For complete details check No. 51 on handy card, page 91

ELECTRONICS AND COMMUNICATIONS, September, 1961

### opportunities

Send all material to the attention of the Classified Editor of ELECTRONICS AND COMMUNICATIONS, 450 Alliance Ave., Toronto 9, Ontario.

#### ELECTRONIC DESIGN ENGINEER

Our Company Client, a well-known manu-facturer of electronic components, requires an Electronic Design Engineer, 28-33, with experience in coils, condensers, or allied products.

Applicants must be electrical graduates, and have potential to advance to manage-ment level. Starting salary is open to negotiation.

Candidates are requested to submit concise summaries in strict confidence to Executive Selection Consultants, 330 Bay Street, Toronto, Ontario, or to:

Box 5089 Electronics and Communications 450 Alliance Avenue, Toronto 9, Ontario


#### CONSULTING SERVICE

A senior executive with long and proven experience in the Electronics Industry will help your profits and prospects by dealing with such problem areas as: plant layout and flow of materials; day by day cost control; effective quality control for cost reduction; proper manuals for manufactur-ing processes and methods; product development planning and budgeting; sales and marketing.

For further introduction apply:

Box 5088

Electronics and Communications 450 Alliance Avenue, Toronto 9, Ontario



For complete details check No. 66 on handy card, page 91

#### VACANCIES FOR ELECTRONIC ENGINEERS

#### Toronto Area:

\$5400 - \$7200 annually; sales engineer for sale of instruments used for the detection and measurement of radio-activity, princi-pally for biological and medical research; also for industrial control. Order Number 510-2-x-242A.

510-2-x-242A. **\$7200 - \$8400 annually;** data analyst to ana-lyse data in connection with a long-term reliability test program for electronic parts; establish fallure rate, drift rate or other characteristics; consultation in establish-ment of test programs; preparation of reports. Order Number 510-x-565.

**\$6000 - \$7500 annually;** to be in charge of consulting engineering division, instrumentation, petro-chemical refinery construction. Order Number 510-2-x-67B.

#### Eastern Ontario:

\$8000 - \$9000 annually; advise on design, installation and maintenance of communi-cations equipment. Order Number cations equipment. 512-B1659E.

\$7000 - \$12,000 annually; experienced in VHF and UHF techniques; design of installations, antennas, communication transmitters and receivers. Order Number 512-B1138.

Details and application forms may be secured from Executive and Professional sections of the

National Employment Offices.

#### QUALIFIED DESIGN AND SYSTEMS ENGINEER

**ENGINEER** With a good background in the telecom-munications industry is required for prod-uct and systems design of VHF and UHF radio communications equipment. To locate at Calgary plant of large international com-pany. Applications are invited for this senior engineering position from respon-sible and mature individuals. Excellent salary commensurate with experience and qualifications. Write giving details to: Mr. Don A. Saunders P.O. Box 1087, Calgary, Alberta

#### **RESEARCH AND** DEVELOPMENT LABORATORIES **OTTAWA**

The establishment of our new Research Center in Ottawa has created challenging opportunities for experienced Engineers and Scientists to carry out the planning, analysis and development of communications equipment and components connected with the following fields:

> Semi-conductor device desian Applied research in semi-conductor materials Molecular electronics Acoustics **Radio communications** systems **Transmission systems** Switching systems **Data systems** Audio and video broadcasting

All enquiries will be treated in strict confidence. Please write:

> **Northern Electric** Company Ltd. Department #117 P.O. Box 6123, Montreal 25, Quebec.



#### **New Miniature** Yellow-Jacket<sup>®</sup> **Film Capacitors**

Sprague Yellow-Jacket Wrapper-Protected Filmite "E" Capacitors are ideal for entertainment and commercial applications where size. weight, and cost are important (cylindrical) and Type 148P (cylindrical) and Type 149P (semi-oval) Yellow-Jackets are especially suited for transistorized and low-voltage electron tube circuits.



CANADIAN MANUFACTURING REPRESENTATIVE

**Micarta Fabricators** Limited

**18 Toronto Street** Toronto, Ontario Phone EMpire 8-4251

For complete details check No. 61





KAY ELECTRIC COMPANY Electronic Instruments

- SWEEPING OSCILLATORS FREQUENCY MARKERS
- AUDIO SPECTRUM ANALYZERS
- PULSED CARRIER GENERATORS
- **RANDOM NOISE GENERATORS**





DESIGNED FOR THE PULSED RF APPLICATION • True Turn-Off --- (65 to 80 DB Down) • Sharp, Stable Pulses --- (.03 Microseconds Rise and Decay) Video Pulses
 • Trigger Circuits CW Generator Frequency Range: 10 to 80 mc; direct-reading dial, accuracy 0.5%.

Pulse Repetition: Variable 400 to 4,000 pps. Pulse Width: Variable 0.2 to 20 microseconds.

Price: \$795.00 f.o.b factory (\$875.00 f.a.s. New York)

### SWEEP AUDIO FREQUENCIES and HIGH Q FILTER CIRCUITS

with the Ease and Precision of RF Sweep Techniques



For complete details check No. 71 **ELECTRONICS AND COMMUNICATIONS, September, 1961**  For complete details check No. 40 on handy card, page 91

#### editorial



### A memo to the U.S. - Canadian R & D for export

In looking for a theme threading through this year's Canadian IRE Electronics Conference, the observer finds many. Progress through electronics . . . . Recovery and expansion . . . . Buoyancy . . . . these and many more are quite apparent. There is one other, however, that is somewhat less easy to state in round terms since conflicting feelings of national pride and modesty are involved. Nevertheless, let us take the plunge and point out that the Conference clearly demonstrates a very high degree of technical competence and production capability in Canada. This year's Conference, the most extensive to date, is represented by over 150 exhibitors and by the presentation of 80 technical papers carefully selected from several hundred excellent contributions submitted for the program. While much of the Industry's effort is directed toward domestic electronic requirements and a growing export business there remains a significant portion, especially in the fields of *research and development* that is not fully committed.

Within the context of mutually similar Canadian-U.S. aspirations and the established defense sharing policies, United States defense agencies and the principals of many Canadian companies in the U.S. are reminded once again of the substantial contributions Canadian scientists and engineers are able to offer in the electronic and associated fields of endeavor. In spite of disturbing influences arising from the change to the Canadian defense posture of two years ago, most Canadian companies have been able to retain and develop their hard-won skills in military electronics and also keep in being their teams of key scientific and engineering personnel.

To foster increased Canadian participation in joint defense procurement activities especially in the R & D areas without asking for, or expecting special favors, calls for an emphasis on existing measures and the institution of some new approaches both in Canada and in the United States. Of special importance in Canada:

- increase in DDP information services concerning Canadian Industry.
- a stepped-up selling program by Industry itself.
- establishment of regular contacts to weld together the government-industry team.
- streamlining of Canadian Commercial Corporation and DDP services to avoid delays and ensure maximum response to bids and to speed-up the administration of contracts.

• cutting out red tape concerning government qualification testing services. In the United States, the following revisions:

- changes in the "need-to-know" regulations to permit Canadian companies to bid on a technically fair basis with their U.S. counterparts.
- provision for Canadian companies to attend early bid-briefings.
- easement of customs regulations concerning the entry of demonstration hardware.

Changes along the lines suggested should lead to a greater exposure of Canadian capabilities to our United States neighbors . . . . if this results in a greater Canadian contribution, surely in the long haul this will be of benefit to both countries.

Maino

# ON THE SHELF-ARNOLD CORES IN WAREHOUSE STOCK FOR IMMEDIATE DELIVERY

Let us handle your inventory problems and save you time and money on your magnetic core requirements.

Extensive stocks of four types of Arnold cores in the most popular sizes have been set up in our Marengo, Illinois and Fullerton, Calif. plants. Subject of course to temporary exhaustion of stock by prior sales, these cores will be shipped *the same day* on orders received at the warehouse by 12:00 noon. When cores are out of stock at the nearest plant, we may be able to ship within 24 hours from the other.

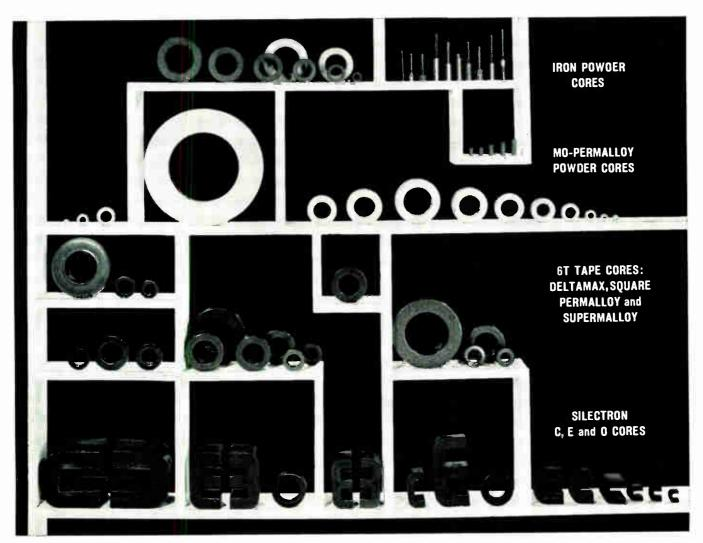
Arnold core products covered by this warehouse stock program include: 1) Silectron C, E and O cores in 2, 4 and 12-mil tape. 2) Type 6T aluminum-cased cores of Deltamax, Square Permalloy and Supermalloy, in 1, 2 and 4-mil tape. 3) Mo-Permalloy powder cores, both temperature-stabilized and unstabilized types, ranging down to "cheerio" sizes. 4) Iron powder toroids, threaded cores and insert cores.

All four products are available

in a wide range of selection, for your convenience and economy in ordering either prototype design lots or regular production quantities. • Stock lists, bulletins, etc. are available—write for information. The Arnold Engineering Company, Marengo, Ill.



CANADIAN Representatives: Bayly Engineering Ltd., First St., Ajax, Ont. Telephane (Taranta Exchange): 925-2126



For complete details check No. 7 on handy card, page 91

World Radio History

# Yours in this NEW (b) STANDING WAVE INDICATOR

Pinpoint resolution for precise attenuation measurements
Scale expansion with no "blind spots," no resetting
Built-in bolometer protection
AC or battery operation
All-solid-state design

Model 415C Standing Wave Indicator is a new highgain, low-noise solid state amplifier and voltmeter calibrated for square-law detectors to read directly in SWR or db. The amplifier is tunable, 980 to 1,020 cps, for matching source modulator or for optimizing several instruments in one system. Variable bandwidth (15 to 100 cps) permits both high sensitivity testing and swept-frequency work.

For highest resolution on precise attenuation measurements, you can expand to full scale each 2.5 db portion of any 10 db range with no "blind spots," and the reference is maintained automatically! This expansion gives you 24 calibrated ranges, 0-60 db, in 2.5 db steps. The 415C also reads directly in SWR; it is ideal for measuring reflection coefficient and extremely useful as a null indicator for audiofrequency bridges.

Two peak-limited bias currents, readable on the front-panel meter and adjustable  $\pm 10\%$ , prevent accidental bolometer burnout. Other inputs permit operation with crystals and as a null detector.

The 415C has both an ac output for use as a highgain tuned amplifier and a dc recorder output. High stability with line changes makes the instrument ideal for long-term monitoring. An internal battery pack (optional) makes the 415C completely portable. It is housed in the new modular cabinet, which can mount in half of a rack 7" high, combining conveniently in a single rack width with such companion instruments as 431 Power Meter.



#### SPECIFICATIONS

Sensitivity: Noise Level:

Bandwidth:

Frequency:

Range:

**Expand Accuracy:** 

Meter Scales:

Input:

•

**Outputs:** 

Size:

1,500 cps. 0.1  $\mu\nu$  rms at 200 ohms and 30 cps bandwidth. 5 db below full scale at 0.1  $\mu\nu$  rms sensitivity, minimum bandwidth. Variable, front-panel control, 15 to 100 cps. 70 db. Input attenuator for 60 db in 2.5 db steps, accuracy  $\pm 0.1$  db/10 db step. Maximum cumulative error,  $\pm 0.2$  db.  $\pm 0.05$  db from normal to 0.1 db expand;  $\pm 0.1$  db from normal to other expand ranges SWR 1-4; SWR 3-10; expanded db 0-2.5. Bolo current. "Bolo"—200 ohms, bias 8.7 or 4.3 ma; "Crystal"—200 ohms for crystal rectifier; "200 Kilohm" for crystal rectifier as null de-

1,000 cps  $\pm 2\%$  by front-panel control. Special-order frequencies available between 400 and

DC (1 ma full scale) for recording. AC (0.25 v rms for full scale deflection) for swept-frequency scope presentation. 7½" high, 6½" wide, 12½" deep. Weight, 5 lbs.

Accessories Available: Battery pack. Price: \$325.00.

Data subject to change without notice. Prices f.o.b. factory

#### HEWLETT-PACKARD COMPANY

1085G Page Mill Road Cable "HEWPACK" DAvenport 6-7000 Field representatives in all principal areas

HEWLETT-PACKARD S.A.

Rue du Vieux Billard No. 1 Cable "HEWPACKSA" Geneva, Switzerland Tel. No. (022) 26. 43. 36

**World Radio History**