

KUSK-TELEVISION

Available For Purchase

Currently Operating

Full-Power Channel 7, Prescott LPTV Channel 27, Phoenix

With FCC Permits and Approved Applications to Expand Cover age With

Channel 55, North Phoenix Channel 23, Scottsdale Channel 17, Mesa Channel 43, Casa Grande Channel 19, Yuma

KUSK, INC.

Phoenix Sales & Executive Offices: 1616 East Indian School Rd. / Ph. eni., Arizona 85016
Telephone (602) 234-2727 / FAX (602) 265-6372
Prescott Studios & Offices: 3211 Tower Road / Prescott, Arizona 6301
Telephone (602) 778-6770 / FAX (602) 445-5210







Mr. John R. Powley 1536 Logan Avenue Altoona, PA 16602

Dear Mr. Powley:

Enclosed is our bid kit, plus a wealth of information on KUSK-TV.

I've also included a seven-minute video tape which gives a good overview of our operation.

If you'd like more information, or would like to schedule a trip to Phoenix/Prescott, please give me a call.

Sincerely,

KUSK, Inc.

WILLIAM H. SAURO

President

KUSK, Inc.

Prescott Offices/Studios


3211 Tower Road Prescott. AZ 86301-8890 (602) 778-6770

Phoenix Offices

l616 E Indian School Rd Suite 445 Phoenix. AZ 85016-8604 (602) 234-2727

Official Bid Form For Purchase of KUSK-Television

Party Submitting	g Bid:				
Legal Entity:	Corporation _	Partnership	Sole Pro	prietorship	
Address					
City			State	Zip	
Phone ()_					
Principal					
	OF THE FOR	UNT OFFERI UNITED STA THE ASSETS \$ Written dollar	OF KUSK,	IERICA INC.:	
	DO	CASH BID ES NOT INCLUD	S ONLY.		
OF ACCEPTA PURCHASER CASHIER'S C	NCE OF THIS I	BID BY THE I TO KUSK, INC OUNT EQUAL	BOARD OF 1	OF WRITTEN NOTIFI DIRECTORS OF KUS SSIGNED ESCROW A ERCENT (5%) OF THE	SK, INC., GENT, A
Written Name	of Purchaser or I	Principal			
Signature				Date	



KUSK-TELEVISION

Available For Purchase
Via Sealed Bidding
With Bids To Be Opened at 11 a.m. MST, January 6, 1989
(Minimum Bid: \$3,000,000)

Currently Operating
Full-Power Channel 7, Prescott
LPTV Channel 27, Phoenix

With FCC Permits and Approved Applications to Expand Coverage With

Channel 55, North Phoenix Channel 23, Scottsdale Channel 17, Mesa Channel 43, Casa Grande Channel 19, Yuma

KUSK, INC.

Phoenix Sales & Executive Offices: 1616 East Indian School / Phoenix, Arizona 85016
Telephone (602) 234-2727 / FAX (602) 265-6372
Prescott Studios & Offices: 3211 Tower Road / Prescott, Arizona 86301
Telephone (602)778-6770 / FAX (602) 445-5210

KUSK Television, Inc. Assets to be Sold

• These Licenses and Permits:

Channel	Type	Coverage Area	Status
7	Full-Power	Prescott, Sedona, Cottonwood, metro-Flagstaff, Prescott Valley	Operating
27	Low-Power	Central Phoenix, Tempe, Scottsdale, Glendale	Operating
55	Low-Power	Moon Valley, Paradise Valley, Sun City, North Phoenix	Ready to be built
23	Low-Power	North Scottsdale, Carefree, Cave Creek, North Phoenix, Fountain Hills	Ready to be built
17	Low-Power	Mesa, Apache Junction, Gilbert, Chandler	Ready to be built
43	Low-Power	Casa Grande, Eloy, Coolidge, Florence	Ready to be built
19	Low-Power	Yuma	For future expansion

- All transmitter and studio equipment for both Channel 7 and 27 free of any liens.
- Public domain movie library of more than 400 titles.
- Going-concern value of properties in Phoenix and Northern Arizona.
- Programming relationships and contract renewal option positions for Oakland A's, San Diego Padres, University of Arizona athletics, etc.
- Furniture, computers, fixtures in Prescott and Phoenix.
- Studio building and 53,000 square foot lot in Prescott is also available for purchase from William H. Sauro for \$400,000 or may be leased with a purchase option.

Background:

KUSK-TV began broadcasting on Sept. 5, 1982 in Prescott on VHF Channel 7. It built up a loyal following in Northern Arizona by counterprogramming the Phoenix and Flagstaff stations visible in the area. KUSK-TV offered a unique combination of sports, live national news, classic movies and variety programming unavailable on the other stations. Despite its rapid growth, the Northern Arizona market, by itself, did not have a sufficient advertising base to support the station.

At the same time, the listing of Channel 7's programming in Phoenix publications like *TV Guide*, as well as the reception of the KUSK-TV signal in parts of North Phoenix, stimulated interest and inquiries as to the availability of KUSK-TV's signal in metro-Phoenix.

In mid 1985, the Company purchased the license for Low-Power UHF Channel 27 in Phoenix. The Phoenix Channel 27 signal partially satisfied the existing demand for KUSK-TV's signal in the Valley. It also stimulated even more viewer interest.

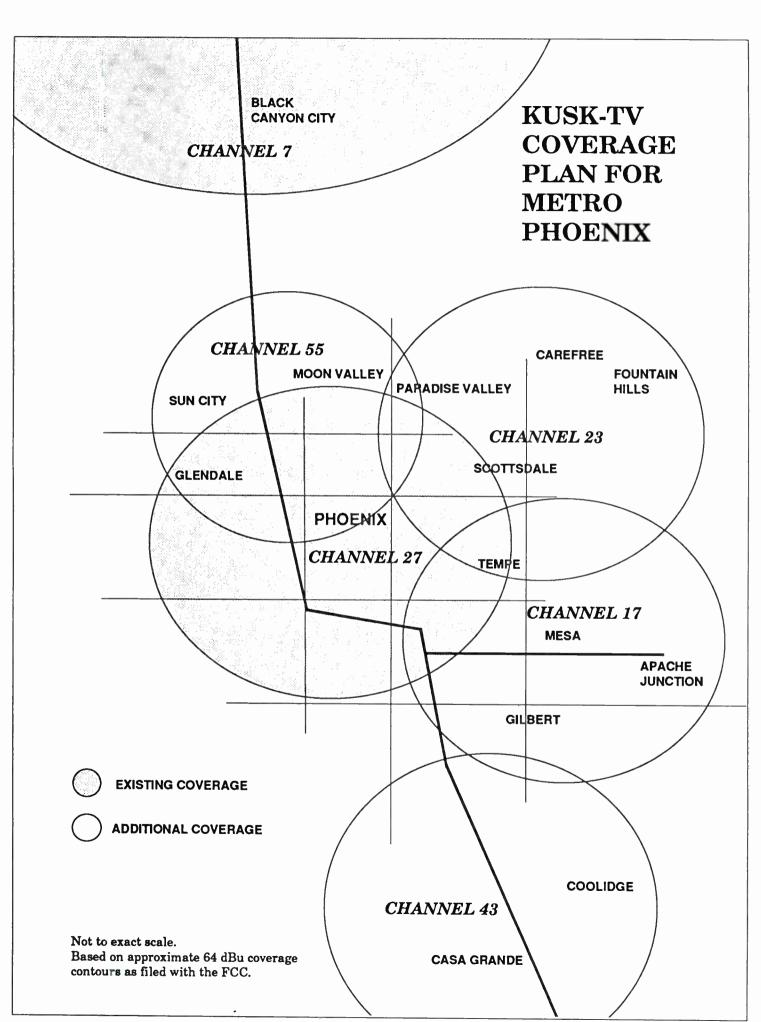
During the past two years, the Company has systematically purchased or acquired from the FCC additional LPTV permits in Central Arizona to complete coverage of the entire metro-Phoenix area, plus additional transmitters in Casa Grande and Yuma. The intention has been to create a "synthetic" full-power television system.

By using this innovative technology to cover the Phoenix metropolitan area through multiple TV transmitter locations, the delivery system can also offer advertisers "zones" of coverage, much like regional editions of a newspaper or magazine. This option is available to the new owners of KUSK.

Because of the station's low overhead, KUSK-TV's advertising time already is affordable, compared to other Phoenix stations. The addition of "zoned" advertising should make the same TV advertising time available to a larger number of advertisers at lower rates for each, but generate greater revenue to the Company for the advertising time involved. The plan will give advertisers the option to buy only that portion of the Phoenix metropolitan area they wish to reach at a price that even small retail businesses could afford. Individual commercial positions can then be sold two, three, four or five times and although the rates for the "zoned" commercials will be relatively low, the total revenue earned by the Company per commercial unit will be greater than could be charged for Maricopa County-wide coverage.

Programming:

KUSK-TV as in independent, specializes in live sporting events and programming not available on other Phoenix stations. Arbitron ratings report that our highest-rated programs are: Oakland A's and San Diego



Padres Major League Baseball Games; University of Arizona basketball games; University of Arizona football games; Professional boxing; CNN Headline News programs; the Independent Network News (INN) "USA Tonight" Program; and afternoon "Hit Video USA" music videos.

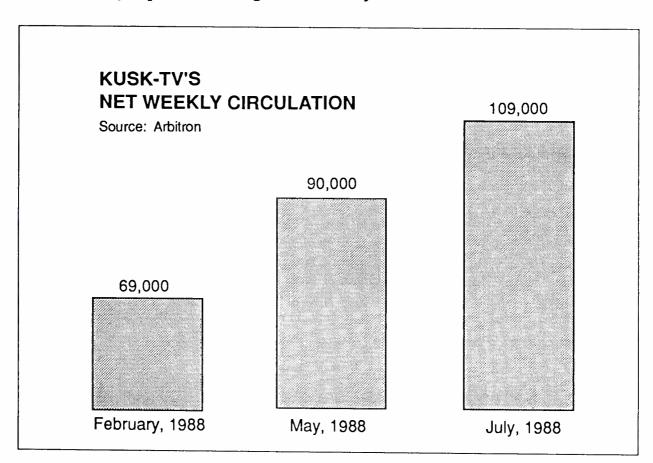
Cable Coverage: KUSK-TV is currently carried on more than 30 cable systems from Flagstaff to Sun Lakes. KUSK-TV's programming is on every cable system in the metro-Phoenix area except one: the large Dimension system. However, the Dimension system is planning to increase its channel capacity system wide to a minimum of 54 channels. If such increase occurs, management believes carriage will be more likely.

Cable Homes:

Metro-Phoenix has one of the lowest cable penetrations in all of America. Arbitron reported in its July 1987 study that cable penetration in the Phoenix ADI was 34 percent. That means that 66 percent of the homes in the Phoenix market did not subscribe to cable television. For these homes, KUSK-TV is their over-the-air version of "ESPN," "CNN," "MTV," and classic movie channel.

Ratings:

Arbitron, in its July 1988 local market ratings for the Phoenix area, reported that 109,000 different TV households watch KUSK-Television each week. By comparison, full-power religious station KPAZ-TV (Channel 21) and Spanish-language station KTVW (Channel 33) did not have any reportable ratings in the survey.



Additional Strategies:

The principal voting shareholder of KUSK, Inc., William H. Sauro, through a new limited partnership, has an application accepted at the FCC for Full-Power Channel 61, licensed to Phoenix. The application, held by Channel 61 Partners, Ltd., is one of just five applications for the channel. Limited partnership positions in Channel 61 Partners, Ltd. are available for the buyer of KUSK.

Key Employees: Richard Howe, has served as the general manager and general sales manager of the stations since May 1983. Mr. Howe graduated from Washington State University with a Bachelor of Arts in Communications in June, 1972. From November, 1982 through May, 1983, Mr. Howe was an account executive with KCRA-TV Sacramento.

Current Stockholders:

Allstate Insurance Co	33.19%
William H. Sauro	
Phoenician Financial Corporation,	
a subsidiary of American Continental Corp	14.92%
Creative Advertising Co	12.00%
William Olson	. 4.97%
Steve Atwood	. 2.10%
Marshall Carpenter	. 1.12%
Lyle Mettler	. 1.12%
Harold Farrow	
Sol Schildhause	. 0.56%

Reason for Selling:

William H. Sauro, president and chief executive officer, wishes to pursue business development in other fields, including the advertising agency of which he is president, The Creative Advertising Co.

Costs to Build Additional **Transmitter Locations:**

Channel 55, North Phoenix	\$80,000
Channel 23, Scottsdale	
Channel 17, Mesa	
Channel 43, Casa Grande	
Channel 19, Yuma*	

^{*} Would also require a microwave link from Phoenix to Yuma via common carrier.

Purchase Structures:

KUSK's assets can be purchased separately, or the entire corporation may be purchased to take advantage of a \$4 million loss carryforward.

Bidding Procedure:

Sealed bids for the purchase of the assets of KUSK, Inc., or the entire corporation, may be sent on the official bid form anytime before bid-opening day to:

Mr. William H. Sauro KUSK, Inc. 1616 E. Indian School Road Phoenix, AZ 85016

The bids will be opened at a special meeting of the Board of Directors of KUSK, Inc. at:

11 a.m., Friday, January 6, 1989 in the Conference Room of Creative Advertising Co. 1616 E. Indian School Rd, 4th Floor Phoenix, AZ 85016

The Board will review any and all bids submitted and determine the best in terms of total value returned to both debt-holders and stockholders of KUSK, Inc.

Minimum Bid:

The minimum bid for a purchase of the assets of KUSK-TV or the entire KUSK, Inc. corporation is \$3,000,000. The high bid must then be accepted by both the Board of Directors of KUSK, Inc. and all stockholders.

Performance:

Upon notification from the Board of Directors, the chosen bid purchaser will have 7 days to sumbit a Cashier's Check in an amount equal to 5% of the purchase price offer to KUSK, Inc. or designated escrow agent as earnest money.

Terms:

Cash only.

Profitability:

The station has always been highly leveraged. However, the master equipment lease is being paid off, and a monthly cash expense of \$18,000 a month has been eliminated. In addition, the station staff has been streamlined, and the entire operation can now be carried out for less than \$50,000 per month in cash expenses. Based on this current operating budget, the station would have been profitable in three of the last five months of operation.



EXCLUSIVE PROJECTIONS

TV station revenue to average 12% growth by 1992

Frazler Gross & Kadlec study tracks 150 markets; sees Los Angeles becoming number one market in spot and local ad revenue

Television station revenue from 1987 to 1992 should grow 12.5% on average, according to projections made by the consulting and appraisal firm of Frazier Gross & Kadlec, which last week completed a survey of all television markets with three or more stations (149) markets which was released exclusively to BROADCASTING. A pick-up in inflation and a rebound in oil prices should both help market revenue increase during the next five years, said Charles Kadlec, FG&K president of the Washington-based firm.

By 1992 Los Angeles should have surpassed New York as the number-one market for local and spot television revenue (what it calls nonnetwork) with \$1,524,300,000, according to FG&K. New York would weigh in at \$1,389,600,000, followed by Chicago with \$740 million. FG&K projects all markets will grow, with compound annual growth rates varying between 8.5% and 17%.

"The difficult thing to get a handle on in each market is competitive pricing," Kadlec said. "If stations are more interested in market share, prices may be driven down to the detriment of market revenue." He said FG&K is assuming that inventory will not be significantly changed, either by 15-second commercials becoming the "standard" at the local level or by the entry of new stations in the market.

In general the historical increase of television station revenue as a percentage of retail sales should continue, he added. The FG&K president said that trend would be encour-

aged by recent mergers and acquisitions which brought in new owners who would be "more aggressive in going after local sales." He cited as an example of this phenomenon Nashville, where television revenue as a percentage of retail sales increased "dramatically," between the late 1970's and the early 1980's. The range of the ratio goes from Los Angeles, where television revenue accounts for 0.86% of retail sales to Odessa-Midland, Tex., where the ratio is 0.25%. New York

has a ratio of 0.61%, and Chicago, 0.75%. By 1992, FG&K projects that two markets will have surpassed a ratio of 1%: Phoenix and Los Angeles, both with 1.04%.

Kadlec predicted that between 1987 and 1992 there will be two peak years—containing both the elections and the Olympics.

FG&K's estimates of market revenues and projected retail sales along with the ratio of nonnetwork revenue as a percent of those retail sales follow:

Net nonnetwork market revenue projections (Dollars in millions)

	1986	1987	% chg	1992	5-yr annual growth
Abilene-Sweetwater, Tex. Albany-Schenectady-Troy, N.Y. Albuquerque Amarillo, Tex. Anchorage Allanta Augusta, Ga. Austin, Tex. Bakersfield, Calif. Baltimore Bangor, Me. Baton Rouge Beaumont-Port Arthur, Tex. Billings-Hardin, Mont. Binghamton, N.Y. Birmingham, Ala. Boise, Idaho Boston Bristol, VaKingsport, Tenn. Buffalo Burlington, VtPlattsburgh, N.Y. Cedar Rapids-Waterloo, lowa Charleston, S.C. Charleston-Huntington, W.Va. Charlotte, N.C. Chattanooga Chicago Cincinnati Cleveland Colorado Springs-Pueblo	\$6.6 38.0 40.7 10.0 14.8 169.7 15.0 36.9 12.7 104.0 8.3 25.5 12.1 5.5 9.6 42.1 11.2 253.0 15.1 54.6 19.5 17.0 20.4 25.8 63.3 20.1 380.0 85.2 120.6	\$7.1 40.7 44.8 10.6 16.7 190.9 16.5 39.8 14.3 9.1 12.7 12.7 15.8 10.5 45.7 16.5 601.7 18.3 22.4 27.9 70.9 22.4 41.9 9.1 27.1 18.3 22.4 27.9 70.9 22.4 41.9 9.0 130.3 22.4	8.0% 7.00 10.00 12.55 10.00 8.00 12.00 9.00 10.00 9.00 9.00 11.00 12.00 11.00 12.00 11.00 12.00 11.00 12.00 11.00 12.00 11.00 1	\$12 2 67 0 80 7 17 9 31 4 367 5 31 1 73 3 25 7 196 2 16 8 45 6 20 4 9 0 17 3 73 6 20 2 519 4 27 8 97 6 39 9 29 5 41 3 47 0 130 7 40 0 158 6 224 5 39 1	\$11 5 10 5 12 5 11 0 13 5 14 0 13 5 13 0 12 5 11 5 13 0 10 0 10 5 11 0 10 0 13 0 11 0 13 0 11 0 13 0 11 0 12 5 11 0 11 0 12 1 11 0 12 1 11 0 11 0 11 0

Broadcasting Feb 23 1987

+=c							-																								
5-yr annual growth	8.00 8.00 8.00 8.00	13.0 13.0 13.0 13.0	12.0	13.0 12.0	0.01	9.41 6.51 6.51	0.61	13.50 13.5 13.5	0.41	5.0.0	8.5 12.0	9.5	9.5	11.0	11.0 15.5	10.0	11.0	11.5 11.5	13.5 10.5	13.0	10.5 12.0	10.5 2.05	9.5			sales ratio	1992	0.34	0.76	091 065 070	
1992	23.8 24.7 491.5	196.6 166.3 43.2	72.1 90.4	71.5 71.5 45.2	59.9 12.5	249.6 47.4	123.8	668.5 132.4	28.4 28.4 28.4	271.9	12.2 26.8	27.4 42.6	25.6 32.4	210.5 43.1	22.0 294.4	16.3 49.2	15.5 11.8	70.1	406.6 11.6	83.3 16.7	565 46.5	21.4 18.5	22.4				1987	0.30	0 0 0	0 75 0.53 0 63	
% chg	5.0 7.0 6.5	0.0 0.0 0.0 0.0 0.0	9.0	2.1.1.0 0.0.1.0	9.5 7.00 7.00 7.00	13.5 8.0 8.0	0.89.0 0.83.0		12.0	0.09	6.5 10.0	10.0 10.0	7.0 6.0 6.0	0.08	12.0	200	7.0 5.0	0.0	0.0 6 6	9.5 5.0	0.0 0.0	00.0 0.0 0.0 0.0	0.7	SUC (*		ales	% chng	8 44%	924 745	9 72 8 83 10 40	
1987	15.1 15.3 278.9	116.7 90.2 24.0	51.3 8.6.3	. 8. 8. 5. 8. 8. 9. 1	37.2 7.4 14.7	126.8 27.5	67.2 68.8 7	354.9 88.0	1 4 4 7 4 4	147.6	8.1 15.2	17.4	15.2 20.6	26.2 26.2	143.2	70.1 29.9	9.7 2.3 3.3	40.7	215.8 7.0	10.4	34.3 26.4	13.0	14.2	projections millions)	<u>'</u>	Estimated retail sales	1992	\$3,554	10.636 4.602	40,258 4,785 10,405	
1986	14.4 14.3 261.8 4.25.4	109.0 82.8 21.6	38.9 47.1 13.6	28.55 6.45 6.45	0.00 0.00 7	111.7 25.5	61.6 63.4 75.4	322.6 83.8	13.2	135.4 22.3	7.6 13.8	15.8 22.5	19.2 2.4.2	24.2	127.9	9.6 27.9	8.6 7.0 9.70	37.7	198.0 6.5	2.0 2.0	24.0	10.5 2.55	5.5	sales Jars in))	Estima	1987	\$2,369	6.838 3.213	25,321 3,134 6,345	
	Pduch, KyCp Grardu, MoHrrisbrg, III. Peoria, III. Philadelphia	Pitisburgh Portland, Ore. Portland-Poland Springs, Me.	Providence, R.INew Bedford, Mass. Raleigh-Durham, N.C. Reno	Richmond, Va. Roanoke-Lynchburg, Va.	cnester, N.Y. Chester-Austin, MinnMason City, Iowa Ckford: III.	cramento-Stockton, Calif, inas-Monterey, Calif,	Salt Lake City San Antonio, Tex. San Dieon	Francisco Juan, P.R.	nta Barbara-Santa Maria, Calif. zannah, Ga.	Seattle-Tacoma, Wash. Shreveport, LaTexarkana, Tex.	ux City, Iowa ux Falls-Mitchell, S.D.	uth Bend-Elkhart, Ind. Skane, Wash.	Springfield, Mo. Springfield-Decatur-Champlain, III. 81 Jours	Syracuse, N.Y. Tallahassee, Ela Thomassilla Co	prassec, ria. Highlasville, Ga. pa-St. Petersburg, Fla.	do, Onio	iopeka, Nah. Traverse City-Cadillac, Mich. Tracese Automobilis	idisa, Orla. Anchington	Wasau-Rhinelander, Wis. Wansau-Rhinelander, Wis.	it raill beach-roll rierce, ria.	Wichita-Hutchinson, Kan. Wilkins Barre-Scranton, Pa.	varinington, N.C. Yakima Wash. Yannostowa Objo	Lictoral	(Dol		ket		ene-Sweetwater, Tex. any-Schenectady-Troy N.Y.	Albuquerque, N.M.	Allahid Augusta, Ga Austin, Tex.	
575						Sas		S S S	Sal	ૹ૿ઌૻૼ			ភ្ជិស្ដីក	300	Tar	10 G		Tuls	Na V	No.						Market					
5-yr annual growth	12.5 11.0 13.0	13.00	13.0	### 2.00 5.00 5.00 5.00 5.00 5.00 5.00 5.00	0.27 0.02 0.53	0.00	15.0 15.0 2.0	12.5	9.0	13.5	12.5	130	12.5	12.0	12.0	10.0	12.0	_ 0.t	5.00	5.55	10.5	12.5	12.5	11.0	20.0	120	0.17	13.0	12.0	10.0	
1992	43.1 13.0 26.0 112.9																														
% chg	10.0 10.0 10.0 10.0	0 0000	9.8. 0 0.0.0	8 KJ 8	0.00	0.01 0.03	8	10.0 7.0	0.6 6.6	12.0	9 E 6) (O) (C)	0.01 0.01	0.0	0.07	. ω α ο κί κ	900		5.0.0	200		. 0. c	2.5 5.5 5.0	8.0 0.0	11.0	5.0 10.0	85 110	8 2 2 4 2 0 5	15.0	
1987	23.9 7.7 14.1 65.5	274.6 22.7	24.5 24.5 24.2	196.5 8.5 8.5	10.6 12.9	18.6 12.4 6.6	24.8 19.6 19.6	43. 2 9.6	47.3 28.4	43.6 17.6	39.1	42.9	5.4.0 5.4.0	95.5	19.7	9.7	33.5 13.4	7.45 7.47	24.7 17.4	38.9 38.0 38.0	46.5 46.5 7.4	18.2	13.5	55.2 205.3	80.9 148.0	33.6 10.0	15.1 61.8	81.5 771.1	53 4 10 5 63 1	31.4 105.6	
1986	21.8 6.9 12.8 60.6	261.5 21.0	138.7 22.0	181.9 8.1	2.9.51 2.88 1.51	46.9 9.1.5	21.5 21.6 18.0	39.3 9.0	43.4 26.0	88.5 8.50 9.80 9.80	35.2 - 2.4	40.6	14.3 0.0.0	89.3 48.3	18.3	8.97	30.9	35.0 4.0	21.9	350	43.1	11.0	12.5	51.4 180.1	74.9 135.1	30.2 9.4	14.4 56.2	75.1 694.7	492 100 601	29.7 91.8	
	Columbia, S.C. Columbia-Jefferson City, Mo. Columbus, Ga. Columbus, Ohio	Corpus Christi, Tex. Dallas-Fort Worth Davenport-Rock Island, III. Davron Ohio	Denver Des Moines, Iowa	Detroit Duluth, MinnSuperior,Wis. El Paso	Erie, Pa. Eugene, Ore.	Evansville, Ind. Fargo, N.D. Flint, Sacinaw, Bay, City, Mich.	Fort Myers-Naples, Fla. Fort Wayne, Ind.	Fresno-Visalia, Calif. Ft. Smith, Ark.	Green Bay Wis.	Greenville New Bern, N.C. Greenville New Bern, N.C. Greenville States N.C.	Harrisburg-Vork-Lancaster, Pa. Harristong, Nork-Lancaster, Pa. Harristong, Nork-Lancaster, Pa.	Honolulu Honelou Honelou	Huntsville, Ala -Decatur, Ga. Idaho Falis, Pocatello	Indianapolis Jacksonville, Fla.	Jackson, Miss. Johnstown-Altoona, Pa.	Joplin, MoPittsburg, Kan. Kansas City Mo.	Knoxville, Tenn. La Crosse-Eau Claire, Wis.	Lafayette, La. Las Vegas	Lexington, Ky Lincoln-Hastings-Kearney, Neb.	Little Rock, Ark. Los Angeles	Louisville, Ky. Lubbock, Tex.	Macon, Ga. Madison, Wis.	McAlten-Brownsville, Tex. Medford, Ore.	Memphis Mami	Milwaukee Minneapolis-St. Paul	Mobile, Ala Pensacola, Fla. Monroe, LaEl Dorado, Ark.	Montgomery, Ala. Nashville	New Orleans New York	Norfolk-Portsmouth-Newport News, Va. Odessa-Midland, Tex. Oklahoma City	Omaha Orlando-Daytona Beach-Melbourne, Fla.	

	1987	1992	% chg	1987	1992		1987	1992	% chg	1987	1992
Bakerstield Calif.	2.728	4.350	9.78	0.52	0.59	Macon. Ga.	2.745	4,141	8.57	0.44	0.53
Baltimore	16,985	25,334	8.35	0.67	0.77	Madison, Wis.	4,137	6,250	8.60 30 30 30 30 30 30 30 30 30 30 30 30 30	0.44	0.51
Bangor, Me.	2,215	5,544 150	0 0 0 0	4.0 4.0 8.0	5 C	McAllen-Brownsville, 16x. Medford Ore	2,070	3,70	9.00 23.00	0.35	247
Beaumont-Port Arthur, Tex.	3,084	4,389	7.31	0.41	0.46	Memphis	10,286	15,286	8.25	0.54	0.61
Billings-Hardin, Mont.	1,750	2.633	8.51	0.33	0.34	Miami	26,197	41,008	9.38 **	0.78	0.00
Birminobam Ala	7.484	10.956	7.92	0.61	0.67	Minneapolis-St. Paul	25.580	39,364	000	0.58	69.0
Boise, Idaho	2,438	3,639	88.0 47.0	0.49	0.56	Mobile, AlaPensacola, Fla.	7,395	11,724	9.65	0.45	0.50
Boston Bristol, VaKingsport, Tenn ,	4/,629 4,302	6,516	6 8 9 8	8 8 0 0	0.72	Montgomery, Ala.	2,4 2,8 3,6 3,6 3,6 3,6 3,6 3,6 3,6 3,6 3,6 3,6	4,194	7.69	0.52	0.61
Buffato, N.Y.	9,138	12,558	6.57	0.66	0.78	Nashville	11,130	17,211	9.11	0.56	69.0
Burlington, VtPlattsburgh, N.Y. Cedar Bapids:Waterloo Jowa	5.060 4.742	7,682, 6,662	8.77 7.03	0.00 3.43 0.00	0.52	New Orleans	11,802	17,735	8.49	0.69	0.85
Charleston, S.C.	3,607	5,540	8.96	0.62	0.74	New Tork Norfolk-Portsmouth-Newbort News Val	90,454	15.438	0.20	0.0	0.74
Charleston-Huntington, W.Va.	7,605	11,077	7.81	0.37	0.42	Odessa-Midland, Tex.	4,282	7,080	10.58	0.25	0.25
Charlotte, N.C.	12,071	18,929 7,312	9.42 8.25	0.59	0.69	Oklahoma City	12,859	19,981	9.21	0.49	0.56
Chicago	56,231	82,900	8.07	0.75	0.89	Omana Orlando-Davtona Beach-Methorime Ela	6,290 14 412	23.629 629.62	10.39 10.39	0.50	0.53
Cincinnati	12,435	18,700	8.50	0.74	0.85	Pduch, Kv-Co Grardu, MoHrrisbro, III.	4 843	7.082	7 90	0.31	0.34
Cleveland Colorado Springs, Pueblo	25.907	3/365 600 100	09.5 - 6	0.0	0.60	Peoria, III.	3,410	4,928	7.64	0.45	0.50
Columbia, S.C.	4,485	7,083	9.57	0.53	0.61	Philadelphia	50,942	76,401	9.44	0.55	0.64
Columbia-Jefferson City, Mo.	2,693	4,053	8.52	0.29	0.35	Pittsburgh	18,110	24,693	6.40	0.64	0.80
Columbus, Ga.	7.502	3,703	9 - 9 9 - 9	0.30	0.70	Portland, Ore.	13,890	21,331	8.96	0.65	0.78
Corpus Christi, Tex.	3,605	5,329	8.13	0.48	0.55	Portland-Poland Springs, Me.	6,369	9,835	80.6 6	0.38	0.44
Dallas-Fort Worth	32,662	51,022	6 .33	0.84	0.99	Raleigh-Durham, N.C.	11,078	17,529		0.37	0.42
Davenport-Hock Island, III.	4,927 8,421	6,853	6.82 7.99	0.46 0.45	0.5	Reno	3,810	6,160	10.09	0.39	0.43
Denver	20.994	33,349	9.70	0.71	0.83	Richmond, Va.	7,822	11,856	8.67	0.50	0.60
Des Moines, Iowa	6,140	8,920	7.75	0.39	0.46	noanoke-Lynchourg, va. Rochester N Y	5.479 6.283	7,935 135	7.78	747	0.57
Detroit	32,651	47,754	7.90	0.60	0.71	Rochester-Austin, MinnMason City, Iowa	2.644	3.786	7.45	0.28	0.33
Uniuth, MinnSuperior, Wis.	3,701	5,940	7.02 8.75	0.53	0.00	Rockford, III.	3,207	4,681	7.86	0.46	0.48
Erie. Pa	2,635	3,811	7.66	0.40	0.49	Sacramento-Stockton, Calif.	17,587	28.137	9.85	0.72	0.89
Eugene, Ore.	2,481	3,530	7.30	0.52	0.57	Salinas-Monterey, Calif.	3,783	5.982	9.59	0.73	0.79
Evansville, Ind.	4,75/ 3,825	7,199 7,693	χο α 4 τ	0.39	0.42	San Antonio, Tex.	9.778	14.940	8.85 8.85	0.70	0.73
Flint-Saginaw-Bay City, Mich.	7,887	11,194	7.25	0.43	0.51	San Diego	16,001	26,262	10.42	0.54	99.0
Fort Myers-Naples, Fla.	4,027	6,626	10.47	0.62	0.75	San Francisco	46,856	71.847	8.92	0.76	0.93
Fort Wayne, Ind.	3,725	5,532	8.23	0.53	0.56	Savannah. Ga.	3,663	5.666	9.94	0.39	0.33
For Smith, Ark.	2.054	3,074	8.40	0.47	0.54	. Wash.	21,666	33,252	8.95	89.0	0.82
Grand Rapids-Kafamazoo, Mich.	10,353	16,144	9.29	0.46	0.50	Shreveport, LaTexarkana, Tex. Signa City Iowa	6,086 2,516	3,510	7.85	0.39	0.47
Green Bay, WIS. Greenshorn-Winston Salem, N.C.	200 600 6	13.99/	9.03	0.5	 0.0 0.0 0.0	Sioux Falls-Mitchell, S.D.	3,728	5,484	8.02	0.41	0.49
Greenville-New Bern, N.C.	3,568	5,431	8.76	0.49	0.55	South Bend-Elkhart, Ind.	5.065	7,679	8 68	0.34	0.36
Greenville-Spartanburg, S.C.	10,095	15,453	8.89	0.47	0.55	Springfield Mo	4.753 4.755	6.497	8 08 73	0.52	- 000
Harrisourg-Tork-Lancaster, Fa. Harrford-New Haven, Conn.	17,356	25,886	8.35 8.35	0.65		Springfield-Decatur-Champlain, III.	5,385	7,737	7.51	0.38	0.42
Houston	29.773	44,526	8.38	0.67		St. Louis	20.339	29.867	7.99	061	0.70
Huntsville, AlaDecatur, Ga. Idabo Falle, Pocatello	3,788 1,830	5,651	8.33 8.43	0.41 0.00		Jylacuse, IV. I. Tallahassee, Fla -Thomasville, Ga.	2. 63 6	6,636 4,044	8.93 8.93	0.50	0.54
Indianapolis	15.924	24,143	89.8	09.0		Tampa-St. Petersburg, Fla.	18,653	30.164	10 09	0.77	0.98
Jacksonville, Fla.	7,431	11,373	888	0.72	0.86	lerre maute, ind. Toledo, Obio	7.724	3,998	96.7 90.8	0.37	14.0
Jackson, Miss. Johnstown-Altoona Pa	3,901	5.228	603	0 32	0 0	Topeka, Kan	2,506	3,751	8.40	0.37	0.41
Joplin, MoPittsburg, Kan.	2,538	3,714	7.96	0.38	0.42	Traverse City-Cadillac, Mich.	2.462	3,602	7.90	0.30	0.33
Kansas City. Mo.	14,141 7.404	21.215	8 45 9 10	0.60	0.69	Tucson, Anz. Tutsa, Okla.	7,167	6,689 10,160	8.30 7.23	0.57	69.0
La Crosse-Eau Claire, Wis.	2,636	3,958	8.47	0.51	0.58	Washington	33,841	52,621	9.23	0 64	0.77
Lafayette, La.	3,689	5,409	7.95	0.40	0.42	Wausau-Rhinelander, Wis.	2.523	3,790	8.48	0.28	031
Las Vegas	5,090 15,8	8,609 209 909	11.08	0.76	0.83	West Palm Beach-Fort Pierce, Fla. Weekita Falls Tex J auton Okta	9,053	15.750	11.45 7.48	0.20	0.0 4.1
Lincoln-Hastings-Kearney, Neb.	4,210	6,154	7 89	0.41	0.30	Wichita-Hutchinson, Kan	7,812	11,591	8.21	0.00	0.49
Little Rock, Ark.	7.079	10,485	8 17 9 15	0.55	0 67	Wilkes Barre-Scranton, Pa.	6,303 2,230	9.076	757	0 42	0.51
Los Angeles Louisville, Ky	8,463	12,784	8 60	0.55	000	Yakıma, Wash.	2,745	3,979	7 70	0.00	0 46
Lubbock, Tex.	2,449	3,361	6 54	0 29	0 71	Youngstown, Ohio	4.388	6,121	6 88	0 32	0.37

INDEPENDENT TV STATION SALE COMPARISONS

STATION	MARKET	SALE DATE		RANK TIME SALE	PURCHASE PRICE	HOUSEHOLDS IN MARKET AT TIME OF SALE	TELEVISION AD REVENUE IN MARKET AT TIME OF SALE
							11.12 01 01.122
KNXV-TV	PHOENIX, AZ	1/9/85	15	24	\$27,100,000	790,000	\$120,000,000
KMSB-TV	TUCSON, AZ	11/11/84	11	95	\$13,000,000	210,000	\$20,000,000
WPTY-TV	MEMPHIS, TN	11/1/86	24	40	\$12,500,000	550,000	\$50,000,000
WXXA-TV	ALBANY, NY	10/4/86	23	55	\$10,100,000	480,000	\$36,000,000
KMEG-TV	SIOUX CITY, IA	8/9/86	14	128	\$4,000,000	160,000	\$7,000,000
WBSP-TV	OCALA, FL	9/2/86	51	165	\$7,010,000	85,000	\$4,000,000
KLTJ-TV	IRVING, TX	4/1/87	49	8	\$16,250,000	1,550,000	\$261,500,000
WTSG-TV	ALBANY, GA	4/13/87	31	151	\$2,250,000	135,000	\$4,800,000
KMSS-TV	SHREVEPORT, LA	5/5/87	33	64	\$7,000,000	395,000	\$6,050,000
WNYB-TV	BUFFALO, NY	5/2/87	49	36	\$4,800,000	610,000	\$54,000,000
KLAX-TV	ALEXANDRIA, LA	3/29/88	31	162	\$1,100,000	87,000	\$3,800,000
WZTV	NASHVILLE, TN	3/15/88	17	32	\$14,500,000	688,200	\$56,200,000
RADIO ST	'ATION SALES IN P	HOENIX					
KOOL	PHOENIX	2/10/87	AM/FM	21	\$15,000,000		
KLZI	PHOENIX	2/30/87	FM	21	\$15,000,000		

THIS OPPORTUNITY

KUSK	PHOENIX, AZ	1/6/89	7/27+	21	\$???	950,300	\$150,000,000
STATION	MARKET	SALE DATE		TIME SALE	PURCHASE PRICE	AT TIME OF SALE	IN MARKET AT TIME OF SALE
			MARKET			HOUSEHOLDS IN MARKET	TELEVISION AD REVENUE

KUSK-TV Program Schedule

			Effective Fa	all, 1988			
	Monday	Tuesday	Wednesday	Thursday	Friday	Saturday	Sunday
6:00 am			CNN	HEADLINE NE	EWS		BIBLE/YOU
6:30 am		MC	RNING STRET	CH		US FARM	BEST IS
						REPORT	YET TO BE
7:00 am			700 CLUB			WEEKEND	JEWISH
						GARDNER	VOICE
7:30 am						JIMMY	CHANGED
						HOUSTON	LIVES
8:00 am		JIN	MMY SWAGGAF	RT		FISHING	JERRY
						THE WEST	FALWELL
8:30 am		CNN	I HEADLINE NE	WS		OUTDOORS	
						W /BOYS	
9:00 am					ŀ	WORLD	JIMMY
9:30 am		VARI	TY PROGRAM	MING		WRESTLING	SWAGGART
10:00 am							L. JONES
10:30 am		Ţ	HERE IS A WAY	Υ			WORLD
11:00 am							CNN NEWS
11:30 am		THE	MORNING MO	VIE		VARIOUS	IT'S YOUR
						SPORTS/	BUSINESS
12:00 N						MOVIES	
12:30 pm		CNI	N HEADLINE NE	WS			
1:00 pm	-						
1:30 pm			VARIOUS				
2:00 pm			SPORTS/				
2:30 pm							MOVIES
3:00 pm							
3:30 pm			HIT				RODEO
4:00 pm			VIDEO				KICKBOXING
4:30 pm			ARIZONA				SUPERCHRG
5:00 pm							PIT ROAD
5:30 pm			LINGO				GRANDSTAND
6:00 pm		CF	ROOK AND CHA				NOSTALGIA
6:30 pm				HEADLINE N		·	· •
7:00 pm	SHOWTIME			MOVIE SEVE		SPORTS/	MOVIE
7:30 pm	@ APOLLO	_		OR SPORTS		MOVIES/	SEVEN
8:00 pm	SOUL				٦	NEWS	
8:30 pm	TRAIN	SW COMPUTER		1			
9:00 pm				N: USA TONIO I HEADLINE N			INN NEWS
9:30 pm			CNN NEWS				
10:00 pm	GORGEOUS		INN NEWS				
40.00	LADIES		MAGAZINE				
10:30 pm	OF		VARIOUS				
44.00	WRESTLING	L ,	RELIGION				
11:00 pm			AMEDIOAIO				
11:30 pm			AMERICA'S				L
1:00 am			NETWORK	10			
6:00 am		ŀ	HOME SHOPPIN	NG			



SYNOPSIS OF KUSK PROGRAMMING

Effective August 1, 1988



"CNN HEADLINE NEWS"

Live up-to-the-minute national news from America's most respected services. CNN Headline News is broadcast five times a day at the most convenient hours.

"MORNING STRETCH"

Viewers of all ages and gender enjoy keeping their hearts pumping and their bodies tone each morning with Joanie Greggins Morning Stretch!

"CLASSIC MOVIES"

Morning Movie & Afternoon Matinee & Movie Seven & Special Weekend Movies

Classic motion pictures from the 30's, 40's and 50's. The greatest stars...the greatest stories. These are the timeless films audiences enjoy seeing again and again. And we're the only station in the market to show our films completely un-edited.

HIT VIDEO ARIZONA"

A fabulous alternative to cartoons and game shows. Hit Videos and All Request Videos air from 3:30-6:00P, Monday-Friday. Similar to cable's VH-1, this program is making a strong impact in major markets across the country and is receiving great response from the 18-49 year olds in Phoenix.

"CROOK & CHASE"

This is a magazine styled program hosted by Lorainne Crook and Charlie Chase of "This Week In Country Music". The program features show biz personalities, along with current movie and record reviews.

"WEATHER UPDATE"

A live 2-5 minute program broadcast several times each evening. This report is popular during the winter ski season as it offers snow/road conditions for all of Northern Arizona. During the summer, the cool temperatures of Prescott and Flagstaff are always of interest to the Phoenix viewers.

"SHOWTIME AT THE APOLLO"

Direct from one of New York's legendary show place, "Showtime" is a great variety program featuring a great line-up of stars each week and tributes to Apollo's legends.

"SOUL TRAIN"

This dance and video program highlights popular "urban" dance tracks. Host Don Cornelius spins contemporary soul and pop sounds and welcomes a new guest star from the music world each week.

"THE COMPUTER SHOW"

This very special program, seen live from the Silicon Valley covers the world of personal computers inside-out. Interviews with industry leaders, demonstrations of new products, and viewer interaction makes this an excellent program for this growing hitech market.

"USA TONIGHT - INDEPENDENT NETWORK NEWS"

In depth national news coverage with network-quality anchor-people. This program is ideal for those viewers who find network national news broadcast at inconvenient early hours.

"BACKSTAGE PASS"

A "happening" hot new television show featuring local professional entertainers along with many national acts. Arizona's only entertainment variety show, hosted weekly by Joel Samuels.

"THIS WEEK IN BASEBALL"

This Week in Baseball is the number one syndicated sports series in America. Hosted by "the dean of baseball", Mel Allen, this show will either precede or follow major league baseball games on KUSK.

"WEEKEND WITH CROOK & CHASE"

This magazine formatted show highlights "what's happening" in the world of country music. You will see the latest music videos and the most popular personalities.

"SERENDIPITY SINGERS"

The Serendipity Singers host their own TV show into some 18 million US homes each week. Set against the backdrops of some of the world's most breathtaking scenery, this program combines the exciting ingredients of a travelogue with top-drawer variety.

"CHRISTIAN SCIENCE MONITOR REPORTS"

Anchored by Pulitzer Prize-winning journalist, Robert C. Nelson, this news special gives the viewer an in-depth look at significant recent news events and world situations from The Christian Science Monitor correspondents around the world.

"FISHING THE WEST"

Fishing The West is a very popular show among men; it's both educational and entertaining. Its viewers travel up and down the West Coast discovering what fish are jumping where and the best bait to catch them.

"JIMMY HOUSTONS OUTDOORS"

Jimmy's show is packed with line-action, wholesome family entertainment, and helpful fishing instructions that even professionals can use. His show features fishing experiences from all over the country and appeal to audiences everywhere.

"RINGSIDE BOXING"

Ringside Boxing is shown on the fourth Friday of every month. It features exclusive coverage of top-ranked contenders.

"THIS WEEK IN MOTOR SPORTS"

From Nascar, Cart, IMSA, Can-Am, Formula 1, Camel 6T, to drags and motorcars.

The latest news...who won last weekend...points standings...action moments and what to look for next week.

"WACKY WORLD OF SPORTS"

Hosted by "Mr. Baseball" Bob Uecker is the craziest, zaniest and most off the wall half hour of sports. Plus a whole new line-up of all-star bloopers.

"THIS IS THE NFL"

Regular features in the NFL that is designed to inform, to entertain, to interpret. It will help viewers sort through the weekly blitz of facts, headlines and flickering images...and to make sense of the game.

"JOURNEY TO ADVENTURE"

An award-winning travel series - hosted by world traveler/journalist Gunther Tess.

Journey to Adventure unfolds the splendors of the world's most colorful and intriguing lands.

"ITS YOUR BUSINESS"

This program is designed to take a look at balanced business and economic issues confronting the nation today. Through this series we hope to inform, educate and advance the private enterprise system.

"SUPER CHARGERS"

America's favorite motorsports television series. Super Chargers has became synonymous with high quality, fast action motorsports coverage! The Super Chargers provides the most comprehensive and creditable package of race events available today.

"RODEO SPORTS PAGE"

This program is a comprehensive look at rodeo from Little Britches, High School, college, the men and women of the pro circuit. The show is hosted by nationally known television and rodeo announcer Bob Tallman.







Effective 10/3/88

10/8	11A	Navy @ Air Force	125
	2:30P	Rutgers @ Syracuse*	150
	8:30P	Wisconsin @ Iowa*	100
10/15	11A	TCU @ BYU	125
	2:30P	North Carolina St. @N. Carolina*	150
	6:30P	Washington St. @ Arizona	250
10/22	9A	Virginia @ Wake Forest	90
	6:30P	UCLA @ Arizona	250
	9:30P	BYU @ Hawaii (JIP-9P)	90
10/29	11A	New Mexico @ BYU	125
	2:30P	Maryland @ North Carolina*	150
	6:30P	California @ Arizona	250
	10P	Iowa @ Indiana*	90
11/5	10A	Air Force @ Army	125
	4P	Arizona @ Washington*	250
	9:30P	Northwestern @ Iowa*	90
1/12	10A	Clemson @ Maryland	100
	1:30P	Syracuse @ Boston College*	150
	6:30P	Oregon @ Arizona	250
	9:30P	Ohio State @ Iowa*	90
11/19	12N	Air Force @ UTEP	125
	6P	Iowa @ Minnesota	150
11/26	10A	Boston College @ Temple	100
	4:30P	Arizona State @ Arizona	300

Post Season Bowl Games

12/23	6P	Independence Bowl Freedom Bowl Peach Bowl Bluebonnet Bowl Senior Bowl	TBA
12/29	7P		TBA
12/31	11A		TBA
12/31	6P		TBA
1/21	11A		TBA

^{*} Tape delayed.

Phoenix → 234-2727

Prescott → 778-6770



Exclusive & All Games Live College Basketball 1988-89



Effective 10/20/88

11/14	7:30PM	AUSTRALIA @ UA (EXHIBITION)
	7:30PM	MARATHON OIL @ UA (EXHIBITION)
	7:30PM	
12/18	4:00PM	
	7:30PM	-
12/23		UA @ OREGON ST.
12/28		FIESTA BOWL TOURNAMENT
	0.001 111	UA VS NORTHWESTERN
12/30	9:00PM	FIESTA BOWL TOURNAMENT
1200	0.001 111	CHAMPIONSHIP GAME
1/5	9:00PM	UA @ STANFORD
	3:00PM	BYU @ UTEP
	9:00PM	OREGON ST. @ UA
1/14		NEW MEXICO @ WYOMING
1/19	8:30PM	UA @ USC
1/21	3:00PM	NEW MEXICO @ SAN DIEGO ST.
1/26	7:30PM	UA @ ARIZONA ST.
1/28		UTEP @ NEW MEXICO
	7:30PM	CALIFORNIA @ UA
2/4		_
2/4	3:00PM	
2/9	8:30PM	UA @ OREGON
2/11		UTAH @ SAN DIEGO ST.
2/16	7:30PM	USC @ UA
2/18	1:00PM	HAWAII @ COLORADO ST.
2/18	3:00PM	UTEP @ UTAH
2/23	7:30PM	ARIZONA ST. @ UA
2/25	3:00PM	UTAH @ BYU
3/2	8:30M	UA @ WASHINGTON ST.
3/4	3:00PM	COLORADO ST. @ BYU
3/10	7:00PM	W.A.C. TOURNAMENT SEMI-FINAL
3/10	9:30PM	W.A.C. TOURNAMENT SEMI-FINAL
3/11	8:00PM	W.A.C. TOURNAMENT CHAMPIONSHIP

Phoenix → 234-2727

PACKAGES

SLAM DUNK PACKAGE / 31 GAMES:

17 UNIVERSITY OF ARIZONA WILDCAT GAMES
14 WESTERN ATHLETIC CONFERENCE GAMES

PLAN A: WILDCATS ONLY / 17 GAMES
3-30'S OPEN/CLOSE \$9,180

PLAN B: W.A.C. ONLY / 14 GAMES 3-30'S OPEN/CLOSE \$3,780

PLAN C:ALL 31 GAMES
3-30'S OPEN/CLOSE \$10,000

OTO PLANS:

UNIV. OF ARIZONA \$250/SPOT

WESTERN ATHLETIC CONF. \$125/SPOT





1988 4TH QUARTER AVAILS

KUSK-TV

TYPE	DAY	TIME	PROGRAM	COST
GENERAL	MON-FRI	6-6:30A	CNN HEADLINE NEWS	20.
	MON-FRI	6:30-7A	MORNING STRETCH	20.
	MON-FRI	11-12:30P	MORNING MOVIE	30.
	MON-FRI	12:30-1P	CNN HEADLINE NEWS	35.
	MON-FRI	1-3P	AFTERNOON MATINEE	45.
	MON-FRI	3-5:30P	HIT VIDEO ARIZONA	75.
	MON-FRI MON-FRI	5:30-6P 6-6:30P	LINGO CROOK & CHASE	75.
	MON-FRI	6:30-7P	CNN HEADLINE NEWS	80. 80.
	MON-FRI	10-11P	VARIOUS SPORTS	60.
	11011 1111	10 111	VARIOUS STORIS	00.
PRI ME	MON	7-8P	SHOWTIME AT THE APOLLO	90.
		8-9P	SOUL TRAIN	90.
	TUE	7-8:30P	MOVIE 7	90.
		8:30-9P	SW COMPUTER REVIEW	125.
	WED	7-8:30P	MOVIE 7	90.
	muuun	8:30-9P	OUTDOORS GOOD OL' BOYS	125.
	THUR	7-8:30P	MOVIE 7	90.
	TID T	8:30P-9P	U of A DICK TOMEY	125.
	FRI	7-9P	VARIOUS SPORTS/BOXING	100.
	M-F	9-9:30P	INN: USA TONIGHT	80.
	M-F M-F	9:30-10P	CNN HEADLINE NEWS	80.
	M-F	5:28-10P	WEATHER BREAKS	90.
WEEKEND				
	SAT	6-6:30A	CNN HEADLINE NEWS	20.
		6:30-7A	U.S. FARM REPORT	20.
		7-7:30A	WEEKEND GARDENER	30.
		7:30-8A 8-8:30A	JIMMY HOUSTON	60.
		8:30-9A	FISHING THE WEST OUTDOORS GOOD OL' BOYS	60.
		9-10A	WORLDWIDE WRESTLING	80. 60.
		10A-6P	VARIOUS SPORTS/MOVIES	65.
		6P-12M	COLLEGE FOOTBALL	VAR
	SUN	11A-3P	VARIOUS SPORTS/MOVIES	50.
		3-3:30P	BOB VECKER SPORTS SHOW	65.
		3:30-4P	RODEO SPORTS PAGE	65.
		4-4:30P	INTERNATIONAL KICKBOXIN	
		4:30-5P	SUPERCHARGERS	65.
		5-5:30P	THIS WEEK ON PIT ROAD	70.
		5:30-6P	VARIOUS SPORTS	70.
		6-6:30P	GRANDSTAND	80.
		6:30-7P	CNN HEADLINE NEWS	80.
		7-9P 9-9:30P	MOVIE 7	90.
		9-9:30P 9:30-10p	INN USA TONIGHT CNN HEADLINE NEWS	80.
		9.30-10p	ONN DEWNTING MEMS	80.

OCTOBER SPECIALS

DATE	DAY	TIME	PROGRAM	COST
		GENE	RAL	
10/9	SUN	7-9P	10TH ANNUAL RYTHUM & BLUES AWARDS	125.
		SPOR	TS	
10/2	SUN	3-3:30P	INT'L OUTBOARD GRND PRIX	70.
10/8	SAT	5:30-6P	WAR OF THE STARS	75.
10/9	SUN	5:30-6P	CELEBRITY AUTO CHALLENGE	
10/16	SUN	3-3:30P	AUTO RACING: ALL STAR	70.
10/16	SUN	4-4:30P	CELEBRITY AUTO CHALLENGE	
10/16	SUN	5:30-6P	VISIONS OF SPEED	70.
10/21	FRI	7-8P	BOXING: GILBERTO ROMAN vs	
			SUGAR BABY ROJAS (LIVE)	100.
10/22	SAT	1-2P	OFFSHORE POWER BOATS	60.
10/22	SAT	2-2:30P	INT'L OUTBOARD GRND PRIX	
101-			WEST PALM BEACH	60.
10/29	SAT	10-11A	NASCAR: "COMMONWEALTH 200	" 60.
		NOVEMBER	SPECIALS	
		GENE	RAL	
11/00				
11/26 11/27	SAT SUN	8-9A 11:30A-12N	ALL AMERICAN COWBOY IMAGINE THAT	90. 50.
		SPOR	TS	
11/5	SAT	3-3:30P	WAR OF THE STARS	65.
11/5	SAT	7:30-8P	CELEBRITY CHALLENGE	80.
11/6	SUN	12:30-1P	QUEST FOR SPEED	60.
11/11	FRI	7-8P	BOXING (LIVE)	100.
11/12	SAT		NASCAR: "OAKWOOD HOMES 500"	75.

www.americanradiohistorv.com

DECEMBER SPECIALS

GENERAL

DATE	DAY	TIME	PROGRAM	COST
12/3		10-10:30A	CANDY CLAUS	40.
12/3	SAT	10:30-11A	THE BEAR WHO SLEPT THROUGH CHRISTMAS	40.
12/3	SAT	11A-1P	WIZARD OF OZ (ANIMATED)	40.
12/1	7 SAT	5-6P	FRANKIE AVALON PRESENTS	75.
		SPOR	TS	
10/4	CIM	4 4 200	CELEBRING CUALLENGE	7.0
12/4	Y Control of the Cont	4-4:30P	CELEBRITY CHALLENGE	70.
12/1		12N-1P	NASCAR: "ALL PRO 300"	60.
1-1:	30P SAT	1-1:30P	ALL STAR WEEKEND	60.

ı	
	Z
l	0
	0
١	\mathbf{z}
l	H
١	F
l	Н
ı	_

DAYS OF OUR LIVES—Serial; 60 min.

C) (1) ALL MY CHILDREN—Serial; 80 min.

C) DICK VAN DYKE—Comedy (1) (1) DICK VAN DYKE—Comedy (1) So min.

C) MAGAZINE

C) MAGAZINE

C) MAGAZINE

C) PERRY MASON—Drama (1); 80 min.

C) The Deady Trap. (French: 1971) Suspense

The Deady Trap. (French: 1971) Suspense N001

tale with Faye Dunaway and Frank Langella as a couple troubled by marital problems and

A-74/TV GUIDE

Barbara Parkins, Maurice Ronet. (AEE) MOVIE—Drama (BE): 90 mln. ★★ **Dinner at the Ritz.* (British; 1937) A French banker's daughter (Annabella) tracks the swindlers who murdered her father. Paul Lu-kas, David Niven. Brogard: Francis L. Sullivan. Jimmy: Romney Brent. Racine: Stewart nounded by agents for a sinister organization.

Rome, Lady Railton: Nora Swinburne. Slow. (TB) DOBIE GILLIS—Comedy (BD) (CB) NEWS—WengaShow; 60 min. (TS) HANDS—Documentry (ES) TRUCK AND TRACTOR PULLING; Competition taped in June at Phoenix.

	PHE TIME	A COLUMN TO SERVICE STATE OF THE PARTY OF TH					Ē
	8:00	9:30	9046	9:30	10:00	10:30	
6	A. A Stoning	Futhorn County		2	News	Campaign	P
6	MEI Southell (Court)		Cardinal Report	WKRP	News	Nightine.	ķ
20	Cimon & Gimon	-	Bob Newhart	News	H.S.Y.M	Benson	
0	Smithsonian		Campaign: The Choice	olce		World of Ideas (10:40)	麼
8	Manda Indiana				News	Hunter	8
26	Movie: Independ				News	Enher, Tonight	Ť.
3	MOVIE MUNICIPALITY		Enter Tonight	Cosby Show	News	Nightline	
3	MPL POOLOGII (Cont.)	Selbom County			News	Campaign	ď,
3	MOVIE: A SIGNING BI FOIR COUNTY	Fullon County			News	Сатрыял	9
3	MOVIE: A SIGNING III COMMISSION C	Laure III			Stor Trek		혛
9	MOVIE LOGS SON						
38	Soul Train	1048	INN News	Headline News	GLOW Women's Wrestling	Vrestiling	N.
8	2		Extreño referro de Diana Salazar	Diana Salazar	Noticiero	Super esteior	į.
3	TIME AND	-		Sonford and Son	Improv Tonits	Wander Woman	
3	Movie (Cont.)		CARLE TV CHANNES	ANNERS			É
(I Irrie: An Amazon Adventure	Adventure	Our Century		ú
	At the improv		- N. P.		Borry Switzer		ı
3	College Poorball (Coll.)	ont.)					
6	Reminaton Steele		Paper Chase		Straight Talk		
		Soorts	News		Inside Polifics '88	News	*
			Hature of Things	Nature of Things	World Monitor	Small Planet	
	Surfer Magazine	SportsCenter	NR.'s Greatest Moments	NFL Theatre		NFL's Greatest Moments	₽ 8
	Conney & Locey		Movie: Right of Way	Way			
1	Mister Ed	Patry Duke	My Three Sons	Donna Reed	Saturday Night	SCTV	
	Movie: Cooon's Bluff (8:05)	Bluff (8:05)			Nat'l Geo. Explorer (10:05)	ar (10:05)	
	Vou Con Ba o Stor	American Mod.	Noshville Now			Movie	2
	Winder She Write		Movie: Hammet				Ġ
	Toles Dortside	Hill Street Blues		Movie: The Black Knight	k Knight		
			PAY-TV CHANNELS	ANNELS			
	Swites Formily.		Movie: Topper Returns	Setums		Animats in Action	
	Movie: Peggy Sue Got Married	e Got Married			More of Not Necessarily the News	issarily the News	
6	Movie: Date with an Andel	an Andel			Movie: Crystal Heart	Heart	
	Movie: Top Gun				Gallagher		
	Movie: Splash				Movie: Dragnet		8

•

٠.

See listings for defalls.

(TE) WOTHER'S DAY—Joan Lunden Cuest: singer Earl Carroll of the Cadillacs.

(XIX) PINWHEEL—Children: 60 min.

(XIX) MOVIE (CC)—Drama; 1 hr., 50 min. ★★

Top Gun.

(TEC) MOVIE—Comedy; 1 hr., 50 min. ★★

'Bachelor Party. HBO MOVIE (CC)—Comedy-Droma; i hr., 45 min. ★★★

TRE VIDEOCOUNTRY

(ISA) LET'S MAKE A DEAL—Game

(ISA) LEAVE IT TO BEAVER—Comedy (ID)

12:05 IES) TOM AND JERRY—Carroon

12:30 S ANDY GRIFFITH—Comedy (ID)

GUIDE/A-75

Phoenix Edition

138

KASA (1540) Gospel. 6 a.m. Mel McMurn; 10:30 a.m. Cathy Stell; 12:30 p.m. to indown Dave Meck.
KNIX (1580) Country. 5:30 a.m. W. Steven Fartin; 9 a.m. Bill Kramer; noon R.J. Curtis; p.m. Brian Kelly; 7 p.m. George King; idnight John Michaels.

M RADIO

KFLR (20.3) Christian. 6 a.m. Alan Cook; 0 a.m. Fred Morse; 11:30 a.m. George anner; 2 p.m. Carl Jackson; 6:30 p.m. Jim viderion; midnight Joyce East.

KJZZ (91.5) Jazz/National Public Radio. a.m. NPR's Morning Edition; 9 a.m. New ge and light jazz with Nancy Weaver; 11 f.m. jazz with Bill Shedd; 3 p.m. Fresh Air Jan; jazz with Bill Shedd; 3 p.m. Fresh Air Jin; 2 Considered; 6 p.m. Monitoradio; 4:30 gm. NPR's All Things Considered; 6 p.m. 33S Business Update; 6:30 p.m. jazz with Surrey Jones; 11 p.m. jazz with John Nelson. Surrey Jones; 11 p.m. jazz with John Nelson. Ed Kert Yoss; 10 a.m. Jim Morales; 2 p.m. Jim Morgan; 6 p.m. Mark Roman; 10 p.m. James Rivas. CKDKB (93.3) Album-oriented rock, 5:30

Em. Cindy Wine and Shelly Dunn; 9 a.m. Grry Trujillo, noon Dennis McBroom; 4 p.m. Javid Lee, 8 p.m. Carol Springer; midnight addie Webb.

KOOL (94.5) Oldies. 5:30 a.m. B.J. funter; 9 a.m. Angela Allen; 2 p.m. Tom eake; 7 p.m. Kaaren Hall; midnight Bob

KNEO (96.9) Easy listening, 6 a.m. R.T. simpson; 10 a.m. Ken Chaffin; 2 p.m. Nancy therwood; 7 p.m. Keith Bell; midnight R.T. The National Control of the Day o

simpson.

NUPD (97.9) Album-oriented rock. 6 a.m. Dave Pratt; 10 a.m. Curtis Johnson; 3 p.m. J. David Holmes; 7 p.m. Mary McCann; midnight Rob Trgg.

KKLT (98.7) Contemporary. 5:30 a.m. Zraig Henderson; 9 a.m. Jack McKay; 1 p.m. Roger Thomas; 5 p.m. Meledy Brooks; 9 p.m.

Kay Vargas; I a.m. Tim McDonnell.

KESZ (99.9) Contemporary. 5:30 a.m.
Marty Manning and Beth McDonald; 10 a.m.
Geoff Erb; 3 p.m. Dave Cooper; 7 p.m. Alan
Kipley midnight Bill Anthony. 5 a.m. Larry
KGRX (100.3) New Age. 5 a.m. Larry
Hayes; 10 a.m. Jackie Selby; noon Steve
Trella; 4 p.m. Jeff Parets; 7 p.m. Wendy

KSLX (100.7) Classic rock. 5:30 a.m. David K. Jones and Bob Boze Bell; 10 a.m. tony Evans; 2 p.m. John Giese; 6 p.m. Andy Olson, 10 p.m. Rob Flamk. Naylor, midnight Brian Simpson.

Prime	ne time	9									
		UB.	7.00	7.30	8:00 - 8:30	00:6	9:30	10:00	10:30	11:00 - 11:30	11:30
			NFL Football: De champion Bronco	s (4-4) into the He	NFI Football: Denver Broncos at Indianapolis Colts. Quarterback John Elway leads the defending AFC champion Broncos (4.4) into the Hooser Dome to take on the Colts (3.5). Running back Eric Dickerson Lock Indianapolis to the AFC fast title last season. (Live) (CC)	olts (3-5). Running be	he defending AFC ick Eric Dickerson	News	Nightline (CC)	Magnum, P.L	
0	Newhart: A witch may haunt	Newhart: A Cosby: Vanessa witch may haunt has Halloween	M*A*S*H: The staff relates	Barney Miller: (Part 2 of 2)	Simon & Simon: The Simons realize they've interfered in an FBI	s Bob Newhart:	News:	M*A*S*H: Klinger talks to a spirit.	Benson: Boarding school for Katie?	Hill Street Blues: Furilo discovers his father's shooting death was suicide.	er's shooting
8	MacNeil/Lehrer Detailed coverage	the inn. I party. MacNeil/Lehrer NewsHour. Detailed coverage of the day's top	Horizon: Former Sen. A.	Fawity Towers: Basil is	Survival: It's a Frog's Life. The frog's permeable skin and low		Campaign: Promises! Promises!. Citizens tell how the U.S. political system failed them. (CC)	Are You Being Served?	Bill Moyers' World of Ideas	Louisiana Cookin'	Comedy Tonight: Doug Ferrari.
8	Stones.	Wheel of Fortune	Newhart: Michael offends	Coming of Age (Part 2) (CC)	Dadah Is Death. With Kevin and Geoff in prison, Barbara gets financial support for her cause from an Australian TV network in the story (Part 2) fCC)	se from an Australian (CC)	Barbara gets TV network in	News	Entertainment Tonight: Ben Vereen. (S)	0.00 191	of neo-Nazis traid captures f. (R)
2	News	USA Today: Safety of liquid	ALF: Lynn stops speaking to ALF.	Avorite Son: Re the vice president hen calls a news	Favorite Son: Ross and Sally question an exiled Contra spokesman, the vice president confronts Terry about rumors of his replacement, then calls a news conference. (Part 2) (CC) (S)	ed Contra spokesma rs of his replacemen)	n, Political		The Tonight Sh Jay Leno. (S)	The Tonight Show: Guest host: Jay Leno. (S)	Connection
9		Cheers: Cliff meets a masked	Stephen King's Horror III: Wome	s World of nen of Horror.	Movie: Terror in the Aisles (*84) ★ Donald Pleasence and Nancy Allen narrate a compilation of film clips from "The Shining," "Dressed to Kill," "The Exorcist" and other shockers.	'84) ★ Donald Pleas if film clips from "The other shockers.	ence and Nancy Shining," "Dressed		The Enterprise hildren living ate planet.	. Alex dates i's mother.	All in the Family: (Part 1 of 2)
8	TBN Today	LaVerne Tripp			Praise the Lord	Praise the Lord	ord				Dino
	Crook & Chase: Willie	CNN News		at the Apollo: Suests: Siedah	Soul Train: Deniece Williams; Midnight Star; Kiara.	s; USA Tonight	CNN News	G.LO.W.		Loans	Value Network
689 (52)	Noticiero:	Noticiero Univision:	Mi Nombre Es Coraje:	oraje:	Primavera:	Extrano Ret Salazar:	Extrano Retorno de Diana Salazar:	Noticlero Univision: Ramos, Salinas.	Super Estelar	/idas	
69	5:00 Movie: Old David Niven, Ter Niven clamps do	5:00 Movie: Old Dracula ('74) * David Niven, Teresa Graves. Niven clambs down.	Movie: The Wi Caine. A light a and Caine his r	by Conspiracy (75 dventure set in Africe eluctant companion	A * * Sidney Poitier, h .a, with Poitier a runawa	ee CNN News	Carson Comedy Classics	Improv Tonite: Host: Julia Duffy.	To Be Announced	Paid Programming	Movie: Secret Ceremony ('68) ★ E. Taylor.
					STATECH	CHANNELS					
8	News	M.A.S.H	ALF (CC) (S)	Favorite Son (CC) (S)	(S) (S)		Political	News	The Tonight Show (S)	OW (S)	Late Night (5)
9	News	Cosby	ALF (CC) (S)	Favorite Son (CC) (S)	C)(S)	Campalon (CC)	Political	Contrary Warriors	life tonignt show (3)	Streamside	Motor Week
ၜ	Business Rpt	Arizona III.		r Newshour	Indianapolic Colle (Live) (CC)	100	7	News	M.A.S.H	Nightline (CC)	Barney Miller
9	Wheel	Jeopardy!	Nachille PI	enver profices at	Denver broncos at muranispons Cons Lave, (CO) Movie: High Sierra (Colorized) ('41) Humphrey Bogart, Ida Lupino.	ed) ('41) Humphrey E	logart, Ida Lupino.	Night Court	Simon & Simon		Police Story
	Night court	Win Lose	.10	Coming/Age	Dadah Is Death (CC)			News	Cheers	USA Today	Current Affair
3	110#11011	-	J		CAI	ABLE					
NSIC	Movie: A Disney	Movie: A Disney Halloween ('83) ★★ Spooky	** Spooky	Dr. Seuss's Halloween	Mr. Boogedy: The Davises move Movie: The Ghost and Mrs. Muir (47) 太太太太 Gene Tierney, Rex Info a haunled house.	move Movie: The C	thost and Mrs. Muir (747) * * * Gen the seashore.	ie Tierney, Rex	Ozzie & Harriet	Movie: Topper Returns (Color)
HBO	Movie: Transylv	Movie: Transylvania 6-5000 ('85) ★ Ed Begley Ji	i) ★ Ed Begley Jr.,		Movie: Innerspace ('87) ★★ Dennis Quaid, Martin Short. A grocery clerk gets jabbed with a hypodermic. (CC) (\$)	★ Dennis Quaid, Mar. odermic. (CC) (S)	in Short. A grocery	Rodney Dangerfield: Nothin' Goes Right. (CC) (S)	rfield: Nothin') (S)	Movie: The Big Town ('87) ★★ Matt Dillon. (CC)	own('87) ★★
MAX	Movie: Mysterk	Movie: Mysterious Island ('61)	Michael Craig	aig, Joan		Adrian Pasdar,	Movie: The Lost		Jason Patric, Core other. (CC) (S)	y Haim. Vampire	Movie: The Hidden
MOHO		Greenwood, Good special Feller S. (CC) Movie: Seven Brides for Seven Brothers (154) ★	rothers ('54) **	A * Howard Keel,		36) ★ Eddie Murphy,	Charles Dance. (CC)		Movie: Bullies ('86) ★ Jonathan Crombie, Jaurban teen-ager rescues his stepfather. (CC)	Movie: Bullies ('86) ★ Jonathan Crombie, Janet Laine Green. An urban teen-ager rescues his stepfather. (CC)	ie-Green. An
TML		ncess Bride ('87)	Movie: The Princess Bride ('87) ★★★ Cary Elwes, R	Robin Wright. A	Movie: Beverly Hills Cop II ('87) ★★ Eddie Murphy, Judge Reinhold. Hin Defrait defective Axel Folev returns (S)	"87) ** Eddie Murp olev returns (S)	hy, Judge Reinhold.	Movie: Man, Wo	man and Child ('8	Movie: Man, Woman and Child ('83) ★ Martin Sheen, Lamebrained weeper about a bearded college prof. (S)	, Blythe Danner.
0 4	stableboy turne	d pirate rescues n	Shortstories		The Improv	The Mekong		Our Century		Shortstories	
AGE	1	On Vacation	Ed Randall	Golf Show	On Pit Road College F	College Football: USC at Oregon State	gon State				Sports Writers
CNN		je	Evening News		Moneyline Sports Tonigh		A. MEI Thougham	Politics	NewsNight NEI Momente	Snortel ook	Sports Latent.
ESPN		Gymnastics: Konica Rhythmic Invitational (Tape	The 700 Club	Cheerleading	Remington Steele		Paper Chase: First Year Jerry Falwell	Jerry Falwell	Straight Talk	The 700 Club	
I FAM	_	ותנותפוונפס	I III I				11 11011	6	-		

Compiled by *Phoenix Gazette's* Greg Beihl

Standings

National Foo			jue			
East	W	L	Ţ	Pct.	PF	PA
N.Y. Giants	5	3	Ö	.625	177	168
Washington	5	3	Ö	.625	199	171
PHOENIX	4	4	Ŏ	.500	198	186
Philadelphia	4	4	0	.500	179	160
Dallas	2	• 6	0 -	.250	138	166
Central						
Chicago	7	1	0	.875	157	83
Minnesata		3	0	.625	184	138
Detrait	5 2 2	6	0	.250	102	153
Green Bay		6	0	.250	160	159
Tampa Bay	2	6	0	.250	151	216
West						
New Orleans	7	٠ ١	0	.875	180	137
LA Rams	6	2	Ŏ	.750	230	140
San Francisco	5	3	Ŏ	.625	175	151
Atlanta	ĩ	. 7	ŏ	.125	142	220
AMERICAN CONI	FERENC	F				
East		- .				
Buffalo	7	1	0	.875	171	139
N.Y. Jets	4	. 3	ĩ	.563	182	164
Miami	4	4	. 0	.500	159	168
Indianapolis	3 3	5	Ö	.375	150	156
. New England	3	5	0	375	125	192
Central						
Cincinnati	. 7	1 4	0	.875	236	155
Cleveland	5	3	Ö	.625	130	116
Houston	5 5	٠ 3	0	.625	174	196
Pittsburgh	2	6	0	.250	169	213
West			•	•		
Denver	4	4	0	.500	167	140
Seattle	× 4	4	0	.500	141	160
LA Raiders	3 .	5	0	.375	174	206
San Diego	2	6.	0	.250	102	169
Kansas City	£ 1	16-	1	.188	102	132
Line provided by Harra	nh's Reno	Race & S	ports B	ook H	ome team	InCAPS

Sunday
DALLAS 3 over Phoenix
Chicago 5 over NEW ENGLAND
BUFFALO 70 over Green Bay
Miami 3½ over TAMPA BAY
N.Y. JETS 5 over Pitisburgh
SAN FRANCISCO 4 over Minnesota
Washington 1 over HOUSTON. (n)

PHILADELPHIA 11 over Atlanta CLEVELAND3 over Cincinnati NEW ORLEANS 2 over LA Rams N.Y. Glants 7 over DETROIT SEATTLE 8 over San Diego LA RAIDERS 61/2 over Kansas City

Monday |NDIANAPOLIS 1½ over Denver, (n)

Pacific-10 Conference

	Cor	ifer	enc	9		All	aam	es		
•	W	L	Ţ	PF	PA.	w`	Ĺ	T	PF	PA
UCLA	4	Ó	0	124	62	7	0	0	280	99
Southern Cal	4	0	0	132	76	6	0	0	189	90
Oregon	3	1	0	81	87	6,	1	0	216	107
ARIZONA	2	2	0	87	103	4	3	0	187	150
Oregon St.	1	2	1	71	98	3	3	1	154	163
Stanford	1	2	1	67	54	3	3	1	156	118
ARIZONA ST.	1	2	0	34	62	4	3	0	123	155
Washington	1	3	0	68	69	.4	3	0	154	123
Wash. St.	1	3	0	128	132	4	3	0	265	172
California	0	3	0	4 50	99	. 4	3	0	184	155
Line provided by H	arrah':	s Ren	10 R a	ce & Sp	orts Bo	ok	н	ome	leam in	CAPS
Saturday										

Saturday
OREGON 11 over Arizona State
Southern Call 15 over OREGON STATE
UCL A 19 over Washin 20 on State

National Hockey League

Arizona 10 over California WASHINGŢON 7 over Stanford

What's up

On the air

Today

PGA Walt Disney World Classic, 11 a.m. (ESPN). PGA Senior General Tire Classic, 1 p.m. (ESPN). NHL

Kings at Jets, 6:30 p.m. (ASPN).

Horse racing

Turf Paradise reports, 2:30 p.m., 4:05 p.m., 6:05 p.m. (re-creation of last race) (KLFF 1360); afternoon reports (beginning at 2 p.m.) and wrap-up, 6:30 p.m. (KTAR 620); complete wrap-up, 5:45 p.m. (KCKY 1150).

Breeder's Crown, 8 p.m. (ESPN).

Saturday

College football

Preview, 8:30 a.m. (CNN). GameDay, 8:30 a.m. (ESPN). Pac-10 Preview, 11:30 a.m. 3.

Arizona State at Oregon, 4 p.m. (tape delayed, 3). Preview, 11:30 a.m. (KTAR 620); noon 3. Larry Marmie Show, 10:30 p.m. 3. California at Arizona, 6 p.m. (KCKY 1150); 6:30 p.m. (KRDS 1190 and 22).

Notre Dame at Navy, 9 a.m. (© and WGN); 2:55 p.m. (tape delayed, KCKY 1150). Central Michigan at Western Michigan, 9:30 a.m. (ASPN). Mississippi at Louisiana State, 9:30 a.m. (TBS). Missouri at Nebraska, 10:30 a.m. (KCKY 1150). New Mexico at Brigham Young, 11 a.m. @ ". Penn State at West Virginia, 11:30 a.m. 🔟

Auburn at Florida, 1:30 p.m. (ESPN). Washington State at UCLA, 12:30 p.m. Maryland at North Carolina, 2:30 p.m. D. Southern Cal at Oregon State, 3:30 p.m. (tape delayed, ASPN). South Carolina at North Carolina State, 5 p.m. (ESPN). Iowa at Indiana, 10 p.m. (tape delayed, Ex) Long Beach State at Hawaii, 10 p.m. (ASPN).

NBA

Exhibition: Suns vs. Knicks, 6 p.m. (KTAR 620).

Hockey

Western Michigan at Bowling Green, 7 p.m. (tape delayed, ASPN). Tennis

Paris Open Indoor Championships, 6 a.m. (ESPN).

Bowling

PBA Kodak Invitational, 11 a.m. (tape delayed, 12).

PGA Senior General Tire Classic, 11 a.m. (ESPN). PGA Walt Disney World Classic, 1 p.m. 12.

Boxing

Lightweights: Julio Cesar Chavez vs. Jose Luis Ramirez, 7 p.m. (HBO).

Horse racing

Turf Paradise reports, 2:30 p.m., 4:05 p.m., 6:05 p.m. (re-creation of last race) (KLFF 1360); afternoon reports (beginning at 2 p.m.) and wrap-up, 6:30 p.m. (KTAR 620); complete wrap-up, 5:45 p.m. (KCKY 1150).

Breeders' Cup Steeplechase, 12:30 p.m. 12.

Broadcast listings are supplied by stations. The Gazette cannot be responsible far changes.

Places to go

Today

College baseball

Brigham Young at Arizona State, Packard Stadium, 7

Volleyball

Oregon at Arizona State, University Activity Center, 7:30 p.m.

Soccer

Southern Cal at Grand Canyon, Metro Tech, 7:30 p.m. Arena polo

Milwaukee at Scottsdale, Horseworld, 8 p.m.

Auto racing

IMCA modifieds and street stock championships, Manzanita Speedway, 7:30 p.m.

Horse racing

Turf Paradise, 1 p.m. Greyhound racing

neric Apache Greyhound Park, 2 p.m.

NBA

Celtics 128, Bucks 84

In Portland, Maine — 8,076
MIL WAUKEE [84]
Breuer 3-92-58, Pressey 3-93-6
10, Humphries 2-62-26, Pierce 4
6-12 0-0 12, Grayer 0-2 3-4 3, Ho
Mokeski 0-12-2 7, Roberts 4-10 70-0 0, Konoawoln 0-2 2-2 7, Brak
Totals 28-77

MCHale 6-11 6-12 18, Bird 11-12 2 3-4 13, Ainge 1-42-24, Shaw 3-7 0-0 1, Grandison 5-9 3-4 13, Lewis 4-4 7-1-39, Paddio 3-60-06, Paxson 6 2-32-46, Whatley 1-41-23, Totals 5

Fouled out — Graver, Rebounds (Sikma 6), Boston 68 (McHate 9), waukee 21 (Pressey 7), Boston 37 fouls — Milwaukee 33, Boston 30 Pierce, Milwaukee coach Harris.

Pierce. Milwaukee coach Harris.

Bulls 17, Pacers 11
In Cincinnati — 11.291
INDIANA (111)
Williams 7-14 0-0 14, Person 143-6 0-0 6. Fleming 0-2 0-0 0. Mil
Anderson 1-2 0-0 2, Tisdale 11-22
2-28, Frederick 0-0 0-0 0, Long 1-2
2-5 0-0 4. Morton 0-0 0-0 0, Drelling
0-20-00. Totals 46-93 19-21 111.
CHICAGO (117)
Sellers 3-10 1-27, Grant 6-83-715
7-13 23, Vincent 7-12 4-5 18, Jorda
Wood 1-3 2-2 4, Corzine 4-7 1-4 9, Halev 0-1 0-0 0, Nealy 0-1 1-2 1, P
Totals 45-85 27-45 117.

Totals 45-85 27-45 117.

Indiana

Fouled out — Smits. Rebound (Smits 8), Chicago 45 (Cartwright Indiana 24 (Skiles 8), Chicago 17 (Vious — Indiana 37, Chicago 24.

Spurs 115, Kings 96

Spurs 115, Kings 96
In Corpus Christi, Texas → 3,085
SACRAMENTO (96)
McCray 6-11 4-5 17, Thompson 3
-8 0-0 6, K.Smith 7-14 0-0 14, D.Sr
Pinckney 4-11 2-2 10, Wiltman 4-9
0-10-00, Berry 3-5 2-28, Gillery 0-13-1-23, Del Negro 2-20-0 4. Totals
SAN ANTONIO (115)
Greenwoood 2-4 4-4 8, W. Ander
Gudmundsson 1-3 1-2 3, Roberts
Dawkins 11-17 3-3 25, Comegys 8
derson 4-5 3-6 11, King 1-40-02. M
Jones 2-2 1-2 5, Zebenbergen 2-6 0
0-04. Totals 49-82 17-26 115.

Sacramento San Antonio

Three-point goals — McCray None. Rebounds — Sacramento : San Antonio 36 (Comegys 7, G. And — Sacramento 14 (K. Smith. D. Smit Negro 2), San Antonio 28 (Roberts Total fouls — Sacramento 21, San A

76ers 123, Rockets 1

/ Oers 1 23, Rockets 1 In Nashville, Tenn. — 5,347 HOUSTON (118) Johnson 3-4 2-2 8, Thorpe 4-9 8 8-15 1-1 17, Floyd 6-9 5-6 17, Woo Carroll 3-10 2-28, Chievous 3-8 1-2 8, Short 3-9 0-0 6, Grandholm 3-7 1 1-5 2-2 4, Leavell 3-6 0-0 6, Hayes 43-9631-38 118.

43-9631-38118. PHIL ADELPHIA (123) Robinson 7-15 2-2 16, Barkley Gminski 3-10 10-11 16, G.Hende Hawkins 8-12 2-2 18, Brooks 6-9 0 3-7 0-0 6, Thornion 4-5 0-0 8, Wi Coleman 6-100-1 12, Totats 47-94 29 Houston Philadelphia

Three-point goals — Woodson None. Rebounds — Houston 57 (TI delphila 43 (Barkley 1), Coleman Houston 20 (Floyd 8), Philiadelphil. Brooks 7). Total fouls — Houston 24. Technicals — Leavell.

24. Technicals — Leavell.

Jazz 107, Lakers 97
In Provo, Ulah — 17,756
LALAKERS (97)
Worfhy 5-16 5-6 15, Green 4-7 3-6-9 8. Scott 10-24 0-1 20. Johnson
Woolridge 2-4 0-0 4. Thompson 2-0-22-22. Rivers 2-6-27. Totals 31UTAH (107)
Malone 10-17 10-12 30. Bailey 10-6 3-4 9. Stockton 7-13 6-7 21, Gri
Les 1-1 0-0 2, lavaron1 0-2 2-2 2, K
Leckner 2-6 0-24, Roth 0-00-0. Sir
Totals 38-80 28-35 107.
Las Angeles

Los Angeles Utah

Three-point goals — Griffith 2, R
Fouled out — None. Rebounds —
(Green 12), Utah 42 (Eaton 10),
Angeles 21 (Johnson 10), Utah 23 (5
fouls — Los Angeles 27, Utah 26. T Angeles illegal defense, Malone

Nuggets 137, Hawks

In Denver - 7,891 ATLANTA (119)

KUSK-TV Classic Movie Library (484 Titles)

Abilene Town Abraham Lincoln Admiral Was a Lady, The Adventure Island Adventures of Gallant Bess Aerial Gunner, The After Mein Kampf Against the Wind Alexander Nevsky Amazing Adventure American Empire Angel and the Bad Man Angel On My Shoulder Angel on Wheels Angels Wash Their Faces, The Apeman, The Appointment With Crime Arrowsmith Arson Squad As You Like It
At War With the Army Back Door To Heaven Ballad of a Soldier Band of Outsiders Bandido Beachcomber, The Beat the Devil Becky Sharp Behave Yourself Beneath the Brooklyn Bridge Beneath the Twelve Mile Reef Berkleys of Broadway Berlin Express Beware of Pity Beyond Tomorrow Big Cat, The Big Chance, The Big Fix, The Big Lift, The Big Trees, The Big Wheel, The Bigamist, The Billy the Kid Returns Bird of Paradise Bittersweet Black Book, The Black Lash, The Black Tide Blackout Blithe Spirit Blonde Blackmailer Blood On the Sun Blue Angel, The Bluebeard Bondage of Fear Born To Kill Born To Be Wild Bowery Blitzkrieg Boy of the Streets Bride of the Gorilla **Brief Encounter** Broth of a Boy Brothers-in-Law Browning Version, The Call it Murder Call of the Forest Calling Paul Temple Captain Fury Captain Kidd Captive Heart, The Capture, The Carnival Story Castles in the Air Catherine the Great Cause for Alarm Chamber of Horrors Chase, The Cheers for Ms. Bishop

Cheers of the Crowd Christopher Columbus Circus of Fear Clancey Boys, The Clouded Yellow Clouds Over Europe Colonel Effingham's Raid Counterblast Country Gentlemen Cowboy and the Senorita Cowboy Commandos Crimson Romance Cyreno de Bergerac Dancing in the Dark Dancing Pirate Danger Street Daniel Boone Danny Boy Dark Journey Dark Waters David & Lisa Dead of Night Decameron Nights Delightfully Dangerous Dementia 13 Demi-Paradise, The Detour Devil's Party, The Diabolique Dick Tracy Meets Cueball Dick Tracy Detective Dick Tracy Meets Gruesome Dick Tracy's Dilemma Dillinger Divided Heart, The Divorce of Lady X DOA Doctor in the House Doctor in Distress Doctor in Love Doll Doll Face Doomed to Die Dr. Kildere's Strange Case Dr. Svn Dressed To Kill: Sherlock Holmes Drums in the Deep South DuBarry Dummy Trouble Elizabeth of Ladymeade Elusive Pimpernel, The Emporer Jones, The Eternally Yours Exile Express Fabulous Dorsey's, The Facts of Love Fallen Idol, The Fame is the Spur Fantastic Planet Far Frontier, The Farewell to Arms Fast and the Furious, The Father Steps Out Father's Little Dividend Fighter, The Fireman's Ball, The First Legion Flying Deuces, The Follow Your Heart Frankenstein's Daughter Freckles Come Home Frieda Front Page Frontier Scout General, The

Geordie

Ghost

Gervaise (Foreign)

Girl From Flanders Girl Next Door, The Glorifying the American Girl Go Chase Yours Go Chase Yourself Black Go For Broke Gold Rush, The Government Girl Grand Illusion Great Dan Patch, The Great Guy Green Glove, The Green Man. The Guest in the House Gulliver's Travels Gung Ho! Hairy Ape, The Harvest Melody He Walked By Night Heartaches Heartbeat Hell Town Hell's House Hidden Room, The High Voltage Hiroshima Mon Amore His Girl Friday Hollow Triumph Hoosier Schoolboy Horror Hotel Horse Soldiers, The I Cover the Waterfront Identity Unknown If I Were Rich Immortal Battalion Impact Importance of Being Earnest, The Indiscreet Indiscretion of an American Wife Inspector Calls, An Inspector General Irene Isadora It's a Wonderful Life It's Love Again Jack and the Beanstalk Jack London Jackie Robinson Story Jivin in Be-Bop Joe Louis Story, The Journey Together Judge Priest Kansas City Confidential Killer Bats Killer Dill Killer Dill King of the Turf King Solomon's Mines Kipps Knife in the Water Knight Without Armor La Bete Humaine Lady Chatterley's Lover Lady of Burlesque Lady Says No, The Lady Vanishes, The Last Crooked Mile, The Last Time I Saw Paris, The Last Year at Marienbod Laughter in Paradise Les Grandes Maneuveres Letter of Introduction Lights of Old Santa Fe Lil Abner Lion Has Wings, The

Little Princess, The Little Shop of Horrors Little Tough Guys Locket, The Long Dark Hall, The Long John Silver Lorna Doone Los Olvidados (foreign) Lost in the Stratosphere Loud Speaker, The Love Laughs at Andy Hardy Lucky Texan Lydia Lying Lips М Mad Monster, The Made for Each Other Magician, The Make a Wish Man About Town Man in the White Suit Man of the Frontier Man on the Run Man on the Eiffel Tower Man Who Knew Too Much Man With the Golden Arm Manhattan Merry-Go-Round Margin For Error Married Woman, The Masculine/Feminine Meet John Doe Meet the Mayor Melody for Three Messalina Against the Son of Metropolis Mickey Milky Way, The Million Dollar Kid Million Dollar Baby Mine Own Executioner Miss U From Moscow Mohawk Money Means Nothing Monsoon Monster Maker Moon and Sixpence, The Moonlight Masquerade Movie Struck Mr. Ace Mr. Arkadin Mr. Moto's Last Warning Mr. Robinson Crusoe Mr. Wise Guy Mule Train Mutiny My Dear Secretary My Favorite Brunette My Man Godfrey My Pal Trigger My Seven Little Sins Mystery of the Hooded Horseman Napoleon Nearly 18 Nicholas Nickelby Night Has Eyes, The Night Is My Future Night of Living Dead No No Nanette Nocturne Northwest Passage Number 17 Of Human Bondage Old Corral, The Oliver Twist On Approval On the Old Spanish Trail One Heavenly Night One of Our Aircraft is Missing

Little Lord Fauntleroy

Little Men

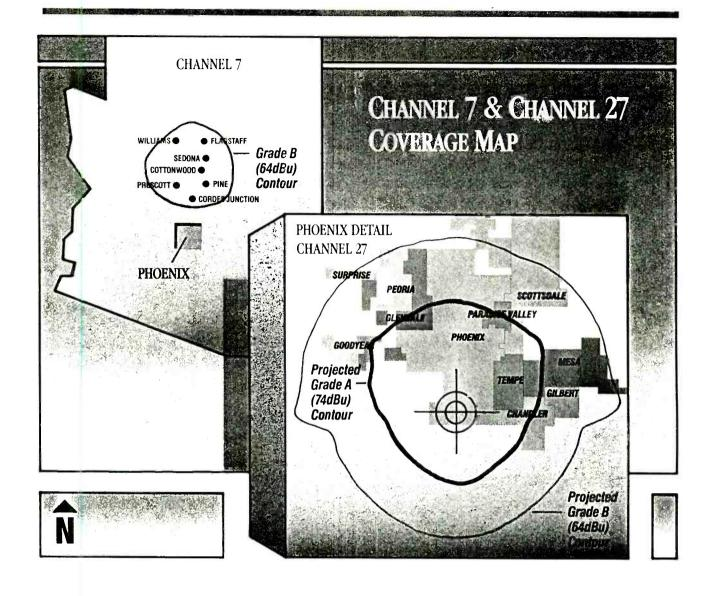
KUSK-TV Classic Movie Library (484 Titles)

One Rainy Afternoon Orpheus (foreign) Out of the Blue Outlaw, The Outpost in Morocco Overcoat, The Painted Desert, The Paisan Paradine Case, The Paris Holiday Parole, Inc. Passionate Friends, The Passport to Pimlico Pawnee Penny Serenade Perils of Pauline Persona Pier 23 Place of One's Own, A Port of New York Pot O' Gold Private Buckaroo Private Life of Henry VIII Promoter, The Prowler, The Purple Plain, The Queen of the Yukon Quicksand Racing Blood Rage at Dawn Rage of Paris, The Reaching for the Moon Red House, The Red Salute Rembrandt Rififi Ring, The River, The Rogues Gallery Romance in Manhattan Room Service Rotten to the Core Royal Scandal Royal Wedding Rules of the Game Run for Your Money, A Sailing Along Sanjuro Santa Fe Trail Sapphire Scared to Death Scarlet Pimpernel Scarlet Street Scott of the Antarctic Sealed Cargo Secret Agent Senator Was Indiscreet, The Seven Samurai, The Seventh Seal Shame She Couldn't Say No She Demons She Didn't Say No Sheep Has Five Legs Sheriff of Fractured Jaw, The Sherlock Holmes and the Secret Shine on Harvest Moon Shock Shoot the Piano Player Shooting, The Shriek in the Night Sin of Harold Diddlebock, The Sinners in Paradise Skull and Crown Sleeping Tiger, The Small Back Room Smallest Show on Earth

Smart Alecks Smash Up: The Story of a Woman Something to Sing About Son of Monte Cristo Song is Born, A Song of Texas Song of Arizona Southerner Spanish Main, The Special Agent Spitfire St. Martin's Lane Stage Door Canteen Star is Born, A Star Packer, The Stars Look Down, The Stork Club, The Storm in a Teacup Strange Loves of Martha Ivers Stranger, The Streets of New York Study in Scarlet, A Submarine Alert Suddenly Sundown Svengali Sweetheart of the Navy Swing High, Swing Low Swing Hostess Tale of Two Cities Tale of Five Women, A Tarzan and the Trappers Terror By Night Terror in the Crypt Terror, The Texas Terror That Gang of Mine That Uncertain Feeling The Death Kiss The Great Mike They Made Me a Criminal They Meet Again They Never Come Back Thirty- Nine Steps This is the Army Three Broadway Girls Three Came Home Three Guys Named Mike Three Husbands Threepenny Opera Thunder in the City Time of Your Life, The Toast of New York, The Tom Brown's School Days Topper Returns Town Went Wild, The Transatlantic Merry-Go-Round Trapped Treasure of Fear Trial, The Trouble in Texas Tuisa Tunnel, The Turnabout Twenty-One Days Two Mugs From Brooklyn Umberto D Underworld Scandal Upstairs & Downstairs Utopia Velvet Touch, The Vengence Valley Virgin Spring, The Wages of Fear Walk in the Sun, A Walk Into Hell

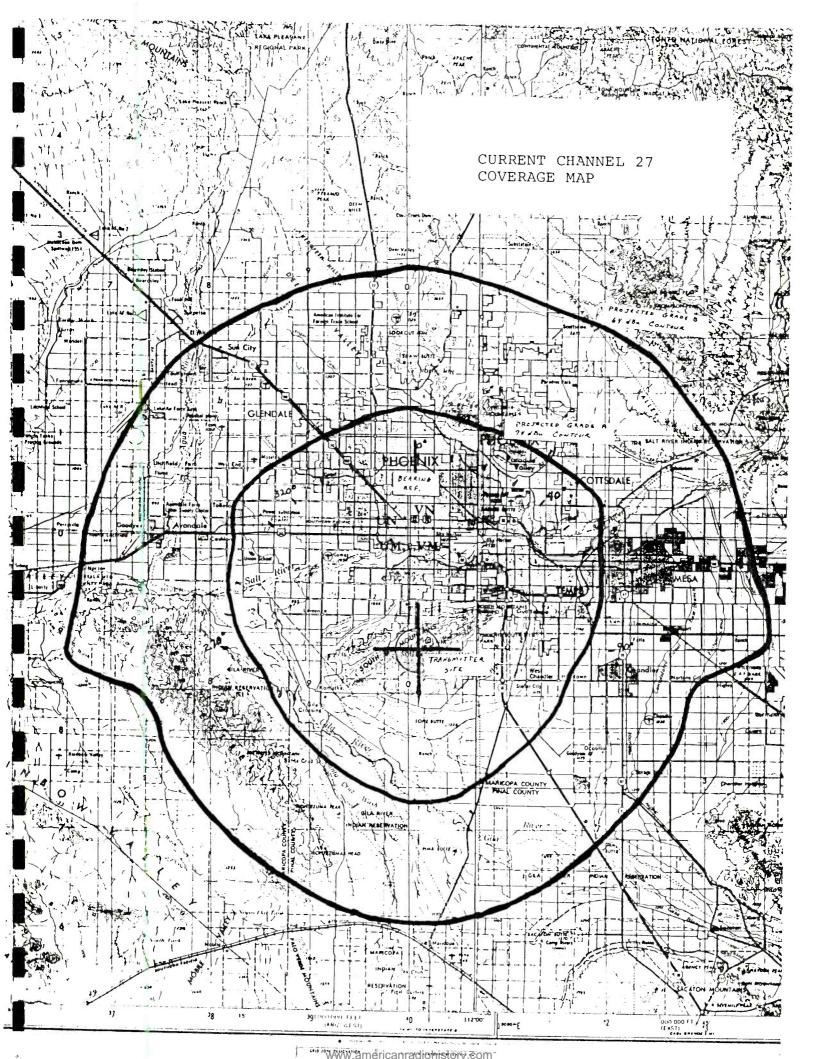
We Dive at Dawn

Western Trails When I Grow Up Whistle Stop White Zombie Whoopee Wildcat Window, The Winslow Boy, The Winterset With Love and Kisses Woman in Green, The World Owes Me A Living, The Yanks Yellow Canary Yellowneck Young and Innocent Young Bill Hickok Young Wive's Tale Yukon Flight



KUSK / CABLE SYSTEM COVERAGE

System/Location	<u>Channel</u>	System/Location Char	nnel
United/Scottsdale Warner Amex/Flagstaff Warner Amex/Sedona Cablecom/Cottonwood Paragon/Prescott Paragon/Chino-Prescott DCA/Camp Verde DCA/Dewey-Humboldt DCA/Mayer DCA/Oak Creek Village DCA/Pinewood DCA/Kachina Village DCA/Lake Montezuma DCA/Mountainaire DCA/Verde Village DCA/East Mesa	27 7 7 11	DCA/Carefree DCA/Sun City-Sunflower Sun Lakes Cable/Sun Lakes Star Cable/Payson-Star Valley Mogollon/Black Canyon City Star Cable/Strawberry-Pine Republic/Glendale Republic/Peoria-Sun City Cable Arizona/Luke AFB Cable Arizona/Williams AFB Cable Arizona/Cashion- Tolleson Premier/Gilbert Premier/N.W. Phoenix Premier/Avondale Sunflower/East Mesa	27 13 27 7 7 7 27 27 27 27 27 27 27 27 27 27
DCA/North Scottsdale	27		



4/1/3 Over-The-Air Coverage METRO-PHOENIX, ARIZONA Cable Coverage KUSK-TV COVERAGE Key E PARTY STATE £ 2 55 IU VALLEY

64 dBU Coverage of Additional LPTV Stations In Metro-Phoenix

Audience Estimates in the Arbitron Market of

Phoenix

Survey Period:

JUL 06,1988 - AUG 02,1988

Survey Months:

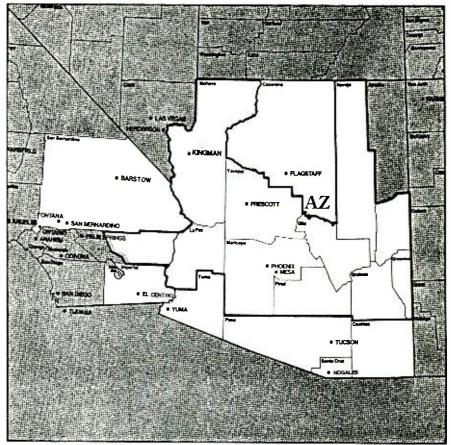
NOV FEB MAY JUL

This report is furnished for the exclusive use of network, advertiser, advertising agency, and film company clients, plus these subscribing stations -

KTVK KPHO KTSP KPNX KNXV KUTP

Schedule of Survey Dates 1987-1988

October November January February March May July September 23 - October 20, 1987 October 28 - November 24, 1987 January 6 - February 2, 1988 February 3 - March 1, 1988 March 2 - March 29, 1988 April 27 - May 24, 1988 July 6 - August 2, 1988



Metro ADI TSA

© Arbitron Ratings Company

Estimates of Households in Market

	TSA	Pct TVHH	ADI	Pct TVHH	Metro Rating Area	Pct TVHH
TOTAL HOUSEHOLDS TV HOUSEHOLDS MULTI-SET TV HH CABLE SUBSCRIBERS VCR HOUSEHOLDS	1,753,200 1,704,500 1,051,200 812,800 1,212,600	100 62 48 71	950,300 927,000 632,200 384,500 670,400	100 68 41 72	775,300 760,500 527,100 293,000 559,700	100 69 39 74

Television Stations

Call Letters	Channel Number	Affiliation	Home Home Non-ADI Outside	City of Identification Authorized by FCC		
KTVK KPHO-TV KMOH-TV KUSK KTSP-TV KPNX-TV KNXV-TV KNXV-TV KTVW-TV KB1 KUTP KAET	3 5 6 7 10 12 15 21 33 39 45 8	ABC IND IND IND CBS NBC IND IND IND IND	H HN HN H H H H H H	PHOENIX, AZ PHOENIX, AZ KINGMAN, AZ PRESCOTT, AZ PHOENIX, AZ	(UNIVISION AFFILIATE) (LOW POWER TV K39BI)	

JULY 1988

INT-1

PHOEN IX

יייוו במאדמור בטוווומופט

Daypart Estimates

	TOTAL SURVEY AREA IN THOUSANDS PERSONS WOMEN MEN TINS CHILD														<u> </u>						CUN	CUMES IN THOUSANDS				
DAYPART AND STATION	TV HH 39	-		RSON	NS 18-	18-		1.0	WOMEN						MEN			TNS CHI		LD TSA		wом	wом	MEN	ADI	
		40	18+	34	34	49	18+	18- 34 46	18- 49	25- 49	25- 54 49	WKG WOM	18+	18- 34	18- 49 53	25- 49	25- 54 55	12- 17 56	2- 11	6- 11 58	1V HH	104	18-49	101	TV HH	
SIGN/ON- SIGN/OFF KTVK • KPHO (KUSK • KTSP • KPNX • KNXV • KUTP • KAET HUT/TOT	49 38 2 49 48 19 11 13 229	70, 62, 33, 73, 32, 17, 17, 147,	60 46 2 65 63 20 13 13 282	23 17 23 13 4	13	31 26 11 25 32 14 7 5	1 1	7 10 4 2	14	11 13 5 3	12	10 7 8 10 4 2 2 43	24 21 1 27 26	7 8 6 8	12 12 1	10 9 1 9 11 5 3 2	11 9 1 10 13 5 4	5 7 4 5 4 1 1 27	5 9 4 5 8 3 4 4 3 8	3 6 2 3 5 2	810 766 109 831 785 511 363	743 657 68 730 711 394 260 365	389 30 413 412 260 160 177	652 604 91 649 631 377 253 308 1555	777 705 106 793 771 511 361 491 910	
														,												
								-																		
	39	40	42	41	43	44	45	46	47	48	49	50	A	DJACE	I I I I I I I I I I I I I I I I I I I	#2-	FLAGS	TAFF	YUMA	58	103	104	105	106	107	

KUSK-TV MASTER EQUIPMENT LIST

Original Cost

VENDOR: SONY

2 Sony Model BVP-250 cameras with CCU-300s and BVF-5s; 7 Model 5850 3/4" VTRs; 2 Model BVU-800 3/4" VTRs; Model BUT-800 Time Base Corrector; Model BVX-30 Signal Processor; various

\$176,000

VENDOR: AUDIO-VIDEO RECORDERS

connecting cables, maintenance kit, etc.

4 Sony PVM-8000 8" color monitors

\$2,620

VENDOR: TRI-TRONICS, INC.

2 JVC KY-1900 color camera with 65x1 F1.6 zoom lens; 1 ESE timers; 1 Sennheiser M80 short shotgun microphone with module and accessories: 1 Wheel-It ENG cart, 1 Quick-Set elevator column tripod with friction head; 1 Lee-Ray EFP card with tripod holder; 3 VAC cross pulse generators; 7 Clear-Com IC belt packs; 7 Clear-Com headsets; 1 Clear-Com interface; 3 Sony Type-V rack mount kits: switcher control cables; 1 Technics reel-to-reel tape recorder; 2 Smith-Victor lighting kits; 1 Channelmatic Power Supply module; 3 Channelmatic AFV Switch Modules: 6 Channelmatic Universal VTR control modules; 1 Channelmatic Rack Frame; 1 Channelmatic filler panel and cord extender; 1 Channelmatic Tone Generator; 1 Sigma Pulse Distribution Amp (1x6); 1 Sigma Video Distribution Amp (1x6); 1 rack frame; 1 3M 15x6 AFV Routing Switcher; 1 3M Cable; 2 Panasonic Triple 5" monitors;

1 Videotek Audio monitor; 1 Videotek 8" Color monitor; 1 Waveform Monitor; 6 Sony Rackmount kits; 6 remote cables; 1 Stantron Two Bay rack assemblies; 2 Stantron AC strips; 2 Stantron Vent Grills; 7 Stantron Blank panels; 1 Panasonic 12x1 Bridging Switcher; 1 Automatic Light Control; 2 Stop Motion Athena film projectors; 2 TTI projectors stands; 1 dual drum slide projector; 2 75mm lenses with filters and test slides; Remote control for slide projector; 1 tone generator; 1 remote control for ND disk; cables and manuals; 1 Lenco dual synch generator; 2 Lenco black burst generators; 16 Lenco video DAs; 1 Lenco Video DA with delay; 5 Lenco pulse DA's; 2 delays for PPA-343; 2 Lenco subcarrier DAs: 3 Lenco frames with power supply; 1 Lenco spare power supply; 1 American Data Production Switcher with RGB chromakeyer and downstream keyer; 1 film island; 1 Videotek case-less waveform monitor; 1 Videotek caseless vectorscope;, 1 Videotek rack mount cabinet; 2 Videotek waveform monitors with cases; 1 Videotex vectorscope with case; 1 Leader test generator; 1 Yamaha M508 audio console; 1 Yamaha M512 audio console; 1 S10 Teac tape recorder; 1 SL-1700 Technics turntable with Stanton stylus and cartridge; 1 Russco pre-amp; 1 Spotmaster cart recorder; 1 Spotmaster cart player; 4 Sony tie-tac microphones; 2 E-V omnidirectional microphones; 1 Sennheiser MD421 microphone; 1 Sennheiser desk stand; 44 Trompeter video patches; 2 Trompeter insulated panels; 10 patch cords; 3 BNC cords; 2 ITE tripods; 2 ITE dollies; 2 ITE H7 heads; 1 VPS Q-TV 2-camera teleprompter system; 16 Panasonic 9" monitors; 6 Panasonic 9" dual monitors; 3 Panasonic 12X1 switchers; 1 3M 15X routing switcher with 12x12 remote control; 1 3M bridging switcher; 1 Matthey delay line; 2 ADC patch panels; 10 ADC patch cords; 1 Videotek Studio 12" monitor: 100 KC BNC connectors and accessories; 1 ITC230 Multi-Meida Color TV camera head with Camera Control Unit plus 1 vertical detail corrector; 1 Subcarrier phases-shifter; 1 5" monitor with swivel mount; 1 Laird 5300 Optical Multiplexer Assembly.

\$222,458

VENDOR: AMPEX CORPORATION

1 Model 1200 2" Quad Tape machine with extra head

\$21,500

VENDOR: TEKTRONIC

2 Tektronic 2215 Oscilloscopes

\$2,800

VENDOR: RAMKO

6 Ramko DA 2x12 Audio Distribution Amps

\$1,812

VENDOR: CHYRON CORP.

1 Chyron RGU Character Generator

\$30,290

VENDOR: HARRIS CORP.

1 Harris TV-10H 10KW Visual. 1.3 KW Aural Channel 7 transmitter including tubes, crystals, connectors & misc equipment; 1 Harris Hybrid Diplexer, spare tubes, semiconductor kits, etc; 1 Harris Model TAB-2H Omnidirectional Transmitting Antenna; 100 foot guyed tower atop Mingus Mountain; Cablewave 1 5/8" transmission line and parts; 1 Farinon SS6000 Microwave Transmitter: 1 Farinon SS6000 Microwave Receiver with connectors and equipment; Harris Studio Control Unit and Remote Control Unit for Transmitter; Tektronix transmitter waveform monitor, studio monitors vectorscope, limiters etc; Tektronic remote transmitter vectorscope, waveform monitor; modulation monitor, etc; 1 6.1-meter Harris satellite dish including remote controls.

\$457,604

VENDOR: RCA CORP. 4 RCA XL-100 25" color monitors \$2,316 VENDOR: RTI Film editing, timing and cleaning package \$4,300 VENDOR: PACKAGE LIGHTING SYSTEM 1 Studio Lighting Rigging and Control package, including lights, mounts, dimmer panel, etc. \$19,894 RECENTLY PURCHASED ITEMS (NOT A PART OF ORIGINAL MASTER EQUIPMENT LEASE) VENDOR: VARIOUS 1 Spotmaster Audio Cart Player: 1 Spotmaster Audio Cart Recorder; 2 Eastman Model 285 16mm Film Projectors; 1 Grass Valley Video Processor; 1 Orban Audio Processor; 1 JVC Video Recorder; 1 4-input Video Switcher: 2 Telex Remote Broadcast Headsets; 1 Shure 4 Channel Audio Mixer; 4 Electronic Timers for VCRs; 2 Sony Betamax VCR; 1 JVC VHS VCR; 1 JVC SuperVHS VCR; 3 DataTek 13: Color Monitors: Leader Frequency Counter. \$19,700 4 Model VO5600 3/4" VCRs \$6,656 Backup Power Equipment 1 ea Onan SPS-1000, charger, batteries, Onan 10 kw Generator. Transfer swtich, building construciton \$7,200 Backup STL Systems 2 TTC XLI-U Transmitters:

Catel CTM-10 Modulator:

PR-450 Anteanna and Feedline

155 Demodulator; Anntennacraft Antenna and Feedline, MFC Bandpass Filter	\$19,940
TTC MODEL XLI-1000MU 1000-watt Channel 27 transmitter; Bogner B16UB 16-Bay transmitting antenna; Andrews Transmission line	
Marti Telemetry return package for Transmitter to Studio	\$89,780 \$3,950
TVRO SYSTEMS	
1 MaComm RCA K2 system consisting of Vertex 4.5 M Dish, 2 Macomm Receivers; and associated interconnecting cables	\$21,500
1 Excalibur 12' Paraclipse dish and associated cables with Excalibur 900R receiver	\$2,000
1 12' Paraclipse dish and associated cables and K and C band feeds.	\$1,000
PHOENIX SALES OFFICE	
1 NEC N965U VHS Video Recorder; 1 Hitachi 20" Color Monitor; 1 Olivetti ET109 Electronic Typewriter; 1 Zenith PC-XT with Color Monitor; 1 IBM-Compatible PC Clone with Mono Monitor; Epson EX-1000 color printer; 2 adding machines; 11 wood-grain sales desks; 11 chairs; 6 side chairs; 5 file cabinets; 1 Olivetti 1050 copier; misc wastebaskets, desk accessories, etc.	8,800
PRESCOTT OFFICE EQUIPMENT	
SHOP 1 Steelcase desk; 1 Overbridge; 1 Sec'y cahir with arms; 1 high swivel chair; 1 sec'y chair w/o arms; 1 folding table; 2 high swivel chairs; 7 unfinished shelf units; 2 padded	

barrel chairs; 4 sec'y chairs armless; 1 sec' chair with arms

PROMOTION

1 Steel desk; 1 overbridge; 1 modular desk with overbridge; 3 metal util shelves; 1 steel desk w/ return; 3 modular divider panels; 1 2-drawer lateral file; 1 5-drawer lateral file; 3 sec'y chairs w/o arms; 1 vertical file

COMPUTER ROOM

1 computer desk w/ printer stand; and 90-degree connector panel; 1 sec'y desk; 1 util chair; 1 sec'y chair w/o arms.

HALL

2 folding tables and 15 folding chairs

LOUNGE

1 round table and 3 wooden folding chairs

LOBBY

4 padded chairs; 2 coffee tables; 1 bench; 1 sec'y desk (no return); 1 sec'y desk with return; 2 sec'y chairs w/o arms; 1 credenza; 1 coat tree.

GEN MGR

1 executive desk w/ return; 1 2-drawer lateral file; 2 client office chairs; 1 sleeper sofa; 1 wooden bookshelf; 1 end table; 1 table lamp; 1 exeuctive chair

PROGRAM MGR

1 executive desk w/ return; 1 round table; 3 client office chairs; 1 bookshelf; 1 large credenza; 1 typewriter table; 1 executive chair

CH. ENGINEER

1 desk with return; 1 credenza; 1 large lateral file; 2 client chairs; 1 sec'y chair with arms.

TRAFFIC

1 desk with return; 1 desk w/o return; 1 2-drawer lateral file; 1 2-drawer vertical file; 1 typewriter table; 1 sec'y chair with arms; 1 sec'y chair w/o arms

COPY ROOM 1 folding table

SALES

3 modular workstations with overbridge; 2 sec'y chairs w/o arms; 1 2-drwr lateral file; 1 utl chair

ACCTING

1 sec'y desk w/o return; 1 workstation with overbridge; 1 typewriter table; 1 2-drwr lateral file; 2 sec'y chairs w/o arms; 1 utl chair

OFFICE EQUIPMENT

6 Adler typewriters; 1 IBM-Compatible 8086 computer system; 1 IBM-Compatible AT286 system; 2 mono monitors; 1 Murata 7000 FAX machine; 1 Sidereal Micronet TWX machine w/ printer; 1 Epson LQ-2500 printer; 1 postage meter; 1 postage scale; 1 samll package scale; 1 Savin copier with sorter.

\$31,500

TOTAL ORIGINAL COST

\$1,153,620



LIC. REAL ESTATE & MORTGAGE BROKER

CORPORATE OFFICE
P.O. Box 700
Cullman, AL 35056
Phone: 205-734-4888
FAX: 205-734-8600

FLORIDA HOME OFFICE 1705 South 8th Street Fort Pierce, FL 34950 Phone: 407-466-5086 FAX - 407-466-3025

REPLY TO: ___

EXECUTIVE SUMMARY

We are pleased to offer KUSK-TV, an exceptionally unique opportunity to become firmly entrenched in the Phoenix ADI.

KUSK-TV, Channel 7, is a full-power VHF station licensed to Prescott, Arizona, broadcasting at 8.79 kw visual/1.76 kw aural from a 2,814 foot tower. KUSK also broadcasts into the Phoenix market on LPTV Channel 27 and has FCC authorization to expand coverage with LPTV Channel 55 in North Phoenix, Channel 23 in Scottsdale, Channel 17 in Mesa, Channel 43 in Casa Grande and Channel 19 in Yuma. Original plans, once expansion is complete, call for marketing the inventory on each of the LPTVs separately to local advertisers and in combinations to regional/national advertisers. Such an option would allow a business in, say, Casa Grande, to make a buy on Channel 43 and leave the accompanying time on the other LPTVs for sale to other firms. This idea of providing zone coverage for local advertisers as well as the availability of broader combined coverage in the Phoenix market opens the door for dramatic increases in revenue generation.

KUSK-TV began broadcasting on September 5, 1982 as an independent, building a loyal following in Northern Arizona by counterprogramming the Phoenix and Flagstaff stations visible in the Prescott area. In 1985, the license for Low-Power UHF Channel 27 in Phoenix was purchased. Once on the air, viewer response so overwhelming the owners began the systematic acquisition of additional LPTV permits in Central Arizona. With the additional transmitter sites, complete coverage of the entire Metro Phoenix area as well as Casa Grande and Yuma is now possible, creating a "synthetic" full-power television system.

Because of the station's low overhead, KUSK-TV already offers extremely attractive advertising rates when compared to other Phoenix stations. The addition of zoned advertising would make the same TV inventories available to a larger number of advertisers at lower rates for each but generate greater revenue to the new owners for the inventory involved. The plan will give advertisers the option of buying only that portion of the Phoenix metropolitan area they wish to reach at a price even small retailers could readily afford. Individual commercial positions can then be sold two, three, four or five times and, although the rates for the zoned commercials will be relatively low, the total revenue earned per commercial unit will be greater than could be charged for Maricopa County (Metro-wide) coverage. The current owners estimate the

total cost for the additional approved LPTV transmitters to be \$400,000 and Channel 19 in Yuma would also require a microwave link from Phoenix via common carrier.

As an independent, KUSK-TV specializes in live sporting events and programming not available on other Phoenix stations. Arbitron reports indicate coverage of the Oakland A's and San Diego Padres baseball games are among the highest-rated shows on the station. Also included in the "most-popular programs" category are University of Arizona football and basketball contests.

With the entire system in operation, the Phoenix Metro will receive an excellent signal, giving full service to an estimated population of 1,990,800 people. Listings indicate 959,700 HH in the ADI and 773,790 HH in the MSA.

Retail sales for the Phoenix MSA in 1987 were \$13 billion, a 126% growth from 1977. ADI retail sales for the same period were in excess of \$15 billion. Ranked as the 20th ADI, the population of the Phoenix area is growing one-and-one-half times faster than the national average. The local Chamber of Commerce expects the ADI to rank 15th by the year 2000 and with good reason. lifestyle is exciting and diverse. With nearly 200 major golf courses, 1,000 tennis courts and an impressive array professional sports, recreational activities rank highly with Phoenix's South Mountain Preserve is the largest municipal park in the world and there are more five-star resorts in the metro than in any other part of the nation. Coupled with the majestic scenery in which the market is situated, it's no wonder the growth rate is so phenomenal.

The cultural scene in Phoenix is in constant movement, thanks to, among others, the Phoenix Symphony, the Phoenix Museum of Fine Are, the Heard Museum and Arizona State University. There are 300 days of sunshine a year in the metro, abundant good weather to take in the zoo, the Pueblo Grande pre-historic ruins, Big Surf and the Desert Botanical Gardens.

Phoenix works as hard as it plays with the manufacture of high technology products, agriculture and tourism accounting for the major industries in the ADI. There are 13 institutions of higher learning in the metro, ranging from community colleges and trade schools to Arizona State University in Tempe and the American Graduate School of International Management located in Glendale.

In addition to Phoenix, KUSK-TV serves the Prescott area, located in Yavapai County in Norther Arizona. With 95,000 county residents, 55,000 people living in the metro and 27,000 residing in the city, this market is the base for Channel 7. Prescott is home to nine public schools, 17 private institutions, two four-year colleges, a community college and two technical schools. A growth-oriented community, Prescott is home to the world's oldest rodeo, the Prescott Frontier Days celebration. A city with 19 public parks and campsites, two golf courses open to the public and an

abundance of recreational and sporting activities.

The property is listed at \$6,000,000 cash and there is also the option of purchasing the studios for \$400,000 or leasing with a purchase option. The purchase of KUSK-TV will also allow the buyer the opportunity to further the station's coverage through the approved LPTV sites and to take advantage of recent years' loss carryforward.

[X] O-R [] ERS

Market:	ket: Phoenix, AZ Price: \$6,000,000						
Listing:	KUSK (TV)		Down: \$6,0	000,000	Terms:	CASH	
			******* STA	TION DATA ****	****		
	=======================================	:========	=======================================			==========	
Call Lette	rs: KUSK (T)	/)					
Licensed T	o: Prescott	t, AZ					
Location:	Ch. 7, F	Prescott; Ch. 27	'(LP), Phoenix				
Market: Ph	oenix, AZ	ADI R	tank: 20				
Class: VH	F	Chan	nel: 7				
Power: 8.	79kw-V / 1.7	76kw-A					
Tower: 28	14 ft						
Network: I	ND						
Other:							
					-	,	
						-	
=======	=======:			L ESTATE ****** =============			
Real Estat	e Included:	N/A					
Leased Re	al Estate:	Studio building	& 32,000 sg. f	ft. lot in Pres	scott; Tr	ansmitter, towe	r & building located
on U.S. F	orest Servi	ce Land; Office	s & tower in Ph	noenix.			
Lease Term	s: Prescott	- 5 yr. lease t	:hru 1/92 a \$690	00/month;			
	Phoenix	- offices, mont	:h-to-month a \$1	1500/month; to	er, \$2670	/month.	
		ded can be purch					
PER 1	OD	GROSS INCOME	PROFIT	CASH FLOW *		FINANCIAL	NOTES
=======================================	=======		<\$ 2,842.20>-			==========	
1/1/89 -	1/31/89	\$127,613.29	<\$ 9,949,42>-	NET N/A	Net	loss as of year	ending 4/30/88 - <\$952,198>
5/1/88 -	1/31/89	\$1,116,485.70	<\$104,598.57>- <\$12,724.78>-				
			, . <u>.</u>				
* Cash Flo and inc	ow is calcul ome tax.	lated from Gross	; Income less ex	xpenses before	debt serv	ice, depreciatio	on, owner's expenses

NOTE: Any information given herewith is obtained from the Seller or from sources we consider reliable; however, we are not responsible for any misstatement of facts, errors, omissions, prior sale, withdrawal from the market, or change in price without notice. Further, no representation or warranty as to the accuracy or completeness of this information is implied or intended.

The Millar Company TV DATA SHEET

	=======	****	11/11/11/11	T INFO	<i>"</i>	=======		=======	=========
all <u>Letters: KUSK (TV)</u>		_		Lice	ensed To: Pro	escott, AZ	(Yava	pai Count	у)
arket: Phoenix, AZ			ın k: 20		County: Ma				Rank: 20
	=======	====			========				========
			POPULATIO	<u>on</u>	HOUSEHOLI	<u>DS</u>	RETA	IL SALES	-
ADI(Phoenix)		•	3,452,500	l	959,70	0 :	\$20,52	6,408,000	
MSA(Phoenix Metro)		•	2,023,100)	773,79	0 :	\$12,74	3,200,000	
HOME COUNTY.(Yavapai)		•	93,900	1	38,23	0 :	\$ 54	0,149,000	
HOME CITY(Prescott).			20,055	; :=====	N/A			N/A	========
DEMOGRAPHICS FOR MSA									
RACE % 84.1 BLACK: 2.9 OTHER: HISPANIC: 13.0	AGE 18-24 25-34 35-49 50+		1 2 3	NCOME 0-20k 20-35k 35-50k 36k +	21.2 27.8 18.4 17.6		GH SCH Chool E 1-3	YEARS	25.0 34.9 21.8 18.3
MARKET MEDIA REVENUE fo	r Phoenix	.====		=====	=======	=======	=====	=======	=======
INTER THE REPERSE TO	198		% R1	L SALE	s				
TELEVISION REVENUE: \$	167,000	.000		.011	_				
NEWSPAPER REVENUE: RADIO REVENUE:	173,000 68,500	,000		.012	0				
OUTDOOR REVENUE:	11,800	,000		.000	8				
\$	420,300	,000		.029	1				
			=======	=====	========	=======		=======	=======
DISTANCES - FROM CITY	OF LICEN								
PRIMARY CITIES COVERED Phoenix Flagstaff Tempe Scottsdale Glendale Mesa	ST AZ AZ AZ AZ AZ AZ	AIR MILES 70 60 75 65 62 75	Mari Cocc Mari Mari Mari	COUNT copa onino copa copa copa copa	Υ	HOUSEHOLDS IN COUNT 773,79 27,70 773,79 773,79 773,79 773,79	Y 0 0 0 0 0		
Casa Grande Yuma	AZ AZ	108 1	Pina 6			36,310 Yuma	0	31,55	0
OTHER: <u>Authorization for addi</u> Yuma has been granted for KUSK netro Phoenix, an excellent op	tional lo	ts ma	er install	ations	in Phoenix	, Scottsda	le, Me e abil	esa, Casa	Grande, and

NOTE: Any information given herewith is obtained from the Seller or from sources we consider reliable; however, we are not responsible for any misstatement of facts, errors, omissions, prior sale, withdrawal from the market, or change in price without notice. Further, no representation or warranty as to the accuracy or completeness of this information is implied or intended.

The Millar Company TV DATA SHEET

****** COMPETITIVE INFO ******* LISTING: KKUSK (TV) COMMERCIAL TELEVISION STATION **CHANNEL** POWER TOWER **NETWORK** REP KUSK Prescott 8.79kw-V/1.76kw-A 2814 ft IND 7 **KAET** 8 Phoenix 316kw-V/47.4kw-A 1756 ft **PBS** KNXV 631kw-V/63.1kw-A 1710 ft Phoenix 15 FOX Katz **KPAZ** Phoenix 21 646kw-V/247kw-A 2143 ft IND TBN, TBA **KPOH** Phoenix 5 100kw-V/10kw-A 1770 ft IND MMT 316kw-V/46.8kw-A KPNX Phoenix 1780 ft 12 NBC Blair 316kw-V/47kw-A **KTSP** 10 1700 ft CBS Phoenix Harrington, Righter, Parsons KTVK Phoenix 3 100kw-V/15.1kw-A 1670 ft ABC Telerep KTVW Phoenix 33 2290kw-V/229kw-A 1710 ft Univ. Univision 2750kw-V/275kw-A KUTP Phoenix 45 1792 ft IND Petry PRIMARY PRINT CITY PUBLISHED GROUP OWNER Daily, Mon.-Sun. Phoenix Republic Phoenix Central Phoenix Gazette Phoenix Daily, Mon.-Sat. Central COMMERCIAL RADIO STATIONS STATION CITY POWER FREQUENCY TOWER FORMAT REP **ARB SHARE** 1KW Full KNOT-AM Prescott 1450 khz Country KYCA-AM 1KW/250W 1490 khz Prescott News/Sports KAHM-FM Prescott 3KW 590 ft 103.9 mhz Easy Listening 180 ft KNOT-FM Prescott 3KW 98.3 mhz Adult Contemporary KAMJ-AM 1KW Full Adult Contemporary Phoenix 1230 khz Durpetti KASA-AM Phoenix 10KW Day 1540 khz Religious KFYI-AM Phoenix 5KW Full 910 khz News/Talk Republic KHEP-AM Phoenix 1KW Day 1280 khz Religious UPI KJAA-AM Mesa 10KW Day 1510 khz Country 740 khz KMEO-AM 1KW Day Phoenix Easy Listening Group ₩ KNIX-AM 50KW Full 1580 khz Tempe Country Katz KOOL - AM 5KW Full 960 khz Phoenix Oldies Hillier, Newmark, Etc. KOY -AM Phoenix 5KW/1KW 550 khz Adult Contemporary Eastman KPHX-AM Phoenix 1KW/500W 1480 khz Spanish Caballero KRDS-AM Tolleson 5KW/250W 1190 khz Adult Contemp. Christian KSUN-AM Phoenix 1KW Full 1400 khz Spanish Caballero 5KW Full CBS Spot Sis KTAR-AM Phoenix 620 khz News/Talk KVVA-AM Phoenix 1KW Full 860 khz Spanish Lotus KXEG-AM 1KW/250W 1010 khz Tolleson Christian KAMJ-FM Phoenix 100KW 1740 ft 101.5 mhz Adult Contemproary KDBK-FM Mesa 100KW 1480 ft 93.3 mhz Rock/AOR Christal KEYX-FM 3344 ft Globe 37.2KW 100.3 mhz Progressive AOR Torbet 1646 ft KKFR-FM Glendale 100KW 92.3 mhz Republic CHR 1680 ft KKLT-FM Phoenix 115KW 98.7 mhz Adult Contemporary **CBS Spot Sales** KLZI-FM Phoenix 100KW 1670 ft 99.9 mhz Adult Contemporary Christal 96.9 mhz KMEO-FM Phoenix 100KW 1560 ft Easy Listening KMLE-FM Chandler 100KW 1000 ft 107.9 mhz Religious KNIX-FM 500 ft Phoenix 100KW 102.5 mhz Country Katz KONC-FM Sun City 3.5KW 400 ft 106.3 mhz Classical KOOL - FM Phoenix 100KW 1620 ft 94.5 mhz KOY -FM Phoenix 96KW 1570 ft 95.5 mhz Top 40

NOTE: Any information given herewith is obtained from the Seller or from sources we consider reliable; however, we are not responsible for any misstatement of facts, errors, omissions, prior sale, withdrawal from the market, or change in price without notice. Further, no representation or warranty as to the accuracy or completeness of this information is implied or intended.

****** TV COMPARABLES ******* Listing: KUSK (TV) Channel: 7 Power: 8.79kw-V / 1.76kw-A Price: \$6,000,000 Market: Phoenix, AZ -------RECENT TRANSFERS SALE PRICE CALLS ST CHANNEL **POWER** NET DATE REMARKS Phoenix ĀZ KNXV 631kw-V/63.1kw-A 1/85 \$27,100,000 FOX 15 Tucson ΑZ **KMSB** 11 316kw-V/15kw-A IND 11/84 \$13,000,000 Memph is TN WPTY 24 3003kw-V/600kw-A IND 11/86 \$12,500,000 23 Albany 3020kw-V/302kw-A 10/86 \$10,100,000 NY WXXA FOX 280kw-V/75.9kw-A Sioux City KMEG 14 CBS 8/86 \$ 4,000,000 IA Ocala FL WBSP 51 2931kw-V/293.1kw-A IND 9/86 \$ 7,010,000 Irving ΤX **KLTJ** 49 5000kw-V/500kw-A IND 4/87 \$16,250,000 Albany GA WTSG 31 1580kw-V/150kw-A FOX 4/87 \$ 2,250,000 Shreveport **KMSS** 33 4570kw-V/457kw-A FOX 5/87 \$ 7,000,000 Buffalo 49 5/87 \$ 4,800,000 NY WNYB 4932kw-V/414kw-A IND Alexandria 31 1309kw-V/131kw-A 3/88 \$ 1,100,000 LA KLAX ABC Nashville TN WZTV 17 2340kw-V/234kw-A IND 3/88 \$14,500,000

NOTE: Any information given herewith is obtained from sources we consider reliable; however, we are not responsible for any misstatement of facts, errors or omissions. Further, no representation or warranty as to the accuracy or completeness of this information is implied or intended.

LIC. REAL ESTATE & MORTGAGE BROKER

BRETT MILLER 11608 Blossomwood Court P.O. Box 700 Moorpack, CA 93021 Phone: 805-523-7312 FAX: 805-523-8556

CORPORATE OFFICE Cullman, AL 35056-0700 Phone: 205-734-4888 FAX: 205-734-8600

REPLY TO: Moorpack, California (Los Angeles Area)

80N

August 15, 1989

Mr. John Powley 1536 Logan Ave. Altoona, PA 16602

Dear Mr. Powley:

It was a pleasure speaking with you concerning Channel 15 in San Luis Obispo, CA.. I am taking the liberty of having information sent to you as it is developed for the following:

- 1./ KUSK-TV, Prescott/Phoenix, AZ
- Z. TV15, San Luis Obispo, CA
- 3. KCKY-AM, Coolidge, AZ

I spoke with the President of KUSK-TV and came away very pleased with the potential. This was the first time I had spoken with him. I won't go into all the details, here, but here are the highlights:

- 1. Considerable price reduction!
- 2. Their senior debt stands at \$2.2M with Lincoln Savings which just filed bankruptcy. There could be a nice opportunity to settle for pennies on the dollar. A \$500,000 loan guarantee by Allstate is in place and could probably be transferred. Payments have not been made to Lincoln due to their bankruptcy.
- KUSK-TV is a full power VHF in Prescott and can be affiliated with ABC and/or CBS if desired.
- 4. The station is carried on virtually every cable system except one in Phoenix and that can be forced via the City Council if there is some evidence of local coverage in the community. This is stipulated by franchise.
- 5. Cashflow is up: \$20,000 in July.

Any information given herewith is obtained from sources we consider reliable, however, we are not responsible for any misstatement of facts, errors, omissions, prior sale, withdrawal from market, or change in price without notice.

- 6. There is the option of going Spanish language in one or both markets via Telemundo.
- 7. They are currently programming a lot of sports, movies, Home Shopping Network.
- 8. Capital required to blanket the Phoenix metro with additional LPTV's would be \$320,000 plus \$140,000 for a remote truck/studio for local coverage.
- 9. Net weekly circulation is +100,000 homes. High powered indies are getting 300,000; affiliates 500,000. KUSK-TV outstrips at least two local indies on a regular basis.
- 10. 80% of sales come from Phoenix area, 30% from Prescott.
- 11. When they went on the air in Prescott, they were listed in TV Guide in the Phoenix area and there was an immediate demand from viewers to have them put on cable and calls inquiring how to receive them.

They are currently talking to a Real Estate developer who is interested in putting up investment capital for equity. They would also consider this approach as well as a buyout.

My impression is \$1 to \$1.5 Million would do the deal. In a market where the last station transaction went for +\$20 Million, that may not be too bad.

I am sending you information on KCKY-AM simply because it is located in Coolidge, halfway between Phoenix and Tucson and, with its sports coverage, draws significant revenues from the Phoenix market. There may well be some interesting efficiencies of scale and media concentration by putting the AM together with the Phoenix stations.

Channel 15 in San Luis Obispo has just been signed, therefore, executive summary and package will follow in a couple of weeks. I have asked that a data sheet be sent to you ASAP.

I was very impressed by the growth and health of the Santa Maria/San Luis Obispo/Paso Robles market. If you come for a tour, I think you will be favorably impressed. The current owners have done a good job of "boot-strapping" but need more operations savvy and capital.

- 1. Strong, clear signal from the same site as local affiliates.
- Good sports franchise with local State College--coverage always sells out.
- 3. Have been billing \$12 \$15K per month even though there are no spot sales other than prime time and sports.

- 4. I believe there will be some flexibility on price/terms.
- 5. Excellent retail sales environment.
- 6. Top-rated radio station is billing \$1M per year. This station should be billing \$1.5 \$2 Million in my opinion.
- 7. Ch. 7, LPTV in Santa Maria billed \$70,000 in July.
- 8. Population of 325,000 within coverage area.

2 Miller

9. Application pending before FCC to change antenna pattern which will result in higher output and increased coverage over population areas.

This one simply needs some organized, stable management and some operating capital. Sales force consists of 3 people--should be at least 6 people to adequately cover the area.

It was a pleasure talking with you, and I hope that I may be of service.

Very truly yours.

Brett E. Miller Associate Broker

The Millar Company, USA

BEM/tbh

KUSK	OPI	ERAT	ING	BUDGET
------	-----	------	-----	--------

(DOES NOT INCLUDE BARTER)

RENT - PRESCOTT	5,000
RENT - PHOENIX	1,500
RENT - PHX TOWER	2,635
MICROWAVE	1,700
CABLE LEASE	2,200
SALARIES-PRESCOTT	12,500
SALĄRIES-PHOENIX	1,000
PROGRAMMING	10,000
TAPE STOCK	100
UTILITIES - PRESCOTT	1,100
UTILITIES - MINGUS	1,200
UTLÍTIES - S MTN	120
TELEPHONE - PRESCOTT	1,500
TELEPHONE - PHOENIX	500
POSTAGE	400
REPAIRS/MAINT	1,000
FREIGHT	400
FICA TAXES	880
HEALTH INSUR	1,000
INSURANCE	1,000
MUSIC FEES	300
AUTO EXPENSE	200
MISCELLANEOUS	2,000
TOTAL EXPENSES	48,235

MONTH	CASH DEPOSITS	AFTER 25% COMM	PROFIT (LOSS)
AUGUST, 1988	50,743	38,057	(10,178)
JULY, 1988	50 ,9 22	38,192	(10,044)
JUNE, 1988	73,536	55,152	6,917
MAY, 1988	68,843	51,632	3,397
APRIL, 1988	85,351	64,013	15,778

BALANCE SHEET KUSK, INC.

PAGE 001

囙			211/3		TAGIT OUT	1
1		PREPARED FRO	M BOOKS WITHOUT	AUDIT		
3			D ENDING 09/30/8			[2]
;}						
5	ASSETS					5 16
5	11001310					7
1		ENT ASSETS ***				8
1	CASH - BA	ANK OF PRESCOTT CHECKING		491.08		16
<u>`</u> -	CASH - FI	RST NATIONAL CHECKING		26,905.32-	W1	11
ĭ	CASH - BC	OND MARKET INTEREST ACCT		171.02		13
2	TOTAL CAS	SH.		26,243.22-		15
3				20,243.44		16
4	ACCOUNTS	RECEIVABLETRADE		119,418.59		16
5 -		DOUBTFUL ACCTS	7,000.00			77
,		S RECEIVABLE		9,800.00		[.1
в	BROADCAST	NTEREST REC. CREAT		.00 55,977.00		/ /
e		KIOIIID		200,977.00		.54
o	TOTAL CUR	RENT ASSETS			151,952.37	.11.
١					101,500.00	27 28
2		ASSETS ***				
4	ACCIM DEE	'UNDER CAPITAL LEASE PREC - EQUIP CAP LEASE	705 400 00	876,273.00		30
s	BUILDINGS	REC 19011 CRF EIDASE	705,492.00	27,871.88	-	- 3
ы	ACCUM. DE	PRECBUILDINGS	10,841.55	27,071.00		١٠.
7	FURNITURE	C, EQUIPMENT, FIXTURES	_ , , , , , , ,	92,149.66		
В	ACCUM. DE	PRECEQUIP. & FURN.	71,642.49	•		3.1
0	LEASEHOLL	IMPROVEMENTS PRECLEASEHOLD IMPROV	1 000 00	3,444.00		
;	AUTOMOBIL	FS	1,337.20	- 11 220 00		4.1
2		PRECAUTOMOBILES	11,220.00	11,220.00		4:
3		EQUIPMENT	11,620.00	184,218.25		[44]
4	ACCUM. DE	PRECBROAD. EQUIP.	55,664.29			- :-
5	PROGRAM I			29,244.94		36 47
, -	ANTENNA I	STOCK INVENTORY		7,823.66		- ik.
3	UNITHUNY I	INVENTORY		1,342.04		:
Ł	TOTAL FIX	ED ASSETS			377,389.90	91
1					277,3027,20	53
	PREPAID I			2,511.80-		ার 55
<u>,</u>	PREPAID D BOND ISSU			16,901.00		
4		RT-BOND ISSUE COSTS		173,805.61 29,051.55-		[1-7] [140]
5	DEFERRED	INTEREST		.00		1954
,	DEFERRED	LEASE EXPENSE		16,900.73-		- 00
	ACCUM. DE	PRECDEFERRED LEASE	.00			154
1	BOND DISC SUSPENSE	JUNI		100,541.00		
1		FCC LICENSE		10,000.00 52,780.18		65 66
ľ				34,700.10		6.7
	TOTAL OTH	ER ASSETS		NY INDIANA AMIN'NY INDIN'NY IND	305,563.71	60 09 70
1	TOTAL NO	TWIIA			,	70. 71
;	TOTAL ASS				<u>834,905.98</u>	71 72 73 74 75
ş						73
1		11 x 1 x 2 x 3				75

BALANCE SHEET KUSK, INC.

PAGE 002

		-	
PREPARED FROM	BOOKS WITHOUT AUDIT		
FOR PERIOD	ENDING 09/30/88		
LIABILITIES C STOCKHIDDS BOHLTON			
LIABILITIES & STOCKHLDRS EQUITY			1
*** CURRENT LIABILITIES ***			
1.000 mg = 111 = 5	99,453.22		j
BROADCAST DICHTS DAVABLE	99,453.22		
BROADCAST RIGHTS PAYABLE ACCOUNTS PAYABLE - REL PARTIES SALES TAY PAYABLE	145,320.00		1
SALES TAX PAYABLE	10,318.00		
RENT PAVARIE-DESCOTT	3,301.61 41,000.00		
RENT DAVARIE - DHOENTY	41,000.00		
RENT PAYABLE RENT PAYABLE-PRESCOTT RENT PAYABLE - PHOENIX EQUIPMENT LEASE OBLIGATION INTEREST PAYABLE-BOND MRKT. INT. ACCRUED INTEREST PAYABLE TRADE OUTS PAYABLE	16,500.00		
INTEREST PAVABLE BOND MOVE THE	214,225.06		
ACCRIED INTEREST PAVABLE	.00		
TRADE OUTS PAYABLE	232,660.00		
SALES COMMISSION PAYABLE	$a_{\mathcal{F}_{\mathcal{F}_{\mathcal{G}}},i_{\mathcal{I}_{\mathcal{F}_{\mathcal{F}}}},i_{\mathcal{I}_{\mathcal{F}}}}}}}}}}$		
STATE COLLINGION FAIRDED	.00		
ACCRUED PAYROLL TAXES			
FEDERAL AND FICA TAXES WITHHELD	305.08		
STATE TAXES WITHHELD	405.08 1 526 00		
FEDERAL AND FICA TAXES WITHHELD STATE TAXES WITHHELD FED & ST UNEMPLOY TAXES PAYABLE CREDIT UNION DEDUCTIONS			
CREDIT UNION DEDUCTIONS	4,777.76		
DISABILITY DEDUCTIONS	57.00 50.56		
CREDIT UNION DEDUCTIONS DISABILITY DEDUCTIONS ACCRUED VACATION PAY PAYABLE	70.5h -		
	0,0/1.00		
TOTAL CURRENT LIABILITIES		741,568.23	
*** LONG-TERM LIABILITIES ***			1
BONDS PAYABLE - AMER. CONTNENTAL	2 000 000 00		
NOTES PAYABLE - ALLSTATE	745 000 00		
LOAN PAYABLE-STEVE ATWOOD	50,000.00		
LOAN PAYABLE - WM SAURO	245,000.00 50,000.00 50,000.00		
TOTAL LONG-TERM LIABILITIES		2,345,000.00	
		4,7,7,7,000,0 0	
*** STOCKHOLDERS' EQUITY ***		•	1
CAPITAL STOCK	1,242.45		
CLASS 'B' COMMON STOCK	1,405.36		
ADDITIONAL PAID IN CAPITAL	1,242.43 1,405.36 2,078,339.03	-	
VETVINED ENKNINGS	4 205 473 14		
PROFIT YEAR-TO-DATE	47,175.95-		
TOTAL STOCKHOLDERS EQUITY		2,251,662.25-	
TOTAL LIBITITES S DOUTEN			
TOTAL LIABILITIES & EQUITY		834,905.98	
]
	The second of th		
			ľ
			13

INCOME STATEMENT KUSK, 1NC.

PAGE 001

PREPARED FROM BOOKS WITHOUT AUDIT

	IOD ENDING 09/30				
	CURRENT MONTH	٥.	VEND HO DAME	•	
	CORRENT MONTH		YEAR TO DATE	··· ¾	
*** INCOME ***					
LOCAL AIR TIME SALES STATE AIR TIME SALES NATIONAL AIR TIME SALES RELIGIOUS PROGRAM SALES P I INCOME PRODUCTION SALES	6.725.00	5.80	37.282.22	r. or	
STATE AIR TIME SALES	15.868.74	13.69	119 476 97	19.40	
NATIONAL AIR TIME SALES	13 820 00	11 92	55 958 40	9.09	
RELIGIOUS PROGRAM SALES	7 336 30	6 33	40 784 60	F (7)	
P I INCOME	1 505 00	1 35	- 40,704.00 - 0.005.47	0.07 1.55	
PRODUCTION SALES	0.00	1.33	6,000.47 7.75	1.30	
RADTED DONGDAM SATES	70,000,00	, 00,	1),1,13	, () ()	
MISCELLANEOUS SALES INCOME		60.38	350,500.50	56,81	
INTEREST INCOME	510.64	.44	1,/06.89	. 28	
RENTAL INCOME	100.00	.00	169.74	.03	
ANTENNA SALES INCOME	100.00		500.00	.08	
RAD DERTS DECOVEDED	0.00	.00	1,856.80	. 30	
PRODUCTION SALES BARTER PROGRAM SALES MISCELLANEOUS SALES INCOME INTEREST INCOME RENTAL INCOME ANTENNA SALES INCOME BAD DEBTS RECOVERED	0.00	.00	0.60	.00	
TOTAL INCOME			615,741.09		
	112,34/.48	100.00	p15,741.09	100.00	
*** COST OF SALES ***					
	0.00			3	
LOCAL SALES COMMISIONS NATIONAL SALES COMMISSION ANTENNA COSTS	0.00	.00	6,620.28	L.03	
ANTENNA COSTS	0.00	.00	1,801.46	. 39	
ANTENNA COSTS	0.00		6,620.28 1,801.46 0.00	.00	
TOTAL COST OF SALES					
TOTAL COST OF SHIES	0.00	.00	8,421.74	1.37	
GROSS PROFIT	335 300 5				
וויוטאי פפטאט	115,927.28	100.00	607,319.35	98.63	
*** EXPENSES ***					
DENT - DEFECOR OFFICE	F* A				
DENT DIODNIA OFFICE	5,000.00	4.31	25,000.00	4.06	
RENT - PHOENIX OFFICE	1,500.00	1.29	7,500.00	1.22	
RENT - PRESCOTT OFFICE RENT - PHOENIX OFFICE RENT - PHOENIX TOWER MICROWAVE SERVICE CABLE LEASE SALARIES & SALES COMM PROGRAMMING COSTS - BARTER PROGRAMMING COSTS - CASH FILM/TAPE STOCK COSTS PRODUCTION COSTS NEWS COSTS SALES COSTS	2,670.00	2.30	15,916.15	2.58	
MICKUMAVE SERVICE	1,700.00	1.47	8,500.00	1.38	
CABLE LEASE	2,200.00	1.90	11,000.00	1.79	
SALARIES & SALES COMM	28,589.81	24.66	152,693.59	04.80	
PROGRAMMING COSTS - BARTER	70,000.00	60.38	350,000.00	56.84	
PROGRAMMING COSTS - CASH	5,314.48	4.58	15,448.05	2.51	
FILM/TAPE STOCK COSTS	74.02	.06	550.74	.09	
PRODUCTION COSTS	1,228.28	1.06	1,196.31	.19	
NEWS COSTS	0.00	.00	0.00	. 0.0	
SALES COSTS	590.38	.51	0.00 1,509.64	.25	
AUTO EXPENSE	77.13	.07	999.80	. 16	
UTILITIES - PRESCOTT	2,213.76	1.91	7,473.30	1.21	
UTILITIES - PHOENIX	2,132.17	1.84	3,864.59	.63	
TELEPHONE - PRESCOTT	2,592.16	2.24	8,971.56	1.46	
TELEPHONE - PHOENIX	670.99	.58	2,566.82	.48	
EQUIPMENT RENT & LEASE PAYMENTS	72,376.76-	62.43-	0.00	• • • · · · · · · · · · · · · · · · · ·	
OFFICE SUPPLIES	150.98	.13	894.59	.15	
ADVERTISING	5,755.54	4.96	14,923.67	2.42	
LEGAL AND ACCOUNTING	0.00	.00	300.00	.05	
TECHNICAL SUPPLIES	39.59	.03	3,439.90		
CONTRACT LABOR	1,696.23	1.46	12,699.76	.56	
OUTSIDE CONSULTANT	0.00	.00		2.06 50	
TRAVEL AND ENTERTAINMENT	1,354.82	- 1.17 -	0.00	.00	
POSTAGE AND POST OFFICE BOX RENT			4,694.13	. 76	
OPERATING SUPPLIES	463.40 590.80	.40	2,090.20	. 34	
· · · · · · · · · · · · · · · · · · ·	080.00	.51	780.91	.13	

INCOME STATEMENT KUSK, INC.

PAGE 002

PREPARED FI	ROM BOOKS WITHOU	T AUDIT		
FOR PERI	OD ENDING 09/30	/88		
	CURRENT MONTH .		YEAR TO DATE	%
REPAIRS AND MAINTENANCE	365.43	.32	3,636.96	. 4.9
PROMOTION		.11	141.51	
TELE-MARKETING EXPENSE	0.00	.00	0.00	.00
JANITORIAL EXPENSE		.00		.00
DUES AND SUBSCRIPTIONS	0.00	.00	111.50	.01
KALINGS & SUKVEAS	0.00	.00	0.00	
CONVENTION EXPENSE		.00		.00 .00
FREIGHT AND CARTAGE MISCELLAMEOUS EXPENSES	1.262.08		3,094.88	. t. j.
MISCELLANEOUS EXPENSE	78.69	0.7	2,532.20	4.1
	, 13 • 12 5	. 0 /	4,234.40	.41
PAYROLL TAXES				
F.I.C.A. TAXES	2,147.07	1.85	12,234.32	7.99
FEDERAL UNEMPLOYMENT	0.00	. 0.0	546.70	.09
FEDERAL UNEMPLOYMENT STATE UNEMPLOYMENT TAXES	0.00	.00	546.70 1,585.43	. 26
	· · · · · · · · · · · · · · · · · · ·		4 / 2021+4)	• 7,0
OTHER TAXES				
LICENSES AND PERMITS	848.90	.73	5,171.70	.84
PERSONAL PROPERTY TAXES	0.00	. 00	2,865.96	.47
AUTO LICENSES	0.00	.00	0.00	.00
	***	.00	0.00	.00
INSURANCE		_		
FIRE AND LIABILITY INSURANCE	3,286.30	2.83	7,508.83	1.22
STATE COMP. INSURANCE	286.00	. 25	885 20	.14
THEOTERS INSURANCE	0.00	.00	6.445.52	1.05
KEY MAN LIFE INSURANCE	0.00	.00	7,508.83 885.20 6,445.52 2,350.00	.38
MUCTO T TORNOR	250.00	, ,		. 505
MUSIC LICENSE FEES	250.00	.22	365.00	.06
INTEREST	9.00		0 00	.00
DEPRECIATION EXP	0.00	.00	0.00	.00
AMORTIZATION EXPENSE	0.00	. 0.0	0.00	
COMPUTER SUPPLIES	37.59	.03	•	
COMPUTER REPAIRS AND MAINT.	0.00	.00	0.00	.00
DD TOD NO DETERMINE			······································	. (1()
PRIOR MO. BILLING ADJUST.	0.00		0.00	.00
BAD DEBTS		.00	0.00	.00
MOMAT GARLES				
TOTAL CASH EXPENSES	72,916.64	62.90	702,597.63	רו מור
MET CAGU PROPERTY COST				
NET CASH PROFIT/LOSS	43,010.64	37.10	95,278.28-	15 47-
TRADE OUT SALES			, = . = . = .	*
TIVUDE OUT DATED	15,602.72	13.46	118,036.03	19.17
TRADE OUT ADVERTISING				
TRADE OUT AUVERTIBING	0.00	.00	45,537.42	7.40
TRADE OUT AUTO EXPENSE	228.23	.20	1,884.89	. 3 ?
TRADE OUT TRAVEL & ENTERTAINMENT	774.05	.67	4,529.00	.74
TRADE OUT OFFICE SUPPLIES	1,708.46	1.47	4,826.06	.78
TRADE OUT SALES DISCOUNTS		.00	0.00	.00
TRADE OUT MISC. DEPRECIATION EXPENSE	1,632.00	1.41	3,608.33	.59
HERRECTATION EVOCATOR		1.25	9,548.00	1.55
DRIVECTATION EVERNE	1,448.00	1 • 20.0	2.340.00	
NET PROFIT OR (LOSS)	52,822.62	_	2,340.00	(• * • *)

Price Waterhouse



July 14, 1988

To the Board of Directors and Shareholders of KUSK, Inc.

We have examined the balance sheet of KUSK, Inc. as of April 30, 1988 and the related statements of operations, of shareholders' equity (deficit) and of cash flows for the year then ended. Our examination was made in accordance with generally accepted auditing standards and accordingly included such tests of the accounting records and such other auditing procedures as we considered necessary in the circumstances.

As discussed in Note 3, during the year ended April 30, 1988 KUSK, Inc. incurred a loss of \$952,198 and at April 30, 1988 had an accumulated deficit of \$4,260,073 and an excess of current liabilities over current assets of \$727,276. The financial statements do not include any adjustments relating to the recoverability and classification of recorded asset and liability amounts that might be necessary should KUSK, Inc. be unable to obtain additional funding in order to continue operations in its present form at current and anticipated levels.

In our opinion, subject to the effects on the fiscal year 1988 financial statements of such adjustments, if any, as might have been required had the outcome of the uncertainty referred to in the preceding paragraph been known, the financial statements examined by us present fairly the financial position of KUSK, Inc. at April 30, 1988 and the results of its operations and its cash flows for the year, in conformity with generally accepted accounting principles applied on a basis consistent with that of the preceding year.

Price Waterhouse

BALANCE SHEET APRIL 30, 1988

ASSETS

CITED	ENT ASSETS:		
Corr		\$	52,127
	counts receivable, less allowance for	Τ	32,227
(doubtful accounts of \$7,000 -		
	Trade		144,595
Dr	Barter ogram broadcast rights		9,800
	epaids and other current assets		55,977 10,427
	paras and center carrene absects		
			272,926
BUIL	DING AND EQUIPMENT		343,421
	ASSETS:		
	ogram broadcast rights, less accumulated		00.045
	amortization of \$3,250		29,245
	bt issuance costs, less accumulated amortization of \$29,052		144,754
	C licenses, less accumulated amortization of \$3,916		62,780
	a recember, rest accumulated amortization or \$5,710	~	
		\$	853,126
	LIABILITIES AND SHAREHOLDERS' EQUITY (DEFICIT)		
רנוסס:	ENT LIABILITIES:		
	tes payable to shareholder	\$	245,000
Ac	counts payable -	•	_ ,,,,,,,,
	Trade		120,769
	Barter		35,064
٨٥	Related parties		40,564 221,779
	crued interest payable her accrued expenses		10,923
	ogram broadcast rights payable		145,320
	rrent portion of obligations under capital leases		180,783
		1	,000,202
TONO	MEDA DEDM 1 11		
	-TERM DEBT, less discount of \$100,541		,960,340
OBLI	GATIONS UNDER CAPITAL LEASES, net of current portion		71,670
PREF	ERRED STOCK, AUTHORIZED 1,000 SHARES, NE ISSUED AND OUTSTANDING		
SHARI	EHOLDERS' EQUITY (DEFICIT):		
	mmon stock, voting, no par value, stated value		
	\$.055 per share, 1,000,000 shares authorized,		
	22,590 shares issued and outstanding		1,243
C1.	ass B common stock, nonvoting, no par value,		
	stated value \$.055 per share, 500,000 shares		1 // 05
	authorized, 25,552 shares issued and outstanding id-in capital	2	1,405 ,078,339
	cumulated deficit		,260,073)
			,179,086)
		\$	853,126

The accompanying notes are an integral part of these financial statements.

STATEMENT OF OPERATIONS

FOR THE YEAR ENDED APRIL 30, 1988

SALES AND OTHER REVENUES: Broadcasting revenue, less commissions of \$96,656 Barter revenue Interest income Other	\$ 818,224 990,502 29,849 15,726
COCH AND EVDENCES.	
COST AND EXPENSES: Programming and technical costs	1,251,844
Selling, general and administrative -	, ,
Salaries and related benefits	486,812
Rent	85,195
Advertising	130,683
Utilities	56,361
Bad debt expense	60,151
Travel and entertainment	26,100
Other	218,676
Depreciation and amortization	198,925
Interest expense	291,752
	2,806,499
NET LOSS	(<u>\$ 952,198</u>)

The accompanying notes are an integral part of these financial statements.

KUSK, INC.

STATEMENT OF SHAREHOLDERS' EQUITY (DEFICIT)

Total	(\$1,226,888)	(952,198) (952,198)	(\$2,179,086)
Accumulated deficit	(\$3,307,875) (\$1,226,888)	(952,198)	(\$4,260,073) (\$2,179,086
Paid-in-capital	\$2,078,339		\$2,078,339
Preferred stock	-0-		-0-
Class B Common stock	1,405		1,405
Common stock	1,243		1,243
	Balance, April 30, 1987	Net loss	Balance, April 30, 1988

The accompanying notes are an integral part of these financial statements.

STATEMENT OF CASH FLOWS

FOR THE YEAR ENDED APRIL 30, 1988

CASH F	LOWS FROM OPERATING ACTIVITIES:		
Net	loss	(\$	952,198)
Adju	stments for items not generating cash -		
	rter revenue		(990,502)
	crease in accounts receivable		34,189
	crease in program broadcast rights		18,897
De	crease in prepaids and other current assets		21,770
_	stment for items not requiring use of cash -		001 657
	rter expenses		981,657
	crease in allowance for doubtful accounts		7,000 198,925
De	preciation expense and amortization ortization of bond discount		19,459
		10	(1,479)
De To	crease in related parties and trade accounts payab crease in accrued interest payable	16	148,997
	- · ·		(19,594)
De	crease in other accrued expenses crease in program broadcast rights payable		53,200
	-	_	(479,679)
(),6	sh used in operations		(4//,0////
		_	
CASH E	LOWS FROM INVESTING ACTIVITIES:		(190,000)
CASH E	LOWS FROM INVESTING ACTIVITIES: as to related parties		(190,000) 190.000
CASH F Loan Payn	LOWS FROM INVESTING ACTIVITIES: as to related parties sents on loans to related parties		190,000
CASH F Loan Payn Purc	LOWS FROM INVESTING ACTIVITIES: as to related parties ents on loans to related parties chases of building and equipment		190,000 (56,673)
CASH F Loan Payn Purc	LOWS FROM INVESTING ACTIVITIES: as to related parties sents on loans to related parties		190,000
CASH F Loan Payn Purc	LOWS FROM INVESTING ACTIVITIES: as to related parties ents on loans to related parties hases of building and equipment at cash used in investing activities		190,000 (56,673)
CASH F Loan Payn Purc Ne	LOWS FROM INVESTING ACTIVITIES: as to related parties eents on loans to related parties chases of building and equipment at cash used in investing activities CLOWS FROM FINANCING ACTIVITIES:		190,000 (56,673) (56,673)
CASH F Loan Payn Purc Ne CASH F	LOWS FROM INVESTING ACTIVITIES: as to related parties eents on loans to related parties chases of building and equipment at cash used in investing activities CLOWS FROM FINANCING ACTIVITIES: eents on notes payable to shareholders		190,000 (56,673) (56,673) (200,500)
CASH F Loan Payn Purc Ne CASH F Payn Prin	LOWS FROM INVESTING ACTIVITIES: as to related parties ents on loans to related parties chases of building and equipment et cash used in investing activities CLOWS FROM FINANCING ACTIVITIES: ents on notes payable to shareholders acipal payments on capital lease obligations		190,000 (56,673) (56,673) (200,500) (156,012)
CASH F Paym Purc Ne CASH F Paym Prin Capi	LOWS FROM INVESTING ACTIVITIES: as to related parties aents on loans to related parties ahases of building and equipment at cash used in investing activities CLOWS FROM FINANCING ACTIVITIES: aents on notes payable to shareholders acipal payments on capital lease obligations atalization of accrued interest payable		190,000 (56,673) (56,673) (200,500) (156,012) 10,881
CASH F Paym Purc Ne CASH F Paym Prin Capi	LOWS FROM INVESTING ACTIVITIES: as to related parties ents on loans to related parties chases of building and equipment et cash used in investing activities CLOWS FROM FINANCING ACTIVITIES: ents on notes payable to shareholders acipal payments on capital lease obligations		190,000 (56,673) (56,673) (200,500) (156,012)
CASH F Loan Payn Purc Ne CASH F Payn Prin Capi	LOWS FROM INVESTING ACTIVITIES: as to related parties aents on loans to related parties ahases of building and equipment at cash used in investing activities CLOWS FROM FINANCING ACTIVITIES: aents on notes payable to shareholders acipal payments on capital lease obligations atalization of accrued interest payable		190,000 (56,673) (56,673) (200,500) (156,012) 10,881
CASH F Purc Ne CASH F Paym Prin Capi	LOWS FROM INVESTING ACTIVITIES: as to related parties ents on loans to related parties chases of building and equipment et cash used in investing activities LOWS FROM FINANCING ACTIVITIES: ents on notes payable to shareholders ecipal payments on capital lease obligations etalization of accrued interest payable et cash used in financing activities CCREASE IN CASH		190,000 (56,673) (56,673) (200,500) (156,012) 10,881 (345,631) (881,983)
CASH F Paym Purc Ne CASH F Paym Prin Capi Ne NET DE	LOWS FROM INVESTING ACTIVITIES: as to related parties ents on loans to related parties chases of building and equipment et cash used in investing activities CLOWS FROM FINANCING ACTIVITIES: ents on notes payable to shareholders acipal payments on capital lease obligations etalization of accrued interest payable et cash used in financing activities		190,000 (56,673) (56,673) (200,500) (156,012) 10,881 (345,631)

The accompanying notes are an integral part of these financial statements.

NOTES TO FINANCIAL STATEMENTS

NOTE 1 - DESCRIPTION OF THE BUSINESS:

KUSK, Inc. (KUSK), an Arizona corporation, owns and operates two commercial television stations in Arizona currently broadcasting simultaneously a mix of programs which consists primarily of professional and amateur sports events, classic movies, syndicated television shows, live national news, hobby and variety shows, religious programming and home shopping productions. Channel 7, which began broadcasting in September 1982, is an independent VHF full-power television station located in Prescott, Arizona, serving northern Arizona. Channel 27, which began broadcasting in April 1986, is an independent UHF low-power television station located in Phoenix, Arizona, serving portions of the Phoenix metropolitan area.

NOTE 2 - SIGNIFICANT ACCOUNTING POLICIES:

Program broadcast rights

Program broadcast rights provide KUSK the right to televise syndicated and other programs over the contract period. Costs of program broadcast rights are recorded in the amount of the total contract payments due over the contract period and are amortized over the contract period based on accelerated or straight-line methods, depending upon the type of program. The amortization period for program broadcast rights ranges from nine months to ten years.

Building and equipment

The building and equipment are recorded at cost. Depreciation is calculated using the straight-line method over estimated useful lives ranging from three to fifteen years. Expenditures for major renewals and betterments are capitalized, while repairs and maintenance are charged to expense. The cost and related accumulated depreciation of assets retired or disposed of are removed from the asset and accumulated depreciation accounts, and any gain or loss is recognized in the period.

Debt issuance costs

Certain costs associated with obtaining financing are being amortized using the effective interest method.

FCC licenses

FCC licenses consist of costs associated with obtaining initial construction/operating licenses from the Federal Communication Commission. The costs are being amortized on the straight-line method over forty years.

Barter transactions

KUSK engages in barter transactions in which air-time is exchanged for advertising, program broadcast rights and other merchandise or services. The fair value of merchandise and services received is included in barter revenue and the appropriate expense category, except for the fair market value of equipment received which is capitalized.

Income taxes

In December 1987 the Financial Accounting Standards Board issued Statement of Financial Accounting Standards No. 96 - Accounting for Income Taxes. SFAS 96 mandates the liability method for computing deferred income taxes. One of the principal differences from the deferred method is that changes in tax rates and laws will be reflected in income from continuing operations in the period such changes are enacted; under the deferred method, such changes were reflected over time, if at all.

Adoption of SFAS 96 is required no later than 1989, although earlier adoption is permitted. Upon adoption, the principles of the Statement may be applied retroactively through restatement of previously issued financial statements, or on a prospective basis.

KUSK did not adopt SFAS 96 during fiscal year 1988. The effect of not adopting the Statement is not material to the financial statements.

Statement of cash flows

During the year ended April 30, 1988, KUSK adopted Statement of Financial Accounting Standards No. 95 - Statement of Cash Flows.

NOTE 3 - ADDITIONAL FUNDING REQUIRED:

During the year ended April 30, 1988, KUSK incurred a loss of \$952,198 and at April 30, 1988 had an accumulated deficit of \$4,260,073 and an excess of current liabilities over current assets of \$727,276. To date, losses have been funded primarily from issuance of debt or equity securities. KUSK is currently planning a private placement offering to raise additional funds to expand its market penetration in the Phoenix, Arizona area and to provide working capital. Management believes that obtaining funding from the proposed private placement offering will enable KUSK to continue operations in its present form at current and anticipated levels.

The financial statements do not include any adjustments relating to the recoverability and classification of recorded asset and liability amounts that might be necessary should KUSK be unable to obtain sufficient additional funds to allow KUSK to continue in its present form and achieve profitable operations.

NOTE 4 - BUILDING AND EQUIPMENT:

Building and equipment at April 30, 1988 comprise the following:

Building Leasehold improvements	\$ 27,872 3,444
Broadcast equipment and transmitter tower	162,211
Furniture, fixtures and equipment Automobiles	92,150 11,220
Assets under capital leases	 894,830
	,191,727
Less: Accumulated depreciation Accumulated amortization on	(141,158)
capital leases	 <u>(707,148</u>)
	\$ 343,421

The transmitter tower and building are located on land leased from the U.S. Forest Service for a nominal amount paid annually.

During the year ended April 30, 1988, \$43,391 was charged to depreciation expense and \$126,100 was charged to amortization of capital leases.

NOTE 5 - NOTES PAYABLE TO SHAREHOLDER:

KUSK issued two notes for \$200,000 and \$45,000 to a 62.5% Class B Common Stock shareholder. The notes are payable upon demand and accrue interest at prime and prime plus 1% per annum, respectively. Accrued interest on the notes at April 30, 1988 was \$59,059 and interest expense for fiscal year 1988 was \$20,356. The applicable prime rate at April 30, 1988 was 8.5%.

NOTE 6 - LONG-TERM DEBT:

KUSK borrowed \$50,000 from a 4.4% Common Stock shareholder. The note was payable upon demand and accrued interest at 10% per annum. Accrued interest on the note at April 30, 1988 was \$10,881. On July 6, 1988 the note along with the accrued interest to date was exchanged for 823 shares of Common Stock at a value of \$75 per share. Accordingly, the note and related accrued interest has been classified as long-term debt at April 30, 1988.

On March 13, 1987 KUSK issued \$2,000,000 of 9.5% Convertible Subordinated Debentures (the Debentures) to a 28.1% Class B Common Stock shareholder for \$1,880,000. The discount of \$120,000 is being amortized using the effective interest method. At least \$1,000,000 of the debentures must be redeemed by December 31, 1992 with the remaining principal balance due January 1, 1994. In accordance with a

Modification Agreement dated April 21, 1988, as amended June 16, 1988 and July 7, 1988, interest at 9.5% per annum for the fourteen month period ended September 1, 1988 is payable on that date and monthly thereafter. The Debentures are redeemable, at the option of KUSK, at percentages ranging from 104.5% of the original principal balance at January 1, 1990 to 100% of the original principal balance at January 1, 1992 and thereafter. The Debentures are unsecured and subordinated to all debt except for shareholder debt.

The Debentures are subject to certain covenants including requiring the issuance of additional common stock and incurrence of additional indebtedness to be approved by the debentureholders. In addition, effective January 1, 1989 KUSK must maintain specified cash flows.

In accordance with an amendment to the Modification Agreement effective June 16, 1988, the Debentures are convertible into shares of Class B Common Stock of KUSK at a conversion price of \$75 per share during the fiscal year ending April 30, 1989 if 75% or more of the outstanding Debentures are converted, at a conversion price of \$85 per share during the fiscal year ending April 30, 1990 if 25% or more of the outstanding Debentures are converted and at a conversion price of \$95 per share thereafter or with respect to conversions of fewer than the number of Debentures provided for above. Prior to the amendment, the Debentures were convertible into Class B Common Stock at a rate of \$100 per share. Exercise of conversion rights for holders of Debentures who are foreign nationals or entities is subject to compliance with the Communications Act.

Accrued interest on the Debentures at April 30, 1988 was \$158,333 and interest expense for fiscal year 1988 was \$190,000.

In connection with the issuance of the Debentures, the debentureholder received warrants to purchase 2,000 shares of Class B Common Stock at \$100 per share. The warrants expire on March 13, 1992. As of April 30, 1988 the warrants have not been exercised.

Future annual minimum principal maturities of long-term debt are as follows:

For the year ended

April 30,	
1989	\$ -0-
1990	-0-
1991	-0-
1992	-0-
1993	1,000,000
thereafter	1,000,000
	\$2,000,000

The above table excludes the note payable exchanged for Common Stock on July 6, 1988.

NOTE 7 - LEASES:

KUSK has entered into both capital and operating leases. The capital leases are for broadcast and telephone equipment and have been capitalized in accordance with generally accepted accounting principles. Certain covenants within the leases provide for acceleration of the payments in the event of default as defined by the agreement.

The operating leases are for land, equipment and office space and have remaining lease terms of one to four years. Rent expense on operating leases was \$153,943 for the year ended April 30, 1988.

Minimum rental payments due under the leases described above are as follows:

	Year ending April 30,	Capital <u>leases</u>	Operating leases
	1989 1990 1991 1992	\$218,237 73,994 453	\$159,276 114,396 103,864 75,900
Total	minimum lease payments	292,684	\$453,436
Less:	Executory costs	(14,112)	
Net m	lnimum lease payments	278,572	
Less:	Amount representing interest	(26,119)	
	nt value of net num lease payments	252,453	
Less	current portion	(180,783)	
		\$ 71,670	

The operating lease amounts noted in the table above exclude a month-to-month lease for office space at \$1,500 per month with a related party (see Note 9).

NOTE 8 - INCOME TAXES:

No provision for income taxes is necessary for the year ended April 30, 1988 due to the net loss which is available only as a carryforward at April 30, 1988. The following net operating loss carryforwards are available to offset future taxable income and income taxes:

Year ending April 30,	Financial	Tax
1997 1998 1999 2000 2001 2002 2003	\$ 80,863 653,029 585,681 660,664 591,865 735,773 952,198 \$4,260,073	\$ 54,196 626,354 559,006 633,989 579,744 722,505 939,328 \$4,115,122

The differences between the net operating loss amounts are primarily attributable to the differences in recognition of income and expense for financial and tax reporting purposes.

NOTE 9 - RELATED PARTY TRANSACTIONS:

None of the executive officers or directors of KUSK accrued or were paid compensation in any capacity for the year ended April 30, 1988. The President, however, does receive the use of an automobile through barter transactions. Approximately \$10,000 in barter revenue and expense was recorded for the auto use during fiscal year 1988.

KUSK subleases its Phoenix, Arizona offices, shares personnel and contracts advertising and travel services from companies controlled by an officer and shareholder. The sublease is a month-to-month agreement and may be cancelled by either party with 30 days' notice. The monthly rate is \$1,500.

KUSK also leases its Prescott, Arizona facilities from an officer and shareholder. The lease is a five-year agreement expiring January 1992 and provides a monthly rental of \$6,900, which includes taxes, insurance, utilities and maintenance. If the aforementioned expenses exceed \$1,900 per month, KUSK is required to pay the excess.

Accounts payable to related parties associated with these agreements at April 30, 1988 were \$40,564 and expenses recorded under these agreements during fiscal year 1988 were \$122,303. Future minimum rental payments for the Prescott office are included in the operating lease column in Note 7.

During the year ended April 30, 1988, KUSK loaned and received full payment on a \$190,000 loan at 10% interest to a company controlled by a shareholder and officer. Interest income recorded on this loan for the year ended April 30, 1988 was \$8,976.

NOTE 10 - EMPLOYEE INCENTIVE STOCK OPTION PLAN:

In 1986 KUSK adopted an Employee Incentive Stock Option Plan (the Plan) to provide for the issuance of options qualifying as "incentive stock options" as that term is defined in the Internal Revenue Code. KUSK has reserved 1,872 shares of Class B Common Stock for issuance upon exercise of the options which may be granted pursuant to the Plan. Eligible employees include KUSK's general manager, program director, sales manager and chief engineer. Options will be granted with an exercise price no less than 100% of the fair market value of the stock or in the case of an employee holding more than 10% of the voting power of all classes of stock of KUSK at an exercise price of 110% of such fair market value. Issuance of the options and the terms thereof will be at the discretion of the Board of Directors. No option will be exercisable for a period in excess of ten years from the date of its grant. As of April 30, 1988 no options have been granted under the Plan.

NOTE 11 - COMMON STOCK:

The Class B Common Stock shareholders have the right to convert their shares into voting stock of KUSK; the voting rights provided by the Articles of Incorporation would be subject to the provisions of the Communications Act, as amended, and the rules and regulations of the FCC. The exercise of the conversion or voting rights provided in the Articles may be conditioned upon obtaining the prior approval of the FCC.

All shareholders have entered into a Restrictive Agreement (the Agreement), which provides that any shareholder desiring to sell, transfer, encumber or otherwise dispose of all or any portion of his shares, first must offer to sell the shares to KUSK; or in the event KUSK does not accept the offer, to the other shareholders. The Agreement requires that any person, firm or entity not a party to the Agreement who acquires shares of KUSK's stock first must execute and deliver to KUSK an agreement to be bound by all the terms and conditions of the Restrictive Agreement. Failure to do so will preclude such person, firm or entity from becoming a shareholder of KUSK. The Agreement further provides for mandatory redemption following the death of any individual shareholder, at the then current agreed value per share as shown on a valuation statement or an appraised value per share. The redemption price will be payable in four equal annual installments together with annual payments of interest on the unpaid balance at the rate of 10% per annum, unless any portion of the redemption price is derived from insurance proceeds

REAL ESTATE OPTION

The studios and Prescott offices of KUSK-TV are housed in a 5,857 square foot building at 3211 Tower Road in Prescott.

The land and building are owned by William H. and Ronna L. Sauro. The Sauros lease the facility to KUSK, Inc. for a net of \$5,000 per month.

The facility was built from the ground up as a television studio, including 22' high ceilings in the main studio area.

The improvements are on a 53,000 square foot lot in a masterplanned community in the Northern part of Prescott known as Sandretto Hills.

The station facility cost approximately \$510,000 to build.

The property was appraised in 1984 as follows:

Value as an office or industrial building: \$370,000 Value as a TV studio: \$475,000 to \$525,000.

The Sauros would be willing to sell the property to the buyer of the assets of KUSK, Inc. for \$400,000 or lease with an option to purchase.

This transaction would be separate from the bidding for KUSK-TV.

ARIZONA VALUATION SERVICES

REAL ESTATE APPRAISING AND CONSULTING

JAMES H. RIDDLE, SRPA

107 NORTH CORTEZ SUITE 103
PRESCOTT. ARIZONA 86301
AREA (602) 445-5021

Investment Estate

Commercial Residential

November 12, 1984

Mr. Bill Sauro, President Creative Advertising P. O. Box 391 Phoenix, AZ 85001

Re: Real estate located at 3207 Tower Dr., Prescott, Arizona

Dear Mr. Sauro,

In accordance with your request of September 26, 1984 I have made an inspection and appraisal of the referenced property for the purpose of estimating its market value as of November 1, 1984.

As a result of the appraisal, I estimate the value to be:

THREE HUNDRED SEVENTY THOUSAND DOLLARS

(\$370,000.00)

Value reported is market value as defined within the report, in fee simple and assuming a good and marketable title. The valuation is for cash or its equivalent.

The descriptions, data, calculations, etc., on which the conclusion is based, are outlined in the following thirty three pages.


I have not performed an appraisal to determine the property's value as a television broadcasting studio. Assuming that such a use is a good use of the property, and assuming further that there would be no functional or locational obsolescence, it is my belief that if an appraisal were made, the final value estimate would probably be in the range of approximately \$475,000 to \$525,000. It should be clearly understood that the foregoing range of value approximated is subject to adjustment upon completion of an appraisal for TV studio purposes.

Thank you for the opportunity to be of service.

Sincerely,

James H. Riddle, SRPA

PHOTOGRAPH OF SUBJECT PROPERTY



Front View of Building (looking northeasterly)

NOTE: The above photograph and all other photographs within were taken November 1, 1984 by the appraiser.

JAMES H. RIDDLE, SRPA

received by KUSK, in which event proceeds are to be paid as soon as possible after receipt by KUSK. If a new valuation statement has not been adopted within one year prior to the date of the shareholder's death, then the redemption price for the deceased shareholder's share will be the appraised value per share. These provisions are not applicable to the shares to be issued upon conversion of the Debentures and the shareholders subsequently have agreed to a termination of these provisions upon the conversion of 5% or more of the outstanding principal amount of the Debentures or upon exercise of 5% or more of the Warrants. See Note 6 for further discussion of the Debentures and Warrants.

NOTE 12 - SUBSEQUENT EVENTS:

During June 1988 KUSK borrowed from its President \$50,000 at a 10% per annum interest rate, payable on or before June 10, 1989 or upon any sale of KUSK or its television station licenses, whichever may occur first. The note is unsecured and subordinated to the Debentures.

See Note 6 for discussion of transactions subsequent to April 30, 1988 affecting long-term debt.

PURPOSE

The purpose of this appraisal is to form an opinion of the fair market value of the subject property on an all cash basis as of November 1, 1984 the appraisal date.

The real estate interest appraised is of that of ownership in fee simple, and the property is appraised as if free and clear, without liens and encumbrances.

The Supreme Court of the State of Arizona interprets the definition of fair market value to be the highest price estimated in terms of money which the land would bring if exposed for sale in the open market, with reasonable time allowed in which to find a purchaser, buying with knowledge of all the uses and purposes to which it was adapted and for which it is capable. (Mandl v. City of Phoenix, 41 Ariz. 351, 18 P.2d 271).

Implicit in this definition is the consummation of a sale as of a specified date and the passing of title from seller to buyer under conditions whereby:

- 1. buyer and seller are typically motivated.
- 2. both parties are well informed or well advised, and each acting in what he considers his own best interest.
- 3. a reasonable time is allowed for exposure in the open market.
- 4. payment is made in cash or its equivalent.
- 5. financing, if any, is on terms generally available in the community at the specified date and typical for the property type in its locale.
- 6. the price represents a normal consideration for the property sold unaffected by special financing amounts and/or terms, services, fees, costs, or credits incurred in the transaction. (Source: Real Estate Appraisal Terminology, Byrl N. Boyce, 1982)

PROPERTY IDENTIFICATION

Type of Property: Commercial

Location:

3207 Tower Drive, Prescott, AZ 86301

Assessor's Parcel No: 106-08-15

Legal Description: Lot 7 SANDRETTO HILLS PHASE ONE

-----JAMES H. RIDDLE, SRPA---

SITE ANALYSIS

The subject site is indicated on the map on the opposite page. is described as follows:

Frontage:

74.52' + 63.56' = 138.08' on the east side of

Tower Road

262.34' on the north side of the property Depth:

(maximum depth = 285' approximately)

Size: 53,000 sq. ft. approximate

Irregular (see map) Shape:

Street Improvements: Tower Road is asphalt paved and includes

concrete curbs, and gutters.

Utilities: All available including city water and sewer,

> electric by Arizona Public Service, natural gas by Southern Union Gas Co., and telephone by

Mountain Bell.

Building site and parking areas have been leveled; balance of property slopes to benched | Topography:

boundaries as necessary

Access: Satisfactory (from Tower Road only, no alleys)

Encroachments: None apparent.

Hazards: None apparent; the property is not located in a

100 year floodplain as designated on "Flood

Boundary and Floodplain Map - FP16".

Other Detriments: None apparent.

Zoning: Industrial Buffer District (IBD) and Industrial A District by the City of Prescott. IBD zoning

prevails due to its being the majority portion

of the property (See Highest and Best Use).

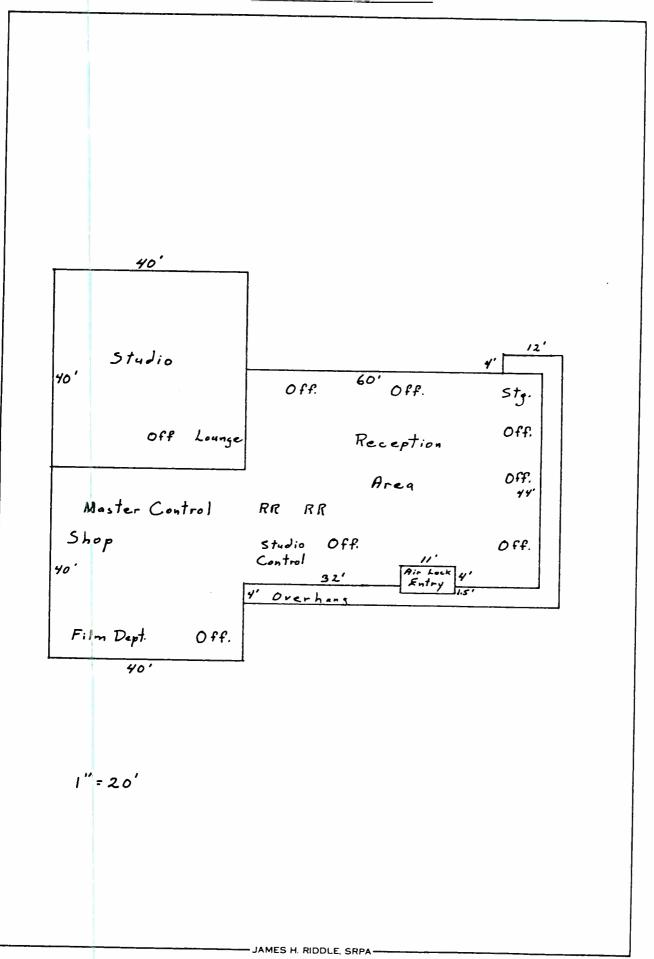
Deed Restrictions: Includes provisions for maintenance of common landscaped areas, re-platting, architectural

plan review, building heights, loading dock location and screening, screening roof-mounted air conditioning and heating units, materials (appears to exclude frame and metal exteriors),

construction start up and completion times, setback requirements, use of open screening storage areas, parking, paving of

parking areas, maintenance of improvements, weeds, waste control, signs, and lighting.

- JAMES H. RIODLE, SRPA-



IMPROVEMENTS ANALYSIS

The sketch to the left was prepared by by the appraiser after physically taking exterior measurements of the building on Nov. 1, 1984.

The construction and materials are outlined as follows:

Age: Construction began in November, 1981 and was

completed in February, 1982 (three months).

Building Area: 5,857 sq. ft. including the front entry. The

building is approximately 12' high except for the 1,600 sq. ft. studio area which is about

22' high.

Foundation: Concrete block stem walls.

Exterior Walls: 8" concrete block; upper 8' section of studio

is stuccoed.

Interior Walls: Drywall on furring strips; either textured or

wallpapered.

Roof: Flat roof design with built up roofing.

Insulation: Fiberglass batts in walls and ceilings.

Floors: Concrete with carpeting in office areas, vinyl

in Master Control areas, and painted concrete

in studio.

Partitions: Drywall, mostly textured, some wallpaper.

Ceilings: Drywalled and textured except for studio which

has exposed fiberglass batts (for sound

control).

Trim: Good in office areas

Doors: Good quality wood and glass front entrance

doors; stock hollow core interior doors; one 10'x10' roll-up steel overhead door to studio.

Windows: 64 sq. ft. skylight in reception area; metal

sashed double glazed fixed front windows.

Heating & Cooling: Gas fired forced warm air central heating; air

conditioning throughout.

Wiring: 110/220 volt in conduit.

Lighting: Fluorescent fixtures recessed in ceilings.

- JAMES H. RIDDLE, SRPA-