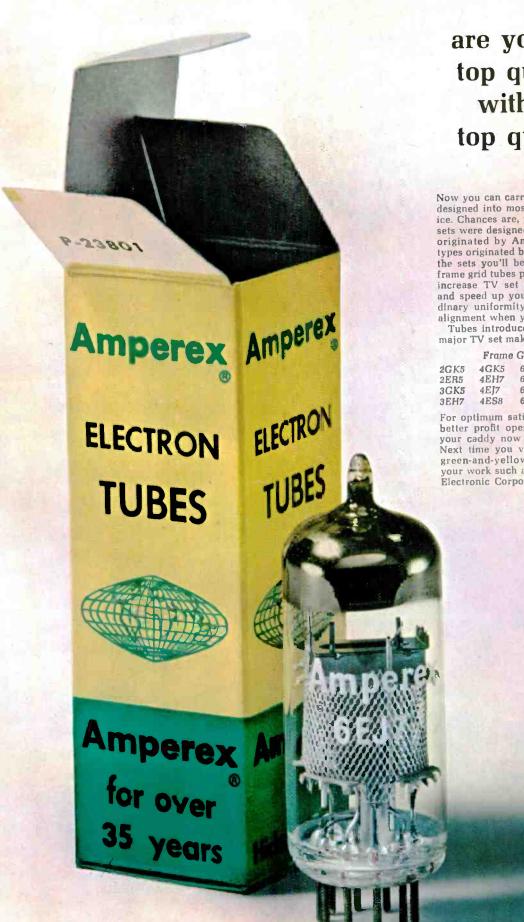
ELECTRONIC TECHNICIAN



Annual Directory and Parts Issue



are you replacing top quality tubes with identical top quality tubes

Now you can carry the identical tubes that you find designed into most of the quality TV sets you service. Chances are, you were not aware that these TV sets were designed around special Frame Grid tubes originated by Amperex and that even more tube types originated by Amperex are being designed into the sets you'll be handling in the future. Amperex frame grid tubes provide 55% higher gain-bandwidth, increase TV set reliability by simplifying circuits and speed up your servicing because their extraordinary uniformity virtually eliminates need for re-alignment when you replace tubes.

Tubes introduced by Amperex, currently used by major TV set makers include:

	Frame	Grid		Oti	hers
2GK5	4GK5	6GK5	6EH7	6AL3	9A8
2ER5	4EH7	6ES8	6EJ7	6BL8	15CW5
3GK5	4EJ7	6ER5	6HG8	6BQ5	16AQ3
3EH7	4ES8	6FY5	7HG8	12AX7	27GB5

For optimum satisfaction for your customers and a better profit operation for yourself, make room in your caddy now for these matchless-quality tubes. Next time you visit your distributor, look for the green-and-yellow boxes and enjoy confidence in your work such as you never have before. Amperex Electronic Corporation, Hicksville, L. I., New York.

BIG-SYSTEM MUSCLE...



SMALL-SYSTEM PRICE!

NEW JERROLD Challenger TV DISTRIBUTION SYSTEM

ENGINEERED FOR THE NEW COLOR-TV ERA

- Designed for TV shops, dealers' showrooms, small apartments and motels
- Feeds up to 32 TV and FM sets
- No controls or adjustments
- New "Quick-Disconnect" plug-in outlets

Here's the distribution system to sell to TV and FM dealers for their color-TV showrooms... perfect too for the small apartment building or motel that's been needing an antenna system but couldn't afford one before. It's also ideal for your own service shop.

The JERROLD "Challenger" Amplifier, Model ACL-200, delivers 20db minimum gain over the low band, 19db over the high band. Flat response—unique in a low-price amplifier, but necessary for good color TV. Easy to install, no controls to adjust. Famous JERROLD quality is built in to stay.

MODEL ACL-200, \$38.97 Net.

See your JERROLD distributor or write Jerrold Electronics, Distributor Sales Division, Philadelphia 32, Pa.



New 4- and 8-way nighisolation networks.



New crown-washer screw terminals for stripped or unstripped twin lead.



Exclusive "Gamma" chassis fittings for quick disconnect of any set.



A subsidiary of THE JERROLD CORPORATION for more details circle 36 on post card

SENCORE

SIMPLIFIES COLOR SERVICING

NEW! CA122 COLOR CIRCUIT ANALYZER

A simple approach to a complex problem

Here is an instrument that is designed to eliminate the guess-work in color TV servicing. A complete analyzer that provides all required test patterns and signals for testing from the tuner to the tri-color tube. Additional analyzing signals for injection at each stage including audio, video and sync, brings to life a truly portable and practical TV analyzer for on the spot service; virtually obsoleting other analyzers with the advent of color. Sencore's simplified approach requires no knowledge of I, Q, R-Y, B-Y, G-Y or other hard to remember formulas. The CA122 generates every signal normally received from the TV station plus convergence and color test patterns.

The CA122 offers more for less money:

TEN STANDARD COLOR BARS: The type and phase that is fast becoming the standard of the industry. Crystal controlled keyed bars, (RCA type) as explained in most service literature, offer a complete gamut of colors for every color circuit test.

WHITE DOTS: New stabilized dots, a must for convergence, are created by new Sencore counting circuits.

CROSS HATCH PATTERN: A basic requirement for fast CRT convergence.

VERTICAL AND HORIZONTAL BARS: An added feature to speed up convergence, not found on many other color generators

SHADING BARS: Determines the ability of the video amplifier to produce shades (Y Signal) and to make color temperature adjustments. An important feature missing on other generators.

COLOR GUN INTERRUPTOR: For fast purity and convergence checks without upsetting color controls. Insures proper operation of tri-color guns, preventing wasted time in trouble shooting circuits when CRT is at fault.



a money maker for black and white TV servicing

ANALYZING SIGNALS: RF and IF signals modulated with any of the above patterns for injection into grid circuits from antenna to detector. IF attenuator is pre-set for minimum signal for each IF stage to produce pattern on CRT thus providing a check on individual stage gain. Sync and video, plus or minus from 0 to 30 volts peak to peak, have separate peak to peak calibrated controls for quick checks on all video and sync circuits. Crystal controlled 4.5 mc and 900 cycles audio simplify trouble shooting of audio circuits.

NEW ILLUMINATED PATTERN INDICATOR: A Sencore first, offering a rotating color film that exhibits the actual color patterns as they appear on color TV receivers. Locks in with pattern selector control.

You'll pay more for other color generators only.

NEW! PS120 PROFESSIONAL WIDE BAND OSCILLOSCOPE

A portable wide band 3 inch oscilloscope for fast, on-the-spot testing. An all new simplified design brings new meaning to the word portability...it's as easy to operate and carry as a VTVM. Though compact in size, the PS120 is powerful in performance: Vertical amplifier frequency response of 4 MC flat, only 3 DB down at 7.5 MC and usable to 12 MC, equips the technician for every color servicing job and the engineer with a scope for field and production line testing. AC coupled, with a low frequency response of 20 cycles insure accurate low frequency measurements without vertical bounce. Sensitive single band vertical amplifier; sensitivity of .035 volts RMS for one inch deflection saves band switching and guessing. Horizontal sweep frequency range of 15 cycles to 150 KC and sync range from 15 cycles to 8 MC (usable to 12 MC) results in positive "locking" on all signals. New exclusive Sencore features are direct reading peak-to-peak volts—no interpretation; dual controls to simplify tuning; lead compartment to conceal test leads, jacks and seldom used switches. Rear tilt adjustment angles scope "just right" for easy viewing on bench or production line.

Size: 7"w x 9"h x 1114"d. Weight: 12 lbs.



A must for servicing color TV in the home . . . lowest priced broad band scope. All hand wired — all American made

SENCORE, ADDISON, ILLINOIS

- - - for more details circle 52 on post card

WORLD'S LARGEST ELECTRONIC TRADE **CIRCULATION**

ELECTRONIC TECHNICIAN

RON	KIPP

Publisher

VICTOR L. BELL

Editorial Director

JACK HORRS

Managing Editor

WARREN CREWS ALEX ORR

Technical Editor

JERROLD PATTERSON

Assistant Editor Assistant Editor

EARL HINTZ MAGGIE KANE Production Manager

JIM GHERNA

Advertising Production

JERRY WHITTLESEY

Art Director

FTHEL NASH

Circulation Manager Circulation Fulfillment





OJIBWAY PRESS, Inc.

Ojibway Building Duluth 2, Minn.

AREA CODE 218 727-8511

NEW YORK: Ron Kipp, 480 Lexington Ave., New York 17, N. Y. TN 7-0011

CHICAGO: William Klusack, 221 N. LaSalle St., Chicago 1, III. CE 6-1600

CLEVELAND: Arnold T. Suhart, 6207 YE 2-6666 Cleveland, Ohio.

LOS ANGELES: Boyd B. Garrigan, 1145 W. Sixth St., Los Angeles 17, Calif. HU 2-2838



Copyright 1963 by Ojibway Press, Inc., Duluth 2, Minn. Reproduction and reprinting prohibited except by written authorization of the publication.

If you have a change of address or a question about your subscription, write: ELECTRONIC TECHNICIAN, Circulation Department, Ojibway Building, Duluth 2 Minnesota. BE SURE TO SEND ALONG THE ADDRESS LABEL FROM YOUR MOST RECENT ISSUE.

May • 1963 Vol. 77 • No. 5

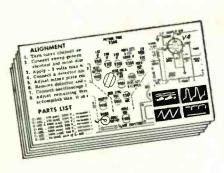
COVER: This issue's cover showing Zenith's color TV chassis was photographed by the Zenith Sales Corp. Key components are shown with the "400" remote control receiver and "Gold Video Guard Turret Tuner" in the foreground. This month, the industry's largest show, the 1963 Electronic Parts and Distributors Show, will be held in Chicago. In this issue you will find a directory of the manufacturers with displays at the show as well as a complete directory of manufacturers in the industry.

CONTENTS

Letters to the Editor	24
Manufacturers Technical Digest	31
Editor's Viewpoint	
TV Flyback Replacement Problems by Irr Tjomsland	
FM on Telstar	38
Replacement Controls	
Transistorized UHF TV Tuner	
Harmonic Voltages in Complex Waveforms by Robert Middleton	42
TV B+ Problems	43
by E. M. Frickert	
Color Coded Service Literature by Bob Cornell	46
Why So Many New Tubes by Arthur Overstrom	
L & C Measurements With Standard Equipment	52
Picture Tube Identification and Interchangeability	53
Shop Hints	54
by John F. Cullen, Noble C. Travis, Dennis Buhrmann, Elio J. Calalet, Laf Kisor and Al Malakoff	
	56
by Homer H. Whitehead, Frank A. Salerno and Howard Keilholtz 1963 Parts Show Preview	60
1963 Manufacturers Directory	
Technical Societies & Industry Associations	
Electronic Schools	
Free Literature	
New Products	
Advertisers Index	
Advertisers illingy	70

TEKFAX





AIRLINE: TV Chassis Models GTM1583A, 2583A

CORONADO: TV Chassis Model TV2-9442A

RCA: TV Chassis Models KC\$ 143 A & B

TRUETONE: TV Chassis 2DC1300C, -02C, 2DC1301C, -03C

ZENITH: Transistor Portable Radio Model Royal SOL, Chassis 6KT40Z1





ITT BATTERIES

ITT TUBES

GET EXTRA PROFIT MARGIN AND FULL CONSUMER ACCEPTANCE WITH THESE FOUR ITT LINES





ITT WIRE & CABLE

ITT TRANSISTOR RADIOS



"To remain competitive today, dealers must have access to worldwide sources of manufacture of many lines," says L. J. Battaglia, president of ITT Distributor Products Division.

You no longer have to make the choice between an extra profit margin and a brand name respected by your customers when buying tubes, batteries, wire and cable, and transistor radios.

Now, the worldwide facilities of ITT and your ITT Distributor bring you these four complete lines...each carrying the nationally-known ITT label...each priced to give you extra profit margin.

Each product line contains the *right* models and types and the *right* prices to give you maximum profit.

TUBES: a comprehensive receiving tube line for entertainment use. Batteries: penlites, C, D, and 9-volt miniatures, poly-packed in display box and pegboard assortments. Wire and cable: a com-

plete line of wire and cable including twin-lead, coax, multi-conductor cable as well as most popular commercial and MIL-spec types from ITT-Royal and ITT-Surprenant facilities.

TRANSISTOR RADIOS: a full line from 6-transistor shirt pocket to AM-FM-SW long range models in regular step-ups.

Other ITT product lines—ITT capacitors, semiconductors, speakers, intercoms—also available. Still more will soon be added from ITT worldwide facilities and divisions and subsidiaries recently acquired in the United States.

Contact your ITT Distributor or write for full details. ITT Distributor Products Division, International Telephone and Telegraph Corporation, Box 99, Lodi, New Jersey.

- - for more details circle 34 on post card



MAKING ROOM AT THE TOP



AC VTVM & AMPLIFIER #250

NEW RENGINEERING Kit \$49.95 Wired \$79.95

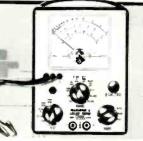
Phenomenally good AC VTVM, bound to make room for itself at the top of the professional market. 12 ranges from 1 mv to 300 V full-scale, 10c-600kc ±0 db response, 10 megohms input impedance, ±3% of full scale accuracy. At the flick of a switch, the internal wide-band amplifier is available for external use. Provides 8c-800kc ±0 db response, 5 VRMS output, 5 kilohm output impedance, gain control, noise -40 db. Regulated power supply, frame grid tubes.

AC VTVM #255

Kit \$44.95 Wired \$72.95

All the precision VTVM facilities of the #250, less the external use of the wide-band amplifier.






TRANSISTOR AND CIRCUIT TESTER #680 Kit \$25.95

Wired \$39.95

Measure ICEO, ICBO & dcß directly, acß indirectly, without charts or special settings—plus all dc volts, currents, and resistances needed to service transistor equipment. 50 μ A, $3\frac{1}{2}$ " face meter movement provides sensitivity and scale length necessary for accurate measurements. Built-in 20,000 ohms/volt VOM facilities let you work on transistor equipment with minimum equipment tie-up.



IN-CIRCUIT CAPACITOR TESTER #955 Kit \$19.95 Wired \$39.95

Leave those capacitors where they are! Without unsoldering:

- check for shorts (even in the presence of as little as 1 ohm shunt resistance)
- -check for opens (determine the presence of as little as 5mmf in the circuit), and to confirm open indication . . .
- -measure capacitance with $\pm 10\%$ accuracy between 0.1 mf and 50 mf
- -measure RC product, convertible into dissipation or power factor

Also New From EICO:



Battery Eliminator and Charger Kit \$43.95 Wired \$52.95



AC Bench Supplies Model 1073-Kit \$35.95 Wired \$47.95 Model 1078-Kit \$42.95 Wired \$54.95



AC Volt-Watt Meter #261° Kit \$49.95 Wired \$79.95

*Formerly designated as #260.

Add 5% in the West

For complete catalog of over 106 EICO kits and wired units—hi-fi, test equipment, citizens radio, ham gear-plus name of nearest distributor, write to dept. ET-5 EICO ELECTRONIC INSTRUMENT CO., INC., 3300 NO. BOULEVARD, L.I.C. 1, N. Y. Export Dept, Roburn Agencies Inc. 431 Greenwich St., New York 13, N. Y.

- - - for more details circle 27 on post card

LETTERS TO THE EDITOR

Your story on the LPV antenna. appearing in the March issue, states that this antenna "is unique in that it maintains essentially constant impedance across the full band width of the antenna."

We would like to point out that this statement is not correct. This feature is not unique to this antenna and — as a matter of fact — did not even originate with it.

Constant impedance across the VHF band made its first commercial appearance in the TW Antenna introduced by Channel Master in 1956. Our technical literature for that antenna stated, among other things, "the patented Traveling Wave principle provides equal flow of current in all dipoles and optimum impedance on all channels." This claim was supported by a detailed technical explanation including Smith charts on which impedance characteristics were plotted.

This quality was refined still further in our Crossfire antenna, introduced in 1961. The great popularity of the TW Antenna, followed in turn by the newer Crossfire models, attests to the high level of their performance.

HAROLD HARRIS, VICE PRES. Sales and Engineering Channel Master Corp. Ellenville, N. Y.

 See the clarification of the LPV article on page 36.—Ed.

Don't Take Chances

A few days ago I received a bulletin through the mail from (company name withheld). They have some fantastic savings on tubes. I was showing this to a friend of mine and he told me that their tubes were factory seconds or rejects. They do not state that these tubes are seconds or rejects. To quote their statement: "All tubes are commercial grade, tested and guaranteed for 15 months against all defects except breakage and filament burnout."

I would like to know if this company actually sells first line tubes

the HIDDEN 600*



WORLD FAMOUS PERFORMERS

*The "Hidden 600" are Sprague's behind-the-scenes staff of 600 experienced researchers who man the largest research organization in the electronic component industry and who back up the efforts of some 8,500 Sprague employees in 26 plants.

DIFILM BLACK BEAUTY

MOLDED TUBULAR CAPACITORS



The world's most humidity-resistant molded capacitors. Dual dielectric—polyester film and special capacitor tissue—combines best features of both. Exclusive HCX® solid impregnant produces rock-hard section—nothing to leak, or drip. Tough case of non-flammable phenolic—cannot be damaged in handling.

DIFILM ORANGE DROP

DIPPED TUBULAR CAPACITORS

Especially made for exact, original replacement of radial-lead tubulars. Ideally suited for printed wiring boards. Dual dielectric combines the best features of both polyester film and special capacitor tissue. Exclusive HCX® solid impregnant—no oil to leak, no wax to drip. Double dipped in bright orange epoxy resin to beat heat and humidity.





The most dependable capacitors of their type. Built to "take it" under torrid 185°F (85°C) temperatures—in crowded TV chassis, sizzling auto radios, portable and ac-dc table radios, radio-phono combinations, etc. Hermetically sealed in aluminum cases for exceptionally long life. Withstand high surge voltages. Ideal for high ripple selenium rectifier circuits.

ATOM!



ELECTROLYTIC CAPACITORS

The smallest dependable electrolytics designed for 85°C operation in voltages to 450 WVDC. Small enough to fit anywhere, work anywhere. Low leakage and long shelf life. Will withstand high temperatures, high ripple currents, high surge voltages. Metal case construction with Kraftboard insulating sleeve.

GERA-MITE GERAMIC GAPAGITORS



Tiny, tough, dependable in practically every application. Low self-inductance of silvered flat-plate design gives improved by-pass action in TV r-f circuits. Higher self-resonant frequency than tubular ceramics or micas. Tough moisture-proof coating. Designed for 85°C operation.


NOW APPEARING DAILY AT YOUR FAVORITE SPRAGUE DISTRIBUTOR!

For a permanent reference to this world-renowned galaxy of star performers, ask your Distributor for a copy of Sprague's handy Hanging Wall Catalog C-457, or write Sprague Products Company, 65 Marshall Street, North Adams, Massachusetts.

- - - for more details circle 54 on post card

Now with New Features For Added Versatility





RCA WO-91A 5-INCH **OSCILLOSCOPE**

New 2-Stage Sync Separator Simplifies Checking TV Horizontal and **Vertical Sweep Synchronization**

This popular RCA 5-inch scope now at your distributor's includes a new feature to simplify TV servicing: a built-in two-stage sync separator. This circuit, connected in the preset TV "H" and "V" positions, provides exceptionally solid lock-in action on composite TV signals.

Other "PLUS" Features:

- . 5-Inch screen with high resolution
- Dual bandwidth (4.5 Mc with 0.053 volt rms/ in. sensitivity; 1.5 Mc with 0.018 volt rms/ in. sensitivity)
- Internal calibrating voltage and calibrated
- Includes special direct/low capacitance shielded probe and cable

\$24950*

factory-wired and calibrated

SEE THEM BOTH AT YOUR AUTHORIZED RCA TEST EQUIPMENT DISTRIBUTOR.

*User Price (Optional)

RCA WV-98C SENIOR VOLTOHMYST®

New 0.5 Volt Full-Scale DC Range for Testing Transistor Circuits

Now you can check the low voltages used in transistor circuits even more accurately with the latest model of the famous RCA Senior Volt0hmyst.

The new "C" version of this time-tested instrument includes a high-sensitivity range that provides full-scale deflection at only one-half volt DC!

Other "PLUS" Features:

- Easy-to-read 61/2" meter face
- 200-µa meter movement with less than 1% tracking error
- Precision multiplier resistors accurate to
- Meter electronically protected against burnout
- Separate color-coded peak-to-peak and rms voltage scales
- Die-cast aluminum case with leather carrying handle

MEASURES:

DC volts, 0.02 to 1500 volts AC volts, 0.1 to 1500 volts rms or 0.2 to 4200 volts peak-to-peak Resistance, 0.2 ohm to 1000 megohms

\$7950* factory-wired and calibrated

RCA ELECTRON TUBE DIVISION, HARRISON, N.J.



The Most Trusted Name in Electronics

or not. If they do not I would like to know what it is they sell. I think a lot of service technicians would be interested in their line if they sell top quality merchandise.

MARVIS H. GORE

Silsbee, Tex.

· We suggest that you buy from well established companies such as those advertising in ELECTRONIC TECHNICIAN. A well established company can't risk selling second rate merchandise. — Ed.


Flat Rate House Call

After reading the letter from Mr. O. R. Hays of Sunnyvale, Calif. in the Jan. issue of ELECTRONIC TECHNICIAN, I was amused, irritated and frustrated-all at one time. He mentions quite a few subjects but fails to cover any one item thoroughly. Mr. Hayes mentions the Distributor who sells to your retail customer, the Super-Market or Chain Drug Store that peddle tubes via the DIY checker. Certainly, these do skim most of the cream from our operations but Mr. Hays is not compelled to patronize any of these operators and would be very foolish indeed if he did.

Mr. Hays makes quite a to-do regarding his \$5.00 charge on TV calls. He says, "Sometimes, though, a man spends quite a bit of time on a call and gets \$5.00. What has he made? He must sell some tubes to come out even." That sounds like Mr. Hays has a one-track mind and is operating in the \$5.00 groove. Does Mr. Hays' time, whether it be 15 minutes or 1 hour and 15 minutes, cost the same? I would be inclinded to believe that his original Home Call charge for one half an hour or less, in the home, is about \$1.95 too low. Isn't it about time Technicians began to make a legitimate charge for their time and not depend on parts to make up the

Mr. Hays says he does not "believe in service associations, they usually end up discriminating against the little man. They would be all right if run properly." Oh, Brother!

Tarzian offers FAST, DEPENDABLE TUNER REPAIR SERVICE (MAKES)



It just makes sense that a manufacturer of tuners should be better-qualified, better-equipped to offer the most dependable tuner repair and overhaul service.

Sarkes Tarzian, Inc. pioneer in the tuner business, maintains two complete, well-equipped Factory Service Centers—assisted by Engineering personnel—and staffed by specialized technicians who handle ONLY tuner repairs on ALL makes and models.

Tarzian-made tuners received one day will be repaired and shipped out the next. Allow a little more time for service on other than Tarzian-made tuners.

Tarzian offers a 12-month guarantee against defective workmanship and parts failure due to normal usage. And, compare our cost of \$9.50 and \$15 for UV combinations. There is absolutely no additional, hidden charge, for ANY parts except tubes. You pay shipping costs. Replacements on tuners beyond practical repair are available at low cost.

Tarzian-made tuners are identified by this stamping. When inquiring about service on other tuners, always give TV make, chassis and Model number. All tuners repaired on approved, open accounts. Check with your local distributor for Sarkes Tarzian replacement tuners, replacement parts, or repair service.



MANUFACTURERS OF TUNERS . . . SEMICONDUCTORS . . . AIR TRIMMERS . . . FM RADIOS . . . AM/FM RADIOS . . . AUDIO TAPE . . . BROADCAST EQUIPMENT

SONLY SOUTH SOUTH

ALL PARTS (except tubes) and LABOR

24-HOUR SERVICE 1-YEAR WARRANTY

TWO SERVICE CENTERS
TO SERVE YOU BETTER

See your distributor, or use the address nearest you for fast factory repair service

537 South Walnut St. Bloomington, Indiana Tel: 332-6055 10654 Magnolia Blvd. North Hollywood, Calif. Tel: 769-2720



ELMENCO

Dipped Mylar*Paper Capacitors first choice with service technicians!

Now being used in millions of television sets, radios, phonographs, electronic circuitry

NOW AT NEW LOW PRICES

and military applications. \blacksquare Operates at 125° C without derating. \blacksquare Standard Tolerance $\pm 10\%$ \blacksquare Missile Reliability \blacksquare Completely moisture proof \blacksquare Up to 50% smaller than other types.

DON'T ACCEPT SUBSTITUTES OR IMITATIONS!

Available at all reputable ARCO distributors in U.S.A.



Community Drive Great Neck, New York Branches: Dallas 7, Los Angeles 35



- - - for more details circle 15 on post card



I just love these people that think they know it all! He is like a great many others that stand on the outside and claim to know just what is going on but don't have the intestinal fortitude to get on the inside and lend his support in helping to make this a better industry. I wonder if he applied for membership but could not make the grade?

All in all, Mr. Hays sounds a bit like these people that become Television Experts (?) at 4:30 in the afternoon.

(MR.) CONNIE JENKINS

Seattle, Wash.

Try IEEM

Just received a subscription card for ET. I'd like to make a general suggestion on your publication; I hope it does some good.

It was a fairly good electronics information source when it was the general combined technicians' magazine. When you split it up into "Industrial" and the other "Tech" you split the product and squeezed two eggs per laying-period out of the Golden Goose (know the fable?).

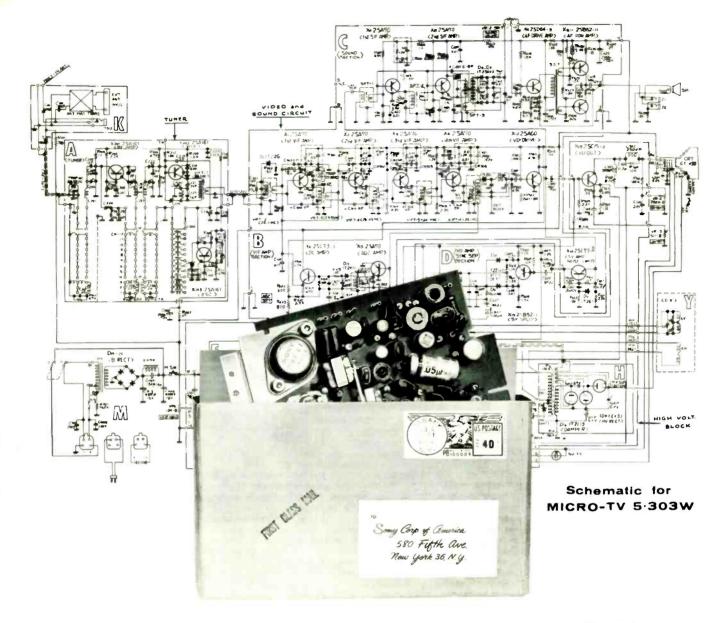
You are now competing with two newstand magazines. This leaves the main reason for subscribing to your magazine over the others to the schematics. (And the others are starting that, too).

Right now there is a need for a magazine for electronic techs (there are some for tinkers).

ROD FERREIRA

Long Beach, Calif.

• We feel that both TV and closely allied electronics work can best be covered by itself. All articles in ET are directed at the professional TV-audio service-dealer. ET has no competition in this very specialized area. All other magazines attempt to cover the field by diluting their product through inclusion of sideline information. Our sister publication, INDUSTRIAL ELECTRONIC ENGINEERING & MAINTENANCE is designed specifically for the indutrial technician. — Ed.



Easiest way to service a TV!

Standard trouble shooting procedure and the schematic will pinpoint any faulty component of the remarkable SONY Micro-TV, the Television of the Future. The circuit boards, on which most components are mounted, will snap out to permit you to replace the part easily. But that's only part of the service picture. Should you not be able to do your own repairs, or if you do not care to stock a full selection of parts, assistance is as close as your nearest mail box. Simply pack the board at fault (there are only 2, by the way) and send it off to your nearest SONY Service Station.



Stations are located in principal cities all over the country. In remarkably short time the board will be returned, in perfect operating condition, and at a cost that will permit you a full and fair markup. SONY Micro-TV, 8 lbs. and with 25 transistors, operates on its own rechargeable battery, 12v auto/boat power and AC. New price is only \$189.95. Rechargeable battery, accessories are extra.

SONY RESEARCH MAKES THE DIFFERENCE

SONY CORPORATION OF AMERICA 580 Fifth Avenue, New York 36, N.Y.

Regional Offices Western: 500 West Florence Avenue, Inglewood, Calif. Central: 4959 W. Belmont Ave., Chicago 41, III.

Dear Sony: Please rush me full detail:	s on the fabulous Micro-TV.
Name	
Firm	
Address	
City	ZoneState
IY Corp. of America, Dept.	580 Fifth Ave., New York 36, N.Y.



't ain't so

(a G-E "SG" picture tube never gets trapped)

G-E "SG" straight gun picture tubes* don't need ion traps. Their rugged guns fire electrons with uncanny precision straight at the aluminized phosphor screens—assuring sharply resolved pictures up to 80% brighter. No fuss, no call-backs. How's that for "Accent on Value"? These features save your time and give your customers thousands of hours of viewing pleasure.

And that's not all the value accents you get with these "straight shooters." A single G-E "SG" picture tube replaces as many as twenty other types, bent gun or straight gun—the types that get "trapped." In fact, with only 25 G-E "SG's", you're ready to replace 250 other picture tube types. You'll serve

MORE "ACCENT ON VALUE" FROM YOUR

G-E ELECTRONICS DISTRIBUTOR

customers faster—and say good-bye to emergency pick-ups and the ion trap nuisance.

GET THIS "ACCENT ON VALUE" BONUS TODAY



This 16" x 12" x ½" polyurethane foam bench pad neatly protects the picture tube from marks and scratches. The handy pad's yours with the purchase of a G-E SG-21FLP4 Service-Designed "straight shooter." Your reliable General Electric distribu-

tor is waiting for your order now. Call him today.

*All new parts and material in a reused envelope.

Progress Is Our Most Important Product

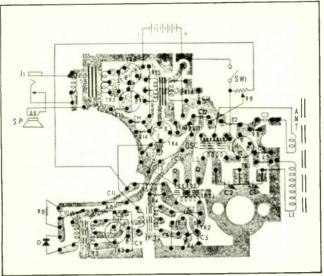


- - - for more details circle 31 on post card ELECTRONIC TECHNICIAN

AIRLINE

Transistor Portable Radio Model GEN-1225A—Production Changes

Radios bearing production code dates 2292 or later contain the following changes: R10 is 5.6K instead of 5K. C14 is .01 instead of .005. R1, R2, R3, R6, R7,



Airline transistor radio Model GEN-1225A schematic.

R10, R11, R13, are 10% instead of 20%. R10 alternate values are 5.6K, 4.7K. The printed board connections for R8, C10, C11 are revised. See layout.

GENERAL ELECTRIC

Chassis "MW"—Production Changes

1. To increase picture tube beam current the value of resistor R176 in the picture tube cathode circuit was changed from 180,000 to 150,000 Ω in all 23 in. receivers coded 117MW and above.

2. In chassis bearing code 125MW and above, the high voltage rectifier tube was changed from a 1J3 to a 3A3. This change necessitated the use of an additional two turns of filament winding on the horizontal sweep transformer and an additional series resistor in the filament circuit. The resistor (R268) value is 3.6 Ω , ½ w, wire wound. This change provided controlled warm-up of the high voltage.

3. To reduce picture top bend, a 100 pf, capacitor (C266) was added from Pin 7 of the horizontal output

transformer to the junction of R263-R264 in the 6DQ6B grid circuit. The 6DQ6B was mounted on the sweep circuit board. This change was incorporated in 23 in. chassis bearing code 125MW and above and in 19 in. chassis bearing code 127MW and above.

4. In chassis bearing code 128MW and above, the value of resistor R263 was changed from 820,000 Ω to 560,000 Ω . This change was made to avoid over dissipation of the 6DQ6 (V13) grid.

Chassis M579—Production Changes

"W" Code: Separate schematics drawn for 23 in. and 19 in. models. Minor circuit value changes. Refer to "W" Code chassis diagram for 19 in. or 23 in. as required. "V" Code: Rectifier Y251A, Y251B changed from dual selenium type (Cat. # R3057) to a single silicon type Cat. # R5931—2 used. This change also requires a change of capacitor C252 from 68 pf (Cat. # R4090). Otherwise refer to "W" Code chassis diagram for 19 or 23 in. as required. "U" Code: On 23 in. models only the tuner was changed to a cascode type Cat. # R5963. This change also required deletion of R180 and R181 was changed to 4.7K 4 w. On 19 in models no change was made and "U" code 19 in. chassis are the same as "V" Code 18 in. chassis. "T" Code: On 19 in. models the tuner was changed to a cascode type Cat. # R5963. This change also required deletion of R180 and R181 was changed to 4.7K 4 w.

MOTOROLA

Stero-Phono Models HK & SK-Production Changes

Chassis Code HS-961B: To reduce spurious audio oscillations add R27 (22K 10% ½ w) from grid of vibrasonic pre-amp (pin 7 of V-2) to ground HS-969A-2: Same as HS-969B HS-969B: To reduce regeneration, R29 (22OK) changed to 100K; C62 (56 pf) is changed to .001 μ f; C68 (100 pf) added; capacitor C69 (10 pf) moved from power amplifier chassis to pre-amp chassis . . . HS-969C: To increase FM sensitivity change FM limiter tube (6BA6) and 1st FM tube (6BA6) to 6AU6 HS-969D: To reduce possibility of audio distortion when tuned to a strong AM signal, R64 (6800 10% 2 w) was added; AM RF and converter stages rewired; C38 (.01 μ f) changed to .05 μ f HS-997B: To increase FM sensitivity, FM

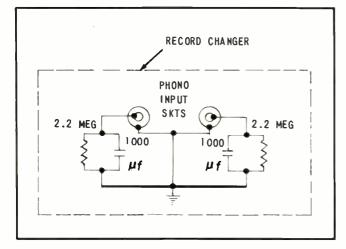
TV MANUFACTURERS TECHNICAL DIGEST

limiter tube (6BA6) and 1st FM 1F tube (6BA6) changed to 6AU6 **HS-997C:** To reduce possibility of audio distortion when tuned to a strong AM signal, R37 (6800 10% 1 w) added; AM RF and converter stages rewired **HS-1012:** To eliminate AM audio feed thru when selector switch is in phono position (on some early models), selector switch was changed. New switch removes B+ from AM converter tube. If feed thru problem occurs, replace selector switch. Order part no. 40C61199A01.

PACKARD BELL

Radio-Phono Models RPC-193, -20S, -21S and FM-Stero Multiplex decoder MPX-2—Production Changes

Model RPC-20S: Two resistors 2.2 Mohms (73065) and two capacitors, 1000 pf (23965) added to record changer. They are connected to the audio input to the



Packard Bell production changes in RPC-20s record changer.

changer as shown. In decoder MPX-2, coil 29763A becomes issue "B" (1-101 & 102).

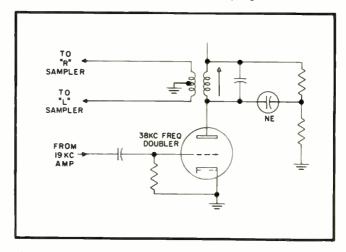
In the 6TU1/7TU9 tuner, capacitor C-6.1, 220 pf (PB-23915) was added. Purpose: to decrease possible tweet at 910kc.

In multiplex decoder MPX-2, coil L-103 (19 kc tank coil) was changed from part number 29798 to part number 29827. Coil 29798 may be used if a 10,000 Ω resistor is connected as indicated in the MPX-2 schematic.

PHILCO

"L" Line Consoles—Multiplex Indicator Lamp

As shown, the stereo indicator lamp is a neon type NE-2AS biased just off by the two resistors in the divider circuit. When a multiplex program is tuned



Philco "L" line multiplex indicator lamp circuit.

in, the 19 kc pilot carrier will be present. This carrier, when separated, amplified, and doubled appears at the plate of the doubler as a 38 kc signal. This signal, which also appears on one side of the neon lamp, is sufficient to increase the voltage across the neon on signal peaks, defeating the bias, and causing the neon to glow.

When the function switch is in any position other than multiplex, the B plus is removed from the doubler stage and the neon is inoperative.

Line Cord Antennas — All Stereo Models

Philco radios and consoles include either a built-in dipole aerial or line-cord antenna. Although convenient, experience shows that multiplex FM stereo reception is improved by an external directional antenna. When a customer asks if outdoor antennas are needed for FM stereo — the answer is always "yes."

SUBSCRIPTION SERVICE CHANGE OF ADDRESS

Please include your ELECTRONIC TECHNICIAN address label to insure prompt service whenever you write us about your subscription.

Mail to: ELECTRONIC TECHNICIAN Subscription Service Dept. Ojibway Building, Duluth 2, Minnesota


To subscribe: mail this form with your payment, and check:
() new subscription () Renew my present subscription

Substcription rates: in the United States:
1 year, \$5.00, 2 years, \$8.00; 3 years, \$10.00.
Subscription rates for all other countries available on request.

AT	TACH	ΙLA	BFL	HERE
~.	. ~ ~ .			HERE

If you're moving, please let us know five weeks before changing your address. Place your magazine address label here, print your new address below. If you have a question about your subscription, place your magazine address label here and clip this form to your letter.

name					
address					
		 	_	_	



Let RCA put your name in lights

Put a bright new face on your store front with a striking illuminated outdoor hanging RCA business sign. Through Authorized RCA Tube Distributors, RCA offers you a choice of two new double-faced illuminated shop signs imprinted with your business name. Made of weather-proof translucent plastic, RCA business signs:

- Brighten your entire shop front
- Give your business a smart, modern, efficient appearance
- Focus attention on your services
- Fix your shop location in the minds of potential customers
- Associate your business with the prestige and customer acceptance of RCA—the most trusted name in electronics



Find out now how you can get yours. Your participating Authorized RCA Electron Tube Distributor has all the facts. Call him today.

RCA ELECTRON TUBE DIVISION, HARRISON, N. J.



The Most Trusted Name in Electronics



Your FRK-300 Kit contains:

- 67 front controls covering 24 different values and tapers
- 50 rear controls covering 23 different values and tapers
- 212 shafts consisting of:
 - 8 types for single controls
 - 2 types for tandem twins
- 13 types for push-pull dual concentrics
- 30 types of front shafts for dual concentrics
- 33 types of rear shafts for dual concentrics 2 types for color TV
- 15 KR Fastatch on-off switches
- 10 KR push-pull line switches
- 10 AK-38 twist-tab mounting plates and

Up-To-Date Current Guides and Cross-References

Centralab's FRK-300 Control Kit is a new giant-size kit designed to provide even the largest service organization with all the components needed to replace any popular \$15/16" diameter control. This includes single, dual concentric, and twin models. 452 control components are packed in a heavy gauge, 18 drawer cabinet specially designed for Centralab.

Any control assembled with the FRK-300 is an exact replacement, electrically and dimensionally, for the manufacturer's original control. Construction is a snap when you use the Fastatch II. Just plug in and snap together; no complicated alignment or twisting is necessary.



THE ELECTRONICS DIVISION OF GLOBE-UNION INC.

902E E. KEEFE AVENUE • MILWAUKEE 1, WISCONSIN
In Canada:
Centralab Canada Ltd., P.O. Box 400, Ajax Ontario

B-6323S

EDITOR'S VIEWPOINT



Columnist Assails Technicians

In a recent issue of Audio magazine columnist Edward Tatnal Canby unleashed a bitter and uncalled for attack on technicians. A portion of this tirade, widely read by your customers, is reproduced here.

"... in component repair, (there) is the local serviceman, the neighborhood radio and TV man. The less said the better about him. My advice still to all

who ask is to stay away . . .

"Nowadays, your local serviceman will take on any old job you want, with greedy anticipation. The more complex the Hi Fi, the better he likes it. After all, these things all work mostly alike. An amplifier is an amplifier, isn't it, whether it's a Philvox or a Zenico. They all work the same. And the same goes for radios—uh, er-tuners, I should say. Tuner doesn't work? Simple. Just pull out that diagram for last year's Magnificent Magnarola. Tells you how to align the Magnarola super-combined FM AM-Multiplex-TV circuit. Just do the same thing on the component tuner—it can't do any harm. Might come out OK. And so the component tuner goes merrily off to the repair shop and comes back a few days later; unaccountably, it still doesn't receive that local good music station, though the bill for repair was \$28.50. When it was brand new, you got the station loud and clear . . .

."As things stand now, I hesitate to recommend to my friends any Hi Fi repair dealer or the like without knowing a lot about him ahead of time. The chances are more than good, I'd suggest, that the component customer will get the royal runaround, big repair bills, and little satis action. As I say, anybody can be a Hi

Fi repairman, and often is.

There was no reason behind this harangue. It was written, as far as I can tell, because the family tuner was not prope ly repaired by a local service shop. He said that the cost for the repair was \$18. It is difficult to say whether or not this is true, however, since the TV was repaired at the same time, and a single check stub was his only evidence.

Most of us who feel we are cheated when paying for a service or a product return and ask for additional service or demand our money back. Not Canby! The tuner was sent to the factory, some new tubes were installed and the set was aligned. The cost was about \$30 including shipping charges. The charge per hour was \$7.50.

Canby feels this is fair enough and tells his component-owner audience that they should all send their equipment to the factory and be prepared to pay as much as \$12 an hour.

Even if the technician who worked on this particular tuner is incompetent, contrary to popular beliefs, one rotten apple will not spoil the whole barrel. But let's assume for a moment that the local technician is competent and read between the lines, to see more

clearly what probably happened:

Canby's mother called the local service technician to have the TV repaired. While he was there she suggested that he take a look at the tuner too. To quote Canby once more, "Working conditions (of the set) for my father meant two things. One, he had to get his morning news of the world on the radio along with his coffee. Two, there was the seven o'clock dinner commentary by his favorite news analyst. If these two were audible, more or less, he was happy. He didn't mind the extraneous noise, the distorted voice quality —" etc. I strongly suspect that Mrs. Canby asked for the set to be put into "working condition!"

The faulty tubes which were replaced were described as follows: A 6AU6 had very low emmission. (If the technician did not intend to "put a lot into the tuner" he may have substituted tubes. This may not have shown up in the tuner's output and the only problem may have been the tube's relatively short life.) A 6BQ7 had a cathode to grid short. (Quite common with this close-spaced element tube. I wonder if it couldn't have been shorted in transportation to the factory.) A 5Y3 had low emission. (Again indicating short life, perhaps not affecting B+ delivered to the set.) And a 6U5 was very dim. (This being an indicator tube, would not affect the sensitivity, selectivity or response of the unit).

In addition, the set was said to be "badly misaligned," which Canby blamed on every technician who ever touched the set. (Canby doesn't really know how many, if any other technicians worked on the

unit.)

Tampering to be sure, is the quickest way to misalign any tuned circuit. But there are many other ways sets become misaligned. Drifting, he asserts, is not possible; it was too far out. But let's try a couple

Continued on page 94

Prevent return of 'unusable' components by reviewing replacement literature more closely

When service technicians order sweep components from their suppliers, it is safe to assume that most chassis requiring the parts are already in the shop or partly disassembled in the analysis phase. Components can generally be classified, therefore, as "demand" items needed on an "off the shelf" basis, only after the requirement is established.

Unless a service technician is located within a very few miles of the original receiver manufacturer's warehouse, he will rely heavily on his independent parts supplier for his needs.

Within a given area, the independent distributors may be able to supply original parts in two or three brands, but a major portion of service technicians' requirements will be furnished by replacement parts manufacturers.

Nationally distributed replacement transformer lines will include up to two hundred and fifty flyback items, but from fifty to one hundred of these will tend to be inactive. How does the service technician fare when he may find any one of more than *four thousand* different part numbered flybacks in the receiver under repair?

The answer is not simple, because several factors control the demand. Some flyback types have a low failure rate, some flyback failures cause the receiver to be junked, and to mention another extreme, more than thirty different part numbers under many different brand names may appear for one type flyback. Some distributors will estimate their requirement coverage to be approximately as follows:

More than 50 percent of requirements can be filled "off the shelf" by items requiring no mechanical or electrical changes.

An additional 30 percent can be filled with items requiring relatively simple changes.

This leaves something more than 10 percent of requirements hav-

ing no convenient replacements.

The last group can have a serious effect on service technicians' income and customer relations, and replacement parts manufacturers are employing continuous market survey work to eliminate this bottleneck.

Parts distributors are already carrying up to a hundred items at a very poor turnover figure, and it is estimated they would have to carry an additional two hundred items to reduce the 10 percent figure to 5 percent or less.

Problem Solution

Since it appears that the number of flybacks available to service technicians will tend to be limited by shelf and distributor capital requirements, a solution is limited to two major possibilities:

By careful design and planning parts manufacturers can substantially increase coverage per item carried by the distributor. This can be understood when it is explained

March LPV Article in Error

The LPV Antenna article on page 49 of the March issue of ELECTRONIC TECHNICIAN contained several errors and erroneous implications. Three typographical errors may have caused some readers trouble. First, the upper limit of the VHF TV band is, of course, 216 Mc. Second, the Greek letter sigma should be shown as O. Third, the value of sigma for the antenna discussed is approximately 0.085. In addition, information supplied to ET by the manufacturer of the "LPV" was incomplete and in error.

The statement that the performance of the LPV is relatively independent of frequency should be clarified by pointing out that the LPV is a multiband antenna. Response between bands is low and characterized by complex pattern lobeing. The major difference between the LPV and the older log-periodic antennas employed in many military applications is this multiband characteristic. On a conventional log-periodic, the longest elements determine the low

frequency cutoff while the shortest elements specify the maximum frequency. Response between these points is nearly flat and continuous. Since many applications call for performance in discrete bands, the log-periodic results in an unnecessarily long antenna.

The LPV, by contrast, operates in harmonically related bands. In the lowest band, it acts as a log-periodic, but higher bands operate as odd harmonics of this primary frequency range. For TV use the 3/2 wavelength mode is used to cover the high band. The complex lobeing characteristic of the 3/2 λ mode is the cause of the veeing which gives the antenna its distinctive name.

Basic work on the LPV was performed under USAF contract and development of a TV model was financed by a grant from the University of Illinois Foundation. As far as can be determined by the editors, no TV antennas built according to the theory outlined are available commercially.

TV FLYBACK

REPLACEMENT PROBLEMS

by Tru Tjomsland
Stancor Electronics

that each flyback added to the line is an identical replacement for, preferably, the item most in demand, which is considered the "Primary Application." From this point the design engineer studies flybacks of the same electrical and mechanical family. He may find that a tap or tie-point can be added in a way that it will not confuse or complicate its use in a "Primary Application," and will provide an "easy-to-use" secondary application.

The key to the "Secondary Application" is found in using an improved type instruction sheet packed with the part. If all information covering Secondary Application use is included, service technicians will be more confident and find their work simplified. They may even refer to the item as an "Exact" replacement for the secondary application even though some may have made a terminal change.

Other Problems

Acceptance and success of the "Secondary Application" principle will be determined by accuracy of the recommendation and the skill applied to the design of the component to limit the amount of change necessary to install the part. Service technicians tend to have long memories concerning early recommendations of flybacks which could be installed if seven hours of bench-time were allowed for all necessary modifications.

Most service technicians now

specify the following minimial requirements.

- 1. Replacement flybacks should be identical to the original, and require no drilling or metal modification.
- 2. Replacement flybacks should be identical electrically, as far as resulting boost, horizontal scan, high voltage, and operating temperature are concerned. Units with no terminal number changes are greatly preferred.

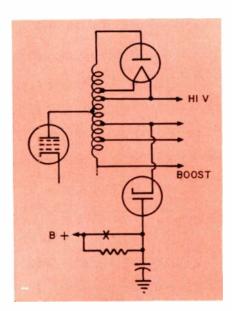
Some manufacturers believe that technicians can contribute a great deal to solving the problem by:

Making use of catalog and instruction material which would simplify their work. Prevent return of "unusable" flybacks reviewing replacement literature more closely. A few moments spent checking a footnote in the replacement guide or a suggestion on the instruction sheet can save hours of hard work.

Technical Problems

Excessive B+ can create sweep problems. It is generally caused by high line voltage, high efficiency rectifiers or incorrect power transformer replacement. If the B+ output is even 10 percent high, results in the sweep circuit are apt to be troublesome.

As a broad "rule of thumb," service technicians should expect horizontal current output to increase 1 ma for each excess B+ volt. An excess of 20 v can cause an extra 20



Premature failure and poor operation can often be blamed on too much B+. This voltage can be reduced by inserting 100° of resistance in the damper tube's plate circuit, for every 10 v of excessive B+. The resistor should then be by passed with a suitable capacitor.

ma to flow which is almost certain to destroy the flyback and output tube.

Service technicians can correct this problem by using dropping resistors, either in the damper plate circuit (in the case of autoformer flyback circuits) or by correcting B+.

Use about $100~\Omega$ for every 10~v of excess B+ at the damper plate and bypass this with any size capacitor between .1 to $10~\mu f$ with suitable voltage. The resistor can be 10~w for up to 50~v ($500~\Omega$). Many service technicians will be surprised to find that width and high voltage

TV FLYBACK Continued

occasionally improve when such corrections are made.

Excess Screen Dissipation

Horizontal output tube screen dissipation must be maintained at or below the permissible tube rating. Maximum ratings range from 2.5 w for the 6BQ6, to 3 w for the 6CD6.

To determine screen dissipation divide the voltage appearing across the screen resistor, by the actual resistance (measured). The answer will be the screen current in milliamperes. Multiply this ma value by the voltage from the screen to Band the answer will be the screen dissipation in watts.

For example in a receiver employ a 6BO6:

F.0) = 02 Q 0.		
Divide	130	(volts across
		screen resis-
		tor)
by	8200	(measured re-
		sistance)
equals	15.8	(milliam-
		peres, ma)
multiply by	120	(volts screen
-		to B—)
equals	1.9	(watts screen
		dissipation)
T .1		, , , , , , , , , , , , , , , , , , , ,

In this instance the dissipation is

safe and no trouble should be encountered.

However if the 8200 Ω screen resistor has changed value and actually measures 5600Ω , the situation can be more dangerous:

Screen voltage 125+5600= 22.3 ma x 125 (screen to B-)= 2.8 w which is almost sure to cause 6BO6 failure.

In general, flybacks will usually give good service if the resulting plate current, boost, high voltage, and width are similar to the specifications for the original part.

The Unavailable or Unknown

If the service technician would expand test equipment use to include some ac factors rather than limit himself to such dc measurements as resistance checks, for instance, he would find that he could remove much of the mystery which tends to surround the flyback subject. If he would familiarize himself with simple impedance bridges, he would find that he could make valuable defective flyback measurements. By measuring the inductance between taps, it is possible to check out prospective replacements,

either by reference to manufacturer's inductance specifications or by comparison measurements of possible substitutes

While measurements are being made on difficult units he would find that most flybacks tend to follow certain family relationships: For instance, the flyback section in parallel with the yoke will tend to range from six to fifteen times the inductance of the yoke. If the yoke is in the 12 mh family, the section of the flyback in parallel will be from 60 to 150 mh. He might also find that the section between the damper cathode and the tube plate will have definite relation to the type of output tube and the B + voltage applied to the sweep circuit. For the 125 to 150 v circuit this inductance would range from 15 to 35 mh, in the 250 v circuit the section would range from 30 to 100 mh.

A single shorted turn in a flyback can hardly be detected with an ohmmeter, but the inductance might register a drop of 80 or 90 percent. As the service technician becomes more familiar with such measurements and reactions, he will tend to have a much better understanding of his sweep problems.

Manufacturers, distributors, and service technicians have a common goal in solving this problem generating lost time, low sales and poor profits.


FM on Telstar

Results of a special FM reception test from the Telstar satellite orbiting in outer space was announced by Bell System engineers recently. In this test, FM signals were sent to Telstar where they were rebroadcast to the "Earth Station for Communciating by Satellite" at Andover, Me. An FM broadcast monitor tuner (rack-mounted) was used for this successful project.

In describing this unique breakthrough in communications technology, the engineers told how FM

signals were relayed from the Telstar satellite orbiting the Earth at 16,000 miles per hour at altitudes varying from 500 to 3000 nautical miles. Signals from the satellite were received back in Andover by a giant horn antenna 180 ft long and 95 ft high.

The same tuner is used high atop Mount Washington, N. H. to pick up FM signals from Boston for rebroadcast throughout New England and Canada. This installation established long distance records.



Rack-mounted FM broadcast monitor tuner used in Telstar tests.

Stereo generates new problems in controls

REPLACEMENT CONTROLS



■ Replacement controls for volume, brightness, contrast and a variety of Hi Fi and other applications are presently available from several manufacturers. These controls should not be selected blindly, however. Information included in some parts lists is inaccurate or incomplete. And certain applications require a knowledge of taper, wattage, and with dual controls, tracking.

Often, a replacement is required when no parts information is available. Yet, in most cases, a control meeting the requirements can be assembled from manufacturers' replacement kits. Your distributor has information to help you assemble these kits or may assemble them for you.

Stereo Controls

The common volume control has become a sophisticated component in stereo equipment using dual pots. The stereo volume control looks very much like a conventional dual volume control externally; both control sections being adjusted simultaneously by turning the single shaft. From a manufacturing and performance standpoint, however, the stereo control differs from the conventional volume control. Extremely close tolerances, both electrical and mechanical, must be held, which require different manufacturing techniques. It is therefore extremely important, from a replacement standpoint, that stereo controls be used to achieve the high degree of matching specified by the original set manufacturer.

Fig. 1 shows the standard volume control attenuation vs. rota-

tional curve. The mis-matching between channels A and B is as much as 27 db. Of course this is an illustrative curve; in some instances the standard volume controls would exhibit better characteristics, and in other cases the mis-match might even be worse. Fig. 2 illustrates the mis-match in stereo controls. The degree of matching results in the consumer being unable to hear the difference between channel outputs.


With standard controls, when the user turns the volume control to a low listening level, one speaker might still be playing, and the other speaker might be completely dead, thus losing the stereo effect. This example illustrates most clearly the difference between a standard versus stereo matched control. Of course, the standard control may also give unsatisfactory results throughout the listening level, causing customer dissatisfaction.

In stereo controls, the composition resistance elements must be held to close resistance tolerances, and the resistance taper must be closely matched by checking various points of rotation. Even with perfectly matched resistance elements, mechanical tolerances are critical.

Tape

This principle does not just apply to volume controls, of course. Bass, treble and loudness controls must also be matched. In most of these controls a certain taper is required. If the taper isn't known, or if it is necessary to check it out, a simple procedure can be employed.

In most service work, a few tapers are all that is necessary: The




CTS-IRC replacement control kit.



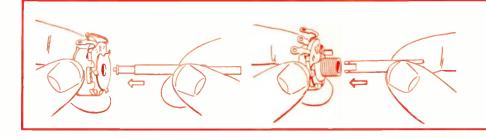


Centralab replacement control kit.



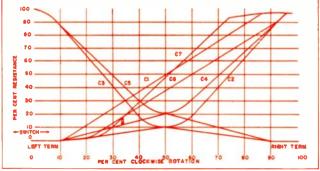
Clarostats dual concentric control.





Sequence of construction for Mallory dual switched controls.

	CHART I		
Туре	Description	Use	
Linear	Uniform resistance change from either end	Hor. & Vert. Centering, Hor. & Vert. Hold, Hor. Drive, Vert. Linearity, Focus, Brightness, Height. Contrast	
Semi-log	(audio) 10% re- sistance center	Volume or Tone	
Right-hand semi-log	Reverse of Semi-log. Decreases with clockwise rotation.		
Modified log	20% resistance, center rotation	Principally as Volume Control, also as Tone Control.	
Right-hand Modified-log	20% resistance center rotation. Reverse of Modified log. Decreases with clockwise rotation.		
Symmetrical-straight line	Slow resistance change at either end.	Tone Control	



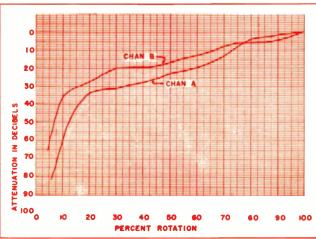


Fig. 1—Unmatched controls plotted to show variation of resistance.

standard or linear taper, the audio log taper and the semi-log taper. In addition, these may be found in the configurations with reversed or left hand tapers. These and other tapers are shown in Fig. 3.

To check these tapers, some graph paper and an ohmmeter are all that is required. Plot the curve by taking about eight readings while turning the control from minimum to maximum in equal increments. The plot should be made against 100 percent rotation and 100 percent resistance.

Curves for common tapers are shown in Fig. 4. Chart I shows uses for most common tapers you might encounter. Although most potentiometers could be replaced with a control of a different taper, in many cases adjustment of these controls might be difficult or impossible.

Where tapped controls are used, the taper must be accurate since the tap is specified in degrees from beginning or end of rotation. A pot with incorrect taper would, of course, provide the tap with a major difference in resistance to either leg



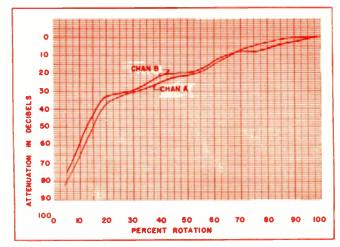
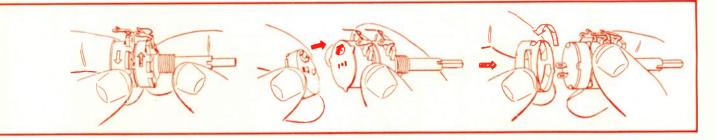


Fig. 2—Matched controls maintain less than 6 db deviation. Courtesy of CTS



of the control. This could be as much as 50 percent of the total resistance. Tapped pots are most frequently used in audio tone compensating networks.

Replacement

There are almost 50,000 different controls presently being used in consumer type electronic equipment. Obviously, neither you nor your distributor can stock every type you might need for replacement. Most control manufacturers, therefore, market a line of controls

which are assembled from the basic elements. That is, separate resistance elements, housings, bushings, and shafts or complexes of these.

A knowledge of the physical and electrical requirements of a given potentiometer then allows the unit to be "built" from standard parts.

Typical units are shown in the accompanying photographs.

Wattage, Breakdown and Cleaning

Control wattage is of course, very important to potentiometer life. Often the technician is confused

about the wattage rating, however. In most cases, the rating is given as the dissipation of the entire element. In other words, if the pot is a 2w unit, and 2w are dissipated across the wiper to one leg, the pot will undoubtably fail prematurely.

But wattage is not the only limiting factor in selecting a pot to withstand the electrical abuse it will be subjected to. Voltage breakdown, or arc-over between any given elements must also be considered. These voltages may vary from

Continued on page 96

Transistorized UHF TV Tuner

■ A new transistorized UHF TV tuner is reported to have a noise figure of 7 to 9 db, typical, over the entire 470 to 890 Mc band, and conversion gain of 3 db at 470 Mc, ranging to 8-9 db at 890 Mc.

The design project was undertaken to show the practicality of such transistorized circuitry. Full information on the design is being offered to interested manufacturers.

Company representatives expect considerable interest in the tuner, because of Federal regulations requiring set manufacturers to equip all new TV receivers to tune the UHF channels from 14 through 83.

Direct comparisons of the transistorized design indicate its performance superiority over comparable vacuum tube oscillator-diode mixer units, the company said. Vacuum tube circuits show a typical noise figure in the 10 to 12 db area, compared to the transistorized tuner's 7 to 9 db. Comparable vacuum tube circuits usually show a conversion loss of about 6 db as op-

posed to the transistorized design's gain of 3 to 9 db. Transistors require a power supply of 12 v at 18 ma, where a similar vacuum tube circuit needs both filament supplies and high-voltage with a total drain from 225 to 250 ma.

A transmission-line approach was taken in designing the circuit. Three stages are used, with the first stage an RF amplifier with tuned input and output, using transmission line circuits. The second stage uses the tuning capacitors of the transmission line to provide a 45 Mc IF output. The third stage is a transistorized mixer.

The design was undertaken only to show feasibility of building a transistorized UHF TV tuner.

Schematic and prototype transistorized UHF TV tuner designed by Texas Instruments.




Fig. 1 — A simple ringing circuit for measuring the relative voltages of harmonics in a waveform.

■ A square wave, like most complex waves, has many harmonics which decrease in voltage as their frequency increases. The relative voltages of harmonics in a square wave are easily measured with the use of an LC ringing circuit, as shown in Fig. 1.

As the slug in the inductor is tuned through successive harmonic frequencies, we see that the harmonic voltage V_h (Fig. 2) is less as each of the higher harmonics is tuned in. This is a general method of demonstrating the basic fact.

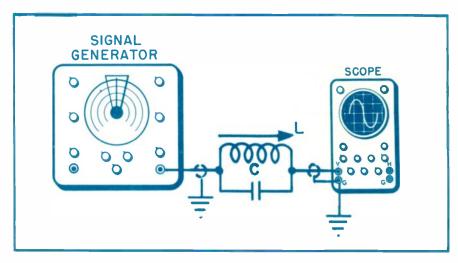
In practice however, this is not the easiest method of measuring the relative harmonic voltages in the waveform. The reason is that the inductor's Q changes as the slug is turned. Accurate measurement requires an unchanging and high Q at each frequency of test.

Hence, it is better to vary the frequency of the square-wave generator. In this manner, we take advantage of the fact that the generator has a constant square-wave output voltage at different frequencies. The LC circuit is left tuned to the same frequency, and accordingly we work with a constant Q in each measurement.

Consider the generator output when the square-wave fundamental corresponds to the resonant frequency of the LC circuit. A certain amplitude V_h (Fig. 2) is observed. Next, tune the square-wave generator to one-half of the LC resonant frequency. There is no ringing voltage V_h . This shows us, of course, that a square wave does not contain a second harmonic.

Next, if the generator is tuned to one-third the LC resonant frequency, a ringing pattern appears. The value of V_h is less than observed in the first instance. By comparing the two values of V_h we get a true measure of the third-harmonic voltage with respect to the fundamental voltage.

The same procedure can be extended to the fifth harmonic, by



Harmonic Voltages in Complex Waveforms

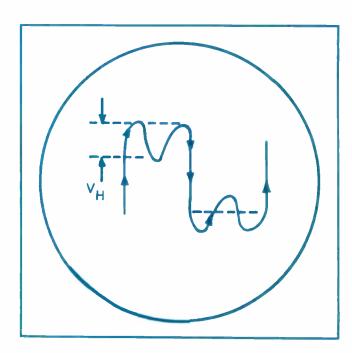
by Robert Middleton

tuning the square-wave generator to one-fifth the resonant frequency of the LC circuit. Likewise, we can check the voltage of the seventh, ninth, etc. harmonics.

Of course, this test method is not limited to square waves. It can be used with any complex waveform.

For example, suppose we have an audio oscillator with a somewhat distorted output. As the oscillator is tuned, the scope pattern will display a superimposed harmonic voltage at corresponding frequencies, in the same general manner as for a square wave.

Fig. 2 — Appearance of a ringing square wave. A different number of cycles appear each time LC is tuned through a harmonic frequency of the square wave. V_h is the voltage of the harmonic.



TUB+ PROBLEMS

Logical analysis leads to rapid location of parts breakdown

by E. M. Frickert

■ Many technicians are most familiar with the B+ system in TV receivers. This cannot be entirely explained by its simplicity. The average technician's familiarity may, in fact, come from working in this section, since many TV malfunctions occur in this general area.

Although it is not usually necessary, going completely over an average TV's B+ section, will impress many of you with its complexity. Most circuits in a receiver are confined to a relatively small area; a single input and a single output.

Although having only a single input, a B+ system may have an output for every tube in the set, however. Each output being in some way related to every other output. In some cases one stage may depend on its B+ entirely through operation of another stage.

Stop and think about the headaches you've had with some B+ malfunctions and you may agree that some times it's not as easy as it looks. A review of some typical systems and problems may save you some time on your next B+ dog.

B+ Distribution

Several different methods are commonly used for B+ distribution

in present-day TV receivers. A typical distribution system is shown in Fig. 1. This is the parallel type hookup most commonly employed in both transformer and non-transformer powered sets.

A less common type is shown in Fig. 2. This particular system is used in a Motorola chassis. It is employed to eliminate the power loss encountered in voltage divider type circuits.

A voltage divider distribution system employes a series string of resistors to ground. Various voltage requirements throughout the set are then tapped off the string. Most all other variations are from within the power supply itself.

The most common power supply is shown in Fig. 3. This is a full wave rectifier, transformer powered. The rectifier is usually a vacuum tube though silicon or selenium

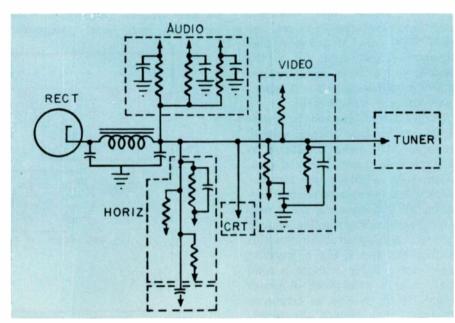


Fig. 1—Distribution of B— in a typical TV receiver.

units may also be employed.

Some sets which require a negative voltage capable of several ma have a resistor in the return leg of the transformer which can normally supply up to 20 v bias at various points throughout the set. This resistor is sometimes used as a surge protector when the "output" is not filtered. This circuit is shown in Fig. 4.

Transformerless sets usually employ a voltage doubler circuit to counteract the lack of a step-up obtained with transformer powered sets. Silicon or selenium rectifiers are used almost exclusively when no transformer is employed because of their low voltage drop and because rectifier filaments are often hard to match with other tubes in a series string. The series string is always used in transformerless sets, since there is no other way to supply the proper voltage to each of the tubes. A typical voltage doubler circuit is shown in Fig. 5.

Troubleshooting

Technicians should be particularly aware in troubleshooting B+ systems that all possibilities are taken into consideration. Frequently a technician will pull tubes in order to isolate the problem. If he is thoroughly familiar with the B+ distribution, this is fine. But haphazard tube pulling may only lead to more confusion.

When several usually unassociated problems arise in a set, the most likely cause is a low voltage supply problem. And this is the most logical area to begin trouble-shooting. Measuring B+ is sometimes the only requirement.

Heavy current demands or breakdown of the low voltage supply, however, may make it difficult to determine the exact problem area. When such problems are encountered it is often wise to attempt isolation by disconnecting the power supply and loading it with a suitable resistor. A diagram illustrating this method is shown in Fig. 6. Running the power supply without a load may cause a breakdown of power supply filters or give an erroneous "normal" indication if the supply is breaking down only under load.

44

Since isolating the trouble to a specific area of the receiver is the biggest problem in most repairs, this is often a very important step.

When the power supply performs normally with a substitute load installed, the malfunction is obviously in one (or possibly more) of the other circuits in the set. Isolating the stage at fault can be very time consuming if a logical step by step procedure is not employed. Before any troubleshooting is begun, of course, it is understood that there is a logical reason to assume the B+ system is at fault. In other words, that line voltage is reaching the set, that the filaments are all lit, etc.

Once it is determined that the trouble is not in the low voltage supply itself but is in some other portion of the set, the breakdown of each area of the set should begin. In cases where a heavy current drain makes troubleshooting a "hot" set impossible, it may be necessary to disconnect major feed wires from the power supply and reconnect them one at a time until the current drain again becomes excessive. The best method to monitor the drain while using this technique is by inserting a milliammeter in series with the main power supply lead. (This assumes, of course, that resistance measurements could not conclusively pin down the trouble.)

Electrolytic filters are probably the most frequent offenders in both the open and short categories. Shorted capacitors may only show up when a high voltage is applied and open or partially open capacitors may not respond to shunting techniques if more than one unit is bad.

Other non-electrolytic capacitors used in bypass circuits are also frequent offenders. Small ceramic units in the 1F and RF sections as well as paper and molded foil capacitors in the audio and sweep sections fall into this category.

The most difficult receivers to repair are those which "couldn't be a tube." Don't overlook this possibility; a tube can cause almost any malfunction that another component can. Check tubes first.

Changing Rectifier Types

Sometimes, because of an unavailable part or other reason, technicians find it desirable to change selenium or tube type rectifiers with silicons or vice versa. In some cases, this is acceptable. In other cases it is dangerous without certain precautions or a poor choice for best set performance will result.

Changing from silicon to tube or selenium units is generally not a wise thing to do. The set designed for silicon rectifiers would probably suffer from the higher voltage drop encountered in either of the other types.

Similarly, changing from seleniums to tubes is not usually done because of mechanical problems, physical limitations, and the addi-

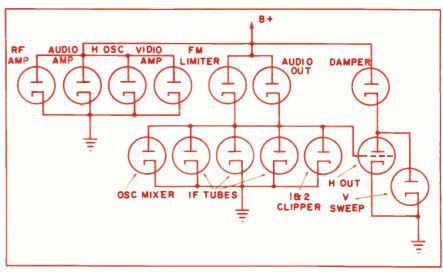


Fig. 2—Series parallel distribution of B+ to provide proper voltage to each stage. Malfunction in any stage can cause B+ variation.

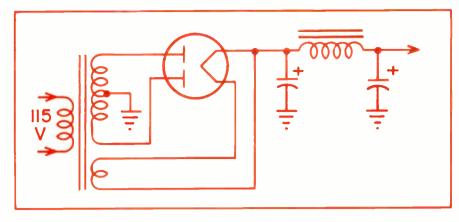


Fig. 3—Full wave rectifier circuit most frequently found in transformer powered sets.

Fig 4—A resistor in the ground return of a power transformer is sometimes used to develop a small negative voltage.

tional filament requirements for these units.

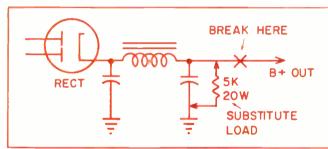
Replacing the tube with a selenium unit is the least troublesome switch. Surges encountered when turning the set on are easily absorbed by the selenium without difficulty. And the voltage drop of the selenium is similar to the drop across the vaccum tube.

Silicons, however, require additional protection. High surge currents shorten the life of silicon rectifiers drastically. Additionally, the increase in voltage from these units can cause a higher failure rate for other compoents in the receiver—particularly electrolytics. To prevent this from happening a surge limiting resistor should be installed in series with the B+ line. Since the voltage drop across these units is relatively low, the drop across the resistor is easily compensated for.

The easiest method to protect the set is with a combination resistor and fuse. You are familiar with these and should stock several valFig. 5—Voltage Doubler Circuit used in many transformerless TV sets.

Fig. 6 — Isolating a problem to the power supply or other circuits in a TV is best accomplished by disconnecting the supply and loading it with a suitable resistor.

SURGE PROTECTOR H



ues. If a fuse function is not desired, or if a fuse is to be installed separately, a simple resistor with sufficient wattage may be installed. In some cases, where the voltage increase is of particular importance, a resistor, in addition to the fusistor, may be necessary.

In almost every case, one of the

larger fusistors should be used with the replacement. A 10-ohm unit, for example, only drops 2 v if the set's B+ draws 200 ma. The increase in voltage caused by the change may be 20 v or more. On sets where the width has become critical because of component deterioration, this may be desirable.

Watch
for
June
Test Equipment
Issue

June ET will focus on general types of test equipment. Included in this issue will be a round up of VTVMs, VOMs, CRT testers, rejuvinators and tube testers.

Included will be articles on Minimum Test Equipment For The One-Man Shop—Small Instruments For Big Jobs — Your VTVM is a Valuable Tool and other helpful articles.

New concept facilitates troubleshooting and repair

COLOR CODED Service Literature

by Bob Cornell

Colorgrams, Inc.

TV receivers have become smaller, more compact, and service technicians find they have to move up closer to their work. They are finding it necessary to revise troubleshooting and repair techniques too. Some technicians have indicated that they are beginning to feel like watchmakers.

Fortunately, servicing a complex TV circuit becomes a simple job if you are able to quickly isolate the trouble area and concentrate on that area.

If you have a sound problem, for example, there's no sense in wasting time in the video or in the sync section. If you have a video problem, your first area of interest then, is video. This doesn't mean that there aren't times when interaction and a defect in the sound section won't cause trouble elsewhere. But these are exceptions that we will be living with for a long time.

Service technicians have been taught to troubleshoot symptomatically, to listen to customers' complaints and to examine the way the set behaves. Even before turning on the set or taking it apart, most technicians can get a pretty good idea where the trouble lies. No literature has been able to provide technicians with this kind of prior knowledge.

New Approach

The aforementioned deficiency in service literature has led to the development of a color-coded circuit system to simplify TV repairs. Called *Colorgrams*, the system consists of a color-coded schematic, a set of cards showing the set's printed circuit or wiring, component layout, and a rapid service manual.

Various conductors on printed circuit boards are shown exactly as they appear. Shape, size, relative positions and the components connected to these conductors are also shown. If a PC board is used in a set, a card is used for each section on that board. That is, only the audio on one card, video on another, etc. Circuitry applying to that particular area is color coded. Ground paths are shown in yellow on all cards. Actual circuitry is also drawn in schematically on the card. In addition, most information that normally appears on the schematic; waveforms, resistances -everything that the manufacturer considers important to that circuit -is also shown on this card. In most cases the technician no longer has to refer to the schematic to locate the receiver trouble.

This rapid troubleshooting system is rounded out by a special service manual. The manual calls attention to modifications, production changes, specific and important information that pertains only to a specific set. If the set has an unusual horizontal oscillator circuit, an unusual sync or AGC circuit,

for example, an explanation is included. Information of a more general nature, known by all professional technicians, is not included. Technicians are not told, for instance, that a TV's back has to be removed before it can be serviced; that eight screws have to be removed to take off the back, or that a technician should keep one hand in a trouser pocket or behind him to prevent getting shocked.

If a complex method is used to suspend the CRT, however, or if removing certain screws would cause a section of the set to fall apart or cause damage, this is carefully pointed out. Hidden screws in some TVs frequently enable removal of the front glass for CRT cleaning or removal. Information of this type is included — when furnished by the manufacturer.

The rapid repair manual has a parts list based on information furnished by the manufacturer.

Color Cards

The video card shows the common IF strip from the video detector to CRT. At the detector, purple video changes into blue video. The IF in this example is purple and the video is blue. The opposite side of the card begins with the video signal at the detector up to the point of sound take-off and then it breaks into red which represents the TV set's audio circuitry throughout.

Here again signal flow is shown through components.

Instead of having notes on the card showing "volume control," for example, and then another note saying "from volume control," the volume control is drawn in. Loudspeakers and CRTs are also shown. This does not leave the card with a series of dead-ends. The card also shows tubes and pin numbers. Voltages or any other pertinent information can also be found on the card, all shown in their own distinctive color.

Since the entire ground circuit is printed in yellow, this pictorial feature enables you to use almost an infinite number of points around the set for clipping test equipment ground leads. This visual aid alone contributes greatly to time saved.

The entire chassis is grounded in hand-wired sets and is shown in yellow. When only a portion of a chassis is of interest it is "blown up" for maximum clarity. This gives a larger visual presentation of the set.

Additional Aids

When single purpose components appear in sequence you are able to follow them. But in an oscillator circuit when we have a circulatory effect, components vital to the oscillator are "pulled out."

Not infrequently a tube will have two sections, for example. Perhaps a triode section for the sync separator stage and a pentode section for AGC. The triode section, used for sync separation, may have a "builtin diode." The grid of this sync amplifier is used as a plate; the cathode is common to both. In other words you have the cathode, a grid and a plate.

This tube section is located between the sync take-off point and the vertical integrator and appears to be serving like a normal triode. But, when driven positive, the grid is used as a plate—a diode to develop AGC for the set. It takes a pretty sharp technician to identify that this particular half of one tube is being used as a diode and then as a triode. We are able to show this with color. AGC is "pulled out" in its own distinctive color. Only the lower portion of the tube, from the grid down to the cathode portion, is colored. The plate portion appears completely out of the circuit.

When this particular triode is shown as a vertical amplifier, however, the entire triode is printed in another color. To convey this much information without color would take paragraphs of explanation and this would require time to read and digest.

Take-off Points

Color is also used to indicate take-off points. Take-off points are easily identified. Sometimes two or three lines will appear in a chassis running into a take-off point. Three different lines, for example, from the video amplifier. One of these lines will actually be the prime sync

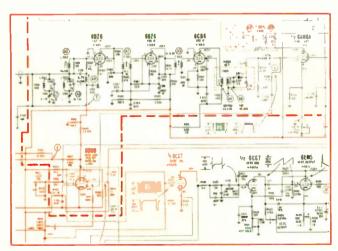
take-off point. The other line may be used for noise inversion. The third may be a common B+ line which looks like it is a conductor carrying signal from the video amplifier line into this sync section. By using color we are able to identify the sync take-off—with no question about it. And B+, because it is shown in black, leaves no chance for a mistake.

Chassis Identification

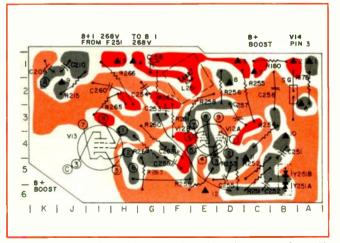
A very simple system is used to quickly identify all chassis. The first two letters of the manufacturer's name is followed by a sequence number. For example, General Electric is GE-1, GE-2, etc. Admiral is AD-1, AD-2, etc. Now, in addition to the chassis itself, if the set has a remote control, this is also indicated in color. If more than one tuner is used, the tuner is likewise colored. This information is included in the manual. All chassis and model numbers are also cross-referenced in an index.

Parts Cross Reference

An expensive IBM - prepared cross reference parts replacement guide, designed to satisfy TV technicians' practical needs, is furnished free of charge to technicians who use this service. The guide includes an original independent compilation of the most up-to-date data available from parts replacement manufacturers. All cross-reference data is keyed to manufacturers' original parts numbers.



A portion of a typical schematic used in Colorgrams. As many as seven colors may be used on a single schematic to show the various sections of a receiver.




A small portion of a card contained in the colorgram package. The color scheme found on the schematic is carried on the PC card and throughout each set.

WHY SO MANY NEW TUBES?

Consumer demands for better equipment provides incentive to design new tubes



Application Engineering Westinghouse Electric



■ The so-called obsolete vacuum tube is still very much with us—despite transistors, silicon rectifiers and molecular blocks. Because of new manufacturing techniques and new materials the tube is still an important component in the electronics field.

Why do new tube types appear on the market consistently? And why do tube manufacturers make so many different tube types when some of the older types may do the same job? We can also ask, why are the new tubes better than the older types?

Tubes made today, even some older types, use materials and parts which were never dreamed of a few years ago. The incentive to use new materials and processes has evolved from customer demands for better equipment. Consumer demands have resulted in increased reliability, lower prices, smaller size and more convenience. This is reflected in the circuit designer's application of new tubes. And the tube manufacturer finds it necessary to take advantage of new materials and processes to satisfy the designer's demands for higher gain, increased voltage and power handling capability, greater reliability, smaller size, etc. And as new tube types are developed they must be properly identified with different designations. The new tubes cannot be used in place of the old tube types because circuits were not designed to handle them. But old types do benefit from many of these developments, particularly in the area of improved reliability.

Triodes

Although triodes were one of the first tube types to be developed, they still find many applications in our latest electronic products. Triodes are used, for example, in TV tuners.

Since the triode has less active elements, it will develop less inherent tube noise. This is extremely important since noise developed in the tuner will be amplified through the set. Gain is also important in this stage and is proportional to the tube's Gm.

To get higher tube Gm, it was

necessary to develop new tube types having frame grid construction. Frame grid construction permits closer grid-to-cathode spacing which results in higher Gm. This is fine for increased tube gain, but it also has its shortcomings—the effective grid area has become larger because of the larger number of grid lateral turns necessary for increasing Gm. From basic theory, as the area increases the capacity increases. In short, the grid-to-plate capacity increases to a point where stage neutralization may become a problem. Poor neutralization causes feedback which makes the stage unstable.

Grid-to-plate capacity can be reduced by placing a shield with a smaller opening between the gridto-plate spacing; thus making the effective area smaller. A tube type that uses the frame grid and shield is the 6GK5. The cold grid-to-plate capacity is decreased about 65 percent. The net result of this tube design is higher circuit gain and less inherent noise. Your customer benefits with a clearer and sharper picture with less snow. The 6BN4 is a similar tube that does not have the frame grid and the shield.

Now that the TV UHF operation is becoming very popular, the triode is again coming into its own. It provides the low noise figure needed and the frame grid provides additional gain.

Twin Triodes

Twin triode tubes find many applications in TV receivers. A com-

mon application is in vertical multivibrator circuits. In the past, types like the 6SN7, 12AU7 and others were used quite commonly. One section served as oscillator and the other as the output tube. This output section is connected to the vertical output transformer which will drive the yoke to give vertical deflection. With larger picture tubes, however, vertical deflection requires more power. New tubes have been developed to provide this power. An example is the 6EM7.

In order to get additional power from the tube, it is necessary to change the tube's design. Tube designers made the output section larger. Thus, you will find the 6EM7 is larger on one side than on the other. The smaller side is used as the oscillator section.

This sounds very simple, but other problems developed. One problem was how to obtain exact Gm and plate current to meet power requirements. The tube now had more requirements imposed on it. New requirements, for example, meant that the Gm could only vary between 1500 to 2500 mhos for a constant plate current of 13 ma. This means more rigid control of tube design characteristics.

Another major problem was that of arcing. Now, the tube is subjected to very high peak voltages from the vertical transformer. The arcing was eliminated by making sure that the tube parts were very clean. Thus, another quality control was established for this operation. Con-

trols cost money but the customer benefits.


Pentodes

Pentodes also have many uses in the electronics field. For example, the pentode can be used as an IF amplifier, audio amplifier, RF amplifier, voltage amplifier and other special applications. Each application requirement presents different problems to the pentode. Suppose we look at several applications and see what must be done to make the tube fit specific requirements.

In the IF amplifier design, it is important to have low input capacitance, high input resistance and high gain. The frame grid construction provides the high gain requirement. The conventional grid offers lower capacitance and higher input resistance. However, with the frame grid construction, the capacitance is very close to the wound grid value of capacitance. Here the set designer must decide which design he prefers.

The low input capacitance means that the tube does not control the input tuned circuit. It also means that the set designer is free to use different coil and IF transformer designs if he pleases.


In the IF and RF range, the input capacitance must be measured while the tube is operating and at the frequency the tube is to operate. The true capacity will be less under operating conditions or approximately two-thirds of the cold capacitance value.




G-E compactron-type tubes for low power communications transmitters allows compact 2-way mobile equipment design.



A group of Raytheon horizontal damper and horizontal deflection amplifier tubes.







RCA's 7898 is a ruggedized twin triode for 2-way mobile equipment.

It is possible to obtain an IF gain from two frame grid tubes equal to that of three regular IF tubes. In other words, the three tube IF stages using regular tubes has a gain of approximately 62 db, while the two tube frame grid IF stage has approximately 56 db gain. The increased Gm of the frame grid tube makes possible the increased circuit gain.

In the audio amplifier, power output is one of the main design criteria. This, of course, is a function of the tube design. In Hi-Fi applications, it is desirable to keep harmonic distortion at a minimum. High power output and the minimum distortion can be obtained by proper tube grid design. Plate current characteristic curves will have to be spaced linearily so that a change in grid voltage will give the same reproduction in the plate circuit output—not distorted.

All of today's power output tubes are basically the same as those designed years ago except for improved reliability obtained from modern materials. The grid siderods are made of higher conductivity materials and the grid laterals are made of materials that provide low grid emission. New plate ma-

terial is copper-core steel that distributes heat — to eliminate plate hot spots.

Triode-Pentodes

Triode-pentodes are relatively new in design and are very common in TV receivers today. Triode-pentode applications are quite varied. Some applications are: oscillator-mixer, video amplifier and sync separator, AGC, limiter and a multitude of others. The pentode section of the triode-pentode is used as the video amplifier and is changed to satisfy the set designer. The basic design remains about the same, however. The triode section is usually employed in less critical applications.

The one usual requirement from this tube is increased circuit gain. With this increased gain, it is possible to offer the public a TV receiver at a lower cost yet with excellent picture quality.


To be certain that the tube does not exceed its ratings, life tests are performed. If the tube fails the life test then the material in the tube parts must be changed. For example, the screen grid material may be changed from nickel to molybdenum material which will stand the higher heat. Of course, material changes cost more and makes the ultimate cost to the consumer higher.

Another recent trend in tube making is to go to the larger glass bulb. This change will aid in cooling the tube by providing a large heat dissipating area.

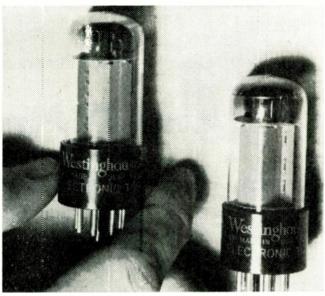
Another method of obtaining a larger video output signal is to shift the plate current characteristic curve knee. When the plate current alone is increased, the knee voltage increases also. In the low B+ sets. however, increasing the plate current alone will actually lower the output voltage swing across the load resistance because the knee voltage shifts higher. In this case, it is necessary to lower the knee or keep it fixed when the plate current is increased. This can be done by changing the grids and using a closer spaced plate.

In some applications, the triodepentode tube must be controlled for other characteristics. It has been found that intersection leakage has caused trouble. Also, in some instances, the plate current cutoff causes trouble and needed to be controlled.

The triode-pentode is used quite commonly in tuner application. Again the interelectrode capacitance



Waller Corporation FM tuner front end uses high-mu twin triode 12DT8, 6DT8 or 6AQ8.



Westinghouse 7591 beam-power pentodes for Hi Fi amplifiers deliver up to 45 w with low distortion.

must be controlled. A variation in capacitance could make the set inoperative. The tuner is a place where wrong tube substitutions could change a set's original performance.

Diodes

Diode design, as in other tubes, changes constantly to fulfill application needs. The diode is the simplest tube of the receiving tube line and is limited to rectifier and detector applications.

At first glance, you will probably ask, "What can be changed in this simple tube?" True, the design is simple but this tube can cause trouble in many applications.

A basic requirement of the diode is that it have sufficient emission to give satisfactory performance in its assigned duty. Assuming that the cathode coating is the proper mixture and applied properly, tube cathode processing becomes a large part of the proper emission story. The carbonate coating must be broken down to an oxide and then to the proper emissive surface. This process can be done fairly easy but the know-how must be there.

Over the years, an improved cathode coating was devised. This

coating has the conventional coating ingredients but a powder-nickel has been added. This was done to make a better bond between the cathode sleeve and coating which allows the cathode to heat up more evenly. Even cathode heat will minimize hot spots and arcing.

Carbonates are reduced to oxides during the degassing period. After the tube is sealed, it is aged to obtain a desired emission level. The level is generally specified as a lower emission limit. Remember that application problems can still be present even when the emission level conforms to original specifications.

One major diode problem is arcing, particularly in the damper diodes. This tube is subjected to very high voltages. Any leakage paths between elements or back emission from plate to cathode can cause arcing. Care must be taken to eliminate the cause of potential arcing. Heater-to-cathode arcing is also possible because of close proximity of these elements and because of the high heater-to-cathode voltage. This problem can be defeated by placing the heater inside an insulated sleeve or spiral to separate the heater from the cathode.

Heater failures are always a problem. The latest practice is to change the heater wire from tungsten to rhenium-tungsten alloy. The tungsten has a tendency to elongate and recrystalize during usage to make it brittle. Rhenium-tungsten material is expensive but tests have shown that it makes a more reliable heater.

Another recent development is the dark heater. By darkening the heater coating, heat transfer efficiency from the heater to the cathode is improved. This means that the heater wire itself can be operated at a lower temperature to give the same heat to the cathode. The heater wire will not have a tendency to recrystalize, thus it will not become brittle. The rhenium tungsten and dark heater give approximately the same results.

The chain of receiving tube developments are continuous and endless. Improvements are frequently not noticed by service technicians and the consumer but they are there. The end result of the product will determine if the design is worthwhile. In other words, if your customer is content with his set performance, then the tube design is worthwhile.

Measure those unmarked chokes and capacitators

L and C Measurements with Standard Equipment

by Joseph Calpino

Unknown-value capacitors and choke coils can be measured to a relatively high degree of accuracy by a simple method. All you need is a VTVM filament transformer and a handful of resistors ranging from 50 to 6000 Ω . For greatest accuracy a standard resistance box may be used instead of the resistors.

Components are connected in a series arrangement as shown in Fig. 1. The same method is used for measuring both choke and capacitors. The method calls for adding the amount of resistance necessary to obtain the same voltage reading across the unknown as the resistor combination.

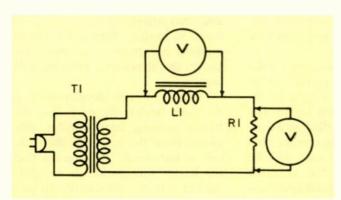


Fig. 1—Schematic of components connected in series for determining choke inductance.

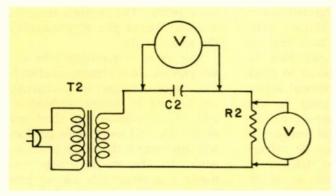


Fig. 2—Circuit arrangement for determining value of an unknown capacitance.

The total resistance of the resistor combination is known as inductive or capacitive reactance. Reactance is the resistive property of coils and capacitors. Reactance is symbolized by the letter X.

To find the actual value of inductance the following formula is used:

$$L = \frac{X_L}{\omega}$$

Inductance L, is in henries. The symbol X_L is equal to the value of resistance needed in the circuits to obtain equal voltage readings across the choke as across the resistors.

The value of ω , angular velocity, is equal to 6.28 times the frequency. The frequency is always equal to 60 here because the 60 cps frequency is obtained from the filament up.... following formula: $C = \frac{.159}{fX_C}$ the filament transformer. Capacitance is found by the

$$C = \frac{.159}{fX_{c}}$$

C is capacitance in farads. The constant .159 is the reciprocal of 6.28. The capacitive reactance X_{c} . is equal to the value of resistance needed in the circuit to obtain voltage readings across the resistor combinations equal to that of the capacitor.

A simple problem will tend to illustrate the procedure more clearly. To find the value of an unknown choke coil, the circuit is connected as shown in Fig. 1. Resistance is added at R1 until the voltage reading is the same across R1 as across L1. Assume the resistance comes to 5420 Ω . Insert these values into the inductance formula.

$$L = \frac{X_L}{6.28f} = \frac{5420}{6.28 \text{ x } 60} = \frac{5420}{376} = 14.4 \text{ h}.$$

Hence the choke's value is 14.4 h.

To find the value of an unknown capacitor, connect the components as shown in Fig. 2. Assume we find a value of 254 Ω is required to balance the voltage readings across the unknown and the resistor combination. Insert these values into the capacitance formula.

$$C = \frac{.159}{fX_c} = \frac{.159}{15240} = .00001043$$
 farads

Hence the value of the capacitor is 10.43 µf.

Picture Tube Identification and Interchangeability

by Les Hukins

■ Technicians are frequently required to identify an unmarked picture tube for replacement purposes. Selecting a suitable substitute for a given picture tube can also be a problem.

You are dealing principally with the older Duodecal-based CRTs, since later types are more likely to be legibly marked, and less apt to have practical interchangable counterparts.

it has long been a standard system to indicate the CRT screen size with a number preceding the letters in the tube type nomenclature. The remaining letters and numbers differentiate between the various tubes of the same screen size. On all home entertainment picture tubes, the end-number designation is P4. This is the designation for the screen phosphor with a color and persistency particularly suited to television viewing.

CRT Classification

Tubes can be broadly divided into several classifications by sight, even when a tube has no identifying markings. The easiest check is the method of focus. In nearly all cases, if the tube has five pins, it is a magnetic focus type and requires an external magnetic force, either

an electromagnet type focus coil, or a permanent-magnet; sometimes a combination of these two types are used. If the CRT is a six-pin base, the extra "off by itself" is the focus element pin, and can be identified as the electrostatic focus type.

To be positive in all cases, look at the neck of the tube and see that an internal element is connected to the focus pin. When the physical placement of the focus element and lead has been well established by experience, it is possible to identify those rare five pin tubes which tie the focus element to another element internally. If the picture tube is still in the set, the identification is easier still; for the presence or absence of the focus coil will indicate focus method.

Deflection angle can generally be determined at a glance after looking at several types and checking them against a tube chart. Normally physical depth of the tub's bell will be the tip-off. In short tubes, the deflection angle must be wider to sweep the screen. Deflection angles are broadly classified as 60, 70, 90 and 110 degrees, although actual deflection may vary from 50 to 114 degrees.

The screen size may be determined by diagonal measurement.

In most cases, a 21 in. tube won't measure quite 21 in., and a 17 in. tube won't be quite 17 in. The only tough ones to separate are the 20 and 21 in. types. The 20 in. tubes are always less than 20 in. diagonal measurement, while the 21 in. tubes are always more than 20 in. diagonal measurement.

Be sure to measure from the outside of the glass envelope, and not just screen material. You can expect variations in physical measurement of the various tubes even in the same numerical designation.

Many technicians have difficulty with the differences between the 16KP4, 17BP4 and the 17HP4 in many old sets. The 16KP/RP/TP4 is flat on all four sides when viewed from the front, while the 17BP4 is gently curved on all four sides when viewed from the front. The 17HP4 is identical to the 17BP4 except it is a six pin (electrostatic) CRT.

Virtually all picture tubes except the 21EP4, 21FP4, 17LP4 and 17QP4 have an oval, or gently rounded face. The four types above have cylindrical faces. The latter also have quite a pronounced lip at the top and bottom of the face which can be seen and felt.

Continued on page 96

CHART

CHART I			
MAGNETIC FOCUS	ELECTROSTATIC		
TYPE	FOCUS TYPE		
14CP4	I4HP4		
17BP4	I7HP4		
17CP4	I7GP4		
17QP4	I7LP4		
20CP4	20HP4		
21AP4	21AP4		
21AMP4	21ALP4		
21AWP4	21AUP4		
21EP4	21FP4		
21WP4	21YP4		
21ZP4	21YP4		
24CP4	24DP4		

These types may be substituted either way, using the method outlined in the text. Early tubes such as the 10BP4, 12LP4, 16KP4, 16WP4 and 16LP4 had no electrostatic focus counter parts.

CHART I

METAL TYPE	GLASS TYPE
17CP4	178P4
17GP4	17HP4
21AP4	2IZP4
21MP4	2IXP4

Nearest glass counterparts for common metal tubes

SHOP HINTS

SERVICE TIPS FOR THE PROFESSIONAL TECHNICIAN

AC Cleans Speaker Gap

Several extension receiver-transmitter speakers gave no response or output in our large Civic Center Garage. These pm speakers were connected to a "master" amplifier intercom unit. I restored all of the units to operation by connecting each one individually to a 4½ volt buzzer after removing the speaker from the circuit.

I "flashed" the buzzer leads across the voice coil until a buzzing was heard from the speaker. On 2 of the units I used a 5 volt filament transformer. Upon reconnecting the units in the circuits they all functioned properly.

The steady pulsations of the voice coil with buzzer or transformer input removed dust or air-borne dirt which may have clogged the gap between magnet and voice coil. — John F. Cullen, San Francisco, Calif.

Quick Series Filament Check

A problem encountered in series string sets is locating an open filament without pulling and testing each tube individually. Referring to the accompanying drawing, V6 is removed from the center of the filament string. Check V6 heater (pin 4 to 5 for continuity. If heater is open, insert a new tube. If V6 heater is good, then lay the tube aside. Place a jumper across the set's interlock and turn the on/off switch to "on." Check from V6

socket lug 4 to ground. Check from V6 socket lug 5 to ground. This procedure will quickly isolate half of the heater string in which the defective tube is located.

-Noble C. Travis, Sheridan, Ky.

Holding Small Screws

I have found that the tiny phillips head screws in the new, smaller than ever, transistor radios are very difficult to replace after fixing the radio. But I have solved this problem by simply rubbing the head of the screw back and forth across a piece of paraffin wax, filling the slots completely. This enables the screw to stick to the blade of the screwdriver, making it much easier to place the screw back in its small spot among the other parts of the radio. — Dennis Buhrmann, Long Beach, Calif.

Scratches In Plastic Safety Glass

In your Nov. 1962 edition an item was written in which I have found not to work to my satisfaction at all. This item was on how to clean a plastic safety glass. If the scratches are deep, you may have to repeat the operation until they cannot be seen. Also use sandpaper and steel wool in a circular motion. Use a piece of four hundred sandpaper on all the scratches until they can barely be seen. Then use fine steel wool until marks are gone.

Rub in a circular motion. Then clean the glass with a plastic glass cleaner. Let dry a few minutes. Now use a buffer on a quarter in. drill on the plastic. Buff until finish is clear.—Elio J. Cavalet, Akron, Ohio.

PC Hole Cleaner

A piece of nichrome wire is ideal for cleaning out the holes in a printed circuit board. Solder does



Nichrome wire with a formed handle makes good tool to remove solder from PC holes.

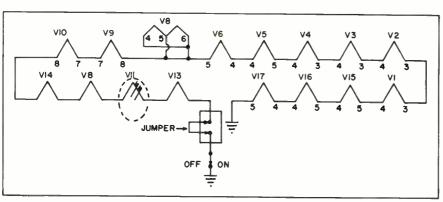
not readily adhere to nichrome. The wire can be shaped as shown in the accompanying drawing for easy handling.—Laf Kisor, Beauerton, Ore.

Test CRT for Troubleshooting

I find on high voltage troubles when I have a high voltage, but not enough to brighten my picture tube, an 8 in. test CRT often functions. The picture usually blooms but by varying the brightness control I get in a picture. Several times I have found a keystone effect, narrowing down my trouble to the yoke. Oscillator, HOT and other troubles are sometimes more easily identified in this manner.—Al Malakoff, Commack, L. I., N.Y.


SHOP HINTS WANTED

\$3 to \$10 for acceptable items. Use drawings to illustrate whenever necessary. A rough sketch will do. Unacceptable items will be returned if accompanied by a stamped envelope. Send your entries to Shop Hints Editor, ELECTRONICS TECHNICIAN, Ojibway Building, Duluth 2, Minn. The hints published in this column have not necessarily been tried by ELECTRONIC TECHNICIAN editors and are the ideas of the individual writers.



Ohmmeter check at the center of a series string eliminates half of the string from suspicion.

what they CAN'T see CAN hurt you



You can help make sure a poorly aligned antenna isn't the culprit by selling TV masts and towers made from sturdy Armco ZINCGRIP® Tubing.

Steel-strong ZINCGRIP Tubing helps keep antennas aligned despite ice and wind. Its special zinc coating resists rust for years. Advantages like these are easy to sell — mean more sales for you. Where do you get these rugged masts and towers? Just fill in and mail the coupon for names of manufacturers.

Armco Division, Armco Steel Corporation Dept. A-1203, P. O. Box 600 Middletown, Ohio

Send me names of manufacturers who make TV masts and towers of Armco Z:NCGRIP Steel Tubing.

-	 	



ARMCO Armco Division

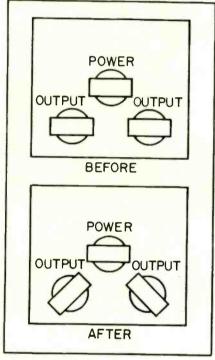
TOUGH DOG CORNER



Difficult Service Jobs Described by Readers

Close Coupling

A few weeks ago a customer brought a stereo in for service (model 1548). This unit had hum



as if one of the filters were leaking too much. These were changed with no results. I then pulled each of the tubes until all the tubes were out but the hum was still present at the speaker. After several hours of trial and error I finally eliminated the hum.

The hum was coming from the coupling between the power transformer and the output transformers. I turned the output transformers 45° to the power transformers ended the hum.—Homer H. White-head, Maryville, Tenn.

Pull and Bounce

After winning a battle with a Magnavox chassis 111/350 series, I was still left baffled after the smoke had cleared.

A call came in complaining of

a "bouncy picture." At the home the receiver was found to have bad vertical jitter and a severe "pull." After a few minutes the picture would go completely negative too. When a new set of tubes failed to help, the chassis was brought to the shop.

Symptoms had all the earmarks of a defective AGC, so I clipped in an external AGC voltage to be sure. The picture was considerably improved. I checked around the AGC amplifier tube circuit looking for a faulty component, but couldn't find anything wrong. I checked through the IF strip and tuner voltages but discovered nothing.

I went back to the AGC amplifier and checked more carefully. On the second time around I began to suspect that the screen voltage was somewhat low—down to 375 from the 530 v called for on the schematic. And yet, how could I suspect anything wrong here? This voltage was derived from the boost supply and anything amiss there would show up in other ways, either in poor horizontal sweep or poor vertical sweep or both. In spite of the negative picture I still had a full screen with plenty of brightness.

Nevertheless, for want of anywhere else to turn, I decided to track down the low boost voltage problem. It soon took me to the vertical oscillator tube where I found a badly charred resistor in the plate circuit. I checked with the VOM and found the resistor down to 10K. It should have read 270K. Still believing I was on the wrong track, I changed the resistor knowing that I would have to change it later anyway. To my surprise when I next turned the receiver on the picture was perfect. Still being the disbeliever 1 jumped in the old resistor and the negative picture returned.

Of course, with the discovery of

the trouble, certain things became apparent. The new resistor did raise the boost voltage which in turn gave me much more brightness. Also, with that much more resistance in the vertical oscillator plate, the vertical sweep was greatly reduced and needed readjusting. What puzzled me was the fact that of all the circuits depending on the boost supply, the AGC circuit was the first to fail.—Frank A. Salerno, Long Island City, N.Y.

Broken Slug

A Motorola VTS 569 Chassis came into shop with complaint of picture smear. A new 6GK6 video tube was needed, but made the smear even more pronounced. Video alignment appeared to be in order. This seemed to bring about the desired results, good picture, no smear; that is, until the set was moved to another location, then the smear returned. A touch up of L13, a 4.5 mc trap, cleared up the smear but it returned if the set was moved or vibrated. A check of the iron slug in L13 showed it to be split in half and breaking up at bottom. A new slug returned this set to normal. It was tough because the trouble was intermittent and the picture pattern indicated oscillator drift. -Howard Keilholtz, Ellicott City, Md.

TOUGH DOGS WANTED

\$10.00 paid for acceptable items. Use drawings to illustrate whenever necessary. A rough sketch will do. Photographs are desirable. Unacceptable items will be returned if accompanied by a stamped envelope. Send your entries to "Tough Dog" Editor, ELECTRONIC TECHNICIAN, 1 East First St., Duluth 2, Minnesota.

FINEST MONEY-MAKER FOR Professional Servicemen

Multiple-Socket Speed with Gm Accuracy

PLUS OBSOLESCENCE PROTECTION

TESTS
All TV and Radio Tubes
—Old and New

TESTS

European Hi-Fi Tubes, Voltage Regulators, and Most Industrial Types

TESTS for True Dynamic Mutual Conductance (Gm)



TESTS
Nuvistors and Novars

TESTS the New 10-Pin Tubes

> TESTS New 12-Pin Compactrons

Model 700 DYNA-QUIK

DYNAMIC MUTUAL CONDUCTANCE TUBE TESTER

See your B&K Distributor or Write for Catalog AP20-T

TESTS BOTH OLD AND NEW TUBE TYPES-SELLS MORE TUBES PER CALL

All over the nation, thousands of professional servicemen rely on the "700". Once you use it, you'll be as enthusiastic as they are. Everyday use has proved its speed . . . its accuracy . . . its efficiency. This up-to-date, obsolescence-proof tube tester is designed for maximum use today and tomorrow. Provides multiple-socket section to quick-check most of the TV and radio tube types the true dynamic mutual conductance way—plus simplified switch section to check new tube types in Dyna-Quik emission circuit. Also includes provision for future new sockets.

Makes test under set-operating conditions. Checks each section of multi-section tubes separately. Checks for all shorts, grid emission, leakage and gas. Makes quick "life" test. Exclusive adjustable grid emission test provides sensitivity to over 100 megohms.

Makes complete tube test in seconds. Checks average set in a few minutes. Discovers weak tubes that need replacement. Satisfies more customers. Sells more tubes. Saves call-backs. Insures your reputation. Pays for itself over and over again.

Net, \$16995

Time-Saving, Money-Making Instruments Used by Professional Servicemen Everywhere



Model 960 Transistor Radio Analyst



Model 360 V O Matic Automatic VOM



Model 375 Dynamatic Automatic VTVM



Model 1076
Television Analyst



Model 440 CRT Rejuvenator Tester

NEW TUBE INFORMATION SERVICE


Available every 3 months, on subscription, for all B&K Dyna-Quik Tube Testers



B&K MANUFACTURING CO.

Division of BYNASCAN CORPORATION

1801 W. BELLE PLAINE AVE. • CHICAGO 13, ILL.
Canada: Atlas Radio Corp., 50 Wingold, Toronto 19, Ont.
Export: Empire Exporters 253 Broadway, New York 7, U.S.A.



The world's BEST performing VHF all channel TV antenna, size for size and dollar for dollar, is the Winegard Colortron. The Colortron is more nearly perfect than any other all channel antenna made. It is the only all channel antenna you can buy that carries a factory written guarantee of best performance.

HERE'S WHY COLORTRON IS BEST

- 1. A perfect all channel, high gain TV antenna would have the following characteristics:
- -the sensitivity of a well-engineered cut channel yagi of equal physical length on each of the 12 channels.
- -sharp directivity. A single frontal lobe and absolutely no pick-up of signal from back or sides on any channel.
- -it would have an exact 300 ohm non-reactive impedance on every VHF channel 2 through 13.
- 2. There are several basic designs for high gain, all channel TV antennas. For practical reasons, only two of these are used today.
- A The all channel yagi that incorporates only 2 driven elements—but many directors. This design was invented by John R. Winegard in 1954. Until then, the high efficiency of the yagi was limited to single channel antennas.
- B The all channel antenna that incorporates a multiplicity of driven elements in a single plane. These are End-Fire arrays.

This basic design was first used for TV in 1952. Some end-fire antennas are called "log periodic".

IT IS A SCIENTIFIC FACT that a single ½ wave director element* will absorb 4 times more signal energy from a TV wave than a ½ wave driven element**. Because of this indisputable fact, the Winegard Colortron all channel yagi uses multiple directors to get its gain—not multiple driven elements.

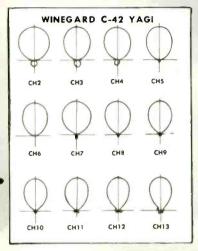
To obtain a near perfect impedance match across the entire VHF TV band, it takes only two driven elements. More than two driven elements will not improve the match any more than extra wheels would improve a car. The only purpose of driven elements on a TV antenna is to transfer the signal energy to the line.

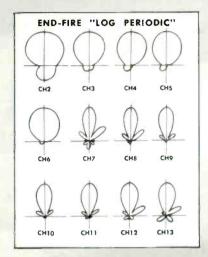
As every antenna engineer knows, a well-engineered cut-to-channel yagi (with but one driven element and many directors) is superior to any other design when peak performance is desired on a single channel. The same fact holds true for best results in all channel reception . . . the yagi design is the most efficient, sensitive ever created on a size for size basis.

^{*}Directors are elements connected electromagnetically (nat by means of phasing lines) to the driven elements.

^{**}Driven elements are connected together with phasing lines and the transmission line is attached to these elements.

Antenna is World's BEST





COMPARE POLAR PATTERNS

WINEGARD C-42 YAGI. Palor potterns from Palar coordinate Recorder Speedomax


NOTE uniform directivity potterns and high uniform front-to-back ratio on all channels NOTE absence of spurious lobes and total absence of side pick-up.



COMPARE FREQUENCY

WINEGARD C-42 YAGI shaws consistent sensitivity across all channels. No roll-off on ends of bands, no suck-outs to ruin color END-FIRE "LOG PERIODIC" model camparable with C-42. Polar potterns taken from same recorder.

NOTE large variation between directivity from channel to channel. NOTE reduced front-to-back ratio from C-42. NOTE spurious lobes (especially on high bond) which pick up interference. Also has undesirable side pick-up on low bond.



RESPONSE CURVES

END-FIRE "LOG PERIODIC" (in same price ronge) shows varying sensitivity across the bonds. Peaks in middle of bonds with shorp roll-offs on ends. Serious suck-out in middle of channel 3.



TWIN NUVISTOR COLORTRON AMPLIFIER

Winegard's revolutionary new circuit, employing 2 nuvistors, enables the Colortron to overcome the service problems and limitations of other antenna amplifiers. Colortron will not oscillate, overload or cross modulate because it takes up to 400,000 microvolts of signal input. This is 20 times better than any single transistor amplifier.

The Colorton amplifier will deliver clean, clear, color pictures or black and white, sharp and bright without smear. It can be used with any good TV antenna but will deliver unsurpassed reception when used with a Colortron antenna.

Nothing on the amplifier is exposed to the elements-even the terminals are protected. A rubber boot over the twin-lead keeps moisture out. Colortron comes complete with an all AC power supply with built in 2 set coupler. Colortron model AP-200N 300 ohm input and output \$39.95 list. Model AP-275 300 ohm input 75 ohm output \$44.95 list.

NOW WHAT ARE THE BASIC DIFFERENCES BETWEEN THESE TWO TYPES OF ALL CHANNEL ANTENNAS?

One big difference is in SENSITIVITY. The Winegard Colortron patented yagi with multiple directors has far more ability to absorb signal power from a TV wave than multiple driven element antennas. In fact, all fringe-type antennas with multiple driven elements have one or more directors out front. Why add directors if the multiple driven elements are supposed to be so efficient? The reason is obvious . . . directors are added to get the gain they can't get with extra driven elements.

Another big difference is in DIRECTIVITY. The Winegard Colortron patented yagi has far better directivity characteristics than multiple driven element antennas and the directivity pattern is essentially the same on every channel. The Colortron has no signal pick-up from the sides (as you can see above). It offers no receiving surface to side signals and has no complex phasing problems to cause extra pick-up lobes. It has minimum pick-up from the back.

On the other hand, multiple driven element antennas have large side lobes because the driven elements are always out of phase at some frequencies in the TV band-particularly on the high band.

The Winegard Colortron excels, too, by having the best 300ohm match in the industry—an average VSWR of better than 1.5 to 1 across both bands

In addition to its performance superiority, the Winegard Colortron has the finest quality construction and permanent gold anodizing for weather protection. A personal examination of a Colortron tells this quality story far better than words.

(The polar patterns and frequency response curves above have been illustrated to give you a basis of comparison between Winegard's popular Colortron Mod. C-42 and a highly advertised multiple driven element antenna which we have tested (along with other models in this line.) Constant testing of all new outdoor TV antennas proves to our satisfaction that no other design equals or excels the Winegard Colortron in quality or performance. We are so positive of this performance superiority that we put a written guarantee on it.

For technical data sheets write today!

Nationally advertised month after month.



There's an Extra Bonus of Quality and Performance in Every Winegard Product



COLORTRON ANTENNA Model C-44—Gold Anodized



COLORTRON ANTENNA Model C-43 Gold Anodized \$51.90



COLORTRON ANTENNA Model C-42—Gold Anodized \$34.95



COLORTRON ANTENNA Model C-41—Gold Anodized \$24.95



3019-5 KIRKWOOD . BURLINGTON, IOWA - - - for more details circle 63 on post card

1963 Parts Show Preview

Latest Products Go On Display

Show Sponsors

For the 25th consecutive year the annual Electronic Parts Distributors Show will serve as the market place for manufacturers to show their wares to distributors from all parts of the country. These distributors will carry product data from approximately 300 exhibitors back to their offices, informing service technician customers of the latest components and equipment.

The Parts Show will be held in Chicago's Conrad Hilton Hotel, May 20-22. Registration is in advance of the Show, and admission is by badge only, issued in the following categories:

Commercial Sound, High-Fidelity, Sales Reps, Government Personnel, Advertising and Export Agency Personnel and Electronic Parts Distributors.

The five trade associations sponsoring the non-profit operator of the Show, the Electronic Industry Show Corp., are:

Western Electronic Manufacturers Association (WEMA) National Electronic Distributors Association (NEDA) Association of Electronic Parts and Equipment Manufacturers, Inc. (EP&EM)

Producers of Associated Components for Electronics (PACE).

Electronic Industries Association. (EIA)

LIST OF EXHIBITORS

Company	Booth	Room	Company	D = . Al.	
ATR Electronics Inc			• •	Booth	Room
Acoustic Research, Inc		647A	Cornell-Dubilier Elecs, Div		
Acoustone		0477	Cowan Publishing Corp		501
Action Systems Co.			LW D- 1 8 C		
Aerovox Corp			J. W. Davis & Co	3519	
Akro-Mils, Inc.			Delco Radio Division	3205	
All Channel Products Corp			Allen B. DuMont Labs	3521	
Alliance Mfg. Co., Inc.			Duotone Co., Inc		614A/615A
Alpha Wire Corp.			Dynaco, Inc		612A
American Concertone		616A	Florida Color C		
American Geloso Electronics		521A	Eby Sales Co	4017	
American Microphone Co		3217	E. C. I. Electronic Communications	3316-18	
American Radio Relay League		621/622	Elco Sales Division		
Amperex Electronic Corp		021/022	Electra Mfg. Co		
Amperite Co., Inc.			Electronic Instrument Co. (EICO)	3009	553A
Ampex Corp		633A/634A	Electronic Periodicals, Inc	4421	
Amphenol Distributor Div		632/633	Electronic Publishing Co		618-619
AntennaCraft Co		529	Electronic Technician	4307	
Antenna Designs, Inc		643/647	Electro Products Laboratories	4008	
Antenna Specialists Co		043/04/	Electrovert, Inc	*****	533
			Electro-Voice, Inc		617A/619A
Approved Products Mfg			Empire Scientific Corp		544A
Arco Electronics Mfg		505A-507A	Equipto	4413-15	
Argos Products Co., Inc		303A-307A	Ercona Corp		517A
Astatic Corp			Eric Electronics Corp	3115	
Atlas Sound Division			Erie Resistor Corp.	****	
Audio Devices, Inc		5054	Euphonics Corp		504A
Audiotex Mfg. Co		535A			
B & K AAFa Co	0111		Fanon Electronic Industries	*****	500
B & K Mfg. Co	3111	557	Fasco Industries		623A
Ballonoff Metal Products			Federated Industries Inc	*****	650A
Belden Mfg. Co			Ferro Dynamics Corp.		635A/636A
Bell Sound Division		600	Fidelitone Microwave, Inc	4219	
Birnbach Radio Co., Inc.		604A	Finney Co	****	539/553
			Fisher Radio Corp	****	637A
Blonder-Tongue	4115	4504 4414			
Bogen-Communications Div		659A-661A	GC Electronics Co	4410-12	
Bud Padio Inc		537A	Gamber-Johnson, Inc	*****	620A
Bud Radio, Inc		560-561	General Dynamics/Electronics	*****	609A/611A
Burgess Battery Co	4313-15	652A	General Electric Co	4009-11	
Bussmann Mfg. Division	4209		General Instrument Corp	4117	
CBC Electronics Co		414	Globe Electronics	4604-06	
		616	Gramer-Halldorson Elecs	4306	
California Chassis Co			Grayhill, Inc		509
California Chassis Co	4002		Greentree Electronics Corp		658A
Cannon Electric Co	3106		Guardian Electric Mfg. Co	4314	
Centralab			Edward E. Gurian & Co	3116	
Changel Massac Care					
Channel Master Corp		513A	H. I. S. Industries, Inc	3112	
Cinch Mfg. Co			Hallicrafters Co		605/607
Clarostat Mfg. Co., Inc.			Hammarlund Mfg. Co		547
Clear Beam Antenna Corp	4309		Hardwick, Hindle, Inc	4101	
Clegg Laboratories Div	******	536	Harman-Kardon, Inc		550A/561A
Colman Electronic Products		611	Hickok Elec'l Instrument Co.	4214	, 0017
Columbia Products Co	3513		Hi-Lo Mfg. Corp	3103	
Columbia Wire & Supply Co	4007		Hunter Tools	3501	
Consolidated Wire & Assoc'd	4104		Hurst Mfg. Corp	3120	
Carl Cordover & Co	3509		Hy-Gain Antenna Products		545



Enter General Electric's ONE-O-ONE Contest. 101 prizes given every month...\$10 to \$100 with a Grand Prize of \$500 in cash. See your General Electric tube distributor for complete rules and official entry blank.

Get this book FREE with the purchase of G-E tubes. Here's 101 Tele-Clues to help make TV repair easier and more profit-



able for you. Your General Electric tube distributor will give it to you <u>free</u> in appreciation of your purchase of G-E tubes and electronic equipment. Enter the ONE-O-ONE Contest. Get 101 Tele-Clues. See your General Electric Distributor today.

Progress Is Our Most Important Product



Another Accent on Value from G-E ELECTRONICS Distributors



Newcomb Audio Products Co	524A 665 519/520A 626
Oak Manufacturing Co	
Ohmite Manufacturing Co410	5-07
Osborne Electronics Corp351	5
Oxford Components	654A
P & H Electronics.	504
Parker Metal Goods Co442	0
Perma-Power Company401;	
Philco Corporation342	
Philmore Manufacturing Co	513
Pickering & Company, Inc	509A
Pilot Radio Corporation	550A
Polytronics Laboratories, Inc	7-09
Potter & Brumfield411	1
Precision Apparatus Co4018	3-20 668
Premier Metal Products Co	639/653
Pearce-Simpson	2
Quam-Nichols Company	2 613-614
RCA Electron Tube Division	3-10 659-661
RMS Electronics, Inc.	657
Racon Loudspeaker, Inc	1
Radio-Electronics 450	655
Radio & Television Weekly	612
Rauland-Borg Corp.	532A/533A
Rauland Corporation	332A/333A
Ray-O-Vac Company	2.05
Raytheon Company 3221	-23 3224
Recoton Corporation	3224
Reeves Soundcraft Corp	601
Rego Insulated Wire Corp	
Rek-O-Kut Company	551A
John F. Rider Publisher, Inc	331A
Robins Industries Corp	2-20
Rockbar Corporation	557A
Rohn Manufacturing Co	
4401	031/032

BUSS: the complete line of fuses

IE Manufacturing		
I. E. H. Mfg. Corp		502
ITT Distributor Prods. Div	4114-16	
Injectorall Co	3403	
International Electronics	4503	
International Rectifier Corp	3213-15	
International Resistance Co	4205-07	
J-B-T Instruments, Inc	3104	
JFD Electronics Corp	4005	
Jackson Elec'l Instrument Co	3523	
Jay Electronics Inc		534A
Jensen Instruments, Inc.		512
Jensen Mfg. Co		629A/631A
Jerrold Electronics Corp	4302	0=111, 00111
Jersey Specialty Co., Inc		610
E. F. Johnson Co.	4509	522
		022
Kester Solder Co	1500	
Kraeuter & Co., Inc.	4502	
Kurman Electric Co.	3415-17	
Norman Electric Co		
Langevin		E 44 A
James B. Lansing Sound, Inc		546A
Lesa of America Corp	********	624A
Licon Division	4400	548A
Littlefuse, Inc.	4004	
Lowell Mfg. Co	4006	500 A /500 A
Luxo Lamp Corp	0110	528A/530A
toxo tamp corp	3118	
Majestic International Sales	2527	643A/644A
Mallory Distributor Prods. Co	4012.14	043A/044A
Mellotone, Inc.	4414	
Mercury Electronics Corp	2204	
Merit Coil & Transfer Corp	4120	
Metal Works, Inc.	4120	500
Microtran Co., Inc.	2210	520
Midwestern Instruments, Inc	3219	4574
James Millen Mfg. Co., Inc	4015	657A
volley wild. Co., Inc	4213	
I W Miller Co	4202	
J. W. Miller Co	4202	



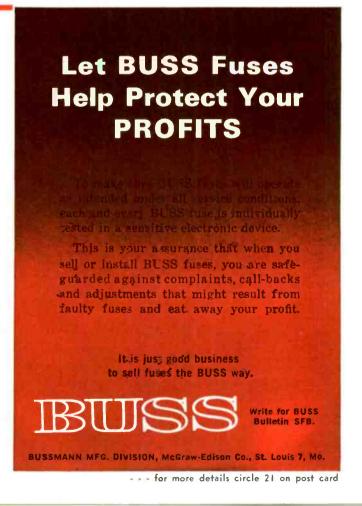


Thordarson Meissner, Inc	4103	
Trans-Aire Electronic	3306	
Triad Distributor Division	4022	
Trimm, Inc	4118	
Trio Mfg. Co	4024	
Triplett Elec'l Instrument		
Triton Electronics, Inc		664A
Tru-Ohm Products Div.		
Tung-Sol Electric Inc.		
Turner Co		
Torrier Co	4217	
Union Carbide Consumer Prods	4204-06	
United Catalog Publishers	4015	537
United Transfer Corp	3201	
University Loudspeakers		605A-607A
Utah Electronics Corp	4211	
Utica Communications Corp		
VM Corporation	4026-28	
Vaco Products Co.		
Vidaire Electronics Mfg		516
Video Industries Co		
Vocaline Co. of America, Inc		
Vovcall Sales Division		626A
Voycair Sales Division	*******	020/1
Wald, Inc	3419	
Waldom Electronics, Inc.		
Walsco Electronics		
Ward Leonard Electric Co		
Ward Products Corp		521
Waters Conley Co		639/640A
Webcor Sales Co		536A
		330A
Webster Manufacturing		
Weller Electric Corp		
Wen Products, Inc		
Westinghouse Electric Corp		637
Winegard Co		
Worner Electronic Devices	3108	
X-acto Precision Tools		
Xcelite, Incorporated	4023	

- - - for more details circle 21 on post care

of unquestioned high quality

S & A Electronics	. 4409 . 4108-10	
Sangamo Electric Co		523
Saxton Products, Inc		602
Seco Electronics Inc	.3110	
Semitronics Corp	.3121	
Sencore, Inc	. 4506	649
Sherwood Electronics Labs	. —	556A
Shure Brothers, Inc	. —	539A
Sigma Instruments, Inc		546
Simpson Electric Co		534
Herman H. Smith, Inc		3218
Sola Electric		
Sonar Radio Corp		
Sonotone Corporation		
South River Metal Products		
Soundolier, Inc.		
Spaulding Products Co		55ó
Spirling Products Co		
Sprague Products Company		3210
Staco, Inc.		
Stancor Electronics, Inc		
Standard Kollsman Industries.		
Matthew Stuart & Co., Inc.		655A/656A
Superex Electronics Corp		515A
Switchcraft, Inc.		
Sylvania Electric Products	3001-03	549
Sylvania Liectric Froducis	.0001 00	34.
TV Development Corp	3308-10	
Talk-A-Phone Company		512A
Tandberg of America, Inc.		613A
Tape-Athon Corporation		621A-622A
Sarkes Tarzian, Inc		0217-0227
Tech-Master Corp.		602A
Technical Appliance Corp.		002A
Tele-Norm Corporation		666
Telex, Incorporated		000
		COLA
Tenatronics Limited		526A
Tenna Corporation		505/507
Terado Corporation		
Texas Crystals Division	.450/	



1963 MANUFACTURERS DIRECTORY

An alphabetical listing of the names and addresses of manufacturers of replacement products, component parts, equipment instruments and materials

Electronics Div GMC1925 E Kenilworth AC Electronics Div GMC1925 E Kenilworth Milwaukee Wis ATR Electronics 300 E 4th St St Paul Minn ACDC Electronics 2979 Ontario St Burbank Calif AGA Div Elastic Stop Nut 1027 Newark Ave Elizabeth NJ AIAG Metals Inc 9 Rockerfeller Plaza New York Accurate Instrument 911 Faile St New York 59 NY Accurate Instrument 911 Faile St New York 59 NY
Ace Eng's & Machine Tomlinson Rd Huntingdon
Valley Pa
Ace Lite Step 1706 S State St Chicago III
Acme Electric Corp 31 Water St Cuba NY
Acme Light Products Route 9W Congers NY
Acme Wire 1255 Dixwell Ave New Haven Conn
Acoustica Assoc 10400 Aviation Blvd Los Angeles
Calif Acoustic Research 24 Thorndike St Cambridge Mass Accoustic Research 24 Thorndike 5t Cambridge Mass Acro Products 369 Shurs Lane Philadelphia Pa Acromag Inc 22515 Telegraph Rd Detroit Mich Action Systems 34 Cambridge St Meriden Conn Adage Inc 292 Main St Cambridge Mass Adams & Westlake 1025 N Michigan Ave Elkhart Adams a Western Ind
Ind
ADC Inc 2833 13 Ave 5 Minneapolis Minn
Adler Electronics 1 Lefevre Lane New Rochelle NY
Admiral Corp 3800 W Cortland St Chicago III
Admiral Corp Accessories & Equip Div Bloomington III
Advance Relay 2435 N Naomi St Burbank Calif
Advanced Acoustics 67 E Centre St Nutley NJ
Advanced Measurement Instruments 109 Dover St
Somerville Mass
Ad-Yu Electronics 249 Terhune Ave Passaic NJ
Aerogap Corp 1680 N Vine St Los Angeles
Aerolite Electronics 2207 Summit Ave Union City
NJ Aeronautical Electronics PO Box 6527 Raleigh NC Aerovox Corp 740 Belleville Ave New Bedford Aerovox Corp Hi-Q Div 1100 Chestnut St Burbank Calif
Airborne Instruments Deer Park NY
Aircraft Radio Boonton NJ
Airflyte Electronics 535 Ave A Bayonne NJ
Air-Marine 369 Bayview Ave Amityville NY
Airtron Inc 1301 E Linden Ave Linden NJ
Akro-Mils 820 Market St Akron O
Alco Electronic Prods 3 Wolcott Ave Lawrence Akro-Mils 820 Marker 31 Molcott Ave Lawrence Mass Alden Products 2158 N Main St Brockton Mass Aldahir Mfg 111 Lake Tuckahoe NY Alectric Mfg 7842 39 Ave Kenosha Wis Alford Mfg 299 Atlantic Ave Boston Mass All Channel Prods 47-39 49 St Woodside NY Allegany Instrument 1091 Wills Mtn Cumberland Md Allen-Bradley 136 W Greenfield Ave Milwaukee Wis Wis Alliance Mfg Co Alliance O Alliad Control 2 East End Ave New York NY Alliad Radio 100 N Western Ave Chicago III Allison Electronics 2545 Diversified Way Orlando Fla
Alnor Instrument 418 N LaSalle St Chicago III
Alonge Prods 163 W 23 St New York NY
Alpha Metals 56 Water St Jersey City NJ
Alpha Wire Corp 200 Varick St New York NY
Alprodco Inc 540 Weakley Ave Memphis Tenn
Altec-Lansing 1515 S Manchester Anaheim Calif
Ameco Div Antennavision PO Box 11326 Phoenix
Arix Amelux Electronics 60 E 42 St New York NY
American Concertone 9449 W Jefferson Blvd
Culver City Calif
American Cystoscope 8 Pelham Pkwy Pelham
American NY
American Electrical Heater 6110 Cass Ave De-American Electronics 1725 W 6 St Los Angeles
American Elite 48-50 34 St Long Island City NY
American Geloso Electronics 251 4 Ave New
York NY American Instrument 8030 Georgia Ave Silver Spring Md American Microphone 400 S Wyman St Rockford American Optical Instrument Box A Buffalo NY
American Pamcor 181 Hillcrest Ave Havertown Pa
American Recitior 95 Lafayette St New York NY
American Relays 39 Lispenard St New York NY
American Scientific Devel PO Box 109 Redlands
Calif American Standard TV Tube 94-50 158 St Jamaica American Super-Temperature Wires 32 W Canal American Super-Temperature Wires 32 W Canal St Winooski Vt
American Telephone & Telegraph 195 Bdwy
New York NY
American Time Prods 580 5 Ave New York NY
Ammon Instruments 345 Kelley St Manchester NH
Amp Inc 3822 Eisenhower Blvd Harrisburg Pa
Amperex Electric 230 Duffy Ave Hicksville NY

Amperite Corp 561 Bdwy New York NY Ampex Corp Box 5000 Redwood City Calif Ampex Audio Sub Ampex 1030 Kifer Rd Sunny-vale Calif Ampex Computer Prods Tape Unit Div PO Box 329 Culver City Calif Ampex Magnetic Tape Prods PO Box 190 Opelika

Amphenol-Borg Electronics 2801 S 25 Ave Broad-View III Amplifier Corp of America 398 Bdwy New York NY

NY
Amplitel Inc 342 W 40 St New York NY
Amprobe Instrument 630 Merrick Rd Lynbrook NY
Analab Instrument 30 Canfield Rd Cedar Grove NJ
Anchor Prods 4847 W Bryn Mawr Chicago III
Anchor Wire 183-16 Jamaica Ave Jamaica NY
Andrea Radio 27-01 Bridge Plaza N Long Island
City NY

City NY
Andrew Corp PO Box 807 Chicago III
Anko Mfg 5025 N 124 St Milwaukee Wis
Antenna Designs Box 110 Burlington Iowa
Antenna Products Box 110 Mineral Wells Tex
Antenna Specialists 12435 Euclid Ave Cleveland O
Anton Electronic Labs 1226 Flushing Ave BrookIyn NY

lyn NY
Antronic Corp 2712 W Montrose Ave Chicago III
Apex Wire & Cable 237 37 St Brooklyn NY
Apparatus Development 115 Main St Wethersfield
Conn
Applied Electronics 213 E Grand Ave South San

Applied Electronics 213 E Grand Ave South San Francisco Calif
Arco Electronics Community Drive Great Neck NY Arcturus Electronics 420 Kearny Ave Kearny NJ Argos Products 301 Main St Genoa III
Arkay Int'l 88-06 Van Wyck Expressway Richmond Hill LI NY
Ark-Les Switch 51 Water St Watertown Mass Armco Steel Corp 703 Curtis St Middletown O Armour Electronics 4201 Redwood Ave Los Angeles

Arnhold Ceramics 1 E 57 St New York NY Arnhold Magnetics 6050 W Jefferson Blvd Los

Arnold Eng'g Marengo III Arnoux Corp 11924 W Washington Blvd Los

Angeles
Arrow Electronics 525 Jericho Tpk Mineola LI NY
Arrow Fastener Co 1 Junius St Brooklyn NY
Arrow-Hart & Hegeman 103 Hawthorne St. Hartford Conn
Artisan Organs (see Electronic Organ Arts)
Arvin Industries Columbus O
Associated Eng'g 65 Kent St Brookline Mass
Associated Eng'g 65 Kent St Brookline Mass
Associated Research 3777 W Belmont Ave Chicago
Astatic Corp Jackson & Harbor Sts Conneaut O
Astron Corp 255 Grant Ave East Newark NJ
Atkins Technical Inc 1276 W 3 St Cleveland O
Atlas Sound 1449 39 St Brooklyn NY
Atohm Electronics 7648 San Fernando Sun Valley
Celif

Calif
ATR Electronics 300 E 4 St St Paul Minn
Audax Inc 109-01 37 Ave Corona NY
Audel Co Theodore 49 W 23 St New York NY
Audio Devel 2833 13 Ave Minneapolis Minn
Audio Devices 444 Madison Ave New York NY
Audio Devices Rectifier Div 620 E Dyer (
Santa Ana Calif

Audio Devices Rectifier Div 620 E Dyer Rd Santa Ana Calif Audio Dynamics 1677 Cody Ave Ridgewood NJ Audio Empire Div Dyna Empire 1075 Stewart Ave Garden City NY Audiogersh Corp 514 Bdwy New York NY Audio-Master Corp 17 E 45 St New York NY Audiotex Mfg 400 S Wyman St Rockford III Automatic Controls Div General Controls Co

Automatic Controls Div General Controls Co 8080 McCormick Blvd Skokie III Automatic Electric Co Northlake III Automatic Switch Co Florham Park NJ Automatic Timing & Controls King of Prussia Pa Automation Devel 11824 Jefferson Blvd Culver City Calif

Autotronics Inc Bos 208 Florissant Mo Avnet Corp 70 State St Westbury LI NY Avtron Mfg 10409 Meech Ave Cleveland O

В B&F Instruments 3644 N Lawrence St Philadelphia

Pa B&K Instruments (Bruel & Kjaer) 3006 W 106 B&K Instruments (Bruel & Klaer) Juvo W 100 St Cleveland O B&K Mfg Co 1801 W Belle Plaine Chicago III B&M Electronics 2516 Dodge Ave Ft Wayne Ind B&K (Birmingham Sound Reproducers) Ltd College Point LI NY

Babcock Relays 1640 Monrovia Ave Costa Mesa Calif

Bache & Co Semon 636 Greenwich New York NY Bailey Meter Co 29801 Euclid Ave Wickliffe O

Balrd Atomic 33 University Rd Cambridge Mass Baldwin-Lima-Hamilton 42 4 Ave Waltham Mass Ballantine Labs Boonton NJ Barber-Colman Co Rockford III Barker Prods River St West Bridgewater Mass Barker Sales 339 5 Broad Ave Ridgefield NJ Barker & Williamson Bristol Pa Barnes Devel 213 W Baltimore Ave Lansdowne Pa Barry Controls 700 Pleasant St Watertown Mass Barry Electronics 512 Bdwy New York NY Baumker Mfg 3828 Summit St Toledo O Bead Chain Mfg 215 Mountain Grove Bridgeport Conn Conn
Beattie-Coleman 1000 N Olive Anaheim Calif
Beauchaine & Sons Lakeport NH
Beaver Labs 469 Jericho Tpk Mineola NY
Becker Electronics 1091 Rockaway Valley Stream NY
Beckman Instruments Berkeley Div 220 Wright
Ave Richmond Calif
Beckman Instruments Helipot Div 2500 Fullerton
Rd Fullerton Calif
Beech Mfg 2000 S Santa Fe Compton Calif
Behlman Eng'g 2900 Winona Ave Burbank Calif
Bel Canto Stereophonic Recordings 1977 McAllister
Ave Columbus C Behlman Eng'g 2900 Winona Ave Burbank Calif Bel Canto Stereophonic Recordings 1977 McAllister Ave Columbus O
Belden Mfg 415 S Kilpatrick Chicago III
Bell Inc FW 1356 Norton Ave Columbus O
Bell & Howell 7100 McCormick Rd Chicago III
Bell Sound Systems 6325 Huntley Rd Columbus O
Bell Telephone Labs 463 West St New York NY
Belock Instrument 111-01 14 Ave College Point NY
Belock Instrument 111-01 14 Ave College Point NY
Benco TV Assoc 27 Taber Rd Rexdale Ont Canada
Bendix Corp Computer Div 5630 Arbor Vitae Los
Angeles Calif
Bendix Eclipse Pioneer Div Teterboro NJ
Bendix Industrial Controls 21820 Wyoming Ave
Detroit Mich
Bendix Pacific Div 11600 Sherman Way North
Hollywood Calif
Bendix Radio Div Industrial Electronic Prods
Baltimore 4 Md
Bendix Scintilla Div Delaware Ave Sidney NY
Bendix Semiconductor Prods Long Branch NJ
Bendix Semiconductor Prods Long Branch NJ
Bendix Special Prods Tube Div Eatontown NJ
Benjamin Electronic Sound 97-03 43 Ave Corona
NY

NY
Berlant Automonitor Corp 8525 Steller Dr Culver
City Calif
Berns Mfg 9853 Chalmers Detroit Mich
Beryllium Corp PO Box 1462 Reading Pa
Best Tube Co 11705 Livernoys Detroit Mich
Biddle Co James G 1316 Arch St Philadelphia Pa
Bird Electronic 303 Aurora Solon O
Birnbach Radio 145 Hudson New York NY
Bliley Electric Union Station Blidg Erie Pa
Blonder-Tongue Labs 9 Alling St Newark NJ
Boehme Inc HO 915 Bdwy New York NY
Boetsch Bros (BIRCH) 115 Cedar St New Rochelle
NY

NY
Bogen-Presto PO Box 500 Paramus NJ
Bogue Electric 52 Iowa Ave Paterson NJ
Bomac Labs Salem Rd Beverly Mass
Boonton Electronics 738 Speedwell Ave Morris
Plains NJ

Boonton Radio Boonton NJ Boro Electronics 69-18 Roosevelt Ave New York NY Bosch Corp Robert 40-25 Crescent St Long Island

City NY
Bourns Labs Box 2112 Riverside Calif Bowmar Instrument 8000 Bluffton Rd Ft Wayne

Brack Co RT Box 1166 Darien Conn Brach Mfg 200 Central Ave Newark NJ Bradley Semiconductor 275 Welton St Hamden


Brand Products 39 W 55 St New York NY Branson Ultrasonics 40 Brown House Rd Stamford

Conn
Brayshaw Electronics Olivia St McKees Rocks Pa
Bridgeport Brass 30 Grand St Bridgeport Conn
Bright Star Industries 600 Getty Ave Cliffon NJ
Bristol Co PO Box 1790 Waterbury Conn
British Electronic Sales Box 132 Oakland Gardens

British Electronic Sales Box 132 Oakland Gardens Sta Flushing NY British Industries 80 Shore Rd Fort Washington NY Brooks Radio & TV 84 Vesey St New York NY Browning Labs 100 Union Ave Laconia NH Bruno Tools 9330 Santa Monica Blvd Beverly Hills Calif

Hills Calif
Brush Instruments 37 St & Perkins Cleveland O
Buchanan Electrical Prods 225 Route 22 Hillside NJ
Bud Radio 2118 E 55 St Cleveland O
Budelman Electronics 375 Fairfield Stamford Conn
Buggie Inc HH Route 795 & Lemoyne Toledo O
Bulldog Electric Prods 7610 Joseph Campeau
Ave Detroit Mich
Bulova Watch Electronics Div 40-01 61 St Woodside NY
Burgess Battery Exchange St Francot III

Burgess Battery Exchange St Freeport III Burndy Eng'g Norwalk Conn Burnell & Co Pelham NY



"At least ten people a week tell us they found us through the Yellow Pages!" says Dale Sanford, proprietor, Dale Sanford Television Service, Berkeley, Calif. "And I find that the detailed listing of all our repair services in our Yellow Pages display ads is what pulls in most of our new customers. About 95 per cent of our service calls are by telephone. The effectiveness of our Yellow Pages program is great. It's good to know that the directory is doing such a fine selling job in thousands of homes!"



Display ad (shown reduced) runs under TELEVISION REPAIRING. Call your Yellow Pages man to plan your program. Find him in the Yellow Pages under: ADVERTISING — DIRECTORY & GUIDE.



Burroughs Corp Electronic Tube Div PO Box 1226 Plainfield NJ Burroughs Corp 6072 2 Ave Detroit Mich Burroughs Corp Burroughs Dr Radnor Pa Burton Rogers Corp 42 Carlton St Cambridge Mass Bussmann Mfg 2538 W University St St Louis Mo

C-B-C Electronics 2601 N Howard St Philadelphia

CBS Labs Military & Industrial Systems Stamford CBS Labs Military & Industrial Systems Stamford
Conn
CAM Sales 2176 E Colorado St Pasadena Calif
CJS Electronics 745 W Wilkes-Barre St Easton Pa
CP Electronics Columbus Ind
Cabinart Inc 35 Geyer St Maledon NJ
Cadre Industries Box 150 Endicott NY
Calbest Electronics 4801 Exposition Bldg Los
Angeles Calif
Calcon Inc 100 Oakland Ave Washington Pa
Calibration Standards 1025 Westminster Ave
Alhambra Calif
Calif Technical Industries 1421 Old County Rd
Belmont Calif Call Boy Systems 1605 Eastern SE Grand Rapids Mich Calvideo Tube 18601 S Santa Fe Ave Compton

Cambridge Electronics 294 Centre St Newton Mass Cambridge Thermionic 445 Concord Ave Cam-

Cambridge Electronics 294 Centre St Newton Mass Cambridge Thermionic 445 Concord Ave Cambridge Mass Campro Prods 3131 Alliance Rd NE Canton O Cannon Electric 3208 Humbolt St Los Angeles Calif Capcon Inc 61 Stanton St New York NY Capehart Corp 87-46 123 St Richmond Hill NY Capitol Records 1750 N Vine St Hollywood Calif Capkit Int'l 816 W Olympic Blvd Los Angeles Calif Capks Int'l 816 W Olympic Blvd Los Angeles Calif Capps & Co Fl 20 Addison Pl Valley Stream NY Carter Motor 2711 W George Chicago III Castle TV Tuner Service 5710 N Western Ave Chicago
Cayo TV Eng'g 1940 Michigan Hwy 139 Benton Harbor Mich
Centimeg Electronics 312 E Imperial Hwy El

Centimeg Electronics 312 E Imperial Hwy El Segundo Calif Centralab 900 E Keefe Ave Milwaukee Wis Central Electronics 1247 W Belmont Ave Chicae

Central Electronics 124/ W Belmont Ave Cincego Century Electronics & Instruments PO Box 6216 Pine St Sta Tulsa Okla Cetron Electronic 715 Hamilton St Geneva III Champion De Arment Tool S Main St Meadville Pa

Channel Master Corp Ellenville NY
Charles Eng'g 6053 Melrose Los Angeles Calif
Chatham Electronics Div Tung-Sol Electric 1
Summer Ave Newark NJ
Chemical Electronic Eng'g Jackson & Ravine Dr

Matawan NJ

Matawan NJ
Chemitronics Inc 870 E 52 St Brooklyn NY
Chester Cable Corp Chester NY
Chicago Condenser 3255 Armitage Ave Chicago
Chicago Miniature Lamp 1500 N Ogden Ave

Chicago Miniature Lamp 1500 N Ogden Ave Chicago Chicago Telephone Supply 1142 W Beardsley Ave Elkhart Ind Chicopee Mills Lumite Div 47 Worth St New York NY

York NY
Christie Electric 3410 W 67 St Los Angeles Calif
Cinch Jones Div Cinch Mfg 1026 S Homan Ave
Chicago III
Cine-Sonic Sound Inc 485-8th Ave New York NY
Circo Ultrasonic 51 Terminal Ave Clark NJ
Circon Component Corp Santa Barbara Municipal
Airport Goleta Calif
Circuit Mfg 926 Shadeland Ave Drexel Hill Pa
Circuit Structures Lab PO Box 36 Laguna Beach
Calif

Calif

Calif
Cisin Co Harry G Amagansett NY
Clairex Corp 19 W 26 St New York NY
Clairex Corp 19 W 26 St New York NY
Claires Co CP 3101 Pratt Blvd Chicago III
Clarostat Mfg Dover NH
Clarostat Mfg NH
Clarostat NH
Cla

Cleveland Institute of Electronics 1776 E 17 St Cleveland O Cleveland Instrument 6220 E Schaaf Rd Cleveland

Clevite Electronic Components 232 Forbes Rd Bedford O

Clevite Transistor Prods 241 Crescent St Waltham Mass

Mass
Clough-Brengle 6014 N Bdwy Chicago III
Cohu Electronics Massa Div 5725 Kearny Villa
Rd San Diego Calif
Coleman Cable & Wire 1900 N River Rd River
Grove III
Coleman Electronics 133 E 162 St Gardena Calif
Collins Radio Western Div 2700 W Olive Ave
Burbank Calif

Burbank Calif
Collins Radio 855 35 St NE Cedar Rapids Iowa
Collins Radio PO Box 1891 Dallas Texas
Colman Tool & Electric Products PO Box 2965
Amarillo Texas
Colorgrams Inc 58 Old Stewart Ave New Hyde
Park LI NY

Columbia Electric 4511 Hamilton Ave Cleveland O Columbia Products 6625 Shakespeare Rd Columbia

SC
Columbia Wire & Supply 2850 Irving Park Rd
Chicago III
Columbus Electronics 1010 Saw Mill River Rd
Yonkers NY
Communication Measurements Labs 350 Leland
Ave Plainfield NJ

Communication Prods State Hwy 79 Marlboro NJ Communication Eng'g Book Co Monteray Mass Communications Co 300 Greco Ave Coral Gables

Communications Co 300 Greco Ave Cora: Gables Miami Fla
Components Corp 106 Main St Denville NJ
Components Inc 14621 Arminta St Van Nuys Calif
Components Specialists Kees Place Merrick LI NY
Computer Measurements 12970 Bradley Sylmar

Computer Systems Culver Rd Monmouth Junction NJ

Computronics 5310 E Pacific PI Denver Colo Conant Labs Box 3997 Bethany Station Lincoln

Conar Instrument 3939 Wisconsin Ave Washington

DC Conn Hard Rubber 407 East St New Haven Conn Connector Corp 6025 N Keystone Ave Chicago III Conrac Inc 19217 E Foothill Blvd Glendora Calif Consolidated Electro-Dynamics 300 N Sierra Madre Villa Pasadena Calif

Villa Pasadena Calif
Consolidated Wire & Assoc 1635 S Clinton St
Chicago III
Continental Carbon 5221 Greene St Philadelphia Pa
Continental Connector 34-63 56 St Woodside NY
Continental Diamond Fibre Newark Del
Continental Electronics 2724 Leonis Los Angeles
Continental Electronics 19 W Allegheny St Philadelphia Pa

Continental Electronics 19 W Allegheny St Philadelphia Pa
Continental Electronics & Sound 6151 Dayton
Library Rd Dayton O
Continental Mfg 1612 California St Omaha Neb
Continental-Wirt Electronics 5221 Greene St Philadelph delphia Pa


delphia Pa
Control Data Corp 501 Park Ave Minneapolis Minn
Control Electronics 10 Stepar PI Huntington Sta NY
Controls Switch Div Controls Co of America
4218 W Lake St Chicago III
Cook Electric 2700 Southport Chicago III
Cornell-Dubilier Electronics 50 Paris St Newark NJ
Corning Glass Electronic Components Bradford Pa
Cornish Wire 50 Church St New York NY
Corvair Electronics, 215 Park Ave S NY 3 NY
Cox & Co 115 E 23 St New York NY
Cramer Div Giannini Controls Centerbrook Conn

Cramer Div Giannini Controls Centerbrook Conn Cratex Mfg 1600 Rollins Rd Burlingame Calif Crescent Eng'g 5440 N Peck Rd El Monte Calif

look what happens when you

buy a dozen vu-brites...





You get the spin cast fish lures free . . .

beautifully finished, live-action lures practically guarantee to bring in the "big ones!" Yours free with the purchase of 12 Vu-Brites.

Perma-Power COMPANY

3104E N. ELSTON AVENUE CHICAGO 18, ILLINOIS

You get twelve

because 12 CRT's will be given an extra lease on life, 12 households will enjoy TV more, thanks to the brighter picture you (and Perma-Power's Vu-Brite) have provided.

happy customers . . .

what a deal!

For a limited time, Perma-Power is offering you this wonderful gift absolutely free with the purchase of 12 Vu-Brites at the regular price. Vu-Brites are the Briteners that really do a job—on parallel or series sets (Model C401 for parallel; Model C402 for series). They come colorfully packaged in individual boxes . . . and are priced at \$9.95 the dozen, net.

Hurry—this special gift offer will end when current stocks are gone. Call your distributor today.

- - - for more details circle 44 on post card



Choose Tubes from Complete Stocks at Local RCA Distributor

Just call. And watch your RCA Industrial Tube Distributor perform on any of your OEM or replacement needs for RCA tubes. He carries large inventories. Latest tube types available immediately can help you meet emergency lab requirements, help keep your production schedules rolling.

He can also provide practical application data. When you need it, just ask him.



So. Get to know your local RCA Industrial Tube Distributor...for priority service on quality RCA tubes for color TV, blackand-white TV, AM-FM radio, Hi-Fi, Phonographs, and industrial and communications equipment of every description.

RCA ELECTRON TUBE DIVISION, HARRISON, N. J.



The Most Trusted Name in Electronics

For name and address of your local distributor write or call your nearest RCA Distributor Products Sales Office—New York, N. Y.: 36 W. 49th St., MUrray Hill 9-7200; Needham Heights 94, Mass.: 80 "A" St., Hillcrest 4-8480; Washington 7, D. C.: 1725 "K" St., S.W., FEderal 7-8500; Atlanta, Ga.: 134 Peachtree St., N.W., JAckson 4-7703; Cleveland, Ohio: 1621 Euclid Ave., CHerry 1-3450; Chicago, III.: Merchandise Mart, 467-5900; Dallas 7, Texas: 7901 Carpenter Freeway, MElrose 1-3050; Kansas City 14, Mo.: 7711 State Line, EMerson 1-6462; Los Angeles 22, Cal.: 6801 E. Washington Blvd., RAymond 3-8361.

MAY 1963

Crest Labs 145 E Mineola Ave Valley Stream NY Crest Transformer 1834 W North Ave Chicago III Crosby Electronics 135 Eileen Way Syosset NY Crown Controls 40 S Wash St New Bremen O Crown Int'l Box 261 Elkhart Ind

Calif
Cummins Portable Tool 5055 Lydell Ave Milwaukee Wis
Cunningham Son & Co James 33 Litchfield St Rochester NY
Curtiss Wright Electronics Div 35 Market St East Paterson NJ
Curtiss Wright Princeton Div PO Box 110 Princeton NJ

Cush Craft 621 Hayward St Manchester NH Customline Electric Tools Inc 1200 E State Geneva

Cutler-Hammer 436 N 12 St Milwaukee Wis

Dage Div Thompson Ramo Wooldridge Michigan City Ind Dale Electronics 1378 28 Ave Columbus Neb Dart Electronic 6409 New Utrecht Ave Brooklyn

Daven Co Livingston NJ
Davenport Mfg 2530 N Elston Ave Chicago 47 III
Davis Instruments 45 Halleck St Newark NJ
Daystrom Inc Archbald Pa

Daystrom-Wiancko 255 N Halstead Pasadena Calif Daystrom-Wiancko 255 N Haisread rasacena Cairr Dearborn Electronic PO Box 3431 Orlando Fla Decibel Products 3184 Quebec St Dallas Toxas DeJur-Amsco 45-01 Northern Blvd Long Island

DeJur-Amsto 43-51 Touristand Ave Mt Vernon NY
Del Electronics 521 Homestead Ave Mt Vernon NY
Delco Radio Div GMC Kokomo Ind
Delmonico Int'l 120-20 Roosevelt Corona NY
DeMornay-Bonardi 780 S Arroyo Pkwy Pasadena

DeRo Electronics 134 Nassau Rd Roosevelt LI NY Designers for Industry 4241 Fulton Pkwy Cleve-land O

Deutschman Corp Providence Hwy Norwood Mass DeVar Systems 494 Glenbrook Rd Glengrook Conn DeWald Radio 35-15 37 Ave Long Island City NY Dexter Chemicals 845 Edgewater Rd Bronx NY Dialight Corp 60 Stewart Ave Brooklyn NY Diamond Electronics PO Box 415 Lancaster O Diamond Tool 4602 Grand Ave W Duluth Minn Dictograph Prods 95-25 149 St Jamaica LI NY Diebel Die & Mfg 6505 Oakton St Morton Grove

Digital Equipment Maynard Mass

Digital Instruments 5115 Via Corona Los Angeles Digital Servo 13425 Wyandotte N Hollywood Calif Diversa Electronics 5114 W Jefferson Dallas Tex DMeter Mfg 22-24 Larkin Plaza Yonkers NY Don Bosco Electronics Little Rd Hanover NJ Don Bosco Electronics Little Rd Hanover NJ
Don-Ell Corp 1039 Custer Dr Toledo O
Donner Scientific 888 Galinco Concord Calif
Dorsal Electronics 1412 Bdwy New York NY
Dorselt Electronics 15936 W 6 Ave Golden Colo
Doss Electronic 820 Baltimore Kansas City Mo
Dow-Key PO Box 711 Thief River Falls Minn
Drake Co RL 18 E Central Miamisburg O
Drake Mfg 4626 N Olcott Chicago III
Dremel Mfg 2300 18 St Racine Wis
Dressen-Barnes 250 N Vinedo Ave Pasadena Calif
Dresser Electronics HST Div Garland Tex
Dresser Electronics SIE Div 10201 Westheimer Rd
Houston Tex **Houston Tex** Dubbings Sales 226 Franklin Ave Hewlett LI NY DuKane Corp St Charles III Du Mont Labs Allen B 750 Bloomfield Ave Clifton Pont de Nemours Mylar Dept Wilmington Du Pont de Nemours Silicon Div Wilmington Del Duncan Electronics 2865 Fairview Rd Costa Mesa Duotone Co Locust St Keyport NJ Durant Mfg 1929 N Buffum St Milwaukee Wis Dutch Brand Div Johns-Manville 78 S Woodlawn Ave Chicago III

Dutrex Industries 373 Park Ave S New York NY

Dymec Div Hewlett-Packard 395 Page Mill Rd

Palo Alto Calif

Palo Alto Calif
Dymao Industries 2725 10 St Berkeley Calif
Dymaco Inc 3912 Powelton Ave Philadelphia Pa
Dyna-Empire 1075 Stewart Ave Garden City LI NY
Dynage Inc 390 Capitol Ave Hartford Conn
Dynamu Magnetronics 21 N 3 St Minneapolis Minn
Dynasonics 200 Michael Dr Syosset LI NY
Dynatron Labs 71 Glenn Dr Camarillo Calif

ECI Electronic Communications 325 N Macquesten Pkwy Mt Vernon NY ELF Inc PO Box 302 Florissant Mo ELPA Industries Ortofon Div New Hyde Park III E-Z Hook Products 1536 Woodburn Ave Covington

E-Z May Towers PO Box 5767 Tampa Fla
Eagle Electric 23-10 Bridge Plaza South Long
Island City NY
Eagle Signal Co Moline III
Eastern Jewel 137-21 70 Ave Flushing NY
Easy-Up Tower 908 State St Racine Wis
Ebert Electronics 212-16 Jamaica Ave Queens

Village NY
Eby Sales 148-05 Archer Ave Jamaica LI NY
Edcliff Instruments 1711 S Mountain Ave Monrovia Calif

Edmund Scientific Barrington NJ Efcon Inc Patterson PI Roosevelt Field Garden con Inc Pa

Eitel-McCullough 301 Industrial Way San Carlos

Elco Corp M St below Erie Philadelphia Pa Eldon Industries 1010 E 62 St Los Angeles Calif Electra Mfg 4051 Bdwy Kansas City Mo Electric Auto Lite 3529 24 St Port Huron Mich Electric Regulator Pearl St Norwalk Conn Electric Soldering Iron 3852 W Elm St Deep River

Electric Specialty 211 South St Stamford Conn Electric Stop Nut 1027 Newark Ave Elizabeth NJ Electric Storage Battery PO Box 6266 (Everland O Electric Acoustic Prods 2135 Bueter Rd Ft Wayne

Electrocraft Co 400 S Wyman St Rockford III Electro-Impulse Lab 208 River St Red Bank NJ Electro Instruments 8611 Balboa Ave San Diego Electromatic Industries Hollywood Fla

Electro-Mechanical Instrument Chestnut & 8 St Perkasie Pa Electro-Mechanical Research PO Box 3041 Sarasota

Electron Enterprises 6917 Stanley Ave Berwyn III Electronic Applications 194 Richmond Hill Ave Stamford Conn

Electronic Associates Long Branch NJ Electronic Chemical 813 Communipaw Jersey City

Electronic Development Assoc 126 E 46 St New York 17 NY

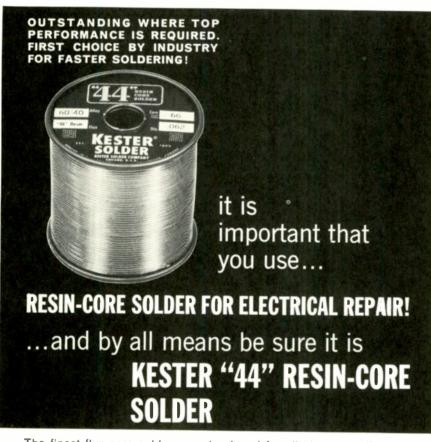
Electronic Development Corp 423 Bdwy Boston

Electronic Devices 50 Webster Ave New Rochelle

NT
Electronic Hdgrs 310 Willow St Austin Texas
Electronic Instrument Co (EICO) 33-00 Northern
Blvd Long Island City NY
Electronic Market 3750 E 10 Ct Hileah Fla
Electronic Measurements Lewis St & Maple Ave
Eatontown NJ

Eatontown NJ
Electronic Measurements 625 Bdwy New York NY
Electronic Metals 60 Arsenal St Watertown Mass
Electronic Organ Arts 4949 York Blvd Los Angeles
Electronic Prods Div Victoreen Instrument 111 E
3 St Mt Vernon NY
Electronic Prods 4642 Belair Rd Baltimore Md
Electronic Prods sub Futura Mfg 4251 Forest Park

St Louis Mo



The finest flux-core solder ever developed for all electronic, TV and radio manufacturing and repair, Kester's "44" features an amazing, fast-acting, instant-wetting flux that (1) makes soldering faster than ever before, and (2) provides a stronger, longer-lasting bond. Kester "44" flux is 100% non-corrosive and electrically non-conductive. In countless millions of soldered connections, there's not one example of corrosion or electrical leakage. Kester "44" Resin Core Solder is available in most alloys and in diameters ranging from .007" to .250". Particularly popular are the 40/60, 50/50, 60/40 and 63/37 alloys, in wire diameters of 1/32" (.031"), 1/16" (.062"), and 3/32" (.093"); furnished in one, five and twenty-pound spools, depending upon diameters.

Order from your distributor . . . and always specify Kester Solder . . . in all ways the quality solder.

ESTER KESTER

SOLDER COMPANY 4238 Wrightwood Avenue • Chicago 39, Illinois w Jersey • Anaheim, California • Brantford, Ontario, Canada Newark 5, New Jersey . Over 64 years manufacturing quality solders and fluxes

- - - for more details circle 37 on post card


Tips for Technicians

Mallory Distributor Products Company P. O. Box 1558, Indianapolis 6, Indiana a division of P. R. Mailory & Co. Inc.

Why some filter capacitors develop hum... and some don't







Aluminum electrolytic capacitors are widely used as filters in DC Power Supplies. This is because of their large capacitance in relatively small size. All in all, they do an efficient job of reducing ripple (hum) to acceptable levels.

not alike. This is often why some types seem to allow hum to rise to objectionable levels more quickly than do others. In order to understand why, we must investigate actual construction methods.

As you know, electrolytics are basically made by depositing a film of aluminum oxide on aluminum foil to form the positive anode. The oxide is the dielectric. A semi-liquid electrolyte surrounds the anode and is actually the negative cathode. In order to connect this semi-liquid cathode to a terminal, a second piece of aluminum foil is used. This is often called the cathode, but it is not. It is actually only the cathodic connection. (The preceding describes a "polarized" electrolytic capacitor.)

When high ripple currents are applied to polarized electrolytics, a thin oxide film forms on the so-called "cathode". It begins to assume the characteristics of a second anode. This in turn, has the same effect as placing two capacitors in series. Consequently, overall capacitance is reduced. Inevitably hum increases.

This action is especially noticeable in electrolytics which use plain foil as the "cathode". This is simply because the oxide builds up over a relatively small area.

Mallory avoids this problem by etching the "cathode" on electrolytics. As a result, oxide build-up is spread over a vastly increased area. Therefore, ripple currents are maintained at very low levels for very long time periods.

Of course etched "cathodes" cost a lot more to make. But you get them from Mallory at no extra cost. There's much more to the Mallory capacitor story, but we'll leave that to another TIP.

Meanwhile, see your local Franchised Mallory Distributor for capacitors, resistors, controls, switches, semiconductors, and batteries. In fact, he's the man to see for all of your electronic component requirements.

Electronic Prods 185 Cambridge St Burtington Mass Electronic Products Labs 6125 Howard St Chicago 111

Electronic Publishing 135 N Jefferson Chicago III Electronic Research Assoc 67 Factory Pl Cedar Grove NJ

Grove NJ Electronic Specialties 52 Chandler Worcester Mass Electronic Technican Ojibway Bldg Duluth Minn Electronic Transmission Corp 103 E Hawthorne Ave Valley Stream NY Electronic Transistors 9226 Hudson Blvd N Bergen

Electronic Tube 1200 E Mermaid Lane Philadelphia

Electronic Utilities 2244 S Western Ave Chicago

Electronic Ventures 472 Kuehnis Dr Campbell Calif

Electronics Missiles & Communications 262
3 St Mt Vernon NY
Electrons Inc 127 Sussex Newark NJ

Electro Products Labs 4501 Ravenswood Chicago

Electro Products Inc 6125 W Howard St Niles III

Electro-Scientific Industries 7524 S W Macadam Ave Portland Ore Electro-Seal Corp 938 North Ave Des Plaines III Electrosolids Corp 12740 San Fernando Rd N Sylmar Calif

Electro-Sonic Labs 627 Bdwy New York NY Electro Switch Osterville Mass Electro-Tec Corp 10 Romanelli Ave South Hacken-sack NJ

sack NJ Electrovert Inc 124 E 40 St New York NY Electro-Voice Inc Buchanan Mich Electrovox Co 60 Franklin St East Orange NJ Elgin Advance Relays 2435 W Naomi St Burbank Calif

Calif Elgin Int'l 1410 Bdwy New York NY Eltec Labs Middletown Conn Emerson Electric 8100 Florissant Ave St Louis Mo Emerson Radio & Phono 14 & Coles Jersey City NJ Emmco Plastics 68 Vine St Everett Mass Empire Scientific 1075 Stewart Ave Garden City NY

Empire Services RD 3 Skaneateles NY
Engelhard Industries 113 Astor 5t Newark NJ
Engineered Electronics 1551 E Chestnut A:
Santa Ana Calif

Enterprise Development Corp 917 Circle Tower

Enterprise Development Corp 917 Circle Tower Bldg Indianapolis Ind Entron 2141 Industrial Pkwy Silver Springs Md Equipment Leasing 814 W 4 St Wilmington Del Equippo Div Aurora 401 S Highland Aurora III Erco Radio Labs 637 Stewart Ave Garden City

Ercona Corp 16 W 46 St New York NY

Eric Electronics 1823 Colorado Ave Santa Monica Calif

Catt Erie-Pacific Div Erie Resistor 12932 S Weber Way Hawthorne Calif Erie Resistor Corp 644 W 12 St Erie Pa Essex Electronics 550 Springfield Ave Berkeley

Hts NJ

His NJ
Essex Wire 6200 Concord Detroit Mich
Esterline-Angus PO Box 596 Indianapolis Ind
Euphonics Corp PO Box 2746 Rio Piedras Puerto
Rico USA
Eveready Batteries (see Union Carbide Co)
Eversole Industries De Sod Div 2121 W State St

Fremont Ohio

Exact Electronics PO Box 234 Hillsboro Ore Exide Industrial Div Electric Storage 52 S 15 St Philadelphia Pa Battery

FXR Div Amphenol-Borg 25-26 50 St Woodwide NY Fabricated Metal Prods Exeter NH Fairbanks Morse 600 S Michigan Ave Chicago III

Fairbanks Morse 600 5 Michigan Ave Cricago III
Fairchild Semiconductor 545 Whisman Rd Mountain
View Calif
Fairchild Recording Equip 10-40 45 Ave Long
Island City NY
Fanon-Masco 439 Frelinghuysen Ave Newark NJ

Fansteel Metallurgical 2200 Sheridan Rd N Chicago

Farmer Electric Products 2300 Washington Newton

Farmer Electric Products 2300 Washington Newton Lower Falls Mass Fast & Co John E 3580 N Elston Ave Chicago III Fay-Bill Distributing 79 White St New York NY Federal Electric 17 & Garden State Pkwy Paramus NJ

Federal Flectronics Vestal NY Federal Pacific Electric 50 Paris St Newark NJ Federal Telephone & Radio 100 Kingsland Rd

Clifton NJ Clitton NJ Federated Industries 4477 N Elston Ave Chicago Federated TV Mart 513 Rogers Ave Brooklyn NY Fedtro Inc Federal Electronics Bldg Rockville

Federated TV Mart 513 Rogers Ave Brooklyn NY
Fedtro Inc Federal Electronics Bldg Rockville
Center, NY
Feiler Eng'g 8026 N Monticello Skokie III
Fen-Tone Corp 106 5 Ave New York NY
Ferranti Electric Plainview LI NY
Ferrodynamics Corp Route 17 & Gregg St Lodi NJ
Fidelitone Inc 6415 Ravenswood Ave Chicago III
Fidelitone Microwave 6415 Ravenswood Ave
Chicago III
Fidelity Chemical 470-474 Frelinghuysen Newark
NJ

Fidelity Instrument 100 E Boundary Ave York Pa Fielden Electronics Huntington NY Filtors Inc 30 Sagamore Hill Dr Port Washington

NY
Filtron Co 131-15 Fowler Ave Flushing NY
Filtron Co 34 W Interstate 5t Bedford O
Fischer Special Mfg 489 Morgan St Cincinnati O
Fisher Berkeley 1475 Powell St Emeryville Calif
Fisher Radio 21-24 44 Dr Long Island City NY
Flexo Int'l 3720 N Milwaukee Ave Chicago III
Flotron Industries 1608 Centinela Inglewood Calif
Fluke Mfg John PO Box 7161 Seattle Wash
Forway Industries 122 Green Ave Woodbury NJ
Foto-Video Labs 36 Commerce Rd Cedar Grove NJ
Fourjay Industries 2801 Ontario Ave Dayton O
Foxboro Co Newponset Ave Foxboro Mass
Freed Transformer 1718 Weirfield St Brooklyn NY

G

GAM Electronics 138 Lincoln St Manchester NH GC Electronics 400 S Wyman St Rockford III Gamewell Co 1488 Chestnut St Newton Upper Falls Mass

GV Controls Ockner Pkwy Livingston NJ Garde Mfg 53 John St Cumberland RI Gardiner Electronics 2545 E Indian School Rd Phoenix Ariz

Garlock Electronic Products 602 N 10 St Camden NJ
Garrard Sales 80 Shore Rd Port Washington NY
Gaylord Products 1918 Prairie Ave Chicago III
Gee-Lar Mfg 418 S Wyman St Rockford III
Gem Electric 239 37 St Brooklyn NY
General Cement Mfg 400 S Wyman St Rockford III
General Controls 2000 Wolf Rd Des Plaines III
General Dynamics/Electronics 1407 N Goodman St
Rochester NY

General Electric Appratus Div Schenectady NY
General Electric Audio Products Div Decatur III
General Electric Capacitor Dept Irmo SC
General Electric Communications Products Div

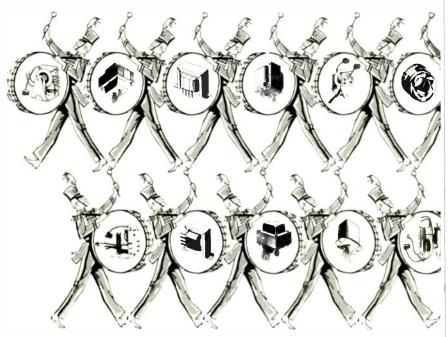
General Electric Communications Products Div Lynchburg Va General Electric Instrument Dept West Lynn Mass General Electric Lamp Div Cleveland O General Electric Power Tube Dept Schenectady NY General Electric Receiving Tube Dept Owensboro KY

General Electric Receiver Div Utica NY General Electric Rectifier Components Dept Auburn

General Electric Semiconductor Products Div Liverpool NY General Electric Specialty Control Dept Waynes-

General Electric Specialty Control Dept Waynes-boro Va General Electric Tube Dept Schenectady NY General Electric Voltage Regulator Products Sec. Pirtsfield Mass

1962-63 TV Replacements Lead Stancor's



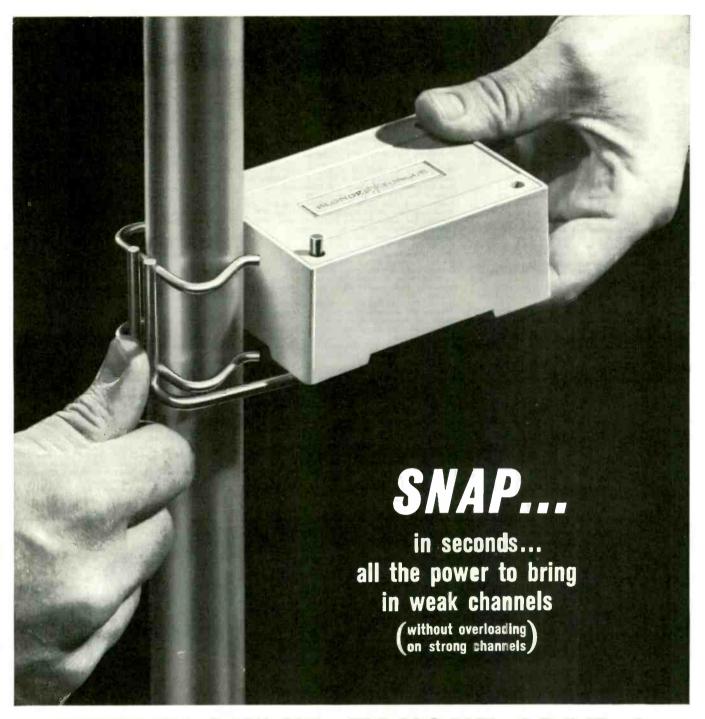
PARABE or PART

Stancor exact replacement transformers for 1962 and 1963 television sets are now available from your distributor. For the first time in the history of the transformer replacement market, parts are in stock for sets the dealers are selling today. These brandnew units are among the more than 90 yokes. flybacks, powers, and vertical output transformers added to the Stancor line so far this year.

This 1963 Stancor Parade of Parts dramatizes our continuing program of providing an exact replacement transformer for your every need, available through your electronic parts distributor.

You can rely on him . . . and on STANCO ELECTRONICS, INC.

3501 W ADDISON . CHICAGO 18, ILL



NEW BLONDER-TONGUE ABLE-2

The new two transistor ABLE-2 is no ordinary booster — it performs better, longer than other home boosters available today. It's well worth the slightly higher price. The toughest weak signal problems are no match for the ABLE-2. List \$44.95

Also available—New ABLE-1— Top Quality mast mounted 3-set TV/FM booster similar to ABLE-2, but with only one transistor. Recommended for weak signal areas only. List \$39.95 2 TRANSISTORS for more power on weak channels—handles up to 30X more signal voltage than one-transistor models without overloading 3-SET SPLITTER delivers sharp, clear pictures up to 3 sets with power to spare (TV, FM, COLOR) 'MIRACLE MOUNT' means fastest, easiest installation of any mast mounted booster REMOTE AC POWER SUPPLY, stripless 300 ohm terminals and other features

Try these Blonder-Tongue Boosters today.

BLONDER TONGUE

Canadian Div: Benco Television Assoc., Ltd., Tor., Ont.

home TV accessories • closed circuit TV systems • UHF converters • master TV systems

General Industrial 1760 W Montrose Chicago III General Industries Olive & Taylor Sts Elyra O General Instrument 65 Gouveneur St Newark NJ General Instrument Capacitor Div Darlington SC General Kinetics 2611 Shirlington Rd Springfield

VA
General Mills 1620 Central Ave Minneapolis Minn
General Precision 50 Prospect Ave Tarrytown NY
General Precision GPL Div Mt Kisso NY
General Radio West Concord Mass
General RF Fittings 702 Beacon Boston Mass
General Techniques 1270 Bdwy New York NY
General Time Torrington Conn
General Transistor 92-15 172 St Jamaica NY
Genistron Inc 6320 W Arizona Circle Los Angeles
Gerbet Hairspring Thomaston Conn
Gertsch Products 3211 S LaCienega Blvd Los
Angeles

Gertsch Products 2211 J School 2016
Angeles
Girard-Hapkins 1000 40 Ave Oakland Calif
Glaser-Steers Corp 155 Oraton St Newark NJ
Glas-Line Co 2751 Nostrand Ave Brooklyn NY
Globe Electronics 400 S Wyman St Rockford III
Gonset Div Young Spring & Wire 801 5 Main St
Burkank Calif

Gonset Div Young Spring & Wire out 3 main Burbank Calif Gordos Corp 250 Glenwood Ave Bloomfield NJ Gorn Electric 845 Main St Stamford Conn Good-All Electric 112 W 1 St Ogallala Nebr Gotham Audio 2 W 46 St New York NY Grado Labs 4614 7 Ave Brooklyn NY Graham Research 666 22nd Ave NE Minneapolis

Gramercy Sound 175 5 Ave New York NY Granco Products 80-30 Kew Gardens Rd Kew Granco Produc Gardens NY

Gardens NY
Grant Pulley & Hdw 43 High St W Nyack NY
Graphic Controls 189 Van Rensselear Buffalo NY
Graphic Systems Yanceyville NC
Grayhill Inc 361 Hillgrove Ave LaGrange III
Gray Mfg 16 Arbor St Hartford Conn
Gray Radio W Palm Beach Fla
Great Eastern Mfg 165 Remsen Brooklyn NY
Green Instrument 295 Vassar Cambridge Mass
Greenfield Components 184 Shelburne Rd Greenfield Mass

Greenfield Components 184 Shelburne Rd Greenfield Mass
Greenlee Tool Rockford III
Greentree Electronics 1122 S LaCienega Blvd Los
Angeles Calif
Griebach Instruments 315 North Ave New
Rochelte NY
Gremar Mfg Co 7 North Ave Wakefield Mass
Greyhound Package Express 140 S Dearborn St
Chicago III
Greylock Electronics 438 Central Ave Albany NY

Chicago III
Greylock Electronics 438 Central Ave Albany NY
Grommes Div Precision Electronics 9101 King Ave
Franklin Park III
Grove Electronic 4103 W Belmont Chicago III
Guardian Electric 1550 W Carroll Ave Chicago III

Gudeman Co 340 W Huron St Chicago III Guide Lamp Div GMC 2919 Pendleton Ave Addison Ind

Addison Ind Gulton Industries 212 Durham Ave Metuchen NJ Gurian Edward E 2211 S State St Chicago III Gyra Electronics La Grange III

H-V Assoc 28 E Sunrise Hwy Lindenhurst LI NY Haddam Mfg Haddam Conn Hagan Chemical & Controls Hagan Center Pittsburgh Pa
Hallamore Electronics 714 N Brookhurst St Ana-

Hallamore Electronics 714 N Brookhurst St Anaheim Calif
Hallicrafters Co 4401 W 5 Ave Chicago III
Hallmark Electronics 436 N 31 St Philadelphia Pa
Hamilton-Hall 227 N Water St Milwaukee Wis
Hamlin Inc 423 10 St Wilmette III
Hammarlund Mfg 53 W 23 St New York NY
Handicraft Tools 48-41 Van Dam Long Island NY
Handley Inc 12960 Panama St Los Angeles Calif
Hardwick Hindle 40 Hermon St Newark NJ
Harman-Kardon Inc Plainview NY
Harrison Labs Berkeley Heights NJ
Harris Transducer Woodbury Conn
Hartley Products 521 E 162 St Bronx NY
Harvey Wells 14 Huron Dr Natick Mass
Haffield Wire & Cable Hillside NJ
Hathaway Instrument 5800 E Jewell Ave Denver
Colo

Haydon Co A W 232 N Elm St Waterbury Conn Haydon Div General Time Corp Torrington Conn Heath Co Benton Harbor Mich

Heath Co Benton Harbor Mich
Heiland Div Minneapolis-Honeywell 5200 E Evans
Denver Colo
Heinemen Electric 634 Magnetic Dr Trenton NJ
Helipot Div Beckman Instruments 2500 Fullerton
Rd Fullerton Calif
Hepco 74 Varick St New York NY
Heppner Mfg PO Box 612 Round Lake III
Hexacon Electric 180 W Clay Ave Roselle Park NJ
Hewlett-Packard 1501 Page Mill Rd Palo Alto Calif
Hickok Electrical Instrument 10514 Dupont Ave
Cleveland O Cleveland O

Cleveland O
Hi-Lo Mfg 1122 Newport St Chicago III
Hi-Par Products 347 Lunenburg St Fitchburg Mass
Hitachi (see Sampson Co)
Hitemp Wires 1200 Shames Dr Westbury NY
Hi-Test Premier Products 361 Bdwy New York NY
Hobbs Corp JW 2078 Yale Blyd Springfield III
Hoffman Electronics Consumer Prods Div 3761 S
Hill St Los Angeles Calif
Hoffman Electronics Semiconductor Div El Monte
Calif

Hoffman Electronics HL 35 Old Country Rd West-bury LI NY Holloway Electronics Broward County Int'l Airport Ft Lauderdale Fla Hollywood Television Wuerth Surgitron Div 1949 Moffett St Hollywood Fla Holt Rinehart & Winston 385 Madison Ave New York NY

Holt Rinehart & Winston 385 Madison Ave New York NY
Hoover Electronics Timonium Md
Hopkins Engineering 12900 Foothill Blvd San Fernando Calif
Houston Instrument PO Box 22234 Houston Texas

Howe Precision Prods Royersford Pa Howell Instruments 3479 W Vickerty Blvd Ft Worth Texas

Worth Texas
Hoyt Electrical Instrument 42 Carleton St Cambridge Mass
Hudson Wire Magnetic Wire Div Winsted Conn
Huggins Lab 999 E Arques Ave Sunnyvale Calif
Hughes Aircraft Products Div Culver City Calif
Hughes Aircraft Semiconductor Div Int'l Airport
Station Los Angeles Calif
Hughes Aircraft Tube Div Oceanside Calif
Hughes Electronics 5343 Crenshaw Blvd Los
Angeles

Angeles Hunter Sales RN 9851 Alburtus Ave Santa Fee

Springs Calif
Hupp Electronics 6633 W 65th Bedford Park III
Hurst Mfg Princeton Ind
Hycon Electronics 1030 S Arroyo Pkwy Pasadena
Calif

Hy-Gain Antenna 1135 North 22 Lincoln Neb Hymac Corp 1717 N Potrero S El Monte Calif

I-T-E Circuit Breaker 601 E Erie Ave Philadelphia

Pa
ITT Components 100 Kingsland Rd Clifton NJ
ITT Distributor Products PO Box 99 Lodi NJ
ITT Industrial Products 15191 Bledsoe San Fer-

nando Calif Ideal Industries Sycamore III iE Mfg 3039 W Carroll Ave Chicago III IH Mfg 121 Greene St New York NY Iliffe & Sons Dorset House Stamford St London SE England

England
Illinois Condenser 1616 N Throop St Chicago III
Illinois Testing Labs 420 N LaSalle St Chicago III
Illinois Testing Labs 420 N LaSalle St Chicago III
Illumitronic Eng'g 680 E Taylor St Sunnyvale Calif
Indistrial Condenser 3243 N Calif Ave Chicago III
Industrial Devices Edgewater NJ
Industrial Electronic Engrs 5528 Vineland N
Hallward Calif

FREE TUBE TESTE

Tercury SELF-SERVICE TUBE TESTERS are BIG INCOME PRODUCERS

Model 202-LB (Lo-Boy Floor Model) \$18450

Model 202-C (Counter Model) \$12995

NEW MODERN EYE-STOPPING TESTERS...TOPS in PERFORMANCE...QUALITY... and VALUE

Here is everything you want in self-service tube testers at down-to-earth prices. MORE VERSATILITY-Tests emission, shorts and gas of over 1200 tube types including the very latest NUVISTORS, NOVARS, COMPACTRONS, etc... Also tests fuses, pilot lights, 6 and 12 volt auto radio vibrators, all type batteries under load. SMARTER LOOKING-Modern cabinet design finished in a rich green and white color combination with gold trim... Eye-stoppers in any location attract do-it-yourself customers as never before and sell tubes in a big way. MORE QUALITY FEATURES—Completely selfservice...Only two easy-to-use controls are required to test any tube ... Easy-to-read quick flip tube charts list over 1200 tube types... Engineered to accommodate new tube types as they are introduced . . . Etched aluminum panel always retains its handsome appearance...63 phosphor-bronze beryllium tube sockets assure positive contacts and long life.

Replace old self-service tube testers with Mercury testers and spark-up your present locations...place them in new locations and be assured of the greatest profit results.

Slightly higher in the West



Model 203-C (Deluxe Counter Model) \$16695

MERCURY ELECTRONICS CORPORATION, 111 ROOSEVELT AVENUE, MINEOLA, NEW YORK

TAKE 9 NUMBERS... AND YOU'VE GOT IT

В	I	N	G	0
SG-20HP4D	20CP4A	2141-44	24ANF4	SG-21XP4A
179RP4	SG-24AEP4	21 1N P4	SG-20CP4D	24104
200/4	218164	SG-24CP4A	20144C	21CB/4A
21AMP4A	SG-21FLP4	21) 4	SG-21ACP4A	аура
SG-17BJP4	2111/194	21CMP4	20040	SG-21AUP4B

WHAT HAPPENED TO ALL THE OTHER "NUMBERS"?

Who needs them? They're all gone . . . finis, kaput, raus mit, ausgespilt! NOW, with PHILCO Star Bright 20/20 Picture Tubes, 9 basic types do the job of 91 numbers that you needed before. That means that just about all of the popular tube replacement jobs can be done with just 9 Philco CR Tube numbers.

That's only part of the story. It's important that just one tube replaces 19 you needed before . . . but it is equally important to you that you can meet most ANY tube need . . . from 10" sizes up to 27" tubes with just 30 Philco "universal" tube numbers.

This saves you time. Saves you money. It means that

your Philco Distributor will have the tube you need IN STOCK . . . when you need it!

Philco Star Bright 20/20 Picture Tubes give you a big advantage in customer satisfaction . . . with clearer, brighter pictures. Every Philco Star Bright 20/20 Picture Tube is made from all new parts and materials, except for the envelope, which, prior to re-use is inspected and tested to the same exacting standards as a new envelope and of course, every one still carries a full year warranty!

Stop in at your Philco Distributor today. Nine Philco Star Bright CRT numbers are all you need to win . . . on most replacement jobs.

DEPEND ON YOUR PHILCO DISTRIBUTOR . . . Your one stop shopping center for all your tubes, parts and accessories.

PHILCO MODERN COPPER ENGRAVED CIRCUITS

for Simplified Service



PARTS AND SERVICE OPERATIONS

PHILCO.

A SUBSIDIARY OF Ford Motor Company,

- - - for more details circle 45 on post card



PAYS FOR

TUBE CADDY-TUBE SUBSTITUTION GUIDEBOOK (Direct Receiving Tube Substitutions only-Direct CRT substitutions)

The Rider Tube Caddy-Tube Substitution Guidebook has become standard equipment in every TV technician's tube caddy. More than a quarter of a million copies have saved time and money for TV technicians. The new '63 edition is completely up-to-date — completely accurate — like its predecessors it contains only direct receiving tube substitutions technican only direct receiving tube substitutions technical contains substitutions for receiving tubes, ruggedized tubes, European-to-American tubes, and cathode-ray picture tubes. This guidebook will save you time by providing the information you need when you're in a customer's home; eliminate carrying needless tube types; enable you to select the best substitution and minimize sales losses because you don't have the right tube. #299 still only 90 cents. The Rider Tube Caddy-Tube Substitution Guide-

MASTER '45' SPINOLES, MOTORS & TURNTABLES GUIDEBOOK by Jack Strong

Lists direct replacements for all current 45 rpm spindles, 2321, \$2.00

OTHER TIMESAVING RIDER SUBSTITUTION GUIDES MASTER RECEIVING — PICTURE TUBE SUBSTITUTION GUIDEBOOK by H. A. Middleton

The answer to all tube substitution problems #241, \$7.45
INTERNATIONAL TRANSISTOR SUBSTITUTION

GUIDEBOOK (Girect Substitutions only)
by Keats A. Pullen, Jr. Eng. D

It provides 4500 direct substitution both electrical and physical, 2277, \$1.50

MASTER CARTRIOGE SUBSTITUTION GUIDEBOOK by Jack Strong

Saves time in locating the right replacement
— saves money by cutting down the number
of cartridges you need to stock. #288, \$2.00

NOW AVAILABLE AT YOUR DISTRIBUTOR
JOHN F. RIOER PUBLISHER, INC. DEPT. ET A Division of Hayden Publishing Co. 850 3rd Avenue, New York 22, N. Y. Please send: Tube Caddy-Tube Substitution Guidebook (1963), 90c
NAME
ADDRESS
CITYZONESTATE

- - - for more details circle 46 on post card

Industrial Electronic Hdw 109 Prince St New Industrial Electronic Publications Ojibway Building

Industrial Electronic Publications Ojibway Building
Duluth Minn
Industrial Instruments 89 Commerce Rd Cedar
Grove NJ
Industrial Test Equip 55 E 11 St New York NY
Industrial Timer 1407 McCarter Hwy Newark NJ
Industrio Transistor 35-10 36 Ave Long Island
City NY
Inertia Switch 311 W 43 St New York NY
Inforated Industrias Rox 989 Santa Barbara Calif

Inertia Switch 311 W 43 St New Tork NT Infrared Industries Box 989 Santa Barbara Calif Injectorall Co 6 Bay 50th St Brooklyn NY Instrument Devel 139 Delaney Drive Pittsburgh Pa Instruments for Industry 101 New South Rd Hicksville LI NY Instruments Publishing 845 Ridge Ave Pittsburgh

Insuline Corp 186 Granite St Manchester NH Interelectronics Corp 2432 Grand Concourse Bronx

Interlab Inc 116 Kraft Ave Bronxville NY Int'l Business Machines 590 Madison Ave New York NY

York NY
Int'l Correspondence Schools Scranton Pa
Int'l Crystal Mfg 18 N Lee Oklahoma City Okla
Int'l Electronic Industries Box 9036 Nashville Tenn
Int'l Electronic Research 135 W Magnolia Blvd
Burbank Califf

Burbank Calif
Int'l Electronic Meg 2nd St Ext Greenwood Ave
Annapolis Md
Int'l Electronic Orp 81 Spring St New York NY
Int'l Electronics Corp 81 Spring St New York NY
Int'l Electronics Corp PO Box 133302 Dallas Tex
Int'l Instruments 88 Marsh Hill Rd Orange Conn
Int'l Products 1289 S LaBrea Ave Los Angeles
Int'l Rectifier 233 Kansas St. El Segundo Calif
Int'l Research Worthington O
Int'l Resistance 401 N Broad Philadelphia Pa
Int'l Tel & Tel 320 Park Ave New York NY
Int'l Ultrasonics Cranford NJ
Int'l Wire & Cable 1665 N Milwaukee Chicago III
Interstate Electronics 707 E Vermont Anaheim Calif
Invar Electronics 323 W Washington Pasadena
Calif

J

Jackson Electrical Instrument 124 McDonough St

Jackson Electrical Instrument 124 McDonough St Dayton O J-B-T Instruments 61 Hamilton New Haven Conn JFD Electronics 6101 16 Ave Brooklyn NY JFG Electronics 1538 W Jarvis Chicago III Jawes Electronics 4050 N Rockwoll Chicago III Javes Electronics 4050 N Rockwoll Chicago III Javes Electronics PO Box 646 Redlands Calif Jefferson Inc Ray 40 E Merrick Freeport NY Jennings Radio 970 McLaughlin San Jose Calif Jensen Industries 301 Interstate Rd Addison III Jensen Mfg 6601 S Laramie Chicago III Jerrold Electronics 15th & Lehigh Ave Philadel-phia Pa

Jerrold Electronics 15th & Lehigh Ave Philadelphia Pa
Jerrold Electronics of Canada 50 Wingold Ave
Toronto Ontario Canada
Jersey Specialty PO Box 235 Wayne NJ
Johnson Co EF Waseca Minn
Johnson Electronics PO Box 1675 Casselberry Fla
Johnson & Hoffman 31 E 2 St Mineola NY
Jones Electronics MC 185 N Main St Bristol Conn
Jones Div Cinch Mfg 1026 S. Homan Chicago III
Jones Div Cinch Mfg 1026 S. Homan Chicago III
Jordan Electronics PO Box 2047 Alhambra Calif
Julie Research 603 W 130 St New York NY

K

K Leather Products 427 Bdwy New York NY KLH Research & Devel 30 Cross St Cambridge Mass KTV Tower & Comm Equip Co PO Box 294

KTV Tower & Comm Equip Co PO Box 294
Sullivan III
Kaar Eng'g 2995 Middlefield Rd Palo Alto Calif
Kaar Eng'g 2995 Middlefield Rd Palo Alto Calif
Karg Lab's 162 Ely Ave S Morwalk Conn
Kapner Inc 1924 Washington New York NY
Karg Labs 30 Meadow South Norwalk Conn
Karlson Assoc 1610 Neck Rd Brooklyn NY
Kay Electric 14 Maple Pine Brook NJ
Kay-Townes Antenna 1511 Dean Rome Ga
Kedman Co Box 267 Salt Lake City Utah
Keithley Instr 12415 Euclid Cleveland O
Kellogg Switchboard 6650 S Cicero Chicago III
Kemet Co Div Union Carbide 11901 Madison Ave
Cleveland O
Kentucky Electronics 2208 W 2 St Owenshord Ku

Cleveland O
Kentucky Electronics 2208 W 2 St Owensboro Ky
Kenwood Eng'g 265 Colfax Ave Kenilworth NJ
Kepco Inc 131-38 Sanford Ave Flushing NY
Kester Solder 4201 Wrightwood Chicago III
Kierulff & Co 6303 Corsair St. Los Angeles Calif
Kilvolt Corp 2 Manor House Sq Yonkers NY
Kimberly Int'l 346 W 44 St New York NY
Kimberly Int'l 346 W 44 St New York NY
Kimematix Inc 1616 N Damen Ave Chicago III
Kingston Electronics Medfield Mass
Kin-Tel Div Cohu Electronics 5725 Kearny V:lla Rd
San Diego Calif
Klein & Sons Mathias 7200 McCormick Rd Chicago
III

III
Klipsch & Assoc PO Box 96 Hope Ark
Knob Corp of America 469 Jericho Tpk Mineola
NY
Koss Inc 2227 N 31 St Milwaukee Wis
Kraeuter & Co 585 18 Ave Newark NJ
Krohn-Hite 580 Mass Ave Cambridge Mass
Krylon Inc 18 W Airy Norristown Pa

TRANSCEPTOR



THE ONLY INDUCTIVE SET COUPLER







ANYONE CAN INSTALL IN SECONDS

Any number and combination of TV and FM sets can be run off one antenna with foolproof, simple, rugged TRANSCEPTOR. Because it uses electromagnetic pickup, TRANSCEPTOR simply snaps on main antenna line without tools, stripping, splicing or soldering. Line is not cut, signal loss is minimized, set-to-set isolation is improved (12 db).

Impedance is matched automatically. Uses standard 300-ohm flat line. Operates up to 20 sets without amplification in normal signal areas. Easy to sell, easy for customer to use, TRANSCEPTOR is guaranteed for life of the set.


As an inexpensive impulse purchase, accessory sales builder, or give-away on larger purchases — you'll build sales and profits with TRANSCEPTOR.

AROGAP CORPORATION

140 NO ROBERTSON BLVD OL 2.5852 BEVERLY HILLS, CALIFORNIA

\$ 🦳 98 RETAIL

- for more details circle II on post card **ELECTRONIC TECHNICIAN**



INDOOR AND OUTDOOR

TV&FM ANTENNAS!

Now Zenith brings you a complete line of Stereo FM, Color TV, UHF and VHF quality antennas-easy to sell, easy to install, packed with profits! Zenith Gold-Seal Antennas cover every installation requirement, from super fringe to metropolitan areas. And you can offer your customers a wide selection of indoor and outdoor antennas,

plus a complete line of exact replacements for Zenith instruments. Best for Color TV! Best for black-and-white TV! Best for FM and Stereo FM! Best for UHF! Zenith Gold-Seal Antennas are built to the highest Zenith quality standards to give you extra sales and profit opportunities!

ZENITH QUALITY ANTENNAS FOR B&W OR COLOR TV • FM AND STEREO FM • REPLACEMENTS



Zenith Gold-Seal Broadband Yagi VHF Antenna (Channels 2 to 13)



(Channels 2 to 13)



Zenith Gold-Seal Antenna (Channels 14 to 83)



Zenith Twin Driven FM Stereo Yagi Antenna (For FM frequencies 88-108 MC)



antennas and exact replacements for Zenith instruments

BUILT TO HIGHEST ZENITH QUALITY STANDARDS!

Contact your Zenith Distributor for further information or write: Zenith Sales Corp., Parts Sales Division, 5801 W. Dickens, Chicago 39, Illinois Specifications subject to change without notice.

- - for more details circle 65 on post card

Kulka Electric 633 S Fulton St Mt Vernon NY
Kupfrian Mfg Div Robinson Technical Prods PO
Box 714 Binghamton NY
Kurman Electric 191 Newell Brooklyn NY

Kwikheat Mfg 3732 San Fernando Rd Glendale

LEE Inc 625 New York Ave NW Washington DC LEL Inc 75 Akron St. Copiague LI NY L&R Mfg 577 Elm St Kearny NJ Lab for Electronics 1079 Commonwealth Boston

Mass Lafayette Radio Electronics 111 Jerico Turnpike Syosset LI NY

LaGrange Welding & Machine Pleasant Valley NY Lake Mfg 2323 Chestnut Oakland Calif Lambda Electronics 515 Broad Hollow Huntington

Laminated Shim Co. 5711 Union St Glenbrook

Conn
Lampkin Labs Bradenton Fla
Lance Antenna 1730 1 Ave San Fernando Calif
Landis & Gyr 45 W 45 St New York NY
Langevin Div Sonotec 503 E Grand Santa Ana

Lansing Sound James B 3249 Casitas Ave Los

Lavoie Labs Morganville NJ Lawrence Mfg 922 McCarter Hwy Newark NJ Lawrence Inc Box 5106 Seven Oaks Sta Detroit

Lawrence Inc Box 5106 Seven Uaks 5ra Detroit Mich Leach Corp 18435 Susana Rd Compton Calif Ledex Inc 123 Webster Dayton O Leeds & Northrup 4907 Stenton Philadelphia Pa Leemath Inc Oak Dr Syosset NY Lehigh Valley Electronics Allentown Pa Lektron Inc 242 Everett Chelsea Mass Lenk Mfg Franklin Ky Lenz Electric 1751 N Western Chicago III Lerco Electronics 501 S Varney Burbank Calif Lesa of America 11 W 42 St New York NY Lexington Mfg c/o A P Toce Sales 1925 Main St Newington Conn Librascope Inc 808 Western Ave Glendale Calif Licon Div Illinois Tool 6606 W Dakin Chicago Line Electric 249 River Orange NJ Ling-Altec 1515 S Manchester Ave Anaheim Calif Lionel Corp Hoffman PI Hillside NJ Lionel Electronic Labs 1226 Flushing Ave Brook-Iyn NY

lyn NY Lionel Industrial Electronic Div Irvington NJ Littelfuse Inc Des Plains III Litten Industries 5873 Rodeo Rd Beverley Hills ton Calif

Litton Industries Electron Tube Div 960 Industrial

Rd San Carlos Calif Livingston Audio Products 147 Roseland Caldwell

Lockheed Electronics 6201 E Randolph Los Angeles London Records 539 W 25 St New York NY Long Island Electro Labs 1186 Bdwy Hewlett LI NY

NY
Lord's Electronics 10 E Kinzie Chicago III
Los Angeles Tuner Exchange 4611 W Jefferson
Los Angeles
Lowell Mfg 3030 Laclede Sta Rd St Louis Mo
Lumatron Electronics 116 County Court House Rd
New Hyde Park LI NY
Luminite Div Chicopee Mills 47 Worth St. New
York NY

NY Luxo Lamp Dock St Port Chester NY

MP Engineering Fairfield Conn
McCabe-Powers 5900 N Bdwy St Louis Mo
McCoy Electronics Mt Holly Springs Pa
McDowell Electronics 105 Forrest St Metuchen NJ
McIntosh Labs 2 Chambers St Binghamton NY
McKee Door 85 Hanks St Aurora III
McLean Eng'g 70 Washington Rd Princeton NJ
Macdonald & Co 714 E Calif Glendale Calif
Machlett Labs Springdale Conn
Macleod Instrument 4250 NW 10 Ave Ft Lauderdale Fla

MacLeod Instrument 4250 NW 10 Ave Ft Lauder-dale Fla Mac Panel Co High Point NC Magnavox Co 2131 Bueter Rd Ft Wayne Ind Magnecord Div Midwestern Instrument PO Box 7186 Tulsa Okla Magnecraft Electric 5575 N Lynch Chicago III Magnetic Amplifiers 632 Tinton Ave New York NY

NY
Magnetic Devices 712 East St Frederick Md
Magnetic Metals Hayes at 21 St Camden NJ
Magnetics Inc Butler Pa
Maico Electronics 21 N 3 St Minneapolis Minn
Maier Co Wellington O
Majestic Int'l 743 N Lasalle St Chicago III
Malco Mfg 4033 W Lake St Chicago III
Mallory & Co PR 3029 E Washington Indianapolis
Ind

Manson Labs 375 Fairfield Stamford Conn Marantz 25-14 Bdwy Long Island City NY Marconi Instruments 111 Cedar Lane Englewood NJ

Marina Communications 10328 Venice Blvd Culver Marina Communications 10328 Venice Blvd Culver
City Calif
Marjo Technical Products 1148 E Henry Linden NJ
Mark Products 5439 W Fargo Skokie III
Markel & Sons L Frank Norristown Pa
Mars Div Miratel Inc 1903 Davenport Sturgis SD
Masco (see Fanon-Masco) Massa Div Cohu Electronics 280 Lincoln St Hing-

ham Mass Mastra Co 2104 Superior Ave Cleveland O Masterview Electronics 443 W 50 St New York

Matthews Labs 3344 Ft Independence St New Massurement Control Devices PO Box 505 Cam-

den NJ
Measurements Corp PO Box 180 Boonton NJ
Mellotone Inc 1220 Bdwy New York NY
Mellotone Inc 1220 Bdwy New York NY
Melody Master Mfg 2149 W Roscoe St Chicago III
Melo-sonics Corp 249 E 49 St New York NY
Mepco Inc 35 Abbert Ave Morristown NJ
Mercury Electronic Chemicals Div Rahway NJ
Mercury Electronics 4306 W Victory Burbank Calif
Mercury Electronics 111 Roosevelt Ave Mineola
NY

NY
Mercury Records 35 E Wacker Dr Chicago III
Mercury TV Tuner Service 890 River Ave Bronx NY
Metal Works 9th & Jefferson Hermann Mo
Methode Mfg 7447 W Wilson Ave Chicago III
Meriam Instrument 10920 Madison Cleveland O
Merit Coil & Transformer Merit Plaza Hollywood
Ela

Fia
Merix Chemical 2234 E 75 St Chicago III
Tetrex Co 819 Blake Ave Brooklyn NY
Metron Instrument Lithleton Colo
Metropolitan Supply 1133 Bdwy New York NY
Micamold Electronics 65 Gouverneur St Newark
M1

Michigan Magnetics Vermontville Mich Microdot Inc 200 Pasadena Ave S Pasadena Calif Microtran Co 145 E Mineola Valley Stream NY Microwave Assoc Northwest Industrial Park Bur-lington Mass

Mid-Eastern Electronics 32 Commerce Springfield

NJ
Midland Mfg 3155 Fiberglass Rd Kansas City Kan
Midwestern Instrument PO Box 7186 Tulsa Okla
Milgray/NY 136 Liberty St New York NY
Millen Mfg James 150 Exchange Malden Mass
Miller Co JW 5917 S Main Los Angeles Calif
Miller Mfg MA 4 & Church Libertyville III
Millivac Div Cohu Electronics Box 997 Schenectady NY
Milo Electronics 530 Canal New York NY
Milwaukee Resistor 700 W Va St Milwaukee Wis
Mina Bearings Keene NH

Milwaukee Resistor 700 W Va St Milwaukee Wis Mina Bearings Keene NH Miniature Instruments Science Industry Center New Hope Minneapolis Minn Minneapolis-Honeywell Brown Instrument Div 7 & Grange Philadelphia Pa Minneapolis-Honeywell Commercial & Residential Div 2753 4 Ave Minneapolis Minn Minneapolis-Honeywell Industrial Systems Div 19721 Hanna St Beltsville Md Minneapolis-Honeywell Marion Electronic Instrument Div Manchester NH Minneapolis-Honeywell Micro Switch Div Freeport III

Minneapolis-Honeywell Rubicon Instrument Div Ridge & 35 St Philadelphia Pa Minneapolis-Moneywell Semiconductor Div 1015 S 6 St Minneapolis Minn Minnesota Mining & Mfg Electrical Products Div 900 Bush Ave St. Paul Minn Minnesota Mining & Mfg Magnetic Products Div 900 Bush Ave St. Paul Minn Minnesota Mining & Mfg Mincom Div 2049 S Barrington Los Angeles Calif Miratel Inc 1080 Dionne St St Paul Minn Mobil-Tronics 4309 W Venice Blvd Los Angeles Modern-Aire Mfg 4436 W Roosevelt Rd Chicago Moeller Instrument 132 St & 89 Ave Richmond Hill NY

Mohawk Business Machines 944 Halsey St Brook-lyn NY Mohawk Wire & Cable 320 River St. Fitchburg

Moisture Registure 1519 W Chestnut St Alhambra

Moldtronics Inc 219 Burlington St Clarendon Hills Molecu Wire Eatontown-Freehold Pike Scobeyville

NJ
Moletronics 6344 Arizona Circle Los Angeles Calif
Monarch Electric Div El-Tronics Jamestown NY
Monarch Electronics Int'l 7035 Laurel Canyon Blvd
N Hollywood Calif
Monitoradio Div Idea 7900 Pendleton Pike Indian-

Monroe Electronic Labs 35 Vernon St Middleport

NY
Montgomery Chemical Jenkintown Pa
Montgomery Ward 618 W Chicago Chicago III
Morrow Radio 2794 Market St Salem Ore
Moseley Co FL 409 N Fair Oaks Pasadena Calif
Mosley Electronics 4610 N Lindberg Bridgeton Mo
Moss Electronic 2435 White Plains Rd Bronx NY
Motorola Communications Div 4501 W Augusta
Chicago

Motorola Communications Div 4501 W Augusta Chicago
Motorola Consumer Prods 9401 W Grand Ave Franklin Park III
Motorola Semiconductor Prods 5005 E McDowell Rd Phoenix Ariz
Movic Co 12432 Santa Monica Blvd Los Angeles Mucon Corp 9 St Francis St Newark NJ
Mueller Electric 1583 E 31 St Cleveland O
Muirhead Instrument 441 Lexington New York

NY
Mullard (see Int'l Electronics New York NY)
Multicore Div British Industries 80 Shore Rd
Port Washington NY
Muzak Co 220 4 Ave New York NY
Musi-Pak Inc 103 E Hawthorne Valley Stream NY

Exact Replacements Cat. No. lisa O.E.M. Part No. Bendix for Original 6501 262 kc I.F. 2090237-1 6502 262 kc I.F. 2090237-2 Auto Radio Equipment 6503 262 kc I.F. 2090237-3 262 kc I.F. 2090237-4 6505 262 kc I.F. 2090237-5 6506 262 kc l.F. 2090239.1 6507 262 kc I.F. 2090239-2 6508 262 kc l.F. 2090239-3 6509 262 kc I.F. 2090907-2 6510 262 kc I.F. 2090908-3 6511 262 kc I.F. 2090907-3 6513 262 kc I.F. 2090908-4 6514 262 kc I.F. 2090907-5 6515 262 kc I.F. 2090908-5 Delco 6540 262 kc I.F. 1221253 6541 262 kc I.F. 1221255 Motorola In addition to our regular replacement line of I.F. trans-6550 455 kc LE 24C485553 formers we are now offering 6551 455 kc I.F. 24C485554 the following special replace-6552 455 kc J.F. 24C485555 ment items, as well as the exact 6553 262 kc i.F. 24D563300 (Mopar) replacement I.F. transformers General Replacement for those parts which were 6581 455 kc I.F. Output with Diode Filter supplied by the original man-6582 455 kc I.F. Input ufacturer. 6583 455 kc I.F. Output 6584 262 kc I.F. Input 6585 262 kc I.F. Output with Diode Filter QUALIT RONCE Available through your local distributor


EXPORT REPRESENTATIVE: Roburn Agencies, Inc., N.Y. 13, N.Y.

CANADIAN REPRESENTATIVE: Atlas Radio Corp., Ltd., Toronto 10, Ont.

J. W. MILLER COMPANY 5917 S. Main St., Los Angeles 3, Calif.

- - - for more details circle 40 on post card

THREE REASONS WHY TUNG-SOL ET TRANSISTORS ARE YOUR BEST REPLACEMENT LINE



1. COMPLETE SERVICE NEEDS



2. EASY PRODUCT SELECTION



3. TUNG-SOL RELIABILITY

You can make almost all radio transistor replacements from these twelve Tung-Sol types. In addition to part number, packages are marked with type of service. All units are the equivalent of the original part and are products of American plants. The ET transistor line reflects the same quality standards that have made Tung-Sol the leading independent tube manufacturer. Tung-Sol Electric Inc., Newark 4, N. J.

CENTER LINE TUNG-SOL

- - for more details circle 59 on post card

Port Washington, N.Y. For information, write Department ME553 - - - for more details circle 41 on post card

Multicore Sales Corp.

FINEST

Narda Ultrasonics 625 Main Westbury LI NY
Nat'l Carbon 270 Park Ave New York NY
Nat'l Cash Register Main & K Sts Dayton O
Nat'l Cathode 317 E 34 St New York NY
Nat'l Electronics 628 North St Geneva III
Nat'l Radio 37 Washintgon St Melrose Mass
Nat'l Resistance Walter St Pearl River NY
Nat'l Technical Research 6416 S Western Ave
Whittier Calif
Nat'l Tel-Tronics 52 Casimir Ave Yonkers NY
Nat'l Union Electric Bloomington III
Neshaminy Electronics Neshaminy Pa
Neuses PK 511 N Dwyer Arlington Heights III
Newcastle Fabrics 75 N 11 St Brooklyn NY
Newcomb Electronics 6824 Lexington Ave Hollywood Calif

New London Instrument 82 Union New London Conn

Newman Corp MM 79 Clifton Ave Marblehead Mass

Mass New-Tronics Corp 3445 Vega Cleveland O Niagara Electrical Instr 45 Allen St Buffalo NY Nielsen Inc EV 575 Hope St Stamford Conn NJE Corp 20 Boright Ave Kenilworth NJ Non-Linear Systems Del Mar Airport Del Mar

Calif
North American Philips (NORELCO) 230 Duffy
Ave Hicksville NY
North Atlantic Industries Plainview LI NY
North Electric Co 553 S Market Galion O
North Shore Nameplate 1270 NW 165 St N Miami
Beach Fla
Nortronics Co 1015 S 6 St Minneapolis Minn
Nuclear Corp CEM Div 2 Richwood PI Denville NJ
Nucleonic Corp of America 196 DeGraw St Brooklyn NY
Nu-Line Industries 1015 6 St Minneapolis Minn

0

Oak Mfg Co Crystal Lake III
Oaktron Industries 17368 S 68 St Tinley Park III
Oelrich Publications 4308 Milwaukee Ave Chicago
Ogura Jewel Bearing Stone Mfg 3-68 Iriarai OhtaKu Tokyo Japan
Ohio Semiconductor 1035 W 3 Ave Columbus O
Ohmite Mfg 3673 Howard St Skokie III
Olson Radio 500 S Forge Akron O
Olympic Radio & TV 34-01 38 Ave Long Island
City NY
Omtronics Mfg PO Box 1419 Pagent Park Sta

Omtronics Mfg PO Box 1419 Peony Park Sta Omaha Nah

Oneida Electronic 843 N Cottage Meadville Pa



FONO-MAGIC—a liquid compound of Special Rubber and precious carbide particles forms a live rubber coating on metal phono drive parts . . . stops slipping and dragging caused by crystallized rubber drive wheels. Contents are equivalent to the replacement of 100 idler wheels; will not wear off. dealer net . . . \$1.95

MAGNA-LITE—superpowerful magnet clamps light to chassis, transformers, brackets, etc. Does away with flashlight servicing. 3-way swivel action puts light exactly net . . . \$5.95

CARDIO MASTER—super powerful magnetic device, designed to hold a portable transistor radio in the area of a car's windshield and make it operate as a car List Price \$4.95. dealer net \$2.97

TROLMASTER—cleans and lubricates TV-Radio controls in 60 seconds from the front of set without removing chassis or back from cabinet. Solid brass construction. dealer net . . . \$3.59

KLEENTROL MAGIC SOLVENT-approved by C.A.A.; contains no Carbon-Tet: nonflammable; will not harm finishes of wood, metal, or acetate parts.

net (5-oz. spray can incl. injector tube) \$1.25 pint size . . . \$1.95 net.

METAL STROBE—handy all metal speed determining tool that lasts a lifetime; 4 speed design. dealer net99

NU-SHAFT—repairs broken clock-radio shafts without removing set from cabinet. Kit includes 7 Nu-Shafts and 21 replacement knobs of asst. colors. net...\$1.95 HUMI-KUP 2 SET COUPLERS—hermetically sealed for outdoor installation; all inductive circuitry; skin packaged for self service sales. List \$3.95. dealer net \$1.95

Sold at better jobbers everywhere-Detailed literature upon request. Write Dept. P-18

R-COLUMBIA PROD. CO., INC.

2008 St. Johns Ave., Highland Park, III.

- - - for more details circle 47 on post card

Opad Electric 43 Walker New York NY ORR Enterprises 714 Wesley St. Opelika Ala Ortho Filter 7 Paterson St Paterson NJ Ortron Electronics 29 Lincoln Ave Orange NJ Osborn Mfg Brush Div 5401 Hamilton Ave Cleveland O

Osborne Electronic 712 E Hawthorne Blvd Port-land Ore

land Ore
Oster Mfg John 1 Main St Racine Wis
Oxford Components 2331 N. Washtenaw Ave
Chicago III
Oxford Electric 3911 Michigan Blvd Chicago III
Owen Labs 55 Beacon Pl Pasadena Calif

PCA Electronics 16799 Schoenborn St Sepulveda

Calif
PEL Electronics 214 Main St Hackensack NJ
PLM Products 3871 W 150 St Cleveland O Pace Electrical Instrument 70-31 84 St Glendale

Packard Bell Electronics 12333 W Olympic Blvd

Los Angeles Calif
Pacific Coast Electronics 2457 Chico Blvd S El
Monte Calif

Pacotronics Inc 70-31 84 St Glendale LI NY
Panoramic Electronics 570 S Fulton Ave Mt Vernon NY

Panoramic Electronics 570 S Fulton Ave Mr Vernon NY
Parker Metal Goods 220 5 Ave New York NY
Parker Metal Goods 220 5 Ave New York NY
Par Products 602 Colorado Ave Santa Monica Calif
Partridge Transformers 258 Bdwy New York NY
Parts House 106 11th 5t, W Billings Mont
Parts Unlimited 1 State St Bloomfield NJ
Pearce-Simpson 2295 NW 14 5t Miami Fla
Peerless Electrical Products Div Altec 1515 S
Manchester Ave Anaheim Calif
Peerless Products 812 N Pulaski Rd Chicago
Peerless Radio 92-32 Merrick Rd Jamaica Ll NY
Pencor Electronics 810 Sherman St Palo Alto Calif
Perfection Mica 1322 N Elston Ave Chicago III
Performance Measurements 15120 3 Ave Detroit
Perkin Electronics 345 Kansas El Segundo Calif
Perkin-Elmer Vernistat Div Norwalk Conn
Permacel Tape US Hwy #1 New Brunswick NJ
Permadyne Div Melody Master 2149 W Roscoe
Chicago III
Permaflux Products 4101 San Fernando Rd Glendale Calif

dale Calif Permag Corp 88-06 Van Wyck Expressway Ja-maica NY

Permag Corp 88-06 Van Wyck Expressway Jamaica NY
Perma-Power 3100 N Elston Ave Chicago III
Permo Inc 6415 Ravenswood Ave Chicago III
Peschel Electronics Patterson NY
P&M Electronics 424 Columbia Lafayette Ind
Phaostron Instrument & Electronics 151 Pasadena
Ave South Pasadena Calif
Phalo Plastics 530 Boston Tpk Shrewsbury Mass
Phelps Dodge Inca Div Fort Wayne Ind
Philibrick Researches 285 Columbus Boston Mass
Philco Lansdale Div Lansdale Pa
Philco Consumer Products Div 2nd & Westmoreland Philadelphia Pa
Philco Corp Tioga & C Sts Philadelphia Pa
Philco Corp Tioga & C Sts Philadelphia Pa
Philips Gloeilampenfabrieken NV Eindhoven Holland
Philosophical Library 15 E 40 St New York NY

Philmore Mfg 130-01 Jamaica Richmond Hill NY
Photomation Inc Polaris & Wright Aves Mountain
View Calif
Phys-Chemical Research 40 E 12 St New York NY
Physics Research Labs Uniondale LI NY
Pickering & Co Plainview NY
Pilot Radio 37-06 36 St. Long Island City NY
Pioneer Electric & Research Forest Park III
Pitman Publishing 2 W 45 St New York NY
Planet Sales 225 Belleville Ave Bloomfield NJ
Plastic Capacitors 2620 N Clybourne Chicago III
Plectron Corp Overton Neb
PRL Electronics PO Box 215 E Brunswick NJ
Polarad Electronics 43-20 34 St Long Island City
NY

NY

Polar Electronics 1514 Oak St. South Pasadena Polytechnic Research & Devel 202 Tillary St Brook-

lyn NY
Polytran Industries 1010 Howard Ave San Mateo Calif

Polytronics Lab Clifton NJ Pomona Electronics 1500 E 9 St Pomona Calif Portable Electronic Tools 1200 E State St Geneva

Post Electronic Products 12 Lothrop St Beverly Mass
Potter & Brumfield 107 N 10 St Princeton Ind


Potter & Brumfield IU/N IU St Princeton Ind Potter Co 7351 Lawndale Ave Skokie III Power Sources Burlington Mass Powertron Ultrasonics Patterson PI Roosevelt Field Garden City LI NY Precise Electronics & Devel 76 E 2 St Mineola LI NY

Precise Measurements RD 1 Milbrook Rd Fleming-

Precision Apparatus 819 King St Woodmere LI NY Precision Electronics 9101 King Ave Franklin Park

Precision Equipment 4409 Ravenswood Chicago Precision Metal Products 41 Elm St Stoneham

Precision Thermometer & Instrument 1434 Brandy-wine Philadelphia Pa Precision Tuner Service PO Box 272 Bloomington Ind



HOW TO CUT THE COST OF POWER TRANSISTORS-WITHOUT CUTTING CORNERS:

simply say Delco

Now you can offer your customers inexpensive replacements for their Delco audio output transistor needs. The DS 520 and our new DS 525 can be used in place of the Delco DS 503 and DS 501 where low cost is a factor. Each of these low-priced transistors can produce 4 watts of output with top Delco reliability. They're ideal for the servicing of older car radios or for the experimenter or ham operator. The DS 520 and the new DS 525 will be a profitable addition to your basic line of Delco transistors: the DS 501 and DS 503—to restore full power audio output in all Delco

Radios; the DS 25 and DS 26 to cover small signal needs in Delco and just about every other auto radio or small portable on the market. How's that for a complete line of transistors? Oh, you need application and cross reference charts too? Look in the package. They come with all Delco transistors. All are available now through your United Delco electronics parts distributor.

Delco Radio automotive radio service parts and electro-mechanical devices are distributed nationally through **United Delco**.

DELCO RADIO, Division of General Motors, Kokomo, Indiana





Magnetic tape itself is the real cause of head wear!

The abrasive action of tape as it passes over the head face gradually wears away the depth of metal left on a new head after final polishing (see above). Because wear is nearly always uneven, craters or ripples are also formed on the face as wear progresses, thus making it impossible to achieve good contact between the head gap and the all-important signal recorded on the tape. The severe high frequency losses and erratic output resulting from poor tape-to-gap contact are very annoying to the ear. Head wear should NOT be permitted to reach this point – much less go beyond it to the limit where the gap actually begins to open up.

By replacing the worn head with a new Nortronics professional type of laminated tape head you will obtain improved high frequency response over the original head, plus the added feature of longer life since laminated heads have 50% more depth of metal at the gap. Nortronics manufactures both laminated and solid-core heads, but recommends the use of the laminated types for up-grading of your customer's recorder.

CHECK into the profit-packed Nortronics Tape Head Replacement Program NOW!

Planning to attend the May Parts Show? Stop by Room 626 and see the Nortronics Head Replacement program. We'll be looking for you!

"Music sounds best on Tape-Tape Sounds Best

on Nortronics Heads"



Minneapolis 27, Minn.

- - - for more details circle 43 on post card

Premier Albums 356 W 40 St New York NY Premier Instruments 33 New Broad Port Chester

Premier Metal Prods 337 Manida St New York NY Prentice-Hall Inc Englewood Cliffs NJ
Presto (see Bogen-Presto)
Price & Rutzebeck 22150 Meekland Blvd Hayward

Calif

Product Management PO Box 6077 San Diego Callif

Castr Products for Industry 220 S Rose Los Angeles Progress Mfg Castor & Tulip Philadelphia Pa Progress Webster Electronics 182 Ave D Roch-ester NY

Protection Controls 7317 N Lawndale Skokie III Pro-Tex Reel Band 2108 Payne Cleveland O Proto Tool 2209 S Santa Fe Los Angeles Calif Pulse Eng'g 2657 Spring Redwood City Calif Pyramid Electric Co

Pyrometer Instrument Bergenfield NJ

Q

Qualitone Industries 102 Columbus Ave Tuckahoe

NY Quam-Nichols 234 E Marquette Rd Chicago III Quan-Tech Labs 60 Parsippany Blvd Boonton NJ Quick-Mount Mfg 481 Sterling PI Brooklyn NY Quietrole Co 395 St John St Spartamburg SC Quick-Check Corp 5212 Pulaski Philadelphia Pa

R

RCA Institutes 350 W 4th St NY NY RF Industries Inc Summit NJ RMS Electronics 2016 Bronxdale Ave Bronx NY RMS Associates 805 Mamaroneck Ave Mamaroneck

NY
Racon Electric 1261 Bdwy New York NY
Radatron 232 Zimmerman North Tonawanda NY
Radiart Co 2900 Columbia Indianapolis Ind
Radiation Electronics 5600 Jarvis Chicago III
Radiation Equip 665 Merrick Rd Lynbrook NY
Radiation Inc Melborne Fla
Radio City Products Center & Glendale Easton

Radio Condenser Davis & Copewood Camden NJ Radio Corp of America Front & Cooper Sts Camden NJ

den NJ
Radio Corp of America RCA Service Co Cherry
Hill Camden NJ
Radio Corp of America Electron Tube Div 415 S
5 St Harrison NJ
Radio Corp of America Semiconductor & Materials
Div Somerville NJ
Radio Corp of America 30 Rockefeller Plaza New
York NY
Radio Corp of America Computer Systems Div
21 Strathmore Rd Natick Mass
Radio Corp of America RCA Sales Corp 600 N
Sherman Drive Indianapolis Ind
Radio & Electronic Parts 2118 E 55 St Cleveland

Radio & Electronic Parts 2118 E 55 St Cleveland

Radio Eng'g Labs 29-01 Borden Ave Long Island

Radio Eng y Labs 3 700, City NY Radio Frequency Labs Boonton NJ Radio Materials 4242 W Bryn Mawr Chicago III Radio Merchandise Sales 2016 Bronxdale New

Radio Products Sound Foyer Div 1421 S Hill Los Angeles

Angeles
Radio Receptor 240 Wythe Brooklyn NY
Radio Shack 730 Commonwealth Boston Mass
Radio Specialty 2023 SE 6 Ave Portland Ore
Radion Corp 345 Terra Cotta Ave Crystal Lake III
Radix Wire 26262 Lakeland Blvd Cleveland O
Rad-Tel Tube 55 Chambers St Newark NJ
Rame Electronics 600 Industrial Ave Paramus NJ
Ramo Wooldridge 8433 Fallbrook Ave Canoga
Park Calif
Rattray & Co George 101 New South Rd Hicksville

Rattray & Co George 101 New South Rd Hicksville

Rauland-Borg Corp 3515 West Addison St Chicago

Ravland Corp 4245 N Knox Chicago III Raven Electronics 2130 W Carroll Ave Chicago III Rawson Electrical Instrument 110 Potter St Cam-

RayData Corp 1078 E Grandville Columbus O
Ray-O-Vac Co 212 E Washington St Madison Wis
Ray-Par Inc 7810 W Addison St Chicago III
Raytheon Commercial Apparatus & Systems Div
Norwood Mass

Raytheon Distributor Products Div 411 Providence Take Westwood Mass
Raytheon Industrial Components Div 55 Chapel

St Newton Mass
Raytheon Microwave & Power Tube Div Waltham
Mass

Raytheon Semiconductor Div 215 1 Ave Needham

R-Columbia Products 305 Waukegan Ave High-Wood III

wood III
ReNu Inc 2403 W Ardmore Ave Chicago III
Realtone Electronics 71 5 Ave New York NY
Recoton Corp 52-35 Barnett Long Island NY
Redford Corp 262 Saratoga Rd Scotia NY
Reed Instrument Bearings 4241 Redwood Ave

Los Angeles Calif Reeves Instrument E. Garden City LI NY East Gate Rd Roosevelt Field Reeves Soundcraft Great Pasture Rd Danbury Conn

Regency Electronics 7900 Pendleton Pike Indianapolis Ind Regent Electronics 8158 Orion Ave Van Nuvs

Calif

Calif
Rego Insulated Wire 830 Monroe Hoboken NJ
Reiter Co F 3340 Bonnie Hill Dr Hollywood Calif
Rek-O-Kut Co 38-19 108 St Corona NY
Relay Sales PO Box 186 West Chicago III
Remington Rand Univac Div Sperry Rand Corp
2750 W 7 St St Paul Minn
Remington Rand Univac Div Sperry Rand Corp
315 Park Ave South New York NY
Reon Resistor 155 Saw Mill River Rd Yonkers NY
Rescon Electronics 151 Bear Hill Rd Waltham Mass
Resistance Prods 914 S 13 Harrisburg Pa
Revere Camera Co 320 E 21 St Chicago III
Rex Div American Enka North Windham Conn
Rheem Califone 1020 N LaBrea Ave Hollywood
Calif
Rheem Semiconductor 350 Ellis St Mountain View

Rheem Semiconductor 350 Ellis St Mountain View Calif Rider Publisher John F 116 W 14 St New York NY Riemer Co David 601 W 26 St New York NY Riverside Records 235 W 46 St New York NY Roberts Electronics 829 N Highland Ave Hollywood Calif

Robert Bosh Corp Blaupunkt Car Radio Div 40-25
Crescent Long Island City NY
Robertshaw-Fulton Controls 2920 N 4 St Phila-

Gerphia Fa Robins Industries 1558 127th St College Pt NY Robotron Corp 21300 W 8-Mile Rd Detroit Mich Rockbar Corp 650 Halstead Mamaroneck NY Rockford Special Furniture 1803 Belle Plaine Chi-

Rockbar Corp 630 Maistead Mamaroneck No.
Rockford Special Furniture 1803 Belle Plaine Chicago III
Rogers Electronic 43 Bleeker St New York NY
Rogers Mfg 25 N Main Lindsey O
Rohn Manufacturing 116 Limestone St Peoria III
Rom Electronis 150 Pine Montclair NJ
Rondo of America 104 Stanford St Hamden Conn
Rotiform Co 1509 Colorado Santa Moniia Calif
Rowe Industries 1702 Wayne Toledo O
Royal Electric 76 Wastminster Pawtucket RI
Royal Mc-Bee Westchester Ave Port Chester NY
Royson Eng'g Co Hatboro Pa
Russell Co FC Columbiana O
Rust Industrial 130 Silver Manchester NH
Rustrak Instrument 130 Silver Manchester NH
Rye Sound 145 Elm Mamaroneck NY

S&A Electronics 1025 Nevada St Toledo O Sadelco Inc 601 W 26 St New York NY Sampson Co 2244 S Western Ave Chicago III Sams & Co Howard 1720 E 38 St Indianapolis

Sanborn Co Wyman St Waltham Mass Sangamo Electric 1301 N 11 St Springfield III Sargent Electric 630 Merrick Rd Lynbrook NY Sargent-Rayment 4926 E 12 St Oakland Calif Sarkes Tarzian Semiconductor Div 415 N College rkes Tarzian Semicor St Bloomington Ind

Sarkes Tarzian Tuner Div E Hillside Dr Bloomington Ind
Saxton Prods 4320 Park Ave New York NY
Scala Radio 2814 19 St San Francisco Calif
Scale Specialties Denville NJ
Schaevitz Eng'g PO Box 505 Camden NJ
Schauer Mfg 4500 Alpine Cincinnati O
Schober Organ 43 W 61 St New York NY
Schweber Electronics 60 Herricks Rd Mineola NY
Scropes Co PO Rox 56 Minesey NY Scopes Co PO Box 56 Munsey NY
Scott Inc HH 111 Powdermill Rd Maynard Mass
Scott Instruments 17 E 48 St New York NY Seco Electronics 1201 W Clover Dr Minneapolis

Minn con Metals 7 Intervale White Plains NY Platbush Ave Brook Secon Metals 7 Intervale White Plains NY Seg Electronics 1778 Flatbush Ave Brooklyn NY Seigler Corp 875 S Arroyo Pkwy Pasadena Calif Seiscor Communications PO Box 1590 Tulsa Okla Selcin Corp Box 88 Medford Mass Semi-Alloys Inc 20 N MacQueston Pkwy Mt Ver-non NY

non NY
Semicon Inc PO Box 328 Bedford Mass
Semitronics Corp 370 Bdwy New York NY
Sencore Inc 426 5 Westgate Dr Addison III
Sensitive Research Instrument 310 Main 5t New

Rochelle NY
Sequoia Wire & Cable 2201 Bay Rd Redwood
City Calif

Service Parts Systems PO Box 243 East Detroit Mich


Mich Servo Corp of America 11 New South Rd Hicks-ville NY Servo-Tek Prods 1086 Goffle Rd Hawthorne NJ Setchell-Carlson New Brighton St Paul Minn Shallcross Mfg Preston St Selma NC Shell Electronics 112 State St Westbury NY Sherwood Electronic Labs 4300 N Calif Ave Chi-

cago Shure Brothers 222 Hartrey Ave Evanston III Sierra Electronic 3885 Bohannon Dr Menlo Park

Calif Sightmaster Corp 50 Aleppo St Providence RI Sigma Instruments 70 Pearl St S Braintree Mass Signalite Inc 37-41 Neptune Hwy Neptune NJ Silicon Transistor 150 Glen Cove Carle Place LI

Simpson Electric 5200 W Kinzie St Chicago III Simpson Mfg Mark (see Fanon-Masco) Skottie Electronics 204 Bridge St Peckville Pa Slater Electric 45 Sea Cliff Ave Glen Cove LI NY Smith-Florence 4228 23 St West Seattle Wash

says BILL HULBERT, WATERTOWN ELECTRONICS.



Left: Jerry Eamer, Electronics Serviceman

Right: Bill Hulbert, Watertown Electronics, Watertown, N. Y.

TRANSISTORS TRANS

Look for the Semitron famous tested and proven Transistor Replacement Display. Replaces over 2000 EIA American, foreign and special type transistors — 90% of your needs.

"Our technician customers ask for SEMITRON REPLACEMENTS because they're quality products engineered to the serviceman's needs."



FREE — ask your Distributor for Semitron replacement and substitution charts for transistors and diodes.



ANOTHER SEMITRON EXCLUSIVE!

Silicon Rectifier with exclusive Thermal Jacket Heat Sink. SPECIAL INTRODUCTORY OFFER — Kit #TH850 — 10 Silicon Rectifiers (850MA, 500PIV), PLUS High Voltage Tester, BOTH for ONLY \$6.95.

SEMITRONICS CORP. 265 Canal Street New York 13, N. Y. (212) CAnal 6-5401

SEMITRON |

• TRANSISTORS • RECTIFIERS • DIODES • IF TRANSFORMERS • CAPACITORS

SOLD THRU DISTRIBUTORS ONLY

(Patent Pending)

- - for more details circle 51 on post card



Fast Service . Simply send us your defective tuner complete: include tubes, shield cover and any damaged parts with model number and complaint.

*UV combination tuner must be of one piece construc-tion. Separate UHF and VHF tuner with cord or gear drives must be dismantled and the defective unit sent in. 90 Day Warranty.

CASTLE TV TUNER SERVICE. INC.

5713 North Western Avenue, Chicago 45, Illinois 653 Palisade North, Cliffside Park, New Jersey In Canada: 136 Main Street, Toronto 13, Ontario

*Major Parts are additional in Canada

- - · for more details circle 22 on post card

Smith Inc Herman H 2326 Nostrand Brooklyn NY Smolin Labs Woodbrook Drive Springdale Conn Snyder Mfg 22 & Ontario Philadelphia Pa Sola Electric 1717 Busse Rd Elk Grove Village III Solar Systems 8241 N Kimball Skokis III So Calif

Calif
Solitron Devices 67 S Lexington White Plains NY
Soniar Radio 3050 W 21 St Brooklyn NY
Sonic Industries 19 Wilbur St Lynbrook NY
Sonic Systems 1250 Shames Dr Westbury NY
Sonotone Corp Elmsford NY
Sony Corp of America 580 Fifth Ave New York NY
Sonyman Pands Div Bauthage South Norwalk Cong

Sony Corp of America S80 Fifth Ave New York NY Sorensen Prods Div Raytheon South Norwalk Conn Soundex Radio 959 Commonwealth Boston Mass Soundolier Inc PO Box 3848 St Louis Mo South River Metal Prods 377 Tpk Rd South River

Southwestern Industrial Electronics 10201 West-

Southwestern Industrial Electronics 10201 West-heimer Houston Texas Spaulding Prods 550 W Barner St Frankford Ind Speer Carbon Co Speer Resistor Div Bradford Pa Speer Carbon Co Jeffers Electronics Div Bradford Pa

Spellman High Voltage 3029 Webster Bronx NY Spencer Kennedy Labs 1320 Soldiers Field Rd Boston Mass

Sperry Gyroscope Electron Tube Div Great Neck

Sperry Microwave Electronics Div Clearwater Fla Sperry Microwave Electronics Div Clearwater Fla Sperry Semiconductor Div Norwalk Conn Sperry Products Shelter Rock Rd Danbury Conc Spirling Products PO Box 411 Hicksville NY Sprague Products North Adams Mass Square D Co 4041 N Richards Milwaukee Wis Stackpole Carbon Electronics Div St Marys Pa Stancor Electronics 3501 W Addison Chicago III Standard Electric Time 89 Logan St Springfield Mass

Mass
Standard Electrical Prods Div General Control Inc
2240 E 3 St Dayton O
Standard Instrument 657 Bdwy New York NY
Standard Kollsman Industries 2085 N Hawthorne
Melrose Park III
Standard Pressed Steel Box 9036 Nashville Tenn
Standard Rectifier 620 E Dyer Rd Santa Ana Calif
Standard Systems 52::0 37 St Long Island City
NY

Stanley Works Forestville Conn State Labs 215 Park Ave South New York NY Statham Instruments 12401 W Olympic Blvd Los Angeles

Steelcraft Inc 1296 E Keating Muskegon Mich Stephens Tru-Sonic 8538 Warner Dr Culver City Calif

Stereosonics Inc Box 4205 Long Island City NY

Sterling Electric Motors 5401 Telegraph Rd Los Angeles Sterling Mfg 7201 Wentworth Cleveland O Sterling Precision 17 Matinecock Ave Port Wash-ington NY Sterling Transformer 510 Driggs Ave Brooklyn

Stevens Walden 467 Shrewsbury St Worcester Mass

Mass
Sticht Co Herman H 27 Park PI New York NY
Strand Labs 294 Centre St Newton Mass
Stromberg-Carlson Div General/Dynamics 1400 N
Goodman St Rochester NY
Struthers-Dunn Lambs Rd Pitman NJ
Stuart & Co Matthew 156 5 Ave New York NY
Sunmaster Prods 169 Commercial St Sunnyvale
Calif

Sun Radio Service 320 Chestnut St Kearny N Superex Electronics 4 Redford PI Yonkers NY Superior Electric Bristol Conn

Superior Instruments 2435 White Plains Rd New York NY

Tork NY
Superior Mfg & Instrument 36-07 20 Ave Long
Island City NY
Superscope Inc 8150 Vineland Ave Sun Valley
Calif

Suprement Mfg 172 Sterling St Clinton Mass Supreme Publications 1760 Balsam Rd Highland Park III

Swedgal M 258 Bdwy New York NY Swedney Mfg BK 6300 E 44 St Denver Colo Swing-O-Lite Inc 13 Moonachie Rd Hackensack

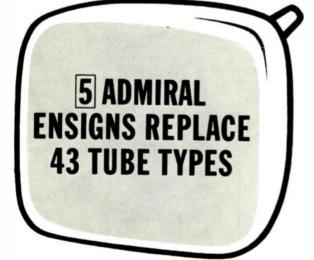
Switchcraft Inc 5555 N Elston Chicago III Sylvania Electric Products 730 Third Ave New York NY

York NY Symphonic Radio & Electronic 10 Columbus Circle N New York 19 NY Syntron Semiconductor Div Homer City Pa Systems Inc 2400 Diversified Way Orlando Fla Systems Research 7635 Tobias Van Nuys Calif

TACO (see Technical Appliance Corp) TV Development Corp 469 Jericho T NY Tpk Mineola

NY
TV Hardware Mfg 919 Taylor Ave Rockford III
TV Parts House PO Box 1971 Billings Mont
TV Tuner Service 2103 W 3 St Bloomington Ind
TV Utilities 112-33 Colonial Ave Corona NY
TV Wire Prods 119 Prospect Ave Burbank Calif Taber Instrument 107 Goundry St N Tonowanda NY

REDUCE INVENTORY! INCREASE SALES!



Be wise ... standardize on

REPLACEMENT PICTURE TUBES

Always Fine/Precision Quality

Save space, save dollars! Make more profit per sale with the Admiral ENSIGN "Big 5" as your basic tube inventory. All materials and parts used in the manufacture of these tubes are new except for the envelopes, which prior to reuse, have been inspected and tested to the same standard as new envelopes. Every Admiral ENSIGN tube is of fine/precision quality manufacture.

ENSIGN 17BJP4) 17ATP4 > 17ATP4A	17AVP4A	4701.51
REPLACES	∫ 17AVP4	17BUP4 17CBP4	17CLP4
ENSIGN 21 AMP4A	21ACP4 21ACP4A	21AQP4 21AQP4A	21BSP4
REPLACES	∫ 21AMP4	21CUP4	210374
	21FLP4	21ATP4	21CBP4B
ENSIGN	21 ALP4	21ATP4A	21CMP4
21CBP4A	21ALP4A 21ALP4B	21ATP4B	21CVP4
REPLACES	21ANP4	21BAP4 21BNP4	21CWP4
	21ANP4A	21BTP4	21DNP4 21CBP4
ENSIGN	24ADP4	24ATP4	
24CP4A REPLACES	24CP4 24QP4	24VP4 24VP4A	24XP4
ENSIGN	24DP4A	24ANP4	
24AEP4 REPLACES	24YP4	24ZP4	
REPLACES	, =		



Call your ADMIRAL DISTRIBUTOR tomorrow...start cutting inventory cost, pocketing new profits right away!

> · - · for more details circle 10 on post card **ELECTRONIC TECHNICIAN**



No compromises here — for all your servicing needs, get Clarostat replacement controls. Entire line is designed for the technician, providing the fastest, most convenient, and most profitable replacement for every need. See your Clarostat distributor, or write for catalog...

DISTRIBUTOR SALES DIVISION



CLAROSTAT MFG. CO., INC. DOVER, NEW HAMPSHIRE

NEW COMPLETE 2-WAY RADIO LAB SELLS FOR JUST \$4895

FEATURES

- Tests crystals in or out of circuit
- Indicates modulation
- •Indicates RF field strength
- Indicates audio output across voice coil
- ◆Generates crystal controlled 400 cps mod. RF signal ◆Serves as .05 V audio frequency
- signal source
 Checks 0-5 VDC and 0-1-50-100 maDC current ranges
- •Can be used as 0-25 V RF voltmeter with accessory probe
- Can be used as 0-10 W RF power meter with accessory probe

QUALITY

Built and backed by Seco, a known and respected name in the test instrument field. Seco developed and patented the Grid Circuit Test-holds many firsts—guarantees every piece of equipment.

WIDE APPLICATION

- Marine gear
- Police or fleet radio
- Remote controls
- Garage door openers
- Industrial apparatus

ACCESSORIES

Get extra use from your Model 500A with these handy accessories: RF probe, field strength cable, attenuator and special crystals cut to .002% accuracy. Write now for full details.

Model 500A \$48.95 Net

\$55.95 net with accessory probe



- - - for more details circle 50 on post card

Talk-A-Phone Co 5013 N Kedzie Ave Chicago III Tandberg of America 8 3 Ave Pelham NY Tansistor Electronics Bennington Vt Tap-A-Line Mfg PO Box 563 Pompano Beach Fla Tape-Athon 523 S Hindry Inglewood Calif Taylor Instruments 95 Ames Rochester NY Tech-Master 75 Front 5t Brooklyn NY Technibilt Corp 905 Airway Glendale Calif Technical Appliance Corp Sherburne NY Technical Industries 389 N Fair Oaks Pasadena Calif Technical Material 700 Fennimore Rd Mamaroneck

Technical Sales 189 Van Resselaer Buffalo NY
Technical Wire Prods 129 Dermody Cranford NJ
Technipower Inc 18 Marshall St S Norwalk Conn
Technitrol Eng'g 1952 Allegheny Philadelphia Pa
Technology Instrument 533 Main Acton Mass
Technology Instrument 850 Lawrence Dr Newbury
Park Calif
Tecraft PO Box 84 South Hackensack NJ
Tektronix Inc PO Box 500 Beaverton Ore
Telcolab Corp 405 Lexington New York NY
Telechrome Mfg Hammarlund Automation Div 28
Ranick Dr Amityville LI NY
Telectro Industries 37-18 37 St Long Island City
NY Technical Sales 189 Van Resselaer Buffalo NY

NY

Telematic Industries 16 Howard St Brooklyn NY Telephone & Electronics 101 Park Ave New York Telerad Div Lionel Corp Route 69-202 Flemington

NJ

Teleradio Eng'g 99 Wall St New York NY Tele-Test Instruments 92-24 Queens Blvd Rego Park NY

Park NY
Teletype Corp 5555 Touhy Ave Skokie III
Tele-Vue Towers Box 510 Fargo ND
Telex Inc 3054 Excellsior Mpls Minn
Telex/Aemco Div Telex Inc Mankato Minn
Telonic Industries 60 N 1 Ave Beech Grove Ind
Teltron Electric 428 Harrison Ave Harrison NJ
Tenatronics Ltd 1011 Power Ave Cleveland O
Tenna Mfg 7580 Garfield Blvd Cleveland O
Tenna Mfg 7580 Garfield Blvd Cleveland O
Tennalab 10th & State Sts Quincy III
Tensolite Insulated Wire W Main St Tarrytown NY
Tensor Electric Devel 1873 Eastern Pkwy Brooklyn
NY

NY
Terado Co 1068 Raymond Ave St Paul Minn
Terminal Hudson 236 W 17 St New York NY
Test Devices 3014 S Halladay St Santa Anna Calif
Tetrad Corp 62 St Marys Ave Yonkers NY
Tevco Insulated Wire 108 E Prospect Ave Burbank Calif

Dank Calif Texas Crystals 1000 Crystal Dr Ft Myers Fla Texas Instruments PO Box 5012 Dallas Tex Thermo Electric Saddle Brook NJ Theta Instrument 520 Victor St Saddlebrook NJ Thomas & Betts 36 Butler St, Elizabeth NJ Thomas Electronic Organs 8345 Hayvenhurst Ave Sepulveda Calif

Thomas Electronics 118 9 St Passaic NJ
Thompson-Ramo-Wooldridge 202 N Canon Dr
Beverly Hills Calif Thordarson-Meissner 7th & Belmont Mt Carmel III Thorens Div ELPA Mktg Industries New Hyde

Park NY Thor Power Tool 1421 Barnsdale Rd LaGrange Park

Thwing-Albert Instrument Penn & Pulaski Ave

Philadelphia Pa Time Records 2 W 45 St New York NY Times Wire & Cable 358 Hall Ave Wallingford Conn

Conn
Tobe Deutschman (see Deutschman Corp Tobe)
Torwico Electronics 1090 Morris Ave Union NJ
Toshiba Mitsui & Co 530 5 Ave New York NY
Tracerlab Keleket 1601 Trapelo Rd Waltham Mass
Trad Electronics 1001 1 Ave Asbury Park NJ
Transistor Electronics 3357 Republic Minneapolis
Minn
Minn

Minn minn
Transistor Specialties Plainview NY
Transistron Electronics Wakefield Mass
Transis-Tronics Inc 1601 Olympic Santa Monica Calif

Calif
Transvision Electronics Grey Oaks Ave Yonkers NY
Trav-ler Radio 571 W Jackson Chicago III
Triad Transformer 4055 Redwood Ave Venice Calif
Tricraft Prods 1535 N Ashland Ave Chicago III
Tri-lab Electronics 4319 Twain Ave San Diego
Calif

Calif
Trimm Inc 400 Lake St Libertyville III
Trino Labs Plainview LI NY
Trio Mfg Griggsville III
Triplett Electrical Instrument Bluffton O
Triton Tape 6205 30 Ave Woodside NY
Trott Electronics 412 Smith St Rochester NY
Tru-Ohm Prods 2800 N Milwaukee Ave Chicago III
Tru-Vac 438 Harrison Ave Harrison NJ
Tube-A-Rama Nationwide Bldg Harrison NJ
Tucor Inc 59 Danbury Rd Wilton Conn
Tung-Sol Electric 1 Summer Ave Newark NJ
Turner Co 909 17 St NE Cedar Rapids Iowa
Twirl-Con Tools 1101 N East St Edna Texas

US Components 454 E 148 St New York NY
US Electronic Publishing 480 Lexington Ave New
York NY

VS Gasket 600 N 10 St Camden NJ US Recording 1347 S Capitol St Washington DC US Relay-Electronics 717 N Coney Ave Azusa Calif

US Semcor (see US Semiconductor Products)
US Semiconductor Products Div United Industrial

Corp 3540 W Osborn Rd Phoenix Ariz US Steel 525 Wm Penn Place Pittsburgh Pa US Transistor 149 Eileen Way Syosset Ll NY Utah Electronics 1123 E Franklin St Huntington

Utah Electronics 1123 E Franklin St Muntington Ind
U-Test-M Mfg 4325 W Lincoln Milwaukee Wis
UXL Corp 819 Blake Ave Brooklyn NY
Cher (see Warren J Weiss Assoc)
Ullman Devices Ridgefield Conn
U-tra Electronics 235 E 60 St New York NY
Ultra-Mi TV Mfg 69 Hammond St Worcester Mass
Ultradine Inc PO Box 3308 Albuquerque NM
Ultrasonic Industries Ames Court Engineers Mill
Plainview L1 NY
Ultrasonic Systems 2255 S Carmelina Los Angeles
Ultravision Mfg 185 Goffle Rd Hawthorne NJ
Ultronix Inc 111 E 20 Ave San Mateo Calif
Ungar Electric Tools 1475 E El Segundo Blvd
Hawthorne Calif Ungar Electric Tools 1475 E El Segundo Blvd
Hawthorne Calif Ungar Co Sid 1729 Washington Blvd Venice Caiif
Unidectron Inc 129 Binney St Cambridge Mass
Unimax Switch Div WL Maxson Wallingford Conn
Union Carbide Consumer Prods 270 Park Ave
New York NY
Union Switch & Signal Div Westinghouse Air
Brake Swissvale Pa
United Artists Records 729 7 Ave New York NY
United Catalog Publishers 635 Stewart Ave Garden
City NY
United Condenser 3400 Park Ave Bronx NY

City NY
United Condenser 3400 Park Ave Bronx NY
United Electric Controls 85 School St Watertown Mass

Mass
United Electronic Mfg 542 39 St Union City NJ
United Electronics 42 Spring St Newark NJ
United Motor Service Div GMC General Motors
Bldg Detroit Mich
United Nat'l Labs 99 President St Passaic NJ
United Radio Box 1000 Newark NJ
United Scientific Labs 35-15 37 Ave Long Island
City NJ

City NY
United Shoe Mfg Shelton Conn
United Transformer 150 Varick St New York NY
Universal Electronics Labs 510 Hudson St Hackensack NJ

Sack 1933 Universal Relay 42 White St New York NY Universal Teletronics 8 Gary Rd Syosset LI NY Universal Transistor Products 17 Brooklyn Ave Westbury LI NY Westbury LI NY
Universal Voltronics 17 S Lexington Ave White

Plains NY

University Loudspeakers 80 S Kensido Ave White Plains NY Up-Right Towers 1013 Pardee St Berkeley Calif Utica Drop Forge & Tool 2415 Whitesboro Utica NY

Utica Electronic Communications 2714 W Irving Pk

V-M Corp 4th & Park Sts Benton Harbor Mich Vaco Products 317 E Ontario St Chicago III Vacudyne Assoc 397 7 Ave Brooklyn NY Valpey Crystals 1244 Highland St Holliston Mass Van Norman Industries 186 Granite St Manchester NH

Van Nostrand Co D 120 Alexander St Princeton

NJ
Vari Corp 2825 Cedar Ave Minneapolis Minn
Varo Inc 2201 Walnut St Garland Texas
Varian Assoc 611 Hansen Way Palo Alto Calif
Vector Electronic 1100 Fowler St Glendale Calif
Vector Mfg Keystone Rd Southampton Pa
Veeder-Root Inc 70 Sargeant St Hartford Conn
Vega Electronics 1071 N Hwy 9 Cupertino Calif
Vernistat Div Perkin-Elmer Emerald St Norwalk

Conn
Vernitron Corp 136 Church St New York NY
Vibro Ceramic Div Gulton Industries 212 Durham
Ave Metuchen NJ
Vickers Inc 1815 Locust St St Louis Mo
Victor Electric Wire & Cable 618 Main St West
Warwick RI
Victoreen Instrument 5806 Hough Ave Cleveland

Victory Electronics 50 Bond St Westbury LI NY Victory Eng'g Springfield Rd Union NJ Vidaire Electronics 365 Babylon Tpk Roosevelt LI NY

Video Accessories PO Box 223 Tulsa Okla Video Instruments 3002 Penna Ave Santa Monica Calif

Videon Electronics 902 E Michigan St Indianapolis Ind

Viking Industries 21343 Roscoe Blvd Canoga Park Calif

Calif
Viking of Minn 9600 Aldrich St Minneapolis Minn
Vis-U-All Products Hampshire III
Vitramon Inc Box 544 Bridgeport Conn
Vitrex Inc PO Box 10 N Miami Beach Fla
Vocaline Co of America 133 Coulter St Old Saybrook Conn
Voisham Electronics 13259 Sherman Way N Hollywood Calif
Volca Parinte 2015 F. Catherine St. A. M. HollyWood Calif

Vokar Products 201 E Catherine St Ann Harbor

Volkswagen of America 476 Hudson Terrace Elglewood Cliffs NJ Volt-Air Twins Mfg Co 6716 Park Ave Allen Park Mich

Voltron Prods 1020 5 Arroyo Pkwy Pasadena Calif Voyca II Div Lake Mfg 2323 Chestnut Oakland Ċalif Vulcan Electric 88 Holton Danvers Mass

Every RCA Victor New Vista TV uses Space Age Sealed Circuitry... extra dependable easy-to-service circuits that are...

than old-fashioned all hand-wired circuitry!






Precision Crafted RCA Space Age Sealed Circuitry

Let your own TV service records prove the dependability of RCA Victor New Vista TV

SEE WALT DISNEY'S "WONDERFUL WORLD OF COLOR" SUNDAYS, NBC-TV NETWORK





Waber Electronics Hancock & Somerset Sts Philadelphia Pa
Wacline Inc 35 5 St Claire St Dayton O Wacline Inc 35 5 St Claire St Dayton O
Wakefield Eng'g Wakefield Mass
Walco Electronics 60 Franklin St East Orange NJ
Wald Inc 119 Prospect Ave Burbank Calif
Waldom Electronics 4625 W 53 St Chicago III
Walker Pacific PO Box 2242 La Puente Calif
Wall Mfg Co P Grove City Pa
Wallace Telaides (see HV Associates)
Walsco Electronics S Wyman St Rockford III
Ward Leonard Flactric 118 McQueston Physic Ma Ward Leonard Electric 115 McQueston Pkwy Mt Vernon NY Ward Products Edsom St Amsterdam NY
Wassco Electric Prods 2032 2 Ave South St
Petersburg Fla Petersburg Fla
Waterman Prods 2445 Emerald St Philadelphia Pa
Waters Mfg Boston Post Rd Wayland Mass
Waveforms Inc 333 6 Ave New York NY
Wayne Kerr 1633 Race St Philadelphia Pa
Weatherford Co RV Glendale Calif
Weathers Industries 66 E Gloucester Pike Barrington NJ Webcor Inc 5626 Bloomingdale Ave Chicago III Webster Electric 1900 Clark St Racine Wis Webster Mfg 317 Roebling Rd South San Fran-cisco Calif cisco Calif
Webster Productomatic 182 Ave D Rochester NY
Weirton Steel Co Weirton W Va
Weiss Assoc 346 W 44 St New York NY
Wellcor Inc 1214 N Wells St Chicago III
Weller Electric 601 Stone Crossing Rd Easton Pa
Wells Electronics 1701 S Main St South Bend Ind
Wells-Gardner 2701 N Kildare Ave Chicago III
Wen Products 5810 Northwest Hwy Chicago III
Wendell Plastic Fabrics 1220 Bdwy New York NY
Westbury Electronics 300 Shames Dr Westbury
NY West Instrument 4363 W Montrose Ave Chicago ш

Western Electric Mfg & Supply Laureldale Pa Western Semiconductors 605 Alton St Santa Ana Calif Western Tuner Rebuilders 1140 N Vermont Ave Los Angeles Westinghouse Electric Corp PO Box 746 Baltimore Westinghouse Electric Radio-TV Dept Metuchen NJ Westinghouse Systems Control Dept 4454 Genes-see Buffalo NY

Westinghouse Electronic Tube Div Box 284 Elmira - - for more details circle 29 on post card Can SOUND EC-10 a ALL-NEW PAGING SPEAKER

DESIGN - MATERIALS - PERFORMANCE Every way you look at it, the American-made Atlas Sound EC-10 is 100% NEW. For its size and price, this compact, weather-proof speaker is a powerhouse of crisp, articulate sound for

a wide variety of applications. Ideal where space, weight and appearance are a factor. Small in dimensions, but a giant in performance. Low in price, but high in value.

Molded of Implex* — a new, tough, all-weather acrylic plastic — the horn and throat sections assure vibration-free and resonance-free output from its acoustically-clean lines. Rugged corrosion-proof die castings provide extra strength where needed. Overall the handsome beige-and-brown colors blend with any decor. . Also new is the magnetic circuit. Engineered around a new highly efficient ceramic magnet, the design confines the flux concentration to the voice coil gap area, thus increasing conversion efficiency. • The diaphragm assembly is a departure, too! It's reinforced phenolic, bonded to the voice coil in one piece, and selfaligning. • The adjustable bracket is different, too! Of tough steel, its clever design makes mounting simple and secure.

The Atlas Sound EC-10 paging speaker is worth listening to — and hear this — the list price is only





ATLAS SOUND T-4 TRANSFORMER For multiple speaker installations, Atlas Sound T-4 weatherproof line matching transformer is specially designed for the EC-10. You mount it on the speaker with just a single screw. \$6.25 List

Specifications: Power 6 watts: Standard impedance 8 ohms (available 45 ohms); Length Overall 63/4"; Bell Diameter 61/4"; Weight 2 lbs.

*t.m. Rohm and Haas Write for full details and latest catalog.

ATLAS SOUND Division of American Trading and Production Corporation 1419-51 39th Street, Brooklyn 18, N. Y. • In Canada: Atlas Radio Corp. Ltd. Toronto

- - - for more details circle 18 on post card

Westinghouse Industrial Products Div PO Box 2278 Gateway Center Pittsburgh Pa Westinghouse Semiconductor Dept Youngwood Pa Westinghouse Micarta Div Hampton SC Weston Instruments 614 Frelinghuysen Ave Newark NJ

ark NJ Warfedale (see British Industries) Wheeler Electronic Div Sperry Rand 150 E Aurora St Waterbury Conn Wheelco Industrial Instruments Div Barber-Colman Co Rockford III Whitaker Cable 1301 Burlington St N Kansas

Whitaker Cable 1301 Burlington 5t N Kansas City Mo White Eng'g 238 Grand Ave Rutherford NJ Wiancko Eng'g 255 N Halstead Pasadena Calif Wilcox-Gay Corp Charlotte Mich Wiley & Sons John 440 Park Ave S New York NY Wilson & Co GC Huntington W Va Wincharger Corp E 7th & Division Sts Sioux City

lowa
Wind Turbine Co Penna RR Station West Chester

Windsor Electronics Glen Ellyn III Windsor Electronics Glen Ellyn III
Winegard Co 3019-28 Kirkwood Burlington Iowa
Winpower Mfg 1207 1 Ave E Newton Iowa
Wire Prods Co 1215 South Ave Syracuse NY
Winslow Co 701 Lehigh Ave Union NJ
Winston Electronics 4000 NW 28 5t Miami Fla
Wintriss Controls 20-25 Vandam 5t. New York NY
Wood Electric 244 Broad 5t. Lynn Mass
Workman TV Inc Box 5397 Sarasota Fla
World Radio Labs 3415 W Bdwy Council Bluffs
Iowa

Iowa Worner Electronic Rankin III Wright Steel & Wire GF 243 Stafford St Worcester Mass

Wight-Timmerman Inc 330 5 Ave New Brighton Minn Wuerth Tube-Saver Corp PO Box 66 Hollandale

ria Wurlitzer Co N Tonawanda NY Wyco Metal Prods 6918 Beck Ave North Holly-wood Calif

X-Acto Inc 48-41 Van Dam St Long Island City NY Xcelite Inc Thorne Ave & Bank St Orchard Park

Y

Yardney Electric 40-50 Leonard St New York NY Yashica Co 234 5 Ave New York NY Yeats Appliance Dolly 2124 N 12 St Milwaukee Yellow Springs Instrument Yellow Springs O

Z

Zalytron Tube Corp 220 W 42 St New York NY Zenith Electric 152 W Walton St Chicago III Zenith Radio 6001 Dickens Ave Chicago III

Technical Societies & Industry Associations

with name of secretary unless otherwise noted

Acoustical Society of America 335 E 45 St New York 17 N Y—Wallace Waterfall
Aerospace Electrical Society 3540 Wilshire Blvd Los Angeles 5 Calif—L T Isaacs
Aerospace Industries Assn of America Inc 610 Shoreham Bldg Washington 5 DC—S L Wright Air Traffic Control Assn 528 Barr Bldg Washington 6 DC—R. L. Grayson
Airways Engineering Society 6395 Camp Bowle Blvd Fort Worth 16 Texas—Chris Lample Exec Dir

Blvd Fort Worth 16 Iexas—Chris Lample Exec Dir American Institute of Electrical Engineers 345 E 47 St New York 17 NY—N S Hibshman American Institute of Physics 335 E 45 St New York 17 NY—Wallace Waterfall American Management Assn 1515 Broadway New York 36 NY—Philip Jones American Physical Society 538 W 120 St New York 27 NY—K K Darrow American Production & Inventory Control Society 330 S Wells St Chicago III—R S Mayer American Radio Importers Assn 276 Park Ave South New York 10 NY—Samuel Frankel American Radio Relay League Inc 38 LaSalle Rd West Hartford 7 Conn—John Huntoon Genl Mgr American Society for Quality Control 161 W Wisconsin Ave Milwaukes 3 Wis—W P Young-Claus Jr Adm Secy

claus Jr Adm Secy American Society for Testing & Materials 1916 Race St Philadelphia 3 Pa-T A Marshall Jr Exec Secy



No. 1 choice of phono manufacturers. Now, your most logical choice for exact replacement

New Euphonics Orbit Action Cartridges are exact replacements for millions of Euphonics Cartridges now in use, and all other ceramic cartridges. Rugged, trouble-free and easiest to install, Euphonics cartridges offer you these important advantages:

EXCLUSIVE ORBIT ACTION

- Eliminates twisting of lead wires
- Reduces mass of playing needle
- Simplified needle replacement
- Positive tip rake angle—no dirt collecting "hook"
- Provides same wide-range response from both needles: 16-25,000 cps.

Other Advantages: Unique mounting bracket permits fast, snap-in installation of cartridge • Low tracking force (2 grams) for minimum record and stylus wear • Stylus automatically retracts when arm is dropped • PZT ceramic elements eliminate magnetic hum and are impervious to heat and moisture • High compliance: 4 micro-cm per dyne • 4 terminals—complete with jumper for 3-terminal installation.

Complete with dual needles.

U-8. .0007 Sapphire and .003 Sapphire U-9. .0007 Diamond and .003 Sapphire

ALL PRODUCTS AMERICAN MADE



For complete details see your distributor or write Dept. ET-5



GUAYNABO, PUERTO RICO, U.S.A.

- for more details circle 28 on post card

Communications, mobile radio...

A First Class FCC License

...or Your Money Back!



Your key to future success in electronics is a First-Class FCC License. It will permit you to operate and maintain transmitting equipment used in aviation, broadcasting, marine, microwave, mobile communications, or Citizens-Band. Cleveland Institute home study is the ideal way to get your FCC License. Here's why:

Our training programs will quickly prepare you for a First-Class Commercial Radio Telephone License with a Radar Endorsement. Should you fail to pass the FCC examination after completing your course, you will get a full refund of all tuition payments. You get an FCC License . . . or your money back!

You owe it to yourself, your family, your future to get the complete details on our "proven effective" Cleveland Institute home study. Just send the coupon below TODAY. There's no obligation.

Cleveland Institute	of Electronics
1776 E. 17th St., Dept. ET-1 Cleveland 14, Ohio	How to Succeed
Please send FREE Career Information prepared to help me get ahead	in
Electronics, without further obligation CHECK AREA OF MOST INTEREST -	on. Whathathathan
Electronics Technology	First-Class FCC License
Industrial Electronics	Electronic Communications
Broadcast Engineering	other
Your present occupation	
Name(please pr	int)
Address	
City	ZoneState

TV TIPS FROM TRIAD

"SPECIAL"



"Haven't you fixed that kluge, yet?" the senior PTM said to Joe.

"No, Bill, it shrinks a little horizontally after it's on for an hour, and I see 'Callback' written all over it.

"What are you going to do next?" queried Bill, as he poured himself a cup of coffee.

"I've already done it," said Joe with "I knew you'd show up if I a grin. "waited."

"All right, what do you know about the chassis for sure?" said Bill.
"Well," Joe recited, "New Charley Dog Six, flyback, and damper tube, high voltage ok, boost a little low after an hour, screen ok -

"How do you know the screen is ok?"

"The service folder says so. It says the screen voltage should be 165 and this one measures about 178, which is within ten percent."

"Let's use the Check Chart* on it," said Bill.

"Here we go. Set off. Screen resistance?"

"8.2K," replied Joe.
"Set on? Voltage across screen resistor?"

"192."

"Chart shows current is 23 ma. Measure screen to ground."
"Still 178," Joe said.

"Wattage dissipated in screen 4.3. Max safe level 3 watts. Expected tube life probably less than one hundred hours!"

"What's next?"

"Let's try it with a 10 watt 18 K. Voltage across resistor?"
"210."

"Current 12 ma. Voltage to chassis?"
"160," Joe said, surprise in his

"Screen wattage 1.9, width better, and boost normal," said Bill, as he finished his cup of coffee. "Now, you could have done that yourself, couldn't you?"

*Triad Callback Stopper, that is.

MORAL: The Triad Callback Stop-Per Check Chart may be just as useful to you as it was to Bill and Joe. Get yours from your distributor, or write to us and we'll send you one. Triad Distributor Division, 305 North Briant Street, Huntington, Indiana.

A DIVISION OF LITTON INDUSTRIES - - for more details circle 58 on post card

American Society of Mechanical Engineers United Engineering Center 345 E 47 St New York 17 NY-O B Schier II
American Standards Assn 10 E 40 St New York 16 NY-R E Gay Managing Director & Secy American Welding Society 345 E 47 St New York 17 NY-F L Plummer
Armed Forces Communications & Electronics Assn 1624 Eye St NW Washington 6 DC-Col F T Ostenberg USA (Ret)
Associated Public-Safety Communications Officers 51 Government St Mobile Ala-H P Black
Association for Computing Machinery 14 E 69 St New York 21 NY-Mrs Irene Hollister Exec Secy

Association of Electronic Parts & Equipment Mfrs Suite 1710 100 S Wacker Dr Chicago 6 III— K C Prince

udio Engineering Society P O Box 12 (Chelsea Station New York 11 NY—C J LeBel

Communications Equipment Manufacturers Assn c/o Utica Communication Corp 2714 W Irving Park Chicago III

Electrical Apparatus Service Assn 7730 Carondelet

Electrical Apparatus Service Assn 7730 Carondelet Ave St Louis 5 Mo—George Larsen Electronic Engineering Assn 11 Green St Mayfair London W 1 England—H E F Taylor Electronic Representatives Assn 600 S Michigan Chicago 5 III—Harry Halinton Electronic Sales Managers Assn PO Box 1 Bellerose L1 NY—Alex White Exec Dir Electronic Industries Assn 1721 De NW Washington 6 DC—J D Secrest

Greater Washington Educational TV Assn 1001 Vermont Ave NW Washington 5 D C-Miss Patricia Oliver

Institute of the Aerospace Sciences 2 E 64 St New York 21 N Y-R R Dexter Institute of High Fidelity Mfrs 516 5 Ave New York 36 NY-S B Marantz Institute of Printed Circuits 27 E Monroe St Chicago 3 III-R E Pritchard Institute of Radio Engineers 1 E 79 St New York 21 NY-Dr George W Bailey Exec Secy Instrument Society of America Penn-Sheraton Hotel Pittsburgh 19 Pa-W H Kushnick International Municipal Signal Assn 130 W 42 St New York 36 NY-Irvin Shulsinger

Joint Technical Advisory Committee 1 E 79 St New York 21 NY-L G Cumming

Long Island Electronics Mfrs Council PO Box 453 Mineola NY-John Cammarata

Metal Finishing Assn of Southern Calif 4386 Lankershim Blvd North Hollywood Calif—Harvey

National Appliance & Radio-TV Dealers Assn 1141
Merchandise Mart Chicago 54 III—J P Fulford
National Assn of Broadcasters 1771 N St N W
Washington 6 DC-Everett Revercomb
National Assn of Electrical Distributors 290
Madison Ave New York 17 NY-A W Hooper
Exec Dir
National Assn of Music Merchants 222 W Adams
Chicago 6 III—W R Gard Exec Secy
National Assn of Relay Mfrs PO Box 1 Bellerose
26 LI NY-P Garnick
National Audio-Visual Assn 1201 Spring St Fairfax
Va-Don White Exec Vice Pres
National Community TV Assn 535 Transportation
Bldg Washington 6 DC-Frank Thompson
National Electrical Mfrs Assn 155 E 44 St New
York 17 NY-J F Miller Managing Dir
National Electronic Distributors Assn 343 S Dearborn St Chicago 4 III—G S Carter
National Electronics Conference 228 N LaSalle St
Chicago 1 III—Dr E W Ernst

Phonograph Mfrs Assn 37 W 53 St New York 19 NY-A D Adams
Precision Potentiometer Mfrs Assn 27 E Monroe St Chicago 3 III-R E Pritchard
Producers of Associated Components for Electronics (PACE) 261 Broadway New York 7 NY-Walter Jablon
Purchasing Agents of the Radio TV & Electronics

Purchasing Agents of the Radio-TV & Electronic Industry PO Box 62 Rosedale 22 NY-B Trimboli

Radio Club of America 11 W 42 St New York 36 NY-James Morelock

Radio Technical Commission for Aeronautics (RTCA) Room 1072 Bldg T-5 Washington 25 DC-L M Sherer Radio Technical Commission for Marine Services c/o Federal Communications Commission Wash-ington 25 DC-G R McLeod

Scientific Apparatus Makers Assn 20 N Wacker Dr Chicago 6 III—Kenneth Andersen Society for Nondestructive Testing 914 Chicago Ave Evanston III—P D Johnson Society of Motion Picture & TV Engineers 55 W 42 St New York 36 NY—H E Farmer Society of Plastics Engineers 65 Prospect St Stamford Conn—Colin Campbell Special Industrial Radio Service Assn 711 14 St N W Washington 5 D C—G K Adams Standards Engineers Society 170 Livingston Ave New Providence N J—K W Truhn Pres

Ultrasonic Mfrs Assn 271 North Ave New Rochelle N Y-J R Fisher Pres

Western Electronic Mfrs Assn 1435 S La Cienega Blvd Los Angeles 35 Calif—W H Heflin

Electronic Schools

Basic TV-Radio Servicing	1
Advanced TV-radio servicing	2
Color TV servicing	3
Communications, FCC licenses	4
Industrial electronics	5
Hi-Fi & Audio	6
Military electronics	7
Appliance servicing	R
Business Management	ğ
Electronic Engineering Technology1	ń
All have both Correspondence and Resider Courses, except those followed by R for Resident Courses or C for Correspondence Courses.	nt or

ARIZONA

PHOENIX—Middleton Institute of Electronics 2937 E McDowell Rd-1-2-3-4-5-10-R

CALIFORNIA

ANAHEIM—Coast Electronics Institute 501 S
Brookhurst Ave—1-2-3-4-5-6-7-R
HOLLYWOOD—Hollywood Radio and TV Institute
7078 Hollywood Blvd—1-2-C
HOLLYWOOD—Pacific Int'l College of Arts &
Sciences 5719 Santa Monica Blvd—6-9-10
INGLEWOOD—Electronic Technical Institute
970 W
Manchester Ave—10

Manchester Ave—10
INGLEWOOD—Northrop Institute of Technology
1155 W Arbor Vitae St-10
LOS ANGELES—Grantham Schools 1505 N Western

LOS ANGELES-National Technical Schools 4000 S Figueroa St-1-2-3-4-5-6-7-8-10 LOS ANGELES-Radio-TV Training School 815 E Rosecrans Ave-1-2-3-5-C LOS ANGELES-RCA Institutes 610 S Main St-1-2-3-4-5-7-10 SAN DIEGO-Electronic Technical Institute 4863 El Cajon Blvd-10

CONNECTICUT

HARTFORD—New England Technical Institute of Conn Inc 56 Union Place—1-2-3-4-5-6-8-10 HARTFORD—Ward School of Electronics 44 Niles St-5-10

DISTRICT OF COLUMBIA
WASHINGTON—Capitol Radio Engineering Institute 3224 16 St NW—5.9-10
WASHINGTON—Grantham School of Electronics 821 19 St NW—4
WASHINGTON—National Radio Institute 3939 Wisconsin Ave NW—1-2-4-5-7-8-C

ILLINOIS

CHICAGO—Christy Trades School 3214 W Lawrence Ave—1-2-3-5-6-7-8-C
CHICAGO—Commercial Trades Institute 1400 W Greenleaf Ave—1-2-3-5-C
CHICAGO—Coyne Electrical School 1501 W Congress Pkwy—1-2-3-5-6-7-8
CHICAGO—DeVry Technical Institute 4141 Belmont Ave—1-2-3-4-5-6-7-8-10
CHICAGO—Industrial Training Institute 2150 W Lawrence Ave—1-2-5-8-C
CHICAGO—Motorola Training Institute 4501 W Augusta Blvd—4-C

INDIANA

INDIANA
ANGOLA-Tri-State College-1-2-3-4-5-6-9-10-R
INDIANAPOLIS-Indianapolis Electronic School 633
N Pennsylvania St-1-2-3-4-5-6-10-R
VALPARAISO-Valparaiso Technical Institute Box 490-1-2-3-4-5-10-R

KENTUCKY
LOUISVILLE—United Electronics Institute 3947
Park Drive—1-2-3-4-5-6-7-10

MARYLAND

BALTIMORE—Baltimore Technical Institute 1425 Eutaw Place—1-2-3-4-5-R

MICHIGAN tronic & IV Schools 1625 E DETROIT—Radio Electronic & TV Grand Blvd—1-2-3-4-5-6-9-10-R

MINNESOTA

MINNEAPOLIS—Brown Institute of Electronics 3123 E Lake \$1-1-4-5-7-R MINNEAPOLIS—Chicago Vocational Training 3330 University Ave \$E-1-2-3-5-6 MINNEAPOLIS—Northwestern TV & Electronics In-stitute 3800 Minnehaha Ave—1-2-3-4-5-6-R



Our '63 story begins at the end.

Under the back cover.

That's our new air-cooled engine sitting in there, the largest any Volkswagen Truck ever had. The most powerful, too. It turns out 25% more horsepower than the engine it replaces.

You'll want the extra power if your business takes you out on the highway. (Top speed tops that of any other VW

Truck going.) Or over a stop-and-go delivery route. (Pick-up is quicker.) Or up steep hills. (You can climb 28% grades with a full load: 1,830 pounds.)

Best of all, you get the extra power without burning extra gas. We still everage about 24 mpg. On regular.

Other new features?

Bigger brakes and a larger clutch to

go with the more powerful engine.

Up front, in the cab, a new individual driver's seat that adjusts to give you all the legroom you need. A new oversize passenger seat. A new fresh air heater/ defroster.

And that's the inside story on the '63 Volkswagen Truck. From end to beginning.

- - - for more details circle 61 on post card



FORTIFIED with SILICONE NOT HARMFUL TO PLASTIC!

JIF away dust, dirt and corrosion on contacts, switches, controls with this NEW siliconized cleaner. JIF cleans and lubricates, providing contacts and controls with the longest possible protection. Fast and efficient, JIF saves time and money. CLEAN — LUBRICATE — PRO-TECT. Simply apply and work controls a few times. Safe, quick-easy to use - JIF won't harm plastics.

Part No. 8670-6 New 6 oz. spray can 1.79 8670 New 3 oz. Pocket size spray can .99



NEW CATALOG JUST OFF THE PRESS GC CATALOG FR-65 WRITE TODAY!



ELECTRONICS CO. 400 So. Wyman St., Rockford, III., U.S.A.

- - - for more details circle 30 on post card

MISSOURI

KANSAS CITY—Central Technical Institute 1644 Wyandotte—1-2-3-4-5-6-7-8-10 KANSAS CITY—Grantham School of Electronics 3123 Gillham Rd-4

NEW JERSEY

PENNSAUKEN—Electronics Training Center 7300 Crescent Blvd—1-2-3-4-5-6-10-R

NEW YORK

NEW YORK

BROOKLYN-New York City Community College 300 Pearl St-4-5-10-R

NEW YORK-Board of Education of the City of New York Manhattan Trades Center 45 Rivington -St-1-2-3-4-8-R

NEW YORK-Delehanty Radio & TV School 117 E 11 St-1-2-3-4-R

NEW YORK-Electronic Development Institute 125 E 46 St-1-2-3-4-5-6-7-10

NEW YORK-Electronic Development Institute 125 Columbus Avea-1-2-3-4-5-R

NEW YORK-Radio TV Training of America 52 E 19 St-1-2-3-9-C

NEW YORK-RCA Institutes 350 W 4 St-1-2-3-4-10

NEW YORK-Voorhees Technical Institute 304 E 67 St-5-10

OHIO
CLEVELAND—Cleveland Institute of Electronics 1776 E 17 St-4-5-7-10-C

PENNSYLVANIA

PENNSYLVANIA

ALLENTOWN—Electronics Training Center 29-31
N 7 St—1-2-3-6-R

PHILADELPHIA—Electronics Training Center 4013
Germantown Ave—1-2-3-5-6-10-R

PHILADELPHIA—Philadelphia Wireless Technical
Institute 1533 Pine St—4-5-10-R

PHILADELPHIA—Philico Technological Center C and
Ontario Sts Post Office Box 4730—5

PITTSBURGH—Penn Technical Institute 5440 Penn
Ave—1-4-5-10-R

SCRANTON—International Correspondence Schools'
School of Electronics Oak and Pawnee—1-3-4-5-6-8-9-10-C

RHODE ISLAND

PROVIDENCE—New England Technical Institute of R I Inc 184 Early St—1-2-3-4-5-6-8-10
PROVIDENCE—Rhode Island Radio & Electronics School 45 Mathewson St—1-2-3-4-10-R

TEXAS
PORT ARTHUR-Port Arthur College 1500 Procter-1-2-4-5-R

WASHINGTON

SEATTLE-Grantham School of Electronics 408 Marion St-4

WISCONSIN

MILWAUKEE—Milwaukee School of Engineering 1025 N Milwaukee St—5-10-R

CANADA

TORONTO ONTARIO—DeVry Technica 970 Lawrence Ave W—1-2-3-4-5-6-8-10 Technical Institute


FREE LITERATURE

SURGE PROCTECTION

A 20-page manual provides complete data on the protection of silicon rectifier diodes, transistors, silicon controlled rectifiers and other semiconductors through the use of selenium transient voltage suppressors. International Rectifier Corp.

COMPONENTS CATALOG

The 1963 Service Components Catalog lists, and fully describes, the complete line of wire-wound and carbon potentiometers, fixed and adjustable wire-wound resistors, switches, and other resistance devices for radios, television sets, Hi Fi systems, PA systems and com-





XCELITE, INC., 14 Bank St., Orchard Park, N. Y. Canada: Charles W. Pointon, Ltd., Toronto, Ont. - - - for more details circle 64 on post card



LOW LISTS!
LONG DEALER
DISCOUNT!

TOP DISTRIBUTOR

PROFIT MARGIN!

No businessman in electronic parts distribution can afford to overlook the remarkable pricing and profit features that have been built into the new, proader, updatec Viking Series of general purpose and replacement speakers by JENSEN. This collection of fast-moving items has what it takes to deserve first place in your speaker marketing plans with the undisputed plus of the JENSEN reputation for quality and advanced design. Low lists make your decler's

Low lists make your decler's resale easier. New discount gives him a better margin. YOU buy at lowest cost—and we can prove—at the highest profit percentage ever offered on a loudspeaser line.

Facts are facts. Ask your JENSEN representative about the new JENSEN Viking setup or drop us a line at the factory.



All the popular oval sizes and impedances are now available in the new JENSEN Viking series of replacement and general purpose loudspeakers. You get them at the right prices . . . and best profit margin!



Nom. Size	Model No.	Magnet Wt. Oz.	Imped. Ohms	List Price
3	3K7	.68	3.2	\$ 3.80
31/2	35K7	.68	3.2	3 80
4	4K5	.53	3.2	2:90
4	4K7	.68	3.2	3.55
5	5K5	.53	3.2	3.25
5	5K7	.68	3.2	3.85
51/4	525K7	.68	3.2	4.35
6	6K7	.68	3.2	4.35
7	7 W 3	1.00	3 2	6.55
7	7 19	1.47	3.2	6.65
8	8 W 3	1.00	3 2	5.85
8	8 19	1.47	3.2	6 90
10	10110	1.73	3.2	9 00
12	12J10	1.73	3 2	10.50
3x5	3 X 5 K 5	.53	3.2	4.10
4x6	4X6K7	.68	3.2	4 80
4x8	4X8W\$	1.00	8-10	6 00
4x10	4X10W9	1.00	8-10	6.50
5x7	5X7W3	1.00	3 2	5 3 5
5x7	5 X 7 W 9	1.00	8-10	5 3 5
5x7	57 19	1.47	3 2	5 40
6x9	6X9 W3	1.00	3.2	5 9 5
6x9	6X9 W9	1.00	8-10	5 9 5
6x9	69 19	1.47	3.2	6.40

JENSEN MANUFACTURING COMPANY/DIVISION OF THE MUSTER COMPANY/6601 SOUTH LARAMIE AVENUE, CHICAGO 38, ILLINOIS Canada: Radio Sceakers of Canada, Lte., Toronto - Argentina: UCOA, S. A., Buenos Aires - Mexico: Fapartel, S. A., Naucalpan, Mexico

specialists brand


Black Beauty

Fiberglas CB antennas

now you can whip two problems most common to fiberglas antenna performances!

First: through the "black magic" of exclusive Thermofit PVC process, brittleness and cracking are eliminated. Much more resistant to constant abrasions.

Second: The durable, black finish is inconspicuous yet gives an impressive, clean, classic look to your car. Looks good even after long, hard use. Center loaded and only 48" high. Choice of mounts. Available right now at your CB supplier or, for further information, write to



- - - for more details circle 14 on post card

FREE LITERATURE

mercial electronic equipment. Clarostat Mfg. Co., Inc.

FM STEREO BOOKLET

303 "A GUIDE TO BETTER FM STEREO PERFORMANCE" is a booklet published for distribution by FM stereo service-dealers to customers and prospects. The booklet explains the reasons why an FM stereo engineered outdoor antenna is vital for properly balanced and separated stereo.

DISTRIBUTION SYSTEM

This TV and FM antenna systems manufacturer has just introduced two instruction aids for service-dealers who are interested in installing home and master antenna systems. A 16-page manual, designated "fact-Finder #232" presents easy-to-understand information on laying out and installing both large and small antenna systems. It shows simplified step-by-step methods for figuring system losses, the proper equipment to use for various types of installations, several helpful guide charts, typical systems, a glossary of common terminology and many other aids for both new and experienced installers.

TROUBLE-SHOOTING GUIDE

According to the firm, "there are over 30,000,000 'Telechron' clocks in homes today-a good market for the electronic service technician. The reasons that cause most clocks to fail can usually be located in the rotor and motor coil. All the serviceman needs is a screwdriver, 15 minutes and a motor coil and rotor replacement." The replacement motor coil and rotor can also be used for ovens and ranges, time switches, air conditioners, attic fan timers, photo timers, and advertising clocks. Semitronic Corp.

PA SPEAKERS

A complete line of public address loudspeakers is included in this catalog. Along with the product listings, are several pages of general information on the selection of PA speakers. Trumpets, paging, column, special purpose and Hi Fi types are reviewed. University Loudspeakers Div., Ling-Tempco-Vought, Inc.

ELECTRONICS TRAINING

A broad range of electronics training is outlined in this catalog. Included in addition to a list of courses is an introduction to the school and to its key personnel. Subjects offered include mathematics, general theory, operations of test equipment and specific types of electronic gear. Cleveland Institute of Electronics.

TOOLS CATALOG

A new catalog No. 11 covers this line of tools. All items are illustrated, described and priced. These small tools and accessories include: sleeving cutters, connectors and plug holders heat sinks, soldering iron tip cleaner, soldering iron stand, and printed circuit board holder. McDonald & Co.



TUNER CLEANER

200

308

The 16 oz aerosol can of a tuner cleaner, TUN-O- LUBE is combined as a special introductory of-



fer, with a 3 oz caddy size. These "companion" products will be offered for a limited time for \$2.98 the single price of the 16 oz can of TUN-O-LUBE only. This is the same tuner cleaner marketed since 1958. Chemtronics, Inc.

CARTRIDGES

Two magnetic stereo cartridges,

For window-size blow-ups of this message, send 10¢ to Spraque Products Co., 65 Marshall St., North Adams, Mass., to cover handling and mailing costs.



EVERY DAY IS A A INDEPENDENT * * TV SERVICE DEALER

Your independent TV Service Dealer is in business for himself because he too wants to exercise his independence just as you do. You purchased your TV or radio set where you wanted to . . . when you wanted to . . . and at the price you decided was right.

Your TV service dealer is also an independent in the things he buys in his day-to-day work. He buys repair parts where he can get the highest quality and the best service. And, he trained himself in his own way, on his own time, at his own expense, to be able to do the very best for YOU.

He stands or falls on what <u>you</u> think of him and his work. He has to do good work to keep your business . . . and he knows it!


We're lucky in these United States that every day is Independence Day. Independent buying, selling, and servicing is the very lifeblood of American business. Let's keep it that way.

THIS MESSAGE WAS RREPARED BY SPRAGUE PRODUCTS COMPANY, DISTRIBUTORS' SUPPLY SUBSIDIATES FOR THE PRODUCTS COMPANY, NORTH ADAMS, MASSAGE USETTS FOR THE PRODUCT OF THE PRODUC

YOUR INDEPENDENT TV-RADIO SERVICE DEALER

NEW





A) UTICA PRESENTS THE BRAND NEW UTI-COM operating in the high (152-174 Mc.) band. The UTI-COM features full


B) UTICA'S BRAND NEW DUO-BAND FM RECEIVER

for low (30-50 Mc.) and high (152-174 Mc.) band monitoring of police, fire and business mobile frequencies. Crystal controlled positions for high and low bands, illuminated tuneable slide rule dial, dual conversion superhet receiver, squelch, tuned RF stage, crystal controlled 2nd stage oscillator and is temperature compensated for drift control.

C) THE RUGGEDLY HANDSOME MC-27

D) FOR THE ULTIMATE IN CB PERFORMANCE IT'S T&C II

MOST FAVORABLE DISCOUNT STRUCTURE IN THE INDUSTRY



Please send free information on items marked.

] _A] _ B	Name
]_c	Address
—D	

UTICA COMMUNICATIONS CORP.


2917 W. IRVING PARK RD., CHICAGO 18, ILLINOIS

Subsidiary Continental Marine Corp.

Another Subsidiary, Checker Electronics Corp.
- - - for more details circle 60 on post card

NEW PRODUCTS

the 322 and 222, are said to be the subjects of a vigorous promotion program. Frequency response for the 322 is 20 to 20,000 cps, ±2 db. Channel sep-



aration is better than 25 db at 100 cps, 20 db at 10 kc, and 14 db at 20 kc. Compliance measures 14 x 10-6 cm/dyne, recommended tracking force is 1.5 to 3 g and price is \$49.50. The Elac 222 is equipped with 0.7 mil diamond stylus for use with mono and stereo records. Price is \$39.50 in case. Benjamin Electronic Sound Corp.

FM/AM TUNER

Many features of the S-2100 tuner are now available in the S-200 III FM



AM mono tuners. FM sensitivity is rated at 1.8 μ v for 30 db quieting and distortion (IHFM).

. . . COLUMNIST ASSAILS TECHNICIANS

Continued from page 35

of others: How about component failure? If a component changes value, often a set can still be aligned within tolerance of good performance. How about a bad solder joint? Or maybe in transporting the tuner, the RF coils and wiring were disrupted. That could happen easily. Of course, anytime a tube is replaced in a tuned circuit, a certain amount of detuning takes place.

The so-called evidence on which Canby bases his attack certainly does not justify giving all technicians a black eye.

Further, it is this very type of ignorance that has caused TV technicians to be the brunt of so many cruel jokes on TV, radio, in magazines by equally uninformed "Canby's."

One more point. The professional TV technician has for many years kept TVs older than a 10-year-old tuner in top flight condition. TVs that engineers predicted would require factory service when TV "caught fire" in the mid-forties.

And do you know what background industrial and consumer electronic manufacturers like their potential technicians to have more than any other? That's right. TV repair experience!

V. L. B.

Capture ratio is 2.4 db. Price of the basic chassis with deluxe front panel is \$155.50. The S-2000 III is 14 x 4 x 10½ in. Sherwood Electronics Lab Inc.

MICROPHONES

203

A selection of seven ceramic microphones for tape recordings range from sensitive matched stereo





models to budget-priced models. The two newest units in the line are the Models "CM-40" and "CM-41." Designed especially for tape recording, they are made of high-impact plastic. Both have a frequency response of 40 to 8000 cps with a sensitivity of -50 db. The "CM-40" lists for \$9.90 and the "CM-41" equipped with a push-to-talk" "long travel" switch, double pole, double throw type—lists for \$11.90. Sonotone Corp.

SILICON RECTIFIERS

204

This rectifier series TH800 reportedly provides improved thermal dissipation for increased life and



The built-in thermal reliability. jacket is electrically isolated from the rectifier element which allows physical and thermal contact to the chassis. The TH800 series has an epoxy encapsulated body and is rated at 850 ma. It is available with peak reverse voltage from 100 to 1000 v. Silver leads allow easy circuit soldering. For a limited time only, pocket size high voltage tester is packaged FREE with each kit purchase. The kit of 10 silicon rectifiers, plus free high voltage tester is \$6.95 list. Semitronics Corp.

SARKES TARZIAN Silicon Rectifiers

are first choice among service technicians (according to nation-wide polls) for good and simple reasons:





Tarzian 400V and 600V "F" Series units in handy Ten-Paks, Doubler Replacement Kits, and in bulk



Tarzian 400V and 600V "H" Series units in handy Ten-Paks, Doubler Replacement Kits, and in bulk



- They are immediately available from distributors throughout the nation
- ★ They are "handy-packed" in the quantities and sizes you need most
- Their proven quality and dependability eliminates callbacks that waste your time and profits

A free Tarzian "Replacement Line" catalog is yours for the asking. It's your guide to replacement rectifiers with competitive prices, unsurpassed performance.

Write or call your nearest Tarzian distributor, or:



Tarzian's nine standard tube replacement rectifiers replace over 95% of all vacuum tube rectifiers

Tarzian M-500 and M-150 units in Conversion Kits and in bulk



Tarzian's four "condensed stack" selenium rectifiers fit small-size, highefficiency applications





SARKES TARZIAN, Inc.

World's Leading Manufacturers of TV and FM Tuners • Closed Circuit TV Systems • Broadcast Equipment • Air Trimmers • FM Radios • Magnetic Recording Tape • Semiconductor Devices

SEMICONDUCTOR DIVISION • BLOOMINGTON, INDIANA Canadian Licensee: Marsland Engineering Limited • 350 Weber Street North, Waterloo, Ontario

- - - for more details circle 48 on post card

... REPLACEMENT CONTROLS

Continued from page 41

only a few volts to thousands of volts. The breakdown-voltage should always be higher than the highest voltage to be impressed across the pot.

Cleaning controls is one of the most controversial subjects among technicians. Most manufacturers agree, however, that it is not a good practice to use control cleaner without care. A control which is used infrequently may become dirty, however, and a good cleaner will correct this. If a control cannot be "cleaned up" with a light application of cleaner, the control should be replaced.

Carbon tetrachloride should not be used. Several good control cleaners are available. One of the cleaners with a good lubricant should always be used. Other cleaners simply wash out the lubricant installed during manufacture. The shaft too, is lubricated, so special attention should be given to the shaft and its bushing when cleaning controls.

... PICTURE TUBE IDENTIFICATION

AND INTERCHANGEABILITY

Continued from page 53

Aluminized tubes may be spotted by looking around the anode-well, or the picture tube rim for the bright silvery coating on the inside of the bulb. This is also sometimes visible around the front edge of the CRT screen.

One other pair of tubes some technicians have trouble separating are the 21YP4 and the 21AUP4, as they are almost identical except for the slightly larger face on the 21AUP4. The only other physical difference is that the 21AU/AVP4 has a large numeral "3" stamped on or molded into the bell. This actually makes it easier to distinguish these types from each other than other similar tubes. The same is true for the magnetic focus counterparts of these two tubes, which are the 21ZP4 and the 21AWP4. The numeral is molded on the bell of the 21AUP4.

Ī


Interchanging CRTs

The most usual interchange is between tubes of the same physical and basic electrical characteristics different types of focus. Most older type tubes have an electrostatic focus or magnetic focus counterpart, and these can be directly interchanged with very small effort.

When changing from electrostatic to magnetic types (see Chart I) supports must be used to hold the magnet snugly. Triad's YCl tapered rubber yoke clamp, which wedges around the picture tube neck is an example of such a support. To replace the magnetic type with the electrostatic type, remove the magnetic focus assembly and connect a jumper wire from pin 6 to pin 10 on the CRT base. Pin 6 may also be connected to a ground point on the chassis or a lower B + point than pin 10 for better focus if desirable. In most instances, a jump-

WILEY 🚺 BOOKS

Just a little SHAKY on your circuits? HERE'S THE CURE




JUST OUT 565 PAGES \$7.50

E. Norman Lurch is an Aero-Space Technologist with the National Aeronautics and Space Administration, and he has written the book on electric circuits for all fields. This one uses the same clear and logical techniques that you found in Lurch's "Fundamentals of Electronics." For the best information, check the book itself at a bookstore, or

> write for a descriptive brochure: JOHN WILEY & SONS, INC. 605 THIRD AVENUE, NEW YORK 16, N. Y.

> > - - - for more details circle 62 on post card

SAVE! Arrow Staple Gun Tackers Save You Time & Money!



Tapered striking edge gets into tight corners!

MODEL T-18 — For wires 3/16" and less in diameter. Loads {85} T-18 staples with 3/16" crown, divergent-pointed, of .050 wire in \(\frac{1}{2} \)" leg length.

MODEL T-25 - For wires up to 1/4" in diameter. Loads (85) T-25 staples with 1/4" crown, wedge or divergent-pointed, of .050 wire in 9/32", 3/8", 7/16" and 9/16" leg lengths.

SAFE!

Can't damage wire because staples automatically stop at right height! Won't even break 1/4" hollow glass tubing.

FAST!

Proved by test 10 times faster than old hammer method. Saves you 70% in fatigue and efficiency . . . saves many dollars a year.

HOLDS!

New staples get tremendous holding power from tack points that spread to lock themselves into thoow

- All-steel construction with lasting chrome finish.
- Jam-proof patented mechanism for con-tinuous, trouble-free operation.

Write for catalog and information.

| PROWFASTENER CO.. | NC. | NC

er from pin 6 to pin 10 is fast and satisfactory.

When the focus coil is removed, the resistance of the coil should be measured and equivalent 10 w resistor mounted neatly on the chassis.

To change from metal to glass tubes, no changes are usually necessary except a new anode connector for the lead require anode glass type; a slight compensation in mounting strap size may also be required.

One exception is the RCA 21 in. line. In these sets the mask must be taken out, part of the plastic rear supports cut away, and the rim slotted with a hack-saw, so that it will spread enough to accept the 21YP4 or 21ZP4.

In early 12 in. Zeniths, the 12LP4 will replace the 12UP4 with ease


One further extension of practical picture tube interchangeability is the obvious use of a similar type with larger physical screen size. The use of the 17BP4 or 17HP4 (with focus coil removed) as a replacement for the 16KP4 for example. In general, the only noticeable effect will be a "fuller" screen, with less or no border showing.

Similarly, the square cornered 21WP4 and 21XP4 can in most cases replace or be perfectly replaced by the 20CP4 and 20HP4. The 21AUP4 is an excellent replacement for the 21YP4 or 21ZP4 (with focus coil removed) and so on to almost unlimited substitution by changing masks, sliding yoke mounting assemblies back and forth and other obvious physical changes.

The short-necked 21FP4 electrostatic focus tube requires no ion traps and replace older types such as the 21CBP4. It also replaces the 21ALP4, and eliminates the ion trap; and will replace the 21AMP4 by removing the focus coil.

The 24AEP4, may be changed for the 24DP4 or the 24CP4 with the focus change. The 17BJP4 is a trap-less replacement for the 17AVP4 and so on. These replacements are listed in most interchangeability guides.

Later type tubes are all electrostatic focus types, and are pretty well catalogued as to interchangeability. These types are not commonplace enough to warrant working out complete practical interchangeability at this time.



more!

Harman-Kardon TROUBADOR offers more operating features, more application versatility, more value than any other transistorized mobile or portable public address amplifier.





Until you see and hear Troubador for yourself, the dramatic performance and economy benefits of this remarkable series may only be advertising claims to you. Here's why these amplifiers will satisfy virtually every rental, conventional or unusual field requirement:

THE TR-1 is a compact 15 watt amplifier ideal for fire, police, marine, sightseeing, ambulance, military, utility, construction, resort and other mobile or portable commercial uses where only low voltage D.C. power may be available from a battery or vehicle ignition system. Troubador gives you all the operating facilities you'll ever need-more than you ever expected! Separate channels for a low impedance microphone (no input matching transformer needed) and a music source (crystal or ceramic phono, tuner, tape recorder) ... with full mixing! A really useful tone control employing a 4-position filter network (normal/lo-cut/anti-feedback / hi-cut), to help overcome problems with program material, acoustics, speaker and microphone characteristics. Optional plug-in preamplifier with built-in, legitimate RIAA and NARTB equalization to accommodate any magnetic phono cartridge or tape head-and still be able to drive the amplifier to full output.

It draws only one ampere for full output on average voice or music program. Cannot be damaged by accidental application of incorrect battery polarity; operates on positive or negatively grounded vehicles. A solid-state converter is available to adapt the TR-1 for use on 117 VAC; locks to the side of the TR-1 to make it a combination AC/DC amplifier.

Morel A plug-in relay permits the amplifier to be turned on or off from a remote location, even from the microphone. There is an output to feed a tape recorder. In

addition to usual voice coil impedance outputs, a 25V constant voltage output makes adding or deleting speakers easy. And the TR-1 can be used free-standing, flush mounted, or with universal mounting brackets to affix it to any convenient surface.

THE TR-2 is a 30 watt amplifier incorporating all features and advantages of the TR-1, plus some unique others. It has two microphone channels; there are two music inputs on a fader control; individual boost-cut bass and treble controls; both 25V and 70.7V balanced and unbalanced constant voltage outputs as well as voice coil impedance outputs. There is space on the TR-2 chassis for a drop-in AC-to-DC converter. Provision has also been made for a special plug-in relay that automatically and instantly switches the amplifier over to a standby battery in the event of AC power failure. This makes the TR-2 a continuous-duty fail-safe amplifier especially suited for applications where uninterrupted communication is essential; ideal as an "emergency control" sound system. A combination cover and carrying handle makes the TR-2 as neat and easy to transport as a small portable typewriter.

Want more details? Send us the cou-

Want more details? Send us the coupon or, better yet, visit your authorized Harman-Kardon distributor and see for yourself.

Harman-Kardon, Inc. Desk ET-5 Commercial Sound Div. 55 Ames Court, Plainview, L.I., N.Y. Rush me the full Troubador story. Name		
Commercial Sound Div. 55 Ames Court, Plainview, L.I., N.Y. Rush me the full Troubador story. Name	Harman-Kardon, In-	c. Desk ET-5
Rush me the full Troubador story. Name Address	Commercial Sound	Div.
Name	55 Ames Court, Pla	inview, L.I., N.Y.
Name	Rush me the full T	roubador story.
Address		
	Name	
	Address	
CityState		
	City	State

arman kardon

A subsidiary of THE JERROLD CORPORATION ---- for more details circle 33 on post card

FREE STEREO KIT CATALOG

Have fun . . . save money . . . build the best! Now world-famous Scott stereo components come in easy-to-build kit form. You can build an FM Multiplex tuner, your choice of an 80 watt or 48 watt stereo amplifier, a preamp, power amplifier, and a speaker. Write for complete details.



* SCOTT

DEPT. 140-05

H. H. Scott, Inc. 111 Powdermill Road, Maynard, Mass.

Rush me your new Kit Guide and your Free 20 page "Guide to FM Stereo.

Nam	• · · · · · · · · · · · · · · · · · · ·
Add	**************************************
City.	State

Export: Morhan Exporting Corp., 458 Broadway, N. Y. 6.
Canada: Atlas Radio Corp., 50 Wingold Ave.,
Toronto

- - - for more details circle 49 on post card

ADVERTISERS INDEX

Admiral Corporation82
Aerogap Corporation74
American Telephone & Telegraph Co65
Amperex Electronics2nd cover
Antenna Specialists Co92
Arco Electronics, Inc28
Armco Steel Corporation55
Arrow Fastener Co., Inc96
Atlas Sound Corporation86
B & K Manufacturing Company57
Blonder-Tongue71
Bussmann Mfg. Company62-63
Castle TV Tuner Service82
Centralab, Electronics Div. of Globe-Union, Inc34
Clarostat Mfg. Company83
Cleveland Institute of Electronics 87
Delco Radio Division
EICO Electronic Instrument Co., Inc24
Euphonics Corporation 87
G. A. M. Electronics86
GC Electronics90
General Electric Company30
General Electric Company61
Harman-Kardon, Inc
ITT Distributor Products
Jensen Mfg. Company91
Jerrold Electronics Corp
Kester Solder Company68
P. R. Mallory & Co., Inc69
Mercury Electronics Corp. 72
2

J. W. Miller Company	76
Multicore Sales Corp.	78
North American Philips Company3rd com	ver
Nortronics Company, Inc.	80
Perma-Power Company	66
Philco Corporation	73
Radio Corporation of America Electron Tube Division	
4th cover, 26, 33,	67
RAC Sales Corp.	85
John F. Rider Publisher	.74
R-Columbia Products Co., Inc.	.78
Sarkes Tarzian Semiconductor Div	.95
Sarkes Tarzian Tuner Division	.27
H. H. Scott, Inc.	.98
Seco Electronics	84
Semitronics Corporation	.81
Sencore, Inc.	20
Sony Corp. of America	.29
Sprague Products Company	.25
Sprague Products Company	.93
Stancor Electronics, Inc.	.70
P. A. Sturtevant Company	.98
Triad Distributor Div.,	
Litton Industries	.88
Tung-Sol Electric Inc.	.77
Utica Communications Corp	
Volkswagen of America	.89
John Wiley & Sons, Inc	.96
Winegard Company58	-59
Xcelite, Inc.	.90
Zenith Sales Corp.	.75

"TORQUE WRENCH" MANUAL



- - - for more details circle 57 on post card

What's <u>Your</u> Lucky Number?

Whenever you write us about your subscription, please enclose the address label from your latest copy . . .

. . . or AT LEAST give us your address exactly as it appears on the label, including the code number. The code is your lucky number because it enables us to serve you promptly.

JOHN DOE 67 MIDDLE STREET HOMETOWN 3, OHIO 132-116-X-12XX9-14

ELECTRONIC TECHNICIAN

Ojibway Building, Duluth 2, Minnesota



Consider the Norelco Television Camera. Open, it exposes its secrets of ruggedness and long life: no tubes to burn out—just tough little transistors...pivoted side panels for easy inspection and repair in the remote event of a malfunction...room to accommodate the larger Plumicon tube, when available.

Closed, the Norelco epitomizes ease of operation by its stark simplicity. Missing are the standard adjustment knobs, because all

'(trimming' is done internally when the vidicon tube is installed. And since the camera adjusts automatically to light intensities as great as 1:15, it needs focusing only once, when the camera is positioned. From then on, just flip the on-off switch.

What else? The Norelco CCTV camera is compact (13" x 7" x 4") and weighs only 11 lbs. It will feed a signal to as many as 30 TV receivers without amplification. A complete

line of accessories is available for both manual and remote control operation.

Where is it used? Everywhere. For instance, factorles, banks, hospitals, stores, airports—to name just a few current uses.

Want to know more? See it perform at the May Parts Show, Room 519A. Or write to Dept. ET, North American Philips Company, Inc., 100 East 42nd St., New York 17, N. Y.

IN CANADA AND THROUGHOUT THE PREE WORLD, NORELCO IS KNOWN AS "THE PHILIPS





Critical inspections assure highest quality screen for RCA picture tubes

Because your customers judge a picture tube by its face, RCA makes certain that every Silverama® picture tube has a matchless complexion. Super-critical inspections at various stages of manufacture assure the virtually blemish-free television viewing surface your customers expect in an RCA Silverama.

At the screen inspection station in our Marion, Indiana picture tube plant (above), for example, an inspector uses transmitted light to check for pin-holes and other flaws in

newly applied phosphor screens. The most minute imperfection—even the slightest variation in screen texture, color or smoothness—is cause for rejection of the bulb.

Screen inspections using both ultra-violet and transmitted light are but one phase of the exhaustive battery of visual, mechanical, and electrical quality control tests each Silverama must pass. The object: to maintain a product you can recommend and install with confidence in your customers' TV sets.

Envelope inspection. Picture tube envelopes are polished, and given a series of acid baths prior to re-use that delicately etch the interior of the glass to restore it to the peak of its optical capability. Then they are thoroughly inspected to meet the standards of the original new envelope.





Screen inspection. Every completed Silverama is reinspected for screen quality and sharpness of focus at this special automatic testing station near the end of the production cycle. Each Silverama undergoes as many as 26 inspections before it is released for sale to your customers.

RCA ELECTRON TUBE DIVISION, HARRISON, N. J.



The Most Trusted Name in Television