

SHOW NUMBER

Why the Straight Line Condenser?

By HORACE V. S. TAYLOR

Reflexing a Loop Set

Nine Noises in Radio

From Hospital to Stage

A and B Broadcasting Stations

Radio in the Biggest Cathedral

YOU WILL UNDERSTAND THIS MAGAZINE --- AND WILL LIKE IT

A New England Publication

At Last! At An Unheard of Price!

A SURE FIRE

SUPER-HETERODYNE KIT

A Superadio Product



A
Superadio
Product

SUPERADIO KIT, \$17.50

MATCHED TRANSFORMERS—TUNED INPUT

EASY TO BUILD

EASY TO OPERATE

UNSURPASSED DISTANCE VOLUME AND SELECTIVITY WONDERFUL TONE

Kit Consists of:

- 1 Antenna Coupler
- 1 Oscillator Coupler
- 1 Special Variable Condenser
- 1 Tuned Input Transformer
- 3 Matched Intermediate Transformers

Hardware for Mounting Couplers

Booklet, With Diagrams and Full Layouts and Information

Manufactured by

DE WITT-LAFRANCE CO., Inc.

54 Washburn Avenue

Cambridge, Mass.


Sales Representatives:

Martin, Hartley and Foss Co.

99 Bedford Street, Boston, Mass.



VELVET CONDENSERS VERNIER AND DIALS



Made by the NATIONAL COMPANY, INC.
Exclusive Manufacturers of

The NATIONAL


Browning-Drake TRANSFORMER

Write for Bulletin 105 R. E.

NATIONAL COMPANY, INC., 110 Brookline St., Cambridge, Mass.

RICO-DYNE DE LUXE SET


(HAVING NEW STRAIGHT-LINE RADIO FREQUENCY CONDENSER)



Beautiful in appearance and still more beautiful in performance. Mahogany cabinet of classic design. Uses 5 UV201 A tubes with storage battery or UV199 tubes with dry cell batteries. There is room for the dry cell batteries in the cabinet. The De Luxe model contains a loud speaker with the famous MELOTONE Unit, which gives remarkably clear and loud reproduction. Sensitive, selective, non-oscillating. A tuned radio frequency set of the highest order at a remarkably low price.

Type B
De Luxe

\$75



MAKE FULL USE OF YOUR PHONOGRAPH

MELOTONE - "None Better"

Adjustable phonograph unit makes your phonograph a perfect loud-speaker

***7.50**

The Melotone Has All the Qualities of the \$10 to \$12 Units



THE NATION'S FAVORITE HEADSET

RICOPHONES — The Headset of Real Value

There is more quality, real honest-to-goodness quality packed into RICOFONES than you'll find in any headset at twice its price! Compare and see.

\$2.75

Manufacturers of the famous "RICO" straight line condensers, at \$1.75 each. The "Tropadyne" circuit is supplied free with every tuned "Tropaformer" that we manufacture for all long wave transmission. "Tropaformers" \$6.75 each. Dealers—write or wire for wonderful proposition.

RADIO	INDU	STRIE	S COR	PORAT	ION.
				YORK	

Gentlemen: I am enclosing \$	for the items ch	necked below.	Kindly ship at once.
PICO DVNF DE LUVE CET 424			

RICO-DYNE DE LUXE SET, \$75.	THE RESERVE OF THE PARTY OF THE
MELOTONE UNIT, \$7.50.	NAME
RICOFONES, \$2.75.	ADDRESS

RICO

for all Long Wave Circuits

RICO Products on this Page Will Improve Your Radio 100% TROPAFORMERS



The sensitivity, selectivity and volume obtained in all types of long-wave circuits depends entirely upon the intermediate frequency transformer. TROPAFORMERS have been specifically designed to meet the new scientific requirements of long-wave circuits. The TROPAFORMER combines transformer and condenser. The condenser is shunted across the secondary winding of the transformer, and by its use the transformer may be tuned to any definite wave length between 3,000 and 9,500 meters. Only in TROPAFORMERS will long-wave circuit users find these advantages, and these advantages are patented for TROPAFORMERS exclusively!

Free Mook-up of the Famous Tropadyne Circuit with Each Tropaformer Ordered.

DID YOU EVER BUILD A SET THAT GOT "COAST TO COAST"?

You Can with the RICO-DYNE 5-Tube Auto-Balanced Cellu-Weld Tuned Radio Frequency Kit \$38.75

Complete Knockdown Set as illustrated with full instructions how to build this marvelous set within a few hours.

Greatest Radio Value in History—This is What You Get:

1—Pair Ricofones. 1—Genuine Bakelite Front Panel, completely drilled and engraved. 1—Genuine laminated Bakelite Sub-Panel—with sockets already mounted. All mounting holes properly drilled. 3—Auto Balanced Tuned Radio Frequency Units—perfectly matched and balanced. 3—Beautiful 4-inch Dials. 1—Variable Grid Leak and .00025 M.F. Condenser. 1—4 to 1 Audio Transformer. 1—2 to 1 Audio Transformer. 1—.002 Fixed Mica Condenser. 1—006 Fixed Mica Condenser. 2—Single Circuit Jacks. 1—Filament Control Switch. 1—30-ohm Rheostat. 1—10-ohm Rheostat.

FOR THOSE WHO WANT TO BUY ONLY THE RICO-DYNE KIT

HERE IS JUST WHAT THEY WANT:

It seems unusual that with the tremendous volume, selectivity and distance-range of the Rico Auto Balanced set, it should be so simple to construct Yet, nevertheless, this is true. We have letters from fans who tell us that they constructed their Rico set within a few hours. The plans which accompany the Rico Kit are so simple that we believe this is so. Any beginner need only to read English in order to construct the Rico set. This Kit contains 3 Auto Balanced Tuned Radio Frequency Condensers. Inductance Units, factory matched, book of instructions and drilling template. You can't go wrong!



\$16.50

RICO-DYNE HAS SET NEW RECORDS IN RADIO!

for bliss!





SPONGE RUBBER

RICO FONEKUSHIONS

You'll know what real ear-phone comfort is when you use RICO FONEKUSHIONS. They are made of soft, pure sponge rubber, and fit any make of headphone. They are like soft, downy pillows for your distance-seeking

for better tuning



RICO STRAIGHT LINE CONDENSERS

in the old days, folks used horses. Now they can get as much power out of one auto as from 40 horses. It was all right, too, a few years ago, for folks to use the old-time condensers, but now, since Rico brought forth the RICO STRAIGHT LINE CONDENSER, which occupies two-thirds less space than the ordinary mesh plate type, everyone modernizes his set with the RICO STRAIGHT LINE CONDENSER.


Each of these Rico products means added pleasure and value to your Radio Set.

If Your Dealer Cannot Supply You-Use This Coupon. No Money Down!

RADIO INDUSTRIES CORPORATION

131 Duane Street, New York City

Please send me C. O. D. the following:Tropaformers, \$6.75Straight Line Condensers, \$1.75Ricofones, \$2.95Oscillating Coff, \$3Fonekushions, 50cMelotone Attachment, \$7.50.



Which is Better-

A Cheap Set for Cash---or A GOOD Set ON TERMS

?

The Good Set is Cheapest in the End

Bay State specializes on the better grade sets, like Radiola, DeForest, Adler Royal, Magnavox, and sells on Convenient Terms.

Write for information. Address Dept. A,

BAY STATE RADIO CO.

The House of Radio Service

116A Washington Street

Boston, Mass.

Extracts from a Few of the Many

LOVE LETTERS

FROM THE READERS OF "RADIO PROGRESS"

And Not One of Them Solicited

"The style of your magazine and its motto are so good." F. J. Porter, U. S. Patent Office, Washington.

"Your Mr. Trylor is the only writer whose work has been so clearly worded that I could get the idea with little effort. 'More power to him.'"

B. W. PERCIVAL, Lynn, Mass.

"We like Radio Progress, but don't see enough of it!"

H. S. Fraine,
of Doubleday, Page & Co., N. Y.

"Your magazine gives so much on the fundamentals of radio that I have decided to subscribe for it. Most people depend on this magazine to keep them instructed on the subject about which the publication deals. Very few buy books. I appreciate it very much and hope it will grow large." Dr. J. S. Cantrell,

Proprietor Snowwhite Eggfarm, Carthage, Mo.

"I like Radio Progress because its articles are clear and concise, especially those of H. V. S. Taylor."

A. A. Constein,

Ph. G., D. D. S., Upper Sandusky, Ohio.

"Radio Progress is the most interesting radio magazine I have yet seen, and strikes a happy medium between being too technical and ignoring technical explanation altogether. May 'you live long and prosper.'"

(Dr.) M. S. DELAND, State Hospital, Topeka, Kan. "Your magazine has a very pleasing presentation of its subjects without too much technicality, and understandable."

A. J. WERTZEL.

Vice. Pres. United States National Bank, Superior, Wis.

"Enclosed find 50c. for copies Nos. 9, 10 and 11 of Radio Progress to COMPLETE MY FILE, as I missed them while on my vacation."

FRANK HANUS, Cleveland, Ohlo.

"I like your magazine very much and hope you will keep up the good work in publishing such clean cut articles." E. T. Lewis,

Baltimore, Md.

"Interest in your progressive little magazine as well as the desire to obtain the special hookup number of Jan. 15th has prompted me to enclose," etc.

Corliss Gallogly,

Alden, Minn.

"I like your magazine very much."

John Gillman, Long Island City, N. Y.

"While your magazine may not have the bulk of some of your contemporaries the subject matter is excellent, being clearly written and accurate."

E. J. WAGNER, Chicago.

You Radio Manufacturers

Who want to advertise where you can make the largest sales for the smallest expense will never do it until you advertise in RADIO PROGRESS

There are more than 20,000 other readers like those above who are awaiting your announcements.

RADIO PROGRESS

8 TEMPLE STREET

PROVIDENCE, R. I.

RADIO PROGRESS

HORACE, V. S. TAYLOR, EDITOR

Volume 2

Number 15

Contents for

OCTOBER 15, 1925

	PAGE
THE OFFICIAL PROGRAM OF THE BROOKLYN SHOW	9
"A" AND "B" BROADCASTING STATIONS	13
NINE NOISES IN RADIO	15
WHEN THE SULTAN OF SULU SINGS	18
REFLEXING A LOOP SET	19
RADIO IN THE BIGGEST CATHEDRAL	23
FROM HOSPITAL TO STAGE	26
BUYING YOUR RADIO BY INSTALLMENTS	27
EDITOR'S LOUD SPEAKER:	
ALL ABOARD FOR THE SHOWS.	29
BIG CONFERENCE COMING	29
WHY THE STRAIGHT LINE CONDENSER?	31
AMERICAN RADIO RELAY LEAGUE	34
FONE FUN FOR FANS	35
U. S. BROADCASTING STATIONS	38

Harris Colonia	New York	Represente	tive			
SHELDON C. KNIFFIN	503 Fif	th Avenue,	New Y	ork-Phone	Murray	Hill 3149
	Western 1	Representat	ive			
W. T. DIEHL	30 Nor	th Dearborn	n Street	, Chicago-l	Phone Cer	itral 5410

RADIO PROGRESS is issued on the 1st and 15th of each month by the Oxford Press at 8 Temple Street, Providence, Rhode Island. John F. O'Hara, Publisher. Yearly subscription in U. S. A., \$3.00. Outside U. S. A., \$3.50. Single copies, 15 cents. Entered as second-class matter, April 4, 1924, at the Post Office at Providence, R. I., under the Act of March 3, 1879. Address all communications to RADIO PROGRESS, 8 Temple Street (P. O. Box 728), Providence. R. I. Title registered at United States Patent Office.

The publishers of this magazine disclaim all responsibility for opinions or statements of contributors which may at any time become subject of controversy.

A Lot of Entertainment for 15c

Everybody talks about "Modulation" these days. That is one of the pet phrases in describing the super-power waves, for instance. What does it really mean and how is it measured? A good article on this subject is written by Sadenwater in our next (November 1) issue, "What Do You Mean by Modulation?"

Most of us think of the Red Cross in terms of the late war. However, they are carrying on right now and they have pressed radio into service. You will want to know about the campaign they will conduct later on this fall. An interesting article by Griesemer, "Radio on the Job as Nurse," will give you the details.

Arnold's "Latest Styles in Switchboards" has a lot of interesting information about a new kind of board which is used in supporting the instruments in radio sending stations. Your electric light company, too, is probably considering this development, as it is being used by all sorts of electrical companies.

The big cry at this time is for selectivity, which will pick up distance even when your local broadcasters are on the air. If your present set does not tune out the nearby stations the way it ought to, you will find this construction write-up a great advantage to you. See "A Sharp Super-Selector Circuit," by Marx.

The tuner is what brings in the station you want to hear and keeps out all others. Many of these units have too much wire in them. How many turns should be used for best results? This subject is discussed at length with diagrams by Taylor in "How Much Wire on Your Tuner?"

It is not always the biggest stations that are heard farthest. There is one broadcaster with only moderate power located in the eastern part of the United States which has been heard for nearly half way around the globe. Some fascinating facts about the equipment and personnel of this little giant is described in "A Small Station with a Big Voice," by Vance.

The aerial is the dragnet which pulls in everything you want to hear. How many antennas are not all that they should be, and so waste the goodness of an expensive set? How to erect an antenna that will be a credit to your set is told by Standiford in "Putting Up a First-Class Aerial."

Parker is one of the patent lawyers who is not dull and dry. He has described a recent case of a tube which for patent reasons was suppressed by the government. See "Rolls Royce Tubes Can't be Bought" in our next issue.

The Two Outstanding Parts In Radio!

Give Low Losses and Amplification Without Distortion to Any Set

UALITY and distance are what a radio set must give. To insure Quality, amplification without distortion is essential. And to insure Distance, low losses are essential. That is radio in a nutshell.

People in whose sets Acme Transformers are used, are sure of hearing concerts "loud and clear" so a whole roomful of people can enjoy them.

The Acme A-2 Audio Amplifying Transformer is the part that gives quality. It is the result of 5 years of research and experimenting. It gives amplification without distortion to any set. Whether you have a neutrodyne, super-heterodyne, regenerative or reflex, the addition of the Acme A-2 will make it better.

To get the thrill of hearing distant stations loud and clear, your set must have low losses, for it is low losses that give sharp tuning to cut through the locals, and it is low losses that allow the little energy in your antenna to come to the ampifier undiminished. That's what the Acme condenser will do for any set. And it will do it for years, because the ends can't warp, the bearings can't stick and the dust can't get in and drive up the losses several hundred per cent.

The Acme Reflex (trade mark) owes its success and its continued popularity to these two outstanding parts in the radio industry, for low losses and amplification go hand in hand.

Use these two parts in the set you build. Insist on them in the set you buy.

Send 10 cents for 40-page book, "Amplification without Distortion"

WE HAVE prepared a 40-page book called "Amplification without Distor-It contains 19 valuable wiring diagrams. In clear non-technical language it discusses such subjects as Radio Essentials and Set-building; How to make a loop; Audio frequency amplifying apparatus and circuits; Instructions for constructing and operating Reflex amplifiers; How to operate Reflex receivers; Antenna tuning circuits for Reflex sets; "D" Coil added to Acme four tube reflex: "D" coil tuned R. F. and Reflex diagrams; and several more besides. It will help you build a set or make your present set better. Send us 10 cents with coupon below and we will mail you a copy at once.

ACME APPARATUS COMPANY

Transformer and Radio Engineers and Manufacturers DEPT. (AS), CAMBRIDGE, MASS.

SEND THIS COUPON

ACME APPARATUS COMPANY, Dept. (AS), Cambridge, Mass. Gentlemen:— I am enclosing 10 cents (U. S. stamps or coin) for a copy of your book "Amplification without Distortion."
Name
Street
City State





Acme A-2 Audio Frequency Amplifying Transformer



Acme Low-Loss Condenser

ACME ~ for amplification	AC	ME	~ for	amplif	ication
--------------------------	----	----	-------	--------	---------

RADIO PROGRESS

"ALWAYS ABREAST OF THE TIMES"

Vol. 2, No. 15

OCTOBER 15, 1925

15c PER COPY, \$3.00 PER YEAR

Brooklyn Second Annual Radio Exposition OCTOBER 17 to 24, 1925

Twenty-third Regiment Armory

Atlantic and Bedford Ave., Brooklyn, N. Y.

THE presentation of Brooklyn's Second Annual Radio Exposition this year gives evidence of the willingness on the part of local manufacturers, distributors and dealers to take an interest in the project and to further better relationship in the Radio industry.

The Management, under the guidance of Mr. Stephen T. Rogers, Managing Director, has endeavored to bring the manufacturer, distributor and dealer together so that they might meet under one roof, and thus give the radio buying public of Brooklyn an opportunity to see, hear and decide what radio receiving set or radio apparatus it should purchase to the best possible advantage.

The success of this Exposition, and any future ones which may be held in Brooklyn, is just as vital to the exhibitor as it is to the management, and so it is the sincere wish of everyone connected with this venture that the visitors who intend to buy radio this year give preference to those concerns who are here, ready and willing to serve prospective purchasers.

Consistent with the policy of the management to give Brooklyn, Queens and Long Island an opportunity to share in the educational and financial value of this Exposition, they have planned and brought to realization some very unique features, among which are:—

- 1.—A contest conducted by the Brooklyn Daily Eagle which will give, during the course of this Exposition, \$500 in gold, and radio sets valued at over \$3,000, contributed by some of the Exhibitors of the Exposition. These prizes will be given to the winners in the puzzle contest, which began on September 26 and continues daily.
- 2.—An amateur set building contest, conducted by the Brooklyn Daily Times, which has brought to this Exposition hundreds of home made sets and thus gives the young people of Brooklyn an opportunity to show how capable they are in building radio receivers. Prizes have been offered and will be awarded during the week of October 17 at the Exposition. This contest created intense interest and awoke a desire in many boys and girls to build their own sets.
- 3.—The erection of an up-to-the-minute broadcasting booth on the floor of the Exposition, so that anyone may see how broadcasting is conducted in the studio and may meet the leading announcers and radio stars.
- 4.—The exhibition of a model radio factory, so that the prospective purchaser may see how a set is assembled and the many fine points connected with the building of such an instrument.
- 5.—The offering to the visitors of prizes valued at many thousands of dollars. Among some of these prizes are radio sets manufactured by the Thermiodyne Corp., Marwol Manufacturing Company of New York, the Kismet Company, the Columbia Mantel Company, the DeForest Radio Corporation, Eagle Neutrodyne Receiver, loud speakers, batteries, phones, etc. Individual prizes are to be offered by some of the Exhibitors. The total of these prizes will probably reach about \$5,000.
- 6.—The building of a special loud speaker, hanging in the center of the Armory. This speaker took four weeks to construct and is a sample of what fine work can be done in radio. It was built for the Exposition by the Herzog Radio Corporation of 722 Atlantic Avenue, Brooklyn, N. Y.

..Program..

SATURDAY, OCTOBER 17

2:30 p. m.—Exposition formally opened by Borough President Joseph A. Guider.

3:30 to 4:30 p. m .—Special program by Station WAHG, Grebe & Co., Richmond Hill, N. Y.

7:00 to 8:00 p. m.—Reception by local distributors to their dealers.

8:30 to 9:30 p. m.—Special program by Station WAHG, Grebe & Co., Richmond Hill, N. Y.

9:30 to 10:30 p. m.-Entertainment by the Oracle Entertainers.

MONDAY, OCTOBER 19

2:30 to 3:30 p. m.—Dealers' hour.

3:30 to 4:30 p. m.-Program by Station WAHG, Grebe & Co., Richmond Hill, N. Y.

8:00 to 8:30 p. m.—Reception to prominent announcers, radio and stage stars.

8:30 to 9:30 p. m .- Program by Station WAHG, Grebe & Co., Richmond Hill, N. Y.

Dinner at the Hotel Commodore for Thermiodyne dealers by the Pyramid Motor Equipment Corporation representing the Thermiodyne Corporation of New York.

TUESDAY, OCTOBER 20

2:30 to 3:30 p. m.—Dealers' hour.

3:30 to 4:30 p. m.—Program by Station WAHG, Grebe & Co., Richmond Hill, N. Y.

4:30 to 7:00 p. m.—Demonstration by radio set manufacturers in the demonstrating room.

8:00 to 8:30 p. m.—Reception to invited guests at the booth of John W. Weber, Jr.

8:30 to 9:30 p. m.—Program by Station WAHG, Grebe & Co., Richmond Hill, N. Y. Entertainment by the Oracle Entertainers.

9:30 to 10:30 p. m.—Announcement by the management of prize winners.

WEDNESDAY, OCTOBER 21

2:30 to 3:30 p. m.—Dealers' hour.

3:30 to 4:30 p. m.-Program by Station WAHG, Grebe & Co., Richmond Hill, N. Y.

4:30 to 7:00 p. m.—Demonstration by radio set manufacturers in the demonstrating room.

8:00 to 8:30 p. m.—Special reception to well known celebraties, radio, stage and screen stars. Courtesy of Keane and Scott.

Entertainment by the Oracle Entertainers.

8:30 to 9:30 p. m.-Program by Station WAHG, Grebe & Co., Richmond Hill, N. Y.

9:30 to 10:30 p. m.—Announcement by the Management of the prize winners.

11

Program---Continued

THURSDAY, OCTOBER 22

- 2:30 to 3:30 p. m.—Dealers' hour.
- \$:30 to 4:30 p. m.—Program by Station WAHG, Grebe & Co., Richmond Hill, N. Y.
- 4:30 to 7:00 p. m.—Demonstration by radio set manufacturers in the demonstrating room.
- 8:00 to 8:30 p. m.—Reception by the management to public officials.
- 8:30 to 9:30 p. m.—Program by Station WAHG, Grebe & Co., Richmond Hill, N. Y.
- 9:30 to 10:30 p. m.—Announcement by the Management of prize winners.

FRIDAY, OCTOBER 23

- 2:30 to 3:30 p. m.—Dealers' hour.
- 3:30 to 4:30 p. m.—Program by Station WAHG, Grebe & Co., Richmond Hill, N. Y.
- 4:30 to 7:00 p. m.—Demonstration by radio set manufacturers in the demonstrating room.
- 8:00 to 8:30 p. m.—Entertainment by the Oracle Entertainers.
- 8:30 to 9:30 p. m.—Program by Station WAHG, Grebe & Co., Richmond Hill, N. Y.
- 9:30 to 10:30 p. m.—Announcement of winners of the Brooklyn Daily Eagle contest. Announcement by the management of the prize winners.

SATURDAY, OCTOBER 24

- 2:30 to 3:30 p. m.—Dealers' hour.
- 3:30 to 4:30 p. m .- Program by Station WAHG, Grebe & Co., Richmond Hill, N. Y.
- 4:30 to 5:30 p.m.—Demonstration by radio set manufacturers in the demonstrating room.
- 8:00 to 8:30 p.m.—Reception to contestants in the Brooklyn Daily Times contest at the Times Booth.
- 8:30 to 9:30 p. m.—Program by Station WAHG, Grebe & Co., Richmond Hill, N. Y.
- \$:30 to 10:30 p. m.—Announcement of winners in the Brooklyn Times contest, final announcement by the management of prize winners.

DIRECTORY OF EXHIBITS

List of Exhibitors, Second Annual Radio Exposition, Brooklyn, N. Y., October 17 to October 24, 1925:

A		В	
Name	Booth	Name	Booth
Adapto Cabinet Company American Bosch Magneto American Mechanical Laborator Amplion Corp. of America F. A. D. Andrea, Inc. Atwater Kent Mfg. Co.		Batteryless Radio Corp Battery Sales and Equipmen G. Boissenault Co., Inc Borough Hall Radio Compa Brooklyn Citizen Brooklyn Daily Eagle Brooklyn Daily Times	t Co. 168-169 50 ny 161 143 131 173-177, Inc.
		Brooklyn Standard Union .	

E. P. Campbell 192-7, Inc. Cardwell Manufacturing Company 130 Claratone Manufacturing Corp. 40 Columbia Mantel Company 132 Corwin Radiophone Sales Co. 136-137 D D Philco Storage Battery Company 11 Dictograph Products Corp. 124 Experimenter Pub. Co. 118-119 F Chas. Freshman Co. 170 Funk & Shore 128 G G Carod Manufacturing Corporation 140 A. H. Grebe & Co. 30 David Grimes Corporation 121 Hayes Products Corporation 121 Hayes Products Corporation 121 Hezzog Radio Corporation 121 Hayes Products Corporation 121 J A. Jenkisson 138 A. I. Namm & Son 177 Nassau Radio Mfg. Corp. 2 New York Times 113-11 Permier Radio Manufacturing Company 11 Pooley Cabinet Company 11 Premier Radio Corp. 12 Priess Radio Corp. 10 Pyramid Motor Equipment Corp. 208- R Radio Progress 16 Radio Sun Publishing Co. 221-2 Rossiter & Company 67-7 S Sattler Tool Company 20 G. J. Seedman Automotive & Radio, Inc. 30-44 Sherman Manufacturing Company 21 M. B. Sleeper 20 Speednut Sales and Service Co. 21 M. Spingarn 22 Splitdorf Electric Co. of N. Y. 13 Star Equipment Company 116-11 T Thermiodyne Radio Corp. 208-11, Inc. Tollner Electric Company 106-7-8-5 Tower Mfg. Co. 103	C	N
Cardwell Manufacturing Company 130 Claratone Manufacturing Corp. 40 New York Journal 45-5 New York Times 113-11	Name Booth	Name Booth
Claratone Manufacturing Corp. 40 Columbia Mantel Company 132 New York Journal 45 - 5	E. P. Campbell 192-7, Inc.	A. I. Namm & Son 171
Claratone Manufacturing Corp. 40 New York Journal 45 - 5	Cardwell Manufacturing Company 130	Nassau Radio Mfg. Corp 20
New York Times 113-11		New York Journal 45- 57
D		New York Times 113-114
P		To the town the control of the contr
De Forest Radio Corporation 124 Dictograph Products Corp. 123 Premier Radio Corp. 12 Premier Radio Corp. 12 Premier Radio Corp. 12 Priess Radio Corp. 10 Pyramid Motor Equipment Corp. 208-		P
De Forest Radio Corporation 124 Dictograph Products Corp. 123 Premier Radio Corp. 12 Premier Radio Corp. 12 Premier Radio Corp. 12 Priess Radio Corp. 10 Pyramid Motor Equipment Corp. 208-	D	Philos Storage Battery Company
Dictograph Products Corp. 123	De Forest Radio Corporation 194	
Priess Radio Corp. 10		
E Pyramid Motor Equipment Corp. 208-	Ziologiapii ziodatta Corp.	
Experimenter Pub. Co. 118-119 R Radio Progress 16 Radio Sun Publishing Co. 221-2 Rossiter & Company 67-7		
Radio Progress 16 Radio Sun Publishing Co. 221-2 Rossiter & Company 67-7 Chas. Freshman Co. 170 Funk & Shore 128 G	F C	
Radio Progress 16		R
Chas. Freshman Co. 170 Funk & Shore 128 G Carod Manufacturing Corporation 140 A. H. Grebe & Co. 30 David Grimes Corporation 39 H Hayes Products Corporation 127 Herzog Radio Corporation 121 J A. Jenkisson 138 Radio Sun Publishing Co. 221-2 Rossiter & Company 67-7 Sattler Tool Company 20 G. J. Seedman Automotive & Radio, Inc. 30-4 Sherman Manufacturing Company 21 M. B. Sleeper 20 Speednut Sales and Service Co. 21 M. Spingarn 22 Splitdorf Electric Co. of N. Y. 130 Star Equipment Company 116-117 Thermiodyne Radio Corp. 208-11, Inc. Tollner Electric Company 106-78-8 Tower Mfg. Co. 103	Experimenter Pub. Co	Padio Progress
Chas. Freshman Co. 170 Funk & Shore 128 G Carod Manufacturing Corporation 140 A. H. Grebe & Co. 30 David Grimes Corporation 39 H Hayes Products Corporation 127 Herzog Radio Corporation 121 J A. Jenkisson 138 Rossiter & Company 67-7 Sattler Tool Company 20 G. J. Seedman Automotive & Radio, Inc. 30-44 Sherman Manufacturing Company 21 M. B. Sleeper 20 Speednut Sales and Service Co. 21 M. Spingarn 22 M. Spingarn 22 Splitdorf Electric Co. of N. Y. 130 Star Equipment Company 116-11 T Thermiodyne Radio Corp. 208-11, Inc. Tollner Electric Company 106-78-8 Tower Mfg. Co. 103		Padio Sun Publishing Co. 221-22
Funk & Shore 128 G Garod Manufacturing Corporation 140 A. H. Grebe & Co. 30 David Grimes Corporation 39 H Hayes Products Corporation 127 Herzog Radio Corporation 121 A. Jenkisson 138 Sattler Tool Company 200 G. J. Seedman Automotive & Radio, Inc. 30-44 Sherman Manufacturing Company 218 M. B. Sleeper 200 Speednut Sales and Service Co. 218 M. Spingarn 222 Splitdorf Electric Co. of N. Y. 130 Star Equipment Company 116-117 Thermiodyne Radio Corp. 208-11, Inc. 70 Tollner Electric Company 106-7-8-9 Tower Mfg. Co. 103	F	Possiter & Company 67-77
Genote Manufacturing Corporation 140 A. H. Grebe & Co. 30 David Grimes Corporation 39 H Hayes Products Corporation 127 Herzog Radio Corporation 121 J A. Jenkisson 138 Sattler Tool Company 200 G. J. Seedman Automotive & Radio, Inc. 30-44 Sherman Manufacturing Company 218 M. B. Sleeper 200 Speednut Sales and Service Co. 218 M. Spingarn 228 Splitdorf Electric Co. of N. Y. 130 Star Equipment Company 116-117 T Thermiodyne Radio Corp. 208-11, Inc. Tollner Electric Company 106-7-8-9 Tower Mfg. Co. 103	Chas. Freshman Co 170	Rossiter & Company
Garod Manufacturing Corporation 140 A. H. Grebe & Co. 30 David Grimes Corporation 39 H Hayes Products Corporation 127 Herzog Radio Corporation 121 J A. Jenkisson 138 Sattler Tool Company 200 G. J. Seedman Automotive & Radio, Inc. 30-44 Sherman Manufacturing Company 215 M. B. Sleeper 200 Speednut Sales and Service Co. 216 M. Spingarn 225 Spitdorf Electric Co. of N. Y. 130 Star Equipment Company 116-117 T Thermiodyne Radio Corp. 208-11, Inc. Tollner Electric Company 106-7-8-9 Tower Mfg. Co. 103	Funk & Shore 128	S S
Garod Manufacturing Corporation 140 A. H. Grebe & Co. 30 David Grimes Corporation 39 H Hayes Products Corporation 127 Herzog Radio Corporation 121 J A. Jenkisson 138 G. J. Seedman Automotive & Radio, Inc. 30-44 Sherman Manufacturing Company 218 M. B. Sleeper 207 Speednut Sales and Service Co. 218 M. Spingarn 228 Splitdorf Electric Co. of N. Y. 130 Star Equipment Company 116-117 T Thermiodyne Radio Corp. 208-11, Inc. 30-44 Sherman Manufacturing Company 218 M. B. Sleeper 207 Speednut Sales and Service Co. 218 M. Spingarn 228 Total Equipment Company 106-7-8-9 Tower Mfg. Co. 103		
A. H. Grebe & Co. 30 David Grimes Corporation 39 H Hayes Products Corporation 127 Herzog Radio Corporation 121 J A. Jenkisson 138 Sherman Manufacturing Company 218 M. B. Sleeper 207 Speednut Sales and Service Co. 218 M. Spingarn 228 Splitdorf Electric Co. of N. Y. 130 Star Equipment Company 116-117 T Thermiodyne Radio Corp. 208-11, Inc. Tollner Electric Company 106-7-8-9 Tower Mfg. Co. 103	G	C I Seedman Automative & Padio Inc. 30.40
A. H. Grebe & Co. 30 David Grimes Corporation 39 M. B. Sleeper 20 Speednut Sales and Service Co. 21 M. Spingarn 22 M. Splitdorf Electric Co. of N. Y. 13 Star Equipment Company 116-11 T T Thermiodyne Radio Corp. 208-11, Inc. Tower Mfg. Co. 103	Carod Manufacturing Corporation 140	
David Grimes Corporation 39 Speednut Sales and Service Co. 216 M. Spingarn 223 Hayes Products Corporation 127 Herzog Radio Corporation 121 T Thermiodyne Radio Corp. 208-11, Inc. Tollner Electric Company 106-7-8-9 Tower Mfg. Co. 103		
H Hayes Products Corporation Herzog Radio Corporation J A. Jenkisson H M. Spingarn Splitdorf Electric Co. of N. Y. 130 Star Equipment Company 116-117 T Thermiodyne Radio Corp. 208-11, Inc. Tollner Electric Company 106-7-8-9 Tower Mfg. Co. 103		
H Hayes Products Corporation 127 Herzog Radio Corporation 121 J A. Jenkisson 138 Splitdorf Electric Co. of N. Y. 130 Star Equipment Company 116-117 T Thermiodyne Radio Corp. 208-11, Inc. Tollner Electric Company 106-7-8-9 Tower Mfg. Co. 103		
Hayes Products Corporation 127 Herzog Radio Corporation 121 T Thermiodyne Radio Corp. 208-11, Inc. Tollner Electric Company 106-7-8-9 Tower Mfg. Co. 103	н	Splitdorf Flactric Co. of N. V. 130
Herzog Radio Corporation	Haves Products Corporation 197	
T Thermiodyne Radio Corp. 208-11, Inc A. Jenkisson 138 Tollner Electric Company 106-7-8-9 Tower Mfg. Co. 103		Star Equipment Company 220 220
A. Jenkisson 138 Tollner Electric Company 106-7-8-9 Tower Mfg. Co. 103	recized Natio Corporation	T
A. Jenkisson 138 Tollner Electric Company 106-7-8-9 Tower Mfg. Co. 103		Thermindana Padia Corp. 908-11 Inc.
Tower Mfg. Co	A 7. 12.	
Tower rang. Co	A. Jenkisson	Tower Mig Co. 103
Twentieth Century Radio Corp 130-140		Twentieth Century Radio Corp 130-140
		I went let i century Radio corp.
Kelly & Phillips	Kelly & Phillips 104	U
Roger C. Kennedy		United Radio Service
Atoder Mag. Oorp.		Officed Radio Service
A. Kueger 147-8 v	A. Kueger 147-8	v
Valley Electric Company		
Valley Electric Company	L	Victory Flectric Supply Co. 101-111
Liberty Electric Corp	Liberty Electric Corp 123	Volton Battery Company 126
Volton Battery Company		Volton Battery Company
M W	M	w
Magneto Repair Company	Magneto Repair Company	John W. Weber, Jr., 17-20, Inc.
Marko Storage Battery Company 90-100 E. A. Wildermuth 110-120		E. A. Wildermuth
Marwol Manufacturing Corp 91-94, Inc.		
Masterench Corp. 102 Y		AND AND A CONTRACT OF A CONTRA
McPhilben Radio Corp 123-124 Y. M. C. A 86-87-96-97		Y. M. C. A 86-87-96-97

"A" and "B" Broadcasting Stations

High Standard Set by Government on Their Operation

By VANCE

WHEN someone slaps you on the far away and in that case would be disback and asks you how you are, may reply, "O, I am feeling Al." By is you mean that you are in the very est condition. But a broadcasting staion classed as "A" is not in the first

The government, through the Departseat of Commerce, has divided all the enders into 'two groups, "A" and "B." is quite interesting to see what the quirements are for each and what ad-

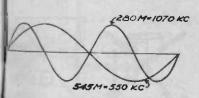


Fig 1. This is the Range of "B" Stations. The Relative Size of Power is Shown

rantage to the operator there may be in manging from one to the other.

No License Needed to Build

As a matter of fact, the present radio w does not require a license or permit you want to erect a radio station. owever, when your apparatus is all asembled and the aerial is up, you can make use of it until you get a ease from the department.

To be exact, section 1 of the Act to valate radio communication, dated 112, requires a license for radio stations sed for the transmission of signals hose effect extends beyond the State which they are made, or where intererace would be caused with the receipt messages or signals sent from outside

As a matter of fact, that last clause efers to any sending station even one thich can transmit for only a block. on see someone within that radius

turbed by the interference.

Permission for Reports

At present what is called limited commercial licenses are issued for broadcasting stations for sending out U. S. Government reports, such as market and crop estimates and weather forecasts, sermons, news, entertainment, lectures, and such matter. If you desire to broadcast the Government reports, permission to do so must be obtained from the Chief of the Bureau of Agricultural Economics and Chief of the Weather Bureau, Department of Agriculture, and when the Department of Commerce is informed by these bureaus that this authority has been granted, such authority will be incorporated in the license.

The rules require that broadcasting stations are to be operated by a person holding a commercial second-class license or higher. This operator must listen in all the while the transmitting station is sending, in order to receive any notice of interference being caused by the operation of the transmitting station.

Supervisor of Radio, of the particular District in which the station is located. This application is sent in after the equipment is all crected and ready for operation. Then the supervisor sends an inspector to look over the plant and if everything is according to rule, the Department may issue permission to broadcast on a certain assigned wave frequency.

However, it is not at all sure that any more stations in a given locality will be able to get their wave. Indeed, the Bureau has recently been sending out a letter to those thinking of putting up new stations which contains a paragraph as follows:

Every Wave is Taken

"Should you contemplate the erection of a broadcasting station, the Department considers it advisable that you be informed as to the wave situation. At the present time all of the broadcasting waves are assigned and in use and should you erect a station no assurance can be given you that a wave assignment will be available for use by your station."

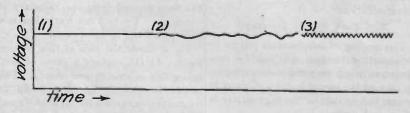


Fig. 2. The Large Station Must Have Power Like (1); Irregularities Like (2) and Commutator Ripple (3) Are Barred

Preventing Jam for SOS

ship in distress is put on the air, the instant it is heard the broadcasting station must shut off its power so that it will not jam the distress call and prevent its being heard by other ships who might go to the rescue.

When a license is issued it runs for Another thing, if an SOS call from a only a year after which it must be renewed. This provision is a wise one and allows the Government to keep a restraining hand on the activities of the senders. If they have been on the ragged edge of breaking the law, it may be hard for the Department to convict In order to get permission to send, it them and take a license away, but when hight be listening to a program from is necessary to apply for a license to the the year is up it is a simple matter to refuse to renew the license unless the offending station shows evidence that it

They Cannot Charge for Broadcasting

Stations which do broadcasting are not in the same division as those which send out code messages. In the first place, broadcasting stations are not open to public service and are licensed only for a specific service as defined in the license. Senders of this class must not transmit to, or accept public messages from, other stations. No rates or payments are authorized.

Licenses of this class are required for all transmitting radio stations used for broadcasting news, music, lectures. church services, Government reports, and such matters, and do not permit the

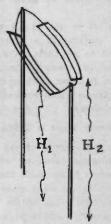


Fig. 3. Aerials Must be Guyed so They Will Not Swing Like This

transmission of private or commercial communications.

May Read Special Telegrams

The reading of telegrams or letters by broadcasting stations will not be construed as point to point communication so long as the signer is not addressed in person and so long as the text matter is of general interest.

It's too bad in a way that this exception is made. Probably you have been annoyed from time to time with the lengthy reading of telegrams from Tom, Dick, and Harry, all saying about the same thing-"Concert coming in fine. Modulation perfect." However, the good sense of the studio directors has largely ruled out this annoyance. No testing or experimenting is authorized in broadcasting stations between the hours of 10 a. m. and midnight, local standard frequency current to vary accurately

time. Furthermore, if a sender interferes with the reception of time signals or weather information by marine service, it must remain silent while such signals are being transmitted.

Small Power, Fast Wave

There are two different kinds of broadcasters as we have noted. The smaller, or weaker is called the Class A" and the larger "B." Class "A" licenses will be issued to stations equipped to use power not exceeding 500 watts in the autenna, and will be assigned a wave between 1,460 kc. (205.4 meters) and 1,080 kc. (277.8 meters.)

Where more than one station of this class are licensed to use the same wave frequency in the same city or locality a division of time will be required if necessary.

A license will not be issued for a station in class "B" unless it complies in every respect with the following specifications:

Range of Class "B" Waves

Wave Frequency-The waves between 1,450 and 550 kilocycles (280.2 and 545.1 meters) may be assigned for the use of stations of this class, which must be free from harmonics. Whenever necessary. the use of a coupled circuit transmitter will be required. The relative speeds of Fig. 4. Mechanical Reproduction is these two limits appears in Fig. 1.

Power-The power supply must be dependable and non-fluctuating. The minimum required will be 500 watts in the antenna and the maximum must not exceed, 1,000 watts, unless special authority has been secured from the Secretary of Commerce. Up to 5,000 watts has now been permitted in some cases.

Fig. 2 shows the idea of this requirement. At (1) appears a curve of voltage which is smooth and steady. This is what is required. At (2) is shown the fluctuating wave which may be caused by harmonics or may be due to the chattering of a poor contact. At (3) is a slight ripple which is occasioned by the commutator of the generator supplying the voltage as it passes underneath the brushes. In this way it is insured that no distortion of the tone will result at the sending end.

Must Follow Audio Waves

Modulation-The system must be so arranged as to cause the generated radio according to the sound impressed upon the microphone system.

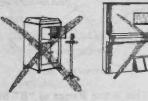
Spare Parts-Sufficient tubes and other material must be readily available to insure continuity and reliability of he announced schedule of service.

Antenna-The antenna must be so onstructed as to prevent swinging. Such action would probably cause a change in wave frequency (Fig. 3.)

Signaling System-Some adequate and dependable system must be provided for communication between the operating room and the studio. Otherwise there might be trouble in control.

Studio-The radio equipment in the studio must be limited to that essential for use in the room. The room must be so arranged so as to avoid sound reverberation and to exclude external and unnecessary noises.

Programs-The programs must be carefully supervised and maintained to



Forbidden at Class "B" Stations

insure satisfactory service to the public. No "Canned" Music Allowed

Music-The use of mechanically operated instruments is prohibited. Only the class "A" stations may use phonograph and player piano (Fig. 4.)

Division of Time-Where two or more stations in Class "B" are licensed to use the same wave length, a division of time will be required if necessary.

Licenses issued for the use of waves between 1,450 and 550 kc. specifically provide that any failure to maintain the standards prescribed for such stations may result in the forfeiture of the Class "B" privilege and relicensing of the station to use a wave in the class 'A" band.

The possession of a "B" license is so valuable in these days that there is no danger that stations will forfeit their rights if they can possibly avoid it. There are any number of broadcasters now waiting to jump into the "B" waves as soon as there is a vacancy.

Nine Noises in Radio

How to Filter Them Out and Get Through Only Music

By Service Department, Freed-Eiseman Radio Corp.

VOU have probably heard that old I comundrum, "What makes more ioise than a pig under a sty?" The aswer used to be, "Two pigs." Now-aays the best reply is "a poor radio set." Radio reception has not yet reached int fool-proof stage where it is only secessary to turn a switch to secure entinuous satisfactory production: Per-

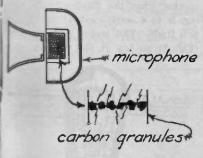


Fig. 1. If the Pieces of Coal Are Packed in Badly a Squealing is Heard

aps it never will. A little thought bust be used when tuning in.

Horn Belches Blast of Noise

How many times have you looked forard to some broadcast program of articular interest, only to be greeted y a flood of jumbled harshness belching om the horn of the loud speaker. It sterferes with the program, it grates pon the nerves of the listener, and tries he patience of those people who desire mality reception unaccompanied by this objectionable noise.

By understanding the reasons for the arious noises, you may obviate disappointments and get a quality of tonal value that will be a continual delight. let us consider the sources of these

First, we have the studio noises, which may be defined as those which originate t the broadcasting station. Noisy nicrophones cause a steady hiss which often blurs the voice of the artist.

It Squeezes the Coal

The trouble is usually caused by a poor condition of the tiny carbon granules inside this unit. When working properly the current through the particles is constant until a sound strikes the diaphragm. Then the vibration of this metal disk alternately squeeze and release the little lumps of coal and in this way vary the resistance and so the current through the microphone. If the arbon particles become too closely packed, or on the other hand, they get too loose (Fig. I), a noisy condition will result, which of course, is broadcast and picked up in your receiver.

Another trouble, which is becoming more common is the disturbance which accompanies outside pick-ups. was when all the numbers were performed right in the studio of the broadcasting station. Of course, this required the artists to be present in person. It also prevented sending out programs like big conventions and the broadcasting of games and athletic events. The modern station, however, uses a great deal of outside material.

Pick Up Power Pulsations

To do this it is necessary to have telephone wires connecting the studio with

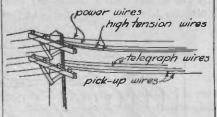
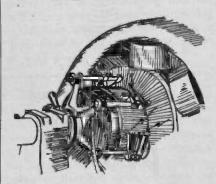


Fig. 2. Out-of-Town Programs Must Fight for Right of Way

the place where the event is occuring. The telephone companies have been very accommodating in this respect and are willing to furnish lines which have been found extra good and free from noise for such a purpose. However, even at expense, as well as for some other rea-

that the wires carrying the pick-up must run sometimes miles at a time in parallel with power wires, high voltage feeders, and telegraph circuits. By transposing the line, that is by interchanging the position of the lines on the cross arms this outside disturbance is much reduced, but it still is apt to be present. to some extent.



Jig. 3. Commutator Noises Are Often Heard in Plate Voltage of Sending Tubes

Another source of sound is shown in Fig. 3. When a station throws the switch connecting its oscillator to the sending aerial, you are apt to know of he fact if you are listening in, tuned to that particular wave. Of course, the carrier itself has such a high speed of vibration that it is way above the audipility of any human ear. However, a sort of irregular hum is heard. This is oftentimes caused by the commutator ripple which is generated in the plate upply of the sending tubes.

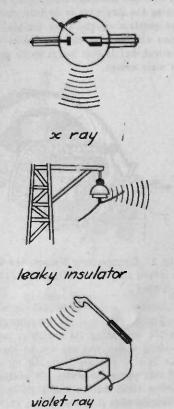
Catch Hum in a Filter

This is illustrated in Fig. 3. The remedy for such a condition of course, lies with the broadcaster. Many stations have put in a storage battery supply which completely gets rid of the commutator effect. Such a set of storage "B" batteries runs up into thousands of dollars and to avoid this very heavy

sons, many stations stick to their generators but use a filter system of coils and condensers to cut down or remove the objectionable hum.

The noise from the carrier wave is easily identified by the fact that in signing off after the announcer says "Good-night," you still hear this roughness or grating noise. A second or two later it suddenly disappears. This occurs when the operator pulls the switch which takes the oscillator off the aerial.

Noise contributed by the "ether" (which filis all space) may be defined as those sounds which are caused by elec-



Here Are Three Causes of Powerful Disturbances

trical disturbances between the broadcasting station and the receiver itself. In this group are found the disturbing influences of high tension power lines, violet and X-ray machines, leaky transformers, electrically operated elevators, sparking motors and generators, trolley and elevated railway systems and telephone and telegraph wires, Fig. 4. Electrical impulses from these undesirable sources usually occur at short wavelengths and are picked up by sensitive receivers.

Static also comes in this "ether" class and is more or less prevalent throughout the summer months. Many satisfactory programs are suddenly broken up by a series of unfamiliar clicks, and in many cases are interrupted entirely for short periods. Such bad cases of static are often the product of a thunderstorm (Fig. 5) somewhere within the receiving range of your radio set. However, even on days when there is no electrical storm within a radius of 1,000 miles you may be bothered by static disturbances, especially in summer time.

Poor "B" Battery Noisy

In another class are the noises which are caused by the receiver itself or by the equipment which is used in connection with it. Poor "B" batteries become noisy and are usually the cause of a high pitched sques! when the receiver is operating on the second audio stage. These batteries should be discarded when they become noisy. Such sounds are caused by a defective contact somewhere in the connections between cells, Fig. 6. The Bureau of Standards reports that old age or use alone will not make a battery noisy, but that dry cells often develop poor contacts, when they get old.

Noises are sometimes caused by the vacuum tubes themselves. While correct in appearance, it sometimes happens that their internal elements are not rigidly supported, and any disturbance in the vicinity of the receiver may cause these elements to vibrate. This defect in construction produces a bell-like sound which may build up in volume and drown out the program. This may be overcome by shifting the tubes about in the sockets until a satisfactory com- take up the oscillations and the shaking bination is found. One tube looks just of the grids inside the tubes may give like another, (Fig. 7) but such shifting out a further electrical wave which is

around will soon convince you that they are not exactly alike in their internal

A somewhat similar sound is sometimes caused by placing the loud speaker on top of the receiver or by pointing the horn in the direction of the radio set,



Fig. 6. Poor Battery Contacts May Be Hidden Under the Wax Top

This may be remedied by a slight change in the position of the horn. The whole speaker when the diaphragm is vibrating, is to a certain extent set into motion itself. This makes it dance around (Fig. 8) on top of the receiver and in

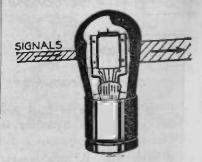


Fig. 7. Signals Should Go Through As Shown

this way it sets the latter into similar vibration. If the tubes inside are not carefully supported on springs, they will





Fig. 5. Bad Static Usually Comes From a Thunder Storm Somewhere in Range

converted into sound at the same fremency of vibration. This again goes



This is How it Seems to the Set With Speaker on Top

wound the circle and so keeps adding m until the set howls.

It sometimes occurs that resting the

light one) or even pointing it in such a way that the panel on the set picks up the air vibrations, will cause the same sort of howl. The remedy, of course, is either to spring-support the tubes or else relocate the horn.

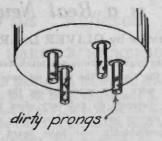


Fig. 9. If the Solder on Tips is Corroded, Clean it

Dirty Prongs Make Noises


Noises are also caused by dirty prongs of vacuum tubes or by sockets which do not make perfect contact, Fig. 9, These peaker on the same table (if it is a noises may be overcome by sandpaper- after he dies.

ing the prongs of the tubes or by bending up the spring contacts of the tube sockets.

While some of these causes of noise, which have just been mentioned can be overcome only by the sending station, and some are the fault of nature itself, still care on the part of the listener will often reduce the interference. If you will bear these points in mind, you will quite likely be able to improve your own installation.

Tuned by Dead Hand

S. R. Kimball, a rancher in San Feranndino Valley, Cal., recently placed at order with an undertaker in Los Ange es for a \$1,200 steel coffin equipped with a radio receiving set. Kimball explained that he is convinced that the scul lingers near the body until the day of judgment, and that he will be able to "hear what is going on in the world"



"THE PIONEER BROADCASTING STATION"

You have all heard KDKA, East Pittsburg, any number of times. Do you how how this station looks? Here is a photograph showing the building located at the foot of the four masts, which support the aerial.

They are wooden poles and are guyed each by a single wire. If you look closely you will notice that the guy wires are broken up by four insulators each, The aerial itself is of the bird cage type, with several wires arranged in parallel around ring separators.

Behind the roof of the building appears the vertical rod which serves for the derial in the high frequency (short) wave broadcasting, which has been heard very great distances. This plant is located at East Pittsburg, but the studio is in Pittsburg, twelve miles away.

CHINA-CHILE-CALIFORNIA-CONNECTICUT

A roundabout path that furnishes ome new records in the way of distance work for amateur radio communication was pursued by a message from Chefoo, China, to Hartford, Conn. It made its way via Chile and California. The mcssage started at radio station NUQG on board the U. S. S. Pillsbury at Chefoo, and conveyed the congratulations of the radio men on that ship to the headquarters of the American Radio Relay League at Hartford for the work of the league in the development of fast wave communication.

The first lap covered by the message came as a startling demonstration of the efficiency of fast oscillations. Senor Edmundo Guevara of Vilcum, in the southern part of Chile-almost 12,000 miles around the earth from Chefootook the message from the operator on the Pillsbury. To prove that direction had little to do with the result, Guevara then cast about in the ether for an American radio amateur to pass the message along.

Station 6JP, owned and operated by O. Roediger of San Francisco, was the first to answer the call of Chile, 1EG, and Senor Guevara passed on the message to Roediger, who in turn sent it to headquarters in Connecticut.

When the Sultan of Sulu Sings

Frank Moulan of the Popular Capitol Gang is a Real New Yorker

An Interview by OLIVER D. ARNOLD

UESTION-What is the rarest Sunday night, there is not much danger the foremost comedians, Frank Moulan, stage! Answer-A real New Yorker. And yet our story deals with one of these rare birds.

thing to be found on the New York that the dials of the radio set have become worn very much during the evening-listeners do not very often tune this station out to get something else. If you have listened in to WEAF, New So undoubtedly you have heard the York, or any of its eleven satelites on a bright and catchy songs of one of Chose Parents to Fit

Many fans have wondered how he could be at the same time so bright and vivacious and yet do such serious singing of real merit. This is easy when you know that one of his parents was French, the other Scotch. Thus we see at a very early date that young Frank displayed great foresight in his choice of parents.

When he first began to cast longing glances at the long trousers in the clothing windows he became a choir boy in Trinity Church, N. Y. "I liked to sing," says Mr. Moulan, "and there was lots of fun with the other choir boys, but I had a rotten voice. However, I managed to hang on to this job until my voice changed." Judging by the way he sings now it seems likely that modesty in regard to his voice has somewhat clouded his veracity.

Made a Savage Beginning

His success with his first venture decided the young man definitely to follow the stage for a career. We see him first at 22 with his hat in his hand knocking at the private door of Henry W. Savage, who operated the Castle Square Opera Company. After hearing a few songs and getting the personality of the singer it did not take Mr. Savage very long to offer a contract to the young comedian.

"Don't say that a comedian can't stick with one company more than a year or two," remarked Mr. Moulan. "I know that many an actor shifts every little while because the company fires him out. And many another has the artistic temperament developed to such an extent that he quits a production just on a whim. But I stayed with the Castle Square Company for five years in succession. That's a pretty good record for these days. We played not

Continued on Next Page



Fig. 1. This Man Caused a Fight in Court Between Two Big Producers

Reflexing a Loop Set

How to Build a Non-squealing Set With Reflexed Radio

By HARRY A. NICKERSON

LIAVE you ever tried your hand at a out of contact with the crystal, provided | across the secondary of the first audio ie set does not work right when finsied this makes it harder to locate the

The reflex receiver, which will now be iscribed, uses at least three tubes and one of the few real loop sets which te worth while.

Main Trouble with Reflex

One of the chief troubles of this style hook-up is the howl which is oftenmes heard continuously. However, a method of curing the howl was discoveted a year or so ago.

This sound (due to coupling between transformers, etc.) in many reflex sets may be heard when the cat whisker is

reflex set? It is not so easy to steps are not taken to eliminate it. This transformer. bild, since the amplifier tubes carry method (Fig. 1) is to shunt the secondmusic a couple of times-once at any of both first and second stage audio

Set Should be Dead

In a well huilt radio, with potentioadio and then at audio frequency. If transformers with a .00025 Mf. fixed meter arm at "full" positive (right hand

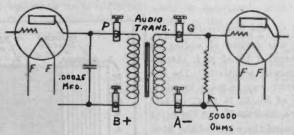


Fig. 1. The Essential Change Here is the .00025 Condenser and the 50,000 Ohm Resistance

mica condenser, connecting in each case side), no howling should be heard, even the outermost winding of the secondary with the crystal out of adjustment. A to the grid of its tube. Then a fixed leak of 100,000 ohms (or even more), grid leak of 50,000 ohms is also shunted provided it cures the tendency to howl,

WHEN THE SULTAN SINGS

Continued from Previous Page mly in New York, hut also Chicago and s far West as St. Louis."

Struck Twice in Same Place

A clever comedian is needed to bring at the best points in a catchy musical how. "The Arcadians" was this kind a play. One man that we know of the had a two-day business trip to New York happened to pick this musical medy to entertain him the first night. Mr. Moulan was so effective and the how so delightful that the other night was spent in the same theatre.

Another great success was the "Sulun of Sulu." Playing a title role Mr. Moulan looked so much like Napoleon that he was asked to take the leading pert in the play by that name, by no less an authority than Florenz Zeigfeld. However, Henry W. Savage, realizing that Mr. Moulan was not twins and that such an engagement would mean

propriate that the "Sultan of Sulu" should take Napoleon's place

What the Judge Said

The matter finally came up in the courts of New York City. The presiding judge after much deep thought handed down the edict that the "Sultan of Sulu" belonged to the Savage Tribe and not to the Napoleon Courts.

Other important plays in which our Star has appeared with glory to himself and great pleasure to his audience are "Humpty Dumpty" (a Drury Lane Spectacle), "Grand Mogul" and "Queen of the Movies," three productions of Klaw and Erlanger. Charles Frohman's "The Siren" gave him another opportunity to spread himself.

St. Louis is a lucky city. Among other things to its credit is the fact that they have a municipal opera and furthermore that the management of it has that he must leave his old company, been able for four years to close with improved.

naturally objected. It did not seem ap- | Mr. Moulan to play leading comedy roles. The St. Louis theatregoers have been loud in their applause of his sing-

This Was Inevitable

A year and a half ago Roxy of the Capitol Theatre first met this talented artist and the inevitable immediately happened-he joined the Capitol Gang. Since then he has made millions of fans happy with his catchy songs.

Almost every one has a secret grievance," we said to Mr. Moulan. "What may yours be?" "Yes," he sadly replied, "I have a secret sorrow which is gnawing at my heart. I have always been cast as a comedian, but I want awfully to play drama. However, no producers will let me."

From what we have seen and heard, we are very glad that his ambition has not yet been gratified, as every one will agree that his specialties, as broadcast every Sunday evening, could hardly be would give slightly greater volume than the 50,000 ohm leak. When the loop connections are removed, the set should be dead except possibly for a little 60cycle hum and a slight rushing noise.

The set which was developed in the laboratory, and which formed the basis of this article, used Acme transformers. However, most of the ideas advanced and the hook-ups would be just as suitable for use with instruments of other manufacturers.

Using the "R2" radio frequency transformer in the Acme four-tube set, as in most iron core untuned r. f. transformer sets, there is a lack of selectivity where powerful local broadcast stations are operating.

How to Add Selectivity

A method was devised of adding an additional stage of tuned r. f. thereby giving all desirable selectivity. The aircore transformer may be made by winding 55 turns of No. 22 D. C. C. or Litz wire on a three-inch tube, with ten turns at one end spaced the width of the wire, wound directly over the secondary, with two layers of wrapping paper between. The "toroformer," a toroidal wound coil, specially developed for use in this position in the Acme, gives excellent results without the necessity for taps in the primary. By using the "home made" transformer, control of selectivity as well as of tendency to oscillate is to be had by varying the number of turns of the primary in use, and the gain in selectivity over the four-tube set is truly remarkable.

With the four or five-tube reflex, a three-foot loop usually gives sufficient volume to operate a loudspeaker even on distant stations. For increased volume a large loop may be used, or an outdoor antenna with the usual variocoupler for tuning purposes. With the outdoor antenna, the pick up is so great that the set digs pretty well down into the "noise level" and unless coupling is kept loose, selectivity may suffer. While this hook-up is inherently very quiet, if you feed it noise, its high amplifying properties will produce the noise, amplified. A short antenna of 15 or 25 feet used in conjunction with a small loop will also increase volume.

A Sharp Zero Position

The loop inductance, with a good .0005

should be about .16 millihenry in order properly to cover the broadcast band, The minimum position of the loop, which is the direction in which it points when the signals from any given station fade out practically or quite to zero, is always sharply defined. A shift of a few degrees either way will make the station come in much louder.

The maximum loop direction, however, is not very well defined. You can point the coil anywhere over an arc of 15 or 20 degrees without noticing much change in the loudness. This is a very desirable feature since to surpress some particularly loud local you must point it directly at the unwanted sender, and it certainly is an advantage that the sta-

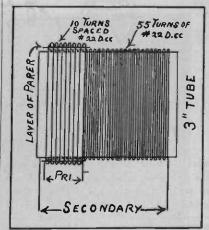


Fig. 2. The R. F. Transformer Can Be Wound at Home. The Primary The R. F. Transformer Can Turns Are Spaced.

tion you are desirous of picking up need not be just at right angles in order to be heard with practically maximum vol-

South, West and North

Thus, with loop fixed in approximately an east and west direction, without antenna or ground, the writer in Boston, on the same evening, has heard stations in Miami, Oakland (Calif.) and Toronto, while local stations could be excluded easily.

The bigger the loop, the greater the pick-up and also the apparent loss in selectivity. For selectivity with a threefoot loop with four-tube reflex, the following hook-up is suggested (Fig. 3).

Here the loop is divided into two equal parts by a tap at the center. It is this latter that runs to the grid of the first radio frequency tube. The tunvariable condenser shunting the loop, ing condenser is in parallel with the tector, makes a great difference in the

entire loop through the two outside leads. One of these (either will do) runs to the arm of the potentiometer which is bridged across the filament. This latter is used to adjust the grid bias to the proper value.

Making it Much Louder

A great increase of signal strength is generally noted when one side of the loop is grounded or connected to a short antenna. This connection should not be made to the lead from the loop which connects to the grid of the first r. L. tube, but tried to cither side of the "A" battery.

It will be noted that the first or left hand tube in the standard Acme three or four-tube hook-up is not reflexed. It is comparatively easy to substitute for R2, the aerial coupling coil, a tuned r. f. transformer. From 50 to 65 turns of honeycomb, or a similar coll, is suggested as the secondary of this transformer, over which is wound say 15 turns, tapped at say 2, 5, 9 and 15, permitting use of 2 to 15 turns in the primary. The inner turn of the honeycomb would then be connected to the grid.

Doughnut Coil is Good

The use of a coil having a small field is desirable here so that one of the special Toroidal wound or doughnut coils made by several manufacturers gives good results in this position. Of course the secondary of this coil is tuned by a .0005 Mf. variable condenser (another control). It will be found that with three controls, oscillation springs up rather unpleasantly, but just the right combination of tuned r. f. transformer will give better selectivity with good volume. In using this tuned r. f. transformer, it is suggested that tuning be started using a few turns in the primary and then this number increased until further turns produce oscillation.

Note that the potentiometer in this type of reflex controls the grid bias of the first r. f. or left hand tube only. When stations are coming in well, this potentiometer control is not especially critical. A grunting sound or a violent squawk seems to be an inseparable accompaniment of many sets of this type, when the set goes into oscillation. It will be found that the voltage of "B" and "C" batteries, and especially the resistance of the crystal used as a de-

quality and intensity of this oscillation noise. Most any sensitive crystal will work in this hook-up. A good crystal is of the semi-adjustable type, and permits a very light contact of the catwhisker on the galena, and at the same time maintains this contact fixed. A % or 1 microfarad (mfd.) fixed conlenser across the "B" batteries often darifies reception somewhat.

Checking Up the Tubes

The set is rather particular about tabes. The double duty placed upon them seems to require that the storage intery type be used, such as UV 201-A C 301-A. Of course the new "X" ase tubes are just as good. It is well to test tubes when first purchased and frequently thereafter during use. If you fad that you must turn the rheostat all be way "on," it generally indicates one more defective tubes.

Bad hand capacity effects when, in taning, your hand is changed in its position, generally indicates one of three possibilities-(1) one or more poor tubes; (2) a break in the winding of the potentiometer, or (3) a reversal of the leads to the crystal detector. A low "B" battery requires jockeying with the filament rheostat. The difference in volume with 90 volts as compared to 67 is very marked. Many fans turn the rheostat to full "on" and pay for their folly in tubes quickly exhausted. A test with & good voltmeter across the filament binding posts on the sockets of the tubes is the best way to determine whether, for example, a UV 201-A is receiving its rated five volts of filament voltage. When three such tubes are being used, the rheostat is turned about threefourths the way on, and with four tubes, five-sixths or slightly less distance. This will give the approximate five volts required.

Plugging in the Phones

As an experiment, the phones may be connected in shunt across the primary of either of the first two or left hand audio transformers, thereby "listeningin" on the output of three stages of r. f. with crystal, or after the first stage of audio.

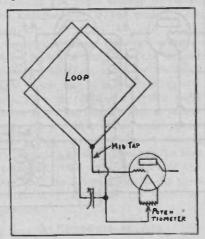
The use of "B" batteries which test high (at least 40 volts) is necessary for good volume and clear reception. The insertion of a "C" battery for "B" voltages over 67 is highly desirable for the sake of economy of "B" battery and

help to make the set work (give it the ability to oscillate) when the "B" battery is low. The set must be operated close to the point of oscillation in order to get distance.

One Transformer Does Work

The characteristic curves of the R2. R3 and R4 transformers as given out by Acme Company indicate that R2 has the main burden of amplifying the lower wave lengths, assisted by R4. If therefore no oscillation of the set is possible on the faster waves, trouble may exist in a partially defective R2 or R4 transformer.

The best tubes you own should be placed in the three left hand sockets. A poor tube will work indifferently well



The Voltage Given by the Fig. 3. Potentiometer Through the Loop Becomes the Grid Bias

as a straight audio amplifier in the right hand socket, though volume may suffer. The first or left hand tube by all means should be a good oscillator. It is also evident that this tube should be especially sensitive, since unless a signal affects that tube, there is nothing to be amplified by the succeeding tubes.

Before the builder having trouble calls in the Doctor, here are some tests which may be made to determine whether some particular part of accessory is defective:

Readings on the Tubes

clearer reception. The "C" battery will or perhaps more. The greater variation does not necessarily indicate a better reflex radio frequency tube; it may merely indicate that the grid and plate inside the tube have moved more closely together than normal through a jar, etc. Usually, however, the higher test means a better straight audio amplifier.

- 2. Test all batteries. Remember 90 volts at least are needed to make the distant stations "roar in," rather than 67 volts of "B."
- 3. Insert a fresh "C" battery, if the old one is exhausted, or if no "C" battery in included in the set.
- 4. Try a different crystal. Crystals seem to deteriorate with age and exposure to the air.
- 5. Test R. F. and A. F. transformers: (a) For open elecuit in either primary and secondary; (b) For short circuit (connection) between windings of secondary and primary.

Your Tongue for a Meter

A volt-meter in series with a few volts of battery and the primary or secondary of the r. f. transformers should indicate the full voltage of the battery less a slight drop due to the resistance of the coils under test. Phones in series with the windings of the a. f. transformers and a battery should be used for testing them. If no phones or meter are available, the tongue may be used as a tester, placing it in circuit with the winding under test and battery in series. A few volts of battery will cause a very perceptible "taste" when the tongue is used to close the circuit. Care should be taken not to use too high voltage in the battery or the tongue may get an unpleasant shock.

7. Examine jacks to see that contacts are being made where wanted.

8. Try all connections to see that none are loose or shaking, or that soldering flux or resin joints are causing trouble. A frequent cause of clicking and grinding noises in the set may be laid to looseness in the usual machinescrews fastening socket springs to 1. Test tubes. A tube tester which socket. When the loop or other antenna indicates the variation in plate current device is removed from the set, irregufor a change in grid bias from minus lar scratching and grating noises are one to zero should be used. For sure indications of either loose joints UV-201 A tube, a variation of at least or connections or defective "A", "B" or .8 milliampere (m. a.) should be regis- "C" batteries. Pushing and pulling the tered. Some tubes will vary .12 m. a. various parts and connections will generally reveal the location of the trouble, if it is due to loose connections.

Avoid Cheap, Poor Condensers

9. Test fixed and variable condensers for short and open circuits. Too much voltage should not be used in making tests, since a "dead short" may result in injury to phones or meters used in testing. Condensers will also give a more or less loud "click" when first placed in series with phones for testing purposes. The larger capacity condensers when placed across a "B" battery may show a large spark at the moment of the tubes. When this gets oxidized of first contact, but subsequent contact it is apt to form a poor contact. The should not show the spark. Of course, remedy is to brighten up the metal with mica dielectric fixed condensers should a knife or sand-paper.

be used. The cheap paper condensers which sell for about fifteen cents are often times all right, but they are not very reliable. A leaky condenser will cause noise and might even break down and damage the tubes.

10. Bend up socket springs, if necessary, in order that they may make a sure contact with prongs of tube, and clean off the tips of these prongs.

Corroded Contacts Are Noisy

The solder which you already see at the ends of these pins is used in making the connection to the four lead-in wires

11. Test potentiometer for continuity of its winding. If necessary, remove its central shaft, taking care not to loose any washers at the rear. Clean the shaft and arm. After long wear, the friction spring which makes contact, may need tightening.

Time to Go to a Doctor

12. As a last resort, if these more or less crude testing methods fail, consult the nearest radio repair man who has an intelligent knowledge of this style hook-up.

Fig. 4. shows the hook-up for the five-tube set. A Sodion bulb, S13, is shown although an ordinary detector may be substituted. Three stages of radio frequency are followed by the de-

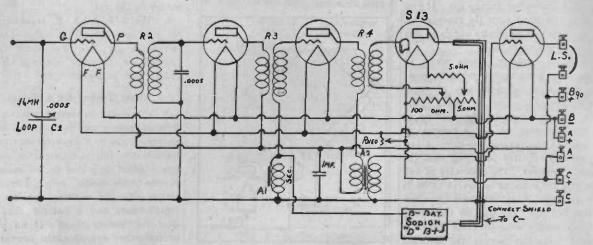


Fig. 4. Here is the Complete Hook-up. A Sodion Tube, S13, is Used as a Detector, Although a 201-A Will Work Well. Notice Primary of First A. F. Set is Left Open

8 Temple St. (F	ce, R. L. Date	1-4
You n	nay enter my subscription to RADIO PROGRE	36
for	year { 1 year \$3.00 2 years \$5.50	
	Signature	penis
	Send it to this address	
Paid by	(PRINT) .	
Check-		
Cash		

tector. Two steps of audio reflexed feed the last tube which is a third step of audio amplification.

The left hand audio frequency transformer, Al, has the primary left unconnected, but the secondary is used as an audio choke to prevent the low frequency wave from the detector from being short circuited to the C minus lead without being impressed on the grid of the first tube.

Keeping Up with Inventors

Ten examiners are now constantly employed in the United States Patent Office in considering and acting upon applications for further patents on improvements in the radio field.

Radio in the Biggest Cathedral

Broadcasting for Hundreds of Feet Instead of Miles

By HARRY J. MARX

a the sort of record we are accustomed to think of as being new and worth thile. But here is a big undertaking there the broadcasting distances were nessured in feet.

This use of radio apparatus for addressing a large gathering is not entirely new, as it has carried the voice of speaker to a vast throng many times America. In fact it has worked so vell that it has for the first time inided a large cathedral-in fact the argest in the world. St. Peters at Rome is the scene of this new application.

One Voice to Thousands

A public address system was installed in this immense edifice for the recent canonization of Sister Teresa. The many thousands of people in the audience and the huge size of the Basilica made it necessary to use some method of amplifitation of the Pope's voice in order to enable everyone present to hear the eremonies in full detail.

When such occasions have happened in the past the crowd has begun to gather long before the event as everyone has known that unless he got a front scat there wasn't a chance of his hearing that was going on. Imagine what a rush there must have been to get the places within ear shot of the speaker.

The universal use of public address systems throughout the world at big functions no doubt helped to bring about the decision to influence the Pope to adopt similar methods. Signor Manarchi, the Chief Engineer of the Vatican, and Mr. Paddle, an engineer, co-operated in the installation of a Graham public address equipment with Amplion loud speakers in not only St. Peter's, but also the Vatican. The satisfaction which was given by the installation is expressed in the following telegram, sent by the Chief Engineer of the Vatican to

Gave a Repeat Order

"I beg to express my congratulations on the splendid results obtained with the fine apparatus supplied by you on the occasion of the solemn function in Saint Peter's. His Holiness will he pleased if you could arrange to repeat the amplification for the coming cere-

Such an address system uses a microphone, a set of amplifiers and a loud speaker. All these units are the same style as are used in a broadcasting station. The big difference is that radio frequency is not needed and all vibrations are at the slow or audio speed. That is why an oscillator is not required at the sending end to give out the high speed pulsations nor is a detector employed at the listening end to cut these waves down again to the voice frequencies.

A Microphone on Arm

The details of such a system must be carefully worked out. The position where the units are located is quite important. A special support for the microphone was fastened to the right arm of the pontifical throne. This made it possible to deliver the Proclamation right from the chair, which is customary in such a service. The evidence of the wisdom of this installation was observed by the spontaneous outburst of loud applause throughout the Cathedral at the conclusion of the reading.

At each of the four corners of the magnificent canopy over the tomb of St. Peter (Fig. 1) were placed two large Amplion loud speaker horns. Other units were distributed in different parts of the Basilica in order to distribute the sound to all parts of the huge edifice.

Puzzle-Find the Horns

ONE thousand, two thousand, per-haps three thousand miles. That facturers: the Italian representatives of the manu-lar. They are so well concealed that it was necessary for our artist to retouch the photograph at this point with white ink to show the outline of the flare. If you had been looking up at it from below, it is doubtful whether you would have noticed the speaker amid the rich detail of the ornnments.

The power of the amplification was increased as desired for the purpose. Since the human voice fluctuates to a considerable degree in the delivery of an address, it requires a large amount of skill in the monitoring of the control boards in order to deliver an output from the loud speakers that is uniform and natural in tonal quality.



Fig. 2. This Style of Horn Was Used, But Straight Instead of Curved

Hiding the Operator


The loud speakers were decorated to harmonize with the elaborate ornamentation throughout the Cathedral. Only those who have been abroad and visited If you will look closely at Fig. 1, you a few of the magnificent cathedrals of will see in the upper right hand corner the Old Country can appreciate the at-

tention required in this. Each of the trol apparatus and its operator was in sive. When we consider an audience of the particular niche in which it was located. All wiring had to be concealed and secured without disfiguring any of

horns was especially ornamented to fit visible to the audience, but such that the 70,000 human beings crowded late a director could see and hear everything huge Cathedral, which in itself was gorthat was happening.

Unaffected by the innovation of radio, fireworks display, we begin to realize the decorations. The location of the con- the ceremony was superb and impres- the importance of the occasion.

geously attired and illuminated as by a



C by Amplion Co.

Fig. 1. Look in Upper Right Corner and You Will Find Two of the Loud Speakers Which Broadcast the Ceremony

Straight Instead of Curved

The type of horn which was used is You will see from Fig. 1 that there is curve in it as in the ordinary speakthe usual model of the Amplion is

sible, the straight form was adopted. in making up the assembly.

The splendid appearance of the edifice nather special in regard to its shape. is faintly indicated in the photograph, Fig. 3. Notice the four columns of the Tomb of St. Peter in the center of the floor. It is one of these same columns shown in Fig. 2. This has the same which appears in Fig. 1. Owing to the

C by Amplion Co.

Fig. 3. Here is the Biggest Nave in the World. In the Center Are the Columns of Fig. 1. The Horns Can Hardly be Seen,

telephone in the end and the same skillful handling of the apparatus, it is

gradual increase in diameter and flare. doubtful whether you will be able to Owing to the large amount of space pick out the loud speakers in this last available in the location and the desire illustration. Of course, that is just the to conceal the speaker as much as pos- idea which the electricians had in mind perienced a wonderful sensation."

No Flash Light Needed

Aside from the radio, the lighting of the immense edifice was in itself a marvel. Only a faint idea of the wonder of it is attained from the pictures. The brightness was so intense that the photographs were made without the use of flashlight powders, or any other artificial help.

Some account of the occasion may interest you. Organ music has an unusually penetrating and inspiring effect. It provided an introduction to the solemn functions of the old religious ceremonies. Following the organ renditions, the voice of His Holiness the Pope, sided by modern efficiency, was heard delivering the immortal words of benediction.

As mentioned above, we may remind you that in the past such ceremonies were only spectacles to the eye, since the addresses were audible only to the restricted circles of those nearest. These in most cases were the dignitaries of the church. And then we wonder perhaps why many more were not swayed by the solemnity of such an occasion.

Not Told Before Hand

It is interesting to note that no public announcement was made of the installation, in fact the whole was more in the light of an experiment. However, it proved so successful that it seems probable that a permanent installation will be made to take care of notable events in the future.

To obtain photographs of such ceremonies is unusually difficult, but in connection with this installation the permission of official pictures was included. The illustrations shown have been made from pictures taken by the official Italian photographer.

An extract from the publication La Tribuna of Rome on the next day may be of interest:

"Yesterday was really a historical day. The sanctification in St. Peter's will be remembered as a very special event by reason of the fact that the voices of the clergy have been heard strong, clear, and marvelously close through the whole of the Basilica and as far as the vestibule.

The Big Crowd is Thrilled

"The immense crowd of the faithful, and specially those furthest away, ex-

From Hospital to Stage

As a Nurse Pauline Miller Was a Wonderful Singer

By GOLDA M. GOLDMAN



Fig. I. Here's the Girl Who Made the Doctors Forget Their Patients

her good looks? It seems that sometimes her appearance will interfere with ficiency as a stenographer, for she filled her career.

A very few years ago, Bellevue Hospital possessed one of the prettiest It seems that when she happened nurses in training in the country. But around the doctors seemed to forget

Is a pretty girl ever handicapped by dom heard to comment upon her nursing ability, or for that matter upon her proa double role at that time.

Sung to the Patients

the patients and the doctors were sel- what it was that they were about to joyed this year will be lost from the air.

prescribe, and even those men whose temperature charts were way down, experienced a sudden touch of fever after she had smoothed their pillows. Attention rested upon the fact that Pauline Miller might frequently be heard singing to the patients. It was therefore decided that she should go on the stage

With this encouragement, the beautiful nurse deserted her profession and organized a female group known as "The Lyric Quartet." The four women soon had so much work to do at clubs. parties, and musicals, that they could hardly keep up with it. Mr. L. Werba, who put on "Adrianne," heard them and engaged the quartet for a twenty-six weeks' run on Broadway.

A Charming Music Box Singer

In this engagement Miss Miller had a tiny solo part. But small as it was, its notes carried to the "Music Box," and she was engaged to understudy the prima donna in that organization. Here she played at the leading role fifty-four times, going from there to "Madame Pompadour." Her engagement at the Strand, at first temporary, soon became a permanent feature. Singing at first with Everett Clark in rural settings, she did a group of very charming lyrics including, "My Dear, Will You Remember?" and "Look for the Silver Lining."

It is difficult to say whether Miss Miller's costumes are becoming to her, or whether she is becoming to them, for she is certainly as delightful to the eye

as she is to the ear.

Italy Will Welcome Her

You want to listen-in pretty regularly on Monday nights, however, when the Strand Theatre broadcasts, for she may leave you soon. She plans next spring to go to Vienna to study, and from there she will journey on to Italy. When she goes, one of the most beautiful voices which the radio fans have en-

Buying Your Radio by Installments

By MR. LOUIS FRANKEL, Secretary of Mohawk Electric Company

the present time is that of selling you ad me articles costing \$100.00 or over a satisfactory plan.

It is a well-known fact that by far he biggest part of all goods in this



Harold A. "Shorty" Fall, assistant director of Station KYW and former football star, comes into his own. During the last three or four years of KYW's activity in the football field, Shorty has become famous for his keen ability to give the game, kick by kick, down by down, to the radio fans, carrying to his listeners-in some of the same thrill and excitement that the grand-stand is enjoying.

price class must be sold on time, if a large amount of trade is to be created. Industries other than radio have been compelled to meet the same problems, and they have met them with great suc-

Nine Out of Ten Do It The automobile dealers sell their cars lot of high-priced merchandise, merely

Household appliances, too, such as washing machines, vacuum cleaners, and even electric irons, are to-day being sold on the installment plan.

Electric Light and Gas Companies, who are the largest outlets for this class of goods, have all adopted this scheme with great success. They let you buy a flat iron or a percolator, and then pay their installments with your monthly bills. The result follows that there has been a big increase in the sales of such appliances, even though the price of some of them is as low as \$5.00.

But the hig problem, of course, lies in selling articles which cost over \$100. The principal trouble with the present method of selling radios has been to decide how much a customer must pay when he takes the set. This has varied so much that there is hardly any set rule for merchants to follow. Experienced bankers say that the customer should pay at least one-third down, and clean up the balance within eight to ten months.

A Store Like a Bank

Now it would appear to me that the experience of these finance corporations ought to be a good guide. Such figures are probably more closely correct than either a smaller or larger down payment, with more or less installments. The washing machine people have tried this plan and found it to be very successful. The piano stores, on the other hand, have sold their musical instruments on a plan which in many cases allowed payments to run as long as two or three years. This almost requires the store to be a bank.

Business houses selling on a strictly cash basis dislike any installment system. They think that such selling, instead of being a public benefit, is a national curse, The average credit man feels that high powered go-getter salesmen will load up their customers with a

NE of the biggest problems that the on the time-payment plan, at least 90 because the buyer knows that he doesn't per cent of autos being sold this way. need to pay for these goods for several months.

Buying a Better Grade


Installment selling has grown tremendously in the last ten years, and if you want to know whether or not the plan



The arrow points to one of the smallest factory-built radio sets. It is the one-tube Crosley "pup," only 31/4 inches high. Its size may be compared with the radiator of the new Ford.

is successful, look at the large increase of savings deposits in the bank. To be sure, this plan has allowed people to buy a better grade of goods than they could have managed on the cash basis.

Figures given by the various finance companies show that installments are not so hard to collect. Indeed, payments before they are due are very common, and the number of persons who allow their payments to fall behind is so small as to be almost negligible. The loss that is sustained by finance companies on the installment basis is less than one-fifth



He Will Broadcast Again.-The Famous Roxy, Late of the Capitol Theater, on His Vacation Trip to Europe

WAS THE AERIAL DRUNK?

A diet of hops does not agree with radio antennas. F. J. Berneth, living near Baltimore, Md., reports that hops and aerials do not mix well and the beststrung wire can't keep straight when it carries a load.

nectady, recently that his receiving set failed to respond to ether waves until super-power came along and then he discovered that his antenna, heretofore reliable, steady and respectable, was entertaining and supporting a hop vine.

The ambitious vine, while still very young, gained a foothold on the wire and doing full duty in picking up electrical Mr. Berneth informed WGY of Sche-there, undiscovered, it developed. For impulses.

of a per cent. Somehow, the person who buys on the installment plan usually seems to want to meet these payments. if only to have the satisfaction of knowing that it can be done.

Are Married and Insured

Investigation has proved that the installment buyer has an income larger than the average, often owns real estate, and has personal property usually amounting to over \$1,000. By far the largest part of them are married, and a still greater number have savings accounts, while between 60 and 70 per cent carry life insurance.

The installment plan has given the radio fan the opportunity to buy himself a set that would otherwise be out of his reach. It has enabled the works ing man to own an automobile, to buy labor-saving devices for his wife, and, most important of all, it has helped him to purchase his own home. In spite of the calamity howl set up by cash concerns, the fact remains that a very large volume of business is being done on the installment plan, in a very satisfactory manner.

Look Up His Character

I honestly believe that the big future of radio lies In selling sets on the time basis. Through my observations I have learned that by far the biggest part of the radio business is done by the stores selling with this plan. I do not want to give the Impression that the instailment business should be poorly managed, or that eredit might be allowed without a real investigation of the character and standing of the buyer. The customer's credit must be gauged with care, so that the taking back of unpaid-for sets will be reduced to a minimum.

The average person usually gets what he wants, and somehow insists that things will come out all right. The best part about this statement is that it usually does.

weeks Mr. Berneth puzzled over the affliction of his receiver. Apparently the music, bed time stories, health talks and travelogues, absorbed by the hop vine did not retard its development, for the fruit of the vine attained a useful age. The aerial freed from its load is now



ALL ABOARD FOR THE SHOWS

Radio this fall is getting off to With various perfect start. hows scheduled for the next two months all over the country, it boks as if the fans would have fished up to them everything new and worthwhile so that they could ake their choice of all the many ferings.

To give the spirit of the times, te have devoted several pages is month to a show which is uite representative of the mamity—the one held in Brooklyn. While this is perhaps not as large size as those of New York and Chicago, still it is a monster afair and reflects very well what will be seen all over the country. Those of you who live close

enough so that you can get around to see the big event, will tertainly miss something if you on't go. Others who have shows their own in other cities will miss a good deal if they do not trop in to see how things are ming.

Broadcast listeners who do not appen to be within striking disance of a radio exposition should o the next best thing. It is eedless to explain that this neans to follow the art through he pages of RADIO PROGRESS.

COOKING WITH ICE

When you want to fry an egg, t is not customary to use a cake of ice for fuel. However, this is apparently what was done at one feel the metal get warm. of the recent shows.

A real life-size cake of ice was

underneath the pan and shortly the water on top of the cake actually started to steam. At the same time the egg began to sizzle, and in a few moments it was done to a turn.

How was this done? The answer, "radio." A powerful oscillator of the same nature as your regenerative receiving set (when the tickler is turned too high) was used to send out high frequency waves. Of course these waves penetrated the cake of ice, which is an insulator, just as well as they go through the air.

Frying by Radio

When they struck the frying pan, however, they were converted into currents of electricity. which eddied round and round in the metal of the pan's bottom. The currents were so powerful that the iron was heated to a high degree. Such a hot surface, of course, melted and boiled the water underneath, and at the same time fried the eggs as well as is done in the best Greek restaurant.

This is a very interesting experiment, but it also has a moral. If you put sheets of metal (like condenser plates) near the coils in your radio set, which carry currents of radio frequency, you will be doing the same thing on a smaller scale as was done in cooking the eggs. To be sure, the amount of energy which you waste is so small that you cannot

However, even though the wasted power is a small fraction aid on a wooden table and on top of a watt, still it represents a big of this a frying pan. The cook slice of the total power which hen broke a couple of eggs and comes in from your aerial. That propped them into the pan. An is why the warning is always instant later the ice began to melt given to keep metal plates at least tribution of invitations, do not

two or three inches away from your coils.

BIG CONFERENCE COMING

Secretary Hoover has just sent out invitations to a big party. It will be the Fourth National Radio Conference and will assemble at Washington, starting Monday, November 9.

If this meeting accomplishes as much as any one of the three previous annual affairs, it will advance the art still further. Most of the rules which govern broadcasting were the result of the first conferences.

Where Invitations Go

Who have received the invitation cards? Representatives have been asked from almost every organization which is at all interested in radio. One member of each concern is invited to attend. The groups include all the five hundred odd broadcasting stations, all radio magazines and newspapers which run a radio department. Besides these each manufacturer of receiving sets and the organizations of Broadcast Listeners are asked to send representatives, Amateur Leagues, Radio Trade Associations, and the Commercial Land Stations will each have a man present.

Of course, the Government itself will be heard through the Department of Commerce men. Naturally bodies like the Institute of Radio Engineers and Electrical Engineers will send delegates. Even ship owners' associations and farm organizations are thought to be interested enough in radio to have their men attend.

By Ticket Only

Although there is this wide dis-


think that they are sent out hit or miss. Every person who is to go as a delegate must have his name sent in to the Secretary of Commerce by October 26. After that date, as the Chinese Laundryman said, "No ticket—no washee."

One of the beauties of these annual meetings is that the discussion is informal and of the heart-to-heart variety. There is no cut and dried program which must be followed. But business moves much smoother and quicker if there is some list of subjects to be brought up. Some of the topics which will be talked over are these:

What kind of licenses or permits should be needed for building a sending station? At present any one can put up a station without even notifying the Government, although, of course, it requires a license to use it after it is built. The licenses of operators also will come in for discussion.

Dividing "A" and "B"

How shall the various classes of communication divide up the waves? Of course, there are "A" and "B" broadcasting stations, as well as commercial land and coast stations, and then there is the question of shipping.



This picture gives a good indication of the phenominal progress of radio broadcasting. This new Crosley WLW super-power station is designed to be operated automatically by the touch of a single button. Wires connect the station with the studios and auditorium in Cincinnati while the studio is at Harrison, Ohio, about 25 miles away. The picture shows the power panel with its many meters. Two 200-foot towers hold the antenna.

List of Subjects

The basic idea that the radio fans are the ones to be pleased in all aspects of radio. The broadcasting privilege and the various regulations should be made with the idea of service to the public as a basis.

What shall be done about the crowded conditions of the ether? All the broadcasting channels are taken, some by two and three stations requiring a division of time among them.

What about super power of 50 kilowatts and above? The department has been following very carefully the results of tests at Schenectady with this tremendous input to the aerial.

Where shall the sending antennas be located? At present many of the big stations have the site for their transmitter some fifteen or twenty miles away from the big cities in which the studio is situated.

Night Air Hideous

What is the best way of dividing up the time between stations which operate on the same wave frequency? On various occasions it has been known to occur that two broadcasters could not agree and so they both operated at once, making the night air hideous.

What about the broad question of advertising? Most fans do not mind hearing the statement repeated every ten or fifteen minutes that this program is given with the compliments of the "So and So Company." However, there seems to be a tendency for advertisers to start running in matter which is much more direct and which is objectionable to many listeners.

How shall the amateur telegraph code operators and the marine service be treated? They use dots and dashes which sometimes interfere with broadcast programs. Yet each class must be treated fairly.

No Rules as Yet

A new field which is just coming in is re-broadcasting. This is so new that the rules governing it have not been discussed at all, yet it looks like a big thing.

All these various subjects, as well as many more, will form the topics for discussion among those who have the best interests of radio at heart. The meetings will be open for the public to hear and will be reported in the press and possibly broadcast through some of the larger stations. Keep your eyes and ears open when the conference is going on.

WAS WGY TO BLAME?

A youngster had listened frequently to brondcast programs of the General Electric Company. She was visiting a neighbor recently when a storm threatened. As the rumble of distant thunder was heard her hostess remarked:

"We are going to have an electric storm."

A short time later as the thunder continued, the child informed her mother: "We are going to have a General

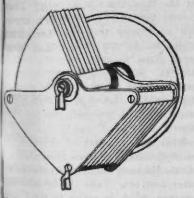
Electric storm."

Why the Straight Line Condenser?

Should It be Straight Line Frequency or Wave Length?

By HORACE V. S. TAYLOR

A FASHION note says that muffs will be worn again this fall. If girls really get convinced of this, ere will be a scramble to buy them. h the same way the radio magazines a full of advertisements and notices out "straight line" condensers. Is this by to be just a fashion or fad, or is ere some improvement in this form? you understand the reason for the large, you will see that it is a distinct provement.



. 1. This Style, Long Popular, is Passing Out

Half Circles Were First

In the first place the ordinary or gara variety of condenser which has been el ever since the dark ages of 1920, us a rotor built up of plates cut in the of half circles. Fig. 1 shows such unit with the rotor about two-thirds mesh. As the knob is turned, it brings ore and more of the movable plates ato close position with the stationary hes and in this way increases the capatity of the condenser.

Since the plates are semi-circles, the ction is perfectly regular and smooth. this is meant that if adding ten derees on the dial, from 10 to 20 increases he area of places in mesh by say one ware inch, then the increase from 20

each will give the same additional area- 64 and 81 is 17. Expressed in another one square inch. The capacity varies diform of plate gives a capacity which varies exactly as the dial reading. It is called a "straight line capacity" con-

Doubling Does Not Double Waves

You would naturally think that such a unit would be just the kind to use in a radio set since it would give a straight, smooth curve of stations plotted against dial settings. But here is something which perhaps you did not know. The capacity of a tuner does not vary directly as the wave length, but as the square of that value. As an illustration, if you have a certain wave length with a .0001 mfd. capacity, what value would you need to give double this wave length? The answer is not .0002, but .0004 mfd.

To express it in another way, when doubling the wave length use four times the capacity, when tripling, use nine times, and for quadrupling sixteen times as much condenser is needed. The same thing holds with fractions. If you wanted 21/2 times the wave length, you must use 21/2 squared, that is 21/2x21/2 or 6¼ times as much capacity as before.

Why Curve is Not Flat

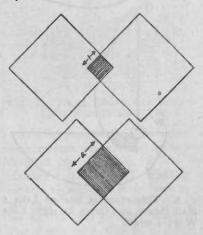
From this you can easily see that a condenser which gives a smooth, straight curve for capacity will have an Irregular curve for the square root of its value. It will produce a tuner in which the stations are bunched around the low numbers and widely separated around the high numbers.

The reason for this is clear if we write down in a row the squares of the numbers as they run along, that is 1x1, 2x2, 3x3, 4x4, etc. Such a row of figures will be 1, 4, 9, 16, 25, 36, 49, 64, 81. Notice that the first few are separated by only

way, these squares are bunched around rectly as the area in contact and so this the lower numbers, and widely separated at the higher ones. It is the same thing and for the same reason that radio stations are all crowded around the low wave lengths.

Spacing Them Evenly Around

The obvious thing to do would be to make a condenser whose capacity will vary not as the numbers on the dial, but



The Area of Plates in Mesh Fig. 2. Increases as Square

as its square. If a unit is built along these lines, the wave length will be equally spaced around the dial. This problem has been solved in various ways.

Fig. 2 shows a condenser whose capacity varies according to the square of the motion. In this model the movable plates do not turn with the dial, but are fed back and forth by a rack and pinion mounted on the dial shaft. Although they do not turn, let us call the movable plates the "rotor" so as to have a name which is easily understood.

The plates of both rotor and stator are square. The ones at the left are fixed while the right-hand plates slide 0 30 or from 50 to 60, or from 82 to 92, four or five, while the difference between into mesh with the stator. In the top

sketch of Fig. 2 we see that the overlap is one inch wide. In the lower figure the dial has been turned just twice as far so as to give a two-inch width. The area in the upper figure is lxl, or one square inch. By turning the dial an equal amount the second time, we get an area of 2x2 or four square inches.

Area Squares Dial Reading

From this you will observe that the area and so the capacity of the unit does not increase regularly, but as the square of the dial. When such a device

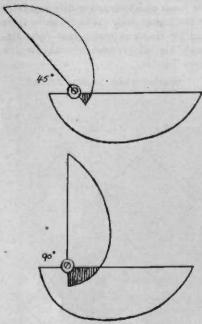


Fig. 3. This rotor is Shaped Like a Half Heart, and Gives Straight Line Wave Length

is used in a tuner with the proper coil, the wave length will vary directly as the dial setting, since it follows the law of squares as we have already described. With such a style the wave lengths will lie equally spaced around the dial.

This is not the only way of getting a capacity which varies as the square. By properly shaping the rotor plates of an ordinary condenser, the same result can be obtained. Fig. 3 gives an idea of what the plates will look like. Notice that they are no more semi-circles, but look like half a heart. Besides that, the mounting shaft is not in the center, but up close to one end. In the upper part of Fig. 3 we see the rotor turned through an angle of 45 degrees, while below it is twice as far, or 90 degrees.

The Heart Shape Does It

If this had been an ordinary condenser like Fig. 1, we should be getting double the area in mesh by such a dial change. By comparing the shaded areas carefully, you will see that with this shape of plate the lower shading is just four times as great as that in the upper figure. In other words, twice the motion has given us four times the capacity—our old friend the square law. If you should try drawing a sketch of this same plate turned three-quarters of the way in, you would find that it had nine times the first value.

Now let us see what effect such condensers have on the tuning of a radio set. Fig. 4 shows the way various stations come in on the dial of an ordinary condenser. The call letters selected are those which happen to be spaced at equal distances of 50 kilocycles (kc.). Of course, any others might be chosen equally well, but the way they were distributed would be about the same. If all the popular stations were included, the bunching at the left hand end would be even worse than in our diagram.

Low Ones Are All Bunched

Of course the reason for this is just as explained above—because although the capacity varies directly as the dial reading, the wave length requires the square of this value. When a condenser like Fig. 2 or Fig. 3 is substituted, then we get a rearrangement of stations like Fig. 5.

In this case you will see that the wave lengths are equally spaced around the dial. Notice that we said "wave lengths," not "stations." Indeed, the stations are still somewhat bunched together at the lower ends, but are not nearly so crowded as they were before.

Evidently quite an improvement has been made by using a straight line wave length condenser.

The next question concerns why with equal spacing of wave lengths, the call letters still seem to flock to the left hand end to some extent. The reason for this is found in the fact that the Bureau of Standards gives out all wave licenses by frequency and not by wave length. The regular department rule calls for a separation of stations by the even figures of 10 kilocycles. Thus broadcasters may be found at 550, 560, 570, etc., every ten kc. up to 1300 and above.

How to Get the Kc. from the Meters

It happens that although the frequencies are thus evenly spaced throughout the whole band, the wave lengths run quite irregularly. Notice that at the left hand end stations 50 kc. apart are spaced by only ten meters in wave length, but at the right there is a distance of 45 meters between equal spaces. It is law of physics that the wave length multiplied by the frequency (kc.) always gives the same answer, which is 300,000. To check this, multiply together any of the pairs of the numbers given in Figs. 4 and 5, that is, meters times kc., and you will get the same answer, 300,000.

With such a series of numbers and multiplication, it follows that when one of the factore runs up regularly, the other does not. Take the figure 30 for instance, which is easier to work with than the big number given above. Dividing as explained, we get the series $1\times30=30$, $2\times15=30$, $3\times10=30$, $4\times7\frac{1}{2}=30$, $5\times6=30$, $6\times5=30$, etc. Notice that the first number runs up 1, 2, 3, perfectly regularly, but the second number takes

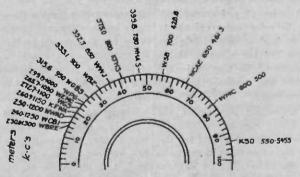


Fig. 4. Notice Crowding of Stations With Old Style Condenser (Like Fig. 1)

nes later on.

The Wave Lengths Must Jump

Since the Bureau of Commerce has desided on spacing equally the frequencies, will easily understand that the wave engths must jump irregularly. If they id spaced the wave lengths equally, hen of course it would have been the requencies which jumped around.

of condenser plates. The difficulty, "modified straight line" will be found which is overcome by proper condenser shape, is that with the old style condenser the motion for tuning at the lower end was so fine that you must have a pretty steady hand to hit the right spot to tune in, while on the low frequencies (long waves) your hand might be somewhat unsteady and still pick up the station without difficulty.

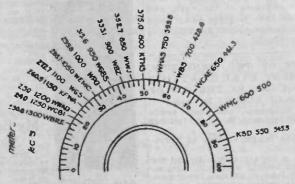


Fig. 5. The Straight Line Wave Length Unit Gives Better Spacing

This explains why Fig. 5 has irregular frequencies and stations, even though the wave lengths are regular. In order to get a good spacing of the call letters, what shall we do? Evidently the thing to do is to arrange a condenser which, instead of giving straight line wave length, will give straight line frequency. Such a unit ought to give equal distances on the dial between the various stations.

This Condenser Gets it Right

Such a straight line frequency condenser is hooked up in the tuner, whose dial is illustrated in Fig. 6. Here, although the same stations are logged as before, we see that they are distributed in an orderly way around the dial. As before mentioned, we have put down all letters spaced 50 kc. apart, but if every one (with 10 kc. spacing) had been filled in, you would find that they were just as even and regular all around the dial. With such a unit it is just as easy to separate stations on the high frequencies (short wave length) as it is on the low ones.

Here it should be pointed out that by separating the stations we do not mean selectivity in tuning out loud local broadcasters. The latter is a question of selectivity built into the set and has

A Straight Frequency Plate

What kind of a plate is needed to give a straight line frequency? It looks very similar to that shown in Fig. 3, but the curve is a little bit fuller and more rounded at the sharp end. Such a condenser is shown in Fig. 7. You will see that the plates are not very different from what has been already described. A tuner using this unit gives the even spacing of Fig. 6.

Of eourse, it is not necessary that the curve of frequency against dial setting shall be absolutely straight and regular. As long as the different call letters come in at fairly reasonable distances the exact point on the dial does not amount to much. Such condensers

ig jumps at the start and only small nothing to do with the shape or style as are labelled "semi-straight line" or to give results very much like those of Fig. 6, but not absolutely uniform in their spacing. They are usually just as satisfactory to work with although they may not be mathematically exact.

Using the Right Capacity

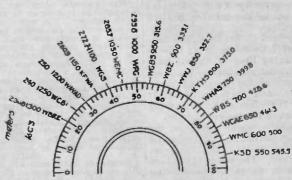
In all this discussion it has been assumed that the proper value of capacity has been used in the condenser. Notice that in each case the 550 kc. point of Station KSD (St. Louis), is about the same-90 or 95 on the dial. Slight changes in this point are caused by slight differences in the full capacity of the condenser. The lower end of the scale also varies somewhat depending on the amount of leakage capacity which the unit possesses in the zero position of the dial.



These Plates Are Shaped to Fig. 7. Give Results Like Fig. 6

As the straight line condensers are more modern and are apt to be better designed they are likely to have lower capacity in the off position and so will need to be turned slightly more to pick up the fast vibration broadcasters. Thus we see that the ordinary condenser of Fig. 4 will reach 1300 ke. at 14 on the dial, whereas, the straight frequency unit of Fig. 6 will bring them in at 20. However, there is not necessarily any

Continued on Page 35



Straight Frequency is Best, and Gives Each Station an Equal Space on Dial Fig. 6.

American Radio Relay League

THE RAG CHEWERS SPREAD

As an illustration of the friendships that are developed through the amateur radio telegraph, officers at the American Radio Relay League Headquarters in Hartford point to the rapid growth of a special group of league members, known as "The Rag Chewer's Club," which is devoted to the promotion of friendly conversations by amateur radio.

In the last few years, when amateur radio stretched out until it was able to carry on reliable communication across the continent and the oceans, the need was felt for some organized group to foster this spirit of radio friendship. A group of league members, in almost nightly communication with each other, formed the charter membership and established the rule that each other league member who carried on a successful half-hour or more conversation with some member of "The Rag Chewer's Club" might also become a member of the club.

So popular did the organization become, that in the few months of its existence it has attained a total membership of over 700, and recommenda-tions for new members are arriving daily at the League Headquarters here.

There are mebmers in every state of the United States and every province of Canada, but the membership that gives the greatest "kick" according to club members, is that which is gradually appearing in countries beyond the sea. Six countries in Europe and Asia are already represented. A well developed

Stevens Point. Here the broadcasting station puts the news on the air by voice. in order that all of the farmers of the state may have the latest and most accurate market information without delay. The entire transaction from the time Catel secures the news, until it is sent over the ether from WLBL, consumes only a few minutes.

The farmers within the hearing of the broadcasting station's voice have been strong in their praise of the work, and the assistance that it gives them helps a great deal in the proper marketing of

their farm products.

STATEMENT OF THE OWNERSHIP, MANAGEMENT, CIRCULATION. ETC., REQUIRED BY THE ACT OF CONGRESS OF AUGUST 24, 1912.

Of Radio Progress, published semi-monthly at Providence, R. L. for October 1. 1925.

State of Rhode Island, County of Provi-

Before me, a Notary Public in and for the State and county aforesaid, person-ally appeared John F. O'Hara, who, hav-ing been duly sworn according to law, deposes and says that he is the owner and publisher of the Radio Progress, and that the following is, to the best of his knowledge and belief, a true statement thowledge and belief, a true statement of the ownership, management, etc., of the aforesaid publication for the date shown in the above caption, required by the Act of August 24, 1912, embodied in section 443, Postal Laws and Regulations, printed on the reverse of this form, to wit:

1. That the names and addresses of

1. That the names and addresses of the publisher, editor, managing editor, and business managers are: Publisher, John F. O'Hara, Box 728, Providence, R. L; editor, Horace V. S. Taylor, Box 728, Providence, R. L; business manager, John F. O'Hara, 8 Temple Street, Provi-dence, R. I.

dence, R. I.
2. That the owner is: John F. O'Hara,
2. That the owner is: John F. O'Hara,

Six countries in Europe and Asia are already represented. A well developed effort is on foot in many other nations where there are league members to enlarge the foreign membership of the club by carrying on transoceanic conversations.

EGGS ON THE ETHER

The type of assistance given by transmitting radio amateurs to other members of the community is well illustrated by the system in use between Station 9DfK of Milwaukee, Wis., belonging to and run by Fred W. Catel. Both men are prominent members of the Traffic Department of the American Radio Relay League, and they operate their stations on the plan of accomplishing the greatest good for the community.

Each day Catel secures reports on the butter and egg market in Milwaukee and lists of livestock prices, which be transmits to Brickson. The latter turns over this information to radio broadcasting station WLBL, operated by the Wissonsin State Department of Markets at the state of the community.

Six countries in Europe and Asia are already represented by the name of the person where radio developed and perfectly dollers, the two paragraphs next above, giving the names of the owners, stock-tholders and security holders and security holders

In 15 Minutes I Will Give You the Secret of a Perfect Memory

I Guarantee to Increase Your Memory 100% In 10 Days

Not by any abstract, tiresome, difficultional master method; not by the old system of association of ideas or thoughts. Not by hard study, rotation exercises or repetition of words or sound.

It is not a book. There is nothing to study—noth-



is nothing to study—nothing to repeat. It is by far the newest, bet simplest method ever devised. I will give you a memory in one week's time that will surprise you. In one month that that occurred 30 days ap will be as fresh and cler in your mind as if they happened yesterday.

My Secret for 30 Years

GEO, J. SPINNER Author and Educator sitting as an educator agood vocabulary, developed my powers of perception and analysis and fitted me to write on a hundred subjects.

Command Success

My VI-FLECT method of memory-building is for those who are ambitious to improve their business, peofessional, social or financial codition. VI-FLECT will develop your brain-power—your ability—lift you out of the rut; you will no longer stumble, mumhle, nor grope for words with which to express yourself. You will be surprised how easily you can remember names, faces, dates, figures, appointments, duties, etc. It will enhance your importance as an employer, your value as a manager or employee, increase your worth, your ability, expertness, raise your salary, help you in business, professionally, socially, politically—in every way.

I prefer to place my secret within the easy reach of everyone. Therefore, the price I am going to ask for VI-FLECT—my wonderful method of memory-building, which I have developed and perfected during my 30 years of constant study and application is ONLY \$5.00.

Let nothing stand between you and a successful, happy, prosperous future. If it is not convenient to enclose the money, or if you prefer, I will mail your copy of VI-FLECT and you can hand the small amount to your postman when he delivers the package. The important thing is—SEND NOW.

Name		 			۰		•			•			۰			۰			
Address	•••	 		•					•			•		•				.)	

Fone Fun For Fans

All Right with Tane

Mistress (severely): "If this occurs again, Jane, I shall be compelled to get mother maid."

Jane: "I wish you would, mum; here's quite enough work for two of 16"—True Story.

He Could Read

"You big bonchead," shouted the conbuction superintendent to his Swede foreman, "I told you to fire that man and you hit him with an ax."

"Vell, Boss, dose ax, she have sign, for Fire Only'."—The Mutual Magazine.

Pigskin Experts

Pippin: "Oh, look, the players are covered with mud. How will they ever get

Another Ditto: "What do you think he scrub team is for?"—Chaparral.

His Generous Bequest

"I hear that Jones left everything he ad to an orphan asylum."

"Is that so? What did he leave?"
"Twelve children."—Patton's Monthly.

It Sounds Reasonable

"What causes heavy black smoke to come out of the exhaust pipe of a truck?" the class was asked.

"It is the only place it can come out," implied a candidate.

The Fan's Triumph

Here lies the remains of a radio fan, Now mourned by his many relations; He went to a powder mill, smoking his

pipe

And was picked up by twenty-one stations.—Williams Purple Cow.

Not If He's a Good Shot.

"Do you think he will miss me," sang the entertainer in a cracked voice.

"If he does, he ought never to be trusted with a gun again," shouted one of the irate audience.—Medley.

Then He Wouldn't Mind the Cut

"If you found a man with a severe cut on the head that was bleeding freely, what would you do?" the teacher asked.

"I would put a tourniquet on his neck," announced one student of first aid,

STRAIGHT LINE CONDENSER Continued from Page 33

connection between the shape of the plate and the zero or minimum capacity of the condenser. In buying this unit be careful to get a wide range from minimum up to maximum.

Coil and Condenser Mated

Another point that we have not mentioned but which has been understood throughout the whole article is that the proper coil should be used with the

condenser. A small capacity like the .00025 mfd. of an 11-plate condenser needs a much bigger coil than the .001 mfd. of a 43-plate unit. In every case if there is hooked up the right size of coil then the condenser will cover properly the broadcast range.

For this reason we have not labelled the curves "11-plate condenser" or "23-plate condenser." Indeed Figures 4, 5 and 6 apply to units of any number of plates provided the proper coil is mated to it. And in the same way it assumed by the manufacturers that the right winding and hook-up will be used with their straight line products. Thus if a straight line frequency condenser of the latest design is connected in a tuner circuit, which has a lot of leakage capacity and the wrong size of coil, the results as logged will show very far from a straight line frequency.

In other words, the manufacturers of these new devices take it for granted hat any one who is far enough advanced in radio to appreciate their product will also know enough to use the proper coil and circuit.

Your Friend Will Thank You

When you finish reading this magazine, don't throw it away. Just hand it to your friend. Any intelligent person can understand it, and your friend will thank you.

IZZY A. NUTT-He Does as He is Told.

BY HARVEY



WE SAY-

The Brooklyn Radio Exposition

WILL BRING-

RECOGNITION STABILIZED BUYING NEW BUSINESS

WHY DID-

Western Electric Corporation
David Grimes, Inc.
Marwol Radio Corporation
Tower Mfg. Company
Valley Electric Co.
C. J. Boissonnault Company, Inc.
Herzog Radio Corporation
Powerola Radio Corporation
Wildermuth & Co. (Atwater-Kent)
20th Century Radio Corp. (Garod)

G. J. Seedman & Co. (Grebe)
Victory Electric Supply Co. (Fada)
J. W. Weber, Jr., Inc. (Eagle)
McPhilben Radio Co. (De Forest)
Pyramid Motor Equipment Co. (Thermiodyne)
Marko Storage Battery
Willard Storage Battery Co.
and others

ELECT TO EXHIBIT AT THE BROOKLYN SHOW?

ASK THEM!

TIME: OCTOBER 17th to 24th, 1925

PLACE: 23rd REGIMENT ARMORY, BEDFORD AND ATLANTIC AVES., BROOKLYN, N. Y.

EXECUTIVE OFFICES

1-7 DeKalb Ave., Brooklyn, N. Y.

PHONE: TRIANGLE 4126

S. T. ROGERS, Managing Director

Happiness for \$6.00 a Step!

Of course we mean one step of amplification. If you have a one or two-tube set you no doubt enjoy it, but it is nothing now compared with what it will be after you add one step of our RADICLEAR amplification. Instead of straining your ears to catch the murmur of that distant station, you will find that it comes in loud and clear.

Of course, any transformer will give increased loudness. Most of them also cause a lot of noise or distortion. The RADICLEAR transformer is noted for the fact that it never

plays a tune of its own, but reproduces only the program which the detector feeds to it.



One reason for the clear tone of the RADICLEAR is the measured air gap in the iron. Other units by interlacing the sheets or laminations get variable magnetic resistance. In our product the leaves are not interlaced, but are butted against each other with a measured air gap. The result is that the usual falling off in the tone of high and low notes is not found in this instrument.

The transformer itself sells for \$3.95 postpaid.

If you want the entire kit, containing everything needed to add one step of audio to your set, the price is only \$6.00. The kit contains the famous RADICLEAR transformer, socket, rheostat, four-spring jack, "B" battery binding post, and wire for the whole job. Use the blank for happiness.

TAYLOR ELECTRIC CO.

1206 Broad Street Providence, R. I. The Taylor Electric Company,
1206 Broad Street,
Providence, R. I.

Please send me the following by parcel post. (Mark which one you want.)
Radiclear Audio Transformer @ \$3.95
Amplifier set complete @......\$6.00
(Socket to fit......tube)
Audion Crystal @ 25c.
Gold Plated Cat Whisker @ !5c.
I I enclose \$..... to pay for these.
(These above prices include the postage.)
Send them to me C. O. D. I will pay the above price plus postage.
(Indicate which way you wish to pay.)
Name.
Address.

K.C. W.L. W.I.

UNITED STATES BROADCASTING STATIONS ARRANGED ALPHABETICALLY BY CALL LETTERS

Abbreviations: W.L., wave length in meters; K.C., frequencies in kilocycles; W.P., wattpower of station.

*KDKA—Westinghouse Elec. & Mfg. Co., Cleveland, O., *KDZB—Frank E. Siefert, Bakerafield, Cal. *KFAB—Mehraska Buick Auto Co., Lincoln, Neb. *KFAD—McArthur Bros. Mercantile Co., Phoenix, Ariz. *KFAD—McArthur Bros. Mercantile Co., Phoenix, Ariz. *KFAJ—Boise High School, Boise, Idaho. *KFAL—Boise High School, Boise, Idaho. *KFREW—Bishop N. S., Thomas, Laramic, Wyo. *KFBL—Lesse Brothers, Everett, Wash. *KFBL—Bishop N. S., Thomas, Laramic, Wyo. *KFDI—Oregon Agricultural College, Corvallis, Ore. *KFBL—Lesse Brothers, Everett, Wash. *KFBU—Bishop N. S., Thomas, Laramic, Wyo. *KFDI—Oregon Agricultural College, Corvalis, Ore. *KFDM—Frist Baptist Church, Shreveport, La. *KFDW—Frist Baptist Church, Shreveport, La. *KFDW—Frist Baptist Church, Shreveport, La. *KFDG—Stroggin, & Co. Bank, Oak, Nebr. *KFDG—Collisiana State Univ., Baton Rouge, La. *KFDG—Collisiana State Univ., Baton Rouge, La. *KFGD—Oklahoma College, Izamoni, Jowa. *KFGC—Loulsiana State Univ., Baton Rouge, La. *KFGM—Eland Stanford Junior Univ., Stanlord Univ., Ca *KFGM—Frist Presbyterian Church, Orange, Texas. *KFI—Earl C. Anthony, Los Angeles, Cal. *KFI—Earl C. Anthony, Los Angeles, Cal. *KFI—Westinghouse Elec. & Mig. Co., Hastings, Neb. *KFIX—Vestinghouse Elec. & Mig. Co., Hastings, Neb. *KFIX—University of New Mexico, Albaquerque, N. Mer *KFIX—Vesteish Evangaalical Mission Church, Rockford, If *KFIX—Atlantic Automobile Co., Atlantic, Jowa. *KFMM—University of Arkanasa, Fayetteville, Ark *KFNM—Brother Arieta Seatory Sup. Co., Santa Rosa, Cal. *KFOO—Eather Day Saints Univ., Salt Lake City, Utah. *KFNM—Browning Bros. *KFNM—Browning Bros. *KFNM—Browning Bros. *KFNM—Browning Bros. *KFNM—Browning Bros. *KFNM—Browning Bros. *KFNM—Colop-Los Angeles, Cal. *KFNM—Browning Bros. *KFNM—Browning Seeville, Toop, Los Angeles, Cal. *KFNM—Brow	K.C. W.L. W.P.
*KDKA-Westinghouse Elec. & Mig. Co., E. Pittsburgh, Pa	. 970-309- var.
KDPM-Westinghouse Elec. & Mig. Co., Cleveland, O	.1200-250- 500
*KDZB-Frank E. Siefert, Bakersfield, Cal	,1430-210- 100
KFAB-Nebraska Buick Auto Co., Lincoln, Neb	1100-273- 100
KFAL Hairestity of Coloredo Roulder Colo	1150-261- 100
K FAII-Roise High School, Boise, Idaho	.1080-278- 500
KFBK-Kimball Upson Co., Sacramento, Cal	.1210-248- 100
*KFBL-Leese Brothers, Everett, Wash	.1340-224- 100
*KFBU-Bishop N. S. Thomas, Laramle, Wyo	1110-270- 300
KEDJ Oregon Agricultural College, Corvains, Ore	950-316- 500
KFDX-First Baptist Church, Shreveport, La	,1200-250- 100
KFDY-S. Dak. Ste. Col. Ag. & Mech. Arts, Brkngs., S. I	1100-273- 100
KFEQ-Scroggin, & Co. Bank, Oak, Nebr	.1120-268- 500
KFFV-Graceland College, Lamoni, Iowa	1110-768- 100
VECD Oblehoms College for Women Chickasha Okla	1190-252- 200
KFGH-Leland Stanford Junior Univ., Stanford Univ., Ca	1110-270- 500
KFGX-First Presbyterian Church, Orange, Texas	.1200-250- 500
KFI-Earl C. Anthony, Los Angeles, Cal	. 640-469-3000
KFJF—National Radio Mig. Co., Uklanoma, Ukla	1040-288-7000
KET P. Haiversity of New Mexico, Albuquerque, N. Mex	.1180-254- 200
KFLV-Swedish Evangalical Mission Church, Rockford, Il	1.1310-229- 100
KFLZ-Atlantic Automobile Co., Atlantic, Iowa	.1100-273- 100
*KFMQ-University of Arkansas, Fayetteville, Ark	1150 361 100
Krmk-Morningside College, Sloux City, 10wa	890-337- 500
KENE-Henry Field Seed Co. Shenandoah, lowa.	.1130-266- 500
*KFNV-L. A. Drake Battery Sup. Co., Santa Rosa, Cal.	1310-229- 100
*KFOA-Rhodes Dept. Store, Seattle, Wash	. 660-454-1000
KFON-Echophone Radio Shop, Long Beach, Cal	1290-233- 100
KFOO -Latter Day Saints Univ., Sain Lake City, Utah.	1330-226- 100
KFOX-Technical High School, Omaha, Nebr.	.1210-248- 100
*KFPG-K. M. Turner Radio Corp., Los Angeles, Cal	1260-238- 250
KFPR-Los Angeles County Forestry, Los Angeles, Cal	.1300-231- 500
KFPY—Symons Investment Co., Spokane, Wash	1150-260- 100
VEOR Searchlight Publishing Co. Fort Worth Terras.	1140-263- 150
KFOC—Kidd Brothers Radio Shop Taft, Cal	1300-231- 100
KFOU-W. E. Riker, Holy City, Calif	1350-222- 100
KFQZ-Taft Products Co., Hollywood, Calif	1330-226- 250
KFRB—Hall Bros., Beeville, Texas	760-195- 500
KESC.—Echo Pack Evangelistic Asso. Los Angeles Cal	1090-275- 500
KFUM-W. D. Pyle, Colorado Springs, Colo	1240-242- 100
KFUO-Concordia Seminary, St. Louis, Mo	550-545- 500
KFUT—University of Utah, Salt Lake City, Utah	1150-201- 100
KEVE Airing Pedia Composition San Diego Cal.	1220-246- 500
*KFWA-Browning Bros. Co., Ogden, Utah	1150-261- 100
KFWB-Warner Bros. Pictures, Inc., Hollywood, Cal	1190-252- 500
KFWD-Arkansas Light & Power Co., Arkadelphia, Ark	1130-266- 500
KFWH—F. Weilington Morse, Jr., Chico, Cal	1360-234- 100
KFWM—Oakland Educational Society, Oakland, Cal	1430-207- 500
KFWO-Lawrence Mott, Avalon, California	1420-211- 250
KFWU-Louisiana College, Pineville, La.	1260-238- 100
*KFXC—Santa Maria Val. R. R. Co., Santa Maria, Cal	1200-250- 500
*KGR-Tacoma Daily Ledger, Tacoma, Wash	1200-250- 100
KGO-General Electric Co., Oakland, Cal	830-361-3000
KGU-Marion A. Mulrony, Honolulu, Hawaii	610 401 500
KUW-Portland Morning Oregonian, Portland, Ore	740-405- 500
KHO-Louis Wasmer, Seattle, Wash.	1100-273- 100
*KJR-Northwest Radio Service Co., Scattle, Wash	780-384-1000
*KLDS-R. Ch. Jesus Christ, L. D. Sts., Independence, Mo.	680-441-1000
KLS—Warner Bros. Radio Supplies Co., Oakland, Cal	500-508- 500
K17-Reynolds Radio Co. Denver, Colo	1130-266- 250
KMA-May Seed & Nursery Co., Shenandoah, Iowa	1190-252- 500
KMO-Love Electric Co., Tacoma, Wash	1200-250- 100
*KNRC-Clarence B. Juneau, Hollywood, Cal	800-117- 500
KOA—General Electric Co., Denver, Colo	930-322-5000
KOB-New Mexico Col. of Agriculture, State Col., N. Mex	.860-349- 750
KOCH-Omaha Central H. School, Omaha, Neb	1160-258- 100
KOIL—Monarch Manufacturing Co., Council Bluffs, Ia	1080-278- 500
KPO-Hale Bros. San Francisco Cal	700-428- 500
KPRC-Houston Printing Co., Houston, Texas	1010-297- 500
KPSN-Pasadena Star-News, Pasadena, Cal	950-316-1000
KOP—Apple City Radio Club, Hood River, Ure	1000-275- 500
KRE—Berkeley Daily Gazette, Berkeley, Cal.	160-258- 100
KSAC-Kansas State Agric. College	880-341- 500

	K.C. W.L. W.I.
KSD-Post-Dispetch St Louis Mo	550-545- 79
KSI_The Radio Service Corp., Salt Lake City, Utah.	1000-300-100
*KTAB-Tenth Ave. Baptist Church, Oakland, Cal	1250-240- 50
KTBI-Bible Institute of Los Angeles, Los Angeles, Cal	1020-294- 730
KTCL-American Radio Tel. Co., Inc., Seattle, Wash.	900-310-100 900-375, 5m
KTHS—New Arlington Hotel Co., Hot Springs, Ark.	660-454-100
KIO Framiner Printing Co. San Francisco, Col.	1220-246- 19
KUOM-State Univ. of Montana, Missoula, Mont	. , 1230-244- 20
KWKC-Wilson Duncan Studios, Kansas City, Mo	1270-236- 19
*KWKH-W. G. Paterson, Kennonwood, La	1110-273- 30
*KWSC-State College of Washington, Pullman, Wash	1010-278-50
KWWG—City of Brownsville, Brownsville, Co. Chicago III	. 560-535-200
W7W7—Flectrical Supply Co Manila P. L.	1110-270- 10
KZM-Preston D. Allen, Oakland, Cal.	1240-242- 10
KZRO-Far Eastern Radio, Manila, P. L	1350-222- 50
*KZUY-F. Johnson, Elser, Baguio, P. I	1110 148 15
WAAB-Valdemar Jensen, New Orleans, La	1090-275- 10
WAAC-Tulane University, New Orleans, La.	1080-278- 20
WAAR Colons Daily Divers Journal, Calculation of the Waark N. I.	_ 1140-263- 53
WAAW-Omaha Grain Exchange, Omaha, Neb	. 1080-278- 50
WABA-Lake Forest University, Lake Forest, Ill	. 1320-227- 20
WABO-Lake Avenue Baptist Church, Rochester, N. Y.	1270-246-19
WABX-Henry B. Joy, Mount Clemens, Mich.	1160-258- 18
WASD_Albert R Parfet Co Poet Buron, Mich.	1090- 275- 51
WAHG-A. H. Grebe Co., Richmond Hill, N. Y.	. 950-316- 50
WAMD-Hubbard & Co., Minneapolis, Minn	1230-244- 50
*WAPI-Alabama Polytechnic Institute, Auburn, Ala	. 1150-248- 30
WARC-Am. Rad. & Research Corp., Medi'd H'Isde, Mas	1100-273- 25
WBAA—Purdue University, West Lallyette, Ind.	1090-275- 50
What Pennsylvania State Ponte, Harristone, Ill.	.1110-270- 100
WRAP-Wortham-Carter Publishing Co., Fort Worth, Te.	z. 630-476-100
*WBAV-Erner & Hopkins, Columbus, Ohio	1020-294- 50
WBAX-John H. Stenger, Jr., Wilkes-Barre, Pa	1210-239-10
WBBG-Irving Vermilya, Mattapoisett, Mass.	1310-229- 19
WBBL—Grace Covenant Courte, Architecto, Aller Investment Co. Chicago III.	. 1330-226-150
WRRP-Petoskey High School, Petoskey, Mich	.1260-238- 200
WBBR-People's Pulpit Assoc., Rossville, N. Y	.1100-273- 50
*WBCN-Foster & McDonnell, Chicago, Ill.	1250-200- 30
WBES Bliss Electrical School, Takoma Park, Md	1270-236- 10
WBOQ A. H. Grebe Co., Richmond Ann, IV.	1090-275- 250
WRZ-Westinghouse Elec. & Mig. Co., Springfield, Mass	900-331-200
WBZA-Westinghouse Elec. & Mig. Co., Boston, Mass.	1240-242- 20
WCAC-Connecticut Agric, College, Mansfield, Conn	1140.263- 2
WCAD-St. Lawrence University, Canton, N. I.	650-461- 50
WCAE Kaufmann & Baer Co., Pittsburg, 14-	1130-266- 50
*WCAI Nebraska Weslevan Univ., Univ. Piace, Nebr.	1180-254- 50
WCAL-St. Olaf College, Northfield, Minn	890-337- 50
WCAO-A. A. & A. S. Brager, Baltimore, Md	640-469- 50
WCAP—Cheaspeake & Potomac Tel. Co., Wash., D. C.,	1140-263- 10
WCAR Southern Radio Corp. of Texas, can radioact	
WCWD-Duttam or con I threaderpoint	1080-278- 50
WCAX-University of Vermont, Burlington, VL	1080-278- 500
WCAX-University of Vermont, Burlington, VL	1080-278- 500 1200-250- 100 1310-229- 200
WCAX—University of Vermont, Burlington, Vt	1080-278- 50 1200-250- 10 1310-229- 20 870-345-500 1220-236- 10
WCAX—University of Vermont, Burlington, Vt. "WCBC—University of Miehigan, Ann Arbor, Mich. "WCBD—Wilbur G. Voliva, Zion, III. WCBQ—First Baptist Church, Nashville, Tenn.	1080-278- 50 1200-250- 10 1310-229- 20 870-345-500 1270-236- 10 720-416-500
WCAX—University of Vermont, Burlington, Vt. WCBC—University of Michigan, Ann Arbor, Mich. WCBO—Wilbur G, Voliva, Zion, III. WCBO—First Baptist Church, Nashville, Tenn. WCCO—Wasaburn Crosby Co., Minneapolis, Minn. WCKE—Charles E Erhstein Elgin, III.	1080-278- 50 1200-250- 10 1310-229- 20 870-345-500 1270-236- 10 720-416-500 1090-275-100
WCAX—University of Vermont, Burlington, Vt. WCBC—University of Miehigan, Ann Arbor, Mich. WCBQ—Wilbur G, Voliva, Zion, III. WCBQ—First Baptist Church, Nashville, Tenn. WCCO—Wasbburn Crosby Co., Minneapolis, Minn. WCEE—Charles E. Erbstein, Elgin, III. *WCLS—H. M. Couch, Joliet, III.	1080-278- 500 1200-250- 100 1310-229- 200 870-345-5000 1270-236- 100 720-416-5000 1090-275-1000 1400-214- 150
WCAX—University of Vermont, Burlington, Vt. WCBC—University of Michigan, Ann Arbor, Mich. "WCBD—Wilbur G, Voliva, Zion, III. WCBQ—First Baptist Church, Nashville, Tenn WCCO—Wasbburn Crosby Co., Minneapolis, Minn WCEE—Charles E, Erbstein, Eigin, III. "WCIS—H. M. Couch, Joliet, III. WCM—Texas Markets & Warchouse Dept., Austin, Tex	1080-278-50 1200-250-10 1310-229-20 870-345-500 1270-236-10 720-416-500 1400-214-15 1120-268-250 1170-256-500
WCAX—University of Vermont, Burlington, Vt. WCBC—University of Miehigan, Ann Arbor, Mich. "WCBD—Wilbur G. Vollva, Zion, III WCBQ—First Baptist Church, Nashville, Tenn WCCE—Washburn Crosby Co., Minneapolis, Minn WCEE—Charles E. Erbstein, Elgin, III. "WCIS—H. M. Couch, Joliet, III "WCM—Texas Markets & Warehouse Dept., Austin, Tex "WCSH—Congress Square Hotel Co., Portland, Me	1200-258-50 1200-250-10 1310-229-20 870-345-500 1270-236-10 720-416-500 1090-275-100 1400-214-159 1120-268-250 1170-256-500 1120-268-500
WCAX—University of Vermont, Burlington, Vt. WCBC—University of Miehigan, Ann Arbor, Mich. "WCBD—Wilbur G. Voliva, Zion, III. WCBQ—First Baptist Church, Nashville, Tenn. WCCO—Washburn Crosby Co., Minneapolis, Minn. WCEE—Charles E. Erbstein, Elgin, III. "WCIS—H. M. Couch, Joliet, III. WCM—Texas Markets & Warehouse Dept., Austin, Tex "WCSH—Congress Square Hotel Co., Portland, Me WCTS—C. T. Sherer Co., Worcester, Mass.	1080-278-50 1200-250-10 1310-229-20 870-345-500 1270-236-10 720-416-500 1090-275-100 1400-214-159 1120-268-250 1170-256-500 1260-238-250
WCAX—University of Vermont, Burlington, Vt. WCBC—University of Miehigan, Ann Arbor, Mich. "WCBD—Wilbur G. Voliva, Zion, III. WCBQ—First Baptist Church, Nashville, Tenn. WCCO—Washburn Crosby Co., Minneapolis, Minn. WCEE—Charles E. Erbstein, Elgin, III. "WCIS—H. M. Couch, Joliet, III. "WCIS—H. M. Couch, Joliet, III. WCM—Texas Markets & Warehouse Dept., Austin, Tex" WCSH—Congress Square Hotel Co., Portland, Me WCTS—C. T. Sherer Co., Worcester, Mass. WCUW—Clark University, Worcester, Mass.	1080-278-50 1200-250-10 1310-229-20 870-345-500 1270-236-10 720-416-500 1090-275-100 1400-214-15 1120-268-250 1170-256-500 1120-268-500
WCAX—University of Vermont, Burlington, Vt. WCBC—University of Michigan, Ann Arbor, Mich. *WCBD—Wilbur G. Voliva, Zion, III. WCBQ—First Baptist Church, Nashville, Tenn. WCCO—Wasbburn Crosby Co., Minneapolis, Minn. WCEE—Charles E. Erbstein, Eigin, III. *WCIS—H. M. Couch, Joliet, III. WCM—Texas Markets & Warchouse Dept., Austin, Tex *WCSH—Congress Square Hotel Co., Portland, Me WCTS—C. T. Sherer Co., Worcester, Mass. WCUW—Clark University, Worcester, Mass. WCUW—Clark University, Worcester, Mass. WCUW—Clark University, Worcester, Mass.	1080-278-50 1200-250-10 1310-229-20 870-345-500 1270-236-10 1090-275-100 1400-214-154 1120-268-253 1170-256-50 1120-268-253 120-268-253 120-268-253
WCAX—University of Vermont, Burlington, Vt. WCBC—University of Michigan, Ann Arbor, Mich. WCBD—Wilbur G. Voliva, Zion, Ill. WCBQ—First Baptist Church, Nashville, Tenn. WCCO—Wasbburn Crosby Co., Minneapolis, Minn. WCEE—Charles E. Erbstein, Elgin, Ill. WCLS—H. M. Couch, Joliet, Ill. WCM—Texas Markets & Warchouse Dept., Austin, Tex WCSH—Congress Square Hotel Co., Portland, Me WCTS—C. T. Sherer Co., Worcester, Mass. WCUW—Clark University, Worcester, Mass. WCW and WJR—The Detroit Free Press and Jewett Radic and Phonograph Co., Pontiac, Mich., (operating jointly).	1.08.0-278-50 1200-250-10 1310-229-20 870-345-500 1270-236-10 720-416-500 1090-275-100 1100-275-100 1120-268-25 1120-268-25 1120-268-50 1120-288-50 1260-238-25 1260-238-25 130-226-138-25 130-226-138-25 130-226-138-25
WCAX—University of Vermont, Burlington, Vt. WCBC—University of Miehigan, Ann Arbor, Mich. WCBD—Wilbur G. Voliva, Zion, III. WCBQ—First Baptist Church, Nashville, Tenn. WCCO—Washburn Crosby Co., Minneapolis, Minn. WCEE—Charles E. Erbstein, Elgin, III. WCLS—H. M. Couch, Joliet, III. WCM—Texas Markets & Warehouse Dept., Austin, Tex WCSH—Congress Square Hotel Co., Portland, Me WCTS—C. T. Sherer Co., Worcester, Mass. WCUW—Clark University, Worcester, Mass. WCUW—Clark University, Worcester, Mass. WCX and WJR—The Detroit Free Press and Jewett Radic and Phonograph Co., Pontiac, Mich., (operating jointly). *WDAD—Dad's Auto Accessories, Inc., Nashville, Tenn.	1.008.0-278-50 1.200-250-10 1.310-229-20 870-345-500 1.270-236-10 720-416-500 1.090-275-100 1.090-275-100 1.120-268-23 1.170-256-50 1.260-238-250 580-517-150 1.330-226-15 1.100-273-23
WCAX—University of Vermont, Burlington, Vt. WCBC—University of Miehigan, Ann Arbor, Mich. *WCBD—Wilbur G. Voliva, Zion, Ill. WCBQ—First Baptist Church, Nashville, Tenn. WCCO—Washburn Crosby Co., Mianeapolis, Minn. WCEE—Charles E. Erbstein, Elgin, Ill. *WCIS—H. M. Couch, Joliet, Ill. WCM—Texas Markets & Warchouse Dept., Austin, Tex. *WCSH—Congress Square Hotel Co., Portland, Me *WCSH—Congress Square Hotel Co., Portland, Me *WCW—Clark University, Worcester, Mass. WCUW—Clark University, Worcester, Mass. WCW and WJR—The Detroit Free Press and Jewett Radic and Phonograph Co., Pontiac, Mich., (operating jointly). *WDAD—Dad's Auto Accessories, Inc., Nashville, Tenn. WDAE—Tampa Daily News, Tampa, Fla *WDAE—Kangas City Star, Kansas City, Mo.	1.082-278-50 1.200-250-50 1.310-229-20 870-345-500 1.770-236-10 1.720-416-500 1.000-275-100 1.400-214-15 1.120-258-25 1.120-258-25 1.120-258-25 1.120-258-25 1.120-258-25 1.120-258-25 1.120-238-25 1
WCAX—University of Vermont, Burlington, Vt. WCBC—University of Michigan, Ann Arbor, Mich. WCBD—Wilbur G. Voliva, Zion, III. WCBQ—First Baptist Church, Nashville, Tenn. WCCO—Wasbburn Crosby Co., Minneapolis, Minn. WCEE—Charles E. Erbstein, Eigin, III. WCM—Texas Markets & Warchouse Dept., Austin, Tex WCSH—Congress Square Hotel Co., Portland, Me WCSH—Congress Square Hotel Co., Portland, Me WCTS—C. T. Sherer Co., Worcester, Mass. WCUW—Clark University, Worcester, Wass.	1.008.0-278-50 1.200-250-50 1.310-229-20 870-345-500 1.270-236-10 720-416-500 1.400-214-15 1120-268-20 1120-268-50 1120-268-50 1260-238-750 580-517-150 1330-226-15 1100-273-28 820-366-50 1140-263-10
KSD—Post-Dispatch, St. Louis, Mo KSL—The Radio Service Corp., Salt Lake City, Utah. KTAB—Tenth Ave. Baptist Church, Oakland Cal. KTBI—Bible Institute of Los Angeles, Los Angeles, Cal. KTRI—First Presbyterian Church, Seattle, Wash. KTW—First Presbyterian Church, Seattle, Wash. KUO—Examiner Printing Co., San Francisco, Cal. KUOM—State Univ. of Montana, Missoula, Mont. KUOM—State Univ. of Montana, Missoula, Mont. KUOM—State College of Washington, Pullman, Wash. KUMG—City of Brownsville, Brownsville, Texas. *KWK—Westinghouse Elec. & Mfg. Co., Chicago, Ill. KZKZ—Flectrical Supply Co., Manila, P. L. KZKZ—Flectrical Supply Co., Manila, P. L. KZZQ—Far Eastern Radio, Manila, P. L. *KZV—F. Johnson, Elser, Baguio, P. I. WAAB—Valdemar Jensen, New Orleans, La. WAAC—Tulane University, New Orleans, La. WAAC—Tulane University, New Orleans, La. WAAC—Tulane University, New Orleans, La. WAAM—I, R. Nelson Co., Neark, N. J. WAAM—I, R. Nelson Co., Neark, N. J. WAAW—Omaha Grain Exchange, Omaha, Neb. WAAW—Omaha Grain Exchange, Omaha, Neb. WAAW—Henry B. Joy, Mount Clemens, Mich. WAAD—Alber Theatre, Akron, O. "WAPD—Albert B. Parfet Co., Port Buron, Mich. WAAD—Albert B. Parfet Co., Fort Buron, Mich. WAAD—Albard & Co., Minneapolis, Minn. "WAPI—Alabama Folytechnic Institute, Auburn, Ala. WAAC—Cam. Rad. & Reszarch Corp., Medi'd H'lsde, Mas WBAA—Purdue University, West Lafayette, Ill, WBAD—James Millikin University, Decatur, Ill. WBAP—Pennsylvania State Police, Harrisburg, Pa. WBBA—Perople's Pulpit Assoc, Rossville, N. Y. WBBA—Perople's Pulpit Assoc, Rossville, N. Y. WBBM—Atlas Investment Co., Chicago, Ill. WBAP—Rosser & McDonnell, Chicago, Ill. WBAP—Horbaska Wafaic Corp., Chalotter, McA. WBBM—Atlas Investment Co., Chicago, Ill. WBAP—Bouthern Radio Corp., Chalotter, McA. WBBM—Atlas Investment Co., Richmond Hill, N. Y. WBBS—Westinghouse Elec. & Mig. Co., Springfield, Mas. W	1.08.0-278-50 1.200-250-10 1.310-229-20 870-345-500 1.2170-236-10 720-416-500 1.400-214-13 1.120-268-23 1.120-268-50 1.120-268-50 1.120-268-50 1.120-268-50 1.120-268-10 1.120-268-10 1.120-268-10 1.120-268-10 1.120-268-10 1.120-268-10 1.120-268-10 1.120-273-25 1.120-273-25 1.120-273-27 1.120-273-27 1.120-273-10 1.120-273-10
WCAX—University of Vermont, Burlington, VL. WCBC—University of Miehigan, Ann Arbor, Mich. WCBD—Wilbur G. Vollva, Zion, III. WCBQ—First Baptist Church, Nashville, Tenn. WCCO—Washburn Crosby Co., Minneapolis, Minn. WCEE—Charles E. Erbstein, Elgin, III. WCLS—H. M. Couch, Joliet, III. WCM—Texas Markets & Warehouse Dept., Austin, Tex WCSH—Congress Square Hotel Co., Portland, Me WCTS—C. T. Sherer Co., Worcester, Mass. WCUW—Clark University, Worcester, Mass. WCW and WJR—The Detroit Free Press and Jewett Radic and Phonograph Co., Pontiac, Mich., (operating jointly). *WDAD—Dad's Auto Accessories, Inc., Nashville, Tenn. WDAE—Tampa Daily News, Tampa, Fla. *WDAF—Kansas City Star, Kansas City, Mo. WDAG—J. Laurenco Martin, Amarillo, Tex WDBE—Gilham-Schoen Electric Co., Atlanta, Ga. WDBK—M. F. Broz Radio Store, Clevcland, O.	1.008.0-278-500 1.200-250-100 1.310-229-200 870-345-500 1.270-236-100 720-416-500 1.090-275-1000 1.120-268-230 1170-256-500 1120-268-500 1260-238-250 1260-238-250 1100-273-250 820-366-501 1140-263-100 1080-278-100 1320-227-103
WCAX—University of Vermont, Burlington, Vt. WCBC—University of Michigan, Ann Arbor, Mich. *WCBD—Wilbur G, Voliva, Zion, III. WCBQ—First Baptist Church, Nashville, Tenn. WCCO—Wasbburn Crosby Co., Minneapolis, Minn. WCEE—Charles E, Erbstein, Eigin, III. *WCIS—H. M. Couch, Joliet, III. WCM—Texas Markets & Warehouse Dept., Austin, Tex. WCSH—Congress Square Hotel Co., Portland, Me., WCSH—Congress Square Hotel Co., Portland, Me., WCTS—C. T. Sherer Co., Worcester, Mass. WCX and WJR—The Detroit Free Press and Jewett Radic and Phonograph Co., Pontiac, Mich., (operating jointly). *WDAD—Dad's Auto Accessories, Inc., Nashville, Tenn. WDAE—Tampa Daily News, Tampa, Fla. *WDAF—Kansas City Star, Kansas City, Mo. WDAG—J. Laurence Martin, Amarillo, Tex. WDBE—Gilham-Schoen Electric Co., Allanta, Ga. WDBB—Rollins College, Winter Park, Fla.	1.008.0-278-50 1.200-250-50 1.310-229-20 870-345-500 1.770-246-10 1.700-275-100 1.400-214-15 1.120-268-25 1.120-268-25 1.120-268-25 1.120-268-25 1.120-268-25 1.120-268-25 1.120-268-25 1.120-268-25 1.120-268-25 1.120-268-25 1.120-268-25 1.120-268-25 1.120-268-25 1.120-268-25 1.120-268-25 1.120-268-25 1.120-268-25 1.120-278-25 1.120-278-25 1.120-278-26 1.120-278-28 1.120-288-28 1.120-288-28 1.120-288-28 1.120-288-28 1.120-288-28 1.120-288-28 1.120-288-28 1.120-288-28 1.120-288-28 1.120-288-28 1.120-288-28 1.120-288-28 1.120-288-28 1.120-288-28 1.120-288-28 1.120-288-28 1.120-288-28 1.120-288-28 1.120-288-28
WCAX—University of Vermont, Burlington, Vt. WCBC—University of Michigan, Ann Arbor, Mich. *WCBD—Wilbur G. Voliva, Zion, Ill. WCBQ—First Baptist Church, Nashville, Tenn. WCCO—Wasbburn Crosby Co., Minneapolis, Minn. WCEE—Charles E. Erbstein, Eigin, Ill. *WCIS—H. M. Couch, Joliet, Ill. WCM—Texas Markets & Warchouse Dept., Austin, Tex *WCSH—Congress Square Hotel Co., Portland, Me *WCSH—Clark University, Worcester, Mass. *WCUW—Clark University, Worcester, Mass. *W	1.008.2778-500 1.008.2778-500 1.008.279-500 1.008.279-200 1.008.279-500
WCAX—University of Vermont, Burlington, Vt. WCBC—University of Miehigan, Ann Arbor, Mich. WCBD—Wilbur G. Voliva, Zion, Ill. WCBQ—First Baptist Church, Nashville, Tenn. WCCO—Wasbburn Crosby Co., Minneapolis, Minn. WCEE—Charles E. Erbstein, Eigin, Ill. WCLS—H. M. Couch, Joliet, Ill. WCM—Texas Markets & Warehouse Dept., Austin, Tex WCSH—Congress Square Hotel Co., Portland, Me WCTS—C. T. Sherer Co., Worcester, Mass. WCUW—Clark University, Worcester, Mass. WDAE—Tampa Daily News, Tampa, Fla. WDAE—Kansas City Star, Kansas City, Mo. WDAE—Kansas City Star, Kansas City, Mo. WDAE—Gilham-Schoen Electric Co., Atlanta, Ga. WDBG—Gilham-Schoen Electric Co., Atlanta, Ga. WDBG—Rollins College, Winter Park, Fla. WDBR—Tremont Temple Baptist Church, Boston, Mass. WDBY—North Shore Congregational Church, Chicago, Ill., I	1.08.0-278-50 1.200-250-10 1.310-229-20 870-345-500 1.270-236-10 720-416-500 1.400-214-15 1120-268-25 1120-268-25 120-268-25 120-268-25 120-273-25 120-273-25 120-273-25 120-273-25 120-273-25 120-273-25 120-273-25 120-273-25 120-273-25 120-273-25 120-273-25 120-273-25 120-273-25 120-273-25 120-263-25 120
WCAX—University of Vermont, Burlington, Vt. WCBC—University of Miehigan, Ann Arbor, Mich. WCBD—Wilbur G. Voliva, Zion, Ill. WCBQ—First Baptist Church, Nashville, Tenn. WCCO—Wasbburn Crosby Co., Minneapolis, Minn. WCEE—Charles E. Erbstein, Elgin, Ill. WCLS—H. M. Couch, Joliet, Ill. WCM—Texas Markets & Warehouse Dept., Austin, Tex WCSH—Congress Square Hotel Co., Portland, Me WCTS—C. T. Sherer Co., Worcester, Mass. WCUW—Clark University, Worcester, Mass. WCUW—Clark University, Worcester, Mass. WCUW—Clark University, Worcester, Mass. WCUX and WJR—The Detroit Free Press and Jewett Radic and Phonograph Co., Pontiac, Mich., (operating jointly). *WDAD—Dad's Auto Accessories, Inc., Nashville, Tenn. WDAE—Tampa Daily News, Tampa, Fla. *WDAF—Kansas City Star, Kansas City, Mo. WDAG—J. Laurenco Martin, Amarillo, Tex. WDBK—M. F. Broz Radio Store, Cleveland, O. WDBG—Reilins College, Winter Park, Fla. WDBR—Temont Temple Baptist Church, Boston, Mass. WDBY—Dutee W. Flint, Cranston, R. I. WDVZ—James L. Bush, Tuscola, Ill.	1.08.0-278-50 1.200-250-10 1.310-229-20 870-345-500 1.270-236-10 720-416-500 1.090-275-100 1.090-275-100 1.120-268-250 1.120-268-50 1.120-268-50 1.120-268-50 1.120-268-50 1.120-238-25 1.120-238-25 1.120-238-25 1.120-238-25 1.120-238-25 1.120-238-25 1.120-238-10 1.120-227-10 1.120-227-10 1.120-261-10 1.150-261-10 1.150-261-10 1.150-261-10 1.150-261-10 1.150-261-10 1.150-261-10 1.150-261-10 1.150-261-10 1.150-261-10 1.150-261-10 1.150-261-10
WCAX—University of Vermont, Burlington, Vt. WCBC—University of Michigan, Ann Arbor, Mich. *WCBD—Wilbur G, Voliva, Zion, III. WCBQ—First Baptist Church, Nashville, Tenn. WCCO—Wasbburn Crosby Co., Minneapolis, Minn. WCCE—Charles E, Erbstein, Eigin, III. *WCIS—H. M. Couch, Joliet, III. WCM—Texas Markets & Warehouse Dept., Austin, Tex. WCSH—Congress Square Hotel Co., Portland, Me., WCSH—Congress Square Hotel Co., Portland, Me., WCTS—C. T. Sherer Co., Worcester, Mass., WCX and WJR—The Detroit Free Press and Jewett Radic and Phonograph Co., Pontiac, Mich., (operating jointly). *WDAD—Dad's Auto Accessories, Inc., Nashville, Tenn. WDAE—Tampa Daily News, Tampa, Fla. *WDAF—Kansas City Star, Kansas City, Mo. WDAG—J. Laurence Martin, Amarillo, Tex., WDBE—Gilham-Schoen Electric Co., Atlanta, Ga., WDBB—Gilham-Schoen Electric Co., Atlanta, Ga., WDBB—Tremont Temple Baptist Church, Boston, Mass. WDBF—Tremont Temple Baptist Church, Boston, Mass. WDBF—North Shore Congregational Church, Chicago, III., WDCH—Dartmouth College, Hanover, N. H.,	1.008.0-278-50 1.200-250-50 1.310-229-20 870-345-500 1.770-246-10 1.700-275-100 1.400-214-15 1.120-268-25
WCAX—University of Vermont, Burlington, Vt. WCBC—University of Michigan, Ann Arbor, Mich. WCBD—Wilbur G. Voliva, Zion, Ill. WCBQ—First Baptist Church, Nashville, Tenn. WCCO—Wasbburn Crosby Co., Minneapolis, Minn. WCEE—Charles E. Erbstein, Eigin, Ill. WCM—Texas Markets & Warchouse Dept., Austin, Tex WCSH—Congress Square Hotel Co., Portland, Me WCSH—Clark University, Worcester, Mass. WCUW—Clark University, Worcester, Mass. WDAE—Tampa Daily News, Tampa, Fla. WDAE—Tampa Daily News, Tampa, Fla. WDAE—Gilham-Schoen Electric Co., Atlanta, Ga. WDBK—M. F. Broz Radio Store, Cleveland, O. WDBO—Gollins College, Winter Park, Fla. WDBR—Tremont Temple Baptist Church, Boston, Mass. WDBR—Tremont Temple Baptist Church, Chicago, Ill. WDBF—Dutes W. Flint, Cranston, R. I. WDDF—James L. Bush, Tuscola, Ill. "WDCH—Dartmonth College, Hanover, N. H. "WDCH—Dartmonth College, Hanover, N. H. "WEAH—Hotel James Less Pliebu-Gray H. Co.). Wichita, Kasi	1.008.0-278-50 1.200-250-50 1.310-229-20 870-345-500 1.270-236-10 1.270-236-10 1.200-255-100 1.400-214-159 1.120-268-238-250 1.120-268-238-250 1.120-268-238-250 1.120-268-238-250 1.120-268-20 1.120-2
WCAX—University of Vermont, Burlington, Vt. WCBC—University of Michigan, Ann Arbor, Mich. WCBD—Wilbur G. Voliva, Zion, Ill. WCBQ—First Baptist Church, Nashville, Tenn. WCCO—Wasbburn Crosby Co., Minneapolis, Minn. WCEE—Charles E. Erbstein, Eigin, Ill. WCLS—H. M. Couch, Joliet, Ill. WCM—Texas Markets & Warchouse Dept., Austin, Tex WCSH—Congress Square Hotel Co., Portland, Me. WCTS—C. T. Sherer Co., Worcester, Mass. WCUW—Clark University, Worcester, Mass. WDAE—Tampa Daily News, Tampa, Fla. WDAE—Gilham-Schoen Electric Co., Atlanta, Ga. WDBG—Gilham-Schoen Electric Co., Atlanta, Ga. WDBG—Gilham-Schoen Electric Co., Atlanta, Ga. WDBG—Rollins College, Winter Park, Fla. WDBR—Tremont Temple Baptist Church, Boston, Mass. WDBY—North Shore Congregational Church, Chicago, Ill. WDC—James L., Bush, Tuscola, Ill. WDCH—Dartmouth College, Hanover, N. H. WEAF—American Tel. & Tel. Co., New York, N. Y. WEAH—Hotel Lassen (Rigby-Gray H. Co.), Wichita, Kasl	1.08.0-278-50 1.200-250-10 1.310-229-20 870-345-500 1.710-416-500 1.400-214-15 1120-268-23 1120-268-23 120-268-23 120-268-23 120-268-23 120-268-23 120-273-23 120
WCAX—University of Vermont, Burlington, VL. WCBC—University of Miehigan, Ann Arbor, Mich. WCBD—Wilbur G. Voliva, Zion, Ill. WCBQ—First Baptist Church, Nashville, Tenn. WCCO—Wasbburn Crosby Co., Minneapolis, Minn. WCEE—Charles E. Erbstein, Elgin, Ill. WCLS—H. M. Couch, Joliet, Ill. WCM—Texas Markets & Warehouse Dept., Austin, Tex WCSH—Congress Square Hotel Co., Portland, Me. WCTS—C. T. Sherer Co., Worcester, Mass. WCUW—Clark University, Worcester, Mass. WCUW—Clark University, Worcester, Mass. WCUX and WJR—The Detroit Free Press and Jewett Radic and Phonograph Co., Pontiac, Mich., (operating jointly). *WDAD—Dad's Auto Accessories, Inc., Nashville, Tenn. WDAE—Tampa Daily News, Tampa, Fla. *WDAF—Kansas City Star, Kansas City, Mo. WDAG—J. Laurenco Martin, Amarillo, Tex. WDBE—Gilham-Schoen Electric Co., Atlanta, Ga. WDBK—M. F. Broz Radio Store, Cleveland, O. WDBO—Rollins College, Winter Park, Fla. WDBF—Dutee W. Flint, Cranston, R. I. WDBF—Dutee W. Flint, Cranston, R. I. WDCH—Dartmouth College, Hanover, N. H. *WEAF—American Tel. & Tel. Co., New York, N. Y. WEAH—Hotel Lassen (Rigby-Gray H. Co.), Wichtta, Kasl WEAL—Cornell University, Ithaca, N. Y.	1.08.0-278-50 1.200-250-50 1.310-229-20 870-345-500 1.770-246-500 1.090-275-100 1.400-214-15 1.120-268-20 1.120-268-20 1.120-268-20 1.120-238-250
WCAX—University of Vermont, Burlington, Vt. WCBC—University of Michigan, Ann Arbor, Mich. WCBD—Wilbur G, Voliva, Zion, Ill. WCBQ—First Baptist Church, Nashville, Tenn. WCCO—Wasbburn Crosby Co., Minneapolis, Minn. WCEE—Charles E, Erbstein, Eigin, Ill. WCM—Texas Markets & Warehouse Dept., Austin, Tex. WCSH—Congress Square Hotel Co., Portland, Me., WCSH—Congress Square Hotel Co., Portland, Me., WCSH—Cark University, Worcester, Mass. WCUW—Clark University, Worcester, Mass. WCUW—Clark University, Worcester, Mass. WCUW—Clark University, Worcester, Mass. WCWAnd WJR—The Detroit Free Press and Jewett Radic and Phonograph Co., Pontiac, Mich., (operating jointly). *WDAD—Dad's Auto Accessories, Inc., Nashville, Tenn. WDAE—Tampa Daily News, Tampa, Fla. *WDAF—Kansas City Star, Kansas City, Mo. WDAG—J, Laurence Martin, Amarillo, Tex. WDBE—Gilham-Schoem Electric Co., Atlanta, Ga. WDBK—M, F, Boz Radio Store, Cleveland, O., WDBO—Rollins College, Winter Park, Fla. WDBR—Tremont Temple Baptist Church, Boston, Mass. WDBY—North Shore Congregational Church, Chicago, Ill., WDCH—Dartmouth College, Hanover, N, H. *WEAH—Hotel Lassen (Rigby-Gray H, Co.), Wichita, Kasi WEAH—Hotel Lassen (Rigby-Gray H, Co.), Wichita, Kasi WEAH—Hotel Lassen (Rigby-Gray H, Co.), Wichita, Kasi WEAH—Hotel Lassen (Rigby-Gray H, Co.), Wichita, Kasi WEAH—Borough of North Flainfield, N, Plainfield, N, J. 1	1.08.0-278-50 1.200-250-50 1.310-229-20 870-34\$-500 1.270-236-10 1.270-236-10 1.200-251-10 1.200-258-251 1.200-258-258-251 1.200-258-251 1.200-258-251 1.200-258-251 1.200-258-251 1.200-258-251 1.200-258-251 1.200-258-251 1.200-258-251 1.200-258-251 1.200-258-251 1.200-258-251 1.200-258-251 1.200-258-251 1.200-258-251 1.200-258-251 1.200-258-251 1.200-258-251 1.200-258-258 1.200-258-258 1.2000-258-258 1.2000-258-258 1.2000-258-258 1.
WCAX—University of Vermont, Burlington, VL. WCBC—University of Michigan, Ann Arbor, Mich. WCBD—Wilbur G. Voliva, Zion, Ill. WCBQ—First Baptist Church, Nashville, Tenn. WCCO—Wasbburn Crosby Co., Minneapolis, Minn. WCEE—Charles E. Erbstein, Eigin, Ill. WCM—Texas Markets & Warchouse Dept., Austin, Tex WCSH—Congress Square Hotel Co., Portland, Me WCSH—Congress Square Hotel Co., Portland, Me WCTS—C. T. Sheere Co., Worcester, Mass. WCUW—Clark University, Worcester, Mass. WDAD—Dad's Auto Accessories, Inc., Nashville, Tenn. WDAD—Dad's Auto Accessories, Inc., Nashville, Tenn. WDAF—Kansas City Star, Kansas City, Mo. WDAG—J. Laurence Martin, Amarillo, Tex. WDAG—Gilham-Schoen Electric Co., Atlanta, Ga. WDBK—M. F. Broz Radio Store, Cleveland, O. WDBO—Rollins College, Winter Park, Fla. WDBR—Tremont Temple Baptist Church, Boston, Mass. WDBY—North Shore Congregational Church, Chicago, Ill. WDCH—Dartmouth College, Hanover, N. H. "WDCH—Dartmouth College, Hanover, N. H. "WEAF—American Tel, & Tel. Co., New York, N. Y. WEAF—American Tel, & Tel. Co., New York, N. Y. WEAH—Hotel Lassen (Rigby-Gray H. Co.), Wichita, Kasi WEAM—Shepard Co., Providence, R. I. WEAN—Shepard Co., Providence, R. I.	1.008.0-278-500 1.310-229-20 1.310-229-20 1.310-229-20 1.310-229-20 1.310-229-20 1.310-225-100 1.400-214-159 1.170-256-50 1.120-268-238-259 1.120-268-238-159 1.330-226-159 1.330-226-159 1.300-228-100 1.320-228-100 1.320-228-100 1.320-228-100 1.320-228-100 1.320-228-100 1.320-228-100 1.320-228-100 1.320-228-100 1.320-28-100
WCAX—University of Vermont, Burlington, VL. WCBC—University of Michigan, Ann Arbor, Mich. WCBD—Wilbur G. Voliva, Zion, Ill. WCBQ—First Baptist Church, Nashville, Tenn. WCCO—Wasbburn Crosby Co., Minneapolis, Minn. WCEE—Charles E. Erbstein, Eigin, Ill. WCLS—H. M. Couch, Joliet, Ill. WCM—Texas Markets & Warchouse Dept., Austin, Tex WCSH—Congress Square Hotel Co., Portland, Me WCTS—C. T. Sherer Co., Worcester, Mass. WCUW—Clark University, Koncester, Mass. WCUW—Clark University, Kansas City, Mo. WDAE—Alaurence Martin, Amarillo, Tex. WDAE—Gilham-Schoen Electric Co., Atlanta, Ga. WDBG—Gilham-Schoen Electric Co., Atlanta, Ga. WDBG—Rollins College, Winter Park, Fla. WDBR—Tremont Temple Baptist Church, Boston, Mass. WDBY—North Shore Congregational Church, Chicago, Ill., WDBC—James L., Bush, Tuscola, Ill. WDCH—Dartmouth College, Hanover, N. H. WEAH—Hotel Lassen (Rigby-Gray H. Co.), Wichita, Kasi WEAH—Hotel Lassen (Rigby-Gray H. Co.), Wichita, Kasi WEAH—Hotel Lassen (Rigby-Gray H. Co.), Wichita, Kasi WEAH—Borough of North Plainfield, N. J. I. WEAM—Borough of North Plainfield, N. J. I. WEAA—Goodwara Tira & Rubber Co. Cleveland, Ohio.	1.080-278-50 1.200-250-10 1.310-229-20 870-345-500 1.700-416-500 1.400-214-15 1120-268-23 1120-268-23 1260-238-25
WCAX—University of Vermont, Burlington, Vt. WCBC—University of Miehigan, Ann Arbor, Mich. WCBD—Wilbur G. Voliva, Zion, Ill. WCBQ—First Baptist Church, Nashville, Tenn. WCCO—Wasbburn Crosby Co., Minneapolis, Minn. WCEE—Charles E. Erbstein, Elgin, Ill. WCLS—H. M. Couch, Joliet, Ill. WCM—Texas Markets & Warchouse Dept., Austin, Tex WCSH—Congress Square Hotel Co., Portland, Me. WCTS—C. T. Sherer Co., Worcester, Mass. WCUW—Clark University, Worcester, Mass. WCUW—Clark University, Worcester, Mass. WCUX and WJR—The Detroit Free Press and Jewett Radic and Phonograph Co., Pontiac, Mich., (operating jointly). *WDAD—Dad's Auto Accessories, Inc., Nashville, Tenn. WDAE—Tampa Daily News, Tampa, Fla. *WDAF—Kansas City Star, Kansas City, Mo. WDAG—J. Laurenco Martin, Amarillo, Tex. WDBE—Gilham-Schoen Electric Co., Atlanta, Ga. WDBK—M. F. Broz Radio Store, Cleveland, O. WDBS—Remins College, Winter Park, Fla. WDBF—Tremont Temple Baptist Church, Boston, Mass. WDBY—North Shore Congregational Church, Chicago, Ill., WDCH—Dartmouth College, Hanover, N. H. WDZ—James L., Bush, Tuscola, Ill. WWDCH—Dartmouth College, Hanover, N. H. WEAF—American Tel. & Tel. Co., New York, N. Y. WEAH—Hotel Lassen (Rigby-Gray H. Co.), Wichita, Kasi WEAI—Cornell University, Ithaca, N. Y. WEAH—Hotel Lassen (Rigby-Gray H. Co.), Wichita, Kasi WEAI—Cornell University, Ithaca, N. Y. WEAAM—Borough of North Plainfield, N. Plainfield, N. J. I. WEAN—Shepard Co., Providence, R. I.	1.08.0-278-50 1.200-250-50 1.310-229-20 870-345-500 1.770-345-500 1.400-214-159 1.120-258-259 1.120-258-259 1.120-258-259 1.120-258-259 1.120-278-278-100 1.120-278-100 1.120-278-100 1.120-278-100 1.120-278-100 1.120-278-100 1.120-278-100 1.120-278-100 1.120-278-100 1.120-278-100 1.120-288-100 1.
WCAX—University of Vermont, Burlington, Vt. WCBC—University of Miehigan, Ann Arbor, Mich. WCBD—Wilbur G. Voliva, Zion, Ill. WCBQ—First Baptist Church, Nashville, Tenn. WCCO—Wasbburn Crosby Co., Minneapolis, Minn. WCEE—Charles E. Erbstein, Eigin, Ill. WCM—Texas Markets & Warchouse Dept., Austin, Tex. WCSH—Congress Square Hotel Co., Portland, Me. WCTS—C. T. Sherer Co., Worcester, Mass. WCUW—Clark University, Worcester, Mass. WCDAD—Dad's Auto Accessories, Inc., Nashville, Tenn. WDAD—Dad's Auto Accessories, Inc., Nashville, Tenn. WDAF—Kansas City Star, Kansas City, Mo. WDAG—I, Laurence Martin, Amarillo, Tex. WDBE—Gilham-Schoen Electric Co., Atlanta, Ga. WDBK—M. F. Broz Radio Store, Clevcland, O. WDBO—Rollins College, Winter Park, Fla. WDBR—Tremont Temple Baptist Church, Boston, Mass. WDBY—North Shore Congregational Church, Chicago, Ill. WDCH—Dartmouth College, Hanover, N. H. WDEAF—American Tel. & Tel. Co., New York, N. Y. WEAF—American Tel. & Tel. Co., New York, N. Y. WEAF—American Tel. & Tel. Co., New York, N. Y. WEAF—Cornell University, Ithaca, N. Y. WEAF—Cornell University, Ithaca, N. Plainfield, N. J. I. WEAN—Shepard Co., Providence, R. I. WEAN—Shepard Co., Providence, R. I. WEAO—Ohio State University, Columbia, Ohio. WEAV—Iris Theater, Houston, Tex.	1.08.0-278-500 1.200-250-500 1.310-229-200 870-34\$-5000 1.270-236-100 1.270-236-100 1.270-236-500 1.260-238-250 1.260-238-250 1.260-238-250 1.260-238-250 1.260-238-250 1.260-238-250 1.260-238-250 1.260-238-250 1.260-238-250 1.260-238-250 1.260-238-250 1.260-238-250 1.260-238-250 1.260-238-250 1.260-238-100

The Heart of Your Radio Set

A Grid Leak is essential on every set. There are few sets made which wouldn't be improved by the use of a Variable Grid Leak.

Even the set makers admit that.

But those makers say—"Show us a good Variable Grid Leak,"—because they know that most of the variables on the market have been a failure.

Right now -- we're showing them

Buy It



Volt-X Ball-Bearing

Try It

If you are not satisfied, return it and get your money back

Variable Grid Leak

This GRID LEAK is made by an organization which has been handling delicate electrical instruments for years. We know what it means to build accurately and substantially. We KNOW that this GRID LEAK is as nearly perfect as human hands and precise machinery can make it -we're glad to have you try it with the knowledge that if it doesn't do what we claim for it, your money will be refunded.

Clip the coupon, and send it in with \$1.00—a grid leak will be mailed at once.

BURTON & ROGERS MFG. CO.

755 Boylston St. Boston, Mass.

send me one of your VOLT-X VARIABLE GRID LEAKS.

I enclose \$1.00 with the understanding that this merchandise is guaranteed to give satisfaction, or may be returned.

WEBC—Walter C. Bridges, Superior, Wis WEBH—Edgewater Beach Hotel Co., Chicago, Ill WEBJ—Third Avenue Railway Co., New York, N. Y WEBK—Grand Rapids Radio Co., Grand Rapids, Mich. WEBL—Radio Corp. of America, United States (portable) WEBM—Radio Corp. of America, United States (portable) WEBM—Reloit College, Beloit, Wis WEEL—Edison Electric Illuminating Co., Boston, Mass. WEMC—Emmanuel Missionary Col., Berrien Springs, Mic. WENR—All-American Radio Corp., Chicago, Ill. WEW—St. Louis University, St. Louis, Mo. WFAA—Dallas News & Dallas Journal, Dallas, Tex WFAV—University of Nebraska, Lincoln, Neb WFBG—William F. Gable Co., Altoona, Pa WFBH—Galvin Radio Supply Co., Camden, N. J WFBL—Onondoga Hotel, Syracuse, N. Y WFBL—Galvin Radio Supply Co., Camden, N. J WFBL—Frank D. Fallain, Flint, Mich. WFBF—Fifth Infantry, Maryland N. G., Baltimore, Mc WFBF—Frink D. Fallain, Flint, Mich. WFIF—Strawbridge & Clothier, Philadelphla, Pa "WFKB—Francis K. Bridgman, Chicago, Ill. "WFKB—Francis K. Bridgman, Chicago, Ill. "WGBB—Stout Institute, Menomonie, Wis WGBF—Finke Furniture Co., Evansville, Ill. WGBQ—Stout Institute, Menomonie, Wis WGBU—Florida Clties Fin, Co., Fulford By-The-Sea, Fla. WGBU—Florida Clties Fin, Co., Fulford By-The-Sea, Fla. WGBV—Coyne Electrical School, Oak Park, Ill. "WGH—Federal Telephone Mig. Corp., Buffalo, N. Y "WGST—Georgia School of Technology, Atlanta, Ga "WGST—Georgia School of Technology, Atlanta, Ga	F C 1117 111 D
WEDC Water C Paters Com to Mil	A.C. W.L. W.F.
WEBH-Edgewater Beach Hotel Co. Chicago III	810-370-1000
WEBJ-Third Avenue Railway Co., New York, N. Y	.1100-273- 500
*WEBK-Grand Rapids Radio Co., Grand Rapids, Mich.	.1240-242- 100
WEBM—Radio Corp. of America, United States (portable)	1330-226- 100
WEBW-Beloit College, Beloit, Wis	.1120-268- 500
WEEI-Edison Electric Illuminating Co., Boston, Mass.	. 630-476- 500
*WENR—All-American Radio Corp. Chicago Ill	.1130-266-1000
WEW-St. Louis University, St. Louis, Mo	, 1210-248- 100
WFAA—Dallas News & Dallas Journal, Dallas, Tex	. 630-476- 500
WFBG-William F. Gable Co., Altoona, Pa	.1080-278- 100
WFBH-Concourse Radio Corp., New York, N. Y	.1100-273- 500
WEBI — Galvin Radio Supply Co., Camden, N. J	1100-256- 250
WFBM-Merchant Heat & Light Co., Indianapolis, Ind.	.1120-268- 250
WFBR-Fifth Infantry, Maryland N. G., Baltimore, Mc	1.1180-254- 100
WFI-Strawbridge & Clothier Philadelphia Pa	760-395- 500
WFKB-Francis K. Bridgman, Chicago, Ill	.1380-217- 200
*WFRL—Robert Morrison Lacey, Brooklyn, N. Y	1460-205- 100
*WGRR Harry H. Carman, FreeDort, N. Y.	.1230-244- 100
WGBF-Finke Furniture Co., Evansville, Ill	.1270-236- 100
WGBQ-Stout Institute, Menomonie, Wis	,1280-234- 100
WGBU—Florida Clties Fin. Co., Fulford By-The-Sea, Fla.	1080-278- 500
WGBX-University of Maine, Orono, Me	.1190-252- 100
WGES_Course Flectrical School Oak Park III	1200-252- 500
*WGHP—Geo. H. Phelps, Inc., Detroit, Mich	.1110-270- 500
WGMU-A.H. Grebe&Co., Inc. (portable), Richmond Hill, N. Y	1.1270-236- 100
WGN-The Tribune, Chicago, Ill	940-310-750
*WGST-Georgia School of Techonology, Atlanta, Ga	.1110-270- 500
*WGY—General Electric Co., Schenectady, N. Y	. 790-380-3000
*WHAD—Marquette Univ. and Mil. Jour. Mil. Wis	. 1090-275- 500
WHAG-University of Cincinnati, Cincinnati, O	. 1290-233- 100
WHAM—University of Rochester, Rochester, N. Y	1080-278- 100
WHAR—Seaside Hotel, Atlantic City, N. J.	. 1090-275- 500
WHAS Courier Journal & Louisville Times	. 750-400- 500
WHAY—Wilmington Elec Specity Co. Wilmington Del	1130-266- 100
"WGHP—Geo. H. Phelps, Inc., Detrolt, Mich. WGHP—A.H. Grebe&Co., Inc., (portable), Richmond Hill, N. Y. WGN—The Tribune, Chicago, Ill. WGR—Federal Telephone Mfg. Corp., Buffalo, N. Y. WGY—Georgia School of Techono.ogy, Atlanta, Ga. "WGY—General Electric Co., Schenectady, N. Y. WHA—University of Wisconsin, Madison, Wis. "WHAD—Marquette Univ. and Mil. Jour., Mil., Wis. WHAG—University of Rochester, Rochester, N. Y. WHAG—University of Cincinnati, Cincinnati, O. WHAM—University of Rochester, Rochester, N. Y. WHAP—William H. Taylor Finance Corp., Brooklyn, N. Y. WHAF—Seaside Hotel, Atlantic City, N. J. WHAF—Seaside Hotel, Atlantic City, N. J. WHAF—George W. Young, Minneapolis, Minn. WHAV—Wilmington Elec. Specity Co., Wilmington, Del. WHAZ—Rensselaer Polytechnic Institute, Troy, N. Y. WHB—Sweeney School Co., Kansas City, Mo. WHBF—Deardsley Specialty Co., Rock Island, Ill. WHBH—Culver Military Academy, Culver, Ind. WHBP—Johnstown Automobile Co., Johnstown, Pa. WHBP—Johnstown Automobile Co., Johnstown, Pa. WHBW—D. R. Klenzle, Philadelphia, Pa. WHDI—Wm. Hood Dunwoody I. Inst., Minneapolis, Minn WHEC—Hickson Electric Co., Inc., Rochester, N. Y. WHM—George Schubel, New York, N. Y. "WHO—Bankers Life Co., Des Moincs, Iowa. WHT—Radiophone Broadcasting Corporation, Deerfield, Ill WIAD—Howard R. Miller, Philadelphia, Pa.	790-380- 500
WHB-Sweeney School Co., Kansas City, Mo	820-366- 500
WHRH—Culver Military Academy, Culver, Ind	1350-222- 100
WHBP-Johnstown Automobile Co., Johnstown, Pa	1170-256- 100
WHBW-D. R. Klenzle, Philadelphia, Pa	1390-216- 100
WHEC-Hickson Electric Co., Inc., Rochester, N. Y	1160-258- 100
WHK-Radiovox Co., Cleveland, O	1100-273- 250
*WHO—Rankers Life Co. Des Moines Iowa	570-526-5000
WHT-Radiophone Broadcasting Corporation, Deerfield, Ill	1260-238-1500
WIAD—Howard R. Miller, Philadelphia, Pa	1200-250- 100
WIRA—The Capital Times Studio, Madison, Wisc	1270-236- 100
WIBC-L. M. Tate Post No. 39, V.F.W. St. Petersburg, Fla	1350-222- 100
WIBK—University of the City of Toledo, Toledo, U	1460-205- 100
WIBT-O. E. Miller, New York, N. Y	1420-211- 100
W1BW-L. L. Dill, Logansport, Ind	1360-220- 100
WIP—Gimbel Bros., Philadelphia, Pa	590-508- 500
WJAD-Jackson's Radio Eng. Laboratories, Waco, Texas	850-353- 500
WJAG—Norfolk Daily News, Norfolk, Nebr	1110-270- 250 1180-254- 100
WJAM-D. M. Perham, Cedar Rapids, Ia	1120-268- 100
WJAR-The Outlet Co., Providence, R. I	980-306- 500
WIAZ—Pittsburgh Radio Supply House, Pittsburgh, Pa	930-322-1500
WJBC-Hummer Furniture Co., La Salle, Ill	1280-234- 100
WJBI—Robert S. Johnson, Red Bank, N. J	1110-270- 500
*WIID—Supreme Lodge L. O. Moose, Mooseheart, Ill	990-303- 500
WJR-Same as WCX.	740 405 1000
WIZ-Radio Corporation of America, New York, N. Y	660-454-1000
WKAA-H. F. Paar, Cedar Rapids, Iowa	1080-278- 500
WKAF-WKAF Broadcasting Co., Milwaukee, Wis	1150-261- 250 880-341- 500
WKAR-Michigan Agric. Col., E. Lansing, Mich.	1050-286-1000
WKBE-K, and B. Electric Co., Webster, Mass	1300-231- 100
*WKBK-Shirley Kats. New York, N. Y.	1430-210- 500
WKRC-Kodel Radlo Corp., Cincinnatl, O	710-422-1000
*WHO—Bankers Life Co., Des Moines, Iowa. WHT—Radiophone Broadcasting Corporation, Deerfield, Ill WHAD—Howard R. Miller, Philadelphia, Pa. WIAS—Home Electric Co., Burlington, Iowa. WIBA—The Capital Times Studio, Madison, Wisc. WIBC—L. M. Tate Post No. 39, V.F.W. St.Petersburg, Fla WIBK—University of the City of Toledo, Toledo, O. WIBO—L. M. Tate Post No. 10, V.F.W. St.Petersburg, Fla WIBK—University of the City of Toledo, Toledo, O. WIBO—L. E. Miller, New York, N. Y. WIBO—L. E. Miller, New York, N. Y. WIBT—O. E. Miller, New York, N. Y. WIBT—O. E. Miller, New York, N. Y. WIL—St. Louis Star, Benson Radio Co., St. Louis, Mo. WIP—Gimbel Bros., Philadelphia, Pa. WJAD—Jackson's Radio Eng., Laboratories, Waco, Texas. WJAG—Norfolk Dally News, Norfolk, Nebr. WJAK—Clifford L. White, Greentown, Ind. WJAK—Clifford L. White, Greentown, Ind. WJAK—The Outlet Co., Providence, R. I. WJAS—Pittsburgh Radlo Supply House, Pittsburgh, Pa. *WJAZ—Zenlth Radio Corp., Mt. Prospect, Ill. (Limited). WJBC—Hummer Furniture Co., La Salle, Ill. WJBL—Robert S. Johnson, Red Bank, N. J. *WIBL—Wm. Gushard Dry Goods Co., Decatur, Ill. *WJID—Supreme Lodge L. O, Moose, Moosehcart, Ill. *WJY—Radio Corporation of America, New York, N. J. *WYA—Radio Corporation of America, New York, N. J. *WKAA—M. F. Paar, Cedar Rapids, Iowa *WKAA—Madio Corporation of Porto Rico, San Juan, P. R. *WKAR—Michigan Agric. Col., E. Lansing, Mich. *WKBE—Shirley Kats, New York, N. Y. *WKRC—Kodel Radio Corp., Cincinnati, O. *WKAL—First Christian Church, Tulsa, Okla. *WKY—E. C. Hull and H. S. Richards, Oklahoma, Okla.	920-353-1000
WLAL-First Christian Church, Tulsa, Okla	1090-275- 100

	K.C. W.L. W.P.
WLB—University of Minnesota, Minneapolis, Mini WLBL—Wisconsin Dept, of Markets, Stevens Poin WLIT—Lit Bros., Philadelphia, Pa WLS—Sears, Roebuck Co., Chicago, Ill. WLTS—Lane Technical High School, Chicago, Ill	1080-278- 500
WLBL-Wisconsin Dept. of Markets, Stevens Poin	t, Win 1080-278- 500
WLS-Sears, Roebuck Co., Chicago, Ill.	870-345- 500
WLTS-Lane Technical High School, Chicago, Ill	11160-258- 100
WLW-Crosley Radio Corp., Harrison, O	710-422 500
WLWL-Mis, Soc. of St. Paul the Apostle, New You	rk1040-288-1000
WMAC-Clive B. Meredith, Cazenovia, N. Y	1090-275- 100
WMAK—Norten Laboratories Lockport N V	255 08U-441-100U
WMAQ-Chicago Daily News, Chicago, Ill	670-448- 500
WMAZ-Mercer University, Macon, Ga	1150-261- 500
WMBF—Fleetwood Hotel Miami Beach, Fla	780-384- 500
WMC-Commercial Appeal, Memphis, Tenn	600-500- 500
*WMCA-Greeley Square Hotel Co., Hoboken, N. J.	880-341- 500
WNAC—Shepard Stores, Boston, Mass	1070-280- 500
WNAD-University of Oklahoma, Norman, Okla	1180-254- 250
*WNAPWittenberg Cottege, Springheid, Ohio	1200-250-100
WNAX—Dakota Radio Apparatus Co., Yankton, S.	Dak1230-244- 100
WNJ-Radio Shop of Newark, Newark, N. J	1290-233- 100
"WNVC-City of New York New York N. V.	1120-208- 300
WOAI-Southern Equipment Co., San Antonio, Te	xas760-395-1500
WOAN-James D. Vaughn, Lawrenceburg, Tenn	1060-283- \$00 \$20-\$26-1000
*WOAX—Franklyn J. Wolff, Trenton, N. J.	1250-240- 500
WOC-Palmer School of Chiropractic, Davenport, Ic	wa 620-484-5000
WODA—O'Dea Temple of Music, Paterson, N. J.	1110-270- 750
*WOK-Neutrowound Radio Mig. Co., Homewood, 1	Ш1380-217-5000
WOO-John Wanamaker, Philadelphia, Pa	590-508- 500
WOR-L. Bamberger & Co., Newark, N. I.	740-405- 500
WLW—Crosley Radio Corp., Harrison, O WLWL—Mis. Soc. of St. Paul the Apostle, New Yow MAC—Clive B. Meredith, Cazenovia, N. Y WMAF—Round Hills Radio Corp., Dartmouth, M. WMAK—Norton Laboratories, Lockport, N. Y WMAQ—Chicago Daily News, Chicago, Ill. WMAQ—Chicago Daily News, Chicago, Ill. WMAQ—Mercer University, Alacon, Ga WMBB—American Bond & Mortgage Co., Chicago, WMBF—Fieetwood Hotel, Miami Beach, Fla. WMC—Commercial Appeai, Memphis, Tenn *WMCA—Greeley Square Hotel Co., Hoboken, N. J. WNAB—Shepard Stores, Boston, Mass WNAD—University of Oklahoma, Norman, Okla WNAX—Dakota Radio Apparatus Co., Yankton, S. WNJ—Radio Shop of Newark, Newark, N. J WNOX—People's Tel. & Tel. Co., Knosville, Tenn WNYC—City of New York, New York, N. Y WOAL—Southern Equipment Co., San Antonio, Te WOAN—James D. Vaughn, Lawrenceburg, Tenn WOAW—Woodmen of the World, Omaha, Nebr WOAW—Woodmen of the World, Omaha, Nebr WOAW—Woodmen of the World, Omaha, Nebr "WOA—Temple of Music, Paterson, N. J. WOO—Pendmer School of Chiropractic, Davenport, Ic WODA—O'Dea Temple of Music, Paterson, N. J. WOO—John Wanamaker, Philadelphia, Pa "WOR—People's Puipit Association, Batavia, Ill. WOS—Missouri State Marketing Bureau, Jefferson Cit WOWL—Owi Battery Co., New Orleans, La "WOWL—Owi Battery Co., New Orleans, La	1090-275-\$000
WORD—reopies Pulpit Association, Batavia, It. WOS—Missouri State Marketing Bureau, Jefferson Cit WOWL—Owi Battery Co., New Orleans, La WOWO—Main Auto Supply Co., Fort Wayne, Ind., WPG—Municipality of Atlantic City, Atlantic City, WPRC—Wilson Printing & Radio Co., Harrisburg, F WPSC—Pennsylvania State College, State College, P. WOAA—Horree A. Reale Iz. Parkethurg Pa.	y, Mo. 680-441- 300
WPG-Municipality of Atlantic City, Atlantic City,	N. J.1000-300- 500
WPRC—Wilson Printing & Radio Co., Harrisburg, B.	1150-261- 500
WOAA—Horace A. Beale, Jr., Parkesburg, Pa	1360-220- 500
WOAC-Gish Radio Service, Amarillo, Tex	1140 263 100
WOAN—Scrapton Times, Scrapton, Pa	1200-250- 100
WQAO-Calvary Baptist Church, New York, N. Y	833-360- 100
WOJ-Calumet Rainbow Broadcasting Co., Chicago,	1340-224- 100
WRAK-Economy Light Co., Escanaba, Mich	1170-256- 100
WRAM-Lombard College, Galesburg, Ili	1140 261 100
*WRAY—Antioch College, Yellow Springs, Onlo	1120-268- 500
WRC-Radio Corporation of America, Washington, D.	C 640-469-1000
WRCO-Wynne, Radio Co., Raleigh, N. C	1050-286- 500
*WRK-Doron Bros, Electrical Co., Hamilton, O	1110-270- 100
WRM-University of Illinois, Urbana, Ill	1270-236-100
WRNY—Experimenter Publishing Co., New York, N.	Y1160-258- 500
WRR-Dallas Police & Fire Dept., Dallas, Tex	1300-261- 350
WRST-Radiotel Mfg. Co., Bay Shore, N. Y	N. Y.1100-273- 500
WSAC—Clemson Agric. Col., Clemson College, S. C.	890-337- 500
*WSAI-United States Playing Card Co., Cincinnati,	O 920-326-3000 1
WSAN-Alientown Call Publishing Co., Allentown, Pa	1310-229- 100
WSAR-Doughty & Welch Electric Co., Fall River, A	fass1180-254-100
*WSAX—Zenith Radio Corp., Chicago, Ill	700-428-1000
WSBC-World Battery Co., Chicago, 18	1430-210- 200
WSBF-Stix, Baer & Fuller, St. Louis, Mo	1140-263- 250
WSKC-World's Star Knitting Co., Bay City Mich.	1150-261- 100
WSMB-Saenger A'm'h Co., & Maison Blanche N. O.	La. 940-319-500
WSMK-S. M. K. Radio Corp., Dayton, Uhio	Wis.1220-246- 500
*WSRO—Radio Co., Hamilton, Ohio	1190-252- 100
WSUI—State University of Iowa, Iowa City, Iowa	1200-250- 500
WTAB-Fall River Daily Herald Pub. Co., Fall R'vr, A	fass.1130-266- 100
*WTAC-Penn, Traffic Co., Johnstown, Pa	770-580-2500
WTAN-Willard Storage Battery Co., Cleveland U	1150-261- 100
*WTAT-Edison Illum'ting Co., Boston, Mass., (portable	1230-244- 100
*WTAW-Agri. & Mech. Col. of Texas, Col. Station, To	1370-219- 250
WTIC-Travelers Insurance Co., Hartford, Conn	860-549- 500
WWAD-Wright & Wright, Philadelphia, Pa	V 1410-211- 500
WWGL-Radio Engineering Corp., Richmond Hill, N.	1130-266- 500
WWJ-Detroit News, Detroit, Mich	1000.175-1000
WVWO—Stain Auto Supply Co., Fort Wayne, MVPG—Municipality of Atlantic City, *WPRC—Wilson Printing & Radio Co., Harrisburg, F. WPSC—Pennsylvania State College, State College, P. WQAA—Horace A. Beale, Jr., Parkesburg, Pa WQAD—Giestrical Equipment Co., Miami, Fla WQAD—Electrical Equipment Co., Miami, Fla WQAD—Caivary Baptist Church, New York, N. Y WRAM—Lombard College, Galesburg, Ili WRAM—Lombard College, Galesburg, Ili	1090-213-100