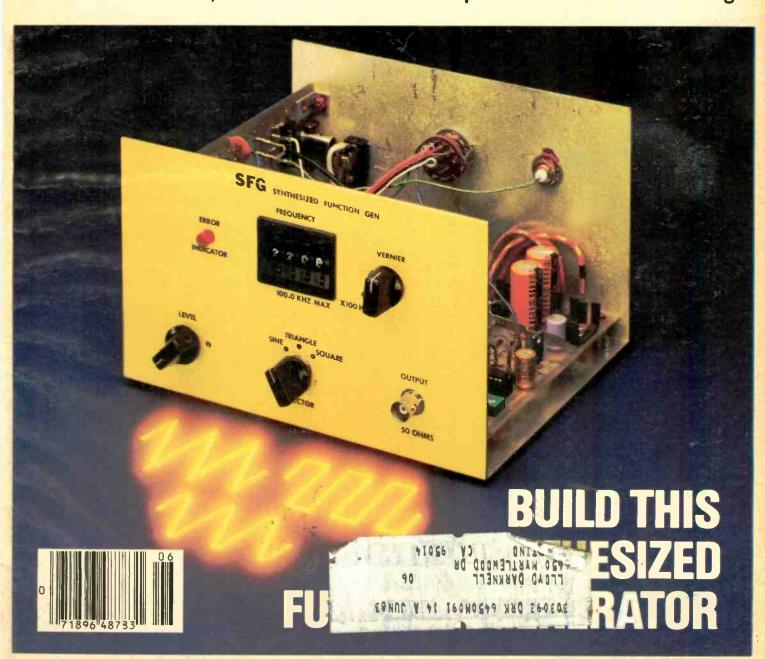
# Radio - Digital Hi-Fi FOR THE 1980's \$1.25 JUNE 1980 | \$1.25 JUNE

Television—how it all began
Improved automotive voltage regulator
How to interface an A/D converter

Satellite-TV reception pitfalls
Build a professional drum synthesizer
Eavesdrop on secret shortwave messages



# Take a good look at VACO.



Northbrook, IL 60062 U.S.A.
CIRCLE 21 ON FREE INFORMATION CARD

Olivetti Breakthrough

The world's smallest electronic printer will never run out of paper, ink or batteries thanks to Olivetti, JS&A and some incredible new technology.





The new pocket-sized Olivetti calculator slides open to unveil one of the most advanced printing heads ever developed.

It's a major breakthrough. That calculator shown above is the most advanced printing calculator in the world.

## SLIP TOP PRINTER

The new Olivetti Logos 9 is only 1" x 2½" x 45%" – smaller than many cigarette packages. It has a full 12-digit liquid crystal display with add mode and full-floating or fixed position decimal.

To turn the unit into a printer, you simply slide up the top of the unit to expose the world's smallest and one of the most precise printing heads. The printing head prints letters and numbers, identifies each entry and even clearly separates groups of three whole numbers for easy readability.

## PLENTY MORE

If its size and printing head are breakthroughs, so is its paper system. The paper is loaded in special cartridges with enough paper per cartridge for 1300 entries. All you do is simply pop a cartridge into the bottom of the unit each time you change rolls. It's the most convenient way ever designed to change a roll of paper for a printing calculator.

But if you're like most Americans, you'd be concerned about paper supply. Where do you get those special cartridges, and how do you know if you can get them years from now?

That's where JS&A comes in. A 32-roll supply—all you'll ever need for three full years—is only \$16. That's enough paper for 41,000 entries or approximately 52 line entries each working day for three full years.

But even more important, within one year stationery stores will stock the cartridges, and we predict that the Olivetti cartridge will become a standard in the industry.

## NO INK CARTRIDGES

The paper is a new type that looks exactly like conventional paper. But the paper, when struck, leaves a clear sharp image without the use of ink. So there's no messy cartridge required and no space needed to store one. You'll never need ink again.

The rechargeable batteries last for 8,000 lines when you use just the printer and 80 hours using just the liquid crystal display. The batteries can be recharged 500 times, so theoretically the batteries should last for 300 rolls of paper, or more than nine times the life of your paper supply. The batteries can also be easily replaced.

### POWERFUL COMPUTER

The features looked great. The world's smallest size, the paper roll convenience, the no-ink system, the battery life and the large 12-digit liquid crystal display were enough to convince us, but would the new Olivetti be considered a toy? Then we learned about its computational power and features which we feel are better than many of the most professional full-featured printing calculators.

Speed It's the world's fastest small printer with a speed of 2.1 lines per second. The unit also has a buffer so if you enter data faster than the unit, it will still print out each entry.

Memories The Logos 9 has two separate memories. One is an accumulating memory, and the other is a fully independent memory. And the display and printer indicate which memory is on the paper tape.

Printing Head The totally new printing head is a semi-alpha numeric system which labels all entries with letters to indicate the entry. For example LP is list price and CNT means item count.

Clock The unit is so complete, Olivetti even threw in a digital clock function. Your unit will display accurate time when the 12-digit display is not in use.

Gross Margin It automatically computes everything from gross margins to discounts and retail pricing. You just enter your percentage mark-ups in its memory, and it will automatically compute the results while retaining the formula and percentage in memory.

Plus More It has automatic round off, letting you select which figure to round off to. You can add a column of figures and then average your calculations automatically. The full-information liquid crystal display will tell you everything from when you're in the printer mode to whether you have something in memory and in which memory.

The technological breakthroughs in the Logos 9 were possible because Olivetti was able to eliminate the many interface components between the integrated circuit and the printing head. This was all made possible because Olivetti designed the entire system. not just a few of the components as is the case with most calculators.

So there it was. Great features, great convenience and great value for only \$89.95 complete with batteries, charger and 90-day limited warranty. For \$16 more, you can get 32

cartridges—all the paper you'll ever need for three years or for \$10 more you can get 16 cartridges. So impresed are we with the Olivetti Logos 9 that we are making the following ofter:

### FREE TRIAL OFFER

We urge you to test the Olivetti Logos 9 now. Order one for our 30-day no obligation trial. See the clear and easy-to-read paper tape and display. Use it as a pocket calculator, and carry it in your briefcase wherever you go. Experience the convenience of always having a printing calculator there whenever you need a permanent record of your transactions.

After 30-days of actual use, decide if you want to keep it. If you do you'll own the smallest, most advanced and convenient pocket printing calculator in the world. If for any reason you're not completely satisfied, simply return your unit within 30-days for a prompt and courteous refund, including your \$2.50 postage and handling. You can't lose.

Olivetti selected JS&A to exclusively introduce this exciting new product. With its solid-state design and high quality printing mechanism, the Olivetti should not require service. But if service is ever required, Olivetti maintains a convenient service-by-mail center as close as your mailbox.

To order your unit for our trial, simply send your money order or personal check for \$89.95 plus \$2.50 for postage and handling (personal check orders, allow 20 days to clear our bank) to the address below, or credit card buyers may call our toll-free number below. Add \$16 for 32 paper cartridges or \$10 for 16 cartridges. (Illinois residents please add 6% sales tax.)

Who would have imagined a printing calculator this small and this convenient with this much computational power just a few months ago? The Olivetti Logos 9 deserves your test. Order one at no obligation, today.

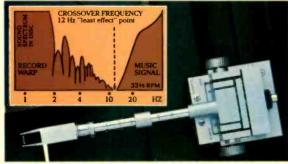


## RADIO-ELECTRONICS

## Yamaha's PX-2 linear tracking turntable. A class of one.



Yamaha's new PX-2, the flagship of a remarkable new series of turntables from Yamaha, is destined to become the new standard of the audio industry. It is a masterpiece in the art of music reproduction. Totally in a class by itself.



One of the major performance advancements on the PX-2 is Yamaha's unique optimum mass straight tonearm assembly. This design concept is Yamaha's direct challenge to the industry trend of low-mass tonearms. Among the most significant benefits of optimum mass is that it specifically addresses two of the most critical elements of music signal tonal quality—tonearm resonant frequency characteristics and high trackability with a wide range of cartridges. Tonearm mass is such a critical element in sound reproduction (especially in the low and high frequency ranges) that Yamaha has designed this optimum mass tonearm to insure its resonance frequency is at the "least effect" point. (See graph.) As a further benefit, the vast majority of available cartridges can be effectively

matched with the Yamaha tonearm. Even MC types.

But the optimum mass tonearm is only one factor that puts the PX-2 in a class by itself. There's much more. Like an extraordinary 80dB S/N ratio, with incredibly accurate tangential tracking—constantly monitored by an opto-electronic sensor. The PX-2 is also a study in durability with its solid, anti-resonant monolithic diecast aluminum base. And the combined effect of the hefty platter and the heavy-duty DC motor depresses wow and flutter to below 0.01q<sub>0</sub>.

Yet with all this performance, the PX-2 is deceptively easy to operate. All the microprocessor-activated controls are easily accessible—without lifting the dustcover.

The balance of the turntables in our new line (the P-750,



new line (the P-750, P-550, P-450 and P-350) all incorporate this same optimum mass tonearm philosophy. Each will set new standards for performance per dollar invested.

Visit your local Yamaha Audio Specialty Dealer for a personal test of our remarkable

PX-2 and the other superb turntables in our new series. You'll hear music that's truly in a class by itself.

For more information write us at Yamaha, Audio Division, P.O. Box 6600, Buena Park, CA 90622.

"Yamaha cartridges shown (MC-1X and MC-7) on both models are optional.



## Radio-Electronics®

## THE MAGAZINE FOR NEW IDEAS IN ELECTRONICS

**Electronics publishers since 1908** 

-----


JUNE 1980 Vol. 51 No. 6

SPECIAL FEATURE	43	HISTORY OF TELEVISION  A chronological look at the advances that made telev reality. Kathy Goforth						
BUILD	47	AUTOMOTIVE VOLTAGE REGI Improved design overcomes ma factory-installed units. L. Steve	any of	the shortcomings of				
	51	SYNTHESIZED FUNCTION GENERATOR Phase-locked-loop technology results in improved performance. Gary McClellan						
	59	PROFESSIONAL DRUM SYNTI Part 2—Final construction deta many of the features normally f several times more. Steve Woo	ils. Th	is unique device provides				
TECHNOLOGY	4	LOOKING AHEAD Tomorrow's news today. David	Lache	enbruch				
	26	SATELLITE TV NEWS The latest happenings in an exc Gary H. Arlen	iting r	new industry.				
	70	NEW IDEAS A winning circuit application from	m our	readers.				
	80	HOBBY CORNER A 555-timer based control circuvariety of applications. Earl "Do						
RADIO	66	INTERNATIONAL NUMBER ST Secret coded messages are be Here's a look at when and when messages may mean. Robert B	ing br	oadcast internationally. sten in and what the				
	72	COMMUNICATIONS CORNER A look at how an audio process performance. Herb Friedman	or bo	osts receiver				
AUDIO	63	DIGITAL AUDIO FOR THE 1980 A look at PCM technology and Len Feldman		tlook for the 1980's.				
VIDEO	68	BACKYARD SATELLITE-TV RE A rundown of some of the misc						
	78	SERVICE CLINIC Conventional power-supply circ Jack Darr	uits th	at look very odd.				
	79	SERVICE QUESTIONS R-E's Service Editor solves tech	nniciar	ns' problems.				
COMPUTERS	56	HOW TO CONNECT AN A/D C Here's how to interface your ne project to analog signals. Josep	xt mic	roprocessor-based				
EQUIPMENT REPORTS		Global Specialties 3001 Capac						
REPORTS	38 39	Heathkit/Thomas TO-1860 Elec Lafayette BCR-101 General Co		-				
DEPARTMENTS	110	Advertising Index	22	Letters				
	16	Advertising Sales Offices	88	Market Center				
	83 16	Computer Products Editorial	81 17	New Products Next Month				
	111	Free Information Card	76	Radio Products				


HICTORY OF THE EVICION

## ON THE COVER

This unique function generator uses phase-locked-loop technology to overcome many of the shortcomings of commercially-avallable units. Frequency stability is supurb. Sine, square, and triangular waveforms are provided via a 50-ohm output jack. The generator also has a separate set of outputs to drive TTL loads.



TELEVISION—from the drawing board to a reality. Shown above is the Jenkins Projection Radiovisor, developed in 1931. For a look at the history of television, turn to page 43.



DIGITAL AUDIO for the 1980's. The squarewave response of Toshiba's PCM recorder shows the improved performance of this new audio technology. For the rest of the details, turn to page 63.

Radio-Electronics, (ISSN 0033-7882) Published monthly by Gernsback Publications, Inc., 200 Park Avenue South, New York, NY 10003. Phone: 212-777-6400. Controlled Circulation Postage Paid at Concord, NH. One-year subscription rate: U.S.A. and U.S. possessions, \$13.00, Canada, \$16.00. Other countries, \$18.00. Single copies \$1.25. © 1980 by Gernsback Publications, Inc. All rights reserved. Printed in U.S.A.

Subscription Service: Mail all subscription orders, changes, correspondence and Postmaster Notices of undelivered copies (Form 3579) to Radio-Electronics Subscription Service, Box 2520, Boulder, CO 80322.

A stamped self-addressed envelope must accompany all submitted manuscripts and/or artwork or photographs if their return is desired should they be rejected. We disclaim any responsibility for the loss or damage of manuscripts and/or artwork or photographs while in our possession or otherwise.

What's News

12

## ADIO-ELECTRONICS

## looking ahead

Super-satellites: A new domestic communications satellite with double the capacity of any in existence or planned has been proposed to the FCC by Southern Pacific Communications. SPC has asked for approval to operate three satellites with the equivalent of 48 transponders each and says it could start service by 1982. SPC is basing arguments for its system on more efficient use of available orbiting spots, which now are becoming scarce. Existing domestic satellites are operated by AT&T, Western Union and RCA, with Hughes Communications also seeking to operate a bird. SPC said its system would involve an investment of about \$196 million and would operate on both 4-6 and 11-14 GHz bands.

Zer. ith joins RCA: The grooved-capacitance videodisc system began to look like an American standard when Zenith announced it would adopt the system, developed by RCA. Zenith said its first players would be on the market around mid-1981, and it would be manufacturing its own players in 1982. The initial players for Zenith's market entry will be supplied on a private-label basis by RCA, which earlier had announced it would start marketing its own players early in 1981. Zenith's proposed price for the players—under \$500—was the same as RCA's. Zenith said it chose the system because it has mass-market potential at a reasonable price.

Zenith thus becomes the second of RCA's major business rivals to join with it in agreements involving the capacitance videodisc system—the first was CBS, which will press discs for the system. The incompatible Philips/MCA grooveless optical system is already on the U.S. market, the discs being sold by MCA and players by Magnavox (at \$775). And this month, Pioneer Electronics will market a player compatible with the Philips/MCA standards. The Matsushita-JVC Video High Density (VHD) grooveless capacitance system so far is still at the starting gate, with no firm adherents.

Phony videotapes: The video boom has spawned a small flood of counterfeit blank cassettes. Most of them from Taiwan, these tapes are packaged in authentic-looking Beta cassettes, but they're loaded with computer tape instead of properly formulated videotape. Some of these have been seized by authorities, but others have found their way into stores. It's very easy to avoid being duped into buying this new "white-box" rip-off. Just insist on tape with recognizable brand names on the box—either tape or equipment manufacturer names. The phony stuff which has been coming in so far generally carries unheard-of brands.

Stereo sound for TV: Whether television deserves stereophonic sound is still hot subject for debate. Japan already has a multi-channel sound system for television, uses it for both stereo and dual-language audio tracks. Japanese home VCR's now are beginning to appear with dual sound tracks to take advantage of the new sound service. The FCC is currently conducting an inquiry into multi-sound channels on TV and the EIA has a technical committee looking into the matter of future

standards. AT&T Long Lines has equipped its intercity network interconnections for a switchover to stereo sound when and if.

Stereo also has become a hot subject in the videodisc field. The MCA/Philips optical disc system now on sale in the U.S. has a provision for stereophonic sound and output jacks for attaching to a home stereo sound system. Other proposed disc systems also feature stereo sound. RCA surprised most observers when it announced that the initial version of its disc system would ignore stereo—both on discs and players—because they would initially be attached to color TV sets capable only of reproducing monophonic sound.

Sound quality of home videocassette recorders is poor, to put it mildly. But now a tape-programming company called Media Home Entertainment proposes to get around all that by releasing videocassettes with stereo sound. How's it done? Simply—musical videocassette releases are accompanied by audio cassettes with a stereo soundtrack. A beep recorded on the videocassette tells the viewer exactly when to push the PLAY button on the cassette deck to synchronize the stereo track with the video performance.

Flat-panel TV: There seem to be renewed efforts in flat-panel TV using conventional picture-tube-like approaches featuring the phenomenon of cathodoluminescence. RCA Laboratories in Princeton, NJ, has been working in this direction since 1973 and says it feels that this area is the most promising it has investigated, and it could result in a commercial product in the "mid-to-late 1980's."

RCA is aiming at a panel 4 to 5 inches thick by 50 inches in diagonal measurement, with all television circuits (including sound and loudspeakers) within the picture frame. It calls its approach "modular guided-beam technology," or as its scientists explain it, "collapsing a picture tube into flat geometry." As envisioned, the panel has a relatively conventional phosphor screen and shadow mask. A 40-inch-long cathode runs along the base of the panel. The screen is divided into 40 one-inch vertical modules, each 30 inches high and separated from the adjacent one by a vertical electrode. RCA so far has built a developmental prototype of a 5-by-10-inch segment of the display. Its goal is a manufacturable panel with quality equal to that of a color picture tube at a reasonable cost.

Another television manufacturer—GTE, maker of Sylvania, Philco, and Saba TV sets—is working in a somewhat similar direction. As reported here (Radio-Electronics, November 1978), GTE is working with a team of former Zenith engineers to develop large-screen gasdischarge tubes suitable for color TV displays. Besides the fact that both companies are working in the field of cathodoluminescence, RCA and GTE have something else in common—they're both hoping to start with large displays 35 to 50 inches in diameter, obviously aiming at market segments where they hope to have advantages over Japanese Manufacturers.

DAVID LACHENBRUCH CONTRIBUTING EDITOR

# The more logical way to look inside an IC.

Our 23-oz. Logical Analysis Test Kits include

Logic Probe, Digital Pulser, Logic Monitor, complete

manuals and accessories, plus case.

LTC Logical Analysis Test Kits: everything you need for over 90% of your digital testing.

Everything you need is at your fingertips. Circuit-powered. And easy to use.

Poody to read logic activity at a plance.

tips. Circuit-powered. And easy to use.
Ready to read logic activity at a glance,
point-by-point or IC by IC. Or to inject digital
signals for testing.

Let the LEDs of our Probes, Pulsers and Logic Monitors light the way to answers for your troubleshooting, design and educational needs. The Logical Analysis Test Kit comes in two versions: our \$250.00\* High-Speed Kit, LTC-2, which captures pulses as narrow as 6 nsec, reprates to 60 MHz; and our \$220.00\* Standard Kit, LTC-1, which goes to 50 nsec, 10 MHz. Both include complete manuals, accessories and a compact, custom-molded case. Either way, you've got a strong case for simplified digital testing.

Smarter tools for testing and design.

GLOBAL SPECIALTIES CORPORATION

70 Fulton Terr., New Haven, CT 06509 (203) 624-3103, TWX 710-465-1227 OTHER OFFICES: San Francisco (415) 421-8872, TWX 910-372-7992 Europe: Phone Saffron-Walden 0799-21682, TLX 817477 Canada: Len Finkler Ltd., Downsview, Ontario

Call toll-free for details 1-800-243-6077

\*Suggested U.S. resale. Available at selected local distributors. Prices, specifications subject to change without notice. © Copyright 1980 Global Specialties Corporation.

CIRCLE 40 ON FREE INFORMATION CARD

## U.S. & Canada Sales Representatives for all Fluke products

AK, Anchorage	(907) 279-5741
AL, Huntsville	(205) 881-6220
ALB, Calgary (S)	(403) 230-1341
AZ, Tempe B.C., Burnaby	(602) 967-8724
B.C., Burnaby	(604) 294-1326
CA, Burbank (S)	(213) 849-7181
CA, Santa Clara (S)	(408) 224-1505
CA, Tustin	(714) 838-8863
CA, Carson	(213) 538-3900
CO, Denver (S)	(303) 750-1222
CT, Glastonbury	(203) 633-0777
FL, Orlando (S)	(305) 896-4881
GA, Atlanta	(404) 321-0980
HI, Honolulu (S)	(808) 847-1138
IA, Iowa City	(319) 354-2811
IL, Rolling Meadows (S)	(312) 398-0850
IN, Indianapolis	
KA Chausas Mission	(317) 244-2456
KA, Shaunee Mission	(913) 381-9800
LA, Metairie	(504) 455-0814
MA, Waltham (S)	(617) 890-1600
MD, Baltimore (S)	(301) 792-7060
MD, Rockville (S)	(301) 770-1570
MI, Livonia	(313) 522-9140
MN, Apple Valley (S)	(612) 432-9400
MO, Hazelwood	(314) 731-3388
NC, Greensboro (S)	(919) 273-1918
NJ, Paramus (S)	(201) 262-9550
NM, Albuquerque	(505) 265-8431
NS, Dartsmouth	(902) 469-7865
NY, Rochester	(716) 266-1400
OH, Dayton	(513) 233-2238
OH, Middleburg Heights	(216) 234-4540
ONT, Mississuaga (S)	(416) 678-1500
ONT, Ottawa	(613) 829-9651
OR, Portland	(503) 642-1342
PA, King of Prussia	(215) 265-4040
PA, Pittsburg	(412) 261-5171
QUE, St. Laurent (S)	(514) 731-8564
TX, Austin	(512) 478-9901
TX, Dallas (S)	(214) 233-9990
TX, Houston	(713) 683-7913
TX, San Antonio	(512) 340-2621
UT, Sandy	(801) 566-4864
WA, Kennewick	(509) 735-4234
WA, Seattle	(206) 575-3765
(S) = Service also	

## (S) = Service also

## U.S. & Canada Distributors of low-cost Digital Multimeters, Counters, & Thermometers

AK, Anchorage	(907) 277-7117
AK, Fairbanks	(907) 452-1011
AK, Valdez	(907) 835-4880
AL, Mobile	(205) 479-8581
ALB. Edmonton .	(403) 455-4122
AR, Jonesboro	(501) 932-7811
AR, Morrilton	(501) 354-1849
AZ, Phoenix	(602) 258-8151
AZ, Phoenix	(602) 243-4111
AZ, Phoenix	(602) 249-2232
AZ, Scottsdale	(602) 947-7841
AZ, Tempe	(602) 968-6241
AZ, Tucson	(602) 881-2348
BC, Kamloops	(604) 374-5002
BC, Kelowna	(604) 860-0585
BC, Nanaimo	(604) 753-1124
BC, Vernon	(604) 545-2394
BC, Victoria	(604) 388-6111
CA, Anaheim	(714) 630-7016
CA, Chico	(702) 329-1308
CA, Culver City	(213) 390-3595
CA, El Segundo	(213) 322-8100
CA, Fresno	(209) 268-6111
CA, Hayward	(415) 783-1911
CA, Irvine	(714) 754-6624
CA, Los Angeles	(213) 685-4340
CA, Los Angeles	(213) 670-7880
CA, Modesto	(209) 527-5850
CA, Monterey	(408) 375-3144
CA, Napa	

OA Dele Alke	
CA, Palo Alto CA, Palo Alto CA, Redding CA, Rehnert Park CA, Sacramento CA, Salinas CA, San Diego CA, San Diego CA, San Francisco CA, Santa Ana	(415) 968-031:
CA Padding	(415) 326-543
CA Robbert Park	(707) 504 757
CA Sacramento	(016) 446 212
CA Salinas	(400) 757 417
CA San Diego	(714) 565 017
CA San Diego	(714) 560-494
CA San Francisco	(714) 500-404
CA Santa Ana	(714) 547 040
CA Santa Clara	(114) 341-042
CA Santa Monica	(212) 920 122
CA, Santa Ana CA, Santa Clara CA, Santa Monica CA, Stockton	(400) 727 250
CA, Sunnyvale	(408) 243-412
CA Sunnyvale	(408) 743-966
CA, Sunnyvale CA, Vallejo CO, Commerce City CO, Englewood	(707) 644-6676
CO Commerce City	(303) 287 961
CO. Englewood	(303) 779-3600
CT. Hartford	(203) 527-1881
CT. Middletown	(203) 346-6646
CT. New Haven	(203) 787-5921
CT. South Windsor	(203) 289-6853
CT. Stratford	(203) 375-5866
CT. Waterbury	(203) 755-1181
CO, Commerce City CO, Englewood CT, Hartford CT, Middletown CT, New Haven CT, South Windsor CT, Stratford CT, Waterbury FL, Leesburg FL, Miami FL, Orlando FL, Pine Castle GA, Atlanta GA, Atlanta GA, Augusta IL, Bridgeview IL, Chicago IL, Elk Grove Village IL, Joliet IL, Niles IL, Rolling Meadows IN, Indianapolis IN, Indianapolis IN, Indianapolis IN, Indianapolis IN, Indianapolis IN, Seatbend KS, Greatbend KS, Lenexa KS, Salina KS, Wichita LA, Alexandria LA, Alexandria LA, Baton Rouge LA, Lafayette LA, Lake Charles LA, Morgan City LA, New Iberia MA, Burlington MA, Cambridge MA, Framingham MA, Framingham MA, Framingham MA, Framingham MA, Framingham MA, Norwood MAN, Winnipeg MD, Gaithersburg MD, Gaithersburg MD, Timonium MI, Livonia	(904) 728-2369
FL, Miami	(305) 633-6973
FL, Orlando	(305) 843-6770
FL, Pine Castle	(305) 855-4920
GA, Atlanta	(404) 261-7100
GA, Atlanta	(404) 762-5181
GA, Augusta	(404) 722-2055
IL, Bridgeview	(312) 430-2292
IL, Chicago	(312) 622-7766
IL, Elk Grove Village	(312) 593-8650
IL, Joliet	(815) 729-0820
IL, Niles	(312) 297-4200
IL, Rolling Meadows	(312) 394-5441
IN, Indianapolis	(317) 545-1373
IN, Indianapolis	(317) 849-3682
KS, Greatbend	(316) 793-3507
KS, Lenexa	(913) 292-1700
KS, Salina	(913) 823-6353
KS, Wichita	(316) 524-3205
KS, Wichita	(316) 267-5216
LA, Alexandria	(318) 443-4517
LA, Baton Houge	(504) 344-8114
LA, Larayette	(318) 233-0105
LA, Lake Charles	(318) 439-2493
LA New Iboria	(304) 383-9831
MA Burlington	(510) 309-9010
MA Cambridge	(017) 272-9430 (617) 401 5500
MA Framingham	(617) 931-3300
MA Framingham	(617) 879-7030 (617) 879-83 <i>8</i> 1
MA. Norwood	(617) 762-1006
MAN. Winninga	(204) 632-1260
MD. Gaithersburg	(301) 948-0710
MD, Timonium	(301) 252-1260
MI, Livonia	(313) 525-1155
MI, Livonia	(313) 525-1800
MD, Gaithersburg MD, Timonium MI, Livonia MI, Livonia MI, Madison Heights	(313) 588-2300
MIN, Dulutti	(218) /22-1/66
MN, Duluth MN, Minneapolis MN, Minneapolis	(612) 425-1636
MN, Minneapolis	(612) 332-1325
MN, St. Cloud	(612) 251-7711
MN, St. Paul	(612) 222-4781
MO, Raytown	(816) 358-7272
MO, St. Charles	(314) 946-5073
MU, St. Louis	(314) 426 4500
MS, Jackson	(601) 354-5700
MN, Minneapolis MN, Minneapolis MN, St. Cloud MN, St. Paul MO, Raytown MO, St. Charles MO, St. Louis MS, Jackson MS, Pascagoula MS, Tupelo NC, Charlotte NC, Charlotte NC, Charlotte NC, Fayettesville NC, Gastonia NE, Lincoln NE, North Platte NE, Omaha NE, Lincoln NE, Omaha	(601) /69-1672
NC Charlotte	(UUI) 042-0832
NC Charlotte	(104) 311-5413 (704) 304 4244
NC Favettesville	(104) 334-4341 (010) 485-2111
NC. Gastonia	(704) 864-3221
NE. Lincoln	(402) 466-8221
NE. North Platte	(308) 532-9260
NE. Omaha	(402) 734-6750
NJ, Edison	(201) 287-0517
NJ, Fairfield	(201) 227-7720
NJ, South Plainfield	(201) 753-4600
NE. Omaha NJ. Edison NJ. Fairfield NJ. South Plainfield NM. Albuquerque	(505) 299-7658
NY, Corning	(607) 962-0555

NY, Farmingdale	(516) 289-1653
NY, Great Neck	(516) 485-7430
NY, Hauppaugue	(516) 231-6333
NY, Hauppaugue NY, New York NY, New York NY, Penfield	(212) 687-2224
NY. New York	(212) 691-1171
NY Penfield	(716) 377-1020
NY Rochester	
NY, Rochester NY, Thornwood	(716) 454-7800 (914) 769-8070
NY, Vestal	(514) 705-0070
Alv Woodham	(607) 748-8211
NY, Woodbury	(516) 921-8700
OH, Cleveland OH, Cleveland	(216) 587-3600
OH, Cleveland	(216) 267-0445
OH, Dayton	(513) 435-2134
OH, Dayton	(513) 434-7500
OH, Dayton	(513) 236-9900
OH, Dayton OH, Dayton OH, Mansfield	(419) 747-6549
OK, Tulsa	(918) 836-0286
ONT, Sudbury	(705) 674-5691
OR. Eugene	/503) 342-3381
OR, Medford	(503) 779-7933
OR. Portland	(503) 233-3691
OR, Portland	(503) 659-2701
OR Portland	(503) 233-5341
OR, Portland	(503) 233-3341
DA Bhiladelahia	(503) 254-5541
PA, Philadelphia	(215) 673-5600
PA, Pittsburgh	(412) 731-5230
PA, Pittsburgh	(412) 782-2300
PA, Pittsburgh	(412) 892-2953
PA, Plymouth Meeting PA, Spring House	(215) 825-4990
PA, Spring House	(215) 643-6555
PH, PONCE	(809) 843-2260
SC, Anderson	(803) 226-3421
SC, Charleston	(803) 554-7515
SC. Columbia	(803) 779-5332
SC, Florence	(803) 669-8201
SC, Greenville	(803) 232-5357
SC, Florence SC, Greenville SC, Greenwood	(803) 229-4954
SC, Spartanburg SC, Sumter TN, Jackson	(803) 583-3681
SC. Sumter	(803) 775-2306
TN Jackson	(901) 424-0236
TN, Johnson City	(615) 477-8104
TN Knovville	(615) 966-3441
TN, Knoxville	(901) 345-9500
TN Memphis	
TN, Memphis	(901) 362-9300
TN, Memphis	(901) 332-9358
IN, Nashville	(615) 889-8230
TX, Austin TX, Carollton TX, Dallas	(512) 451-0217
TX, Caroliton	(214) 231-2573
IX, Dallas	(214) 358-4663
TX, Dallas TX, Dallas TX, Dallas TX, Garland TX, Garland	(214) 243-0541
TX, Dallas	(214) 688-0652
TX, Dallas	(214) 824-3001
TX, Garland	(214) 271-5671
1 A, 11003(011	(113) 329-3469
TX, Houston	(713) 641-0267
TX, Houston	(713) 688-9971
TX, Houston	(713) 688-4494
TX, Houston	(713) 223-4811
TX, Richardson	(214) 231-2573
UT, Salt Lake City	(801) 484-4496
TX. Houston TX. Houston TX. Houston TX. Houston TX. Richardson UT. Salt Lake City VA. Alexandria VA. Chesapeake VA. Richmond VA. Virginia Beach WA. Bellevue	(703) 354-4330
VA. Chesapeake	(804) 424-5121
VA. Richmond	(804) 275-1431
VA Virginia Beach	(804) 400-3746
WA Rellevue	(206) 452.9200
WA Spattle	(200) 933-8300
WA Spattle	(200) 204-0200
W. Groop Pay	(414) 405 0001
WI LaCrosso	(414) 435-8331
WI Moores	(008) 782-3186
WA, Bellevue WA, Seattle WA, Seattle WA, Seattle WI, Green Bay WI, LaCrosse WI, Meguon	(414) 241-4321



## Conductance: What it is, and what it can do for you.

We've often referred to conductance as the "missing function" in DMM's — the capability so many of you have wanted in a DMM but couldn't find until we introduced the 8020A Analyst.

Since its introduction, the Fluke 8020A has become the world's best-selling DMM. And four more low-cost models with conductance ranges have been added to our line. But you'll still find this function only on Fluke DMM's.

Simply stated, conductance lets you make resistance measurements far beyond the capacity of ordinary multimeters. Until the 8020A, there was no way to make fast, accurate readings from 20 M $\Omega$  to 10,000 M $\Omega$  – ranges typically plagued by noise

pickup. Yet, measurements at these levels are vital in verifying resistance values in high-voltage dividers, cables and insulators.

With conductance, the inverse of ohms, which is expressed in Siemens — Fluke DMM's can measure extreme resistances. Simple conversion of direct-reading conductance values, then, yields resistance measurements

to 10,000 MΩ (and 100,000 MΩ with the 8050A), without

special shielding and using standard test leads.

Here the 8020A is being used to check leakage in a teflon pcb. With a basic dc accuracy of 0.1% and an exclusive two-year warranty, this seven-function handheld DMM has made hundreds of new troubleshooting techniques such as this possible, and more are being discovered every day.

For more details, call toll free 800-426-0361; use the coupon below; or contact your Fluke stocking distributor, sales office or representative.

For literature circle no. 18

RE 6/80

readings from 20 M $\Omega$  to 10,000 M $\Omega$  – ranges typically plagued by noise 8020A Multimeter IN THE U.S. AND NON-EUROPEAN COUNTRIES: IN EUROPE John Fluke Mfg. Co., Inc. P.O. Box 43210 MS#2B Fluke (Holland) B.V P.O. Box 5053, 5004 EB Tilburg, The Netherlands (013) 673 973 Mountlake Terrace, WA 98043 (206) 774-2481 Telex: 152662 Please send 8020A specifications Please send all the facts on Fluke low-cost DMM's, including the conductance application note Please have a salesman call. Name Mail Stop Company Address State Zip Telephone ( Ext.

# NRI will train you at home to be an electronics professional in the growing world of communications.

Learn to service, repair, and install everything from microwave antennas to two-way radios...from radar sets to TV transmitters.









TV Broadcasting

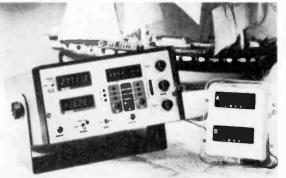
Antenna Systems



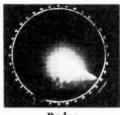




**Aviation Communications & Navigation Systems** 



Direction Finders, Loran



Radar

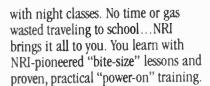
No other home-study course gives you such complete, professional training in so many fields of communication. No other gives you the actual bench training with kits and demonstration units specially designed for learning. Only NRI gives you the thorough preparation and training you need to achieve professional competence in the wide world of communications.

Learn at Home in Your Spare Time

Learn at your own pace, right in your own home. There's no need to quit your job or tie up your evenings



**Mobile Radio** 



## Build Your Own 2-Meter, Digitally Synthesized VHF Transceiver or 40-Channel CB

NRI training is "hands-on" training. You get honest bench experience as you build and test this industrial-quality two-way radio and power supply. You reinforce theory lessons as you induce and correct faults, study individual circuits and learn how they interface with others. Or, at your option, you can train with a full forty-channel mobile CB and base-station power supply converter.

You also build and keep for use in your work a transistorized volt-ohm



**CB Radio** 



Aircraft Guidance & Landing Systems



Microwave Relay



AM & FM Broadcasting

meter and digital CMOS frequency counter. NRI even gives you special lessons to get your Amateur License so



you can go on the air with your VHF transceiver.

## FCC License or Full Refund

In all, you get 48 lessons, 9 special reference texts, and 10 training kits...the training you need to become a professional. And NRI includes training for the required FCC radiotelephone license examination. You pass or your tuition will be refunded in full. This money-back agreement is valid for six months after the completion of your course.

## Free Catalog, No Salesman Will Call

NRI's free, 100-page full-color catalog shows all the equipment you get, describes each lesson and kit in detail, tells more about the many specialized fields we train you for. It includes all facts on other interesting areas like TV and audio servicing or digital computer electronics. Mail the postage-paid card and see how we can make you a pro.

If the card has been removed, write to:



## **NRI Schools**

McGraw-Hill Continuing Education Center 3939 Wisconsin Ave. Washington, D.C. 20016

## what's news

## Electronic painkillers are now implantable

Electronic pain-killing devices are not entirely new. Neural stimulators that are attached to the patient's skin are being sold at the rate of 40,000 per year. Their action is not understood—it is believed they may stimulate the brain into producing anti-pain chemicals, or that the minute currents from the stimulators may serve to block transmission of pain impulses along nerve fibers

These "transcutaneous" stimulators are inefficient—less than ten percent of the applied energy reaches the affected nerves—and the patient has to be attached to a power supply. One instrument (Meditronic) is implantable, but still requires an external power supply.

Now comes Pacemaker Systems, of California, with an instrument that uses electrodes attached to the nerves affected, connected to a small unit implanted in the abdomen. This contains a rechargeable battery and a radio receiver that rectifies radio waves beamed to it from outside the body to recharge the battery.

The device will be costly, says the manufacturer, about \$10,000 as compared to \$500 for a transcutaneous stimulator—plus installation costs. The equipment is expected to be on the market within a year.

## Sun supplies all power for Ohio broadcast station

Radio station WBNO (1520 kHz, daytime) of Bryan, Ohio, switched to solar power last August, and has been broadcasting on the sun's energy every sunny day since. The local power utility fills in during bad weather. Peak power of 15,000 watts is supplied by a system of 36,000 photovoltaic cells, manufactured by the Solarex Corp of Rockville, MD.

The experimental project is a joint effort

of WBNO and the Lincoln Laboratory, Massachusetts Institute of Technology. It is being carried out and funded under a Department of Energy contract.

A daytime radio station is exceptionally well adapted to study of solar-powered systems because of its constant and predictable load, and because its operation is roughly coincident with daylight hours. A station with ground-based guys supporting its antenna towers, like WBNO, also has ample ground space for a solar array.

It is expected that, over a year's time, the photovoltaic system will supply from 70 to 90% of the energy required, the rest being supplied by the local utility.

## No pressure on auto dealers buying cars without radios

The Custom Automotive Sound Association (CASA), representing American manufacturers, importers, distributors and installers in the automotive sound industry, after communications with American Honda lawyers, has notified Honda dealers throughout the country that their shipments will not be reduced nor delayed if they order new cars without radios. This was in response to reports that Honda dealers were being told that their deliveries might be affected if they did not purchase optional radios through American Honda.

American Honda stated last June: "Honda automobiles will be shipped to the United States and to Honda dealers without radios. Dealers will be free to install whatever radios, if any, they and their customers decide on." Honda's attorneys state that Honda dealers have not been pressured to purchase Honda radios, and that if statements to that effect were made, they were strictly against company policy.

CASA has been instrumental in negotiating with manufacturers to roll back any policies that include radios as standard equipment in new cars. It sponsored an anti-trust

suit against General Motors and settled successfully out of court. Chrysler and Toyota have also amended their radiostandardization policies. Discussions are continuing with Volkswagen, against whom a suit was filed last year.

## Sylvania picture tubes now guaranteed for life

Replacement picture tubes may now be purchased with a lifetime warranty that provides for free replacement of any tubes with defects in workmanship, materials, or construction, GTE announces.

All Sylvania Color Bright and All New brand tubes sold after January 1, 1980 are included in the new policy, which warrants the tube for as long as the buyer owns the set in which it is installed. (Labor and other costs associated with tube installation are, of course, not included in the warranty.)

Among the tubes offered with the lifelong warranty are 15 types that can be used to replace more than 440 of the most popular industry types.

## World's longest antenna may go into action soon

The long-proposed ELF (Extremely Low Frequency) system for communicating with submarines at considerable depths may be under way again, the *New York Times* reported in its "Science Times" section last winter

The system calls for underground antennas in the order of hundreds of miles long, and almost the only areas in the United States where the earth formation is suitable are in Michigan and Wisconsin. A number of citizens' groups and political organizations in those states feared that radiation from such antennas might be hazardous, and protested. President Carter, on his election, deferred ordering the system into operation.

A later study, by the National Research Council, has shown that such fears are unfounded. That, plus the fact that with international tensions, naval commanders see "a growing urgency in the need for a deep-water communications system" leads to the feeling that the project will shortly be funded.

The ELF system operates on a frequency of 73 Hertz. (It is interesting to note that the Michigan-Wisconsin protesters did not propose to ban 60-Hertz power lines, which are right out in the open and produce voltage fields hundreds of times greater than anything the ELF antennas could possibly put out.)

The antenna length is 130 miles (much shorter than originally planned). Signals from the system can be read by submarines while submerged "hundreds of feet," down.

continued on page 14



WBNO RADIO'S SOLAR PANELS face due south and cover about one-third acre. Cables leading from each panel connect to the computer-control center where the power is distributed, first to the AM transmitter, then to storage batteries. Any surplus power is used for station lighting, teletype machines, the AM console, etc.

# mbly. elector and ts will astroow of vides as the orany-


Burglar Alarm Breakthrough

A new computerized burglar alarm requires no installation and protects your home or business like a thousand dollar professional system.

It's a security system computer. You can now protect everything-windows, doors, walls, ceilings and floors with a near fail-safe system so advanced that it doesn't require installation.

The Midex 55 is a new motion-sensing computer. Switch it on and you place a harmless invisible energy beam through more than 5,000 cubic feet in your home. Whenever this beam detects motion, it sends a signal to the computer which interprets the cause of the motion and triggers an extremely loud alarm.

The system's alarm is so loud that it can cause pain—loud enough to drive an intruder out of your home before anything is stolen or destroyed and loud enough to alert neighbors to call the police.



The powerful optional blast horns can also be placed outside your home or office to warn your neighbors.

Unlike the complex and expensive commercial alarms that require sensors wired into every door or window, the Midex requires no sensors nor any other additional equipment other than your stereo speakers or an optional pair of blast horns. Its beam actually penetrates walls to set up an electronic barrier against intrusion.

## NO MORE FALSE ALARMS

The Midex is not triggered by noise, sound, temperature or humidity-just motion-and since a computer interprets the nature of the motion, the chances of a false alarm are very remote.

An experienced burglar can disarm an expensive security system or break into a home or office through a wall. Using a Midex system there is no way a burglar can penetrate the protection beam without triggering the loud alarm. Even if the burglar cuts off your power, the four-hour rechargeable battery pack will keep your unit triggered, ready to sense motion and sound an alarm.

## ARRIVE HOME SAFE

There's personal danger in arriving home and finding a burglary in progress. And, if you surprise the burglar, you risk the chance of serious injury. With the Midex 55 protecting your home, you can open your front door with the confidence of knowing that no burglar lurks inside.

When the Midex senses an intruder, it remains silent for 20 seconds. It then sounds the alarm until the burglar leaves. One minute

after the burglar leaves, the alarm shuts off and resets, once again ready to do its job. This shut-off feature, not found on many expensive systems, means that your alarm won't go wailing all night long while you're away. When your neighbors hear it, they'll know positively that there's trouble.

## **PROFESSIONAL SYSTEM**

Midex is portable so it can be placed anywhere in your home. You simply connect it to your stereo speakers or attach the two optional blast horns.

Operating the Midex is as easy as its installation. To arm the unit, you remove a specially coded key. You now have 30 seconds to leave your premises. When you return, you enter and insert your key to disarm the unit. You have 20 seconds to do that. Each key is registered with Midex, and that number is kept in their vault snould you ever need a duplicate. Three keys are supplied with each unit.

As an extra security measure, you can leave your unit on at night and place an optional panic button by your bed. But with all its optional 'eatures, the Midex system is complete, designed to protect you, your home and property just as it arrives in its well-protected carton.

The Midex 55 system is the latest electronic breakthrough by Solfan Systems, Inc. – a company that specializes in sophisticated professional security systems for banks and high security areas. JS&A first became acquainted with Midex after we were burglarized. At the time we owned an excellent security system, but the burglars went through a wall that could not have been protected by sensors. We then installed over \$5,000 worth of the Midex commercial equipment in our warehouse. When Solfan Systems announced their intentions to market their units to consumers, we immediately offered our services.

## COMPARED AGAINST OTHERS

In a recent issue of a leading consumer publication, there was a complete article written on the tests given security devices which were purchased in New York. The Midex 55 is not available in New York stores, but had it been compared, it would have been rated tops in space protection and protect-on against false alarms—two of the top criteria used to evaluate these systems. Don't be confused. There is no system under \$1,000 that provides you with the same protection.

## YOU JUDGE THE QUALITY

Will the Midex system ever fail? No product is perfect, but judge for yourself. All components used in the Midex system are of aerospace quality and of such high reliability that they pass the military standard 883 for thermal shock and bum-in. In short, they go through the same rugged tests and controls used on components in manned spaceships.

Each component is first tested at extreme

handsome stereo system component and measures only 4"x 101/2"x 7."
tolerances and then retested after assembly.

The Midex security computer looks like a

tolerances and then retested after assembly. The entire system is then put under full electrical loads at 150 degrees Fahrenheit for an entire week. If there is a defect, these tests will cause it to surface.

### PEOPLE LIKE THE SYSTEM

Wally Schirra, a scientist and former astronaut, says this about the Midex 55. "I know of no system that is as easy to use and provides such solid protection to the homeowner as the Midex. I would strongly recommend it to anyone. I am more than pleased with my unit."

Many more people can attest to the quality of this system, but the true test is how it performs in your home or office. That is why we provide a one month trial period. We give you the opportunity to see how fail-safe and easy to operate the Midex system is and how thoroughly it protects you and your loved ones.

Use the Midex for protection while you sleep and to protect your home while you're away or on vacation. Then after 30 days, if you're not convinced that the Midex is nearly fail-safe, easy to use, and can provide you with a security system that you can trust, return your unit and we'll be happy to send you a prompt and courteous refund. There is absolutely no obligation. JS&A has been serving the consumer for over a decade—further assurance that your investment is well protected.

To order your system, simply send your check in the amount of \$199.95 (Illinois residents add 5% sales tax) to the address shown below Credit card buyers may call our toll-free number below. There are no postage and handling charges. By return mail you will receive your system complete with all connections, easy to understand instructions and a one year limited warranty. If you do not have stereo speakers, you may order the optional blast horns at \$39.95 each, and we recommend the purchase of two.

With the Midex 55, JS&A brings you: 1) A system built with such high quality that it complies with the same strict government standards used in the space program, 2) A system so advanced that it uses a computer to determine unauthorized entry, and 3) A way to buy the system, in complete confidence, without even being penalized for postage and handling charges if it's not exactly what you want. We couldn't provide you with a better opportunity to own a security system than right now.

Space-age technology has produced the ultimate personal security computer. Order your Midex 55 at no obligation, today.



© JS&A Group, Inc.,1980

## RADIO-ELECTRONICS

## what's news

continued from page 12

## Practical fusion reactor not before year 2010?

The ultimate in a clean and reliable nuclear fuel—consumed in a fusion reactor—will not be attainable in this century, nuclear engineer Robert Conn of the University of Wisconsin told a recent meeting of the American Association for the Advancement of Science. (Fusion reactors have been sought as an almost-answer to the problems of radiation and pollution associated with fission fuels.)

Present research on fusion reactors has been directed toward deuterium and tritium (heavy forms of hydrogen) fuels, but the ultimate goal of fusion research is to achieve fusion with ordinary hydrogen, Mr. Conn told his audience.

Temperatures of 100 million degrees or higher are required for fusion. At those high temperatures, fuel atoms separate into a plasma of nuclei and electrons, in which fusion reactions can occur. That plasma must be contained in a magnetic field to keep it from hitting reactor walls, cooling, and stopping the fusion.

Tritium-deuterium requires the lowest temperature of any fuel to start a reaction, and can be contained in the weakest magnetic field. But tritium, in particular, has serious disadvantages: It is hard to produce and is in itself radioactive. Ordinary hydrogen is readily available from water and produces few radioactive neutrons when it fuses. But it needs much higher temperatures and requires stronger magnetic fields.

Conn noted that success in tritium-deuterium research is important in the study of hydrogen fuel. Once a self-sustaining tritium fusion reaction is attained, very high temperatures will be available for studying the properties of plasmas at temperatures approaching those that are needed for hydrogen fusion.

He estimated that a demonstration tritium-deuterium fusion reactor could be in operation by the year 2000. Hydrogenbased fusion reactors will not be built for at least another decade.

## ISCET Library opens again—ancient schematics available

The ISCET Technical Library is open for business at a new location. The Library was the dream of Henry Golden, CET, who built up the reservoir of out-of-print information. A serious illness in April 1979 left him unable to operate the library. ISCET chairman George Sopocko, CET, packed up the materials and took them to Chicago, where, after months of cataloging, they are again available.

Service technicians needing copies of "unobtainable" technical data may obtain them from the new address. The basic search-and-copy fee is \$2 for the first two pages—50 cents for each additional page. Address George Sopocko, 5631 Irving Park Road, Chicago, IL 60634 (phone 312-545-3622).

George says he has a good supply of schematics for older TV and radio sets and "a fairly good selection of diagrams for shortwave and amateur radios and for radio and TV test equipment."

For further information about the International Society of Certified Electronic Technicians, or to contact the CET test administrator in your area, write to ISCET, 2708 West Perry St., Fort Worth, TX 76109, or call 817-921-9101.

## Electron micròscope inventor elected to Hall of Fame

Dr. James Hillier, former Executive Vice President and Chief Scientist of RCA, has been elected to the National Inventors Hall of Fame, for his development of the electron microscope. The National Inventors Hall of Fame was established in 1973, by the National Council of Patent Law Associations in cooperation with the U.S. Patent Office.



Dr. JAMES HILLIER

While a graduate student at the University of Toronto, in the years 1937 to 1940, Hillier and a colleague, Albert Prebus, designed and built the first successful highresolution electron microscope in the Western Hemisphere. In 1940, he was invited by Vladimir Zworykin (who was elected to the National Inventors Hall of Fame in 1977) to come to the United States and work as a research physicist for RCA. Within a few months he had designed the first commercial electron microscope to be made available in the United States. During the next several years he continued to develop techniques which would extend the capabilities of the instrument and to develop new methods of biological specimen preparation.

Dr. Hillier was named general manager of the RCA Laboratories in 1957, and became successively Vice President, Vice President RCA Research and Engineering, Executive Vice President, RCA R & E, and in 1976, the year before his retirement, Executive Vice President and Senior Scientist.

Dr. Hillier has received 41 U.S. patents and is the author of more than 100 technical papers.

## COMSAT, Sears, are planning joint satellite TV service

COMSAT General Corporation and Sears, Roebuck and Co. have engaged in discussions of a possible joint project for providing satellite-to-home subscription television service. The proposed venture plans to offer high-quality programming nationwide for a fee. Subscribers would receive the service by roof-top antennas. The new service would require approval by the Federal Communications Commission.

## Superconducting cyclotron for Michigan State University lab

Michigan State University and the United States Department of Energy (DOE) have signed a \$25.7 million contract for establishing a National Superconducting Cyclotron Laboratory on the MSU campus. Completion is expected in 1984.

A cyclotron speeds up the nuclei of atoms to velocities of tens of thousands of miles a second. Held in a circular orbit by strong magnetic fields, they whirl through the instrument in gradually increasing spirals, then are released like a stone from a sling, to impact other nuclei. The flying wreckage from the resulting collisions gives scientists valuable information about the structure of matter.

The superconducting magnets for the MSU cyclotron are wound with a special alloy of niobium and titanium and are immersed in a bath of liquid helium at a temperature approaching absolute zero (-456°F). That reduces the resistance of the coils practically to zero, allowing fantastic magnetizing currents to flow. One of the magnets to be used is already built and tested. It has a lifting force of 900 tons.

Former cyclotrons could accelerate the nuclei of only the lightest elements. The new superconducting type will be able to hurl the heaviest atomic nuclei in an accurate, concentrated beam at their atomic targets. Scientists expect thus to gain new types of information not obtainable from the older cyclotrons.

The new laboratory will contain two cyclotrons operating in tandem. The first, operating at 500 million electron volts (500 MeV) will feed its accelerated nuclei to the second, rated at 800 MeV, which will propel them to still higher speeds.

The facility will be used by visiting scientists as well as by faculty members of Michigan State University.

## Brainchild

Yesterday — Remember the first Heathkit Analog Computer (1957)? Or the Heathkit Single-Sideband Transmitter (1958)? How about the Heathkit Multiplex Adapter for FM stereo reception (1960)?

Each was a ground-breaking innovation for its day. Each was a Heathkit brainchild.

Today — Today's brainchildren include the popular Heathkit All-In-One Computer, a complete computer system with disk storage, smart terminal, two Z80 microprocessors — all in one compact unit.

Also rising fast, the <u>Heathkit Screen Star</u>, a new projection TV that brings together the best in video technology to create the sharpest color picture ever on a six-foot diagonal screen.

Heath imagination applied to microprocessor electronics created the Heathkit Weather Computer. It monitors current weather, tracks changes, stores data — and puts it all at your fingertips.

**Tomorrow** — Tomorrow's brainchild, like today's and yesterday's, will combine the newest and the best in electronics to create a new state-of-the-art.

On the drawing boards right now are new designs for amateur radios, audio components, computers, color TV's, test instruments and new educational programs—all in easy-to-build, money-saving kits. They'll be appearing soon in Heathkit Catalogs and at Heathkit Electronic Certers. It's one catalog you don't wart to be without.

















## Heathkit

SEND FOR FREE CATALOG

Write to Heath Co., Dept. 020-664, Benion Harbor, MI 49022.



## **VISIT YOUR HEATHKIT STORE**

In the U.S. and Canada visit your nearby Heathkit Electronic Center where Heathkit products are displayed, sold and serviced. See the white pages of your phone book. In the U.S., Heathkit Electronic Centers are Units of Veritechnology Electronics Corp.

GX-379

CIRCLE 22 ON FREE INFORMATION CARD



## RADIO-ELECTRONICS

## editorial

## Toy manufacturers aren't playing games

On the surface, the 1980 Toy Fair in New York was a routine affair. Manufacturers displayed their fall and Christmas product lines to dealers and reps. What wasn't routine about the event were the toys themselves. By far, there were more "electronic" toys seeing the light of day than ever before. In fact, they stole the show.

The hottest-selling electronic toys are the sports variety. These include Baseball, Basketball and Football. Several manufacturers were showing these toys, which included an LED display, sounds, automatic score keeping, and more. Hand-held versions of the arcade games were also exhibited. Using liquid-crystal displays, these mini-versions mimicked their CRT-based big brothers with such games as *Space Invaders* and *Wipeout*. Of course, there were many more toys, including casino games, radio-controlled cars, and even a radio-controlled two-wheel motorcycle.

From my point of view, the real show stoppers were the innovative toys. These included a voice-actuated car that accepted such commands as STOP, GO, LEFT and RIGHT. How about a programmable car? Using an 8-key keyboard, you can, for example, program it to go forward for 3 seconds, turn right for 1 second, left for 2 seconds, reverse for 4 seconds and stop. Then, after placing the car on the floor and pressing the START button, it's fascinating to watch the car execute the program. Admittedly, it's not a giant leap forward in terms of technology, but it is certainly a giant step for the toy industry.

At the show, I managed to interview Garth A. Clowes, President of Entex Industries, Inc. (one of the larger manufacturers of electronic toys). He stated that the semiconductor manufacturers have been very cooperative in helping him develop new products and that he was looking towards developing an in-house engineering capability that will include designers, software programmers, and technicians.

As the present trend toward electronic toys continues, it will prove to be a boon to both the toy industry and the electronics industry. It will affect not only the battery manufacturers, but the electronics industry as a whole. It looks as though another perfect match has been born in Silicon Valley.

ART KLEIMAN Managing Editor

art Fleima

## Radio-Electronics

Hugo Gernsback (1884-1967) founder
 M. Harvey Gernsback, editor-in-chief
 Larry Steckler, CET, publisher
 Arthur Kleiman, managing editor
 Robert F. Scott, CET, W2PWG, technical editor

Josef Bernard, associate technical editor, K2HUF

Jack Darr, CET service editor

Leonard Feldman

contributing high-fidelity editor

Karl Savon, semiconductor editor

Herb Freidman, communications editor

David Lachenbruch, contributing editor

Earl "Doc" Savage, K4SDS, hobby editor

Ruby Yee, production manager

Robert A. W. Lowndes, production associate

Marie J. Stolfi, production assistant

Gabriele Margules, circulation director

Arline R. Fishman, advertising coordinator

Cover design by Louis G. Rubsamen Cover photo by Robert Lewis

Radio Electronics is indexed in Applied Science & Technology Index and Readers Guide to Periodical Literature.

Gernsback Publications, Inc. 200 Park Ave. S., New York, NY 10003 (212) 777-6400 President: M. Harvey Gernsback Vice President: Larry Steckler Secretary/Treasurer: Carol A. Gernsback

## ADVERTISING SALES

Larry Steckler Publisher

Paul McGinnis Director of Marketing

## EAST

Stanley Levitan Radio-Electronics 200 Park Ave. South New York, NY 10003 (212) 777-6400

## MIDWEST/Texas/Arkansas/Okla.

Ralph Bergen Co. 540 Frontage Road—Suite 361-A Northfield, Illinois 60093 (312) 446-1444

## PACIFIC COAST Mountain States

Jay Eisenberg
J.E. Publishers Representative Co.,
8732 Sunset Blvd.,
4th Floor,
Los Angeles, CA 90069
(213) 659-3810
Sales Mart Building
1485 Bayshore Blvd., Box 140
San Francisco, CA 94124
(415) 864-2352







## next month

## **JULY 1980**

## ■ Build An Environmental Control System

Energy-efficient thermostat monitors indoor and outdoor temperatures; then controls your heating, ventilating, and airconditioning systems.

## ■ Build a Raceway Video Game

You can pretend to be an *Indy 500* race driver without ever leaving the comfort of your armchair after you build this video game.

## ■ All About Vertical-MOS

High-power semiconductor technology produces devices with near-ideal characteristics. Here's a look at how vertical-MOS devices work.

## ■ Bass Response vs. Enclosure Size

Hi-fi speaker systems keep getting smaller. Here's a look at how the size of the enclosure affects bass response and some of the trade-offs that are made when designing speaker systems.

## PLUS:

Build A Synthesized Function Generator-Part 2

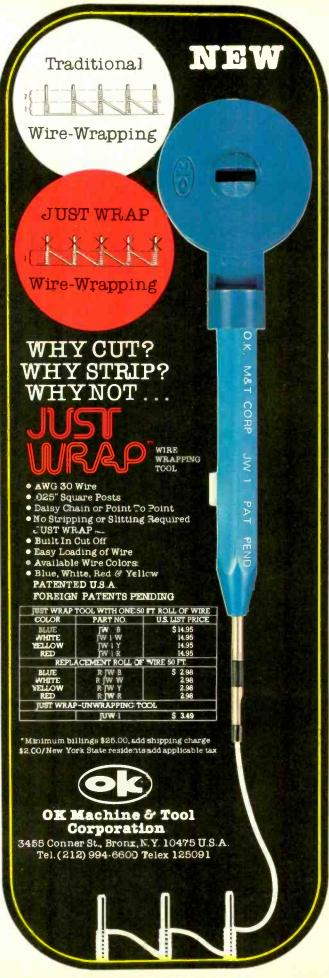
Coax vs. Twinlead For Your TV Antenna

How To Connect An A/D Converter To A Microprocessor.

**Hobby Corner** 

**Communications Corner** 

Service Clinic




# At CIE, you get electronics career training from specialists.

If you're interested in learning how to fix air conditioners, service cars or install heating systems – talk to some other school. But if you're scrious about electronics, come to CIE – The Electronics Specialists.

John & Cunning ham

Special Projects Director Cleveland Institute of Electronics



y father always told me that there were certain advantages to putting all your eggs in one basket. "John," he said, "learn to do one important thing better than anyone else, and you'll always be in demand.

I believe he was right. Today is the age of specialization. And I think that's a very good thing.

Consider doctors. You wouldn't expect your family doctor to perform open heart surgery or your dentist to set a broken bone, either. Would you?

For these things, you'd want a specialist. And you'd trust him. Because you'd know if he weren't any good, he'd be out of business.

## Why trust your education and career future to anything less than a specialist?

You shouldn't. And you certainly don't have to.

FACT: CIE is the largest independent home study school in the world that specializes exclusively in electronics.

We have to be good at it because we put all our eggs in one basket: electronics. If we hadn't done a good job, we'd have closed our doors long ago.

Specialists aren't for everyone.

I'll tell it to you straight. If you think electronics would make a nice hobby, check with other schools.

But if you think you have the cool – and want the training it takes - to make sure that a sound blackout during a prime time TV show will be corrected in seconds - then answer this ad. You'll probably find CIE has a course that's just right for you!

## At CIE, we combine theory and practice. You learn the best of both.

Learning electronics is a lot more than memorizing a laundry list of facts about circuits and transistors. Electronics is interesting because it's based on some fairly recent scientific discoveries. It's built on ideas. So, look for a program that starts with ideas - and builds on them.

That's what happens with CIE's Auto-Programmed® Lessons. Each lesson uses world-famous "programmed learning" methods to teach you important principles. You explore them, master them completely... before you start to apply them!

But beyond theory, some of our courses come fully equipped with the electronics gear to actually let you perform hundreds of checking, testing and analyzing projects.

In fact, depending on the course you take, you'll do most of the basic things professionals do every dayeven use a Digital Learning Laboratory to apply the digital theory essential today to keep pace with electronics in the eighties.

Plus there's a professional quality oscilloscope you build and use to "see" and "read" the characteristic waveform patterns of electronic

## You work with experienced specialists.

When you send us a completed lesson, you can be sure it will be reviewed and graded by a trained electronics instructor, backed by a team of technical specialists. If you need specialized help, you get it fast ... in writing from the faculty specialists best qualified to handle your question.

## People who have known us a long time, think of us as the "FCC License School."

We don't mind. We have a fine record of preparing people to take . . . and pass... the governmentadministered FCC License exams. In fact, in continuing surveys nearly 4 out of 5 of our graduates who take

the exams get their Licenses. You may already know that an FCC License is needed for some careers in electronics - and it can be a valuable credential anytime.


## Find out more! Mail this card for your FREE CATALOG today:

If the card is gone, cut out and mail the coupon.

I'll send you a copy of CIE's FREE school catalog, along with a complete package of independent home study information.

For your convenience, I'll try to arrange for a CIE representative to contact you to answer any questions you may have.

Remember, if you are serious about learning electronics...or building upon your present skills, your best bet is to go with the electronics specialists-CIE. Mail the card or coupon today or write CIE (and mention the name and date of this magazine), 1776 East 17th Street, Cleveland, Ohio 44114.



Pattern shown on oscilloscope screen is simulated.

	Cleveland	Institute	of	Electr	onics,	Inc.
						444.4

76 East 17th Street, Cleveland, Ohio 44114 Accredited Member National Home Study Council

YES John, I want to learn from the s Send me my FREE CIE school catalog – includir courses – plus my FREE package of home study	or details about troubleshooting
Print Name	
Address	Apt
City	
State	Zip
AgePhone (area	a code)
Check box for G.I. Bill information:   Veteran	☐ Active Duty

Mail today!

JUNE 1980 21

## letters

## **ENERGY ALTERNATIVES**

Congratulations on your editorial, "Energy Alternatives-Research and Development" (November 1979 issue) in regard to a need for a much greater funding commitment toward the development of photovoltaic solar cell technology. Indeed, the good news is that major breakthroughs are being made in solar cell technology. The bad news is that even solar cells may have a waste-disposal problem. According to one D.O.E. (Department Of Energy) official, "the compounds used in 'doping' photovoltaic cells, such as cadmium, arsenic, gallium, and indium may pose health risks if not handled properly."

As a suggestion, we should renew our national commitment to further space exploration, and "space industrialization" in particular, to help solve down-to-earth energy problems. There are several reasons for that:

- 1. Outer-space offers a large supply of clean energy with the "solar power satellite" alternative.
- 2. Outer-space offers a low-gravity environment for new and unique industrial processes.
- 3. Space engineering may continue to pay off high dividends in terms of appropriate "spinoff" productssuch as consumer items that help home owners directly reduce their energy bills (as with the NASA "power-chopper" device).
- 4. The vastness of outer-space would provide a safe place for the disposal of industrial wastes.
- 5. Most important: Space exploration offers Americans the hope of a new frontier, essential to human growth and economic development.

With a strong commitment toward space industrialization, we may someday see photovoltaic solar cells being produced very inexpensively for use on earth and in outer-space.

PAUL JUSTUS, Mission, KS

## 000000000PS!

The schematic for "Not Just Another Digital Clock", on page 62 of your February issue, has an error in it. The emitter of transistor Q1 should not connect to the emitter of transistor Q8. It should connect to the common connections of all the LED's. DERALD D. NYE.

Longmont, CO

You're absolutely right. What's missing is a jumper on the PC board. The holes are there, but the jumper isn't. Many thanks for calling it to our attention. Editor.

In the February 1980 Radio-Electronics article covering versatile switching regulators. I found an error in determining the maximum duty cycle of the system when using the NE5560. The correct ratio for determining the maximum duty cycle is R2/ R1 plus R2, as stated in the Signetics Data Manual.

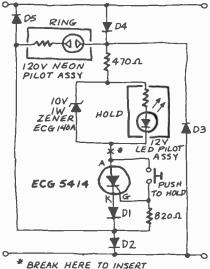
JEFFREY M. RABOLD, Mansfield, OH You're so right!-Editor.

### **MUSIC ON HOLD**

I read the article, "Music on Hold," by Jules Gilder, in your November 1979 issue, with much interest and would like to make some constructive suggestions.

First: As it is described, the unit will not work on many phone systems-namely, those that employ switching methods that cause the line voltages described to be reversed in polarity upon connection of the calling number to the called number. Diodes D2 through D5 in Fig. 1 perform the required switching function, to allow the basic circuit to peform properly, regardless of the polarity.

Second: The device resistance is too high for many phone systems. To hold the line properly, the device must have a low enough resistance actually to access the line if the phone were in the hung-up mode. Normally, that would require a value of 1000 ohms or less to be placed across the line-or whatever value of resistance would be required to reduce the 48 volts normally present on the line to approximately half that value.



\* BREAK HERE TO INSERT TRANSFORMER WINDING, DI-DS SWITCHING DIODES; I AMP, GOO PIV, SILICON

FIG. 1

With typical 48-volt, 70-mA systems, the resistance would be 800 to 850 ohms. Mr. Gilder's circuit would not be capable of such a low resistance without additional circuitry to prevent damage to the LED. I Continued on page 24

## CALL YOUR LOCAL

DISTRIBUTOR **ALABAMA** Huntsville LEECO, INC. (205) 533-5896 PIONEER (205) 837-9300 **ARIZONA** Phoenix METERMASTER (602) 243-4111 CALIFORNIA Los Angeles METERMASTER (213) 685-4340 Palo Alto METERMASTER (415) 968-0313 San Diego METERMASTER (714) 560-4841 CONNECTICUT Middletown EIL/MANCIB DIVISION (203) 346-6646 FLORIDA Orlando PIONEER (305) 859-3600 Palm Bay EIL INSTRUMENTS, INC. (305) 725-8300 ILLINOIS Chicago METERMASTER (312) 593-8650 PIONEER (312) 437-9680 INDIANA Indianapolis PIONEER (317) 849-7300 MARYLAND Baltimore PIONEER (301) 792-7500 Gaithersburg PIONEER (301) 948-0710 Timonium
EIL INSTRUMENTS, INC. (301) 771-4800 MASSACHUSETTS Burlington EIL/MANCIB DIVISION (617) 272-9450 MICHIGAN Ann Arbor PIONEER (313) 455-9090 Livonia PIONEER (313) 525-1800 MINNESOTA Minnetonka PIONEER (612) 935-5444 NEW JERSEY AMPOWER (201) 227-7720 NEW YORK Great Neck INSTRUMENT MART (516) 487-7430 Long Island EIL INSTRUMENTS (516) 231-6333

New York ADVANCE ELECTRONICS (212) 687-2224 ADVANCE Rochester AMPOWER (716) 377-1020 ELECTRONIC INSTRUMENT CORP. (716) 328-4350

NORTH CAROLINA

Greensboro PIONEER (916) 273-4441

Raleigh METERMETRICS (919) 872-5456 OHIO Cleveland PIONEER (216) 587-3600

Dayton PIONEER (513) 236-9900 OREGON

Portland WESTCON, INC. (503) 283-0132

PENNSYLVANIA
Philadelphia
EIL INSTRUMENTS, INC. (215) 561-4090 PIONEER (215) 674-4000

Pittsburgh PIONEER (412) 782-2300 TEXAS

Dallas PIONEER (214) 386-7300 Garland METERMASTER (214) 271-5671

MELENTAL HOUSTON PIONEER (713) 988-5555 QUALITY INSTRUMENT LABS, INC. (713) 524-0528

VIRGINIA

Alexandria
EIL INSTRUMENTS, INC. (703) 354-4330 Richmond INSTRUMENT TECH. REPRESENTATIVES (804) 275-1431

EIL INSTRUMENTS, INC. (804) 449-3746

U.S.A. ADVANCE ELECTRONICS (800) 223-0474 (except New York) AMPOWER (800) 526-2514 (except New Jersey)

## Don't get one of our DMMs for the price.

You want a good price when you buy a DMM. But more important than the price is what you get for your money—and that's where you really win with Keithley. Our Model 169 and Model 130 DMMs were designed inside and out to provide the performance you want at prices that make sense.

The Model 169 is a bench-size portable DMM. It's a five-function, 26-range instrument that's built to stand up to years of rugged use. It's also the only low-priced

portable to annunciate range and function right on the display. Basic accuracy is a respectable 0.25%, and with alkaline batteries you could use it for a full year without changing batteries. (The battery indicator on the display tells you when they're getting low.)

The Model 130 isn't just another hard-held DMM. It's got five functions and 25 ranges to handle virtually all of the field or bench measurements you make. But its designed-in convenience features set it apart. It weighs only 283g (10 oz.). Its two rotary switches (one for range, one for function) are simply easier to use than pushbutton-type hand-helds. Its case is tough, 2.5mm (.100"), impact resistant plastic. Its components are mounted on a single PC board which is

## Get one for the a fuse protected 10A current range. And both the battery and the fuse are externally accessible. Both instruments have big, 15mm (0.6") LCD displays—up to 60% larger than some competitors. Both feature auto zero, auto polarity, overrance indicates.

cushioned to protect it from sudden jolts. It has

Both feature auto zero, auto polarity, overrange indica-

tion and low battery indicators. Both have a full range of available accessories, including test leads, probes, current shunt and carrying cases. And both have another feature that sets them apart from all the rest. They're both from Keithley.



Keithley Instruments, Inc./28775 Aurora Road Cleveland, Ohio 44139/(216) 248-0400 Telex: 98-5469



have accounted for that problem in the enclosed diagram through the use of a LED pilot-lamp assembly shunted by an appropriate Zener diode. The series resistance of 470 ohms produces a total device resistance of 850 ohms. A neon 120-volt pilot-lamp assembly is included to indicate incoming calls, In the event that the phone-ringer is switched off. We have employed the described circuit for some time, with excellent results.

Third: While our circuit does not employ an audio-injection feature, it would be compatible with Mr. Gilder's idea. Should a transformer be include in the circuit, the DC resistance of its wiring should be measured; and that value should be subtracted from the 470-ohm series resistor.

BRUCE L. MACKEY Cortland, NY

Mr. Mackey is correct. The music-onhold circuit will, indeed, fail to operate on any telephone system that employs switching methods which cause the line voltages to be reversed in polarity upon connection of the calling number to the called number.

His second suggestion looks as if it will work well, although I have not experienced any difficulties with the resistance value indicated. His approach, however, will certainly work on systems that I have encountered, and on systems that require lower hold resistances.

JULES H. GILDER

## SUPER AMPLIFIER

Here is additional Information on two subjects relating to my article "Super Audio Amplifier" in the December 1979 issue: the substitution of an alternate circuit for the D1300A not readily available RCA diodes used in my amplifier; and the availability of a transparency for the printed circuit board. Here goes:

1. Two diodes connected in series may be replaced with a single transistor connected in the "amplified junction" configuration. Or any number of series-connected forward-biased diodes may be replaced in the same fashion. See Fig. 2. Use a power transistor (or medium dissipation) in order to realize

the high junction-to-case thermal conductivity needed for temperature-sensing, and in order to have a convenient means for mounting on the same heat sink as the output devices whose temperature is to be sensed.

The equivalent circuit, using a transistor, has an advantage over the series-connected diodes. It can be adjusted to give a crossover bias of a precise value. Resistor R2 is made larger in value to reduce crossover bias current, and vice versa. Select a value that produces exactly 135 milliamps of power-supply current drain from the amplifier at Idling (quiescent) conditions. Resistor R2 should never be so low in resistance as to cause thermal runaway (in other words, not less than one-third of the value of R1).

2. The printed circuit board is not available but a duplicate transparency of the printed circuit board, one-to-one scale factor, is available for \$5.00, postpaid in the USA from Danlel Talbot, 1 Dean Street, Hudson, MA 01749.

DANIEL B. TALBOT Hudson, MA

## **TRS-80 BREADBOARD**

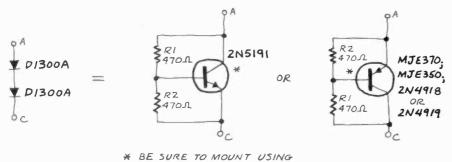
I really enjoyed the November, 1979 issue of Radio-Electronics, especially the TRS-80 breadboard article and the Telco article. Keep them coming.

There was one flaw in the TRS-80 breadboard article. It stated that the Level I TRS-80 cannot be used to control I/O devices. That is not true. Although Level I BASIC cannot access I/O, you can do so by using machine language. By means of either TBUG or the Editor-Assembler, Level I users can write programs to use with the breadboard project.

It appears that the music-on-hold project can do much more than the music-on-hold feature. You may even be able to connect it to your TRS-80 cassette interface, allowing you to get out of having to buy an expensive modem/acoustic coupler.

These are just a few ideas your readers can play around with. I hope they interest you.

COLIN PRINGLE, Dallas, TX



MICA INSULATING WASHER







 Spring-loaded, pure brass coil contact pin assures solid, corrosion-free cable connection.

Exclusive screw-in antenna cable connector (patent no. 4,090,030) provides simple, low loss solderless connection.

Weather resistant Noryl coil cover is impervious to the elements. Outlasts others, even in salt spray areas. Holds like-new appearance longer.

Base plate triple chrome plated for corrosion-free, attractive appearance.

Double thick trunk lip bracket will not break.

Entire antenna is at d.c. ground for super, low noise reception.

Three grippers adapt mount to any hole 3/8 to 3/4 inch in diameter

Exclusive roof top mount (patent no. 3,492,769) allows quick, solid mounting on vehicle surface.

Turner outperforms others on the four most important factors: power, performance, quality and engineering. When choosing your next CB antenna - check us out.

- ✓ 500 watt power capacity
- ✓ 1.1:1 SWR
- ✓ Built to last
- Easy to install

Turner Base Loaded Antennas are available in five different models including swivel ball models for slant backs. Convenient combination mount models include mounting brackets for both trunk lip and roof mount in one antenna.



**EX.** TURNER

TELEX COMMUNICATIONS, INC.

8601 Northeast Highway Six, Lincoln, NE 68505 U.S.A. Europe: 22, rue de la Légion-d'Honneur, 93200 St. Denis, France



K210 SK2 unk lip Trunk wit

Trunk lip with swivel

SK260C Combo. trunk & roof

C SK261C Combo. trunk & roof with swivel

## satellite tv news

## Saga of Son-of-Satcom III

Ever since RCA Americom's Satcom III disappeared from sight last December, each week has brought new ramifications to the problem of what the cable TV industry will do about the loss. The 24-transponder satellite was supposed to become the primary bird for cable TV programming, with all of its transponders allocated for such services; Satcom I would have become the Second Cable Network, with about a dozen additional services. Now amidst promises, threatened lawsuits, make-goods, and a number of other activities, the situation has temporarily been sorted out.

Satcom I will remain the main cable bird until a replacement for Satcom III is launched next year. RCA has also made arrangement with AT&T for use of Comstar D2 as an "emergency replacement" with 11 transponders to be used for cable programs. Then the colorful Ted Turner, who is supposed to begin his Cable News Network in June, threatened to sue RCA for \$34 million in order to make sure the all-news channel was aboard Satcom I. RCA capitulated and bumped one of its data communications customers off Satcom I to make room for Turner, with the possibility that the only other full-functional transponder on that bird may also be shifted to cable TV programming. (Originally it was believed that RCA would move all its data customers to the AT&T satellite and keep the cable TV programming on Satcom I and II. But since the AT&T transponders are "pre-emptible"—that is, AT&T can quickly bump off customers if it needs the circuits—the data customers balked at the arrangement.) What all that means is that if you're tuned to a cable programming being sent via the Comstar D2 satellite, it's possible that the show could be interrupted suddenly.

Meanwhile, RCA is completing its plans for what to do about its future facilities. As it stands now, the original launch date for Satcom IV in June 1981 now becomes the target for what is being called Satcom III-Replacement. That bird will become operational in October 1981. The new Satcom IV is slated to go up that same month, and then become operational in February 1982. Both launches will be aboard Delta rockets (rather than the Space Shuttle as had once been hoped). RCA says that the Son-of-Satcom III and Satcom IV will have technical improvements over the current models, including spare on-board amplifiers and higher-power amplifiers. RCA also says it wants to improve the in-orbit restoration facilities for failed transponders, and in addition plans to upgrade 18 of the 24 transponders on Satcom IV to 5.5 watts and the other 6 transponders to 8.5 watts instead of the traditional 5 watts of power.

## Complete earth station deregulation

The FCC has removed all regulations from receive-only satellite earth terminals—an action that clears the way for smaller dishes and for considerable cost savings on the construction of TV receive-only earth stations and other downlinks. The FCC move means that the price of earth stations could drop by about 50% within a year. Among other things, the ruling permits use of dishes smaller than 10-foot diameter and allows anyone to put up a TVRO dish without obtaining legal and technical approval from the FCC (although, presumably, zoning and other local building ordinances must continue to be satisfied). In its ruling, the FCC warned that it is not giving the green light to satellite-signal pirates—and underscored its continuing efforts to enforce all the rules dealing with theft of service (Section 605 of the FCC regulations).

Among the people most pleased by the earth-station deregulation were executives of Mutual Broadcasting, which planned to move ahead immediately with its radio/satellite network, and cable-TV industry leaders who foresee even greater use—and less expense—of widespread satellite/cable networks. In its decision, the FCC left the door open for earth-station owners who want to be licensed. Such individuals and companies may seek FCC clearance to assure that they are avoiding any radio-frequency interference from terrestrial facilities. If you want an FCC license for your TVRO, the licensing period has been extended to five years (from the previous three years). Earth stations currently under FCC licensing policies (mostly cable-TV system's dishes) will continue to operate—but when the current permits expire, there will be no FCC requirement that they be renewed.

## The prices keep coming down

Complete turn-key earth terminal facilities are now hovering in the range of about \$3,500—down from about \$4,000 last summer. According to experts in the world of private earth terminals, further price drops are likely—probably shaving another \$700 per package by this summer. Antenna prices seem to have bottomed out at \$750 for a 10-foot dish. The next item to drop in price will be low-noise amplifiers, with a 50% price reduction—into the \$500 to \$600 range. Tunable 24-channel receivers are also likely to fall in price from the \$1,800 level; experts believe that prices this summer may be as low as \$1,300 to \$1,500—based on prototypes shown at last February's Satellite Private Terminal Seminar.

## Sounds from the skies

While most of the attention about satellite broadcasting has been focused on television, radio is coming on strong, and promises to grow even bigger as more audio signals take to the skyways. National Public Radio is due to put its nationwide network into service this spring; significantly on the fall day last year when the first handful of NPR stations started picking up satellite feeds, another new network was also starting up: RKO General, which operates radio stations in several major markets (including New York, Boston, and Washington), began its first feeds on that date (all land-linked for now). RKO's plans call for a network of affiliates nationwide—and eventually most of them will be linked by satellites. The RKO web features youth-oriented programming, in addition to news and lifestyle features, and company engineers are actively exploring small-dish satellite equipment for use at each affiliate.

Of course, Mutual radio network—the nation's largest, with well over 800 affiliates—is actively building its satellite network. The major wire services, Associated Press and United Press International, plan to send their radio newscasts directly to some local radio stations via satellite (as well as the signals that transmit the ticker-tape news reports). Meanwhile, ABC radio is advancing its plans to send newscasts and other features to affiliates of its four networks via a digital signal transmitted from satellites. And even the cable-TV/satellite networks are dripping with audio services: At least four high-fidelity music services are transmitted on sidebands aboard the RCA satellite carrying cable shows, including a disco-music channel, and classical-music feeds. (One of the four is Chicago's WFMT, the nation's first radio superstation.)



WK-7	COMPLETE IC INSERTER/EXTRACTOR KIT	\$29.95

## INDIVIDUAL COMPONENTS

MOS-1416	14-16 PIN MOS CMOS SAFE INSERTER	\$ 7.95
MOS-2428	24-28 PIN MOS CMOS SAFE INSERTER	\$ 7.95
MOS-40	36-40 PIN MOS CMOS SAFE INSERTER	\$ 7.95
EX-1	14-16 PIN EXTRACTOR TOOL	\$ 1.49
EX-2	24-40 PIN CMOS SAFE EXTRACTOR TOOL	\$ 7.95

MINIMUM BILLING \$25.00. ADD SHIPPING CHARGE \$2.00. NEW YORK RESIDENTS ADD APPLICABLE TAX.

27

## EQUIPMENT AND TRAINING NO OTHER SCHOOL CAN MATCH.

NTS HOME TRAINING INVITES YOU TO EXPLORE MICROCOMPUTERS, DIGITAL SYSTEMS AND MORE, WITH STATE-OF-THE-ART EQUIPMENT YOU ASSEMBLE AND KEEP.

Send for the full color catalog in the elec-

NTS also offers courses in Auto Mechanics,

Air Conditioning and Home Appliances. Check

tronics area of your choice-discover all the

advantages of home study with NTS!

1.

card for more information.

Without question, microcomputers are the state of the art in electronics. And NTS is the only home study school that enables you to train for this booming field by working with your own production-model microcomputer.

We'll explain the principles of troubleshooting and testing your microcomputer and,

best of all, we'll show you how to program it to do what you want.
You'll use a digital multimeter, a digital logic probe and other sophisticated testing gear to learn how to

and solve

localize problems

We believe that training on production-model equipment, rather than home-made learning devices, makes home study more exciting and relevant. That's why you'll find such gear in all 14

of NTS's electronics programs.

For instance, to learn Color TV Servicing, you'll build and keep the 25-inch (diagonal) NTS/HEATH digital color TV.

In Audio Electronics, you'll be able to assemble your own NTS/HEATH digital stereo receiver with 70 watts per channel.

But no matter which program you choose, NTS's Project Method of instruction helps you quickly acquire practical know-how.



## equipment reports

## Global Specialties Corp. Model 3001 Digital Capacitance Meter

BACK IN THE HEYDAY OF RADIO SERVICING (in the '30's), no respectable service bench would have been complete without some form of a capacitor tester. However, over the next 30 years or so the popularity of such devices seemed to drop off until they were seldom considered when purchasing test equipment for most shops. For whatever reason, the popularity of capacitance-measuring equipment has recently taken a huge leap in the plus direction and now, it would seem, no electronic service bench would be considered "up-to-date" unless it contained a capacitance-measuring instrument.

Most test-equipment manufacturers have introduced their own versions of capacitance meters and few of them operate on the principles used in the testers of the 30's. Global Specialties Corporation, 70 Fulton Terrace, New Haven, CT 06509, is no exception to the rule as they, too, have introduced what they consid-



**CIRCLE 101 ON FREE INFORMATION CARD** 

er the best tester available for the price. Designated the *model 3001* Digital Capacitance Meter, it is designed specifically for professional use in all phases of electronics whether that use is in servicing, production, or in the laboratory.

Ease of operation is one of the first advan-

tages to be noticed when using the 3001. Measuring capacitance is simply a matter of connecting the capacitor, turning the 3001 on, setting the switch to the range required and reading the capacitance. The actual value is displayed on a large 31/2-digit LED display. The accuracy is 0.1% of the reading and readings can be obtained over the range of a few picofarads to 0.1999 Farad! The front panel of the unit includes an on/off toggle switch that is much easier to operate than the usual slide switches that have been finding their way into more and more test equipment. To the right of that switch is the LED display. Near the center of the panel, there is a ZERO CAL control that is used to balance out the capacitance of connecting leads, test stands, or fixtures. Farther to the right is the 9-position range switch and finally the two banana jacks that are used to connect the test leads.

Before attempting to operate the model 3001, it is recommended that the operator take a few moments to read over the instructions provided in the instruction manual. As with all other good test equipment, there is a wealth of

continued on page 34

# MR0 solid state problems? 1,100 RCA SK Series +3,000 JEDEC\* Devices

## 4,100 MRO Solutions

For full details, see your local RCA SK Distributor, or send for free copy of RCA MRO/Industrial Replacement Guide (1K6386). Write to: Sales Promotion Services, RCA Distributor and Special Products Division, P.O. Box 100, Deptford, N.J. 08096.

\*Joint Electron Device Engineering Council



## The only thing that beats their performance is their price.

Accurate performance you can rely on, time after time. That's what you expect from a quality DMM. But don't expect to pay as much for it any more. Because now Sabtronics brings you top quality DMMs with more features and better accuracy than other comparable units on the market today. And they cost surprisingly less!

## We cut the price. Not the quality.

What you get is a precision crafted unit that features single-chip LSI logic, laser trimmed resistor network and a stable band-gap reference element for better long term accuracy. Basic DCV accuracy is 0.1%. The Model 2035A gives you 32 measurement ranges over 6 functions and the Model 2037A an additional two temperature ranges.

## First in features. First in price.

Both models feature a "touch-and-hold" capability with the optional probe - a reading is retained for as long as you wish. Now you can make measurements in hard-to-reach places without taking your eyes off the probe tip or stopping to record data.

The two-terminal input for all measurement functions eliminates switching test leads when measuring voltage, resistance or current. The Model 2037A even has a built-in temperature measuring circuit with a -50 °C to + 150 °C range and is supplied complete with the sensor probe. It is ideal for checking IC, resistor, transistor, heat sink and enclosure temperatures or for

monitoring environmental test temperatures.

## Plus more features.


The Hi-and-Low power ohms capability allows you to make in-circuit resistance measurements and to check semiconductor PN junctions. In addition automatic polarity, automatic zero, automatic decimal point and overload protection are standard features. And you get up to 200 hours operation from a single 9V transistor battery. The automatic "LO BAT" indicator warns you of the last 20% of battery life. The large, crisp LCD readouts allow easy viewing indoors or outdoors in bright sunlight.

## One-evening kit assembly.

Assembling either kit is simple with our easy-to-follow, step-by-step instructions. The built-in calibration references allow you to calibrate the unit any time, any place. We've even eliminated difficult point-to-point interconnect wiring. All parts mount on the PC board. The only wires you solder are the two battery clip leads.

## Order yours now.

With all of these features and performance characteristics no other handheld DMM comes even close to matching the price/performance ratios of the Models 2035A and 2037A. Providing the best value for money in test equipment, Sabtronics has become one of the world's largest producers of DMMs. You can order with confidence. Use the convenient order form or call us with your Master Charge or Visa number for prompt delivery.



Making Performance Alfordable
sabtronics

5739 North 50th Street, Tampa, Florida 33610 Telephone 813/623-2631

BRIEF SPECIFICATIONS: DC VOLTS: 100 \( \text{\mu} \text{\mu} \ \cdot \ \ \ \ \ \ \ \ \ \ \ \ \ \ \ \ \ \ \	To: Sabtronics International, Inc., 5709 North 50th Stree Please send meModel 2035A Handheld Multimeter kit(s) @ \$74 95 eaModel 2037A Handheld Multimeter kit(s) @ \$99 95 eaShipping and handling @ \$5 00 per kit (see below)†Model THP-20 Touch-and-hold Probe(s) @ \$19 95 eaModel AC-110 Battery Eliminator(s) @ \$7 95 eaModel HVP-30 30 kV DC High-voltage Probe(s) @ \$29 95 ea Florida residents add 4% State Sales Tax  I enclose ☐ check* ☐ money order Bill my ☐ Master Charge ☐ Visa Carld Account # *Allow 2-3 weeks clearance time for personal checks No C O D Name	\$
SABTRONICS SERVICE AVAILABLE IN MOST COUNTRIES OF THE WORLD	Streel State State State State Stochunental U.S. only. AK, HI & PR. \$6.00 Canada. \$7.50 Foreign. \$19.00 Air	Api Zip

continued from page 32

information supplied to assist you in the operation of the new test gear. In addition to explaining the use of the equipment, the manual also provides a recommended initial inspection to ascertain if it is operating properly when received. For those who wish to know more about the operation of the unit, a schematic diagram—as well as a functional block diagram and description—is provided. Applications, calibration, and maintenance as well as a discussion of the various capacitance-measuring techniques that have been used through the ages combine to provide the owner with a most complete manual.

The range switch is labeled with values that are representative of the center of the range

chosen. For instance, in the 1 µF range, the scale will actually read out to 1.999 uF. All ranges are arranged to be in multiples of ten. They are: 1000 pF, 10 nF, 100 nF, 1  $\mu$ F, 100  $\mu$ F, 1000  $\mu$ F, 10 mF, and 100 mF. The latter represents 0.1 Farad! (100,000 µF). In the lowest ranges where lead capacitance is an important factor, the ZERO-CAL control will null out the capacitance of the leads in use. According to the book supplied, it is possible to null out as much as 100 pF using this feature. Again, simplicity is the rule with the model 3001. Connect the test leads to the input jacks and leave the ends free of any capacitor. A reading of a few picoFarads should be noticed on the readout. By rotating the ZERO CAL control from end to end it will be found that at some point the display will read zero. Connecting a capacitor to the test leads at this time should provide an accurate reading. In the ranges over 1  $\mu$ F, the ZERO-CAL control is disconnected and need not be adjusted since the small amount of capacitance of the leads would have a negligible effect upon the actual measurement.

The input circuitry is quite sensitive and in extreme cases, when measuring small values, it may be advisable to place the test capacitor in a metal shield enclosure that is bonded to the grounded lead of the test jacks. That will minimize the effects of surrounding interference. In the testing of this unit, we found that it made some difference in the stability of the readings obtained when the unit was moved to various portions of the test bench. That was noticeable only on the 1000 pF range when measuring capacitors of less than 100 pF.


There is no reason to expect damage to any capacitor when using the 3001 to test it as the maximum voltage used during the testing operation is about 3.5 volts (according to the manual); however, we were never able to detect that much voltage at the test terminals. While on the subject of voltages, it may be a good time to mention that Global Specialties recommend that the capacitor to be tested be thoroughly discharged before connecting it to the test leads. The unit does have overvoltage protection built into the circuitry in the form of a ½-amp fuse.

In every test, the model 3001 came up with flying colors. It performed exactly as the manufacturer claimed it would and we were unable to discover one negative aspect to talk about. The size and shape were found to be very convenient for bench use as well as portable operation. The sample supplied came with a model 334 Production Test Fixture that simply amounts to an aluminum baseplate containing two spring-loaded clips. The clips are connected to an 18-inch length of RG-58/U cable that connects to the model 3001. There are also four (4) rubber feet on the bottom to protect surfaces. In use, for such operations as sorting large numbers of capacitors, all that need be done is to insert the leads into the test fixture and read the value on the model 3001. In addition, the model 335 Test Cable was supplied with the sample unit. That is also a piece of lead with two (2) alligator clips mounted at the ends to clip onto the capacitor to be tested (or the circuit to be checked). The company also makes a set of alligator clips with a banana plug attached for direct connection to the front panel jacks.

Another optional accessory available is the model 333 Tri-Mode Comparator. This unit allows the selection of capacitors that fall within preset ranges. Those thresholds are adjustable by front-panel thumbwheel switches and three outputs are available that will correspond to Low, Good, and High.

For those who like to read specifications, here are a few as published in the operational manual. Nine ranges from 1999 pF to 199,999  $\mu$ F full scale. Accuracy:  $\pm 0.1\%$  of reading  $\pm 1$ pF on 7 lower ranges; ±0.5% of reading ±1 digit on 2 upper ranges. Temperature coefficient: ±0.01%/degree C applies to all ranges. Technique: dual threshold slope integration. Excitation voltage: 3.5 volts max. Display: 31/2digit high-brightness 0.5" character-height LED. Overange indication and underange indication. Input protection: 1/2-amp 250-volt fuse. Power requirements: 105-125 VAC, 50/60 Hz, 6 Watts. Size (WXHXD): 10"X 3"×7" (254×76×178 mm). Weight: 3 lbs (1.4 kg).

continued on page 38



## Your breadboarding is a super-snap with a solderless A P Super-Strip.


Build a circuit almost as fast as you dream it up. Pull it apart and do another everything's as good as new.

Our versatile Super-Strip mini-breadboards give you the same top-quality contacts you get in our full-scale ACE All-Circuit Evaluators. Not so "mini," either. You can build circuits with

as many as nine 14-pin DIPs. Instant-mount backing and quick-removal screws make stacking and racking

a snap, too.

Where to buy? Phone (tollfree) 800-321-9668 for the name of your local A P distributor. And ask for our complete A P catalog, The Faster and Easier Book.



## When quality counts

Do not be fooled by the low prices, these brand new lab quality frequency counters have important advantages over instruments costing much more. The models 7010 and 8010 are not old counters repackaged but 100% new designs using the latest LSI state-of-the-art circuitry. With only 4 IC's, our new 7010 offers a host of features including 10 Hz to 600 MHz operation, 9 digit display, 3 gate times and more. This outperforms units using 10-15 IC's at several times the size and power consumption. The older times the size and power consumption. The older designs using many more parts increase the possibility of failure and complexity of troubleshooting. Look closely at our impressive specifications and note you can buy these lab quality counters for similar or less money than hobby quality units with TV xtal time bases and plastic cases!

Both the new 7010 and 8010 have new amplifier circuits with amazingly flat frequency response and improved dynamic range. Sensitivity is excellent and charted below for all frequencies covered by the

Both counsers use a modern, no warm up, 10 MHz TCXO [temperature compensated xtal oscillator] time base with external clock capability - no economical 3.579545 MHz TV xtal.

Quality metal cases with machine screws and heavy guage black anodized aluminum provide RF shielding, light weight and are jugged and attractive - not aconomical places.

economical plastic.

For improved resolution there are 3 gate times on the 7010 and 8 gate times on the 8010 with rapid display update. For example, the 10 second gate time on either model will update the continuous display every 10.2 seconds. Some competitive counters offering a 10 second gate time may require 20 seconds between display updates.

between display updates.

The 7010 and 8010 carry a 100% parts and labor guarantee for a full year. No "limited" guarantee here! Fast service when you need it too, 90% of all serviced instruments are on the way back to the user within two business days.

We have earned a reputation for state-of-the-art designs, quality products, fast service and honest advertising. All of our products are manufactured and shipped from our modern 13,000 square foot facility in Ft. Lauderdale, Floride.

When quality counts, bount on Optoblectronics.

When quality counts...count on Optoelectronics.



● COMPACT SIZES-7010- 1-¾ 'Hx4-¼" Wx5-¼"D 8010- 3" Hx7-½" Wx6-½"D

. S RANGE		LED	SENSITIVITY 50 OHM INPUT			HI-Z INPUT GATE	RESOLUTION			TCXO TIME BASE		EXT CLOCK	NI-CAD BATT		
MODEL	PRICE	1DHz to	DIGITS				MET CALL CO.	TIMES	12 MHz	60 MHz	MAX. FREQ.	20 -40°C	FREQ.	INPUT	PACK
7010 • 7010.1	145.00 225.00	630 MHz	9	5-20 mV	10-30 mV	20-40 mV to 600 M:4z	1-10 mV	{3} ₁.1.10 <b>SE</b> C	"1Hz	1 Hz	10 Hz 600 MHz	1 PPM 0.1 PPM	10 MHz	YES OPTION \$25.	YES OPTION \$15.
8010 * 6010.1	325.00 405.00	1 GHz	9	1-10 mV	5-20 mV	10-25 meV	1-10 mV	(8).01-20 SEC	,1 Hz	1 Hz	10 Hz 1 GHz	1 PPM 0 1 PPM	10 MHz	YES STD	YES OPTION \$39.

Has precision 0.1 PPM TCXO time base

#7010 600 MHz Counter - 1 PPM TCXO \$145.00 #7010.1 600 MHz Counter - 0.TPPM TCXO \$225.00

CIRCLE 15 ON FREE INFORMATION CARD



ORDER FACTORY DIRECT . **CALL TOLL FREE** 



-800-327-5

FROM FLORIDA (305) 771-2051/2



VIZ REA

Model 80224

The Troubleshooter

\$139

1234

## TRIPLETT



## PHILIPS

## **HICKOK**



**DIGITAL MULTIMETERS** 

dc voltage

ac voltage

dc current

ac current

resistance diode test

12.34

010

• Six functions • 31/2-digit resolution

• 0.25% basic dc accuracy

Model 8024A:

The Investigator

\$219

· LOD display

· Overload protection

## **New Portable Digital Capacitance Meter**

## BKPRECISION



## MODEL 820

- Measures capicitance from 0.1pF to 1 Farad
- · Resolves to 0.1pF
- 10 ranges for accuracy and resolution
- · 4 digit easy-to-read LED
- 0.5% accuracy
- Special lead insertion lacks or banana lacks
- · Fuse protected
- · Uses either rechargeable or disposable batteries
- Overrange indication

## DATA PRECISION Model 938

0.1%, 31/2. Digit, LCD DIGITAL



- WIDE RANGING from 199.9 pF full scale (0.1 pF resolution) up to 1999 µF full scale, in eight ranges...virtually every capacitance you'll ever need to measure.
- pushbutton ranges. Just plug in and read
- EXCEPTIONALLY ACCURATE provides ± 0.1% basic accuracy.

- capability and dependability. Outperforms DC
- RELIABLE warranteed for 2 full years.

## HICKOK

## LX304 DIGITAL MULTIMETER

FAST, EASY. ONE HAND **OPERATION** 



AVAILABLE NOW \$8995



## Model 802CA:

\$179

- FAST AND EASY TO USE Direct reading,
- TOUGH AND COMPACT Built to take rough usage without loss of calibration accuracy. Fits and goes anywhere; takes very little bench space; always handy for quick capacitance checkout, matching, calibration, and tracking.
- PORTABLE Palm-sized, light-weight, operates up to approximately 200 hours on a single 9V alkaline battery.
- EASY READING big, clear, high-contrast 3½-digit LCD display, a full 0.5° high, readable anywhere,
- VALUE PACKED Outstanding measurement time-constant meters, and even bridges costing 2 to 5 times as much.

## Seven functions dc voltage

ac voltage dc current ac current resistance diode test conductance (1/R)

- 31/2-digit resolution
- 0.1% basic dc accuracy
- LCD display
- Overload protection
- Free case
- · Two year parts and labor warranty

## dc voltage

ac voltage dc current ac current resistance

**NEW** 

diode test conductance (1/R) logic level and continuity detect temperature (K-type • LCD display

- Nine functions
   Peak hold on voltage and current functions Selectable audible
  - indicator for continuity or level detection
  - · 31/2-digit resolution
  - 0.1% basic de accuracy

  - Overload protection

## **New Low Distortion Function Generator**





- Generates sine, square and triangle waveforms
- Variable amplitude and fixed TTL squarewave outputs
- . 0.1 Hz to 1MHz in six ranges
- Push button range and function selection
- Typical sine wave distortion under 0.5% from 0.1Hz to 100kHz
- Variable DC offset for engineering
- VCO external input for sweep-frequency

## New Sweep/Function Generator

BK PRECISION



## MODEL 3020

· Four instruments in one package—sweep generator, func-tion generator, pulse generator, tone-burst generator.

- · Covers 0.02Hz-2MHz
- 1000: 1 tuning range
- · Low-distortion high-accuracy outputs
- Three-step attenuator plus vernler control
- Internal linear and log sweeps
- · Tone-burst output is front-panel or externally programmable





## LEADER





**Non-Linear Systems** 

## DATA PRECISION

## **PORTABLE OSCILLOSCOPES**

BATTERY OPERATED



Non-Linear Systems



Single Trace 15MHz Reg. price \$349. \$29995

MS-215



Dual Trace 15 MHz Reg. price \$465. \$39995

MS-230



Dual Trace 30MHz Regular price \$598. \$49995

## THESE 1980 B&K OSCILLOSCOPES ARE IN STOCK AND AVAILABLE FOR IMMEDIATE DELIVERY



1479 Dual-Trace

30 MHz

1477 Dual-Trace

15 MHz

1432 Dual-Trace

1476 Dual-Trace

15 MHz Portable

10 MHz

1466 Single-Trace 10 MHz

1405 Single-Trace

5 MHz

**CALL FOR OUR** EARLY BIRD SPECIAL LOW PRICE

## **SUPER** SPECIAL

HICKOK 385X **500MHz COUNTER** 

Reg 49995

NOW 22995

LIMITED QUANTITIES



Model LBO-520 30 MHz Dual Trace Scope with Delay Line

> List Price \$1100 \$87995

High Sensitivity. Wide Bandwidth.

Single Shot Trigger. P-D-A CRT.



- · Built-in delay line makes it easy to view the leading edge of a pulse
- Single shot trigger (CH-1, CH-2) captures transient phenomena no guesswork, no "double-takes"



## **KEITHLEY MODEL 130** DIGITAL MULTIMETER

ACCURACY

DC VOLTAGE

200mV, 2V, 20V, 200V, 1000V

.5%

AC VOLTAGE

200mV, 2V, 20V, 200V, 750V

1%

DC CURRENT

2mA, 20mA, 200mA, 2000mA, 10A

2%

AC CURRENT

2mA, 20mA, 200mA, 2000mA, 10A

3%

RESISTANCE

200Q, 2kQ, 20kQ, 200kQ, 20MQ

.5%

THE TEST EQUIPMENT SPECIALISTS

**TOLL FREE HOT LINE** 

54 WEST 45th STREET, NEW YORK, N.Y. 10036 212-687-2224 ELECTRONG



## **EQUIPMENT REPORTS**

continued from page 34

If you're in the market for a new state-ofthe-art digital capacitor meter then you should take a serious look at the Global Specialties Corporation's model 3001 Capacitance Meter. It may be just the item you have been looking for. The model 3001, including the model 335 test cable, retails for \$275. The model 334 production test fixture retails for \$21.90. The model 333 tri-mode comparator retails for \$295

## Heathkit/Thomas Model TO-1860 Electronic Organ Kit

SOME COMPUTERNIKS LIKE TO MAKE ELECtronic music the hard way, by programming the pitch, duration, and timbre (and maybe more) for each note, which can take a lot of time, even for a little 16-bar tune.

If you're more interested in making music than in programming it, there's an easier way. You can build the Heathkit/Thomas TO-1860 electronic organ. Before you say an organ is too hard to play, what with two keyboards, pedals, and all those controls, consider this: the TO-1860 uses a microprocessor to automate just about all the tricky stuff, so that you can concentrate on just making music.

## Microprocessor controlled

In this kit version of the Thomas Organ Company's *Troubadour* model, a microprocessor controls the inputs from the keyboards, pedals, and pushbutton switches. Two ROM



CIRCLE 102 ON FREE INFORMATION CARD

IC's store the percussion rhythms and some fancy accompaniment patterns.

The microprocessor performs quite a variety of jobs, including sounding only one pedal note at a time by programming for low-note preference, generating the lower octaves from the 12 top-octave frequencies, and controlling the rhythm ROM's. It also controls the accompaniment features by putting them on multiplexed lines, and then using a 1-MHz clock to help pick out the right signals at the right time, so that the keyboard notes, pedal notes, and the special features all sound only when they're supposed. to.

## Even if you can't read music

For people who can't read music, the organ

provides a combination of color-coded keys and lettered keys, that are illuminated from underneath by fluorescent lamps when you push the *Color-Glo* switch.

Several books of music are provided, in which the color-coded music is written so that if you can already read notes, you play it that way, and if you can't, then you look at the letter printed inside each note in the melody, and play it on the matching key of the top keyboard.

The music staff behind the notes is colored to show which of three chords you should play on the lower keyboard. Colored plastic chips underneath the keys are lit up, showing which keys make up which chords.


Once you learn how to play the keys according to letters and colors, you can try the pedals. You need only three to start with, and they're also color-coded.

## Microprocessor Does The Work

To do anything fancier than described so far would be difficult for a beginner. But the TO-1860 contains a microprocessor that automates most of the difficult keyboard fingerings and pedal-playing, such as walking bass, strum, arpeggios, etc.

By depressing one of the FEATURES buttons above the keyboard, the microprocessor does the hard work letting you play some very fancy music with only two fingers and a toe. Some of the features even play the pedal note for you.

The CHORD MEMORY feature will play, for instance, a C-chord when you press the C key in the special octave on the lower keyboard. At the same time, the corresponding pedal note for that chord is played, without your toe touching a pedal.



## **Rhythm features**

Nine pre-programmed drum-rhythm patterns, ranging from waltz to rock, are controlled by switches. The FANCY FINGERS switch adds a pre-programmed accompaniment that's different for each of the nine rhythms. You can use that as an accompaniment to your one-finger melody, instead of the chord memory.

Four ACCOMPANIMENT PRESET switches provide unique voices (piano, guitar, banjo, harp) that play in rhythm along with whatever drum rhythm has been switched on.

The automatic STRUM feature will strum whatever particular notes you hold down with your left hand, within that special lower-manual octave

A switch on the volume-control pedal permits playing arpeggios, which will sound harp-like.

## Inside the organ

A master oscillator drives an IC called the top-octave synthesizer that divides the top frequency in order to generate the twelve notes of the top octave.

The two LSI rhythm IC's are ROM's that contain bit patterns for the nine rhythms, walking bass and fancy-fingers coding.

The microprocessor turns the manual and pedal notes, and the various features, on and off at the right times.

The microprocessor IC, designed by Thomas Organ Co. and custom-made by AMI, is proprietary.

## **Building the organ**

Construction of the Heathkit/Thomas organ is greatly simplified by virtue of the fact that the nine major circuit boards have already been prewired and tested for you. The organ cabinet is fully assembled, the wiring harnesses are precut and color-coded, and several switch units are preassembled.

So what do you build? You assemble the pedals and the switches they activate, the fluorescent-light circuits, the stereo amplifier, and the two keyboards. You install all of them in the cabinet, along with the nine preassembled boards and switch units, the two speakers, and the reverb unit.

Once you get the organ working, you can switch off the loudspeakers and use headphones, if you're a beginner, or are bashful, or play late at night.

Stereo input/output jacks are provided for recording your music, or for playing a duet with previously-recorded tapes.

The three music books that come with the organ show you 36 combinations of the ten solo and five accompaniment voices. Many are quite striking, such as Huge Theater Organ. Hollow Liquid Tibia, Calliope, and Honky Tonk Piano.

You can play the Heathkit/Thomas organ with just the two keyboards, the pedals, and the 15 voice stops. But the fun really begins when you let the microprocessor and the ROM circuits help with making fancier music, by adding a rhythm accompaniment and a walking bass, or playing single-finger chords, or the strum, or the arpeggio or . . .

You'll need months to discover all the combinations of voices and features that are possible with this organ, which is even more of a bargain now at the new price: \$1495; originally it was \$1750. Write to: Heath Company, Benton Harbor, MI 49022.

## Lafayette BCR-101 General Coverage Receiver



**CIRCLE 103 ON FREE INFORMATION CARD** 

RECENTLY, A LARGE SAMPLING OF MODESTLY priced general-coverage communications receivers has been marketed. Most of those receivers have been in the \$300-\$700 range. Now, Lafayette (111 Jericho Turnpike, Syoset, NY 11791) offers a general-coverage receiver for only \$249.99. Can it compete? Let's take a look.

The model BCR-101 tunes from 170-400 kHz, and 0.53-30 MHz (with some extension to about 31 MHz). It does not feature a digital-frequency readout as do the more expensive units, but it does have an accurately calibrated bandspread dial.

The main frequency display is on a printed drum. Calibration points are marked every 500 kHz, with the bandspread dial filling in every 5

The receiver may be powered directly from 120 VAC, or by an external 12-volt battery supply (specified as 13.8 volts for mobile

## RCA remanufactured modules are as good as new, or even better.

You can be sure you're using a product of the highest quality when you install RCA remanufactured modules.

Each dud module returned to RCA is critically inspected. Those that don't meet factory standards for remanufacturing are scrapped. Accepted units are then cleaned and repaired. If any engineering improvements have been made in the module design, they are incorporated, where feasible, to make sure the module meets or exceeds original specifications for performance and reliability.

Included in RCA's rigid remanufacturing process are all IF and chroma sweep alignment adjustments, and setting of all circuitboard pots. Other tests include extreme temperature cycling of all modules, and vibration testing of selected types to disclose intermittent problems.

Finally, the modules are sample-tested by RCA Quality Control Engineering. If only a single module

fails to meet the original manufacturing specifications for performance, the entire lot is rejected.

In many cases, an RCA module can replace one or more earlier versions because it is designed to be compatible in older applications. This RCA design-improvement policy minimizes the number of types you need for servicing, reduces the amount of your investment, and improves instrument performance. The remanufactured module shown here, for example, can be used in place of five different modules.

RCA's remanufacturing process assures you of the most dependable replacement modules you can buy. You can be sure they are as good as new — or even better.

Distributor and Special Products Division

continued from page 39

installations). Current drain is less than 500 milliamps on DC.

The superheterodyne circuitry is double conversion above 3.5 MHz (with IF's of 2.15 MHz and 455 kHz), and shortwave sensitivity is better than 1 microvolt.

Switchable selectivity may be adjusted for 6-dB down at either 8 kHz or 3 kHz. The audio output is 2 watts into 8 ohms, rated at 10% harmonic distortion at full output.

Image-rejection specifications look unusually good for a low-cost radio: 50-70 dB down on all ranges. Our on-the-air tests confirmed the low image response.

The BCR-101 is unusually compact. Measuring  $12 \times 7 \times 9^{1/2}$ -inches, the receiver

weighs 13 pounds.

A dual-50/500 kHz crystal calibrator is a welcome feature. It permits accurate tuning on all ranges, with its harmonics detectable well through the highest tuning range of the receiver. We found the absolute calibrator frequencies to be slightly off, but an internal alignment of the calibrator could easily correct that problem.

The beat-frequency oscillator is continuously adjustable between upper and lower sidebands to help optimize signal reception. A noise-blanker circuit is provided for electrically-noisy environments.

A separate RF GAIN control permits the user to reduce gain for reception of signals that might cause overloading. A tracking control is used to peak the RF sensitivity of the receiver on each range.

Front-panel jacks are provided for tape recording and playback, and headphones or external speaker. The BCR-101 contains a husky  $5 \times 2$ -inch oval speaker.

Rear-apron connections are provided for external battery power, external antenna, oscillator output for direct frequency-counter measurement, and tape input for playback.

### **Our tests**

Although there is a strong tendency for manufacturers to label low-cost receivers "communications" receivers, they are not; they are strictly for non-demanding hobby listening. If I were in a remote outpost somewhere, and my survival depended upon communications, I would not want to depend on a low-cost general-coverage receiver. That is not to say that the BCR-101 is incapable of reasonably good performance. It gives an excellent accounting of itself—when it's viewed in proper perspective.

The IF-selectivity skirts are quite wide. There is hardly any rejection in adjacent frequency interference when switching to the NARROW mode. The noise blanker should work better. When adjusted as critically as possible, the reduction in electrical pulse noise is barely perceptible. True noise blankers are exceptionally effective against sharp-risetime pulse noise.

The calibrated bandspread dial is remarkably accurate. Although calibration points are provided every 5 kHz, it is possible to interpolate frequencies to within 2 kHz or better when the main tuning dial is accurately set. Unfortunately, the main tuning-drive mechanism is quite sloppy, with severe slippage and backlash. Critical adjustment is quite a chore. The bandspread dial is much better, but is functional only above 3.5 MHz.

The BCR-101 has excellent sensitivity, certainly as good as anything else we have heard in the low-price range. Large-signal handling characteristics leave something to be desired, however. The receiver becomes completely unglued in the evening listening hours when the bands are really open. Sharper IF filters would certainly have helped here. Reducing the RF gain control is of some assistance.

Short-term frequency stability of the BCR-101 is quite good. After a short warmup period, CW and SSB signals are easily adjusted and very readable. Mechanical stability is excellent. It takes a substantial rap on the cabinet to wobble the dial setting.


The tracking control is essentially a trimmer for peaking the RF and mixer stages. Unlike a preselector, there is no possibility of peaking the control on an image frequency by mistake. When the control is peaked, it is on the proper range. We liked that feature.

The AGC is quite fast, resulting in severe pumping when the RF gain control is reduced during strong CW or SSB signal reception. Audio quality is excellent—voice tapered for communications reception.

A special comment on the low-frequency range. Even with a short antenna connected, we were able to receive an unusually large number of low-frequency stations. That certainly will be appreciated by the low-frequency DX'ers.

The operating manual is very comprehensive. It includes detailed circuit diagrams, PC layouts, parts locations, alignment and calibration steps, and user hints. It is an outstanding manual to accompany such a modestly-priced radio.





Model 216 Transistor Tester with fast, automatic switching for instant good-bad analysis of NPN's, PNP's, FET's, diodes and SCR's in or out of circuit. \$135.00

Model 240 Video Generator with 10 step gray scale staircase for VTR, CCTV monitor and TV applications. \$159.00

LX304 digital multimeter with automatic decimal point, built in low battery indicator and transistor testing capability. \$89.95

LX303 digital multimeter with easy-to-read LCD display.
Only \$79.95

FOR THOSE ON THE GO FROM...

HICKOK
the value innovator

THE HICKOK ELECTRICAL INSTRUMENT CO. 10514 Dupont Avenue • Cleveland, Ohio 44108 (216) 541-8060 • TWX: 810-421-8286

CIRCLE 55 ON FREE INFORMATION CARD

An Extraordinary Offer to introduce you to the benefits of Membership in

# RONICS BOOK C

of these 24 unique electronics books any (values to \$10370) for only

with a Trial Membership in the Book Club that guarantees to save you 25% to 75% on a wide selection of electronics books



#### Facts About Club Membership

. The 6 introductory books of your choice carry publisher's retail prices of up to \$103.70. They are yours for only \$1.99 for all 6 (plus postage/handling) with your Trial Membership.

 You will receive the Club News, describing the current Selections, Alternates, and other books, every 4 weeks (13x'a year). • If you want the Selection, do nothing, it will be sent to you automatically. If you do not wish to receive the Selection, or if you want to order one of the many Alternates offered, you simply give instructions on the reply form (and in the envelope) provided. and return it to us by the date specified. This date allows you at teast 10 days In which to return the form. If, because of late mail delivery, you do not have 10 days to make a decision and so receive an unwanted Selection, you may return it at Club ex-

- To complete your Trial Membership, you need buy only four additional monthly Selections or Alternates during the next 12 months. You may cancel your Membership any time after you purchase these four books
- All books including the Introductory Offer are fully returnable after 10 days if you're not completely satisfied.

  • All books are offered at low Member prices, plus a small
- postage and handling charge.

  Continuing Bonus. If you continue after this Trial Membership. you will earn a Dividend Certificate for every book you purchase Three Certificates plus payment of the nominal sum of \$1.99 will entitle you to a valuable Book Dividend of your choice which you may choose from a list provided Members

ay we send you your choice of 6 of these practical May we send you your choice of our new planta.

May we send you your choice of our new planta.

It is a part of an unusual offer of a Trial Membership in Electronics Book

Here are quality hardbound volumes, each especially designed to help you increase your know-how. earning power, and enjoyment of electronics. Whatever your interest in electronics, you'll find Electronics Book Club offers practical, quality books that you can put to immediate use and benefit.

This extraordinary offer is intended to prove to you through your own experience, that these very real advantages can be yours...that it is possible to keep up with the literature published in your areas of interest, and to save substantially while so doing. As part of your Trial Membership, you need purchase as few as four books during the coming 12 months. You would probably buy at least this many anyway, without the substantial savings offered through Club Membership.

To start your Membership on these attractive terms, simply fill out and mail the coupon today. You will receive the 6 books of your choice for 10-day inspection. YOU NEED SEND NO MONEY. If you're not delighted, return the books within 10 days and your Trial Membership will be cancelled without cost or obligation.

#### **ELECTRONICS BOOK CLUB**

Blue Ridge Summit, Pa. 17214

Please open my Trial Membership in ELECTRONICS BOOK CLUB and send me the 6 books circled below. I understand the cost of the books I have selected is only \$1.99 for all 6, plus a small shipping charge. If not delighted, I may return the books within 10 days and owe nothing, and have my Trial Membership cancelled. I agree to purchase at least four additional books during the next 12 months after which I may cancel my membership at any time.

800 1006 1050 1064 1066 1070 1077 1108 1111 1113 1136 1148 1160 1163 1167 1169 1178 1183 1184 1194 1199 1206 1212 1234

Name	Phone
Address	
City	
State	7 in

# Catch the fastest C-meter under \$200 ...the autoranging 830

It's happened again. B&K-PRECISION was the first company to offer a lab-quality C-meter for under \$150, now we're first with autoranging for under \$200. The new Model 830 autoranging capacitance meter is fast, accurate and built with famous B&K-PRECISION dependability.

The 830 offers features that are tough to match at any price, such as 0.1 pF resolution, large 3½ digit LCD display and fuse protection against charged capacitors. Basic accuracy is 0.2%, much greater than the tolerance of most capacitors.

Ease of operation is another strong suit for the 830. On the production line, even untrained workers can be quickly instructed on proper operation, making the 830 ideal for component sorting and selection. If capacitors to be measured are limited to a narrow value range, the "range hold" capability of the 830 can freeze it onto one range—an

added time saver. This feature, along with the fast reading time of the instrument, makes the 830 especially valuable for incoming inspection applications. On the engineering bench, the 830 is an excellent means of pre-testing critical capacitors.

For applications suited to manual ranging, B&K-PRECISION offers the 820 at an even lower cost. In fact, for the cost of some autoranging units, you



could almost purchase both the 820 and 830! The 820 also provides 0.1 pF resolution. With full 4-digit LED display, readings extend to 1 Farad.

With either B&K-PRECISION
C-meter, you can measure unmarked
capacitors... verify capacitor tolerance
... measure cable capacitance... select
and match capacitors for critical circuit
applications... sample components for
quality assurance... measure complex
series-parallel capacitor networks...
accurately set trimmer capacitors...
check capacitance in switches and other
components. Both instruments have
front-panel lead insertion jacks for
fast in-out testing.

Optional accessories for the 830 and 820 include a rechargeable battery pack, AC charger and carrying case. For more information, see your local distributor and see why B&K-PRECISION is now the leading supplier of digital capacitance meters.

#### PRECISION DYNASCAN CORPORATION

6460 W. Cortland Street • Chicago, IL 60635 • 312/889-9087
International Sales, 6460 W. Cortland Street, Chicago, IL 60635 USA: TELEX. 25-3475
Canadian Sales, Alias Electronics, Ontario



# A HISTORICAL LOOK AT

# TELEVISION

Television technology is progressing at a rapid rate—but the major advances were really made years ago.

#### KATHY GOFORTH

IN 1929, WHEN THE FIRST ISSUE OF Radio-Electronics-then Radio-Craft-took up the discussion of an infant technology called television, the consensus at the neighborhood tavern (where television would eventually find its first mass audience) was that communication had reached its zenith with radio. To the general public of 50 years ago, the idea of sending moving images through space seemed the impossible dream of overoptimistic engineers. Today Americans alone own as estimated 146 million television sets-more than the number of telephones, refrigerators, automobiles, or bathtubs. TV has moved from the impossible to the indispensable. A viewing audience, including some who once considered video communications as remote a notion as a spaceship to the moon, already looks back a full decade to the time when it watched, from the comfort of the living room sofa, that first human step on the moon

But astonishing as television's future is certain to be, its phenomenal success story already lies in the past—in the drama of its early development, the quantum leap from mechanical to electronic, and the metamorphosis from black-and-white to color. The subplots to the tale include global neglect through two world wars, a perpetual and frustrating lag between theory and workable hardware, a series of lively disputes over uniform standards, and an outand-out battle between two early color systems.

#### The beginning

The story begins at that unidentified moment in the distant past when man first hatched the dream of extending human vision beyond the limitations of location. But television's practical history begins only about 100 years ago, with the discovery of the early principles needed to make it possible. By 1929, milestones already included the 1873 discovery of the photoconductivity of selenium and the idea of scanning a



1947 TELEVISION BREAKTHROUGH. Motorola introduced first black-and-white TV receiver to sell for under \$200.

picture's elements in rapid succession, line by line and frame by frame, with reliance on the persistence of human vision—proposed about 1880. That important theory established the possibility for single-wire transmission and led in 1884 to the patent by German scientist Paul Nipkow of a complete television system characterized by the spirally-perforated rotating disc. The

Nipkow disc. as it came to be called, would be used in one form or another in all workable television systems until the advent of electronic scanning.

As early as 1897 German inventor Karl Braun had devised the cathoderay tube, and in 1907 Russian scientist Boris Rosing reproduced crude geometrical patterns using a cathode-ray television system with a form of mirrordrum scanning at the camera end. A year later. Scottish electrical engineer A.A. Campbell-Swinton outlined a method for television using a cathoderay tube at both receiver and camera ends-in all essentials the basis for modern TV, but an idea too advanced to be put into practice in 1908. (In 1904 English physicist J.A. Fleming had contributed the two-electrode valve; in 1906 American inventor Lee deForest had provided the grid for amplification.)

Early television research came to an abrupt halt with the outbreak of World War I, and although full-time experimentation wasn't resumed until the return of peace, by 1923 scientists in both the U.S. and England were at work on television systems using the Nipkow principle and the neon gas-discharge lamp, invented by D.M. Moore in the U.S. in 1917. In 1925 Charles F. Jenkins used such a system to broadcast silhouettes from his Washington, D.C. workshop, and in 1926 John Logie Baird in England transmitted moving pictures in halftones—scanned in only 30 lines, repeated about 10 times a second—to



FIRST PUBLIC DEMONSTRATION of Inter-city television broadcasting took place in 1927. Herbert Hoover, then Secretary of Commerce, was speaking in Washington and seen on television screens at Bell Telephone Laboratories in New York.

give what might be called the first demonstration of "true" television. Baird's system formed the basis of the experimental broadcasting that began in England in 1929.

The post-war years also brought the landmark invention of the iconoscope by Vladimir K. Zworykin, a Russian scientist and recent immigrant to the U.S. The 1923 breakthrough put Campbell-Swinton's advanced theory into practice, giving the camera its "eye" and providing the final missing element needed for modern television. The crude but workable, partly-electronic TV system Zworykin developed that same year became the basis for the system used in 1939 for the first public demonstration of television, by RCA, at the New York World's Fair.

The 20's continued as a decade of enthusiastic research, and a variety of experimental television systems were demonstrated. The new technology left much to be desired, however, and even when experimental broadcasting began television made little headway toward public acceptance. Its audience remained limited to small numbers of engineers and a slowly expanding coterie of home kit-builders. The latter had a chance to become acquainted with terms such as "automatic synchronization" and "interlaced scanning" before the electron beam swept the whirling disc into discard. bringing the early period of television's development to a close. By the early 30's scientists had come to pin their hopes for improved pictures on the all-electronic systems and had turned their attention in that direction. TV's future mass audience still clustered contentedly about its radios, unimpressed by fuzzy pictures on tiny, inordinately expensive screens. And the more resolute of the home experimenters withdraw to their basements

and garages to experiment with the new tubes.

#### **Standards**

It has also become apparent by this time that if television were to grow, broadcasters and set manufacturers would have to accept uniform standards. Engineers argued hotly over what those standards should be, and just what form a national television system should take, and in 1933 hearings by the FCC began in the U.S. in an effort to establish the necessary guidelines. Meanwhile. scientists and engineers continued to chalk up contributions to the growing science: Philo T. Farnsworth's electronic scanning system improved pictures; electrical engineer Allen B. DuMont streamlined the workings of the cathode-ray tube; continuing research on the electronic systems, carried out in the U.S. mainly in RCA labs, soon increased the number of scanning lines to 343. German scientists. too, were active, especially in the development of high-vacuum cathoderay tubes, and by 1935 a regular broadcasting service had begun in Germany. A team of researchers under Isaac Shoenberg at Electric Musical Industries (EMI) in Great Britain also produced a complete and practical system based on the Emitron camera tube, and the world's first public high-definition service was launched in London in 1936-in time to broadcast the coronation of George VI over a broad area. Its 405-line standard remained the basis of the British system for nearly three decades-until 1964, when it was superceded by the 625-line standard.

French engineers had begun work on a 1,000-line system, which eventually resulted in France's 819-line standard. Japan pressed TV research in hopes of telecasting the Olympic games from Tokyo in 1940, and in April, 1939, regular television service began in the U.S. with NBC's broadcast, emanating from a transmitter atop the Empire State Building, of the opening ceremonies of the World's Fair. President Franklin Roosevelt, on hand for the occasion, became the first President to be televised. Technological capability had narrowed the gap between theory and practice, enthusiasm was fired, and the rapid development of commercial television seemed assured. Four months later, Hitler's troops assaulted Poland, and declarations of war by England and France marked the beginning of World War II and the second hiatus for television research.

In the U.S., as in other countries, the need for military preparedness led to increasingly heavy demands on industrial research, engineering, and production facilities. By the time the Japanese attacked Pearl Harbor (December 1941) virtually all U.S. electronics facilities were devoted to military projects—radar, radio, special tubes, acoustical devices, and navigational systems. What television broadcasting remained began to serve the needs of civil defense, air-raid warden training. Red Cross instructions, and war bond sales.

#### **Network television**

But television's crucial momentum had been gained before the war, and peacetime returned the medium was poised for unprecedented expansion. Both NBC and CBS had developed surprisingly extensive schedules of programs for the several thousand sets in use before the U.S. joined the fighting in 1941. The first official network broadcast in the U.S had come in February 1940, when a program from NBC in New York City was picked up and rebroadcast by General Electric's station in Schenectady, N.Y. At about the same time, Zenith Corp. had begun regular program service in Chicago. Parts of the 1940 Republican National Convention in Philadelphia had been televised after transmission to New York via coaxial cable, and films of the Democratic Convention in Chicago had been broadcast in New York.

Commercial television had begun officially in 1941, when both NBC and CBS were granted licenses on July 1. Standards for a commercial system had been worked out before the war by the National Television System Committee, and wartime engineering paid off in a harvest of technological advances: the image orthicon; more powerful transmitting equipment: improved picture-display techniques based on radar developments; more effective network relay techniques, and major advances in high-frequency techniques. Television celebrated the war's end and its own

return to the commercial arena by broadcasting coverage of V-E Day and the Japanese surrender. An American public weary of wartime austerity, and a business world thrilled by a potential new advertising tool, both looked forward to television's widespread use.


In 1946 NBC in New York linked up with Washington, D.C. by coaxial cable, creating the first real network, and RCA placed the first post-war TV sets on the market-the famed 630TS. television's equivalent to the Model T Ford, and the nation's first quantityproduced and marketed receiver, selling for \$375. By midsummer, 1947, 12 broadcasting station were in operation and a larger number under construction. The same year brought the premier of Kraft Television Theater-the first regularly scheduled network drama series and the first show blessed with sufficient financial backing to ensure consistently high quality productions. The big show of 1947, however, was the first televised World Series, viewed by an estimated 3.9 million people, the majority of them in local bars, where commercial television got its test run by many consumers.

By the following year, the vote was in. Americans had taken to the idea of going to the theater and the ball park via the easy chair, and television antennas sprang up like mushrooms on the roofs of homes across the nation. The number of receivers snapped up by an eager public jumped from 136,000 in 1947 to 800,000 in 1948. Television was accepted by the service technician, and test equipment appeared. The number of stations tossing images from batwing to dipole grew with an expanding web of networks: East Coast television cities were linked to Chicago, St. Louis, Pittsburgh, Buffalo, Cleveland, and Toledo, with microwave relays adding Detroit and Milwaukee to the circuit.

Innovations tumbled out of the labs and into the stores: "convenience" accessories such as the viewer-controlled zoom lens and the one-way mirror that made a turned-off television a decorator piece; the first portables-37 pounds light; more rugged antennas. designed to better withstand the rigors of rain, snow, and wind: directors and reflectors for more selective reception and to battle the increasing problem of interference from different stations. Television's expansion had surpassed even the most optimistic forecasts, outstripping even the phenomenal growth of the auto, moving picture, and radio industries.

#### Color television

As a result, the problem of one station's signal interfering with another's soon grew to such proportions that, in September of 1948, the FCC declared a



LEE deFOREST holding his invention, the Audion—the first vacuum tube with a grid for amplification.



JENKINS PROJECTIOM RADIOVISOR, developed in 1931, used deficrest's new neon-crater tube and a 1-inch scanning disc with sixty ½-inch lenses to throw a flying-spot image on the rear of the ground-glass viewing screen.



FIRST ZENITH TELEVISION was manufactured in 1939.

freeze on the licensing of any new TV stations. There had to be time to study frequency allocations and to consider the problems posed by another major innovation that sat perched on the horizon: color. Like monochrome TV, color television has its roots in a number of early experiments and in the Nipkow disc-used in threes, in this case, one disc for each of the primary colors.

The first practical demonstrations of color came in 1928 when Baird used a system of two gas-discharge tubes as light source at the receiver, one of mercury vapor and helium for the green and blue colors and a neon tube for red, along with a set of discs, an early variety of the "color wheel." In 1930, Ray D. Kell of General Electric patented a color-television system employing a double, spiral scanning disc and only two colors; and in 1931 German engineer Anronheim devised a color system using a 12-color filter disc in conjunction with a scanning disc. Experimental work on color continued in both Great Britain and the U.S. in the late 30's, and similar sequential systems using rotating color filters in the cameras and receivers were demonstrated in both countries.

The drawbacks of the mechanical approach to color TV were that it required an increased rate of scanning to avoid color flicker and it was noncompatible with existing black-and-white television. An all-electronic method proposed by others was compatible with black and white, but it was a much more difficult system than the mechanical one. In 1938, Georg Valensi of France pioneered the path to compatible color television when he patented a method enabling output from a single transmitter to be received by television sets with equipment for color and by ordinary black-and-white sets as well. His proposals were never precisely adopted in practice.

In the U.S. battle lines were drawn between variations of the two systems: CBS developed a mechanical system of whirting color wheels, synchronized at the receiver and camera ends. A transparent disc divided into three segments for the primary colors revolved before the camera, scanning the color elements of a picture and sending them to the receiver disc. The successive primaries flashed to the eye at the rate of 144 per second, and persistence of vision blended them into one. With the system's excellent picture came a counterbalance of problems, including interlacing, flicker, and fringing. Even so, and even though it was incompatible with black-andwhite sets, the mechanical system offered the most promise in terms of early commercial advantage. The alternate, all-electronic system developed by



RCA's FAMED MODEL 530TS was television's equivalent to the model-T Ford automobile. The 630TS was the first post-war TV receiver and was also the first mass-produced and marketed TV receiver, selling for \$375.

RCA used three lenses and three electronic systems—in effect three cameras in one—to pick up the primary colors. A sampler in the receiver, synchronized with one in the transmitter, took short samples of the composite signal at the instants of red, green, and blue peaks, using three kinescopes whose phosphors glowed in the three primary colors.

But existing projection-tube displays, and a very complex direct-view display using three orthogonal picture tubes whose pictures were combined by dichroic mirrors, lacked the convincing evidence of practicality. In 1949, the FCC gave its approval to the mechanical color system, and RCA moved with full speed to develop the final basic element in the compatible system—a single tube capable of producing full color.

In 1950, the company startled the industry with a demonstration of the shadow-mask tricolor kinescope—the reward of the most intensive single research effort in electronic to that time. The color tube was essentially the same as the one now used throughout the world.

After winning FCC approval, CBS had begun limited color broadcasting, but the mechanical color system was to be short-lived. Hit by a serious shortage of parts during the Korean conflict, the color wheel quietly whirred its way out of existence, to the relief of manufacturers and engineers alike (though a variety of the system was later used by Apollo astronauts to transmit their remarkable pictures of the moon and earth). In 1953 came the FCC aproval of the refined RCA compatible color system; and the industry sat back to let RCA and its subsidiary NBC develop

and promote color TV. [Ironically, CBS held the patent on the shadow mask and RCA had to pay royalties for 17 years.—Editor]. RCA produced the first compatible sets in March 1954, and NBC began to try out its major programs in color.

#### TV growth

Television had continued to weave its way inextricably into the fabric of American society. Audiences were electrified in 1951 by the televised Senate committee hearings on organized crime. In 1952 they watched TV's first opera broadcast, the televised explosion of the first atomic bomb, and coverage of the presidential election campaign. September 1951 had brought completion of the link to the West Coast-a 3,000-mile network of 107 relay towers-and transcontinental television was now a fact. NBC's coverage of the 1952 conventions in Chicago introduced the portable RF-connected camera and the first "crash truck," a TV newsroom on wheels equipped with self-powered electronic and film cameras and its own darkroom. Cable television got its start in 1950 with the erecting of the first community antenna. in Lansford, PA.

With the imminent lifting of the FCC freeze on TV station construction, a handful of UHF stations demonstrated the technical possibilities—and limitations—of the UHF spectrum and the newly designed equipment to work in it. When the freeze ended in April 1952, with a document that supplemented the existing channels in the VHF band with 70 new channels in the UHF band, it began processing a backlog of 700 appli-

cations for new stations, granting 175 new licenses that year. Soon 377 stations were on the air, and by the middle of 1954 almost 90 percent of the country had television coverage.

The 50's also brought continued improvements: the Vidicon camera; in 1953, development of a curved shadowmask with phosphors deposited directly inside the face of the tube; in 1954 incorporation of internal pole pieces in the three electron guns of the color tube to permit each beam's independent adjustment and an increase in deflection angle; also in 1954 the development of photographic deposition of the three color phosphors. In 1958, we had the replacing of the metal envelope of the color tube by a glass one. made possible by the advent of a new frit-glass seal by Corning Glass: and in 1956 the use of videotape and the first quadruplex (4-head) video-tape recorder.

The 1960's brought the incorporation of solid-state components in color TV. new phosphors to provide brighter colors, more color programming, and an increase in popularity for color TV. NBC was broadcasting as much as 40 hours a week of color programs in 1963 (though CBS had still done little color programming and ABC virtually none). and color was becoming an important element in program costs and set sales. Experimental pay TV began on a UHF channel in Hartford, CT. At the 1964 political conventions in Atlantic City and San Francisco, new RF-connected portable cameras and control units used were much lighter than previous systems-the complete package weighing less than 50 pounds-and for the first time the camera's microwave equipment operated in the 13-GHz band, eliminating most of the noise and interference that had plagued previous microwave-link cameras.

In 1965 color television reached the elite billion-dollar category as an industry. Hand-held minicams appears at the 1969 political conventions; and the Trinitron gun was developed, reducing aberrations with its three in-line electron beams from once source and single large-diameter lens. In 1969 came the shadow-mask tube with a black-matrix faceplate, reducing back-scattered light by 50 percent.

Today countries in every corner of the globe have established privately, publicly, or government-owned television service, and acceptance of the TV screen as man's eye on the world around him is complete; the medium is destined to grow in countless and unexpected ways to accommodate the needs and satisfy the voracious curiosity of its inventers and viewers. Television has come of age, and as a maturing technology it will no doubt continue to astound and delight us.



L. STEVEN CHEAIRS

A FEW YEARS AGO DURING A PERIOD OF excessive automobile charging-system breakdowns, I was forced to design a voltage regulator as a solution to the problem of too-frequent failures of the factory-supplied unit. My car, as are many of yours, was equipped with a solid-state module. The unit failed right after the car's warranty period expired. A replacement was purchased, for about \$40.00, and installed. After a few

months it also failed; again it was replaced. Again it failed after a relatively short time period.

Now, to even a thickhead like myself, it became obvious that a new approach to this problem was in order. I planned to keep the car for several years so I designed a voltage regulator that I felt would eliminate the problem in the car's electrical system. The system I designed and built is still operating without any

problems. Questar later offered the unit as a kit, over one thousand units were sold, and only an occasional installation problem occurred.

keep your battery well-fed.

could be more reliable than the original equipment. Build it and

Let me elaborate for a second. When the manufacturer is building an alternator and comes to the point of terminating the alternator leads for the field (rotor) and armature (stator), he is faced with three alternatives. First, ground one lead to the case and connect the other

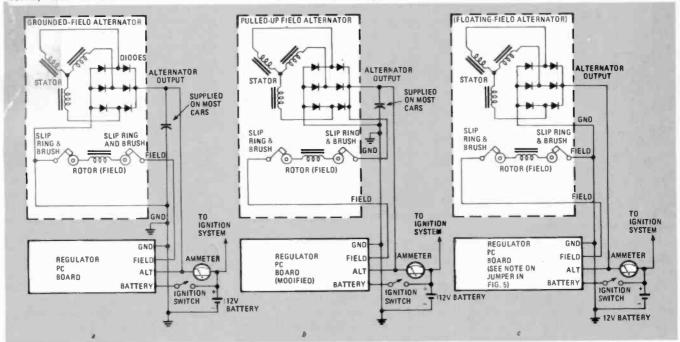


FIG. 1—THE ALTERNATOR IN AUTOMOTIVE ELECTRICAL SYSTEMS may be one of three types. The grounded-field system (a) is the most common and is the type this electronic voltage regulator is designed for. However, the regulator circuit and PC board wiring can be modified to work with the the pulled-up field (b) or the floating-field alternator at c. The floating-field alternator is wired as a grounded-field type at c. It may also be wired as a pulled-up field type.

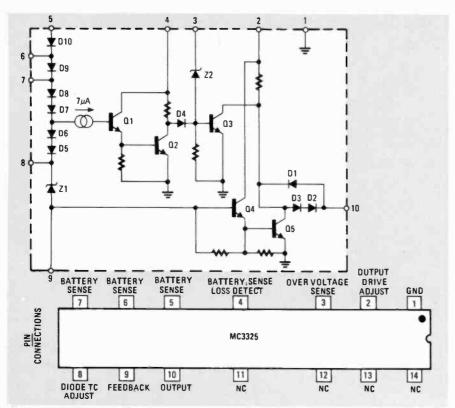


FIG. 2—CIRCUIT DIAGRAM and pin-out for the Motorola MC3352 voltage regulator IC.

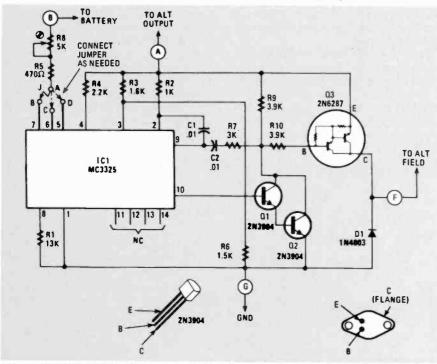


FIG. 3—SCHEMATIC DIAGRAM of the electronic voltage regulator as used with grounded-field and floating-field alternator systems.

to a terminal block, thus a grounded field system (Fig. 1-a). Second, (Fig. 1-b) connect one lead to the positive alternator output terminal and the other to a terminal block, a pulled-up field system. Third, he may simply bring both leads out (Fig. 1-c), hence floating field.

The floating-field configuration adds one terminal and for a manufacturer that could mean significant cost. The pulled-up field requires the routing of one wire to the alternator output terminal; a minor amount of extra wire is needed. The grounded-field unit is the easiest since the lead is simply attached to the case at any appropriate nearby point. Most charging systems use the grounded-field system.

I also chose a temperature coefficient that was optimized for my system, not necessarily the average. As the temperature varies in the engine compartment the temperature of the regulator will change. Thus, the bias levels shift. For

this design, a current flow of 0.5 mA to 1.0 mA is required on the battery-sense input leg. The input resistors set a voltage level and the current level. The integrated circuit I used has three battery-sense inputs: the choice of the proper input along with external resistors set the temperature coefficient. All inputs are provided on this new design.

My auto is driven in the desert for most of the year so in my earlier design I chose a battery-voltage level best suited to this environment. Now for the fellow who lives in a cold area, a high-voltage would help his starting. Also, for the person who lives in an area that sees a fairly large-temperature fluctuation, the ability to change the battery voltage easily could be desirable.

This project is not just a modification of a three-year-old design: it is a new design which is superior to its predecessor. The new features are as described as above: 1) grounded-field operation. 2) selectable-temperature coefficient, and 3) adjustable voltage-regulation level. The previous features are also still retained: 1) high reliability from a compact solid-state design, 2) overvoltage protection, 3) automatic shutdown if the battery-sense line should be broken, and 4) a superior replacement for electromechanical and modular voltage regulators.

#### **About the Circuit**

This circuit is actually quite simple and is a good one for beginners or those who do not wish to spend the time with more complex projects. It is designed around Motorola's MC3325 voltageregulator, IC shown in Fig. 2. How ever, the more advanced hobbyist with also find the completed circuit very useful. I also use the unit in a hor1e emergency-lighting system and as a battery back-up for my home computer. The main application is still your automobile's charging system. The circuit, as shown in Fig. 3 contains one IC, three transistors, two capacitors, a trimmel resistor, and a handfull of resistors.

The IC, a Motorola MC3325 automotive voltage regulator (Fig. 2), has three battery-sense inputs (pins 5, 6, and 7) that select a tap in the diode/Zener string. The temperature-coefficient of the battery-voltage sense terminal is determined by the number of diodes used in the diode string. An approximate temperature coefficient for a diode at 1.0 mA is -2.0 mV/°C. The temperature coefficient of Zener diode Z1 is about +3.0 mV/°C. If you count from ground and sum these values a total temperature coefficient can be obtained: we have -2.0 mV for Q4 and Q5, +3.0mV for Z1, -8 mV for D5 through D8, and an additional -2.0 mV each for diodes D9 and D10 when used. Thus the temperature coefficient will be between -9.0 mV/°C and -13 mV/°C.



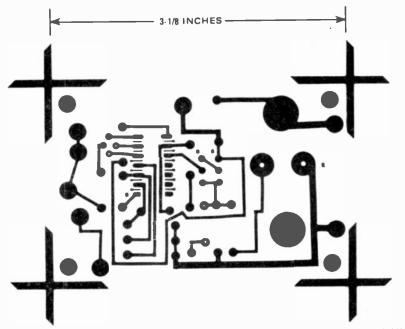


FIG. 4—FOIL PATTERN for the regulator printed circuit. The finished board measures 3-1/8 by 2-1/16 inches.

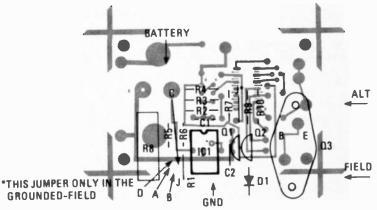


FIG. 5—PARTS PLACEMENT GUIDE for the voltage regulator. Note that the jumper between R7 and R9 is used only when the circuit is used with a grounded-field alternator. A jumper must be installed between point "A" and point "B", "C", or "D", depending on the desired temperature coefficient.

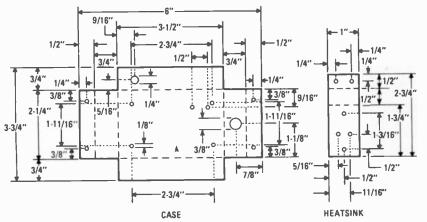


FIG. 6—THE CASE AND HEATSINK can be fabricated from easily worked tinplate or other sheetmetal. The heatsink transfers the heat generated by the power transistor to the surface of the metal case.

The complete schematic of the voltage regulator is shown in Fig. 3. Resistor R1, connected between pin 8 and ground, sets the current through the diode string between 0.5 mA and 1.0 mA. The value of R1 is directly proportional to the temperature coefficient. As the value of R1 decreases the effective temperature

coefficient will decrease. The total value of the trimmer R8 and resistor R5 will determine the regulation level. Resistor R5 establishes the minimum voltage, while the maximum value of trimmer R8 plus the value of resistor R5 determines the maximum regulation voltage. The regulation voltage can be

#### **PARTS LIST**

Resistors ¼ watt, 5% unless otherwise noted

R1—13,000 ohms

R2-1000 ohms

R3---1600 ohms

R4-2200 ohms

95—470 ohms 96—1500 ohms

77 2000 ohmo

R7—3000 ohms

R8—5000 ohms, 10-turn trimmer potentiometer

R9, R10\*—3900 ohms C1, C2—.01µF ceramic disc

D1-1N4003

Q1, Q2—2N3904 or equal NPN transistor Q3\*—2N6287 (Motorola or RCA) PNP

power Darlington switching transistor Q4—2N6059 or MJ1000 (Motorola) NPN power Darlington switching transistor (used only in Fig. 9 circuit)

IC1—MC3325 (Motorola) automotive voltage regulator

\*R9, R10 and Q3 are not used in pulled-up field circuit

The following parts are available from Questar Engineering Co., 5412 Burntwood Way, Las Vegas, NE 89108: Kit of all parts \$24.50, PC board \$6.75, 2N6287 PNP Darlington \$5.95 and MC3325 \$2.25. Please add \$1.75 for shipping and handling on all orders in the USA. Add \$3.00 to all foreign orders. All COD orders incur COD charges.

calculated from the following equation:  $V_{\text{reg}} = \left(1 + \frac{R5 + R8}{R1}\right) \left(8.4\right) +$ 


$$\left(n + \frac{R5 + R8}{5000}\right) (0.7)$$
, where n, the

number of diodes in the string, is between 4 and 6 ( $4 \le n \le 6$ ). Resistor R4 limits the current in case of an open battery-sense input lead. Resistor R3 is a current-limiting resistor connected between the alternator output and pin 3 of the IC. It is used along with resistor R6 to set the maximum overvoltage. The voltage at pin 3 will be about 7.5 volts, as set by an internal Zener diode. During maximum overvoltage, the current supplied to pin 3 must be between 2.0 mA and 6.0 mA; the value of R3 was chosen to insure the required current level.

Resistor R6, in conjunction with R3. sets the maximum overvoltage level. Not only does R3 set the current level for pin 3 but resistors R3 and R6 form a voltage divider used to detect an overvoltage condition. Resistor R2 determines the output-drive current of the output stage of the IC. The value chosen must provide enough current to drive the Darlington-pair (Q1-Q2) when the alternator output is at its maximum level. The Darlington-pair is formed from two NPN transistors: its function is twofold. First, it provides the required drive current to the final Darlington-type switch (Q3) and second it acts as a phase inverter. Feedback compensation is introduced via resistor R7 and

capacitor C2. Capacitor C1 provides feedback from the output stage pin 2 back to the input pin 9; the total feedback is the difference of the two feedbacks' voltages. Notice that the two feedbacks are out of phase—that is, one has been inverted—thus one subtracts from the other.

The difference is applied to the base of the diode string (pin 9) and to the input of the final amplifier. This corrects for any difference between the two signals. Resistor R9 is the load for the phase inverter. The saturation current of Q1 and Q2 is 6.3 mA; 3.3 mA flows through R9. Thus 3 mA must flow from the base of the switch Q3 through R10 and into the collectors of O1 and O2. Of course R10 is used to set this current level. The final Darlington-configured transistor switch, Q3, is used to supply current to the alternator's field. Diode D1 is a flyback diode used as an energy return in order to prevent damage to O3 when the inductive field load is switched on and off. In case you have not guessed; this is a switching regulator. (For more information on this type of



COMPLETED REGULATOR PC Board. Letters A, B, F and G show connecting points for alternator, field, battery and ground.

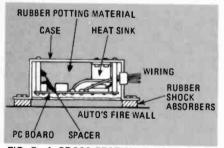


FIG. 7—A CROSS-SECTION drawing showing the shape of the case and how the PC board is suspended on four spacers.

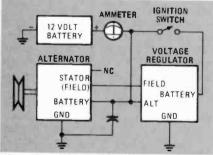


FIG. 8—TYPICAL AUTOMOTIVE BATTERY-CHARGING SYSTEM using a grounded-field alternator. Most of the wiring already exists in car's wiring. Check the connector to the old regulator; the four required interconnections probably are provided.

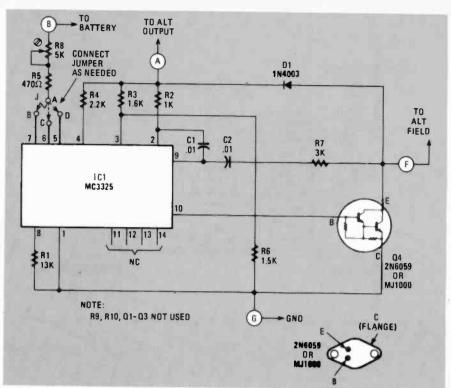


FIG. 9—VOLTAGE REGULATOR CIRCUIT for a pulled-up field alternator. The inverter formed by Q1 and Q2 has been eliminated along with R9 and R10. The driver power transistor has been replaced by a NPN type.

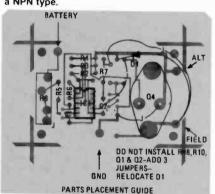


FIG. 10—COMPONENT LAYOUT used with a pulled-up field alternator. Note the three jumpers and the installation of D1.

circuit see my article "All About Switching Power Supplies" in the June and July 1979 issues of Radio-Electronics.)

#### Construction

Since the automotive environment is quite harsh—high temperature differentials, high mechanical vibrations, and corrosive chemicals—the packaging and construction are less flexible than with most other projects. It is recommended that a printed-circuit board be used. Figure 4 provides the foil pattern for a typical PC-board layout. You may use the pattern or lay out your own board. If you wish to obtain a pre-etched and drilled PC board, Questar Engineering Company is selling it. They will also supply individual major components, or a complete kit.

As to the components required: The IC and PNP transistor, to my knowledge, may be obtained by the hobbyist only from Questar; all other components are quite common. Lay all com-

ponents out on your work surface and compare them, item by item, to the parts list. If any component is missing or of a radically different value than specified, do not proceed until that situation has been corrected.

Using the parts-placement guide in Fig. 5, install the resistors, capacitors, and the trimmer. Inspect those components for proper location and solder them into place using a 40-watt iron with rosin-core solder only.

Now install a jumper for the temperature coefficient you have chosen. The choice is based on your auto environment at the point where you install the regulator. In most cases, that will be determined by trial and error—my auto installation worked best with the midposition jumper (between R5 and pin 6).

Next install the diode, transistors, and the IC. Orientation is important for those components! Because of the environment an integrated circuit socket is not recommended. Set the pot to midposition-about 14 volts. Temporarily wire the circuit to your car. First, verify it is operating normally: second, convince yourself that you have chosen the correct temperature coefficient. If you haven't, you can change the jumper position appropriately. Vary the pot setting and observe that the regulation level will change. Remember, if you decrease the voltage setting it will take awhile for your battery to discharge to the new level. After you have completed that step remove the circuit and install a set of permanent wires about six or eight inches long.

# Synthesized

# $^{\prime}$

# $\Pi \Pi \Pi$





# **Function Generator**

**GARY McCLELLAN** 

THE FUNCTION GENERATOR IS A RELAtively recent piece of equipment (since the early 1960's) and has found its way to the average hobbyist's workbench. These devices are really handy for checking out audio gear, servicing other equipment, and just plain experimenting. But unfortunately, progress seems to have ignored the function generator. The generators you see today are great, but all still have crudely calibrated tuning dials that are hard to read, and most generators have some frequency drift. That may be acceptable for most purposes, but try to work with the new active filters, tone decoders, and phase-locked loops. It's tough to do if you don't have good control over the function generator's frequency, which can drift out of the passband of these devices.

Enter our SFG-or Synthesized Function Generator project. This device is a radical departure from conventional function generators in many important ways. As you can see from the photos, gone is the squinty analog tuning dial that you always had to fiddle with. And gone, too, is the drift of conventional function generators that can cause so much aggravation when working with sharp filters. And there are other innovations, too, like the absence of a range switch—that feature is done automatically by the panel switches. And there is also a switchable digital output of different frequencies on the rear

A function generator is one of the most useful pieces of equipment you can own. This synthesized unit offers professional performance at a reasonable price.

#### **R-E TESTS IT**

LEN FELDMAN
CONTRIBUTING HI-FI EDITOR

THE SYNTHESIZED FUNCTION GENERATOR was tested in our laboratory. As expected, signal frequencies were totally accurate, thanks to the quartz crystal frequency synthesis method used in the circuitry of the device. Maximum peak-to-peak signal amplitude observed was 15 volts for the sinewave output—somewhat lower for the triangular and squarewave outputs.

As is true of most other function generators, distortion of the sinewave output was quite high. Our measured results are as follows:

		Harmonic
Freque	ncy	Distortion
100 F	1z	2.5%
2 k	Hz	2.0%
10 k	Hz	3.0%
100 k	Hz	1.3%
		(Bandwidth limi
		of analyzer)

Accordingly, we would not recommend the use of the sinewave output for distortion evaluations of audio equipment, but rather as a highly accurate source of desired audio (and super-audible) frequencies. The

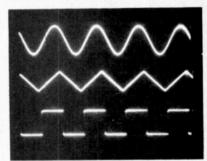


FIG. 1

sinewave source may be used for measuring frequency response of audio equipment, however, since levels remain constant over the entire bandwidth of the instrument. The TTL compatible signal outputs on the rear of the unit were also checked and were found to be in accordance with the author's claims and suitable for driving external logic circuitry.

Waveform outputs from the SFG were photographed in a composite photo, as shown in Fig. 1. The frequency selected for this scope photo was approximately 2 kHz.

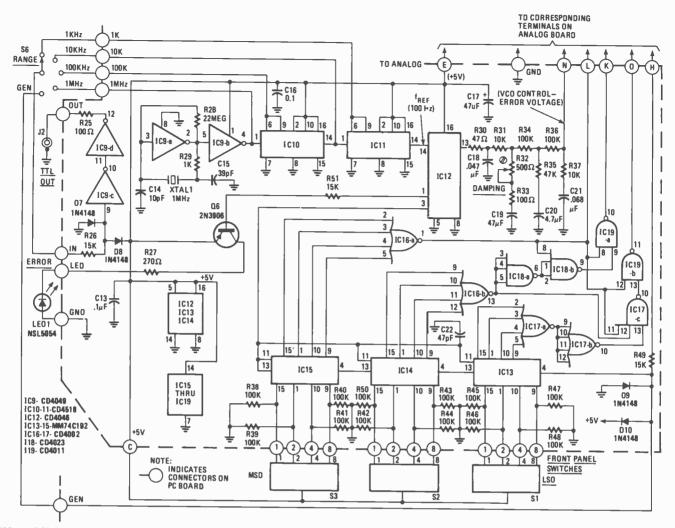


FIG. 1—SCHEMATIC DIAGRAM of the digital circuitry used in the SFG. The many output frequencies are all derived from the 1-MHz crytal and a series of programmable frequency dividers.

panel for use in running digital circuitry independent of the frequency the unit is set to. And if that isn't enough, this generator is crystal controlled.

You'll like the performance features of the SFG, too. All you have to do is set the desired frequency with the front-panel thumbwheel switches, select the type of waveform, and adjust the output level. There's a frequency vernier control that allows you to "fine tune" your frequency with minimal (if any) drift, too. (The photos show four thumbwheel switches. Only three are used in the SFG because output waveforms suffer when programmable output is pushed to 1 MHz.) The maximum output frequency is 100 kHz. There's an error indicator that alerts you if for some reason your frequency is off.

Not to be forgotten are two other important requirements of a function generator—namely the output waveforms and output impedance. This project offers high-quality sine, square, and triangular waveforms, plus TTL level signals from 1 kHz to 1 MHz in decade steps. The output is 50 ohms as found in the highest quality function generators. It can swing up to a 10-volt peak-to-peak signal into a 50-ohm load. If you are looking for an advanced, high-quality func-

tion generator, you are bound to like this project!

The performance of the SFG rates well with other function generators. In addition to its superior frequency stability, it produces a low distortion (adjustable to 0.5% THD) sinewave. It also generates triangular and squarewave signals on a par with the better generators. As mentioned earlier, this project features a low-impedance output (50 ohms) that is ideal for driving low-impedance loads. In fact, you can drive a speaker if desired! And with a maximum output of 10 volts peak-to-peak into 50 ohms, there should still be plenty of signal delivered to that 4-ohm speaker.

Although this is an advanced project, the cost and construction features have been optimized to make it as easy as possible to own this instrument. The cost is lower than most less-sophisticated function generators, and far lower than the least expensive commercial equivalent. In fact, the nearest commercial unit costs about \$800, and this project was built for 15% of that. Wouldn't you like to have the SFG for about \$60?

#### Inside the SFG

This project is built on two PC boards

to make assembly and testing easier. Let's begin with the digital board, whose schematic is shown in Fig. 1. The signal starts with crystal XTAL1, which generates a 1-MHz reference with the aid of inverter IC9-a and IC9-b. Since the frequency of this signal is too high for the rest of the SFG, it is divided down to 100 Hz by IC10 and IC11. Each of those IC's contains a dual CMOS decade counter. In addition, the outputs of each decade are tapped off, buffered by IC9-c and IC9-d, and appear on a rear-panel switch and TTL-OUTPUT jack J2. Those signals are handy for other digital testing. Meanwhile, the 100-Hz output of IC11 drives the reference input of IC12, a CMOS phase detector. That device compares the phase of two signals and gives an output if they are different. In this case, the original signal is the 100-Hz reference from IC11, and the unknown signal derives from IC15.

When the SFG has reached the frequency it is set to, the synthesizer is said to be in "lock", and both input frequencies will be 100 Hz. Let's look closer at IC13 to IC15. Those devices are the programmable dividers that accept inputs from the front panel switches (S1-S3) and divide the signal from the VCO by the same number. Thus, if the switches are set for 100, and the VCO generates a

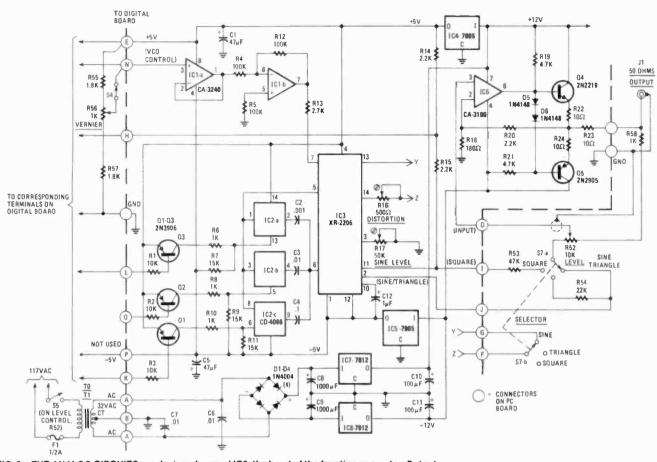


FIG. 2—THE ANALOG CIRCUITS are designed around IC3, the heart of the function generator. Output frequency is determined by a DC voltage from the digital section. Range switching is automatic.

#### **PARTS LIST**

#### noted R1-R3-10,000 ohms R4, R5, R12, R34, R36, R38-R48, R50-100,000 ohms R6, R8, R10, R29, R58-1000 ohms R7, R9, R11-15,000 ohms R13-2700 ohms R14, R15, R20-2200 ohms R16-500 ohm trimpot R17-50,000 ohms, trimmer (Jim-pak 840-50K or equal) R18-180 ohms R19, R21-4700 ohms R22-R24-10 ohms, 1/2 watt R25. R33-100 ohms

Resistors 1/4 watt, 5% unless otherwise

R27-270 ohms R28 -22 megohms R30-47 ohms

R26, R49, R51-15,000 ohms

R31, R37-10,000 ohms

R32-500 ohm trimpot

R35, R53-47,000 ohms

R52-10,000 ohms, linear-taper pot with SPST switch

R54-22,000 ohms

R55. R57 - 1800 ohms

R56-1000 ohms, Ilnear-taper pot with

SPST switch

Capacitors

C1, C5, C17-47 µF, 6 volts, electrolytic, PC mount

C2-0.001 µF, 100 volts, Mylar

C3, C6, C7-0.01 µF, 100 volts, Mylar

C4-0.1 µF, 50 volts, Mylar

C8, C9-1000 µF, 25 volts, electrolytic, PC mount

C10, C11-100 µF, 16 volts, electrolytic, PC mount

C12-1 µF, 16 volts, tantalum C13, C16-0.1 µF, 25 volts, ceramic disc

- 10 pF mica C14-

C15-39 pF mica

C18-0.047 µF, 100 volts, Mylar\*

C19-47 µF, 6 volts, tantalum\*

C20-4.7 µF, 6 volts, tantalum\*

C21-0.068 µF, 100 volts, Mylar\*

C22-47 pF ceramic disc

\*Do not substitute.

#### Semiconductors

D1-D4-1N4004

D5-D10-1N4148

IC1-CA3240AE dual BiMOS op-amp

IC2-CD4066 quad analog switch

IC3-XR 2206 function generator (EXAR)

IC4-7805 or LM340T-5 +5-volt regulator IC5-7905 or LM320T-5 -5-volt regulator

IC6-CA3100EM wideband op-amp

IC7-7812 or LM340T-12 + 12-volt regula-

tor IC8-7912 or LM320-12 - 12-volt regula-

tor

IC9-CD4049 CMOS hex inverter

IC10, IC11-CD4518 CMOS dual BCD upcounter

IC12-CD4046 CMOS Micropower phaselocked loop

IC13-IC15-MM74C192 CMOS BCD up/ down counter

IC16. IC17-CD4002 dual 4-input NOR gates

IC18-CD4023 CMOS triple 3-input NAND gates

IC19-CD4011 CMOS quad 2-input NAND gates

Q1-Q3, Q6-2N3906

Q4-2N2219

Q5-2N2905

LED1-NSL5054 LED and holder

#### Miscellaneous

XTAL1-crystal, 1 MHz, 32 pF parallel mode, HC-6/U case

S1-S3-BCD thumbwheel switch (C&K Type 332110000, Cherry Switch Type T35-02A3 (Herbach & Rademan) or Unimax Type SF-21X3 or equal approximately \$10.00 completely assembled.

S4, S5-SPST, on R52 and R56

S6-rotary switch, 1 pole, 5 positions

S7-rotary switch, 2 poles, 3 positions 11-power transformer, 32 volts, CT, 1 amp

J1, J2-BNC connectors

F1-fuse, 0.5A with holder

IC sockets: two 8-pin, eight 16-pin, five 14pin

Heatsinks: two TO-220, two TO-5

PC boards and plans are available. If desired, the plans can be ordered separately or combined with a set of boards. Here's how to order: SFG-1 complete set, \$12.00 postpaid in U.S.A.

SFG-2 plans only, \$5.00 postpaid in

California residents add sales tax. Foreign residents add \$3.00 for shipping and handling. No COD's or foreign currency, please. Order from Technico Services, PO Box 20HC, Orangehurst, Fullerton, CA 92633

10-kHz signal, the output will, of course, be 100 Hz.

The output of IC15 drives the phase detector input, completing the programmable divider chain. Notice the 4-input NOR gates tied to IC13 to IC15? They serve as a priority decoder, and act as an automatic range switch, controlling the output frequency of the instrument. The outputs of NOR gates, IC16-a, IC16-b and IC17-a go low any time a non-zero number is selected by its corresponding switch. These signals then drive inverter IC17-b and gates IC18 and IC19, generating a logic output at terminals L, K and O, corresponding to the most significant digit selected. These outputs are used to select a range capacity on the analog board, which will be described shortly. Finally, back to IC12. The output of the phase detector drives a rather extensive R-C network. That network is a "loop filter" that smooths the pulses coming out of IC12 to a DC voltage in order to drive the VCO.

The reason for the complexity of the loop filter is that it not only filters, but controls the performance of the SFG. It determines how long it takes to lock on a new signal, and how stable the output signal will be. In short, it's important. A pot adjustment is provided for "damping" or for minimizing the jitter in the output as the loop tries to lock. If you are concerned about the difficulty of making this adjustment, don't worry—it takes only a moment to make with a triggered-sweep oscilloscope. That takes care of the SFG digital board.

The second half of the SFG is the analog board. Refer to the schematic in Fig. 2. Although there are fewer IC's on this board, the larger number of discrete components make it seem "busier" than the digital board. Actually, the circuitry is easy and straightforward enough to understand quickly. The DC control signal from the loop filter goes to the input (pin 3) of IC1-a, a CMOS op-amp. That device provides the high-input impedance required to minimize loading on the loop filter. You should know that any loading on the loop filter causes damping problems-jitter-making a CMOS device ideal for this application.

The second half of IC1 serves as an inverter with a gain of one. That converts the +1.5-3-volt input from the loop filter to a minus value of the same magnitude. This is necessary to operate the function generator IC3 properly. Also, another input is provided on pin 3 of IC1-a. It is used for a frequency vernier control, or for an external FM input.

Now on to IC3. This device is a standard function generator. It generates an especially high quality sine-square-triangle wave output. The sine and triangle outputs appear on pin 2, with the type of waveform selected by closing the switch between pot R16 and pin 13. This switch is part of S7, the SINE-TRIANGLE-SQUARE

SELECTOR. In the sine mode (switch closed), trimmer pot R16 adjusts the shape of the waveform for minimum distortion, while trimmer R17 sets the maximum output level. Both adjustments are easy to make with an oscilloscope.

Moving on, the squarewave output appears on pin 11. Note the pull-up resistors, R14 and R15. The voltage tapped off these resistors drives IC12 on the digital board. In order to set the output frequency, three different timing capacitors (C2, C3, C4) are used, allowing IC3 to cover 10 kHz to 100 kHz, 1 kHz to 10 kHz, and 100 Hz to 1 kHz, respectively. An analog switch (IC2) selects the appropriate capacitor. Since the switch is powered by ±5-volt supplies, some logic conversion is necessary. Transistors Q1 through Q3 provide that function, and interface the outputs from the priority decoder gates to the analog switch. Next, there's a power-amplifier circuit on board to boost the signal of the function generator IC to useful levels. That's the job of IC6, a 15-MHz op-amp, and transistors Q4 and Q5. Finally, the balance of the board consists of the power supply. Standard three-terminal regulators provide a stable source of  $\pm 12$  volts and  $\pm 5$  volts for the circuitry. That takes care of the analog board.

#### SUGGESTED PARTS SUPPLIERS

IC's:

Tri-Tek, Inc. 7808 N. 27th Ave. Phoenix, AZ 85021 (602) 995-9352

Jameco Electronics 1021 Howard Ave. San Carlos, CA 94070 (415) 592-8097

#### Misc. Parts:

Digi-Key Corp. PO Box 677 Hiway 32 South Thief River Falls, MN 56701 1-800-346-5144

T1:


B&F Enterprises 119 Foster St. Peabody, MA 01911 Signal Transformer 500 Bayview Ave. Inwood, NY 11696 (516) 239-7200

#### Thumbwheel switches:


C & K 15 Riverdale Ave. Newton, MA 02158 (617) 964-6400

Jameco Electronics 1021 Howard Ave. San Carlos, CA 94070 (415) 592-8097

Herbach & Rademan 401 E. Erie Ave. Philadelphia, PA 19134



INTERIOR VIEW of the Synthesized Function Generator shows board and parts placement and point-to-point wiring.



REAR APRON of the SFG contains the jack for providing TTL-level signal output and rotary range switch.

The cabinet houses a few minor bits of circuitry besides the power transformer, controls, and connectors. You'll be able to see those next month when you wire up the two boards. All that the circuitry consists of is a vernier pot and switch which supply a bias voltage to the op-amp on the analog board. The pot allows adjustment of the SFG to frequencies not selectable by the switches—a handy feature. Also, there are several resistors on the SINE-TRIANGLE-SQUARE switch. Their purpose is to make the output levels of the different waveforms equal in peak-to-peak values, reducing the need to adjust the level control.

#### Construction

As you should know, this project consists of two PC boards and the case. So building the SFG will consist of stuffing each of the boards first, then connecting them together in the case. The work is easy if you know what you are doing and take your time to do the job.

This month we'll present the necessary information to get you started on the SFG, by assisting in the ordering of the parts and preparation of the circuit-boards. Then next month we'll describe the actual construction.

The first thing you can do on this project is to make or buy the PC boards. For your convenience, foil patterns have been provided in Figs. 3 and 4 so you can duplicate the boards. Or if desired, you can order the board set that is being made available to Radio-Electronics readers. Simply refer to the parts list for the name and address of the supplier. As a bonus,



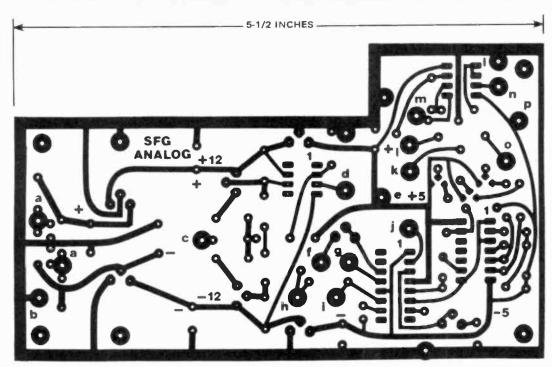


FIG. 3-FOIL PATTERN for the analog circuit board.




FIG. 4—FOIL PATTERN for the digital circuit board. Etched and drilled boards are available at a nominal cost. See parts list.

you'll receive a copy of instruction plans, plus operating and troubleshooting information. At any rate, the choice is yours!

The next step is to obtain the parts. That should be a fairly easy job in that no special "synthesizer products" were used in the design. All IC's are standard CMOS, with the exception of the bipolar function-generator IC. Some good parts sources are listed at the end of this article. Or, if you prefer, choose other suppliers from the classified section of this magazine, or raid your junkbox.

Now let's look at some of the parts themselves, as a few might be confusing at the store. The function generator, IC3, is from EXAR and is often seen blisterpacked in stores carrying the Jim-pak or CALECTRO product lines. So you might try your local dealer for it. Power transformer, T1, may throw you at first, but it is actually one of those units used in "drugstore" stereo receivers, so you may be able to scrounge one at home. If not, try Signal Transformer, 500 Bayview Ave., Inwood, NY 11696, for a usable unit. The secondary voltage should run from 30 to 36 volts center-tapped with no load, and be capable of at least a half amp. The frequency-setting switches, S1-S3, are readily available in surplus; try a computer store. Be sure that you get one with BCD coded (e.g. C, 1, 2, 4 and 8 connections) outputs. There are plenty of those switches available from many sources if you just take time to look. As far as the rest of the parts are concerned, there should be no problems obtaining them. Just be sure to get quality devices and you'll be all set.

Next month the construction of the SFG continues with the board stuffing and installation data. The project will be rounded out with the adjustment procedure, and a "how to use it" guide. R-E



#### MICROPROCESSORS MICROPROCESSORS MICROPROCESSORS MICROPROCES

# Connect An A/D

It's not enough simply to digitize analog information—it still has to be presented to the microprocessor to be useful. Here's how to interface the A/D converter and the CPU.

ANALOG-TO-DIGITAL (A/D) CONVERTERS ARE USED TO CONVERT analog electrical currents or voltage levels to representative digital words for use in a computer, digital instrument, or circuit containing a microprocessor. In certain control systems, for example, we might want to measure some physical parameter such as pressure, temperature, position, etc., using a transducer that produces an analog output. But the electronic instrument that processes the data produced by the transducer might be digital. The A/D converter fills the gap between the two systems.

Now that microprocessor IC's and microcomputer subassemblies are often used in control systems and other related applications, the use of A/D converters has become even more popular. Whether we are using a microprocessor as merely a small part of a larger instrument, or as a stand-alone computer that processes the data, an A/D converter is needed to supply the binary representations of the analog levels.

But no A/D converter is useful until it is interfaced to the microprocessor. That job may be as simple as plugging in an I/O (Input/Output) cable to a pre-existing input port on the back panel of a microcomputer. In other cases, such as when we design our own microprocessor-based projects, we will have to interface directly with the microprocessor IC and that requires a knowledge of the bus structure and microprocessor control signals.

#### How they work

Figure I shows the general block diagram for any A/D converter. There will be an input terminal for the analog signal, and a set of digital (binary) outputs. Many low-cost A/D's today are 8-bit devices and, therefore, have eight output lines, so are directly compatible with most of the common microprocessor IC's and ready-built microcomputers.

Other A/D converters, however, will have 10-, 12- or even 16-bit word lengths. Even those A/D's can be accommodated by the 8-bit machine, if the proper techniques are used.

Almost all A/D converters have two control lines, and those are used by the external circuitry or the computer. The control lines are called the *start* input and the *end-of-conversion* output, although they are sometimes given other designations. The A/D converter will remain dormant, doing nothing, until a pulse is applied to the start line. That pulse, which

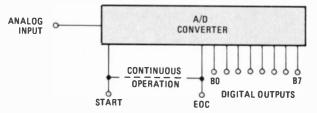


FIG. 1—TYPICAL A/D CONVERTER provides 8-bit digital representation of analog input signal. Start and EOC lines control the converter's operation.

may sometimes be negative-going, initiates the conversion sequence. The end-of-conversion output produces a pulse that tells the external circuitry that the conversion process is finished, and that the data on the output lines is valid. In many A/D designs, the data on the output lines keeps changing and should be ignored until the EOC pulse is issued.

For synchronous operation, the start and EOC lines are separated. The external circuit will issue a start pulse and will then wait for an EOC pulse. That is the mode you would use when making only an occasional conversion. The idea is to have the microprocessor loop, or do something else, while the conversion process is taking place and then input the data when the EOC pulse is issued.

Asynchronous operation provides a continuus conversion by tying the EOC and start lines together. The EOC pulse from the last conversion cycle automatically becomes the start pulse of the present cycle. In most cases, when asynchronous operation is used, an external data latch is used to hold the last valid data between EOC pulses.

Also found on continuous-conversion asynchronous, A/D's is a *status* line. That line will tell the microprocessor that the data is valid, so that input operations only occur on valid data. In a typical case, the *status* line will go low for valid data, but snaps high (indicating invalid data) during the EOC pulse.

#### Interfacing to a microprocessor

As in many microprocessor-interfacing jobs, there are two approaches that we can take: I/O-based and memory-mapped.

In the I/O-based systems we use the input and output instructions of the microprocessor, and that requires some form of I/O port. If we are using a ready-built microcomputer that has an unused I/O port, then the job may be as simple as connecting a cable to the port.

We may also have to interface with the bus lines inside of the computer, or directly to the microprocessor IC. In any event, we will have to provide some means to recognize the

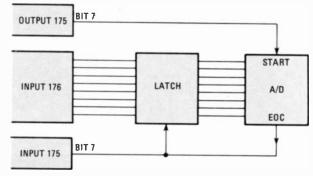


FIG. 2—I/O BASED INTERFACE requires three I/O ports. One port handles the data while the other two control the A/D converter.

#### RS MICROPROCESSORS MICROPROCESSORS MICROPROCESSORS MICROPRO

# Converter

JOSEPH J. CARR

microprocessor control signals, and decode the port address.

In memory-mapped systems, on the other hand, we will treat the output of the A/D converter as another location in memory. It is the usual practice to assign the A/D to a location in the upper 32K of the 64K memory range. That convention is probably the result of few microcomputers having a full 64K of memory. Some people feel that memory-mapped design is superior to I/O-based schemes.

In Fig. 2 we see a I/O-based scheme that works, even though it is costly in I/O ports. We require one entire eightbit port for the A/D output data, and one bit each of the input and output sides of another port. In the example shown, we have assigned bit-7 (MSB) of port 175<sub>10</sub> (AF<sub>16</sub>) as the control signal. If bit-7 of the output side goes high, then the A/D converter sees a start command and the conversion cycle is initiated.

The EOC signal is applied to bit-7 of the input side of the same port,  $175_{10}$ . We have designated port  $176_{10}$  (B0<sub>16</sub>) as the data-input port. The eight output lines from the A/D converter are connected to this port.

The operation will go something like this: we output a high on bit-7 of port 175. That begins the conversion sequence. We will then begin to look at bit-7 of input port 175<sub>10</sub> to see if it goes high. The program will continue looping until bit-7 goes high. At that time, the program will input data from port 176<sub>10</sub>.

A sample program is listed in Table 1. The program is written in Z-80 code, but is easily adapted for 8080, 6502, and 6800 microprocessors.

In locations 0601 and 0602 we are loading the accumulator with a value (in this case 80) that will force bit-7 high. This value is output (locations 0603 and 0604 of the program) to port 175 to become the start pulse required to initiate a conversion sequence in the A/D. But we cannot immediately expect the input data to be valid; it takes from microseconds to milliseconds for the A/D to make the conversion. Because of that, we must next loop for awhile, testing for the EOC pulse (locations 0605 to 0611). When the EOC pulse is received.

TABLE 1

Loc	ation	Comments	Contents	More Comments
06	01	LD Add	3E	Load accumulator
06	02		80	with 10000000
			06	
06	03	OUT	D3	
06	04		AF	
06	05	IN	DB	
06	06		AF	
06	07	AND	E6	Test to find
06	08		80	EOC pulse
06	09	JP Z	CA	
06	10	指於不可以則則	05	
06	11		06	
06	12	IN	DB	Input A/D data from
06	13		во	port 176

then we may input data from port 176<sub>10</sub>. In some cases, a RET statement will also be used at the end of this program, allowing the program to be used as a subroutine in a larger program.

A program that is slightly less wasteful of I/O ports would use the same I/O port for all functions. An example of the connection scheme needed for that is shown in Fig. 3. In this case, we are *multiplexing* the port.

We could use this scheme when the A/D is a continuous conversion type, and allow bit-7 to look for the status-line condition. The program could loop, as in the previous case, until it sees the status line go high. The data from the A/D converter would be applied to a latch circuit that has tri-state outputs, so as to not load the input port when two lines are connected to it. Following the EOC pulse, the data would be applied to the port, and the program should be in a condition to accept it.

If you are building from "scratch" using a microprocessor IC, or are willing to interface directly to the bus of a hobby

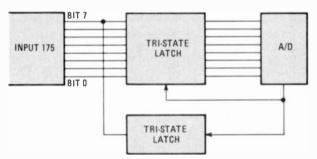


FIG. 3—ASYNCHRONO:JS OPERATION of A/D converter can reduce the number of required I/O ports to one in an I/O-based interface.

computer, then it is necessary to build your own input ports. That would require an address-decoder circuit, so that the circuit would know when the program called for the A/D converter.

#### Address decoding

Two examples of I/O port address decoders are shown in Figs. 4 and 5. Both of those circuits may be used for either I/O or memory-address decoding.

The simplest circuit, shown in Fig. 4, uses a 7430 8-input TTL NAND gate and an inverter. The 7430 output will remain high unless all eight input lines are high. Any one line being low will keep the 7430 output high. We must, then, conspire to make those inputs high only when the appropriate address is present. Since the only address in which this condition is true is FF<sub>16</sub> (11111111 in binary), we will require one or more inverters on the input lines. In the example given in Fig. 2, we wanted the data on input port 175<sub>10</sub>, which is AF in hexadecimal and 10101111 in binary. Note that, in the binary representation, two bits (B4 and B6) will be low when the correct address is applied, and all others will be high. Those bits are applied to the 7430 inputs through inverters, while

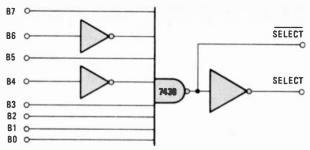


FIG. 4—SIMPLE ADDRESS DECODER can be used to decode the address of the I/O port.

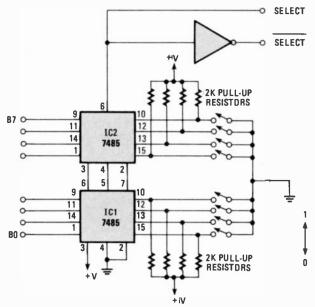


FIG. 5—ADDRESS DECODER using two 4-bit magnitude comparator iC's and a DIP switch permits easily changing the address of the I/O port.

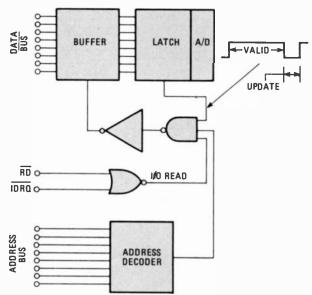


FIG. 6—DIRECT CONNECTION of A/D converter to microprocessor.

the others are connected directly. When the input word from the address bus is 10101111 (the address of port 175 in binary), then the 7430 inputs will see 11111111, so the 7430 output drops low.

The output of the 7430 is labeled select. When we pass the 7430 output signal through an inverter, it is complemented to form a positive-going select signal. That signal will be used to tell us that the address is selected correctly.

The alternate approach is to use a pair of 7485 TTL four-bit magnitude comparator IC's (Fig. 5). Those TTL IC's will compare two four-bit words, and issue output signals that

indicate whether they are equal, or whether one is greater than the other. They also have inputs so that two may be cascaded for eight (or higher) bit operation.

The address of the A/D is determined by eight selector switches, which in actual practice may be a DIP switch on the PC board. This address is compared with the word present on the lower byte of the 16-bit address but (B0 - B7), reflecting my use of the Z-80 microprocessor. When the lower eight bits of the address bus contains the address of the selected port, then the output (pin 6 of IC2) goes high to form the select signal.

A sample circuit for connecting the A/D is shown in Fig. 6. The A/D selected will have latched outputs, and a status line that remains high as long as the data on the output latch of the A/D is valid. During the brief period when it is updating, the status line will drop low, prohibiting transfer of the latch contents onto the data bus via the buffer.

But before the transfer to the data <u>bus</u> can take place, three conditions must be satisfied: the <u>IORQ</u> must be low, the <u>RD</u> line must be low (both of those lines on the Z-80 are used to indicate an I/O Request (IORQ) and a Read (RD) operation), and the address select line must be high, indicating that the input operation called for by the <u>IROQ</u> and <u>RD</u> signals will take place on the A/D converter. When those criteria are met, then the data is transfered through the buffer onto the data bus.

What we have done above is to create a microprocessor input port that is local to the A/D converter, and indeed may be on the same printed circuit board as the A/D.

In some microcomputers, the I/O cards have data to and data from CPU lines, and both input and output strobe lines. In that case, less decoding is needed. All that we need is the address decoder and the proper strobe pulse.

Memory-mapping means that the A/D converter is seen by the CPU as a memory location. Since most microcomputers do not actually have any more than 32K - 40K of the allowed 64K of RAM/ROM, we generally see the A/D converter assigned an address in the upper 32K region.

An address decoder is needed to determine when the CPU is calling for a memory-read operation. We must also use the memory-request (MREQ line on the Z-80) and RD signals from the CPU to let the A/D know that a memory-request-read has been selected.


Many microcomputers have a serial-input port (and S-100 owners can buy any of several serial I/O boards), but most A/D converters have parallel output-data lines. Unless you happen to use one of the successive approximation A/D converters, which provide a serial-data output line, then you must build a serial port for the A/D converter. The easiest way to do that job is to use one of the UART chips on the market. The transmitter side of the UART receives parallel 8-bit data from the A/D, formats it according to programmed commands, and then sends it out in serial form.

The receiver side of the UART does exactly the opposite! It will receiver serial data sent by the transmitter, or sent over a serial-data communications line, and then reassemble it in parallel form. We can use the transmitter section of the UART to convert the A/D parallel output to a serial output (see *Digital Interfacing with an Analog World*, by Joseph J. Carr, TAB Books, Blue Ridge Summit, PA 17214). We can also mount the UART IC on the same board with the A/D converter.

We may also lump the topic "interfacing digital panel meters" (DPM) under the heading of A/D interfacing. The DPM is, after all, a special form of A/D converter.

Before ordering a DPM for this type of application, be sure to inquire of the manufacturer just what output coding and format are used. Some serial outputs are not sequential, and that can foul up your decoding scheme. Also find out what control signals are available. You need at least an EOC terminal, and a *start* and/or *latch output data* terminals would be handy.

# the DRUM...



Part 2—Full construction details as well as a detailed description of the operating controls are given in the conclusion of this project.

#### **STEVE WOOD**

LAST MONTH WE DISCUSSED THE DRUM and its theory of operation. Now, we'll go into construction. Remember that the four-channel instrument described and shown in the photos is composed of four identical drum-synthesizer modules. Although the four modules are basically identical, the summing circuit and summing amplifier are installed only on the board for channel four. The power-supply foil pattern and parts-placement diagram are in Figs. 3 and 4, respectively.

The PC board for the synthesizer modules is laid out with ease of assembly in mind. Its foil pattern is shown in Fig. 5 and parts-placement details are shown in Fig. 6 and the photo in Fig. 7. Note that everything except the six input and output jacks is mounted on the circuit board. Be sure to give the foil side of the board a cleaning before starting assembly.

Install all the passive components first, starting with the resistors, then capacitors and jumpers. Next, mount the control pots, slide switch, and the two LED's—installing them on the foil side of the board. Figure 8-a shows details of the mounting of those parts on the foil side of the board. The control pots are mounted by soldering their lugs to the pads on the PC board. The body of the pot goes into a hole that is an exact fit. The bottom of the pot is flush with the component side of the board. Pots R32 and R45 are exceptions since they have switches on them.

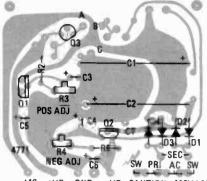
See Fig. 8-b. Fig. 9 shows the front panel of one of the modules.

When installing slide switch S3 (Fig. 8-c), you must insulate its case from the copper foil on the PC board. Thin foam

tape is ideal for the job but ordinary black electrician's tape will do. It should be placed just under the switch case, along the sides of the holes that the switch lugs will pass through.



Fig. 3—FOIL PATTERN for the power supply. The power transformer is mounted on the bottom of the case, in the left-rear corner next to the supply circuit board.



+18 +VR GNO -VR CAUTION 110VAC!
FIG. 4—POWER-SUPPLY PARTS-PLACEMENT
GUIDE. The supply circuit has been simplified
so some pads and circuit leads are not used.

The LED's are inserted in holes in the front panel. The panel is 1/1-inch aluminum, so alignment can get a bit tricky. It helps to crimp the leads on each LED so that when you install the panel you can work the LED's up through the holes as the panel is being set down over the bush-

ings of the pots.

Number 22 hookup wire and some good small-diameter coaxial cable is used in making the connections between the PC board and the jacks. Figure 10-a shows how the jacks are wired. Use bare wire to connect the ground lugs (lug 2) on each jack. Start with J1, forming a small hook and anchoring the wire in lug 2. Roughly measure the distance to lug 2 on J3 and cut a piece of plastic insulated sleeving (spaghetti) to that length. Slip the tubing over the wire and pass it through lug 2 on J3. Continue around through J6, J4, J2, and J5, insulating the common ground lead between all ground lugs. Solder the connections at J5 and J6 only.

Run single-conductor wires from indicated pads on the circuit board to the proper lugs on the jacks. You will have leads from points C, E, E', G, and U. Now, following Fig. 10-a, run lengths of coax cable from the circuit board to the jacks. Note that the shield braid always connects to a ground lug (lug 2). Wire S1, J7 and R62 as in Fig. 10-b.

When you get the four modules wired and installed in the cabinet, and wired up, turn on the power and carefully check the voltages. You'll have +9 volts at 20 mA, -9 volts at 20 mA and the POWER indicator LED should light. The TRIGGER indicator LED should flash when you strike the transducer.

#### Calibration

This step is a snap! Just set the controls up like this:

SENSOR GAIN DECAY TIME PITCH MOD. INITIAL PITCH WAVEFORM

MIX NOISE FILTER SWEEP/MAN OUTPUT approx. 3 or 4
approx. 3 or 4
fully CCW (down)
approx. 3 or 4
sine (fully CCW
past detent)
osc. (fully clockwise)
fully CCW
manual
Midway (adjust as

required)

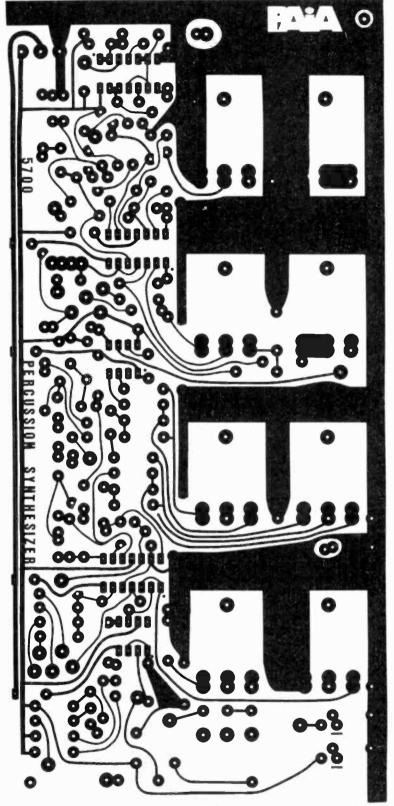


FIG. 5—PATTERN for one drum-synthesizer module. You need four modules to duplicate The Drum.

Now, strike The Drum transducer with a pencil or your finger. You should hear the pitch go down in frequency and die out in a short time.

Trigger The Drum several more times and play with the DECAY TIME control. Note that as the control is rotated farther

clockwise, the downward sweep in pitch becomes slower and it takes longer for the tone to become inaudible. Leave the DECAY TIME control set at some intermediate value.

Rotate the MODULATION control from DOWN to UP. Notice that as the control is

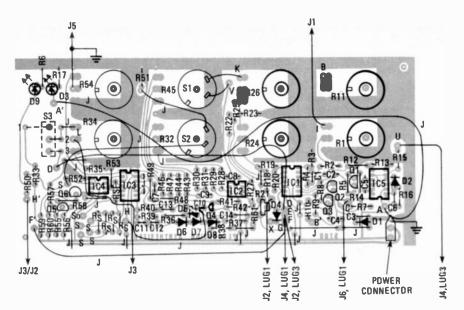


FIG. 6—HOW PARTS ARE POSITIONED on the synthesizer modules. The four R<sub>8</sub> resistors are installed only on the module for the fourth channel. The diagram also shows jumpers and conpections to off-board components.

rotated, the amount of downward pitch shift as The Drum sounds decays decreases until at some position of the control there is no pitch shift at all. Further clockwise rotation beyond this point should cause the pitch to shift up.

Set the internal trimmer R21 as follows: Rotate the MODULATION control fully CCW (DOWN), trigger the Drum and make a mental note of the pitch produced at the beginning of the downward sweep. Next turn the MODULATION control to fully CW (UP), and once again trigger The Drum. Adjust R21 so that the pitch produced at the end of the upper sweep closely matches the pitch at the beginning of the previous downward sweep. This is not a critical adjustment and may be set to taste.

Turn the INITIAL PITCH control in the clockwise direction and observe that the output pitch increases as the control is rotated. Return the control to a setting of 3 or 4.

Switch the WAVEFORM MIX control to the triangle position, just clockwise from the detent. When The Drum is triggered now, you should be able to hear a slight, but noticeable difference in the timbre, as the output changes from a sinewave to the selected triangle. If you can't tell any difference, try turning the OUTPUT level control down some and turn your amplifier volume up to compensate. As the WAVEFORM MIX control is rotated in a clockwise direction from triangle to square wave, the timbre should become progressively less "mellow." Return the WAVEFORM MIX control to the sine position.

While triggering The Drum, begin rotating the NOISE/OSC MIX control in a counterclockwise direction toward the NOISE position and observe that progressively more noise is mixed into the output. Rotate the control fully CCW past the detent and note that there is only noise in the output and no oscillator signal is present at all.




FIG. 7—REAR-VIEW of one of the modules. Use it along with Fig. 6 when you are placing parts and jumpers.

With the NOISE/OSC MIX control set fully CCW, continue triggering The Drum and observe that rotating the NOISE FILTER control clockwise causes apparent pitch of the noise to increase.

With the NOISE/FILTER control set to its mid-range position, change the SWEEP/MAN switch to its SWEEP position and note

that the apparent pitch of the noise now follows the drum envelope. Also observe that with the filter in the sweep mode, the FILTER control is acting as an initial frequency control which increases the "range" of the filter sweep as the control is rotated CW.

#### Using the drum

The DRUM has a number of frontpanel controls (Fig. 9) and jacks (Fig. 10) on the back panel. While some of them follow conventional designs, others offer control features or interface capability not found on many other percussion synthesizers. The following is a list of those controls and connectors, and a brief description of their function:

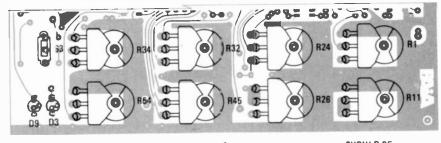
SENSOR GAIN—This control sets the sensitivity of the 5700 to the triggering signal from the sensor. If it is set too high The Drum will trigger too easily, resulting in false triggering and loss of dynamic range. Too low a setting will make The Drum hard to trigger.

ENVELOPE DECAY TIME—This control sets the decay time. The decay time becomes longer as the control is rotated clockwise.

INITIAL PITCH—This control sets the initial pitch of the VCO, which constitutes The Drum pitch source. Clockwise rotation of the control increases the initial pitch.

MODULATION UP/DOWN—This control, when set fully counterclockwise (to DOWN) causes a downward sweep of the pitch source. Full clockwise rotation (to UP) makes the pitch sweep up after triggering. Settings between those two extremes produce progressively less pitch modulation, and when the control is centered there should be no pitch modulation at all when The Drum is triggered.

WAVEFORM SELECT/MIX—This control



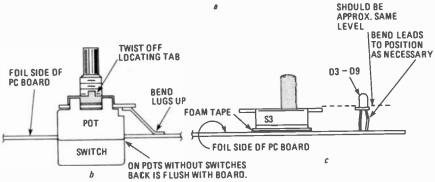


FIG. 8—HOW POTS, SWITCH, AND LED's are mounted on the PC board. Diagram at a shows how potentiometer lugs are soldered to pads on the PC board. Sketch at b shows how to shape the control lugs before soldering and c shows details of switch S3 and LED mountings.

allows mixing of waveforms from the VCO. Turned fully counterclockwise, past the detent, the output signal will be a sinewave. Turning the knob in a clockwise direction just past the detent produces a triangle waveform. Continued clockwise rotation of the control begins to mix a squarewave into the output until at the extreme end of the rotation the signal is completely squarewave.

NOISE/OSCILLATOR MIX—This control provides mixing between the VCO signals and filtered white noise. Full clockwise rotation will produce VCO signal only. Full counterclockwise rotation past the detent will produce an output signal



FIG. 9—THE FRONT PANEL of the 5700 synthesizer module with the codes keyed to the various controls.

of noise only. Positions between these extremes will cause the output to be a mix of both pitched signal and noise.

SWEEP/MAN—This slide switch allows the corner frequency of the filter associated with the noise source to either track the drum envelope (in the SWEEP position) or to be set to a fixed value (MAN position).

NOISE FILTER—This control sets the corner frequency of the filter when the SWEEP/MANUAL switch is in the MAN position and sets the sweep range of the filter when the switch is in the SWEEP position.

STATUS—There are two LED's on The Drum front panel. The LED labeled POW-ER should continuously light any time power is applied to the PC board. The TRIGGER-indicating LED will wink briefly at each triggering of the synthesizer circuitry.

OUTPUT LEVEL—Clockwise rotation increase, output signal level.

#### Back panel jacks

J1 (INPUT)—This jack is the input from which The Drum synthesizer derives dynamics information (when and how hard the drum was struck). The input can come from the drum transducer or from a microphone or other audio transducer. For computer interface, this input can come from a digital-to-analog converter.

J2 (EXT CV IN)—This jack is an external control voltage input. When a control voltage source is plugged into this jack the envelope-follower output will be disconnected from the VCO frequency controlling circuitry and the external source will take its place. Both UP/DOWN MOD. and INITIAL PITCH controls will still be functional.

J3 (EXT SIG IN)—This jack is used to apply an external audio source directly to The Drum's VCA for percussive voicing. When used, this jack will disconnect the internal signals from the VCA and only the external signal will be passed. Unless

**INSULATEO WIRE** 

MASTER LEVEL CONTROL BARE WIRE SHIELO **( (**0) S1 TO POWER  $\odot$ OUT SUPPLY 0 BOARO J2 POINT "SW" **( 6 @**1 J7 EXT. SIG. EXT. C.V. MASTER (©) AL 8L(©) OUTPUT CANCEL E.F./TRIG STRAIN RELIEF POWER CORO T0 -4 **GROUNO AT LUG 2, J6, CHANNEL 4** COAX CABLE FROM CHANNEL 4 POINT "SO"

FIG. 10—HOW COMPONENTS ARE MOUNTED on the rear panel. Drawings at a show the jacks: how they are positioned and connected to coded points on the circuit board. Four sets of jacks are used—one set of six for each synthesizer module. The drawings at b show components on the ends of the rear panel.

working with extraordinarily high external signal levels, the WAVEFORM SELECT/MIX control should be kept in the sine position.

J4 (E.F./TRIGGER OUT)—This is a stereo jack that carries two output signals. On the ring or collar connector (lug 3) is the trigger output which goes high briefly each time The Drum is triggered and on the tip connector (lug 1) is a time-varying DC voltage which is the output of the A/R generator. There are numerous possible uses for those signals; for example. the envelope of one 5700 card can be routed to the EXT CV IN of a second card and the two outputs mixed to produce a dual-oscillator drum voice. To operate two drums from one sensor, take EF/OUT signal from point "X" and feed it to J1 of the second drum module.

In computer applications, the TRIGGER OUT can be used to signal the processor that the drum has been struck while the E.F. OUT is connected to an analog-to-digital converter (such as the PAIA EK-7 Dual Digitizer) to provide dynamics information in a digital form.

J5 (OUT)—This is the audio output jack. It is a closed-circuit jack that will pass the output signal to a summed output in a multi-channel system when no plug is inserted.

J6 (CANCEL)—A switch plugged into this jack will allow for disabling The Drum when not required. This is particularly useful when using the synthesizer with an existing drum set. Connect the four CANCEL jacks in parallel and then you can control the four channels with one footswitch.

Some good friends played around with a rough four-channel prototype while The Drum was under development. A surprising number of options were discovered in relation to the mounting of the transducer ranging from gluing it to an externallymounted muffler to the obvious (taping it to the bottom of the drum head). Actually, you can put the transducer anywhere you want to: on the inside of the drum shell, or on the outside for that matter, or on a bottom head—if you have them. It doesn't care! A convenient means of temporarily mounting the sensor while searching for just the right place is to use a foam tape with adhesive on both sides. The actual mounting details will depend on your personal preference. Before you decide on a particular location, move the sensor around a bit. The results may surprise you. When the best sensor location is found, the transducer can be permanently mounted there with Instant-Weld or a similar adhesive. It also works out quite nicely to mount it in a practice pad (also available from PAIA).

If you don't have the transducer that's available from PAIA, you can get by with a high-impedance microphone (though The Drum's dynamic response may suffer).

# OUTLOOK — Digital Audio For The 1980's

The introduction of Pulse Code Modulation (PCM) recording technology will soon give you truly "live" audio quality in your home. The equipment's available now.

LEN FELDMAN
CONTRIBUTING HI-FI EDITOR

IT HAS BEEN OVER 100 YEARS SINCE THE phonograph record, as we know it, was first introduced by Edison in the form of a cylinder with tinfoil wrapped around it. Crude as that record was, its fundamental mode of operation was no different from that of the highest-fidelity disc recordings we listen to today. The 19th century cylinders and the high-quality vinyl long-playing records of 1980 all operate on analog principles.

The process begins with sounds reaching a microphone (or several microphones) that translates the sounds into minute, constantly varying voltages or currents. Those varying voltages or currents are then stored as program material in a variety of ways. The varying electrical signals might be applied to a magnetic-tape head that is then used to apply varying degrees of magnetization to magnetic particles imbedded or coated on a strip of tape. Alternatively, the electrical signal might be used to move a cutting stylus that creates grooves in a master recording. These grooves would have side-to-side or upand-down wiggles in them that are a replica or analog of the original sound waves picked up by the microphone or microphones.

Both of those purely analog systems of sound storage have serious limitations. Even in their most advanced forms, tape and discs have limited dynamic range. Measured in dB of sound-pressure level, modern or classical orchestral music has a dynamic range of from 85 to 95 dB. Neither present-day discs nor tapes can store that wide dynamid range. Figure I illustrates the point. In the case of magnetic tape, if you try to record the loudest

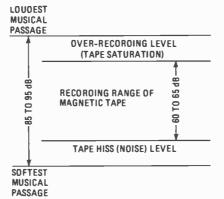


FIG. 1—DYNAMIC RANGE of magnetic recording tape is approx. 60 dB white orchestral music has a dynamic range of 85 to 95 dB.

sounds of music at their correct relative amplitudes, you will exceed the magnetization capacity of the tape. Beyond a certain level the tape becomes saturated and louder signals will not cause linearly greater magnetization levels of the tape. The situation is similar to that of an amplifier that is driven into overload; the result is clipping and severe distortion.

Conversely, if you try to record the very softest musical passages they would be so low in amplitude that the magnetic pattern would be well below the residual tape hiss that is present on even the very finest tape. The same limitations apply to disc recordings. Loudest passages, if recorded as-is, would make the wiggles in the groove so great that one groove might cut through to the next. Soft musical passages would once more be buried—this time beneath the level of surface noise that is always present on a vinyl disc.

There are other problems peculiar to

analog-recording methods. Wavering speed of tape or of a revolving disc leads to audible wow-and-flutter. Various kinds of distortion (particularly intermodulation and harmonic) are present during playback of either tapes or discs, often at levels that no high-fidelity enthusiast would ever tolerate in an amplifier, tuner, or receiver. When you think about it, it is quite remarkable that we have been able to store and reproduce music using analog techniques as well as we have. Still, for all of the advances made in the science of sound recording over the past century, analog recording leaves much to be desired.

#### Digital recording

Much has been written in the general press, as well as in technical journals, concerning PCM (Pulse Code Modulation) or digital recording. Often, journalists writing for the general press, in their excitement over the new digitalrecording technique, have jumped to erroneous conclusions. There has been much talk, for example, about digital disc recordings. In fact, there is not a single digital disc recording that you could buy as of this writing. That's not to imply that there never will be. Several systems are available for creating such all-digital disc recordings. But today, when someone speaks of a "digital" disc recording what they really mean is an analog disc recording that has been made from a master tape recording that was digitally recorded. In other words, digital recording, or PCM recording as it is often called, is a reality in the world of tape recording but is not vet a marketable commodity insofar as disc recordings are concerned.

straints, we won't get a very accurate representation of our original waveform expressed in numerical or digital form—only a rough approximation of it, as shown in Fig. 3. To get a more accurate waveform, we would have to change our approach in two ways. We would sample the original waveform much more often than every millisecond and we would break up the amplitude levels into far more than just ten increments.

For the moment, however, let's presume that the accuracy obtained in

For the moment, however, let's presume that the accuracy obtained in Fig. 3 is good enough for our intended purpose. The next step would be to record the numbers that we have tabulated in some convenient way onto tape. The simplest way to do that is to

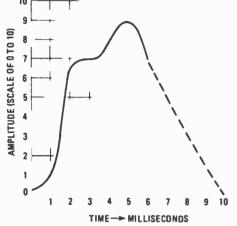
for the more familiar decimal numbers ranging from decimal 0 to decimal 10.

To express the numbers that correspond to our sampled amplitudes of Fig. 3 (1, 6, 7, 8, 9, 7 ....) we would select the equivalent binary notations: 0001, 0110, 0111, 1000, 1001 and 0111. To record that number-code series on tape, we would apply a series of pulse and no-pulse conditions as shown in Fig. 4. So long as the positive pulse is easily distinguished (during playback) from a no-pulse condition, we have a means of recovering the coded numbers. And, if we can recover the coded numbers we can also convert them back to the approximate waveform of Fig. 3 which is, in turn, an inaccurate replica of the musical waveform of Fig. 2 with which we started.

Several clear advantages result from such an approach to signal storage. Since the tape playback head now simply has to read pulse or no-pulse conditions, tape saturation or over-recording is no longer a factor. Residual tape hiss or noise is also excluded from the recording. That's because the level of such noise is so low that it could not possibly be misinterpreted as a "pulse on" condition.

In the example cited, however, we only provided for ten distinct levels of amplitude and the distortion during playback would therefore be extremely high. Furthermore, it can be shown mathematically that with only a 4-bit system of encoding, maximum availble dynamic range would be no greater than 24 dB-from loudest to softest reconstructed sound levels. For every increase of "I bit" we can pick up another 6 dB of dynamic range, however, so that a 5-bit system would yield 30 dB, a 10-bit system would give up 60 dB (which is, incidentally, about the best we can do with conventional analog discs or tapes) while a 14-bit system would yield a dynamic range of 84 dB!

A 14-bit system will also provide up to 16,384 possible amplitude levels (2<sup>14</sup>); al the way from 0000000000000 to 1111111111111! It is easy to understand how precise or refined we might be able to represent the waveform of Fig. 2, given that many amplitude levels in a 14-bit binary system. However, unless we sampled far more frequently than in the earlier example, our representation of the desired waveform would still be highly inaccurate. In any PCM or digital system, it is necessary to sample at least



from 1 to 10 (no fractions allowed).

With such time and amplitude con-




FIG. 2—DIGITAL CONVERSION of analog signal requires sampling the amplitude of the analog signal at discrete time intervals.

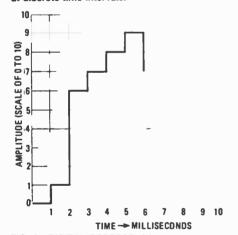


FIG. 3—DIGITAL REPRESENTATION of analog waveform shows rough approximation due to low resolution analog-to-digital conversion.

**TABLE I** 

Decimal Number	Binary Equivalent (4-bit system)
0	0000
1	0001
2	0010
3	0011
4	0100
5	0101
6	0110
7	0111
8	1000
9	1001
10	1010

convert those decimal-type numbers into binary numbers, which are made up of only 0's and 1's. The binary system lends itself very well to electronic use because a "0" can be represented by an "off" or no-voltage condition in a circuit while a "1" may be represented by an "on" or positive voltage condition. Similarly, in the case of a tape recording, "0's" can be represented by no magnetization of the tape while "1's" can be recorded as a fixed-amplitude pulse. If, during playback, the tape-head reads the presence of a pulse, that's interpreted as the binary number "I", while if a stretch of tape has no signal, that condition is interpreted as a binary "0"

In the example of Figs. 2 and 3 we would want to express numbers from 1 to 10 in binary form. We will need a four-element code word to provide that range of numbers. In digital or PCM terminology we would call that a 4-bit system. Table I shows the 4-bit code

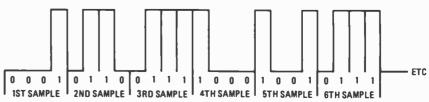


FIG. 4—PCM FORMAT is recorded on magnetic tape as the presence or absence of pulses. The PCM format shown divides each sample into a 4-bit digital word.




FIG. 5—TOSHIBA MODEL PCM-MARK II is a signal processor that interfaces with a video cassette recorder to provide PCM recording.

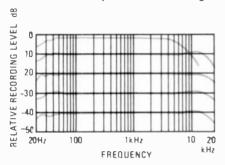


FIG. 6—TYPICAL FREQUENCY RESPONSE of analog cassette deck shows increasing non-linear response at higher recording levels.

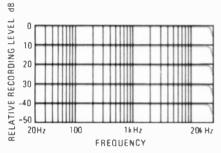


FIG. 7—FREQUENCY RESPONSE of Toshiba PCM recorder shows "ruler" flat response at all recording levels.

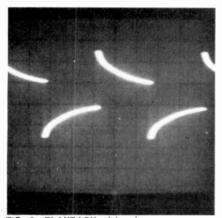


FIG. 8—PLAYBACK of low-frequency squarewave recorded on a high-quality open-reel tape deck.

twice as often as the time it takes to reproduce a single cycle of the highest frequency to be recorded. That means that if we want to be able to store and reproduce the digital equivalent of all audio frequencies from 20 Hz to 20,000 Hz we must use a sampling frequency of at least 40,000 Hz. In fact, the Electronics Industry Association of Japan (EIAJ) recently adopted standards which call for a sampling rate of 44,056 Hz in a standardized PCM format. We will look at the other aspects of this new standard shortly.




FIG. 9—SQUAREWAVE RESPONSE of Toshiba's PCM recorder shows vastly improved playback of low-frequency squarewaves as compared to Fig. 8.

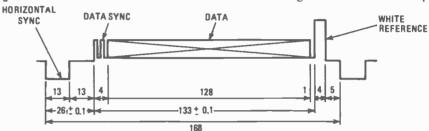


FIG. 10—EIAJ STANDARD places 168 bits on each horizontal line of the TV "picture" for recording on a video cassette recorder. The data block consists of 128 bits while the remaining 40 bits are used for the horizontal-sync pulse and the white-reference pulse.

#### Storing the digital information

Let's see what sort of storage capacity our tape recorder would have to have to handle this new type of PCM data. As we said, we must sample the signal being digitized 44,056 times per second. Each sample will contain 14 bits. That comes to 616,784 bits per second. But we are talking about a stereo system and, in a digital system such as this, rather than divide the tape into two tracks it is just as easy (and in fact more desirable) to interleave the digital information in a single continuous tape track—sampling first the left channel, then the right, etc. etc. That brings us up to 1,233,568 bits per second. And, as we shall see, that makes no allowance for any redundancy or error-correction code words that are found to be necessary in a PCM system.

Obviously, no present-day analog audio tape deck now used by audio enthusiasts could handle that kind of information density. Such recorders lack the bandwidth or frequency response that would be required. But there is one type of tape deck that can handle such bandwidths and it is one that is already found in more than one million homes in this country. You guessed it! It's the video cassette recorder, or VCR. Since these recorders must be able to record frequencies well up into the megahertz region, they constitute a natural and logical storage medium for PCM or digital audio. As the VCR market grows in this country and elsewhere, there will be more and more consumers

a Pulse Code Modulation adaptor which will be offered as an option at some time in the future—*Editor*).

who will own a tape transport system that is also capable of storing audio information in digital or PCM form. What those consumers would need, then, is not a complete PCM tape recorder, but rather a "black box" type of audio processor that, in the record mode,

converts audio information to a stand-

ardized PCM format for application to a

VCR's tape cassette and that, during playback, converts the millions upon

millions of bits or pulse/no-pulse condi-

tions read from the tape back into an analog signal. (Pioneer's recently-an-

nounced VP 1000 laser-optical videodisc player can présently handle, in

addition to the video, two channels of

analog audio information. The player

has been designed, however, to accept

Many manufacturers have demonstrated prototypes of such PCM audio processors at various technical and consumer electronics conventions. Among them have been Sony, Mitsubishi, Toshiba, Technics by Panasonic, JVC, and Sanyo. I have personally had an opportunity to experiment in my lab with the prototype unit from Toshiba, shown in Fig. 5. Typically, the dynamic range of this, and most other standardized PCM units, is 85 dB. Frequency response for the entire record/playback cycle is ruler-flat, from DC to 20,000 Hz, ±1 dB. Harmonic distortion is less than 0.03% referred to maximum record level and wow-and-flutter is simply not measurable!

The statement concerning frequency response really fails to tell the complete story. In the case of ordinary analog cassette decks, for example, frequency response is normally quoted for a record level of -20 dB. That is done to avoid the high-frequency saturation problems inherent in tape recording at slow speeds. Figure 6 illustrates this point. Even with a high-quality analog tape deck, response at high levels of recording is increasingly non-linear at high frequencies.

Compare these results with those obtained and shown in Fig. 7, for which the prototype Toshiba PCM Mark II prototype was used. Results remain flat all the way up to 20,000 Hz, regardless continued on page 87

# COMMUNICATIONS INTERNATIONAL When And Where

Numbers, numbers everywhere—and nobody seems to have any idea what they're all about. After reading this, tune in and maybe you'll come up with the answer.

#### **ROBERT B. GROVE**

"ONE-SEVEN-FOUR-TWO-SIX; TWO-THREEnine-zero-two." The tape-recorded female voice drones on. Tuning through the shortwave spectrum, we find another station...this time in Spanish. "Cinconueve-tres-cuatro-uno; tres-cinco-dosuno-seis."

Those so-called "numbers stations" populate the shortwave spectrum, following regular schedules. (See Table 1). They announce no callsign and usually transmit their cryptic one-way messages for approximately 15 minutes. The same numeric sequence is often repeated on a nearby frequency (see Table 2). [The frequencies of many more numbers stations are included in a book listing over 6,000 radio stations, their frequencies as well as what they broadcast. The book is entitled "Confidential Frequency List" and is available from Gilfer Associates, P.O. Box 239, 52 Park Avenue, Park Ridge. NJ 07656 for \$6.95-Editor.1

Who are these phantom broadcasters? Where are they located? Perhaps most important, what is the nature of their encoded messages?

One thing is certain: They have been on the air for at least 20 years. In all that time, no one has publicly settled the enigma. Many possible solutions have been suggested: They are monetary statements for world-bank transactions; coffee-plantation price quotes; bolita scores; instructions for insurgents in foreign countries: arrival-departure schedules for agents; or...nothing at all—merely part of the psychological cold war!

While most broadcasts are made in full-carrier AM, occasional single sideband transmissions are monitored.

Voice transmissions aren't the only mode; Morse code is frequently reported with similar messages, often in three-

TABLE 1—A BRIEF SAMPLING of the numbers stations.

FREQUENCY (kHz)	TIME (UCT)
3060	On the hour
3090	Quarter past the hour
6772	0615, 0700
6840	1025
10570, 14968	2225

TABLE 2—Some additional frequencies (kHz) recently reported by various listeners.

3178	7322
3435	7445
4670	5727
5775	7887
5812	8418

letter groups. Some listeners have even gone to the trouble to show a relationship between the number groups and the letter groups.

A former intelligence officer states that the Russian KGB—the secret police (formerly NKVD)—used CW five-letter Russian Cyrillic to broadcast to their posts in the USSR and elsewhere. The transmissions were in the 8-MHz region, but they identified themselves with legitimate callsigns which were registered with the ITU (International Telecommunications Union). It is very unlikely that those are the stations that are being reported.

Let's examine some of the hypothetical suggestions which have been offered.

World-bank transactions: Although visitors to Latin American countries have noticed large antennas on the tops of some of the banks, it would seem unlikely that international banking would operate via a clandestine network.

Such activities have never been reported among the myriad member countries, and the frequencies chosen for numbers transmissions would not support such a large geographical network. Keyboard teletype would be far more practical for such monetary transactions.

Coffee plantation price quotes: Although a rather far-out suggestion, it shouldn't be dismissed without some consideration. Frequencies chosen for the broadcasts are usually in the lower part of the shortwave spectrum, and would favor propagation throughout Central and South America. About the only reaction that can be applied here is intuitive: It doesn't seem likely.

Bolita scores: The Cuban lottery and Bolita are popular sports among Latins. Could this be an informational system providing such traffic to lottery bookmakers? Again, the answer must remain "Unlikely." It is a little too obvious.

...Or, nothing at all? While that is a distinct possibility in a world in which some things don't make any sense at all, there is considerable evidence that



MCKAY-DYMEK MODEL DR-101 covers a frequency range between 50 kHz and 29.7 MHz.



REALISTIC MODEL DX-300 communications receiver covers a frequency range between 10 kHz and 30 MHz.

# NUMBER STATIONS IN To Listen In



YAESU MODEL FRG-7000 covers a frequency range between 250 kHz to 29.9 MHz.



HEATH MODEL SW-717 4-band receiver covers 550 kHz to 30 MHz.

would weigh against the hypothesis. First of all, such tactics would be aimed at our intelligence organizations. Over a period of some 20 years, even with admitted bungling, U.S. Intelligence would have been able to see through such a transparent diversionary tactic.

In fact, there have been several reported cases in which the message had technical difficulties, and frantic live broadcasts were made to ensure the success of the transmission. During Hurricane Frederick, one station was apparently knocked off the air, and an alternate frequency became active for a week, apparently until repairs could be effected.

#### How about spies?

Yes, how about that? Although the transmission could be cryptographic training sessions (as suggested by one prominent listener with a military background) such training could be provided more easily with cassette tapes. Of course, nothing beats practical, on-the-air experience!

It would seem that after 20 years, someone would have the presence of mind to suggest using radio direction-finding techniques to home in on those

"bogies." Their repeated schedules and long transmission times would make them ideal targets.

As a matter of fact, that has been done, and by an agency no less than our own Federal Communications Commission! One of the more classical broadcasters is the one heard on 3060 kHz at 15 minutes after the hour. Several RDF attempts have nailed that one down as being in Havana, Cuba. That has been corroborated by another intelligence agency, and also by several private hobbyists.

But other listeners, all with excellent equipment and unquestionable qualifications, have found additional "fixes" for similar stations: San Juan, Puerto Rico; Portland, Oregon; Northern Virginia; the West Coast of Florida; even London, England!

To confuse things further, many languages are reported besides English and Spanish; they include Czechoslovakian, German, and English being



PANASONIC MODEL RF-4900 is a portable communications receiver that can cover the frequency range between 1600 kHz and 31 MHz.

	5	6	7	8
1	N	Α	S	0
2	6	E	M	R
3	0	В		D
4	T	9	3	U

15 48 27 36 26 28 17 N U M B E R S

17 45 16 45 37 18 15 17 S T A T I O N S

FIG. 1—The Polybius square (checkerboard or grid) uses digraphs. Each set of two numbers keys out a box in the grid. For example, 15 = N.

read by someone with a heavy European accent!

Clearly, the operation is extensive—multinational. Are they all tied together? If they are, what would be a common interest between Havana and Northern Virginia? Could those be clandestine intelligence broadcasts to foreign agents? If so, who is foreign and in which country? The more we investigate those strange broadcasts, the more paranoid we are likely to become.

Taking the content of the transmissions at face value, we would probably conclude that they are using some sort of cryptographic means of encoding. What type of code is likely? Among the easiest to use is the "one time pad." In that system, a list of letters or numbers is chosen at random to replace actual characters in the text. The pad is used only once and discarded. A new pad is used for the next message.

Listeners who have been close to intelligence work say that the one-time pad is highly unlikely: There are too many similarities among the different messages that have been copied. Not ony that, but when a suspected agent is caught with a one-time pad in his possession, that is prima facie evidence of his subversive activity!

More likely, the numbers messages constitute a checkerboard grid or Polybius square (see Fig. 1). In that arrangement, a checkerboard pattern of boxes is laid out, and all the necessary letters and numbers from the original text of the message are sprinkled through the grid. Each row is given a letter (or number) and so is each column. By calling out a pair of letters or numbers (called digraphs) we key out each of the hidden characters in the grid.

As to the real nature of the broadcasts and what the texts actually hold, we have no information. And if we had, we would not be allowed to reveal it. But we would enjoy hearing from anyone out there who thinks he may hold the key to those fascinating numbers stations!

## TECHNOLOGY TODAY

## **Backyard Satellite—TV Reception** FACT OR FANTASY

Here are several important points to consider before you set up your own satellite-TV receiving station.

FRED HOPENGARTEN, K1VR\*

THE INTEREST GENERATED BY THE IDEA of receiving programming intended for cable-TV operators has been unbelievable. For people with poor reception, or a limited selection of VHF/UHF television, satellite TV is a banquet for the entertainment-starved. But don't be too quick to think that it is for everyone.

#### View of the "bird"

At 4 GHz, geostationary satellites (called "birds") are limited to line-ofsight communications. Unfortunately, that means that if you are in Portugal, the lower Caribbean, Southern Mexico, or Venezuela (to cite location examples of people I've been forced to disappoint lately), you really have no hope of watching American domestic satellites. Those locations are just too far from the center of

Even if you are right here in the good old U.S.A., you've got to "see" the spot in the sky where you will find the satellite. For example, I recently sold a system to a man living at 42°, 26′, 20″, 71°, 18′, 03″, to be specific. From his house to the RCA Satcom F1, at 135° over the equator, the azimuth is 251.56° and the elevation is 10.54°. After walking around his land with a compass (for azimuth) and a clinometer (for elevation), I found a spot where we could erect an antenna, if he was willing to cut off a large branch from a near-field tree, and willing to cut down entirely two trees almost 200 feet away. I love trees, mind you. But they kill reception at microwave frequencies.

If you have no "sight" on the "bird," you'll have no reception from "line-ofsight" signals.

#### Big dishes

Given a fairly weak signal, and some crowding in the sky, it is necessary to have a fairly big antenna. Standard antennas are between three and five meters in diameter. The larger ones are necessary on the two coasts, and the Southern tier.

President, Channel One, Inc., 68 Avalon Road, Newton MA 02168

Despite the "FM Advantage," (capture effect) of satellite TV signals, a smaller than necessary antenna will only give you shadows. Just because you own a threefoot dish, that doesn't mean that a threefoot dish will work. Those neat Japanese systems you have heard about, selling for \$500-1000, are for an experimental 12-GHz satellite. Don't look for that here before 1984, the proposed start date for COMSAT service.

Perhaps you've been thinking that one of these big dishes can be moved from one satellite to another, like rotating a fifteenmeter beam. Wrong again. Unless you buy a motorized version, very expensive, you'll have to go out in the backyard each time you want to change satellites. Count on using two people and taking at least 15-20 minutes each time. As winter rolls around here in New England, the thought loses appeal.

Don't forget something else about big parabolic reflectors: They act like big sails in a wind. For that reason you can't raise one very far off the ground without a substantial support system (concrete and cross-ties, or I-beam construction). It can even cause problems mounted on top of your apartment building, unless prop-

erly shielded from the wind.

#### Sharing with neighbors

I am frequently asked: "Can a bunch of us get together and buy a system?" The answer is yes, but . . . Of course you can receive satellite signals and pass them along, but then you are a cable-TV system in the eyes of the law, albeit a small one. You will need full-frequency coordination (to insure that a nearby terrestrial microwave link is not looking down your boresight), a license, and agreements with the program suppliers to pay subscription fees. Having done that, you will still only receive one channel at a time. This means that the person who has the receiver, controls what everyone else will watch. Just wait for the first 1 AM phone call asking you to switch transpondersbut not offering to help.

To add more receivers, you must add a second Low Noise Amplifier, another feedline, power dividers, and another receiver for each additional transponder you wish to watch simultaneously.

How far away are your neighbors? If they are more than 200 feet away, then it is impractical—due to line losses—to send 4-GHz signals such a distance.

#### Bars and public rooms

Many of the entrepreneurs of this country have figured out that a satellite TV system is the perfect complement to projection television (wide-screen). Unfortunately, the movie channels won't let you buy the rights to show their stuff in public rooms. No Showtime, Star Channel, Galavision, Home Box Office, Home Theatre Network, or Take 2. But not all is lost. Obtaining a license is something that dealers and manufacturers do for their customers all the time. With FCC license in hand, there is still some wonderful programming to watch.

Here's what can be shown in a lounge: ESPN (24-hour sports), C-SPAN (the U.S. Congress), the three Christian Networks, Satellite Program Network, Modern Cable Programs, WOR (New York), WGN (Chicago), WTBS (Atlanta), and KTVU (San Francisco). That's a tremendous amount of sports . . . perfect for enjoying more beer. And you would be surprised at how interesting some of the other programming can be.

#### Out-of-this-world entertainment

There is no need to be scared away from satellite TV. But it is a mistake to overlook the factors which could cause you to stand by while thousands of dollars in electronics sits idle.

Satellite TV is great for country homes and places where there is no cable. The quantity of entertainment cannot presently be matched anywhere, on any existing

I just hope that I've added a touch of realism to your consideration of this wonderful new world of viewing.

#### **NEW 1980 DIGITAL MULTIMETERS FROM**

8010A \$249

\$289 w/rechargeable batteries (OPTION - 01)



#### 8010A and 8012A

- . Large 31/4-Digit LCD's view in any light
- Conductance function resistance to 10,000 MO
- · AC measurements to 50 kHz and higher
- . True RMS for an accuracy
- . Touch-Hold probe for tricky places (Y8008)
- · Diode test and low power ohms
- . AC or do current to 10 amps with 8010A
- . Resistance resolution to 0.0010 with 8012A
- . Built-in batteries and charger (Option -01)



8012A \$299

\$339 wirechargeable batteries (OPTION - 01)



8050A \$349

\$300 w/rechargeable batteries

(OPTION - 01)



8050A 41/2-digit multimeter microprocessor technology

- . dB: That's right, direct readings in dBm, refer enced to any of 16 impedances that you select from the 8050A's scrolling reference memory.
- . REL: This stands for relative reference in the dB ode or offset measurements in other functions.
- Conductance function resistance to 10 000 MO
- AC measurements to 50 kHz and higher
- . True RMS for ac accuracy
- . Touch-Hold probe for tricky places (Y8008)
- . Diode test and low power ohms
- Built-in batteries and charger (Option -01)

NEW

Model 8024A: The Investigator

- Nine functions dc voltage ac voltage ac current resistance diode test
- conductance (1/R) 3%-digit resolution logic level and continuity detect

8024A \$219

- Peak hold on voltage and current functions
- · Selectable audible indicator for continuity or level detection
- 0.1% basic de accurac
- temperature (K-type Overload protection

**ADVANCE** 

**ELECTRONICS** 

Model 8022A: The Troubleshooter

- . Six functions dc voltage ac voltage dc current ac current diode test
- 31/4-dfalt resolution
- 0.25% basic de accurac
- · LCD display
- Overload protection

8022A Model 8020A: • 0.1% basic dc accuracy \$139 dc voltage

54 West 45 Street, New York, N.Y. 10036 (212) 687-2224

- The Analyst
- · LCD display
- Seven functions 
   Overload protection
- ac voltage Two year parts dc current and labor warranty resistance
- conductance (1/R) 8020A \$179

**ADVANCE** 

3% digit resolution

**TOLL FREE HOTLINE 800-223-0474** 

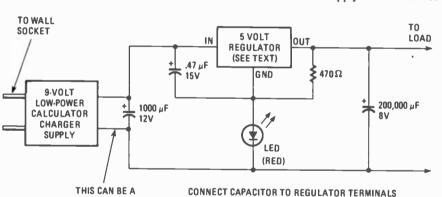
54 WEST 45TH STREET, NEW YORK, N.Y. 10036 212-687-2224

Plug in the capacitor, push the appropriate range Plug in the capacitor, push the appropriate range With the button, and read the value to 0.1% accuracy. mater it's that easy. The 8 easy pushbutton ranges cover 0.1 picofarads to "bchargelbvolt" measurement "bchargelbvolt" measurement exclusive "bchargelbvolt" measurement on the exclusive "bchargelbvolt" measurement year. A successful to the exclusive "bchargelbvolt" measurement year. A successful to the exclusive "bchargelbvolt" measurement year. A successful to the exclusive account on the eves and easy on the even Data Precision Model 938 digital capacitance meter it's that easy. The 8 easy pushbutton ranges cover 0.1 picofarade and the evolution "Acharge Involving "Acharge Involving and the evolution of circuit (patent pending) holds its ±0.1% basic accuracy for a full year. A on the battery on the eyes and easy on the eyes and easy Model 0.5" high liquid crystal display is easy on a standard 9V battery. The Model on the pending operation on a standard 9V battery. 1.5" high liquid crystal display is easy on the eyes and easy on the eyes and easy on the model — up to 200 hours operation on a standard 9V battery. Where — up to 200 hours operation on a make it easy to carry where — up to 200 nours operation on a standard 9V pattery. Ine N 938's small size and light weight make it easy to carry where But best of all, it's easy on the budget — only \$169.00 (USA) — complete with a 2-year warranty. Just what you expect from Data Precision. apacitance Made Easy \$169. TO ATA PRECISION Order by phone-toll free (800) 223-0474

The problem is that the bright bulb and electromagnetic counter draw an initial surge of about 4 amperes when the steel ball activates a scoring bumper. There are, no doubt, other toys that suffer from the same problem. The pinball machine used up alkaline batteries at a rate that began to cost a significant part of the entire house electrical bill.

- Only moderate filtering on the regulator input (see the schematic) is needed, and fast recovery results.
- Massive filtering on the output of the regulator is used (not the usual technique) to supply the surges. The three-terminal IC regulators are stable under these conditions.
- A LED is inserted in the ground lead of the 5-volt IC regulator. This boosts its output voltage by about 1.5 volts, and provides a nice pilot-light as well.

Parts are not critical. The line-plug supply (transformer is part of plug) that I used had an open-circuit voltage of about 10 volts and could supply a little over 100



BY SHORTEST POSSIBLE LEADS.

The problem has been solved, and I set up the following criteria for the design:

LONG WIRE

- The supply should use a safe (U-L recognized) line-plug module as calculators or small tape recorders using rechargable batteries do. The idea was not to shock too many of our children, ages 4 through 14.
- The supply should use an inexpensive and easily available regulator like the National LM34OT-5.0 or the 7805-series voltage regulator available from several sources.
- Despite using the commonly available 5-volt logic regulators, the supply should provide 6.3 to 6.5 volts.

To make the little, 100 mA-rated, calculator/charger supply provide 4-ampere surges required a minor reversal of design philosophy. Not only is the little charger-supply limited in power, but the plastic-packaged regulators that are easily available, are only rated for 1 to 1.5 amperes. Three design tricks provide the solution.


mA at 8 volts. [A power converter designed to supply 9 volts to small radios and calculators will do nicely.—Editor] The capacitors are also uncritical since none of the ripple currents are very high. I happened to use two 100,000-microfarad computer-type capacitors on the output because I could get them inexpensively. A number of smaller paralleled capacitors rated at 8 volts or more would certainly work well also. Surplus or junk-box devices would be quite suitable. The IC regulators must have current-limiting to avoid damaging the line-plug type supply with surges.

The battery-eliminator components can be placed wherever you can find the space. The location for the charger is obvious—in the wall receptacle. I distributed the other parts around the pinball machine. The small capacitor and regulator are on a bracket on the back of the machine. The LED is glued into the front panel and the two 100,000-µF capacitors are carefully insulated and then taped to the machine's back legs.—Peter Lefferts

#### **NEW IDEAS**

This column is devoted to new ideas, circuits, device applications, construction techniques, helpful hints, etc.

All published entries, upon publication, will earn \$25 plus a Circuit Board Holder, Standard Base and Tray Base Mount from Panavise Products, Inc. (See photo below.) Selections will be made at the sole discretion of the editorial staff of Radio-Electronics.



I agree to the above terms and grant Radio-Electronics Magazine the right to publish my idea. I declare that the attached idea is my own original material and that its publication does not violate any other copyright. I also declare that this material had not been previously published.

Title of Idea		
Signature		
Print Name		Date
Chanad		
Street		
City	State	ZIP
•		
Mail your id	lea along with t	his coupon
	w Ideas	
	dia Elastronias	

200 Park Ave. South

New York, NY 10003

#### Explorer/85

100% compatible with all 8080A and 8085 software & development tools!

No matter what your future computing plans may be, Level "A"—at \$129.95—is your starting point.

Starting at just \$129.95 for a Level "A" operating system, you can now build the exact computer you want. Explorer/85 can be your beginner's system, OEM controller, or IBM-formatted 8" disk small business system. yet you're never forced to spend a penny for a component or feature you don't want and you can expand in small, affordable steps!

Now, for just \$129.95, you can own the first level of a fully expandable computer with professional capabilities—a computer which features the advanced Intel 8085 cpu, thereby giving you immediate access to all software and development tools that exist for both the 8085 and its 8080A predecessor (they are 100% software compatible)—a computer which features onboard \$-100 bus expansion—plus instant conversion to mass storage disk memory with either 5-1/4" diskettes or standard IBM-formatted 8" disks.

For just \$129.95 (plus the cost of a power supply, keyboard/terminal and RF modulator, if you don't have them already), Explorer/85 lets you begin computing on a significant level... applying the principles discussed in leading computer magazines...developing "state of the att" computer solutions for both the industrial and leisure environment.

Level "A" Specifications

Level "A" Specifications

Explorer/85's Level "A" system features the advanced Intel 8085 cpu, an 8355 ROM with 2k deluxe monitor/operating system, and an 8155 ROM-I/O—all on a single motherboard with room for RAM/ROM/PROM/EPROM and S-100 ex-

pansion, plus generous prototyping space.

(Level "A" makes a perfect OEM controller for industrial applications and is available in a special Hex Version which can be programmed using the Netronics Hex Keypnd/ Display.)
PC Board: glass epoxy, plated
with solder mask

through holes with solder mask • 1/O: provisions for 25-pin (DB25) connector for terminal serial 1/O, which can also sup-

Level "A" at \$129.95 is a

Level "A" at \$129.95 is a serial I/O, which can also supcomplete operating system, port a paper tape reader
perfect for beginners, hobpiests, or industrial controller use.
put...cassette tape recorder output...cassette tape control
(serial output) line...printer interface (less drivers)...total of
four 8-bit plus one 6-bit I/O ports °Crystal Frequency: 6.144
MHz ° Control Switches: reset and user (RST 7.5)
interrupt...additional provisions for RST 5.5, 6.5 and TRAP
interrupts onboard ° Counter/Timer: programmable, 14-bit
binary ° System RAM: 256 bytes located at F800, ideal for
smaller systems and for use as an isolated stack area in smaller systems and for use as an isolated stack area in expanded systems...RAM expandable to 64k via S-100 bus or 4K on motherboard.

System Monitor (Terminal Version): 2k bytes of deluxe System Monitor (Terminal Version): 2x bytes of occuse system monitor ROM located at Fobe leaving 8000 free for user RAM/ROM. Features include tape load with labeling ... taped dump with labeling ... examine/change contents of memory ... insert data... warm start... examine and change all registers ... single step with register display at each break point, a debugging/training feature... go to execution address ... move blocks of memory from one location to another ... full blocks of memory with a constant. move blocks of memory with a constant. display blocks of memory automatic baud rate selection. ... variable display line length control (1-255 characters/line). ... channelized I/O monitor routine with 8-bit parallel output for high speed printer... serial console in and console out channel so that monitor can communicate with I/O ports.

System Monitor (Hex Version): Tape load with labeling. ...

tape dump with labeling...examine/change contents of memory...insert data...warm start...examine and change all Netronics R&D Ltd., Dept. RE-6

Explorer/85 Level "A" Kit (ASCII Version), \$129.95 plus \$3 p&h.

Explorer/85 Level "A" Kit (Hex Version), \$129.95 plus \$3 p&h.

□ 8k Microsoft BASIC on cassette

ak Microsoft BASIC in ROM Kit (requires Levels "B," "D," and "E"),

\$99.95 plus \$2 p&h.

Level "B" (S-100) Kit, \$49.95 plus \$2 p&h.

Level "C" (S-100 6-card expander)
Kit, \$39.95 plus \$2 p&h.

☐ Level "D" (4k RAM) Kit, \$69,95


Deluxe Steel Cabinet for Explorer/ 85, \$49,95 plus \$3 p&h.

ASCII Keyboard/Computer Ter-ial Kit (features a full 128 character

"E" (EPROM/ROM) Kit,

plus \$2 p&h.

\$5.95 plus 50¢ p&h.



registers...single step with register display at each break point ...go to execution address. Level "A" in the Hex Version makes a perfect controller for industrial applications and can be programmed using the Netronics Hex Keypad/Display. Hex Keypad/Display



Specifications

Calculator type keypad with 24 system defined and 16 user defined keys. 6 digit calculator type display which displays full address plus data as well as register and status information.

Level "B" Specifications

Level "B" Specifications

Level"B" provides the S-100 signals plus buffers/drivers to support up to six S-100 bus boards and includes: address decoding for onboard 4k RAM expansion select-able in 4k blocks...address decoding for onboard 8k EPROM expansion selectable in 8k blocks...address and data bus drivers for onboard expansion...wait state generator (jumper selectable), to allow the use of slower memories...two separate 5 volt regulators. Level "C" Specifications



Explorer/85 with Level card cage.

Level "C" expands Explorer's motherboard with a card cage. allowing you to plug up to six S-100 cards directly into the motherboard. Both cage and cards are neatly contained inside Explorer's deluxe steel cabinet.

Level "C" includes a sheet metal superstructure, a 5-card gold plated S-100 extension PC board which plugs into the mother-board. Just add required number of S-100 connectors

Level "D" Specifications

Level "D" provides 4k or RAM, power supply regulation, filtering decoupling components and sockets to expand your Explorer/85 memory to 4k (plus the original 256 bytes located in the 8155A). The static RAM can be located anywhere from 6000 to EFFF in 4k blocks.

Level "E" Specifications

Level "E" adds sockets for 8k of EPROM to use the popular Intel 2716 or the TI 2516. It includes all sockets, power supply regulator, heat sink, filtering and decoupling components. Sockets may also be used for soon to be available RAM IC's (allowing for up to 12k of onboard RAM).

Order A Coordinated Explorer/85 Applications Pak!

Experimenter's Pak (SAVE \$12.50)-Buy Level "A" and Hex Keypad/Display for \$199.90 and get FREE Intel 8085 user's manual plus FREE postage & handling!

manuai pius FREE postage & nandling!
Studeat Pak (SAVE \$24.45)—Buy Level "A," ASCII Keyboard/Computer Terminal, and Power Supply for \$319.85 and
get FREE RF Modulator plus FREE Intel 8085 user's manual
plus FREE postage & handling!

plus FREE postage & nanding:

Engineering Palu (SAVE \$41.00)—Buy Levels "A," "B,"

"C," "D," and "E" with Power Supply, ASCII Keyboard/
Computer Terminal, and six 5-100 Bus Connectors for \$514.75
and get 10 FREE computer grade cassette tapes plus FREE
8085 user's manual plus FREE postage & handling!

Business Pak (SAVE \$89,95)—Buy Exploier/85 Levels "A,"
"B," and "C" (with cabinet), Power Supply, ASCII Keyboard/Computer Terminal (with cabinet), 16k RAM, 12"
Video Monitor, North Star 5-1/4" Disk Drive (includes North
Star BASIC) with power supply and cabinet, all for just
\$1599.40 and get 10 FREE 5-1/4" minidiskettes (\$49,95 value) plus FREE 8085 user's manual plus FREE postage & handling

Continental U.S.A. Credit Card Buyers Outside Connecticut

#### **CALL TOLL FREE 800-243-7428**

To Order From Connecticut Or For Technical Assistance, Etc. Call (203) 354-9375

333 Litchfield Road, New Milford, CT 06776

Please send the items checked below— plus \$2 p&h.

Explorer/85 Level "A" Kit (ASCII Deluxe Steel Cabinet for ASCII Keyboard/Terminal, \$19.95 plus \$2.50

p&h. ☐ Power Supply Kit (±8V @ 5 amps) in deluxe steel cabinet, \$39.95 plus \$2 n&h.

Gold Plated S-100 Bus Connectors,

\$4.85 each, postpaid.

RF Modulator Kit (allows you to use your TV set as a monitor), \$8.95

☐ 16k RAM Kit (S-100 Board expands

to 64k), \$199.95 plus \$2 p&h.

32k RAM Kit, \$329.95 plus \$2 p&h. 48K RAM Kit, \$459.95 plus \$2 p&h. 64k RAM Kit, \$589.95 plus \$2 p&h.

☐ 16k RAM Expansion Kit (to expand any of the above up to 64k), \$139.95 \$2 p&h each

☐ Intel 8085 cpu User's Manual, \$7.50

☐ Special Computer Grade Cassette s, \$1.90 each or 3 for \$5, postpaid.
"Video Monitor (10 MHz band-

width), \$139.95 plus \$5 p&h.

North Star Double Density Floppy
Disk Kit (One Drive) for Explorer/ 85 (includes 3 drive S-100 controller, DOS, and extended BASIC with personalized disk operating system—just plug it in and you're up and running!), \$699.95 plus \$5 p&h. Power Supply Kit for North Star Disk Drive, \$39.95 plus \$2 p&h. Deluxe Case for North Star Disk Drive, \$39.95 plus \$2 p&h. Experimenter's Pak (see above),

\$199.90 postpaid. Student Pak (see above), \$319.85

postpaid.

Engineering Pak (see above),
\$514.75 postpaid. Business Pak (see above), \$1599.40

postpaid. Total Enclosed \$ (Conn. res. add sales tax) By r's

	al Check
	(Bank # )
Acct.#	
Print	Exp. Date
	i
State	Send Mc Information and

**By Netronics** 

#### ASCH/BAUDOT. STAND ALONE



**Computer Terminal** 

COMPLETE FOR ONLY \$149<sup>95</sup>

The Netronics ASCII/BAUDOT Computer Terminal Kit is a microprocessor-controlled, stand alone keyboard/terminal requring no computer memory or software. It allows the use of either a 64 or 32 character by 16 line professional display format with selectable baud rate, RS232-C or 20 ma. output, full cursor control and 75 ohm composite video output. The keyboard follows the standard typewriter configuration and generates the entire 128 character ASCII upper/lower case twith 96 printable characters. Features include onboard

and generates the entire 128 character ASCII upper/lower case set with 96 printable characters. Features include onboard regulators, selectable parity, shift lock key, alpha lock jumper, a drive capability of one TTV load, and the ability to mate directly with almost any computer, including the new Explorer/85 and ELF products by Netronics.

The Computer Terminal requires no I/O mapping and includes Ik of memory, character generator, 2 key rollover, processor controlled cursor control, parallel ASCII/BAUDOT to serial conversion and serial to video processing—fully crystal controlled for superb accuracy. PC boards are the highest quality glass epoxy for the ultimate in reliability and long life. long life.

#### VIDEO DISPLAY SPECIFICATIONS

The heart of the Netronics Computer Terminal is the micro-processor-controlled Netronics Video Display Board (VID) which allows the terminal to utilize either a parallel ASCII or BAL DOT signal source. The VID converts the parallel data to serial data which is then formatted to either RS232-C or 20 ma.

current loop output, which can be connected to the serial I/O on your computer or other interface, i.e., Modem.
When connected to a computer, the computer must echo the character received. This data is received by the VID which processes the information, converting to data to video suitable to be displayed on a TV set (using an RF modulator) or on a video monitor. The VID generates the cursor, horizontal and vertical sync pulses and performs the housekeeping relative to which character and where it is to be displayed on the screen. Video Output: 1.5 P/P into 75 ohm (EIA RS-170) • Baud Rate: 110 and 300 ASCII \* Outputs: RS232-C or 20 ma. current loop \* ASCII Character Set: 128 printable characters—

αβίζεθιχηνεΣφφοδο123<sup>02</sup>5÷\$[](++++ !"#\$%&'()++,-./0123456789:;<=>? BODEFGHIJKLIHOPORSTUWKYZ[\]^ abcdefghijklmnopgrstuuwxyz{|}

BAUDOT Character Set: A B C D E F G H I J. R S T U V W X Y Z - ?: \*3 \$ # () . . 9 0 1 4 Cursor Modes: Home, Backspace, Horizontal Tab, Line Feed, Vertical Tab, Carriage Return. Two special cursor sequences are provided for absolute and relative X-Y cursor addressing of Cursor Control: Erase, End of Line, Erase of Screen, Form Feed, Delete • Monltor Operation: 50 or 60Hz (jumper

ntal U.S.A. Credit Card Buyers Outside Conno

#### CALL TOLL FREE 800-243-7428

To Order From Connecticut Or For Technical
Assistance, Etc. Call (203) 354-9375
Netronics R&D Ltd., Oept. RE-6
333 Litchfield Road, New Milford, CT 06776
Please send the items checked below—
Netronics Stand Alone ASCII Keyboard/Computer Terminal Kit, \$149.95 plus \$3.00 postage & handling.
Deluxe Steel Cabinet for Netronics Keyboard/Termi-
nal In Blue/Black Finish, \$19.95 plus \$2.50 postage
and handling.  Video Display Board Kit alone (less keyboard), \$89.95
plus \$3 postage & handling.
12" Video Monitor (10 MHz bandwidth) fully assem-
bled and tested, \$139.95 plus \$5 postage and handling.  RF Modulator Kit (to use your TV set for a monitor),
\$8.95 postpaid.
5 amp Power Supply Kit In Deluxe Steel Cabinet
(±8VDC @ 5 amps, plus 6-8 VAC), \$39.95 plus \$2 postage & handling.
Total Enclosed (Conn. res. add sales tax) \$
By—
☐ Personal Check ☐ Cashiers Check/Money Order
■ Visa
Acct. #
SignatureExp. Date
Print Name
Natific
Address
City
State Zip Send Me More Information
C Star late latout landamanon

JUNE 1980

#### communications corner

Boost communication receiver performance with an audio processor. HERB FRIEDMAN, COMMUNICATIONS EDITOR

IN A WAY I WAS VERY FORTUNATE TO start out in electronic back in the golden age of vacuum tubes (the late 40's and early 50's) for it was also the golden age of the communications receiver. A young hobbyist of that day got a chance to handle receiver circuits that few outside of the military will ever get to use.

It took two hands to count the number of amateur and SWL receiver manufacturers, each turning out several models that seemed—at the time—to be upgraded every month or two. The local "radio parts store" and Hamequipment distributor often gave a full wall of shelving to their receiver display; there were that many different models.

Using tubes and circuits developed for the military during WWII, it was not unusual to find a modestly priced receiver that featured-at the very least-a crystal filter that could slice off an interfering CW signal as easily as a chef slices through roast beef. For a few dollars more we could get a receiver with selectable crystal filters. Then came the tuneable IF, where the user could position the IF bandbass to drop interference of any kind "off the cliff" (out of the passband). Another went a step farther and moved into the audio circuits with a processor that enhanced or rejected a user-tuned audio frequency.

With its cascode RF amplifier, triple-

conversion, tuneable 1F, audio processor, crystal filters, and heaven only remembers what else, the last of the tubed gold-plate receivers took two men to lift and generated enough heat to whip up a cup of hot chocolate on a nippy night. Fact is, all those tubes glowing away in a tabletop cabinet created a major stability problem in some "high performance" receivers. Virtually everything up to the IF had to be temperature-compensated, and as a receiver aged it often took upwards of an hour for the tuning drift to settle down. (Many hams never turned their receivers offjust left 'em on stand-by.)

We had finally reached a point of no return in consumer receivers; the heat was cancelling out the benefits of new circuit ideas.

It's debatable whether the goldplated communications receiver was simply a dinosaur whose end was due, or whether the introduction of the Collins S-line—with its relatively simplified trouble-free circuits—spelled the end for the gold-plated specials, but in a few years most receiver brands were simply a memory.

The S-line, the forerunner of the modern solid-state single-sideband receiver and transceiver, set the standards for features we expect in today's receivers: A crystal-controlled high-frequency conversion oscillator to remove many of the temperature-compensation

problems. Those included a low-frequency tuneable (local) oscillator whose low frequency, by itself, makes the circuit insensitive to temperature-caused frequency drift; and the mechanical filter that can be tailored to any desired bandwidth for optimum reception of CW, AM, or SSB. The mechanical filter replaced both the difficult-to-tune crystal filter and the tuneable IF, though many who used the tuneable IF still think it was the most effective receiving aid.

As for audio processors, they have long been a memory as original equipment, though they are still available as low-cost add-ons that (generally) plug into a receiver's headphone or speaker output.

The audio processor is basically the poor man's Q-multiplier in the sense that it can function either as a notch filter (to eliminate beats and whistles), or as a "peaker" (variable-Q bandpass amplifier). If you remember the Q-multiplier, it was a regenerative device connected into a receiver's IF. As the gain or feedback was adjusted towards self-oscillation, the effective Q rose sharply creating a sharp peak, or notch if desired, in the IF response.

The problem with the Q-multiplier is that it used vacuum tubes and was usually designed to connect into a 455-kHz or 1600-kHz vacuum-tube IF. With the advent of solid-state receivers, several attempts were made at solid-state Q-multipliers, but designing a "universal" model that could be installed without fear of catastrophic failure was almost impossible because no two solid-state receivers have circuits similar enough for modification by the average hobbyist.

Enter, now, the audio processor. Using the same solid-state technology that made the univeral Q-multiplier difficult, it was possible to design an inexpensive audio processor that performed essentially the same as an IF Q-multiplier. And the one big advantage of the audio processor over the Q-multiplier is that it is, in fact, universal: The user simply plugs it into the receiver's speaker output.

The Mizuho AP-MI Audio Processor shown in Fig. 1 is typical of what can be done at moderate cost. Priced at \$51 from Gilfer Associates, Box 239, Park Ridge, NJ 07656, the model AP-MI uses almost pure textbook design to synthe-continued on page 74



Fig. 1

# TO GIVE AND RECEIVE.

You'll receive a rebate up to \$20 if you give dad a Bearcat. No-Crystal Scanner for Father's Day.

Get Dad into all the real excitement of scanning. Or get him a more sophisticated scanner. Either way, you'll get yourself a nifty rebate. Up to \$20.

**Get a \$10 Rebate on the Bearcat 210.** America's best selling Scanner Radio. The amazing 10 channel, 5 band crystalless Scanner that tunes in over 6000 frequencies with pushbutton ease. Features automatic search, selective scan delay, and more.

Get a \$10 Rebate on the Bearcat 211. America's midpriced, spaceage circuitry Scanner. Has 18 channel, 6-band capacity. Automatic search. Direct channel access. Dual scan speed. Automatic squelch. And digital clock. **Get a \$20 Rebate on the Bearcat 220.** The Scanner radio that tunes in FM public service frequencies—plus AM aircraft communications with pushbutton ease. Features automatic search.

Get a \$20 Rebate on the Bearcat 250. America's exciting, 50 channel synthesized Scanner. It searches, stores, remembers, and brings home live action. Dual scan speeds. Scan delay. Automatic squelch. Direct channel access. Every feature you want.

See your Bearcat Scanner dealer now, for the greatest gift you can give Dad. And get a rebate for remembering him so well this Father's Day\*



\*Rebate offer good on consumer purchases made between May 1, 1980 and June 30, 1980. Offer good only in U.S.A. Vold where taxed or prohibited by law. Restricted to one rebate per customer regardless of the number of scanners purchased.



Electra Company.
Division of Masco Corp. of Indiana.
300 East County Line Road.
Cumberland, Indiana 46229.

BEARCAT SCANNERS

#### BUILD A MASTERPIECE OF SOUND


percussion and sustain. Wersi's famous string orchestra and bass guitar. Exclusive Sound Computer for 32-128 "One Stop Sounds" (total organ presets). Transposer. And lots more.
Build your own masterpiece of sound. No technical knowledge required. Just follow the clearly illustrated, easy to understand instructions. Step by step. Choose from at least 10 models. (Also factory assembled.)
Send \$6.00 with coupon for your Wersi Demo-Package (LP with 104-page color catalog).

CIRCLE 10 ON FREE INFORMATION CARD

Wersi has combined select features of the electronic music field, added its own creations and years of research by top engineers and musicians, to produce an incomparable line of organs.

Space-age technology. True-to-life voicing with full drawbar system. Polyphonic

Wersi Electronics, Inc	Wersi Organs & Kits
Dept 21 1720 Hempstead Road	Dept 21 14104 E. Firestone Blvd
Lancaster, PA 17601	Santa Fe Springs, CA 90670
Enclosed is \$6.00 for a 104-page color catalog	my Demo-Package (LP with g.)
Name	
Address	
City	State Zip



**COMMUNICATIONS CORNER** 

continued from page 72

size a Q-multiplier for shortwave receivers. The filter is four series-connected 741 operational amplifiers in the standard notch-bandpass configuration—almost part-for-part out of a 'circuit cookbook.' The filter's output feeds an LM386 power-amplifier IC that drives a 2-inch speaker mounted in the top of a 5.5- × 1.5- × 4-inch plastic cabinet. The filter and power-amplifier IC are powered by a standard 9-volt battery, or by a 12-VDC external power source. A voltage regulator built into the device regulates the 12 VDC to the required 9 VDC.

A three-way switch determines the operating mode. One position is NOTCH, another is BANDPASS, and the third position is OFF, whereby power is turned off and the signal from the receiver is fed directly to the processor's speaker. The input to the processor is through a panel-mounted mini-jack. A second mini-jack is for an external speaker, which disables the processor's speaker when the connecting plug is inserted. Two LED's, which indicate the NOTCH and BANDPASS mode, also serve as the power-on indicators.

Two front-panel controls labeled FRE-QUENCY and BANDWIDTH determine the center frequency and the width of the notch or "peak." The FREQUENCY control can be tuned within the range of 400-4000 Hz.

As a general rule, the greatest effect is in the bandpass mode, where the processor is used to peak a desired signal, whether CW or voice. The notch filter is not as effective because it takes considerable fiddling with the controls to tune out an interference signal, beat, or whistle. That contracts with the bandpass mode that lifts the desired signal out of the general interference.

Of course, there are times when a notch filter is the only thing that will work, as when an interfering CW signal is many times stronger than the desired signal. Unlike the IF Q-multiplier that produces a very deep notch that can strip out almost all traces of a beat or whistle, the simplified audio processor has a moderately deep notch that passes a considerable amount of the interference. The notch contributes towards reception by eliminating *some* beat interference; the bandpass actually lifts the desired signal out of the interference.

While nothing is going to convert a budget- or moderate-cost shortwave receiver into a *gold-plated special* reminiscent of the tubed boat anchors of the 1950's, an audio processor is a relatively inexpensive way to add "selectivity" to lower cost receivers. Best of all it's truly *universal*; you just plug it in to any speaker or headphone output jack. R-E

When you Solder go "First Class" -- use Kester Solder.

Kester for a FREE Copy of "Soldering Simplified".

For valuable soldering information send self-addressed stamped envelope to

#### **ADVANCE IS PROUD TO INTRODUCE** The HITACHI Line of High Quality Oscilloscopes **All Hitachi Instruments** Are Backed by A Two-Year Warranty



#### Hitachi Oscilloscope V-302 DC-30MHz dual-trace

- 1. TV sync-separator circuit
- 2. High-sensitivity 1mV/div (5MHz).
- 3. Signal delay line
- 4. X-Y operation
- 5. Sweep-time magnifier (10 times)
- 6. Trace rotation
- 7. Z-axis input
- (Intensity modulation)

(Also available in single-trace)

- TV sync-separator circuit facilitates rapid video signal measurement.
- Extra-high sensitivity; vertical sensitivity of 1mV/div. now available.
- Built-in signal delay line for leading edge observation of quick-rising waveforms (V-301 and V-302).
- · X-Y operation very convenient for measuring phase difference of two waveforms.
- Sweep-time magnifier effective for precise measurement; sweep time magnifying 10 times with one-touch operation.
- Trace rotation system for easily adjusting bright-line inclination caused by terrestrial magnetism.
- Z-axis input provided-possible to use as CRT display.
- 0.2µs~0.2s-wide sweep range setting.
- One-touch shifting waveform slopes.
- Five modes of vertical deflection operation (Type V-152 and V-302).
- · Panel layout with color-coding of respective functions.


#### HITACHI V-302 & V-152

Put a proven Hitachi dual-trace oscilloscope on your bench for as little as \$695. Our V-152 15MHz model includes unprecedented sensitivity (1 mV/div.)...10X sweep magnification...front panel XY operation...trace rotation...Z-axis input...and more. Need greater bandwidth? Our V-302 model is the only 30MHz dual-trace scope with signal delay line priced under \$1000, with all the above features, to make your testing operations fast, easy, and accurate make your testing operations fast, easy, and accurate. Reliability is exceptional too. (As you'd expect from a manufacturer with over 20 years of experience "outscoping" the competition.) So exceptional, in fact, that Hitachi quality is backed by a 2-year warranty...the longest in the industry. Whether you use it for teaching or repairs, for video, audio, or computer testing, you can't find more scope for your dollar than at Hitachi. Call for more details.

V-152 15 MHz Dual Trace \$695\* ☐ V-302 30 MHz Dual Trace \$945\* \* Probes included.

Special Introductory Price Offer

Hitachi...The measure of quality.



#### Hitachi Oscilloscope V-152 DC-15MHz dual-trace

- 1. TV sync-separator circuit 2. High-sensitivity 1mV/div
- 3. X-Y operation
- 4. Sweep-time magnifier (10 times)
- 5. Trace rotation
- 6. Z-axis input (Intensity modulation)

(Also available in single-trace)



THE TEST EQUIPMENT SPECIALISTS

**TOLL FREE HOT LINE** 800-223-0474

54 WEST 45th STREET, NEW YORK, N.Y. 10036 212-687-2224



# RADIO-ELECTRONICS

#### Don't cut yourself out of a career as a two-way radio technician...

MTI offers the only training for professional FM two-way radio available. Qualified technicians are employed in government, industry, and public service. But training is your key.

You could cut out a career as a two-way radio technician by cutting out this coupon. We'll send you information on how you can learn more about this specialized field, at home.

Name Address \_\_\_\_ City\_\_ State/Zip \_\_



### Mobile Training


Box 735, Camp Hill, PA 17011 · U.S.A.

**CIRCLE 42 ON FREE INFORMATION CARD** 

#### Make Custom S-100 Boards EASY... with VECTOR 8800R2

- +Positive Photo Resist coating over 2 oz. copper on 2 sides.
- Accurate S-100 standard size (5.3 in. x 10 in.) with pre-etched gold contacts, 50 per side, 0.125 sp.
- 2 mylar sheets and strong etching bag supplied free with 8800R2.
- Expose with sunlamp No camera or darkroom needed.

copper free borders both sides



Simply expose board to film master image, etch and drill holes. Film may be photographically prepared or home-made using clear mylar supplied. Make circuit art work with Vector R407 rub transfer art work set (\$2.65) or use alternate stick on tape. If not available locally factory order-include \$3.00 shipping, U.S. only.

prices subject to change without notice




Sylmar, CA 91342

**CIRCLE 49 ON FREE INFORMATION CARD** 

#### radio products

More information on radio products is available. Use the Free Information Card inside the back cover.

BASE STATION ANTENNA, model Comet, is a 6-element antenna. Specifications include X21 power multiplication; 12.5-dB gain (34-dB frontto-back); 10-ft., 6-in. turn radius; 11-ft. × 6-in.



**CIRCLE 111 ON FREE INFORMATION CARD** 

boom length; 4-square-foot windload area; and adjustable VSWR to 1.1:1. List price: \$119.95.-Wilson Electronics Corp., P.O. Box 19000, Las Vegas, NV 89119.

WWVB RECEIVER, model LXK, is fixed tuned to receive WWVB, the frequency standard broadcast station. Three BNC output connectors provide the user with a 60 kHz carrier signal, a 100 kHz signal phase-locked to the carrier, and a



CIRCLE 112 ON FREE INFORMATION CARD

demodulated time code. All outputs are 9 volt peak-to-peak squarewaves. Features include an LED power indicator, an LED phase-lock indicator, a 1 microvoit signal sensitivity, 100 dB signal gain, a 90 dB AGC range, and a 230 Hz bandwidth. Instruction booklet comes with the unit. Price is \$99.50.-Elemek, Inc., 6500 Joy Rd., East Syracuse, NY 13057.

CB MICROPHONE, model 526T Series II Super Punch, is designed for compatibility with almost all CB transceivers. The unit can be connected to transcelvers with impedances of over 500 ohms and is equipped with a six-wire coiled cord and 3PDT switch arranged for universal compatability. Features include a dynamic element and transistorized preamp that runs for hundreds of hours on a 9 volt battery, a volume control, and a transmit/receive switch. Suggested retail price



CIRCLE 113 ON FREE INFORMATION CARD

\$58.32-Shure Bros., Inc., 222 Hartrey Ave., Evanston, IL 60204.

8-CHANNEL SCANNER, the Bearcat 5, is intended for those who are fascinated by the excitement of scanning radios but who may be reluctant to invest initially in a sophisticated synthesized scanner. The unit will receive eight channels in any mix of four bands (high and low VHF, UHF, and UHF "T" Public Service Bands). It will pick up police, fire, government, ham, transportation, and other services. In the scan mode it can automatically scan all 8 channels at the rate of ten



CIRCLE 114 ON FREE INFORMATION CARD

channels per second and has a lockout control to permit bypassing unwanted channels. Channel selection may also be made manually.

The Bearcat 5 features LED channel indicators, built-in speaker and telescoping antenna. Provision is made for an external speaker and antenna. The units operates on 117 volts AC and is UL-listed and FCC certified. Price, less crystals, is \$129.95.—Electra Company, P.O. Box 29243, Cumberland, IN 46229.

# COMPUTER BOOKS THAT TALK YOUR LANGUAGE ... FROM BEGINNER TO EXPERT.

Howard W. Sams is the source for the best and latest in computer technology. The world's leading authors. Clear,

computers. Informative and entertain	y illustrated for better comprehension ling. Titles for everyonefrom the novi	n. Actual programs for today,s persona ce to the hobbyist to the expert.
THE STARTERS  Entry-level books for the beginner can bring the novice up to a high level of knowledge quickly.  THE HOWARD W. SAMS CRASH COURSE IN MICROCOMPUTERS  The short-cut to understand microcomputers. Spend a few hours with this self-instructional course and gain a working knowledge of all aspects of microcomputers from fundamentals to operating systems, programming, peripheral equipment and much, much more. 264 pages. No. 21634. By Frenzel. \$17.50.	THE PROGRAMMERS  A computer is only as good as the software. Sams offers several books that explain programming and tell you how to develop, debug and test programs for your equipment.  PROGRAMMING & INTERFACING THE 6502, WITH EXPERIMENTS  Dr. De Jong has compiled 14 chapters of information and programs for 6502-based microcomputer systems. Experiments and examples are written so that a KIM, AIM or SYM system may be used to reinforce the material in each chapter. 448 pages, By	Z-80 MICROPROCESSOR PROGRAMMING & INTERFACING—2 VOLUMES. 800 pages. By Nichols, Nichols, & Rony. No. 21611. \$21.95.  INTRODUCTORY EXPERIMENTS IN DIGITAL ELECTRONICS AND 8080A MICROCOMPUTER PROGRAMMING AND INTERFACING—2 VOLUMES. 912 pages. By Rony, Larsen, & Titus. No. 21552. \$20.95.  A BEST-SELLER A TREMENDOUS VALUE!
MICROCOMPUTERS FOR BUSINESS APPLICATIONS  A microcomputer expert discusses the benefits of microcomputer systems for small business owners. Explains types of microcomputers available, points out pitfalls to avoid, and defines computer-related terms in easy-to-understand language. 256 pages. By Barden. No. 21583. \$8.95.	De Jong. No. 21651, 311,95.  HOW TO PROGRAM AND INTERFACE THE 6800  Discusses the internal structure, instruction set, and programming techniques for the 6800. Experiments demonstrate "real world" applications. By Staugaard. 432 pages. No. 21684, \$13.95.  DBUG: AN 8080 INTERPRETIVE  DEBUGGER	This is the most comprehensive reference available on all phases of computers and their applications. Contains over 22,000 definitions, acronyms, and abbreviations. 14 appendices. Hardbound. 944 pages. By Sippl & Sippl. No. 21632, \$29.95.  COMPUTER DICTIONARY & HANDBOOK (3RD EDITION)
A GUIDEBOOK TO SMALL COMPUTERS  If you are contemplating buying a small computer system for home or business, this book can save you time and trouble. Covers fundamentals of small computers including hardware and software. Includes information on manufacturers' warranties, service and a handy directory of small computer manufacturers. By Barden. No. 21698. \$5.95.	Covers program operation and how it's applied to program development and testing. 112 pages. By Titus and Titus. No. 21536, \$4.95.  6502 SOFTWARE DESIGN Tells how to program for the 6502 assembly language. 288 pages. By Scanlon. No. 21656. \$10.50.  8080/8085 SOFTWARE DESIGN—2 VOLUMES	THE LOGIC COOKBOOKS  LANCASTER'S COOKBOOK LIBRARY A famous resource for all electonics buffs who want to know what makes TILs, CMOS, and active filters cook—what they are, how they work and how to use them. By Don Lancaster, one of the most popular authors in the electronics industry.
GETTING ACQUAINTED WITH MICROCOMPUTERS Provides a complete working knowledge of microcomputer organization, opera- tion, and programming. 288 pages. By Frenzel. No. 21486, \$8.95  FUNDAMENTALS OF DIGITAL COMPUTERS (2nd ED.) Unravels the mysteries of computers and programming. 320 pages. By Spencer. No. 21534, \$9.95.	VOLUME 1 gives you an introduction to assembly language programming. 336 pages. By Titus, Larsen, Rony, & Titus. No. 21541, \$9.50  VOLUME 2 is a unique, one-of-a-kind computer science book for the design engineer. Written in Intel machine code. 352 pages. By Titus, Larsen, & Titus. No. 21615, \$9.95.  TWO-VOLUME SET No. 21659 ONLY \$17.50	TTL Cookbook No. 21035 CMOS Cookbook No. 21398 Active-Filter Cookbook No. 21168 \$10.50 Active-Filter Cookbook No. 21168 \$14.95 TOTAL LIST PRICE Less 15% Discount YOU PAY ONLY \$29.71  ORDER SPECIAL LIBRARY PACKAGE NO. 21707 AND SAVE!
INTRODUCTION TO MICROCOMPUT- ERS FOR THE HAM SHACK Gives the radio amateur an opportunity to be in the forefront of utilizing and de- veloping techniques in "com- putercations." 96 pages. By Helms. No. 21681, \$4.95.  LEARN ABOUT MICROCOMPUTERS, SAVE 10%AND GET A FREE GIFT!	TEA: AN 8080/8085 CO-RESIDENT EDITOR-ASSEMBLER. 256 pages. No. 21628. By Titus. \$8.95.  THE COMPUTER TECHNOLOGY LEADERS Even if you're an avid computer buff, rapidly changing technology makes it difficult to stay current. Sams has a	ORDER FORM HOWARD W. SAMS & CO., INC. 4300 West 62nd Street, P.O. Box 7092 Indianapolis, Indiana 46206 (317) 298-5400 Indicate quantity in boxes above and complete ordering information below.
THE COMPUTER PRIMER LIBRARY This 3-volume "starter" library was selected for the novice who wants to learn about microcomputers. Concepts. Programming. Computer graphics. Languages. Games. By Mitchell Waite and Michael Pardee—two of the leading authors in the field of computers.  MICROCOMPUTER PRIMER—368 pages of up-to-date facts on microcomputers and computer concept.  COMPUTER GRAPHICS PRIMER—Over 20 programs for creating your own video graphics (complex drawings, plans, maps, and schematics) on the new 6502-based personal computers.  BASIC PROGRAMMING PRIMER—Provides a working knowledge of BASIC, the most popular computer language today. Ex-	complete line of books and reference publications to help you keep abreast of the current state-of-the-art.  MICROCOMPUTER-ANALOG CONVERTER SOFTWARE & HARDWARE INTERFACING. Concepts and techniques of interfacing digital computers to analog devices. 288 pages. By Titus, Titus, Rony, & Larsen. No. 21540. \$9.50.  TRS-80 INTERFACING. 192 pages. No. 21633. By Titus. \$8.95.  INTERFACING & SCIENTIFIC DATA COMMUNICATIONS EXPERIMENTS. 160 pages. By Rony, Larsen, Titus, &Titus. No. 21546. \$5.95.	Sub Total  Add local sales tax where applicable
plains fundamentals, of BASIC, program	MICROCOMPUTER INTERFACING	Address

WITH THE 8255 PPI CHIP.

224 pages. By Goldsbrough. No. 21614. \$8.95.

Howard W. Sams & Co., Inc.

City\_

State\_

Prices subject to change without notice. All books available from Sams Distributors, Bookstores, and Computer Stores. Offer good in U.S. only. In Canada, contact Lenbrook Industries Ltd., Scarborough, M1H 1H5, Ontario, Canada.

Zip.

control, organization, additional

functions, variations, and includes a

3-VOLUME LIBRARY PACKAGE ONLY \$30.47—includes a FREE COPY of YOUR OWN COMPUTER—an introduction to

home computers. No. 21706

game program.

JUNE

# hobby corner

A 555-timer-based signaling and control circuit that can be used in a variety of applications.

EARL "DOC" SAVAGE, K4SDS, HOBBY EDITOR

THIS MONTH'S MAIN PROJECT IS À VERY flexible signaling and/or control device that can be used in a variety of ways. We'll look at several applications. The basic circuit is shown in Fig. 1.

Once again the old faithful 555 timer functions as a variable-frequency square-wave oscillator. On each half-cycle, one of the LED's lights—which one of them depends, of course, on whether output-pin 3 is positive or negative at that particular moment.

If you make one LED red and one

higher, persistence of vision makes it appear that both LED's are on continuously. You may notice that they are a bit dim but not enough to matter.

If switches and diodes are added as shown in Fig. 4, you have quite a signaling device. Close one switch and the green LED is on; close another and the red is on; close the third and both are on. If you place the LED's at a remote location, you can send at least three distinct pieces of information on the one wire.

There you have a few ideas for using

4.7K

5MEG

4.7K

5MEG

4.7K

1N914

180Ω

1N914

180Ω

FIG. 1

green, you have a model traffic light when the 555 is set for a very low frequency. (Remember that changing the value of capacitor C1 will move the frequency range up or down.) If you like, a capacitor of about 2000  $\mu$ F or so connected from ground to point A or B will remove the "snap-action" on and off either or both LED's.

Other devices can be controlled in phase with the lights by adding the circuit shown in Fig. 2. This 555 is a monostable oscillator that switches when the triggering line is connected to point A or B in Fig. 1. In turn, the relay pulls in and releases as the "traffic light" sequences.

Now the relay can be used to do such things as stop a model car or train when it approaches a red light. One method of accomplishing that is shown in Fig. 3. A section of rail is insulated and fed through the relay contacts. When the relay pulls in, power is removed from the isolated track and the car or train stops when it gets there. On the next half-cycle (green), power is restored and the model moves on.

Returning to Fig. 1 and the basic circuit, you know that the LED's are on alternately. If the frequency is made

TO CONTROLLED CIRCUITS

OR

B

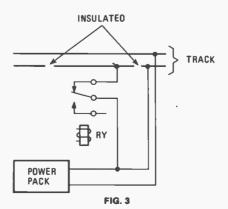
4.7K

4 8

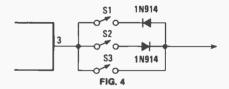
IN914

RY
(5V)

FIG. 2



the gadget. Let your imagination be your guide and see what you come up with. One more example: How about substituting relays for the LED's and using them to control stronger lights, motors, or whatever. I would be interested in hearing about applications you devise.



#### Desoldering

You may recall that there was an article on desoldering techniques, several months back. After its appearance, I received a letter from a manufacturer of desoldering equipment.

The company official, whom I'll call Mr. X, wrote that all the methods discussed in the article were abandoned long ago. No one—but no one—uses such archaic desoldering methods. He then went on to inform me of the up-to-date equipment they manufacture.

Well, let me see if I can correct my error with a couple of "notices."

Notice to commercial desolderers: In the event that you are using outdated methods, stop wasting your time. Read the various equipment catalogs. Invest \$300 or more with Mr. X or one of his competitors.

Notice to Mr. X: There are thousands upon thousands of electronic hobbyists out in the boondocks who build and occasionally unbuild (desolder) circuits. While your equipment is undoubtedly effective and efficient, we're in this thing for fun. For that purpose, we do not have available the kind of money your methods require. We'll stick with the cheaper, archaic methods that still work.

#### **Desoldering hint**

Arthur Coombs of Clinton, Ontario, Canada wrote to suggest another method of cleaning solder-filled PC-board holes. A large darning needle from the local variety store will do the trick. Simply heat the solder and stick the needle through. Only rarely will the solder stick to the needle, and even then a little heat will dislodge it.

Thanks, Arthur; I have used that method myself. It is easy if you push the eyeend of the needle into a wooden dowel to continued on page 86

# service clinic

# Conventional power-supply circuits that look very odd. JACK DARR, SERVICE EDITOR

IN PAST COLUMNS, WE HAVE DISCUSSED some of the newer DC power supplies. They work, but some of them seem to be a little too complex. The more parts used in a given circuit, the greater the chance of failure. (One of the designs uses 14 or 15 transistors.) Personally, the simpler the circuit, the better I like it.

Now, for a change, let's look at a couple of the more conventional DC power supplies. One is fairly new, the other pretty old. Both look just a bit unusual, but when you check them out you find they use familiar circuitry.

One is used in the Admiral K19-series of chassis. Figure 1 shows the circuit. At first glance, it looks pretty complicated—but let's follow the circuitry.

olas. The filtered output of the +290-volt DC line, also goes to the bottom end of the 110 VAC winding on the power transformer. Top end of the winding connects to diode D100 (another half-wave rectifier). The output of D100 is +400 volts. That is because the bottom end of this supply is "stacked" on top of the +290-volt line. The DC voltages add to provide the +400 volt output. The +400 volt line is dropped by a resistor to provide +340 volts. Note that the filter capacitors for the +400 volt line and the +340 volt line return to the +290 volt line, not to ground. That is where the "stacking" effect is obtained.

Every one of the circuits used here are conventional. We have worked with them

001 3W +400V SOURCE POWER TRANS 2.2K, 4W +340V SOURCE REC D100 110VAC FILTER 100µF 80µF 50µF CHOKE 117VAC-IN +290V SOURCE B + RECT 900 D102 150µF 200µF 350V .001 RECT 1KV +145V SOURCE D101 A .001. 100 uF C105 R101 175V 6.3VAC 250 uF RECT  $300\Omega$ D103 5W +135V SOURCE 100 µF R102 2.5K 15Ω 10W 001 150V 1KV +20V SOURCE 10W .0033 1MEG C108 + J105 25µF VOLTAGE REG. CABINET GROUND 25V D104 FIG. 1

The +145-volt supply comes straight off the AC line, through diode D103. Stock filtering is used to smooth out the supply. From that the +135-volt and +20-volt lines are taken, reduced by resistors.

The AC line also goes to C105, then to diodes D101 and D102. The two diodes and capacitor are connected as a stock half-wave voltage doubler. That produces the  $\pm 290$ -volt line.

Now, we come to a circuit that is not often found in a TV receiver, but which was quite common some years ago in many two-way radios, especially Motor-

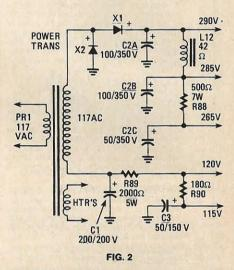
a long time. Any problems in here should be easy to find.

One of the possible faults listed in the Admiral News Letter shows the symptoms of weak video, retrace lines and very little control of brightness. Checking DC voltages reveals that the +400-volt line is quite low, somewhere around +310 volts. The +290-volt line will be normal. Cause: the 110 VAC winding on the power transformer is open.

Another one is "No video or sound but raster present." Cause of that can be an open resistor in the +135-volt line, such as R101 or R102. A shorted Zener diode,

D104, can also kill the +20-volt line. Hum-bars floating up through the picture can be caused by an open capacitor (C108) on the +20-volt line. Scope the +20-volt line and look for ripple or any signal.

In short, all of the circuits used here are conventional and so are the problems caused by defective components. The novelty is in the way they're all tied together, stacked, and so on. For testing, use the same old methods we've used for years.



The other power-supply circuit is from quite an old TV set, a model 362 Setchell-Carlson. Figure 2 shows this one. Here again we get different DC voltages. Before reading farther, look at the circuit and see if you can tell what it is. You've seen it many times, though it may not look familiar in this configuration.

This is a plain half-wave voltage doubler. However, it looks odd, because the input capacitor isn't in its usual place on the input of the two diodes. It's at the bottom of the transformer winding and returns to ground. The function of the capacitor is exactly the same as in the more familiar circuit. By isolating that point, they are able to get a +120-volt DC supply, without having to use big dropping resistors.

This circuit was sent in by a reader in New York. The complaint was that the power transformer ran very hot. The set worked perfectly but after about 15 minutes it got hot. All DC voltages checked OK. The reader also complained about resistor R88, running very hot; however, he said the drop across it was exactly 20 volts, which was correct. The resistor has

# COMPUTER BOOKS THAT TALK YOUR LANGUAGE ... FROM BEGINNER TO EXPERT.

Howard W. Sams is the source for the best and latest in computer technology. The world's leading authors. Clear, concise, easy-to-understand text. Fully illustrated for better comprehension. Actual programs for todays personal computers. Informative and entertaining. Titles for everyone ... from the novice to the hobbyist to the expert.

THE STARTERS  Entry-level books for the beginner can bring the novice up to a high level of knowledge quickly.  THE HOWARD W. SAMS CRASH COURSE IN MICROCOMPUTERS The short-cut to understand microcomputers. Spend a few hours with this self-instructional course and gain a working	THE PROGRAMMERS  A computer is only as good as the software. Sams offers several books that explain programming and tell you how to develop, debug and test programs for your equipment.  PROGRAMMING & INTERFACING THE 6502, WITH EXPERIMENTS Dr. De Jong has compiled 14 chapters of	Z-80 MICROPROCESSOR PROGRAMMING & INTERFACING—2 VOLUMES. 800 pages. By Nichols, Nichols, & Rony. No. 21611. \$21.95.  INTRODUCTORY EXPERIMENTS IN DIGITAL ELECTRONICS AND 8080A MICROCOMPUTER PROGRAMMING AND INTERFACING—2 VOLUMES. 912 pages. By Rony, Larsen, & Titus. No. 21552. \$20.95.
knowledge of all aspects of microcomputers from fundamentals to operating systems, programming, peripheral equipment and much, much more. 264 pages. No. 21634. By Frenzel. \$17.50.  MICROCOMPUTERS FOR BUSINESS APPLICATIONS  A microcomputer expert discusses the benefits of microcomputer systems for small business owners. Explains types of microcomputers available, points out pitfalls to avoid, and defines computer-related terms in easy-to-understand language. 256 pages. By Barden. No. 21583. \$8.95.	information and programs for 6502-based mlcrocomputer systems. Experiments and examples are written so that a KIM, AIM or SYM system may be used to reinforce the material in each chapter. 448 pages. By De Jong. No. 21651, \$11.95.  HOW TO PROGRAM AND INTERFACE THE 6800 Discusses the Internal structure. Instruction set, and programming techniques for the 6800. Experiments demonstrate "real world" applications. By Staugaard. 432 pages. No. 21684, \$13.95.  DBUG; AN 8080 INTERPRETIVE DEBUGGER	A BEST-SELLER A TREMENDOUS VALUE!  This is the most comprehensive reference available on all phases of computers and their applications. Contains over 22,000 definitions, acronyms, and abbreviations. 14 appendices. Hardbound. 944 pages. By Sippl & Sippl. No. 21632. \$29.95.  COMPUTER DICTIONARY & HANDBOOK (3RD EDITION)
A GUIDEBOOK TO SMALL COMPUTERS  If you are contemplating buying a small computer system for home or business, this book can save you time and trouble. Covers fundamentals of small computers including hardware and software. In- cludes information on manufacturers' warranties, service and a handy direc- tory of small computer manufacturers. By Barden. No. 21698. \$5.95.	Covers program operation and how it's applied to program development and testing. 112 pages. By Titus and Titus. No. 21536 \$495.  6502 SOFTWARE DESIGN Tells how to program for the 6502 assembly language. 288 pages. By Scanlon. No. 21656. \$10.50.  8080/8085 SOFTWARE DESIGN—2 VOLUMES	THE LOGIC COOKBOOKS  A famous resource for all electonics buffs who want to know what makes TLs. CMOS, and active filters cook—what they are, how they work and how to use them. By Don Lancaster, one of the most popular authors in the electronics industry.  TL Cookbook No. 21035 \$ 9.50
GETTING ACQUAINTED WITH MICROCOMPUTERS Provides a complete working knowledge of microcomputer organization, opera- tion, and programming. 288 pages. By Frenzel. No. 21486. \$8.95  FUNDAMENTALS OF DIGITAL COMPUTERS (2nd ED.)	VOLUME 1 gives you an introduction to assembly language programming. 336 pages. By Titus, Larsen, Rony. & Titus. No. 21541, \$9.50  VOLUME 2 is a unique, one-of-a-kind computer science book for the design engineer. Written in Intel machine code. 352 pages. By Titus, Larsen, & Titus. No. 21615, \$9.95.	CMOS Cookbook No. 21398 \$10.50 Active-Filter Cookbook No. 21168 \$14.95  TOTAL LIST PRICE \$34.95 Less 15% Discount 5.24 YOU PAY ONLY \$29.71  ORDER SPECIAL LIBRARY PACKAGE NO. 21707 AND SAVE!
Unravels the mysterles of computers and programming. 320 pages. By Spencer. No. 21534. \$9.95.  INTRODUCTION TO MICROCOMPUTERS FOR THE HAM SHACK.  Gives the radlo amateur an opportunity of in the torefront of utilizing and developing techniques in "computer cations." 96 pages. By Helms. No. 21681.  21681.  LEARN ABOUT MICROCOMPUTERS, SAVE	TWO-VOLUME SET No. 24659 ONLY \$17.50 TEA: AN 8080/8085 CO-RESIDENT EDITOR-ASSEMBLER. 256 pages. No. 21628. By Titus. \$8.95.  THE COMPUTER TECHNOLOGY LEADERS Even if you're an avid computer buff, rapidly changing technology makes it	ORDER FORM HOWARD W. SAMS & CO., INC. 4300 West 62nd Street, P.O. Box 7092 Indianapolis, Indiana 46206 (317) 298-5400 Indicate quantity in boxes above and complete ordering information below.
LEARN AB SIT A FREE GIFTI  10% AN' GET A FREE GIFTI  THE COPPUTER PRIMER LIBRARY  This 3-volume "starter" library was selected to the novice who wants to learn about mitocomputers. Concepts. Programming. Caputer graphics. Languages. Games. By Mitchell Walte and Michael Pardee—to of the leading authors in the field of emputers.  MICROCOMPUTER PRIME—368 pages of up-to-date facts on micoemputers and computer concept.  COMPUTER GRAPHICS PRIMER—Ov 20 programs for creating your own veo graphics (complex drawings. Phs. maps. and schematics) on the two 6502-based personal computers.  BASIC PROGRAMMING PRIMER—Provis a working knowledge of BASIC, the mapopular computer language today. Lepialis fundamentals, of BASIC, progran, control. organization, additional functions, variations, and includes a gome program.  3-VOLUME LIBRARY PACKAGE ONLY \$30.47—includes a FREE COPY of YOUR OWN COMPUTER—an introduction to home computers. No. 21706	difficult to stay current. Sams has a complete line of books and reference publications to help you keep abreast of the current state-of-the-art.  MICROCOMPUTER-ANALOG CONVERTER SOFTWARE & HARDWARE INTERFACING. Concepts and techniques of interfacing digital computers to analog devices. 288 pages. By Iitus, Titus, Rony, & Larsen. No. 21540, \$9.50.  IRS-80 INTERFACING. 192 pages. No. 21633. By Titus. \$8.95.  INTERFACING & SCIENTIFIC DATA COMMUNICATIONS EXPERIMENTS. 160 pages. By Rony, Larsen, Titus, & Titus. No. 21546, \$5.95.  MICROCOMPUTER INTERFACING WITH THE 8255 PPI CHIP. 224 pages. By Goldsbrough, No. 21614, \$8.95.	ordering information below.  Sub Total

# RADIO-ELECTRONICS

# service clinic

# Conventional power-supply circuits that look very odd. JACK DARR, SERVICE EDITOR

IN PAST COLUMNS, WE HAVE DISCUSSED some of the newer DC power supplies. They work, but some of them seem to be a little too complex. The more parts used in a given circuit, the greater the chance of failure. (One of the designs uses 14 or 15 transistors.) Personally, the simpler the circuit, the better I like it.

Now, for a change, let's look at a couple of the more conventional DC power supplies. One is fairly new, the other pretty old. Both look just a bit unusual, but when you check them out you find they use familiar circuitry.

One is used in the Admiral K19-series of chassis. Figure 1 shows the circuit. At first glance, it looks pretty complicated—but let's follow the circuitry.

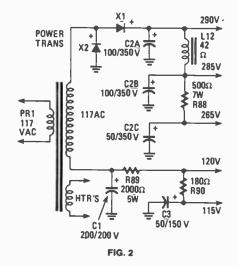
olas. The filtered output of the +290-volt DC line, also goes to the bottom end of the 110 VAC winding on the power transformer. Top end of the winding connects to diode D100 (another half-wave rectifier). The output of D100 is +400volts. That is because the bottom end of this supply is "stacked" on top of the +290-volt line. The DC voltages add to provide the +400 volt output. The +400 volt line is dropped by a resistor to provide +340 volts. Note that the filter capacitors for the +400 volt line and the +340 volt line return to the +290 volt line, not to ground. That is where the "stacking" effect is obtained.

Every one of the circuits used here are conventional. We have worked with them

D104, can also kill the +20-volt line. Hum-bars floating up through the picture can be caused by an open capacitor (C108) on the +20-volt line. Scope the +20-volt line and look for ripple or any signal.

In short, all of the circuits used here

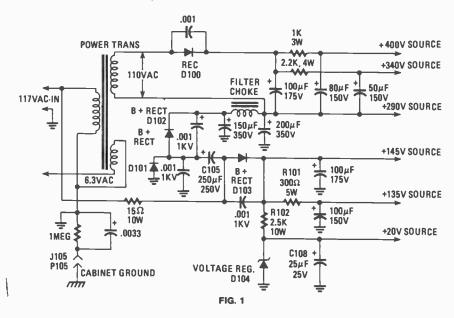
In short, all of the circuits used here are conventional and so are the problems caused by defective components. The novelty is in the way they're all tied together, stacked, and so on. For testing, use the same old methods we've used for years.



The other power-supply circuit is from quite an old TV set, a model 362 Set hell-Carlson. Figure 2 shows this one. Here again we get different DC voltages. Before reading farther, look at the circuit and see if you can tell what it is. You've seen it many times, though it may not look familiar in this configuration.

This is a plain half-wive voltage doubler. However, it looks odd, because the input capacitor isn'in its usual place on the input of the two diodes. It's at the bottom of the ransformer winding and returns to gsund. The function of the capacitor i exactly the same as in the more fanliar circuit. By isolating that pois, they are able to get a +120-volt Di supply, without having to use big dropping resistors.

This circuit was sent in by a reader in pw York. The complaint was that the pw York. The complaint was that the pw York transformer ran very hot. The set worked perfectly but after about 15 minutes it got hot. All DC voltages checked OK. The reader also complained about resistor R88, running very hot; however, he said the drop across it was exactly 20 volts, which was correct. The resistor has



The +145-volt supply comes straight off the AC line, through diode D103. Stock filtering is used to smooth out the supply. From that the +135-volt and +20-volt lines are taken, reduced by resistors.

The AC line also goes to C105, then to diodes D101 and D102. The two diodes and capacitor are connected as a stock half-wave voltage doubler. That produces the +290-volt line.

Now, we come to a circuit that is not often found in a TV receiver, but which was quite common some years ago in many two-way radios, especially Motor-

a long time. Any problems in here should be easy to find.

One of the possible faults listed in the Admiral News Letter shows the symptoms of weak video, retrace lines and very little control of brightness. Checking DC voltages reveals that the +400-volt line is quite low, somewhere around +310 volts. The +290-volt line will be normal. Cause: the 110 VAC winding on the power transformer is open.

Another one is "No video or sound but raster present." Cause of that can be ar open resistor in the +135-volt line, suc. as R101 or R102. A shorted Zener diode

a voltage drop of 20 volts across it to develop the +265-volt supply from the +285-volt line.

I told him that in a lot of the older TV sets, including some of the old RCA color sets, the power transformer did run quite hot. I suggested cooking the set for several hours and if it didn't have any smoke or smell, send it home! After all, it had probably been working like that for many years! What might seem to be excessive heating might just be "the nature of the brute."

Problems in this circuit should be easy to pin down; low DC voltages, possible open input filter; open diodes, and so on and on.

There you have it. Perfectly ordinary circuits, once you trace them out.

The reader also wondered where he could get a replacement power transformer since the company had been out of business for so long. Looking at it, this is just a plain 1:1 isolation transformer! Secondary voltage is 117 VAC. The heaters could be supplied by a small filament transformer tacked on somewhere, in case of need.

# service questions

#### **VERY LOW HIGH VOLTAGE**

I can only get 5kv of high voltage on this Heathkit model GR-681. The focus voltage is also very low. I've checked everything I can think of. Any help you can give will be useful.—H.S., Euclid, OH.

1 suggested he perform standard tests for this type of problem.

He wrote: "I tried all the things you suggested before I wrote, and I finally found it. The .01  $\mu$ f spark-gap capacitor on the control grid of the 6BK4 high voltage regulator turned out to be very leaky. I hadn't suspected the regulator. Thanks just the same."

#### **NO COLOR**

I can't get any color at all on a Philco 19KT40B. I can get a white screen by setting the screen controls. What's going on?—R.P., Methuen, MA.

With these symptoms, you are probably losing the color signals somewhere in the bandpass amplifiers. Feed a color-bar signal into the input, and then scope the 1st bandpass amplifier stage. Look for the typical comb pattern. If it's there, go on and run it down through the other stages till you get to the demodulator input. Somewhere in there you are losing all of this signal. The scope will tell you where it's stopping. By the way: if you can get comb signals through the bandpass, but still no colors on screen, check coloroscillator IC91. Check for the normal +12.58 volt supply on pin 8. If this is OK, check all other DC voltages. If these are off, replace this IC. We've had some problems with it. Subs in several replacement lines—RCA, Sylvania, etc.

#### MORE BRADFORD PROBLEMS

The vertical linearity control in this Bradford 57141, or C-WES57141, chassis V-2487-7, is burnt up. I can't find a Photofact schematic on it. Can you help? J.O., Winthrop. ME.

More people made Bradfords than any other known name. However, in a few cases, we can get something. You're one of the lucky ones! This was built by Westinghouse; Sams Photofacts list this in 812-4. The V/Lin control is a 10-megohm unit. Key clue here is that Westinghouse part number, "V-2487-7".

#### **CROSSOVER DISTORTION**

This model TEC S-15 power amplifier has a bad distortion problem. I've replaced the output transistors with ECG-121's. The trouble seems to be crossover distortion; I can't quite get a handle on it.—H.H., Baltimore, MD.

Crossover distortion is almost always in the output stage and is due to mismatched transistors or a bias problem. Since you used identical transistor types here, this leaves the bias problem. Check all the bias diodes that are used. These determine the bias on the output stage; if they're bad, away you go! In this case a diode similar to an ECG-109 should work. Bias diodes should be made of the same material as the transistors. From the DC voltages given, this component seems as if it should be a germanium diode; it shows 0.2-volt drop. If the drop was 0.8 volt, the diode would be made of silicon.

(Feedback: "This worked! The ECG-109 seems to do nicely.")

#### **OLD TUBE TYPE**

I've gotten an old Philco Type 60-121, and I need a No. 75 tube for it. Do you have any idea where one could be found?—S.A., Framingham, MA.

Not definitely; check with antique radio dealers, etc. If you can find a type 6Q7, this is an exact duplicate with an octal base. You can use an adaptor or change the socket. Another solution is a 6SQ7, which is a 6Q7 in a single-ended base. Specs identical.


## CALTEX IC'S FOR SMALL CALCULATORS

Roger Doering of Lakewood, CO. writes back: "I asked you about a Caltex IC for a calculator. You did not find anything on it (He's right! I hunted everywhere.) I did locate a source, if anyone else wants to mess with these things.

International Electronics Unlimited, 225 Broadway, Jackson, CA 95642, has the CT5001, CT5005 and CT7001 IC's. I hope I don't get any more of these little monsters. I was trying to fix this calculator one for a friend!"

Thanks very much, Roger.

R-E



# NOW—the best in Electronics training can cost you less—

No school, large or small, gives you better electronics training than E.T.I. Nor, at a fairer price. Compare quality, price, service, background. ETI has been training men & women for entry into or advancement in electronics since 1909, utilizing educational techniques of RCA and Sylvania. Only ETI combines Autotext programmed learning, "listen & learn" cassettes and "hands-on" projects designed for learning at home, quickly, easily. Wide course choice.



SEND TODAY for all new FREE catalog or for faster service, use the toll free telephone number below, day or night. No obligation—no salesmen will call.



ELECTRONICS TECHNICAL INSTITUTE FOUNDED 1909 153 W. Mulberry St., Dept. 20060 Lancaster, Ohio 43130

	FOR FASTER SERVICE -
, =	TELEPHONE FREE 24 HRS A DAY
	1 800 621 5809
_	Illinois residents - 800 972 585

		Illinois residents - 800 972	5858
ì			
	ETI Home Str 153 W. Mulb	udy, Dept. 20080 perry, Lancaster, Ohio 43130	

•	100 M. Milibella, Palicazier, Ollio 40100
	Please rush FREE catalog on electronics oppor-
	tunities, and training. I'm interested in
Ī	☐ Basic ☐ Career ☐ Specialized Advanced
	NO SALESMAN IS TO CALL ON ME, EVER.
	Name
	Address

Ohio Registration NO. 0683H

CIRCLE 59 ON FREE INFORMATION CARD

JUNE 1980

# new products

More information on new products is available. Use the Free Information Card inside the back cover.

VOLTAGE TESTER, Circultracer, is designed for testing both voltages from 0-500, and the continuity of circuits. The signal lamp is located at the working tip so you can keep eyes on work while

CIRCLE 151 ON FREE INFORMATION CARD

testing a series of points. Kit includes all test accessories and instructions and comes in a compact box. Suggested retail price is \$12.96.—

Desco Industries, Inc., 351 F Oak Pl., Brea, CA 92621.

UNIVERSAL COUNTER-TIMER, model 5001, performs five functions: frequency-counting, period and multiple-period averaging, time interval and multiple-time-interval averaging, frequency ratio, and unit counting. The 5001 has an 8-digit LED display and can be operated from either



CIRCLE 152 ON FREE INFORMATION CARD 105-130 VAC or 210-250 VAC. It is well-suited to applications in radio, data, and telecommunications; research and development; physical, chemical, and medical laboratories; quality control; industrial and process control; education and instruction; audio, recording studio, and nigh fidelity; and servicing. Suggested list price is

\$360.—Global Specialties Corporation (formerly Continental Specialties Corporation), 70 Fulton Terrace, New Haven, CT 06509.

TELEPHONE DIALER, the Phone Controller, operates with either Touch-Tone or rotary-dial telephone circuits and can store up to 30 different 16-digit numbers (expandable). It is quickly and easily programmed. Among its numerous features are: built-in speaker to permit on-hook dial-



CIRCLE 153 ON FREE INFORMATION CARD

Ing, automatic redial (up to 14 tries), hold control, and the ability to output rotary-dial-type pulses from a *Touch-Tone* keypad. The *Phone Controller* 

# Price Without Sacrifice.



#### HITACHI V-302 & V-152

Put a proven Hitachi dual-trace oscilloscope on your bench for as little as \$695. Our V-152 15MHz model includes unprecedented sensitivity (1 mV/div.)...10X sweep magnification...front panel XY operation...trace rotation...Z-axis input...and more. Need greater bandwidth? Our V-302 model is the only 30MHz dual-trace scope with signal delay line priced under \$1000, with all the above features, to make your testing operations fast, easy, and accurate. Reliability is exceptional, too. (As you'd expect from a manufacturer with over 20 years of experience "outscoping" the competition.) So exceptional, in fact, that Hitachi quality is backed by a 2-year warranty...the longest in the industry. Whether you use it for teaching or repairs, for video, audio, or computer testing, you can't find more scope for your dellar than at Hitachi. Write for more details.

# Hitachi...The measure of quality.

- V-152 15 MHz Dual Trace . . . \$695\*
- V-302 30 MHz Dual Trace . . . \$945\*
  - \*Probes included.



Hitachi Denshi America, Ltd 175 Crossways Park West Woodbury, NY 11797 (516) 921-7200 continued from page 81

has an LED readout showing either the number being entered or dialed, the time of day, or the elapsed-time when a call is in progress. A unique security feature will make the unit "growl" and produce "horrendous noises" If an unauthorized party attempts to make use of it. A backup battery keeps the memory and clock functions alive in the event of power failure. Suggested retail price for the *Phone Controller* is \$99.95.—Dictograph Manufacturing Corporation, 89 Glen Cameron Road, Thornhill, Ontario L3T 1N8, Canada.

**AUTOMOTIVE ENGINE ANALYZER**, *model CM-1550*, handles several tune-up measurements, including dwell for 4-through-8-cylinder engines, RPM to 10,000 in two ranges, DC voltage to 200



**CIRCLE 50 ON FREE INFORMATION CARD** 

volts in two ranges, resistance to 2 megohms in three ranges, and direct current to 20 amperes. With the optional CMA-1550-1 Shunt Accessory, the CM-1550 will also measure starting current and battery charging/discharging current, up to 400 amperes. All readings are shown on large LCD digits. Power is supplied by a 9-volt battery

(not included), eliminating the need for external power connections. The inductive pickup for the RPM readings is attached to any spark plug wire. Thermal insulation on attachment leads resists melting or burning under high-heat conditions. The unit can be assembled in just two or three evenings. Mail-order price for the CM-1550 kit is \$94.95, while the CMA-1550-1 Shunt Accessory sells for \$13.95. All prices are FOB Benton Harbor, MI.—Heath Company, Benton Harbor, MI 49022.

AM RADIO, Bloke's Radio Cap, is a hat that cleverly conceals a portable transistor radio and lets you listen to music, news, etc., while sunning at the beach, jogging, hiking, bicycling, or even while working. The radio is powered by a single 9-volt battery (not included). Sound comes



**CIRCLE 154 ON FREE INFORMATION CARD** 

through an earpiece, which may be hidden in a secret pocket when not being used. Volume control and tuning knob are disguised as buttons. Bloke's Radio Cap, designed in England, is made of 100% pure cotton blue denim, and has an expandable headband so one size fits all. Price is \$10.95 plus 75 cents for postage and handling.— Edsujo Inc., 3716 Waverly Ave., Seaford, NY 11783

HAND-HELD DMM, the LX 304, features an easy-to-read, half-inch high, 3½ digit LCD display; automatic polarity; zero and overrange indication; and half-year battery life in normal use. Other features of the meter include an automatic



**CIRCLE 155 ON FREE INFORMATION CARD** 

decimal point, built-in low-battery indicator, diode and transistor testing capability, and 0.5% accuracy on DC volts ranges. Suggested retail 
price for the LX 304 is \$89.95.—The Hickock 
Electrical Instrument Company, 10514 Dupont 
Ave., Cleveland, OH 44108. R-E



Stereo . . . Eleven Bands Per Channel • Extremely Low Noise & Distortion • LED Peak Indicators • Center Detent ("flat") sliders • Built-in "record" Switching • Line and Microphone Level Inputs/Outputs • Regulated Power Supply • Fully Guaranteed • Horizontal or Vertical Cabinets • Kit or Fully Assembled • Plus Much, Much More!

Absolutely equals or exceeds overall performance and features of any graphic equalizer made today!

1723	AARON-GAVIN INS I Corla Avenue		
assemb	ieu equalizera al 3200.00, p.j	o.d	
California re-	equalizer kits at \$120.00, p.j sidents include 6 sales tax		at) Uvertical (up righ Charge orders accepte
Calitornia re-		Visa & Master	Charge orders accepte




127 Spencer Place, Mamaroneck, N.Y. 10543

# computer products

More information on computer products is available. Use the Free Information Card inside the back cover.


MEMORY BOARD, 32K static RAM board, is S-100 bus-compatible, has a 300-ns access time and features extended addressing (or bank switching) and 9 voltage regulators. The board includes a phantom line for memory disable, useful in bootstrapping operations. The board is also



CIRCLE 121 ON FREE INFORMATION CARD

available in 16K configuration, allowing for future expansion. The operating manual contains a parts list, schematic and test routines. The boards are assembled and factory-tested; the 32K board is priced at \$625; the 16K configuration is \$390.-Tarbell Electronics, 950 Dovien Pl., Carson, CA 90746.

I/O INTERFACE, IF-1, is designed to interface ICTM-1 IC tester module with S-100 bus-compatible computers. Available as a kit or assembled, the IF-1 can also be used as a general-purpose I/O card for small-business applications requiring up to 16 output and 8 input lines. The IF-1 pro-



CIRCLE 122 ON FREE INFORMATION CARD

vides two buffered 8-bit output ports and 1 buffered 8-bit input port; jumper-selectable address coding; separate 10-pin connector for +5V regulated and +8V, +16V, -16V unregulated S-100 bus power supplies. Prices: kit, \$89.95; assembled. \$119.95.-Pragmatic Designs, Inc., 711 Stierlin Rd., Mountain View, CA 94043

COLOR GRAPHICS GENERATOR/CONTROL-LER, the Electric Crayon, interfaces with the TRS-80 microcomputer. It may also be used with other computers or with a parallel ASCII keyboard. Designed to generate color displays on either a standard TV set or monitor, the Electric Crayon has 10 display modes including an alphanumericsemigraphics mode, a second, higher-density, semigraphics mode, and eight additional graphics modes. Up to eight colors may be generated. Resolution is up to 256 X 192 picture elements. A full 64-character ASCII subset is also included.

The Electric Crayon is actually a complete, selfcontained, control computer with its own operating system and with provision for 1K of add-on RAM, for EPROM to extend the existing EGOS




CIRCLE 123 ON FREE INFORMATION CARD

operating system and a second dual bidirectional 8-bit port.

The Electric Crayon, with the EGOS operating system, 1K of RAM and a comprehensive user's manual which contains instructions and a description of the system, an assembly-language listing of EGOS, and listings of demo programs in BASIC, sells for \$249.95.

Options available include: color-graphics programs in BASIC on minidiskette, a 34-conductor cable to connect to the TRS-80 printer port, addon RAM and a sketching pad for graphics design.-Percom Data Company, 211 N. Kirby, Garland, TX 75042.

PARALLEL/SERIAL I/O BOARD, THE 8P2SM, Is an S-100 board that combines 8 parallel ports (Including handshaking operations) with 2 serial input and 2 serial output ports. Available baud rates range from 27.5 to 307.2K. One set of serial ports can be configured for TTL or full RS-232



CIRCLE 124 ON FREE INFORMATION CARD

operation, and the other set can be operated as TTL or a full duplex modem in the answer or originate modes at a 300 baud data rate. The doublesided, plated-through board is solder-masked on both sides, has gold-flashed edge connectors and measures 5.50 X 10 inches. Full documentation is included. Prices: kit, \$149; assembled, \$199.-MicroDaSys, P. O. Box 36051, Los Angeles, CA 90036.

COLOR RECEIVER/MONITORS, VM-1300 and VM-1900, feature the latest in Integrated circultry, a quick-start in-line picture tube with slotted mask and black matrix for sharp contrast and bright colors, AFT and automatic gain control. Receiver or monitor mode is switch selectable. In the monitor mode, the sets accept standard com-

#### Get A GNOME

the original micro-synthesizer

Every day more people discover that PAIA's GNOME is the most versatile, cost effective special effects device on the market today.

John Simonton's time-proven design provides two envelope generators, VCA, VCO and VCF in a low cost, easy to use package. Use alone with it's built in ribbon controller or modify to use with guitar, electronic piano, polytonic keyboards, etc.

The perfect introduction to electronic music and best of all, the Gnome is only \$59.95 in easy to assemble kit form. Is it any wonder why we've sold thousands?




) Send GNOME MICRO-SYNTHESIZER Kit (\$59.95 plus \$2.00 postage) GNOME MICRO-SYNTHESIZER (Fully Assembled) \$100.00 plus \$2 postage Send FREE CATALOG address \_ state \_ card no. Dept. 6 R (405) 843-9626 Dept. o N 1020 W. Wilshire Blvd. Oklahoma City. OK 73116

CIRCLE 19 ON FREE INFORMATION CARD



continued from page 83

posite video. Looping inputs (with switchable 75-ohm termination) are provided to allow linking of multiple sets. A separate audio input is also provided. The units are Intended for Broadcast, Industrial, Educational, Computer, and Home applications. They can be used with color VTR's,



#### **CIRCLE 125 ON FREE INFORMATION CARD**

cameras, and computers such as the Apple that output an NTSC color-video signal. Prices: Model VM-1300 (13-inch), \$449; Model VM-1900 (19-inch), \$575. Add 6% California sales tax where applicable and allow \$15 for shipping within the continental United States.—V.A.M.P. Inc., 1617 El Centro Ave., Suite 19, Los Angeles, CA 90028.

ELECTROSENSITIVE MATRIX PRINTER, the ESP40, features medium-speed, silent operation. Capable of unattended operation and integration with computers, it is a modular unit that can be built into a variety of test equipment. Because it can operate from a twelve-volt power supply, it is especially suited to mobile applications for police, fire, utility, and military users. The British-pro-



**CIRCLE 126 ON FREE INFORMATION CARD** 

duced ESP40 printer is currently being used in the United Kingdom for monitoring telephone exchange equipment, industrial processes, and for various digital plotting operations. The device is primarily used as a 40-character alphanumeric printer, but has options for other print fonts. The ESP40 is typically \$5-600 in single-unit quantities.—Rank Numbering Machines, Inc., 411 E. Jarvis Avenue, Des Plaines, IL 60018.

A NEW S-100 MAGAZINE, S-100 Microsystems, is directed specifically toward users of S-100 microcomputer systems. It will serve as a forum on S-100 hardware and software. Every issue of S-100 Microsystems will bring the latest in the S-100 world—news, rumors, letters to the editor, newsletter columns, new products, book reviews, etc.

The publication will be edited by Sol Libes, a pioneer in the field of personal computer systems.

S-100 Microsystems will be published six times a year. A sample copy is \$2. Subscriptions are \$9 for one year, \$17 for two years, \$23.50 for three years, prepaid U.S.A. Canada is \$12 per year and foreign \$23 per year (add \$14 for Air Mail). To

subscribe, or for more information, write: S-100 Microsystems, Box 1192, Mountainside, NJ 07092.

ALL-IN-ONE COMPUTER, the H89, includes two Z80 microprocessors, floppy-disk storage, smart video terminal, heavy-duty keyboard with numeric pad and 16K RAM (expandable to 48K).

The H89 runs programs written in Benton Harbor BASIC, Microsoft BASIC and Assembly Language. The system is especially well-suited to the heeds of both home and the small office.

Two Z80 microprocessors mean that terminal and computer can act independently of one-another and process data faster than most desk-top units that have only one microprocessor.



CIRCLE 127 ON FREE INFORMATION CARD

The computer features a 12-inch diagonal display capable of displaying 24 lines of 80 characters. Lower-case letters have full descenders. There is also a special-purpose 25th line.

Each 51/4 Inch diskette offers 100K of storage. Accessory interfaces permit communication with printers, cassettes or time-share systems. All communication is EIA RS-232. Price is \$1,695 (kit) and \$2,895 (assembled).—Heath Co., Benton Harbor, Michigan 49022.



continued from page 50

Using the templates given in Fig. 6. cut a piece of sheet aluminum to form the enclosure and heatsink—use whatever gauge stock you think appropriate. Drill the holes. Bend the four sides into place and then bend the two mounting flanges outward and parallel to the surface. Install a rubber or plastic grommet in the feed through hole. Using a piece of cardboard, make a potting form to keep the area where the heatsink is to mount clear (see Fig. 7). Fill the container about a quarter full of a silicon potting compound such as RTV. Slosh it onto the walls and let it cure. At that point you have a case with a rubber-insulated cradle. Place the PC board into the cavity; feed the wires through the grommet. Using two metal screws, fasten the case to the heatsink (one should use silicon heatsink grease at the interface, see Fig. 7). Cut a piece of plastic tubing, such as a soda straw, to form a channel for external adjustment of the trimmer. Place one end of the tube over the screw end of the pot and the other to the exit hole. Seal off those two ends with some of the potting compound-make sure that none gets inside of the tube. After the tube is secure, fill the cavity with potting compound to submerge the board, and let it cure. On the wires-which should be colorcoded-solder a connector that will interface to your auto's electrical system. Either obtain one from your local automotive parts store or use the connector from your old regulator if possible.

Install the unit on your car as shown in Figs. I and 8. Adjust the voltage to the level recommended by your auto's service manual. During the summer you can lower the level to reduce the boiling off of your battery's water; during the winter it can be increased to aid in coldmorning starting. My first regulator has operated without any problems for about three years and a prototype for this design has been in operation now for about a year.


#### Changes for pulled-up field

The less-often-used pulled-up field alternator (Fig. 1-b) uses a simpler voltage regulator. Its circuit is shown in Fig. 9 and components layout in Fig. 10. Note that the phase-inverter pair (Q1 and Q2) has been eliminated and the PNP Darlington-pair driver transistor, Q3, has been replaced by Q4, an NPN type. Construction and installation follow the steps just outlined. No matter which version of the voltage regulator your car requires, you can expect it to give years of reliable service and, having built one for automotive use, you'll probably find several other batterycharging applications for this versatile regulator.

Put Professional Knowledge and a

## COLLEGE DEGREE

in your Electronics Career through



by correspondence, while continuing your present job. No commuting to class. Study at your own pace. Learn from complete and explicit lesson materials, with additional assistance from our home-study instructors. Advance as fast as you wish, but take all the time you need to master each topic.

The Grantham electronics degree program begins with basics, leads first to the A.S.E.T. degree, and then to the B.S.E.T. degree. Our *free* bulletin gives complete details of the program itself, the degrees awarded, the requirements for each degree, and how to enroll. (We are located at 2500 S. LaCienega Bl., Los Angeles, Calif.) Write to our mailing address shown below for Bulletin R-80

Grantham College of Engineering P. O. Box 35499 Los Angeles, California 90035

Worldwide Career Training thru Home Study

# Satellite TV Reprints

To order your 36-page booklet containing complete reprints of all seven articles in the series on Backyard Satellite TV Receivers by Robert B. Cooper, Jr., complete the coupon below and enclose it with your check or money order for \$6.00.

We will ship your reprint, postpaid in U.S. and Canada, within 6 weeks of receipt of your order. All others add \$3. for postage. New York State residents must add 48¢ sales tax.

Radio-Electronics Satellite TV Reprints 45 East 17th Street New York, NY 10003		
I want reprints (I have enclosed \$ must add 48c sales	. NY State	h, postpaid e residents
(Name)	_	
(Street Address)		

(City)

# WHAT'S NEW IN HOME ELECTRONICS?

Find out in the latest Heathkit Catalog. It's filled with exciting kits in every price range, all easy to assemble, all at build-it-yourself savings.

Discover the fun you and your family can have building your own home computer, stereo system, color TV. Discover the

Healfikit

(Zip)

CL-724B

pride of saying, "I built it myself." It's easier than you think.

Send today for your FREE Heath-kit Catalog.

# Heathkit

If coupon is missing, write Heath Co., Dept. 020-662, Benton Harbor, MI 49022


		$\overline{}$	_						
,	Ca	nd	Fo	- ED	EE	Cata	loa	Toda	vI:
	JE	"	ru	rrn		Cata	ıvy	1000	y.
	Sei	nd t	o: F	leath	Co	. Dept	020	-662.	
						49022		,	


Send my free Heathkit Catalog now. I am not currently receiving your catalog.

l	Name
ŀ	Address
l	
l	
Ц	City State
	City State

85







Clip and Mail Coupon Today to: Edmund Scientific Co, Dept. 2020, EH12 Edscorp Bldg., Barrington, N.J. 08007 No. 156 \*1980 Edmund Scientific Co.





#### **HOBBY CORNER**

continued from page 80

serve as a handle. A "pin vise" makes a good handle, too. (Now, can't you see a commercial outfit doing that!)

#### Help

Russ Lane of Fairfield, Iowa, is looking for information about building a "negative ion generator." If you have any information, send it to "Doc" Savage at Radio-Electronics, 200 Park Ave South, New York, NY 10003.

#### Memory, Memory

John Gregory of Chicago sent along an interesting inquiry. He points out that thousands of hobbyists must have upgraded their TRS-80 computers from 4K to 16K with one of the available kits. I suspect that he is entirely right because that is one of the very first things I did to my own TRS-80.

John goes on to say that there are all those good 4K dynamic memory IC's lying around unused. He has been unable to find schematics or whatever for using those IC's. Well, John, I don't recall anything like that either. I'll pass the thought along and perhaps we can arrange for an article or two.

In the meantime, if any of you other readers have anything you have worked out, I'll pass it along to John. Those IC's could be used for additional RAM, buffer memory, message storage, and a host of other things.

#### PC board repair

If you have ever removed a defective part from a PC board, you know that great care is required or the board may be damaged.

Pace Inc. (9329 Fraser St., Silver Spring, MD 20910) has a repair system that makes such damaged single- or double-sided boards as good as new. Their Cir-Kit Selector Pack (No. 6993-0037) contains the special tools required and a selection of supplies for repairing pads, tracks, and even plated-through holes.

The Pace system is not difficult to use, if you follow instructions. All you need supply is solder, iron, and perhaps a small drill. I can find no reason to question the claim that the repaired board is as good as the original. Certainly, the repair is sturdy and functional.

The same system can be used to modify existing PC boards. Assuming that there is space to do so, you can easily make provision for one or more additional components—even an entire amplifier stage or whatever.

The single disadvantage for the hobbyist is the initial cost of the kit (about \$65) but you only need to buy the tools that first time. If you have, or foresee, many repairs, it's worth it; but if you have only one repair to make, on rare occasion, it may be better to stick with jury-rigging your repairs.

continued from page 65

of recording level. The simple statement regarding harmonic distortion of a PCM audio processor/ VCR combination doesn't quite tell the complete story either. For example, if you were to try to record a low-frequency squarewave using even the best open-reel analog tape recorder, during playback you would get something like the patterns shown in Fig. 8. Try the same experiment with a PCM/VCR combination and results would be as shown in Fig. 9. Such other aberrations as modulation noise (caused by inconsistent or wavering speed of analog tape decks) and IM distortion, seldom mentioned in discussing analog tape machines but very much a factor in determining quality of reproduced sound, are also virtually gone with PCM recording.

#### The EIAJ format

To make the PCM data fit within the parameters of a standard video-cassette recorder, it was necessary to take into account the TV signal requirements of the NTSC (U.S. and Japanese) TV system. In effect, the PCM data has to fit "between the lines" or, more properly, within the lines of the standard TV picture. The standardized format arrived at by the EIAJ calls for a single line of the video "picture" to contain a total of 168 bits, made up of three left-channel 14-bit words, 3 right-channel 14-bit words, 2-error correction 14-bit words and 1 16-bit error detection word. If you multiply and add all that up, it comes to 128 bits. The remaining 40 bits are used up by the usual TV horizontalsync pulse, a white-reference pulse and a data-sync pulse, as shown in Fig. 10. Of the 262.5 horizontal lines normally contained in a single TV picture field (525 lines per frame) 245 horizontal lines are used for PCM data while the remaining time of each field is used for the usual vertical-sync pulse, equalizing pulses, a control-signal block and a vertical-blanking pulse.

If PCM recording sounds like a perfect system, that's not quite the case either. In an analog tape-recording system, tape drop-outs have a relatively minor effect upon reproduced sound. If the drop-out is of short duration, our ears tend to overlook the interruption of sound. In PCM recording, however, a drop-out, even of short duration, means a loss of vital "bits" needed to reconstruct the original waveform with precision. Error-correction and errordetection is therefore an important part of any PCM audio-processor design. The new EIAJ Standards provide for various levels of error correction and detection, with each manufacturer able to decide and select the degree and sophistication of the error correction used. The Toshiba unit with which I conducted my preliminary experiments can provide correction for two full words of drop-out in a single horizontal line of data and even if a third word is lost because of further drop-outs, the Toshiba *PCM Mark II* processor would "fill in" the average amplitude value that is mid-way between the previous "word" and the one that follows, to make a smooth and indistinguishable transition.

#### PCM in your future

The first manufacturer to make a definite commitment with regard to delivery and price of a PCM processor was Sanyo. Their recently announced model *Plus 10* is, of course, built to the new EIAJ standards and will work with any VCR (Beta or VHS). The unit was expected to be available at Sanyo dealers by the end of the first quarter of 1980 and carries a suggested retail price of \$3995.00. Admittedly, that's a lot more than most consumers would ever spend for home recording facilities, but for those who are seriously involved in recording and were considering a highquality reel-to-reel tape deck perhaps for live recording purposes, or for use in a home semi-professional recording studio, the price does not seem all that far out of line. From what I have been able to learn, the high cost of PCM processors arises primarily from the high cost of the analog-to-digital and digital-to-analog converter circuits that are a primary element in these devices. When these circuits are reduced to LSI (large scale integrated) circuitry we might well enter an era in which PCM processors are no more costly than present-day high-quality cassette decks.

PCM recording is rapidly replacing analog equipment in professional recording studios (where 16-bit systems are becoming the norm) where master tapes are made. Many famous recording artists, having heard their recordings played back via digitally recorded tapes, are demanding that their future releases be mastered by means of PCM audio processing.

Some day, of course, digital recordings will become available in disc form. At the moment, there is no general agreement as to which of many proposed types of discs should be used. But there is no longer any confusion when it comes to PCM recording on tape. The serious audiophile, with the aid of a PCM audio processor and a video recorder is now able to produce PCM taped recordings at home that are actualy superior in many ways to the master tapes made in professional recording studios just a couple of years ago on the most expensive and elaborate open-reel analog tape decks. R-E

# TUNEINS

# **Build the World Famous CHROMA-CHIME**

Give your friends a warm welcome. Yes, think how delighted and amazed they will be to hear the musical Chroma-Chime play when they press the front door bell!

the front door bell
The ChromaChime uses a
microcomputer
to play 24
well-known tunes

instead of the regular ding-dong bell or buzzer. This British designed unit uses a Texas Instruments TMS 1000 specially programmed with a complete repertoire of tunes built in. The kit is simplicity itself for ease of construction. Absolutely everything needed is supplied, including:

39.95

- \* Resistors, Capacitors, Diodes, Transistors, i.C. Socket and all hardware
- \* Texas instruments TMS 1000 microcomputer
  \* Comprehensive kit manual with
- full circuit details

  \* Ready drilled and legended
- \* Ready drilled and legended PCB included

When built, simply substitute for your old door chime or bell, no additional wiring needed, can be operated either from a 16 volt AC transformer or from two regular 9 volt batteries.

Plays 24-well-known tunes including: Star Spangled Banner William Tell Overture Greensleeves Mozart Sonata Oh come all ye faithful

- plus many other popular favourites.

  \* No previous microcomputer experience
- necessary

  \* All programming retained is on chip ROM

\* Fully guaranteed.

TMS 1000 N-MP0027A
Microcomputer chip
available separately if
required. Full 24 tune device supplied
with data sheet and fully guaranteed
only \$12.50 incl. p & p.

To order, send either a personal check or money order, atternatively we can deduct from your Visa or Master Charge account.

Absolutely no risk, money back if not delighted. \$39.95 inclusive of air mail, direct to the USA. Delivery may take 14 to 28 days.

Ordering from the UK is just like any other place in the LISA 30 000% already sold!

To: 0	CHR	OM /, ₽	AT SSI	RC EX,	NI-	CS IGL	, R	IVI ID.	R	λY,	•		- «
Plea	se se	ind	m	э						 			kits
NAM	1E									 			
ADD	RESS									 			
I enclose checks value \$ R.E. 6. 80 or debit my Via/Master Charge account no:													
				L			Ш	L	L	Ц	L	Ш	Ш
Sim	oth inc									,			_

Dealers note: Available in kit or ready built from: Timely Products Soles Inc. Chicago. Tel: (312) 263 6231

#### **NEW ELECTRONIC KITS!**

Easy-to-Assemble
EXPERIMENTER'S EQUIPMENT MOTIVE & CB ACCESSORIES W SYSTEMS . POWER SUPPLIES CATALOG FREE During Introductory Period.
Hurry, Send for Your copy TODAY!

ORS & ASSOCIATES • Dept: RE-1 Box 518, Berwyn, IL 60402

#### **PLANS & KITS**

ELECTRONIC organ kits. The ultimate design. Sounds like a pipe organ. Build it to sell or build it to keep. Models for churches, homes, clubs, pizza parlors. Send \$2.00 for demo record and catalog. DEVTRONIX, Dept. 70, 6101 Warehouse Way, Sacramento, CA 95826

PRINTED circuit boards from sketch or artwork. Kit projects. Free details. DANOCINTHS INC., Box 261, Westland, MI 48185

SPEAKERS. Save 50%. Build your own speaker system. "Free catalog" write: MC GEE RADIO, RE 1901, McGee Street, Kansas City, MO 64108

NEGATIVE ion generator plans, \$4.00. Kits, other plans available, free list. STARWIND, Box 712, Goleta, CA 93017.

INSTRUCTIONS and PC negatives, frequency counter 30MHz \$5.00, clock 4 digit \$2.50. RCS ENTERPRISES, Box 488, Sierra Vista, AZ 85635

SATELLITE TV antenna build for \$300. Detailed plans \$30. NUMAN ENTERPRIZES, Rt. 1, Box 357, Jonesboro, TE 37659

PROJECTION TV . . . Convert your TV to project 7 foot picture. Results equal to \$2,500 projector. Total cost less than \$20,00. Plans & lens \$16.00. Illustrated information free. MACROCOMGI, Washington Crossing, PA 18977

SCA Adapter kit makes your FM receive hidden programs. Background music, ethnic, religious, news. Only \$17.00 postpaid. COMMUNICATIONS POLY SERVICES, Box 3251E, Westford, MA 01886

DYNAKIT Mark III's; twenty units available. All or part make offer. New units, 60 watts each, send stamp to: CHARLES RAIBLE, 1726 Bentley, L.A., Ca 90025

ELECTRONIC kits. Power supplies, Function Generators Etc. Everything needed for your Electronic work bench. Also Audio and other experiments kits free catalog. ESTES ELECTRONICS, Rt. 2, Box 170, Alexander City, AL 35010

LASERS, high power metal blasting ruby, CO<sub>2</sub> plans \$7.95 each. Catalog \$2.00. EASTON RESEARCH, 2223 Virginia Avenue, Hagerstown, MD 21740

"PCB as low as 15¢ sq-in, free drilling, also PTH. INTERNATIONAL ENTERPRISE, 12507 Brent, Cerritos, CA 90701

LASER plans using laser diode 1-1200 watts (specify) \$4.00. Catalog \$.50. LASERTRONICS (1), 12320 SW Spring, Portland, OR 97225

DON'T RISK your car ANTENNA to vandals. Automatic antenna controller, BCD clock, and other kits available. Send stamp to: STRI-KIT, P.O. Box C, Saugus, CA 91350

AUTORANGE DIGITAL CAP-METER KIT. Still the best for only \$74.95

Phone 415 - 447 - 3433 EXPERI-Write or Phone for FREE CATALOG. Average 1 minute Saturday call is 21¢.

DAGE SCIENTIFIC INSTRUMENTS

CLASSIFIED COMMERCIAL RATE (for firms or individuals offering commercial products or services). \$1.50 per word prepaid (no charge for zip code) . . . MINIMUM 15 WORDS. 5% discount for 6 issues, 10% for 12 issues within one year, if prepaid.

NON-COMMERCIAL RATE (for individuals who want to buy or sell a personal item) 85¢ per word prepaid . . . no minimum.

ONLY FIRST WORD AND NAME set in bold caps. Additional bold face (not available as all caps) at 10¢ per word. All copy subject to publisher a approval. ADVERTISEMENTS USING P.O. BOX ADDRESS WILL NOT BE ACCEPTED UNTIL ADVERTISER SUPPLIES PUBLISHER WITH PERMANENT ADDRESS AND PHONE NUMBER. Copy to be in our hands on the 26th of the third month preceding the date of the issue (i.e., August issue closes May 26). When normal closing date falls on Saturday, Sunday, or a holiday, issue closes on preceding working day.

CB/HAM Circularly polarized beam antenna. Plans \$4.00. Free catalog-plans/kits. PANAXIS. Box 130-F6, Paradise, CA 95969

WEATHER alert decoder works on any Hi-VHF receiver. Plans \$4.00. Parts available at R.S. PAUL YEATES, 624 West Union Blvd, Bethlehem, PA 18018

PLANS projection television \$10.00, solar collector \$6.00, audible circuit tester \$3.00. Catalog \$2.00. HUGHES SERVICES, 1240 Jarvis, Chicago, II 60626

one • CAPACITANCE METER 1pF to 999KuF
in • FREQUENCY COUNTER 35MHz
kit • SQUARE WAVE GEN. 1Hz to 99KHz• OHMMETER - 3.58MHz Xtal - Regulated PS-Five
.8" Readouts-Low cost TTL Circuits-Automatic
Decimal Placement-Be AMAZED - Satisfaction
Guaranteed. | Purchase the plans, etched P.C.
board 4-3/4" by 6-3/4" and front panel decal
for \$15.29 | BAGNALL ELECTRONICS,
179 May Street, Fairfield, Conn. 06430

#### **TRS-80**

TS-80 parallel I/O. PPI-80 contains three 8-bit programmable ports with switch selectable address decoding, plugs into keyboard or E/I. PCB and manual \$25.95. QUANT SYSTEMS, Dept RE, Box 628, Charleston, SC 29402

#### **MICROCOMPUTERS**

TRS-80 micro computers by Radio Shack at 15% discount. Also have software for business systems. MICRO MANAGEMENT SYSTEMS, Downtown Shopping Center Plaza, Cairo, GA 31728 (912) 377-7120

#### WHOLESALE TO DEALERS

**DEALERS:** send letterhead for free wholesale pricelist of CB radio and scanner equipment.
FOUR WHEELER COMMUNICATIONS, 10-R New Scotland Ave., Albany, N.Y. 12208 (518) 465-4711

35

To run your own c for \$1.50 per word	lassified ad, put one wo I (minimum 15 words) t	rd on each of the lines bel o:	ow and send this form	along with your check
Radio-Electro	onics, 200 Park Av	enue South, N.Y., N	I.Y. 10003	
PLEASE INDI	CATE in which ca pecial headings, t	ORDER FORM itegory of classified here is a surcharge	d advertising you of \$10.	wish your ad to
( ) Plans/Kit ( ) Education	ts ( ) Businer	s Opportunities	( ) For Sale	
		( )	Special Ca	tegory: \$10
(PLEA	SE PRINT EACH	WORD SEPARATEI	LY, IN BLOCK LE	TTERS.)
1	2	3	4	5
6	7	8	9	10
11	12	13	14	15
16	17	18	19	20
21	22	23	24	25
26	27	28	29	30

PLEASE INCLUDE FOR OUR FILES YOUR PERMANENT ADDRESS AND PHONE NUMBER.

# ECG, RCA AND GE SEMICONDUCTORS SOLVE SERVICE PROBLEMS.

# MCM SEMICONDUCTORS SOLVE THOSE SAME PROBLEMS AND COST LESS. MUCH LESS.

# Here's Proof! SAVE UP TO 40% ON 10 OR MORE OF THE SAME ITEM!

EUG	19 0 106	31510100 1100	Jillain or Gre	-,			-		1	- 1	
EQUIV.		EQUIV.	EQUIV.	EQUIV.	EQUIV.	EQUIV. E	EQUIV.		JUIV.	EQUIV.	Special
102A	.40	135A .40	171 2.2	5 231 4.9	0 298 1.10	381 3.10	720 1.50		75 1.60	1036 3.20	
103A	.80	136A .40	176 1.3			382 1.00	721 3.80		78 1.60	1037 3.00	
104	2.00	137A .40	176 1.1			383 1.10	722 1.50		87 1.40	1040 1.40	
105	3.90	138A .40	177 .2		0 302 1.30	390 1.10	723 1.50		90 4:80	1041 1.20	
106	.40	139A .40	180 4.6		0 306 1.30		724 2.80		92 1.80	1042 2.40	Equivalent to ECG 163A
107	.80	140A .40	181 3.4	0 237 2.	0 307 .50	500A 12.40	725 1.50	804 2.90 10		1043 3.90	Eddisalett to Ecg 1938
108	1.20	142A .40	182 3.2		5 308 7.40		726 3.50	805 3.20 10		1045 2.60	\$290
109	.20	143A .40	183 3.7	5 276 7.5	0 310 7.40		728 3.80	806 3.80 10		1046 3.20	
110	.40	144A .40	184 1.3		0 312 .60	525 1.35	729 4.20	807 3.20 10		1049 3.90	Horizontal Deflection
113	.55	145A .40	185 .9	0 279 7.	0 313 .80		731 1.50		09 2.20	1050 2.00	TO-3 CASE
116	.20	152 1.30		0 280 3.	0 315 1.00		737 3.80		110 2.20	1051 5.90	
117	.20	153 .90	187A .8	0 281 4.	0 320 10.60		738 4.80	818 3.80 10		1052 1.00	
118	.90	155 2.90	190 1.1	0 282 2.	0 321 3.60		739 3.20		1.90	1053 2.70	Equivalent to ECG 165
121	2.75	156 .60	192	5 283 4.	0 323 2.20		740A 2.60		16 2.20	1054 1.70	
123A	.35	157 1.50	193 .5	5 284 4.	0 324 2.50		742 4.20		1.20	1055 2.70	\$240
124	2.00	158 .40	195A 2.0	0 285 6.	20 325 29.20		743 3.80		2.20	1056 2.80	Horizontal Deflection
125	.20	159 1.10	196 1.3	0 287 .	0 333 19.00	100 1,30	744 5.20		2.20	1057 3.10	TO-3 GASE
126	.80	160 1.80	197 1.5	0 289 .	334 19.00		746 3.80		24 4.20	1058 1.95	
127	2.95	161 1.20	198 1.	0 290 .	335 26.00	710 3.00	748 2.80		25 5.90		
128	1.40	162 4.60	199	0 291 1.	336 26.00		749 2.90	925 7.80 10		Many more	Equivalent to ECG 238
129	1.20	163A 4.60	220 1.			7.10	778A 1.80		10.40	items to	Eddinatelli to Ecd 520
130	1,30	165 3.35	221 1.	0 293 1.		114 6.00	780 3.20		2.60	choose from	\$245
131	1.00	166 1.45	222 1.	0 294 1.	10 375 1.50	110 0.50	783 2.60		3.60	but space does	Horwontal
132	.60	167 1.45			376 2.25		788 1.50		32 2.90	not permit	Output
133	.60	168 1.45	230 4.	0 297 1.	00 380 3.00	719 1.50	790 2.80	973D 2.00 10	035 4.60	listing them all.	TO-3 CASE

mem audio, inc.

Parts for the TV, Stereo & Communications World
639 Waterviet Avenue, Dayton, Ohio 45420

Call This Toll-Free 24 Hour Hot Line 1-800-543-3528

Ohio Watts 1-800-762-3418

ALL ORDERS SENT U.P.S. WITHIN 24 HOURS.



#### **EDUCATION & INSTRUCTION**

UNIVERSITY degrees by mail! Bachelors, Masters, Ph.D's . . . Free revealing details. COUN-SELING, Box 317-RE6, Tustin, CA 92680

BROADCASTING! Start your own radio station at home, school, church! Become a DJ! Free infor-"BROADCASTING", Box 130-F6, Paradise, CA 95969

HOME study degree program in electronics engineering. 75 specialized courses also available. For information write: CIEE, P.O. Box 9196, Pittsburgh, PA 15224

MAKE hydrogen fuel: Build generators with matetrial from Hardware stores. Illustrated manual; \$10.95 ppd. NEGEYE ENGINEERING, Penns-boro, WV 26415

SAMS books—How to Buy and Use Minicomputers and Microcomputers \$9.95, The Incredible Secret Money Machine \$5.95, RVI, Box 1116, Waldorf, MD 20601

#### HIGHLY PROFITABLE ELECTRONIC

ONE-MAN **FACTORY** 

Investment unnecessary, knowledge not required, sales handled by professionals. Ideal home business. Write today for facts! Postcard will do. Barta-RE-D, Box 248, Walnut Creek, CA 94597.

#### SATELLITE TELEVISION

SATELLITE TV buyers guide. Exclusive comparisons plus how to install your own saving big \$. Worldwide movies, news, sports, religion, entertainment on your set. Well over 35 channels. Book guaranteed. US funds please. \$12.95 post-pald or \$14.95 First class (Airmall). REED PUBLI-CATIONS, Box 219-E. Maitland, FL 32751

SATELLITE television-satellite weatherfax. Will your receiving antenna clear local obstructions? Get antenna aiming data for geostationary satellites, custom computed for your latitude and longitude. Included is chart of U.S. and International satellites around the globe and instructions on how to find them in the sky. Send \$5.00 to COMPUSAT, 643 South Route 83, Elmhurst, Illinois 60 126.

SATELLITE television antenna and equipment dealers list. Build yourself. Save. Complete list of dealers only \$3.00. DLF, Box 519, Nash, TX

1. 5 Volt, 3 amp, Regulated Power Supply. Great for TTL Projects ...... \$19.50

2. EMM 4200A, 4K Static RAMs, Ceramic A local memory boards manufacturer closed. We bought the new memory boards and took these 4200A static RAMs

out. They are tested and 90-day guaranteed 100% good.

Prime tested 4200A 4K RAMs \$5.50 ea.

3. Super Saver. Micro PD411, Ceramic 4K x 1 dynamic RAMs...... 8 for \$10.00.



5151 BUFORD HIGHWAY ATLANTA, GA 30340 404-458-4690

#### SATELLITE TV FOR THE HOME

Our receiver lets you get over 75 channels of television directly from earth-orbiting cable TV satellites!: HBO, Showtime, super stations, sports and movies from around the world.



Sick of Network TV? **Buy Complete or** Build our kit and save!

Our 24-channel receiver provides "studio quality"
TV reception. Easy to install! Ultra low power consumption! Brilliant color! Works anywhere! FCC licensing no longer required. Order today!
Complete details covered in our Home Earth Station manual. Send \$7.95 today (refundable ageinst any purphase).

purchase), or call:

24-hour C.O.D. Hotline (305) 869-4283 SPACECOAST RESEARCH

Dept. T, P.O. Box 442, Altamonte Springs, FL 32701

#### **BOOKS**

"CRIME By Computer" \$6.95. Postpaid—300 pages. COMP-U-TRONIX, Box 3401, Kent, WA 98031

AMAZING ELECTRONIC PROJECTS and PRODUCTS: AMAZING ELECTRONIC PROJECTS and PRODUCTS: Lasers Super Powered, Burning Cutting, Rifte, Pistol. Pocket. See in Dark—Shotgun Directional Mike— Unscramblers—Giant Tesla—Stunwand—TV Disrupt-er—Energy Producing, Surveillance, Detection, Elec-tritying, Ultrasonic, CB, Auto and Mech. Devices, Hun-dreds More—All New Plus INFO UNLTD PARTS SER-VICE. Catalog \$1. Information Unlimited, Dept. R8 Box 716 Amherst, N.H. 03031.



8-TRACK TAPE PLAYER PLUS

PUSH BUTTON AM **AUTO RADIO!** 

Individually packed in original factory carton with styrofoam protec-tion. Owner's manual with circuit diagram is included. Brand new!



8-TRACK-AM RADIO

UNBELIEVABLE

STEREO 8-TRA AM AUTO RA

FACTORY CLOSEOUT! It's too good to be true.....
this transistorized, solid state AM auto radio has steree
8-TRACK TAPE PLAYER at half the price of the AM
radio alone. Five pushbuttons can be pre-set to your
favorite stations. Has provision for use of either 2 or
4 speakers. Balance control. Shaft spacing on radio is

adjustable both horizontally and vertically to fit most cars. Complete with mounting kit, knobs, alternator capacitor and distributor suppressor. Negative ground Choke coll in positive lead for additional noise sup-

Delta Does The Impossible Again! You Save \$\$\$\$



10% \$100 AM·FM

Delta 5785R

Delta 5785R

UNBELIEVABLE
FACTORY CLOSE OUT! One of America's largest manufacturers of auto radios has given up. We've been fortunate in acquiring the last auto radios in production. These are AM-FM sets...
designed for new cars. All are tested 100% operational and—come with knobs and push buttons. Ideal for installing in your auto, van, camper,boat, truck.

NEWS ITEM! Auto hi-fi has become as sophisticated as home hifi—and nearly as expensive. You can spend \$200 for simple components—which means hi-fi can be out of reach for many folks and 2nd cars. If you want hi-fi FM, you can start with the purchase of a \$100 radio for a mere \$19.95...This price will not last long—order today while our limited supply lasts!

Mini & Foreign \$29.95 (\$3.00 shpg) \$19.95 (\$3.00 shpg)

**ELECTRONICS** CATALOG 176 SECOND AVE

WALTHAM MASS 02154

TEL. (617) 388-4705

#### FOR SALE

RADIO & TV tubes 49¢ each. One year guaranteed. Plus many unusual electronic bargains. Free catalog. CORNELL, 4217-E University, San Diego, Calif. 92105

SCANNER/monitor accessories—kits and factory assembled. Free catalog. CAPRI ELECTRONICS, Route 1R, Canon, GA 30520

FREE catalog, IC's, LED's, semi's, parts. CORO-NET ELECTRONICS, 649A Notre Dame W., Montreal, Que., Canada H3C 1H8. U.S. inquiries.

RECONDITIONED test equipment. \$1.00 for catalog. JAMES WALTER TEST EQUIPMENT, 2697 Nickel, San Pablo, CA 94806

SAVE up to 50% on name brand test equipment. Free catalog and price list. SALEN ELECTRON-ICS, Box 82-M, Skokie, IL 60077

PRINTED Circuit Boards: Your artwork, quick delivery, reasonable. Quantity discounts. ATLAS CIRCUITS, Box 974, Waynesville, NC 28786 (704) 456-3739

RAW speakers and finished systems for HI-FI and Sound Reinforcement. Also cabinet plans, hardware, grille cloth, crossovers, microphones, accessories, much more. Information-packed catalog, \$1.00. UNIVERSAL DISCOUNT SOUND, Dept. RE, 2243 Ringling Blvd, Sarasota, FL 33577

ALARM systems! Burglar, fire, car. Finest equipment! Save! Catalog, decal; 50¢, refundable! AAS, 186H Oxmoor Road, B'ham, AL 35209

VARACTOR television tuners. These are small high performance units with separate VHF and UHF tuners. With data, new \$19.75 ppd. USA. L.R. DESIGN, Box 41, McMinnville, OR 97128

GOVERNMENT surplus receivers, transmitters, snooperscopes, parts, fantastic 72 page catalog 25¢. MESHNA, Nahant, Mass. 01908

LASER handbook with burning, cutting, Ruby Reds, Co's, complete plans, books, and parts. Send \$4.00 to FAMCO, dept re, box 1902, Rochester, NH 03867

		-	ONA		2	2N4060	s .20 s	.14	Part No. 2 N 4 9 0 5		1.65	2N5232	\$ .35 :	s .23	2N5781	\$1.65 1.50	\$ 1.1 1.0
			CELL		1.	2N4061 2N4062	.19 .19		2N4918 2N4919	.66 .72		2N5232A 2N5294	.70		2N5782 2N5783	1.50	1.0
SELEC	HON	OF 1	TRANS	SISTO		N4093	1.05	.70	2N4920	.81	.54	2N5298	.70	.46	2N5784	1.50	1.0
art No.	1.99		Part No.	1.99		2N4123 2N4124	.19		2N4921 2N4922	.66		2N5306 2N5308	.40		2N5785 2N5786	1.35 1.35	.9
N508A	\$ .80 \$		2N3724 2N3725	s .63 s		2N4124 2N4125	.19		2N4923	.81		2N5309	.60		2N5817	.40	.2
N699	.80		2N3731	3.60		2N4126	.25		2N4957	4.50		2N5320	.87		2N5822	.60 .25	.4
N706	.40		2N3741	1.50		2N4141 2N4142	.20	1	2N4958 2N4959	3.75 3.00		2N5321 2N5322	.75 .90		2N5824 2N5827	.30	.2
N711 N711B	.45		2N3771 2N3772	2.40		2N4143	.20		2N4983	1.10	.73	2N5323	.81	.54	2N5828	\$ .40	
N918	.60	.40	2N3773	2.88		2N4220	1.00		2N4984	1.50		2N5336	3.60	2.40	2N5828A 2N5830	.40 \$ .27	
N929	.42		2N3789 2N3790	1.28 1.35		2N4220A 2N4224	1.15 1.15		2N4987 2N4988	.75 1.20		2N5337 2N5338	4.20		2N5831	.27	
N930 N1132	.42		2N3790	1.43		2N4228	.40	.26	2N4989	1.60	1.05	2N5339	4.90		2N5833	.27	
N1613	.45	.30	2N3792	1.50		2N4234	1.50		2N4991 2N4993	.75 1.80		2N5354 2N5355	.40	.26	2N5875 2N5876	1.35 1.47	
N1711 N1893	.45		2N3793 2N3819	.25 .40		2N4235 2N4236	1.65		2N4994	.30		2N5366	.50	.34	2N5877	1.35	
N2102	.45		2N3823	1.05	.70	2N4237	1.35		2N5038	4.50		2N5367	.50	.34	2N5878 2N5961	1.65	
N2160	1.60		2N3824	1.20 .23		2N4238 2N4239	1.50 1.80		2N5039 2N5086	3.90		2N5368 2N5369	.30	.20	2N6004	.70	
N2218 N2218A	.45 .45		2N3825 2N3827	.19		2N4248	.25		2N5087	.19	.12	2N5397	1.65	1.10	2N6014	.70	
N2219	.45	.30	2N3839	3,00		2N4249	.20		2N5088	.19		2N5398	1.60	1.04	2N6027 2N6028	.50	
N2219A	.48		2N3843 2N3859	.50 .25		2N4250 2N4256	.25		2N5089 2N5105	.19 2,60		2N5400 2N5401	.32	.21	2N6032		16
N2221 N2221A	.30		2N3860	.20		2N4258	.35		2N5109	.40		2N5418	.30	.20	2N6033	27.00	18
N2222	.30	.20	1		\	LCD		1	^	- :4		- 54-	400	(2)	2N6034 2N6035	.90 .90	
N2222A	.36 .78	.24		sil LEC			898	1	Cap	acita	anc	е Ме	ter	3	2N6036	1.05	
N2270 N2368	.35	.35		DIGIT			2	1	• Easy to us button a	e- plug in cep- nd reed the s	acitor, pus	1%	हुनुहु	3	2N6037	.90	
N2369	.42	.28		ETER			Ther	1	0.5 In. lie     Exclusive	quid crystal o	display Avolt" me	asure-	-	1	2N6038 2N6039	.90 1.05	
N2369A N2475	.45	.30	BUILD A WO	WPLETE EV	ALUATI	ON KITS	100	1,	ment cerc	accuracy for	nding)holo or a fu	s ±0.1%			2N6050	1.65	1
N2476	.60	.40	Test these new prototyping hits, o (for the 7506) or	parts for yourse complete with A/I	O converter a	nd LCD display			· 8 easy p	hrs operation	on standa	er 0.1pf to	34	-	2N6051	1.80 2.10	1
N2483	.39	.26	materials include	ng PC boerd, for	a functionin	å heuel water	46		1999 mi ● Best of a	ciofarads. ili it's easy o	n the bud	get - only	The same		2N6052 2N6053	1.50	1
N2484 N2605	.45	.30					AMPLIF	IERS	MODE	L 938		\$149	1		2N6054	1.65	1
N2608	1.80	1.20	Sanken		P/N		* Mate Transfe	hing	E 07	CA	DD	ON	CII	M	2N6055 2N6056	1.50 1.65	1
N2646	.80 .95	.50	4		SI-1010	G(10W) \$ 6.9 G(20W) \$13.9	5 TR 10 1	7.90				ON			2N6057	1.65	1
N2647 N2713	.16	.11	1.00	000		Socket for above		.95	DI	CCI	16	TC	R	2	2N6058	1.80	1
N2857	1,80	1.20	Time	× 1		G(30W) \$19.0			121		10	10	2		2N6059 2N6076	2.10	1
N2904 N2904A	.45	.30			A-SI-10	G(50W) \$27 B (Socket for ab)	ove)	.95	1/4 Watt	\$1.69		1/4 Wett	. \$1.79		2N6099	.87	
N2905	.45	.30	* Not			power two aud			All values 1		_	in multiples of			2N6103 2N6107	1.10	
N2905A		.34	Into	reil8	Digi	t - 10 l	MegaH ounter	ertz	-			nal Key 5 756 ASCI			2N6107	.84	
N2906 N2906A	.36	.24	Kit Inclu		nive		Dunter Resisto		400	For H	obby or	OEM Micro	processor	Users	2N6111	.84	
N2907	.36	.24	• ICM72	26AIDC			Capacit		25.30	I format f	75.31 A Buor	ed G-10 P.C. Booliover • MO6/T	rd • Tre-mode	MOS en-	2N6121 2N6122	.90	
N2907A	39	.26	● 10 MH ● (8) 7 Se	z Quartz	'LED D		Diodes Switche	25		puts • 5	Shift and Aiph om Keycaps	a Lock(756) ● Le ■ 3 User Definible	rel and Pulse St Keys(753) ● S	robe(758) ielectable	2N6123	1.05	
N2925	.25	.18	• PC Bo	ard		EV	IC Sock	74.95		Painty 753K	53 Key I	hone style ker	board-Kit	\$65.95	2N6124	.90	
N3019	.75	.50							EHED	753A 756K	Same as 56 Key I	above assemb	led	\$79.95 \$89.95 \$82.95	2N6125 2N6126	1.05	
N3020 N3053	.63	.42	HIGH	I QUAI			ON FIL		JUNE 1	756A 701 702	Plastic e	above assemb nclosure for 70 closure for 753	3/756	\$15.00 \$29.95	2N6220	.60	
N3054	.90	.79	2.19.	中學學院			OR K		Sept.	753MI	F Mountin	g Frame for 75 g Frame for 75	3	\$6.95 \$6.95	2N6288 2N6290	.72 .72	
	1 00	.66		e, e 19 ?	,		% Toler		FLUKE		Da		Sun	nl.	2N6292	.78	
	1.00				20 (	each of the follow	wing salues (in o	ohms)	\$129	11544	FU	wer			2N6303	4.90	
N3375	6.30	6.00					Ω 10KΩ 100KI			2	460	. 5	Volt 3			4.35	
N3375 N3390	6.30 .26 .25	6.00 .17 .16	SECTION 1881		1.5Ω 15	Ω 150Ω 1.5ΚΩ			MODEL		1				2N6306 2N6307	5.10	
N3375 N3390 N3391A N3414	6.30 .26 .25 .22	6.00 .17 .16 .15	SECTION 1881		1.5Ω 15 2.2Ω 22	Ω 220Ω 2.2ΚΩ	D 225Ω 220Ki D 33KΩ 330Ki	Ω 2.2MΩ	MODEL 8022A			PA	APS 5	5-3	2N6306 2N6307 2N6308	5.10 6.00	
N3375 N3390 N3391A N3414 N3416	6.30 .26 .25	6.00 .17 .16	SECTION 1881		1.5Ω 15 2.2Ω 22 3.3Ω 33 4.7Ω 47	Ω 220Ω 2.2KΩ Ω 330Ω 3.3KΩ Ω 470Ω 4.7KΩ	Ω 225Ω 220Ki Ω 33KΩ 330Ki Ω 47KΩ 470Ki	Ω 2.2MΩ Ω 3.3MΩ Ω 4.7MΩ			C	7-9 10-us	APS 5		2N6307 2N6308 2N6354	6.00 5.40	
N3375 N3390 N3391A N3414 N3416 N3440 N3442	6.30 .26 .25 .22 .25 1.35 2.25	6.00 .17 .16 .15 .16 .75	SECTION 1881		1.5Ω 15 2.2Ω 22 3.3Ω 33 4.7Ω 47 6.8Ω 68	Ω 220Ω 2.2KΩ Ω 330Ω 3.3KΩ Ω 470Ω 4.7KΩ Ω 680Ω 6.8KΩ	n 225Ω 220Ki n 33Kn 330Ki	Ω 2.2MΩ Ω 3.3MΩ Ω 4.7MΩ Ω .68Ω	8022A	\$169 MODEL 8020A		W 18	APS 5	• <b>3</b> \$37.25	2N6307 2N6308	6.00	
N3375 N3390 N3391A N3414 N3416 N3440 N3442 N3553	6.30 .26 .25 .22 .25 1.35 2.25 1.80	6.00 .17 .16 .15 .16 .75 1.50	SECTION 1881		1.5Ω 15 2.2Ω 22 3.3Ω 33 4.7Ω 47 6.8Ω 68 RS-14	Ω 220Ω 2.2KΩ Ω 330Ω 3.3KΩ Ω 470Ω 4.7KΩ Ω 680Ω 6.8KΩ	225Ω 220Ki Ω 33KΩ 330Ki Ω 47KΩ 470Ki Ω 68 KΩ 680Ki e w/\$torage B	Ω 2.2ΜΩ Ω 3.3ΜΩ Ω 4,7ΜΩ Ω .68Ω Bin <sup>\$</sup> 24 <sup>90</sup>	SAN	MODEL 8020A		VER CITY	APS 5	\$37.25 \$35.55 \$34.05	2N6307 2N6308 2N6354 2N6386 2N6387 2N6388	6.00 5.40 1.05 1.17 1.26	
N3375 N3390 N3391A N3414 N3416 N3440 N3442 N3553 N3563 N3564	6.30 .26 .25 .22 .25 1.35 2.25 1.80 .15	6.00 .17 .16 .15 .16 .75 1.50 1.25 .12	* 5 F	Send Che	1.5Ω 15 2.2Ω 22 3.3Ω 33 4.7Ω 47 6.8Ω 68 RS-14	220Ω 2.2Kg Ω 330Ω 3.3Kg Ω 470Ω 4.7Kg Ω 680Ω 6.8Kg -25 Complete	Ω 225Ω 220Ki Ω 33KΩ 330Ki Ω 47KΩ 470Ki Ω 68 CΩ 680Ki e w/\$torage B	Ω 2.2MΩ Ω 3.3MΩ Ω 4.7MΩ Ω .68Ω Bin\$2490 ANTA Imont Rd,h GA 30309	8022A SAN 1300 E. Santa Ai	MODEL 8020A TA ANA Edinger Ave, na. CA 92705	11080 Culver	VER CITY Jefferson Bivd Bity, CA 90230	HOUS 2649 Ri Houston	\$37.25 \$37.25 \$35.55 \$34.05 STON schmond TX 77098	2N6307 2N6308 2N6354 2N6386 2N6387 2N6388 2N6486	6.00 5.40 1.05 1.17 1.26 1.11	
N3375 N3390 N3391A N3414 N3416 N3440 N3442 N3553 N3563 N3564 N3565	6.30 .26 .25 .22 .25 1.35 2.25 1.80 .15 .25	6.00 .17 .16 .15 .16 .75 1.50 1.25 .12 .16	Calif. resident	Send Che P.O. Box 2208 s add 6% sales t	1.5Ω 15 2.2Ω 22 3.3Ω 33 4.7Ω 47 6.8Ω 68 RS-14 ck or Mone	Ω 220Ω 2.2Kg Ω 330Ω 3.3Kg Ω 470Ω 4.7Kg Ω 680Ω 6.8Kg -25 Complete av Order to City CA 9023 m Order, \$10.00	225Ω 220Ki Ω 33KΩ 330Ki Ω 47KΩ 470Ki Ω 68 CΩ 680Ki e w/\$torage B	Ω 2.2MΩ Ω 3.3MΩ Ω 4,7MΩ Ω .68Ω Bin\$2490 ANTA GA 30309 261-7100	SAN 1300 E. Santa Ai (714)	MODEL 8020A TA ANA Edinger Ave, na, CA 92705 547-8424	11080 Culver (213	VER CITY Jefferson Bivd Gity, CA 90230 ) 390-3595	HOU: 2649 Ri Houston (713) 5	\$37.25 \$35.55 \$34.05 \$TON chmond TX 77098 29-3489	2N6307 2N6308 2N6354 2N6386 2N6387 2N6388	6.00 5.40 1.05 1.17 1.26	
N3375 N3390 N3391A N3414 N3416 N3440 N3442 N3553 N3563 N3564 N3565 N3566	6.30 .26 .25 .22 .25 1.35 2.25 1.80 .15	6.00 .17 .16 .15 .16 .75 1.50 1.25 .12	Calif. resident Add \$1.00 to and Visa wel	Send Cher P.O. Box 2208 s add 6% sales to cover postage a	1.5Ω 15 2.2Ω 22 3.3Ω 33 4.7Ω 47 6.8Ω 68 RS-14 ck or Mone	10 220Ω 2.2Kf 10 330Ω 3 3kf 10 470Ω 4.7kf 10 680Ω 6.8kf 10-25 Complete 10 25 Complete 10 25 Complete 10 26 Complete 1	12 22 Ω 22 Ω Ki 13 3 K Ω 33 C Ω 33 C Ω 13 C Ω 47 K Ω 47 C Ω 47 C Ω 68 C 68 O Ki 14 4 C Ω 68 C Ω 6	Ω 2.2MΩ Ω 3.3MΩ Ω 4.7MΩ Ω .68Ω Bin\$2490 ANTA Immont Rd.h GA 3030 261-7100 NADA Fraser St	SAN 1300 E. 5 SAN 1714) SUN 1054 E I	MODEL 8020A TA ANA Edinger Ave, na. CA 92705	11080 Culver (213 T 1 4518	VER CITY Jefferson Blvd Bity, CA 90230 ) 390-3595 UCSON I E Broadway	HOU: 2649 RI Houston (713) 5 PORT	\$37.25 \$35.55 \$34.05 \$TON chmond TX 77098 29-3489 LAND 82nd Ave	2N6307 2N6308 2N6354 2N6386 2N6387 2N6388 2N6486 2N6487 2N6488 2N6489	6.00 5.40 1.05 1.17 1.26 1.11 1.20 1.29	
N3375 N3390 N3391A N3414 N3416 N3442 N3553 N3563 N3564 N3565 N3566 N3567 N3567	6.30 .26 .25 .22 .25 1.35 2.25 1.80 .15 .25 .20 .25	6.00 .17 .16 .15 .16 .75 1.50 1.25 .12 .16 .14 .16	Calif. resident Add \$1.00 to and Visa well number, inte	Send Che P.O. Box 2208 s add 6% sales t cover postage a comed. Please	1.5Ω 15 2.2Ω 22 3.3Ω 33 4.7Ω 47 6.8Ω 88 RS-14 ck or Mone ax. Minimus and handling include y and expirat	220Ω 2.2Kf Ω 330Ω 3 3Kf Ω 470Ω 4.7Kf Ω 680Ω 6.8Kf 1-25 Complete av Order to City CA 9023 m Order, \$10.00 9, Master Charg our charge car tion date.	225 R 220 Ki R 33 R 330 Ki R 37 R 470 Ki R 68 C 680 Ki e w/\$torage B ATL D 330 Pied Atlanta (404) D CA 5656	Ω 2.2MΩ Ω 3.3MΩ Ω 4.7MΩ Ω .68Ω Bin\$2490 ANTA Imont Rd,h GA 30309 261-7100 NADA Fraser St. BC V5W	SAN 1300 E. Santa A. (714)  SUN 1054 E ( Sun 1944)	MODEL 8020A TA ANA Edinger Ave, na, CA 92705 547-8424 NYVALE	11080 Culver (213 T 1 4518	VER CITY Jefferson Bivd Dity, CA 90230 390-3595	HOUS 2649 RI HOUSTON (713) 5 PORT 1125 NE Portland	\$37.25 \$35.55 \$34.05 \$TON chmond TX 77098 29-3489	2N6307 2N6308 2N6354 2N6386 2N6387 2N6388 2N6486 2N6487 2N6488 2N6489 2N6490	6.00 5.40 1.05 1.17 1.26 1.11 1.20 1.29	
N3375 N3390 N3391A N3414 N3416 N3442 N3553 N3563 N3564 N3565 N3565 N3567 N3568 N3568	6.30 .26 .25 .22 .25 1.35 2.25 1.80 .15 .25 .20 .25 .20	6.00 .17 .16 .15 .16 .75 1.50 1.25 .12 .16 .14 .14 .20	Calif. resident Add \$1.00 to and Visa well number, intel PHONE	Send Che P.O. Box 2208 s add 6% sales t cover postage a comed. Please	1.5Ω 15 2.2Ω 22 3.3Ω 33 4.7Ω 47 6.8Ω 88 RS-14 ck or Monor 38R, Culver as: Minimum include y and expiret (213)	10 220Ω 2.2Kf 10 330Ω 3 3kf 10 470Ω 4.7kf 10 680Ω 6.8kf 10-25 Complete 10 25 Complete 10 25 Complete 10 26 Complete 1	225 R 220 Ki R 33 R 330 Ki R 37 R 470 Ki R 68 C 680 Ki e w/\$torage B ATL D 330 Pied Atlanta (404) D CA 5656	Ω 2.2MΩ Ω 3.3MΩ Ω 4.7MΩ Ω .68Ω Inn <sup>9</sup> 2490 ANTA dmont Rd.ft GA 30309 261-7100 NADA Fraser St. r. BC V5W 324-0707	SAN 1300 E. Santa A. (714)  SUN 1054 E ( Sun 1944)	MODEL 8020A TA ANA Edinger Ave. na. CA 92705 547-8424 NYVALE E Camino Rea CA 94087 243-4121	11080 Culver (213 T 4518 Tues (603	10 up 25 us VER CITY Jefferson Bird City, CA 90230 ) 390-3595 UCSON E Broadway AZ 8571 (2) 881-2348 2N5419	HOU: 2649 Ri Houston (713) 5 PORT 1125 N E Portland (503) 2	\$37.25 \$37.25 \$35.55 \$34.05 \$TON chmond 1x 77098 29-3489 LAND 82nd Ave OR 97220 54-5541 .20	2N6307 2N6308 2N6354 2N6386 2N6387 2N6388 2N6486 2N6487 2N6488 2N6489 2N6490 2N6491 2N6530	6.00 5.40 1.05 1.17 1.26 1.11 1.20 1.29 1.11 1.20 1.29	
N3375 N3390 N3391A N3414 N3416 N3442 N3553 N3563 N3565 N3566 N3566 N3567 N3568 N3568 N3568 N3568 N3568 N3568 N3568	6.30 .26 .25 .22 .25 1.35 2.25 1.80 .15 .25 .20 .25 .20 .20 .20 .20 .20 .20	6.00 .17 .16 .15 .16 .75 1.50 1.25 .12 .16 .14 .16 .14 .20 .14	Calif. resident Add \$1.00 to and Visa well number, intel PHONE 2 N3866 2 N3867	Send Che- P.O. Box 2208 s add 6% sales to corver postage to comed. Pleases to med. Pleases 1.05 1.80	1.5Ω 15 2.2Ω 22 3.3Ω 33 4.7Ω 47 6.8Ω 68 RS-14 8R, Culver as Minimuland handlings of include y and expired (213) .70 1.20	9200 2.2Kf 9300 33Kf 94708 47Kf 96800 68Kf -25 Complete av Order to City CA 9023 m Order, \$10.00 9, Master Charge our charge car 100 date. 641-4064 2N4289 2N4341	225 ft 220 kt   23	Ω 2.2MΩ Ω 3.3MΩ Ω 4.7MΩ Ω 68Ω ANTA Impact Rd. H GA 3030/2 261-7100 NADA Fraser St. H BC V5W 324-0707 .14 1.00	SAN 1300 E Sants Ar (714) SUN 1054 E I Sun (408) 2N5131 2N5132	MODEL 8020A TA ANA Edinger Ave, ne, CA 92705 547-8424 NYVALE E Camino Rea CA 94087 243-4121	11080 Culver (213 T 4518 T (600	10 up 25 us VER CITY Jefferson Bivd City, CA 90230 ) 390-3595 UCSON E Broadway AZ 8571 (2) 881-2348 2N5419 2N5420	HOUS 2649 R. Houston (713) 5 PORT 1125 N.E. Portland (503) 2 .300 .400	\$37.25 \$35.55 \$34.05 \$\$5.55 \$\$4.05 \$\$500 \$1x 77098 29.2489 \$29.248	2 N6307 2 N6308 2 N6354 2 N6386 2 N6387 2 N6388 2 N6488 2 N6487 2 N6488 2 N6490 2 N6491 2 N6530 2 N6531	6.00 5.40 1.05 1.17 1.26 1.11 1.20 1.29 1.11 1.20 1.29 1.26 1.35	3 3 3 3 3 3 3 3 3 3 3 3 3 3 3 3 3 3 3 3
N3375 N3390 N33914 N3416 N3416 N3440 N3553 N3563 N3564 N3565 N3566 N3567 N3568 N3569 N3568 N3569 N36384 N36384 N3640	6.30 .26 .22 .25 1.35 2.25 1.80 .15 .20 .25 .20 .25 .20 .25	6.00 .17 .16 .15 .16 .75 1.50 1.25 .12 .16 .14 .16 .14 .20 .14	Calif. resident Add \$1.00 to and Visa well number, intel PHONE 2 N3866 2 N3867 2 N3868	Send Cher P.O. Box 2208 s add 6% sales t cover postage a lcomed. Please rbank number. ORDERS: 1.80 1.90	1.5Ω 15 2.2Ω 22 3.3Ω 33 4.7Ω 47 6.8Ω 88 RS-14 ck or Mone as Minimum include y and sanding (213) .70 1.20 1.30	12 2201 2.245 10 3301 3 347 10 4704 4.745 10 6801 6.845 -25 Complete av Order to City CA 9023 m Order, \$10.00 g, Master Chargour charge car fron date 641-4064 2N4289 2N42841 2N4347	10 22 CR 220 KI 11 22 CR 220 KI 11 33 KI 330 KI 12 68 KI 680 KI 12 68 KI 680 KI 13 68 KI 680 KI 13 68 KI 680 KI 14 (404) 15 6556 Vancouve (604) 1.50 1.65	Ω 2.2MΩ Ω 3.3MΩ Ω 4.7MΩ Ω 68Ω Ω 68Ω ANTA dmont Rd.H GA 30303 261-7100 NADA Fraser St. 8C V5W 324-0707 .14 1.00 1.10	SAN 1300 E. Santa A. (714) 2V4 2V4 2V5 131 2N5131 2N5132 2N5133	MODEL 8020A TA ANA Edinger Ave. na. CA 92705 547-8424 NYVALE E Camino Rea CA 94087 243-4121	11080 Culver (213 T 4518 Tues (603	10 up 25 up VER CITY Jefferson Bivd City, CA 90230, j 390-359 UCSON E Broadway at A 2 8571 1, 881-2349 2 N5419 2 N5420 2 N5447	HOU: 2649 Ri Houston (713) 5 PORT 1125 N E Portland (503) 2	\$37.25 \$35.55 \$35.55 \$34.05 \$	2 N6307 2 N6308 2 N6354 2 N6386 2 N6387 2 N6388 2 N6486 2 N6487 2 N6489 2 N6490 2 N6491 2 N6530 2 N6531	6.00 5.40 1.05 1.17 1.26 1.11 1.20 1.29 1.11 1.20 1.29	
N3375 N3390 N3391A N3414 N3416 N3440 N3543 N3563 N3564 N3565 N3566 N3566 N3567 N3568 N3568 N3568 N3568 N3569 N3638 N3640 N3642	6.30 .26 .25 .22 .25 1.35 2.25 1.80 .15 .25 .20 .25 .20 .20 .20 .20 .20 .20	6.00 .17 .16 .15 .16 .75 1.50 1.25 .12 .16 .14 .20 .14 .16 .17 .16	Calif. resident Add \$1.00 to and Visa wel number, intel PHONE 2N3866 2N3867 2N3868	Send Cher P.O. Box 2208 s add 6% sales t cover postage a lcomed. Please rbank number. ORDERS: 1.80 1.90	1.50 15 2.20 22 3.30 33 4.70 47 6.80 88 RS-14 Ck or Mone 3R, Culver as Minimuland handling i include y and expiret (213) .70 1.20 1.30	n 2201 2.2KL n 3301 3 3Kl n 4701 4.7KL n 6801 6.8KL -25 Complete ev Order to: Crty CA 9023 m Order, \$10.00 p. Master Charge car tion date. 641-4064 2 N4289 2 N4341 2 N4344 2 N4356	n 22 n 2	R 2.2MR R 3.3MR R 3.3MR R 4.7MR R 4.7MR R 68R Ims2490  ANTA dmont Rd.h GA 30301 261-7100  NADA Fraser St , BC v5W 324-0707 1.14  1.00  1.10  1.40  .20	SAN 1300 E. 55 Santa Ai. (714) SUN 1054 E E. Sun (408) 2N5131 2N5132 2N5134 2N5135	MODEL 8020A TA ANA Edinger Ave. na. CA 92705 547-8424 NYVALE C Camino Rea CA 94087 243-4121 .25 .20 .20 .25 .20	11080 Culver (213 T 4518 Tues (602 .17 .14 .14 .17 .14	10 up 25 up VER CITY Jefferson Bivd City, CA 90:350 j 390:3595 UCSON LE Broadway AZ 85711 g) 881-2348 2N5419 2N5420 2N54448 2N54449	HOUS 2649 Ri Houston (713) 5 PORT 1125 N E Portland (503) 2 .30 .40 .25 .25 .25	\$37.25 \$37.25 \$35.55 \$34.05 \$TON chmond Tx 77098 29-3489 LAND 82nd Ave 0R 97220 54-5541 .20 .26 .17 .17	2 N6307 2 N6308 2 N6354 2 N6386 2 N6387 2 N6388 2 N6488 2 N6487 2 N6489 2 N6490 2 N6491 2 N6530 2 N6531 2 N6533 2 N6533 2 N6533	6.00 5.40 1.05 1.17 1.26 1.11 1.20 1.29 1.11 1.20 1.29 1.35 1.50 4.80	
N3375 N3391 A N3391 A N3414 N3416 N3442 N3553 N3563 N3565 N3565 N3566 N3567 N3568 N3569 N3638 A N3640 N3642 N3642 N3642 N3645	6.30 .26 .25 .22 .25 1.35 2.25 1.80 .15 .25 .20 .25 .20 .20 .20 .25 .20 .20 .20 .25 .20 .20 .20 .20 .20 .20 .20 .20 .20 .20	6.00 .17 .16 .15 .16 .75 1.50 1.25 .12 .14 .16 .14 .16 .17 .16 .17 .16 .17	Calif. resident Add \$1.00 to and Visa wel number, inte PHONE 2N3866 2N3867 2N3868 2N38774 2N3903 2N3904	Send Chen P.O. Box 220R s add 6% sales to cover postage a Commercial Commercial Commercial 1.05 1.80 1.90 A. 25 1.91	1.5Ω 15 2.2Ω 22 3.3Ω 33 4.7Ω 47 6.5Ω 68 RS-14 47 6.5Ω 68 RS-14 47 9. include y and experts (213) 70 1.20 1.30 1.20 1.20 1.20 1.20 1.20	10 22011 2.24K1 10 33011 3.3K1 10 47014 -7.4K1 10 68016 6.8KK1	n 226g 220km a 30km a 30km a 30km a 30km a 30km a 30km a 60 km	R 2.2MΩ R 3.3MΩ R 3.3MΩ R 4.7MΩ R 6.8Ω R 6.8Ω A 0.68Ω	SAN 1300 E. SAN 1300 E. SAN 1000 E. SAN 10	MODEL 8020A TA ANA Edinger Ave, ne. CA 92705 547-8424 NYVALE E Camino Rea CA 94087 243-4121 .25 .20 .20 .25 .20	11080 Culver (213 T 4511 T 1 4511 T 1 1 4 1 1 1 1 1 1 1 1 1 1 1 1 1 1 1	10 up 25 up VER CITY Jefferson Bivd Dity, CA 90236 ) 390-3595 UCSON I E Broadway I E 81-2349 2 N5419 2 N5420 2 N5447 2 N5448 2 N5448 2 N5449 2 N54450	HOU: 2649 Ri Houston (713) 5 PORT 1125 NE Portland (503) 2 25 25 25 25	\$37.25 \$35.55 \$34.05 \$TON chmond 1x 77098 29-3489 LAND 82nd Ave 0R 97220 54-5541 .20 .26 .17 .17	2 N6307 2 N6308 2 N6354 2 N6386 2 N6387 2 N6388 2 N6486 2 N6487 2 N6489 2 N6490 2 N6530 2 N6531 2 N6532 2 N6532 2 N6534	6.00 5.40 1.05 1.17 1.26 1.11 1.20 1.29 1.11 1.20 1.29 1.35 1.50	
N3375 N3390 N33914 N3416 N3440 N3442 N3553 N3565 N3565 N3566 N3567 N3566 N3569 N3638 N3569 N3638 N3640 N3642 N3642 N3642 N3643 N3645 N3645	6.30 .26 .22 .25 1.35 2.25 1.80 .15 .20 .25 .20 .25 .20 .30 .20 .25 .25 .20 .30 .20 .25 .25 .20 .25 .25 .20 .25 .20 .20 .20 .20 .20 .20 .20 .20 .20 .20	6.00 .17 .16 .15 .16 .75 1.50 1.2 .16 .14 .14 .20 .14 .16 .17 .16 .17 .16 .14 .23 .16 .14	Calif resident Add \$1.00 to and Visa well number, intel PHONE 2N3866 2N3867 2N3868 2N3877/2N3903 2N3904 2N3905	Send Chew P.O. Box 2206 s add 6% sales to coorned, Please Coorned, Please Coorned, Please Coorned, Please Coorned, Please Coorned, Please 1.90 A	1.5Ω 15 2.2Ω 22 3.3Ω 33 4.7Ω 47 6.5Ω 68 RS-14 ck or Monor 3R, Culver as: Minimum and handing include y and express (213) .70 1.20 1.30 .16 .12 .12 .13	n 2201 2.2KL n 3301 3.3Kl n 4701 4.7KL n 6801 6.8KL -25 Complete -25 Complete -25 Complete -25 Complete -25 Complete -25 Complete -25 Complete -25 Complete -25 Complete -26 Complete -27 C	n 22 n 2	R 2.2MR R 3.3MR R 3.3MR R 4.7MR R 4.7MR R 68R Ims2490  ANTA dmont Rd.h GA 30301 261-7100  NADA Fraser St , BC v5W 324-0707 1.14  1.00  1.10  1.40  .20	SAN   1300 E   5   5   5   5   5   5   5   5   5	MODEL 8020A TA ANA Edinger Ave. na. CA 92705 547-8424 NYVALE C Camino Rea CA 94087 243-4121 .25 .20 .20 .25 .20	11080 Culver (213 T 4511 T 1 4511 T 1 1 4 1 1 1 1 1 1 1 1 1 1 1 1 1 1 1	VER CITY Jefferson Bird UCSON	HOUS 2649 Ri Houston (713) 5 PORT 1125 N E Portland (503) 2 .30 .40 .25 .25 .25	\$37.25 \$35.55 \$34.05 \$TON chmond th 77098 29.3489 LAND 82nd Ave OR 97220 54-5541 .20 .26 .17 .17 .17 .17 .17 .17	2 N6307 2 N6308 2 N6354 2 N6386 2 N6387 2 N6388 2 N6486 2 N6487 2 N6488 2 N6490 2 N6530 2 N6531 2 N6532 2 N6533 2 N6542 2 N6544	6.00 5.40 1.05 1.17 1.26 1.11 1.20 1.29 1.26 1.35 1.50 4.80 5.40 5.50	
N3375 N3390 N3391A N3414 N3416 N3442 N3553 N3563 N3565 N3566 N3566 N3566 N3568 N3568 N3638A N3642 N3642 N3643 N3642 N3643 N3643 N3643	6.30 .26 .25 .22 .25 1.35 2.25 1.80 .15 .25 .20 .25 .20 .20 .20 .25 .20 .20 .20 .25 .20 .20 .20 .20 .20 .20 .20 .20 .20 .20	6.00 .17 .16 .15 .16 .75 1.50 1.2 .16 .14 .14 .20 .14 .16 .17 .16 .17 .16 .14 .23 .16 .14	Calif resident Add \$1.00 to and Visa well number, number 2N3866 2N3867 A 2N3903 2N3904 2N3905 2N3906	Send Che- P.O. Box 2208 and 6% salest cover position is covered. Please thank number ORDERS: 1.05 1.80 1.90 1.91 1.91 1.92 1.90 1.90 1.90 1.90 1.90 1.90 1.90 1.90	1.5Ω 15 2.2Ω 22 3.3Ω 33 4.7Ω 47 6.8Ω 68 RS-14 47 6.8Ω 68 RS-14 47 6.8Ω 68 RS-14 10 1.20 1.30 1.6 1.2 1.3 1.3 1.00	III 220II 2.2KL III 330II 3.3KL III 330II 3.3KL III 340II 3.3KL III 360II 6.8KL III 360II 6.8K	n 226g 220km n 226g 220km n 226g 220km n 226g 220km n 246g 220km n 246	R 2.2MR R 3.3MR R 3.3MR R 4.7MR R 68R bins2490  ANTA 4NTA 6R 30300 261-7100  NADA Fraser St. 6R 20500 11.40 11.40 11.40 12.00 2.00 .33 .85 .13	SAN 1300 E Sants Art (714)  SUN 1054 E 1300	MODEL 8020A  TA ANA Edinger Ave. no. CA 92705 547-8424  NYVALE E Camino Res CA 94087 243-4121  .250 .200 .200 .200 .200 .20 .20 .20 .20 .90	11080 Culver (213 1 4514 1 1 1 1 1 1 1 1 1 1 1 1 1 1 1 1	VER CITY Jetterson Bivd City, CA 90130, 1990, 1899 UCSON E. Broadway a. Az 9571 1 2.N5419 2.N5420 2.N5442 2.N5444 2.N5444 2.N5445 2.N5445 2.N5455 2.N5455	HOUS 2649 Rt Houston (713) 5 PORT 1125 N.E Portland (503) 2 .25 .25 .25 .25 .25 .25 .25 .25 .25	\$37.25 \$35.55 \$34.05 \$TON helmond 1X 77098 29-3489 LAND 82nd Ave 00R 97220 54-5541 .20 .26 .17 .17 .17 .17 .17 .5.40 .30	2 N6307 2 N6308 2 N6354 2 N6386 2 N6387 2 N6388 2 N6486 2 N6487 2 N6489 2 N6491 2 N6530 2 N6531 2 N6532 2 N6533 2 N6542 2 N6543 2 N6545 2 N6545 2 N6545	6.00 5.40 1.05 1.17 1.26 1.11 1.20 1.29 1.11 1.26 1.35 1.50 1.80 4.80 5.40 5.40 7.80	
N3375 N3391A N3391A N3414 N3416 N3442 N3553 N3563 N3566 N3567 N3566 N3567 N3568 N3569 N3638 N3642 N3642 N3642 N3642 N3643 N3644 N3645 N3687 N3687 N3687 N3687	6.30 .26 .22 .25 1.35 2.25 1.80 .15 .20 .25 .20 .25 .20 .25 .20 .25 .20 .25 .20 .25 .20 .25 .20 .25 .20 .20 .20 .20 .20 .20 .20 .20 .20 .20	6.00 .17 .16 .15 .16 .75 .125 .12 .14 .16 .14 .16 .17 .16 .14 .16 .17 .16 .14 .16 .17 .16 .14 .16 .17 .16 .17 .18 .18 .18 .18 .18 .18 .18 .18 .18 .18	Calif. resident Add \$1.00 to and Visa well number, inter PHONE 2N3866 2N3867 2N3868 2N38774 2N3903 2N3904 2N3905 2N3905 2N3905 2N3905 2N3905 2N3957	Send Chee P.O. Box 2206 s add 6% sales to coored. Please coored. Please 1.05 1.80 1.90 A. 25 .19 .20 .20 .255	1.5Ω 15 2.2Ω 22 3.3Ω 33 4.7Ω 47 6.5Ω 686 RS-14 6.5Ω 687 RS-14 6.5Ω 687 1.20 1.30 1.20 1.30 1.6 1.2 1.2 1.3 1.00 1.70	n 220n 2.2kt n 470n 4.7kt n 680n 6.8kt n 641n 6.8kt n 641	n 22 6 220 km 2 6 7 2 6 7 2 6 7 2 6 7 2 6 7 2 7 2 7 2	R 2.2MR R 2.2MR R 3.3MR R 4.7MR R 6.8R Lin*S2490 R 6.8R Jin*S2490 R 6.8R J	SAN 1300 E. SAN 1300 E. SAN 1300 E. SAN 1000 E. SAN 10	MODEL 8020A TA ANA Edinger Ave. a. CA 92705 547-8424 NYVALE C Gemon Rea CA 94087 243-4121 .25 .20 .20 .20 .20 .20 .20 .90 .99	11080 Culver (213 1 4514 T. (602 1.17 1.14 1.14 1.14 1.14 1.14 1.15 1.15 1.15	VER CITY Jefferson Bivd Dirty, Ca 90:3599 UCSON LE. Broadway n. AZ 857:1 2 N54:19 2 N54:20 2 N54:47 2 N54:48 2 N54:54 2	HOUS 2649 Rt Houston (7003) 2 PORT 1125 N E PORT (503) 2	\$37.25 \$35.55 \$34.05 \$51.05 \$51.00 \$20.1489 \$20.	2 N6307 2 N6308 2 N6354 2 N6386 2 N6387 2 N6488 2 N6487 2 N6489 2 N6490 2 N6531 2 N6531 2 N6532 2 N6533 2 N6544 2 N6544 2 N6545 2 N6546 2 N6546 2 N6546	6.00 5.40 1.05 1.17 1.26 1.11 1.20 1.29 1.26 1.35 1.50 4.80 5.40 5.50	
N3375 N3390 N33914 N3414 N3416 N3442 N3553 N3564 N3565 N3566 N3566 N3566 N3568 N3568 N3568 N3668 N3642 N3642 N3642 N3643 N3643 N3694 N3693 N3694 N3694 N3702 N3703	6.30 .26 .25 .25 .25 1.35 2.25 1.80 .15 .25 .20 .25 .20 .25 .20 .25 .20 .25 .20 .25 .20 .25 .20 .25 .20 .25 .20 .25 .20 .25 .25 .20 .25 .20 .20 .20 .20 .20 .20 .20 .20 .20 .20	6.00 .17 .16 .15 .16 .75 .125 .12 .16 .14 .16 .14 .16 .17 .16 .14 .23 .14 .23 .14 .15 .16 .17 .17 .16 .17 .17 .16 .17 .17 .17 .18 .18 .18 .18 .18 .18 .18 .18 .18 .18	Calif resident Add \$1.00 to and Visa well number. MINE 2N3866 2N3867 A 2N3903 2N3905 2N3906 2N3933 2N3957 2N3962	Send Che- P.O. Box 2208 and 6% salest cover position is covered. Please thank number ORDERS: 1.05 1.80 1.90 1.91 1.91 1.92 1.90 1.90 1.90 1.90 1.90 1.90 1.90 1.90	1.5Ω 15 2.2Ω 22 3.3Ω 33 4.7Ω 47 6.5Ω 686 RS-14 6.5Ω 687 RS-14 6.5Ω 687 1.20 1.30 1.20 1.30 1.6 1.2 1.2 1.3 1.00 1.70	n 2201 2.2KL n 3301 3.3Kl n 4701 4.7KL n 6801 6.8KL n 6801 6.8KL n 6801 6.8KL n 6801 6.8KL n 6801 6.8KL n 725 Complete av Order to Cry CA 9023 n Order, \$10.00 n Mater Charge car foot date. 641-4064 2N4289 2N4341 2N4347 2N4348 2N4356 2N4360 2N4395 2N4340 2N4395 2N4400 2N4400 2N4402	n 226g 220km n 226g 220km n 226g 220km n 226g 220km n 246g 220km n 246	R 2.2MR R 3.3MR R 3.3MR R 4.7MR R 68R bins2490  ANTA 4NTA 6R 30300 261-7100  NADA Fraser St. 6R 20500 11.40 11.40 11.40 12.00 2.00 .33 .85 .13	SAN   1300 E   5   5   5   5   5   5   5   5   5	MODEL 8020A  TA ANA Edinger Ave. no. CA 92705 547-8424  NYVALE E Camino Res CA 94087 243-4121  .250 .200 .200 .200 .200 .20 .20 .20 .20 .90	11080 Culver (213) T 4518 Teles (602) 177 .144 .177 .144 .144 .436 .566 .600 .666 \$ .566	VER CITY Jeffreson Budde Dity, CA 903305 J 99032695 UCSON LE Broadway an AZ 65711 2 N54419 2 N54420 2 N54449 2 N54449 2 N5445 2 N54545 2 N5456 2 N5456 2 N5456 2 N5458 2 N5458 2 N5458	HOU: 2649 Rithouston (713) 5 PORT 1125 N E Portland (503) 2 30 40 25 25 25 8.10 48 49 50 55	\$37.25 \$37.25 \$35.55 \$34.05 \$\$TON lehmond 1x 77098 29-3489 LAND 82nd Ave 00 89-220 54-5541 .20 .26 .17 .17 .17 .17 .17 .17 .17 .17 .17 .17	2 N6307 2 N6308 2 N6354 2 N6386 2 N6387 2 N6388 2 N6489 2 N6489 2 N6490 2 N6530 2 N6531 2 N6532 2 N6533 2 N6542 2 N6544 2 N6545 2 N6545 3 N6546 4 2 N6545 5 2 N6546 7 2 N6671	6.00 5.40 1.05 1.17 1.26 1.11 1.20 1.29 1.12 1.26 1.35 1.50 4.80 5.40 5.40 5.40 6.60	
N3375 N3390 N3391A N3414 N3416 N3442 N3553 N3563 N3565 N3566 N3566 N3567 N3568 N3568 N3638A N3640 N3642 N3643 N3645 N3645 N3645 N36894 N3694 N3702 N3702	6.30 .26 .22 .25 1.35 2.25 1.80 .15 .20 .25 .20 .30 .20 .25 .25 .20 .30 .20 .25 .25 .20 .25 .20 .25 .20 .25 .20 .25 .20 .20 .20 .20 .20 .20 .20 .20 .20 .20	6.00 .17 .16 .15 .16 .75 .125 .12 .16 .14 .16 .14 .16 .17 .16 .14 .16 .17 .16 .17 .16 .14 .16 .17 .16 .17 .16 .17 .18 .18 .18 .18 .18 .18 .18 .18 .18 .18	Cahit, resident Add \$1.00 to and Visa well number, inter PHONE 2N3866 2N3867 2N3868 2N38774 2N3903 2N3904 2N3905 2N3906 2N3933 2N3957 2N3963 2N3964	Send Che- P.O. Bon 2208 and 6% sales to cover positing a cover positing a cover of the sales to sales	1.50 15 2.20 22 3.30 33 4.70 47 6.50 888 RS-14 ck or Monor RS-15 ck or Monor RS-14 c	II 220II 2.2KL II 330II 3.3KI II 470II 4.7KL II 680II 6.8KL II 680II 6.8KL II 6.8KL	n 226g 220km n 226g 220km n 226g 220km n 26g 220km n 2	12 2.2MΩ Ω 3.3MΩ Ω 3.3MΩ Ω 3.3MΩ Ω 3.3MΩ Ω 68Ω Ω 68Ω Ω 6A 3030° C6A 3030° C	SAN 1300 E Sants Art (714)  SUN 1054 E (808)  2V4 Sunsus 2 N5131  2N5132  2N5133  2N5134  2N5135  2N5172  2N5179  2N5191  2N5192  2N5193  2N5194  2N5195	MODEL 8020A TA ANA Edinger Ave. no. CA 92705 547-8424 NYVALE C Camno Rea CA 94087 243-4121 .25 .20 .20 .20 .20 .20 .90 99 \$ 844 .90 .99	11080 Culver (213) T T 4511 T 144 114 114 114 114 114 114 114 114	VER CITY Jefterson Bivd City, CA 9013695 UCSON E. Broadway a. A2 6571 b) 881-2349 2.N5447 2.N5442 2.N5444 2.N5445 2.N54545 2.N54545 2.N54544 2.N54544 2.N54544 2.N54544 2.N54544 2.N54545 2.N54544 2.N54545 2.N54545 2.N5454	HOUS 2649 Rt. Houston (713) 5 PORT 1125 N E PORTAGO 25	\$37.25 \$35.55 \$34.05 \$34.05 \$54.05 \$5TON chmond 1X 77099 \$21.04 \$	2 N6307 2 N6308 2 N6354 2 N6386 2 N6387 2 N6488 2 N6488 2 N6489 2 N6490 2 N6531 2 N6531 2 N6532 2 N6533 2 N6542 2 N6544 2 2 N6545 2 N6546 2 N6546 2 N6547 3 2 N6677 3 2 N6677	6.00 5.40 1.05 1.17 1.26 1.11 1.20 1.29 1.11 1.20 1.26 1.35 1.50 1.80 5.40 5.40 5.50 8.40 6.60 6.60 7.50	
N3375 N3390 N33914 N3414 N3416 N3442 N3553 N3565 N3566 N3566 N3566 N3568 N3568 N3640 N3642 N3642 N3642 N3643 N3642 N3643 N3642 N3643 N3640 N3642 N3642 N3643 N3642 N3643 N3645 N3645 N3667 N3667 N367 N367 N367 N367 N367 N3	6.30 .26 .25 .22 .25 1.35 2.25 1.80 .15 .20 .25 .20 .30 .20 .25 .25 .20 .35 .25 .25 .25 .20 .25 .20 .20 .20 .20 .20 .20 .20 .20 .20 .20	6.00 .17 .16 .15 .16 .75 .1.25 .12 .16 .14 .16 .14 .20 .14 .16 .14 .23 .16 .14 .23 .16 .14 .15 .16 .17 .17 .17 .18 .18 .18 .18 .18 .18 .18 .18 .18 .18	Calif. resident Add \$1.00 to and Visa well number, inter PHONE 2N3866 2N3867 2N3904 2N3905 2N3905 2N3905 2N3906 2N3933 2N3957 2N3962 2N3964 2N3965	Send Chew 2206 Send C	1.50 15 2.20 22 3.30 33 4.70 47 6.50 68 RS-14 1.00 1.00 1.00 1.00 1.00 1.00 1.00 1.00	III 220II 22KI III 330II 33KI III 470II 47KKI III 680II 68KI III 680II 68KI III 68CI III 68CI II 68CI I	n 226 220km a 30km a 30km a 30km a 30km a 30km a 30km a 60km a 60	R 2.2MΩ R 2.2MΩ R 3.3MΩ R 3.3MΩ R 4.7MΩ R 68Ω mr62490 ANTA dmont Rd.h GA 30300 261-7100 NADA Fraser St / BC V5W 324-0707 .14 1.00 2.00 .33 .85 .13 .13 .13 .13 .12 .12	SAN   1300 E   5   5   5   5   5   5   5   5   5	MODEL 8020A TA ANA Edinger Ave. na. CA 92705 547-8424 NYVALE 6 Camno Rea CA 94087 243-4121 25 20 20 20 25 84 90 99 \$ 844 90 99 5.98	11080 Culver (213) T T	VER CITY Jefferson Biede City, Ca 902301 J 390-35595 UCSON LE Broadway at 2 857-11 J 881-2348 2 N54419 2 N54420 2 N54420 2 N54449 2 N54451 2 N54545 2 N5456	HOU: 2649 Rithouston (713) 5 PORT 1125 N E Portland (503) 2 30 40 25 25 25 8.10 48 49 50 55	\$37.25 \$35.55 \$34.05 \$TON chmond 1x 77098 \$2nd Ave 00 R 97220 54-5541 	2 N6307 2 N6308 2 N6354 2 N6386 2 N6387 2 N6488 2 N6489 2 N6490 2 N6530 2 N6531 2 N6531 2 N6532 2 N6533 2 N6544 2 N6545 2 N6545 2 N6546 2 N6546 3 2 N6547 3 2 N6546 3 2 N6547 3 2 N6671 3 2 N6673 4 2 N6673	6.00 5.40 1.05 1.17 1.26 1.11 1.20 1.29 1.12 1.26 1.35 1.50 4.80 5.40 5.40 5.40 6.60	
N3375 N3390 N3391A N3414 N3416 N3442 N3553 N3563 N3566 N3566 N3566 N3568 N3638A N3638A N3638A N3642 N3643 N3642 N3643 N3644 N3643 N3644 N3645 N3694 N3694 N3703 N3704 N3705	6.30 .26 .22 .25 1.35 2.25 1.80 .15 .20 .25 .20 .30 .20 .25 .25 .20 .30 .20 .25 .25 .20 .25 .20 .25 .20 .25 .20 .25 .20 .20 .20 .20 .20 .20 .20 .20 .20 .20	6.00 .17 .16 .15 .16 .75 1.25 .12 .16 .14 .16 .14 .16 .17 .16 .14 .23 .16 .14 .23 .11 .13 .13 .13 .13 .13	Calif. resident Add \$1.00 to and Visa well number, inter PHONE 2N3866 2N3867 2N3904 2N3905 2N3905 2N3905 2N3906 2N3933 2N3957 2N3962 2N3964 2N3965	Send Che- P.O. Bon 2208 and 6% sales to cover positing a cover positing a cover of the sales to sales	1.50 15 2.20 22 3.30 33 4.70 47 6.50 888 RS-14 ck or Monor RS-15 ck or Monor RS-14 c	n 2201 2.2KL n 3301 3.3Kl n 4701 4.7KL n 6801 6.8KL 1.25 Complete - 2.5 Complete	n 226g 220km n 30km n 80km n 8	12.2MΩ Ω 3.3MΩ Ω 3.3MΩ Ω 3.3MΩ Ω 3.3MΩ Ω 4.7MΩ Ω 6810 imp52.490 ANTA dmont Rd.h (6A 3030 to 1.4 to	SAN   1300 E   5anta A   (714)	MODEL 8020A  TA ANA Edinger Ave. na CA 92705 547-8424  NYVALE E Camno Rea CA 94087 243-4121  .25 .20 .20 .20 .25 .84 .90 .99 \$.844 .90 .99 \$.844 .90 .99 \$.844 .90 .99 \$.844 .90	11080 Curver (2133 T T T	VER CITY Jefferson Bwd Lity, CA 901305 Lity CA 9013	HOUS 2649 Rt Houston (713) 5 PORT 1125 N.E Portland (503) 2 25 .25 .25 .25 .25 .25 .25 .25 .25 .2	\$37.25 \$37.25 \$35.55 \$34.05 \$34.05 \$34.05 \$34.05 \$34.05 \$23.489 \$23.48	2 N6307 2 N6308 2 N6354 2 N6386 2 N6387 2 N6488 2 N6487 2 N6489 2 N6490 2 N6530 2 N6531 2 N6532 2 N6532 2 N6532 2 N6542 2 N6545 2 N6545 2 N6546 2 2 N6545 2 N6547 3 2 N6672 2 N6673 3 N6675 5 N6675 7 2 N6675 7 2 N6675 7 3 N83	6.00 5.40 1.05 1.17 1.26 1.11 1.20 1.29 1.12 1.26 1.35 1.50 4.80 5.40 5.40 5.40 6.00 7.50 7.80 9.00 9.00	
N3375 N3390 N3391A N3414 N3416 N3442 N3553 N3563 N3566 N3567 N3568 N3568 N3569 N3638 N3642 N3642 N3642 N3642 N3642 N3642 N3643 N3642 N3643 N3642 N3643 N3642 N3642 N3643 N3642 N3642 N3643 N3642 N3643 N3642 N3643 N3644 N3643 N3644 N3645 N364 N3645 N3645 N3645 N3645 N3645 N3645 N3645 N3645 N3645 N3645 N3645 N364 N364 N364 N364 N364 N364 N364 N364	6.30 .26 .25 .22 .25 1.35 2.25 1.80 .15 .20 .25 .20 .25 .20 .30 .20 .25 .25 .25 .25 .25 .25 .25 .25 .20 .25 .20 .25 .20 .20 .25 .20 .20 .20 .20 .20 .20 .20 .20 .20 .20	6.00 .17 .16 .15 .16 .75 .12 .12 .14 .16 .14 .20 .14 .16 .14 .23 .16 .14 .23 .16 .14 .15 .16 .17 .17 .18 .19 .19 .19 .19 .19 .19 .19 .19 .19 .19	Cahit, resident Add \$1.00 to and Visa well number, inter PHONE 2N3866 2N3867 2N3963 2N3904 2N3905 2N3906 2N3906 2N3963 2N3967 2N3962 2N3963 2N3967 2N3962 2N3963 2N3967 2N3962 2N3963 2N3963 2N3963 2N3964 2N3965 2N3972 2N4030	Send Cheeve Send Cheeve Send Cheeve Send Cheeve Send Cheeve Send Send Send Send Send Send Send Sen	1.50 15 2.20 22 3.30 33 4.70 47 6.50 88 RS-14 ck or Mone 8R, Culver as Minimum and handling i include y include y and espirel (213) 70 1.20 1.30 1.6 1.2 1.2 1.3 1.00 1.70 3.4 3.8 4.6 4.6 5.59 5.59	n 220n 2.2kt n 470n 4.7kt n 680n 6.8kt n 680n 6.8kt n 680n 6.8kt n 680n 6.8kt n 680n 6.8kt n 680n 6.8kt n 00der. \$10.00 n Master Chargo our charge car fron date. 641-406d 2 N4289 2 N4341 2 N4345 2 N4360 2 N4360 2 N4401 2 N4401 2 N4402 2 N4401 2 N4402 2 N4401 2 N4402 2 N4401 2 N4402 2 N4401 2 N4402 2 N4401 2 N4402 2 N4403 2 N4402 2 N4403 2 N4402 2 N4403 2 N4403 2 N4403 2 N4403 2 N4403 2 N4404 2 N4416 2 N4425 2 N4427	n 226g 220km a 30km a 30km a 30km a 30km a 30km a 30km a 60km a 6	R 2.2MΩ R 2.2MΩ R 3.3MΩ R 3.3MΩ R 4.7MΩ R 68Ω Inne2490 ANTA dmont Rd.h GA 30300 (261-7100 NADA Fraser St. r 8C V5W 324-0707 1.40 2.00 2.00 3.33 8.55 1.3 1.13 1.12 1.12 6.64 3.30 1.00	SAN   1300 E   5   5   5   5   5   5   5   5   5	MODEL 8020A TA ANA Edinger Ave. a. CA 92705 547-8424 NYVALE C Camno Rea CA 94087 243-4121 .25 .20 .20 .20 .20 .20 .75 .84 .90 .99 S .84 .90 .99 5 .98 .19 .19	11080 Culver (212 12 12 12 12 12 12 12 12 12 12 12 12	VER CITY Jefferson Bide City, Ca 90:303 J 390:3595 UCSON LE Broadway A 2 857-11 J 881-2348 2 N5449 2 N5449 2 N5449 2 N5445 2 N5445 2 N5454 2 N5445 2 N5456 2 N5456 2 N5456 2 N5457 2 N5458	HOUS 2649 Rt Houston (713) 5 PORT 1125 N E PORTAGO 25	\$37.25 \$37.25 \$35.55 \$34.05 \$34.05 \$34.05 \$34.05 \$34.05 \$20.1489 \$	2 N6307 2 N6308 2 N6354 2 N6386 2 N6387 2 N6488 2 N6487 2 N6489 2 N6490 2 N6531 2 N6531 2 N6531 2 N6532 2 N6533 2 N6544 2 N6545 2 N6546 2 N6546 2 N6547 3 2 N6674 2 N6672 2 N6673 3 N6674 3 N6675 3 N6674 3 N6674 3 N6674 3 N6675 3 N6674 3 N6674 3 N6674 3 N6675 3 N6674 3 N6674 3 N6674 3 N6675 3 N6674 3 N6	6.00 5.40 1.05 1.17 1.26 1.11 1.20 1.29 1.26 1.35 1.50 4.80 5.40 5.50 7.80 8.40 6.60 7.50 9.00	
N3055 N3375 N3375 N3391A N3414 N3416 N3440 N3442 N3553 N3564 N3565 N3566 N3566 N3566 N3566 N3568 N3568 N3640 N3642 N3642 N3642 N3640 N3642 N3640 N3647 N3687 N3687 N3687 N3687 N3687 N3687 N3687 N3693 N3700 N3701 N3706 N3707 N3708 N3709	6.30 .26 .25 .25 .25 .1.35 .2.25 .1.80 .15 .25 .20 .25 .20 .25 .20 .25 .20 .25 .20 .25 .20 .20 .25 .20 .20 .20 .25 .20 .20 .25 .20 .20 .20 .20 .20 .20 .20 .20 .20 .20	6.00 .17 .16 .15 .16 .75 .125 .12 .14 .16 .14 .16 .14 .20 .14 .16 .14 .23 .16 .14 .13 .13 .13 .13 .13 .13 .12 .12 .12 .12 .14 .15 .15 .15 .15 .15 .15 .15 .15 .15 .15	Calif resident Ado \$1.00 to and Visa well number. MINE 2N3866 2N3867 2N3903 2N3905 2N3906 2N3933 2N3957 2N3962 2N3963 2N3965 2N3970 2N3970 2N4030 2N4031	Send Cheeve Send Cheeve Send Cheeve Send Cheeve Send Send Send Send Send Send Send Sen	1.50 15 2.20 22 3.30 33 4.70 47 6.50 88 RS-14 Ek or Mone BR. Culver as. Muirmund and experies (213) .70 1.20 1.30 .16 .12 .13 .13 .100 1.70 .34 .38 .46 .59 .59	III 220II 22KI 10 130II 23KI 10 130II 23KI 10 130II 23KI 10 180II 6 8KI 10 180II	n 22 6 2 20 km n 3 km n n 1 km n n n n n n n n n n n n n n n n n n	12.2MΩ Ω 3.3MΩ Ω 3.3MΩ Ω 3.3MΩ Ω 3.3MΩ Ω 4.7MΩ Ω 6810 imp52.490 ANTA dmont Rd.h (6A 3030 to 1.4 to	SAN   1300 E   1300	MODEL 8020A  TA ANA Edinger Ave. 12 CA 94087  243-4121  255 200 205 255 200 205 844 900 99 \$ 844 900 99 199 199 200	11080 Colver (213	VER CITY Jefferson Bwd Lity, CA 901305 Lity CA 9013	HOUS 2649 Rt Houston (713) 5 PORT 1125 N.E Portland (503) 2 25 .25 .25 .25 .25 .25 .25 .25 .25 .2	\$37.26 \$35.55 \$34.05 \$34.05 \$34.05 \$34.05 \$34.05 \$34.05 \$29.3489 \$29.3489 \$29.3489 \$29.3489 \$20.26 \$4.66 \$1.77 \$1.	2 N6307 2 N6308 2 N6354 2 N6386 2 N6387 2 N6388 2 N6489 2 N6489 2 N6490 2 N6530 2 N6531 2 N6532 2 N6533 2 N6544 2 2 N6543 2 N6545 2 2 N6674 2 2 N6674 3 2 N6677 3 3 N83 3 3 N84 3 3 N84 3 3 N85 3 3 N128	6.00 5.40 1.05 1.17 1.26 1.11 1.20 1.29 1.26 1.35 1.50 1.80 4.80 5.40 5.40 5.40 6.60 7.80 8.40 6.60 7.50 7.80 8.00 8.00 8.00 8.00 8.00 8.00 8.00 8.00 8.00 8.00 8.00	
N3375 N3390 N3391A N3414 N3416 N3442 N3553 N3563 N3566 N3567 N3568 N3568 N3569 N3638 N3642 N3642 N3642 N3642 N3642 N3642 N3643 N3642 N3643 N3642 N3643 N3642 N3642 N3643 N3642 N3642 N3643 N3642 N3643 N3642 N3643 N3644 N3643 N3644 N3645 N364 N3645 N3645 N3645 N3645 N3645 N3645 N3645 N3645 N3645 N3645 N3645 N364 N364 N364 N364 N364 N364 N364 N364	6.30 .26 .25 .22 .25 1.35 2.25 1.80 .15 .20 .25 .20 .25 .20 .30 .20 .25 .25 .25 .25 .25 .25 .25 .25 .20 .25 .20 .25 .20 .20 .25 .20 .20 .20 .20 .20 .20 .20 .20 .20 .20	6.00 .17 .16 .15 .16 .75 .12 .12 .14 .16 .14 .20 .14 .16 .14 .23 .16 .14 .23 .16 .14 .15 .16 .17 .17 .18 .19 .19 .19 .19 .19 .19 .19 .19 .19 .19	Calif. residents Add \$1.00 to and Visa well number. intel PHONE  2 N3866 2 N3867 2 N3868 2 N38774 2 N3903 2 N3904 2 N3905 2 N3964 2 N3965 2 N3964 2 N3965 2 N3970 2 N3972 2 N4030 2 N4031 2 N4032 2 N4033	Send Chew 2008 and 6% sales to cover positing a cover position and	1.50 15 2:20 22 3:30 33 4:70 47 6:50 88 RS-14 ck or Mone 8R, Culver as Minimum and handling include y include y include y 1:20 1:20 1:20 1:20 1:20 1:20 1:40 1:40 1:40 1:50 1:50 1:50 1:50 1:50 1:50 1:50 1:5	n 22012 2.2KL n 3301 3.3Kl n 47014 3.7KL n 68016 6.8KL n 68016 6.8KL n 68016 6.8KL exp Codey to: Crty CA 9022 Crty CA 9022 Crty CA 9022 Crty CA 9022 Exp Ca 9022 E	n 226g 220km n 25g 220km n 25g 220km n 25g 220km n 37km 130km n 30km 130km n 25km n 25g 220km n 25g 22	12.2MΩ Ω 3.3MΩ Ω 3.3MΩ Ω 3.3MΩ Ω 3.3MΩ Ω 4.7MΩ Ω 68Ω Ω 6A 3030° C 6A 3030° C 7100° C	SAN   Santa Art	MODEL 8020A TA ANA Edinger Ave. a. CA 92705 547-8424 NYVALE C Camon Rea 200 200 200 200 200 200 200 999 \$ .844 900 999 \$ .844 900 999 \$ .984 900 999 \$ .984 900 909 199 199 199 199 199 199 199 199	11080 Culver (2212 T	VER CITY Jeffreson Budde Liv. CA 901305 J 390.3595 UCSON LE Broadway A 2 6571 J 881-2349 2 N5449 2 N5442 2 N5445 2 N54540 2 N5454 2 N5456 2 N5551 2 N5671 2 N5671 2 N5671	HOUS 2649 Rt. Houston (713) 5 PORT 1125 N E Portland (503) 2 25 .25 .25 .25 .25 .25 .25 .25 .25 .2	\$37.25 \$37.25 \$35.55 \$34.05 \$34.05 \$51.00 \$20.489 \$20.489 \$20.480 \$20.	2 N6307 2 N6308 2 N6354 2 N6386 2 N6387 2 N6488 2 N6488 2 N6489 2 N6490 2 N6531 2 N6531 2 N6532 2 N6533 2 N6542 2 N6544 2 N6545 2 N6546 2 N6674 2 N6674 3 2 N6674 3 3 N85 3 3 N85 3 3 N85 3 3 N85 3 3 N155	6.00 5.40 1.05 1.17 1.26 1.11 1.20 1.29 1.11 1.20 1.35 1.50 1.80 4.80 5.40 5.40 6.00 7.80 8.40 6.00 7.50 7.80 9.00 1.80	
N3375 N3390 N33914 N3414 N3416 N3442 N3553 N3566 N3566 N3566 N3566 N3566 N3567 N3568 N3568 N3568 N3569 N3638 N3642 N3642 N3642 N3642 N3642 N3642 N3643 N3704 N3705 N3704 N3708 N3706 N3707 N3708	6.30 .26 .25 .22 .25 1.35 2.25 1.80 .15 .20 .25 .20 .30 .20 .25 .25 .20 .30 .20 .25 .25 .20 .25 .20 .20 .25 .20 .20 .25 .20 .20 .20 .20 .20 .20 .20 .20 .20 .20	6.00 .17 .16 .15 .16 .75 .125 .12 .14 .16 .14 .16 .14 .23 .16 .14 .23 .16 .14 .23 .16 .14 .23 .16 .14 .23 .16 .17 .17 .18 .19 .19 .19 .19 .19 .19 .19 .19 .19 .19	Calif resident Add 91.00 to and Visa well number, and 91.00 to and 91	Send Cheve 200 Box 2200 Box 22	1.50 15 2.20 22 3.30 33 4.70 47 6.50 88 RS-14 20 10 10 10 10 10 10 10 10 10 10 10 10 10	n 220n 2.2kt n 470n 4.7kt n 680n 6.8kt n 641n 6.8kt n 641	n 226 220km a 30km a 60 km a	R 2.2MR R 2.2MR R 3.3MR R 3.3MR R 3.3MR R 14.7MR R 68R hrs2499 AANTA dmont Rd.h GA 30301 T 100 A 1.00 A 1.0	SAN   1300 E   5   5   5   5   5   5   5   5   5	MODEL 8020A  TA ANA Edinger Ave. 12 CA 9408T  243-4121  25 20 25 20 25 84 90 99 \$ 84 90 99 \$ 99 \$ 19 19 20 20 20 20 20 20 20 20 20 20 20 20 20	11080 Cuber (213 14 14 14 14 14 14 14 14 14 14 14 14 14	VER CITY Jeffreson Budde Liv. CA 901305 J 390.3595 UCSON LE Broadway A 2 6571 J 881-2349 2 N5449 2 N5442 2 N5445 2 N54540 2 N5454 2 N5456 2 N5551 2 N5671 2 N5671 2 N5671	HOUS 5 10 10 10 10 10 10 10 10 10 10 10 10 10	\$37.25 \$37.25 \$35.55 \$34.05 \$34.05 \$5TON chmond th 77098 \$2nd Ave 08 97220 54.5541 20 26 26 3.17 1.17 1.17 1.17 1.17 1.17 1.17 1.17	2 N6307 2 N6308 2 N6354 2 N6386 2 N6387 2 N6388 2 N6488 2 N6489 2 N6490 2 N6530 2 N6531 2 N6531 2 N6532 2 N6533 2 N6544 2 N6545 2 N6546 2 N6547 3 N6546 3 N6547 3 N6546 3 N6547 3 N6546 3 N6547 3 N6546 3 N6547 3 N6546 3 N6547 4 N6675 3 N84 3 N84 3 N84 3 N84 3 N85 3 N128 3 N128 3 N156	6.00 5.40 1.05 1.17 1.26 1.11 1.20 1.29 1.26 1.35 1.50 1.80 4.80 5.40 5.40 5.40 6.60 7.80 8.40 6.60 7.50 7.80 8.00 8.00 8.00 8.00 8.00 8.00 8.00 8.00 8.00 8.00 8.00	
N3375 N3391 A N3414 N3414 N3416 N3442 N3553 N3565 N3566 N3567 N3568 N3568 N3569 N3642 N3642 N3642 N3644 N3644 N3643 N3644 N3702 N3703 N3706 N3706 N3707 N3708	6.30 .26 .25 .25 .1.35 .20 .25 .1.80 .15 .20 .25 .20 .25 .20 .30 .20 .25 .20 .25 .20 .20 .20 .21 .19 .19 .19 .19 .19 .19 .19 .19 .19 .1	6.00 .17 .16 .15 .16 .75 .12 .12 .14 .16 .14 .16 .14 .16 .17 .16 .14 .13 .13 .13 .13 .13 .13 .13 .13 .12 .12 .12 .13 .13 .13 .13 .13 .13 .13 .13 .13 .13	Calif resident And St 1/40 to and visa well and visa we	Send Chew 2008 and 6% sales to cover positing a cover position and	1.50 15 2:20 22 3:30 33 4:70 47 6:50 88 RS-14 ck or Mone 8R, Culver as Minimum and handling include y include y include y 1:20 1:20 1:20 1:20 1:20 1:20 1:40 1:40 1:40 1:50 1:50 1:50 1:50 1:50 1:50 1:50 1:5	III 22018 7.24KL 10 10 10 12 1	n 226 220km n 256	12.2MΩ Ω 3.3MΩ Ω 3.3MΩ Ω 3.3MΩ Ω 3.3MΩ Ω 4.7MΩ Ω 68Ω Ω 6A 3030° C 6A 3030° C 7100° C	SAN   1300 E   1300	MODEL 8020A TA ANA Edinger Ave. no. CA 92705 547-8424 NYVALE E Camno Res CA 94087 243-4121  .25 .20 .25 .20 .25 .20 .75 .844 .90 .99 \$.844 .90 .99 \$.984 .90 .99 5.98 19 .19 .19 .20 .20 .20 .20 .20 .20 .20 .20 .20 .20	11080 Culver (2213	VER CITY Jefferson Bwd Chy, Ca 90130 1 390 3696 UCSON LE Broadtway at 2 857-1 1) 881-2348 2 N5419 2 N5420 2 N5440 2 N5445 2 N5445 2 N5458 2 N5458 2 N5458 2 N5456 2 N5457 2 N55550 2 N55551 2 N55572 2 N5672 2 N5672 2 N5672	HOUS 2649 Rt Houston (7503) 2 25 25 25 25 25 25 25 25 25 25 25 25 2	\$37.25 \$37.25 \$35.55 \$34.05 \$34.05 \$34.05 \$34.05 \$34.05 \$34.05 \$34.05 \$29.3489 \$29.3489 \$29.3489 \$29.3489 \$29.3489 \$29.3489 \$29.3489 \$29.3489 \$29.3489 \$29.3489 \$39.3	2 N6307 2 N6308 2 N6354 2 N6386 2 N6387 2 N6488 2 N6488 2 N6489 2 N6490 2 N6531 2 N6531 2 N6532 2 N6533 2 N6542 2 N6545 2 N6545 2 N6545 2 N6674 2 N6677 3 N84 3 N84 3 N85 3 N155 3 N155 3 N158	6.00 5.40 1.05 1.17 1.26 1.11 1.20 1.29 1.26 1.35 1.80 4.80 5.40 5.40 5.50 7.80 9.00 1.80 4.80 6.00 6.60 7.50 1.80	

#### FOR SALE

TELEVISION downconverters 1.6-2.7 GHz \$99.95 postpaid. Details for stamp. GW ELEC TRONICS, POB 688, Greenwood, IN 46142

"THE Intelligence Library" technical secrets. Books on Electronic Surveillance, Lock-Picking, Demolitions, Covert Sciences, etc. One dollar. (refundable): MENTOR PUBLICATIONS. Z, 135-53 Northern Boulevard, Flushing, NY 11354

CABLE TV converters \$39.95. Incredible 96 page catalog free. ETCO, Box 762, Plattsburgh, NY

SAVE up to 46% on energy and reduce your electric bill with new Lite-Bulb Saver. For free brochure write: R.H.E. ENTERPRISES, Dept. RE-680, P.O. Box 600128, North Mlami Beach, FL 33160

SURPLUS chart paper, send SASE for long list, J. DROPPO, 3621 West Sylvester, Pasco, 99301

SCRAMBLED television, encoding/decoding. New Publication. Theory/circults. \$9.95. WORK-SHOP, Box 393 RE, Bethpage, NY 11714

USED test equipment, 714-985-9967 or S.A.S.E. JIM CORLISS, 2446 Vista Drive, Upland, CA 91786

BEARCAT scanners at discount prices. Model 220, list \$419.95, our price \$299.00. S.A.S.E. for complete price list. B&B COMMUNI-CATIONS, 12733 Ridge Road, Albion, NY 14411

KEYBOARDS for synthesizers and organs. Completely assembled with single/or dual contacts. Send for information: DEVTRONIX ORGANS, dept. 70, 6101 Warehouse Way, Sacramento, CA 95826

GIANT Sale: Electronic parts, accessories, antennas, etc. Free catalog! SPECIALTY RADIO SALES, 1000 S.W. Dixle #3-4, Pompano Beach, FL 33060

#### **BUSINESS OPPORTUNITIES**

MECHANICALLY inclined individuals desiring ownership of Small Electronics Manufacturing -without investment. Write: BUSINESS ES, 92-R, Brighton 11th, Brooklyn, NY 11235



Mail Coupon for Your FREE Copy - Dept. RE Quality Surplus Since 1947" . Use VISA or Mastercharge!

FAIR RADIO SALES 1016 E. EUREKA · Box 1105 · LIMA, OHIO · 45802

Find relief in this free booklet. Write. "Dollars and Sense". Pueblo, Colorado, 81009.

We can all beat inflation if we just use our dollars and sense.





**NEW YORK** Stan Levitan 212-777-6400

CHICAGO Ralph Bergen 312-446-1444

LOS ANGELES J.E. Publishing 213-659-3810

Radio-Electronics



#### NPN HIGH VOLTAGE

HOUSE #

VCEO = 450 VDC IC = 3A (5A Peak) FOR TV HORIZONTAL SECTIONS; HIGH VOLTAGE REGULATORS

REPLACES: 2N5076, 2N5077, 2N5838, 2N5665, BDY94, BU126, 2SC2121, 2N5840, 2SC1046, 2N5466, TIP556 AND MANY OTHERS.

LM3046	(CA3046) Transistor Array
RCA 40430	400V 6A TRIAC TO-66
CA3086	RCA Transistor Array80
LM567	Tone Decoder
CD4046	PLL CMOS
LM3302	Quad Comparator
2SC1849	High Freq NPN TO-92 6/1.00
MPS A20	NPN GEN PUR 8/1 00

#### Sound Effects Kit



76477 CHIP IS INCLUDED, EXTRA CHIPS 3.10 EACH

. \$17.50 LESS SPEAKER & BATTERY

The AY3-8910 is a 40 pln LSI chip with three oscillators. three amplitude controls, programmable noise generator, three mixers, an envelope generator, and three D/A converters that are controlled by 8 BIT WORDS. No external pots or caps required. This chip hooked to an 8 bit microprocessor chip or Buss (8080, 280, 6800 etc.) can be software controlled to produce almost any sound. t will play three note chords, make bangs, whistles, sirena, gunshots, explosions, bleets, whines, or grunts. In addition, it has provisions to control its own memory chips with two IO ports. The chip requires +5V @ 75ma and a standard TTL clock oscillator. A truly incredible

\$14.95 W/Basic Spec Sheet (4 pages)
60 page manual with S-100 Interface instructions and several programming examples, \$3.00 extra.

1/2W RESISTOR ASSORTMENT

(Asst.) 200 pieces/2.00

7 WATT AUDIO AMP KIT

SMALL, SINGLE HYBRID IC AND COMPONENTS FIT ON A 2" x 3" PC BOARD (INCLUDED) RUNS ON 12 VOC. GREAT FOR ANY PROJECT THAT NEEDS AN INEXPENSIVE AMP LESS THAN 3% THO @ 5 WATTS. COMPATIBLE WITH SE-01 SOUND KIT. \$5.95

ULTRASONIC RELAY KIT INVISIBLE BEAM WORKS LIKE A PHOTO ELECTRIC

EYE, USE UP TO 25 FT, APART, COMPLETE KIT, ALL PARTS & PC BOARDS. \$21.50



THE PERFECT TRANSFORMER

117VAC primary. 12VAC secondary @ 200ma Great for all you CMOS, or low power TTL projects. PC board mount. 99¢ ea. 3/\$2.50 Size: 1.5" W x 1.25" D x 1.25" H

#### XAN SUPER DIGITS RED

.6" JUMBO LED 6640 COMMON ANODE

**7 SEGMENT** 

NOW A SUPER READOUT AT A SUPER BUY! These are factory free! price and send for yours today, but hurry, the supply is SPECIFY: COMMON ANODE OR COMMON CATHODE

#### PO Box 401244R Garland TX 75040



TUNES SYNTHESIZER
The AY3-1350 is a MOS microc synthesizer of pre-programmed The AY3-1350 is a MOS microcomputer synthesizer of pre-programmed funes for applications in toys, music boxes, and door chimes. The standard device has a set of 25 different popular and classical tunes. In addition there are 3 chimes making a total of 25 tunes.

#### **FEATURES**

external comp

Automatic switch-off signal at end of tune for power saving Envelope control to give organ or piano quality Sequential tune mode

4 door capability when used as door chime
Operation with tunes in external PROM if required

Operation with tunes in external PROM in required
(2708)
Single supply (+5V) Operation
Tunes include: STAR WARS, BEETHOVEN'S 9th & 5th, JINGLE
BELLS, YANKEE DOODLE, STAR SPANGLED BANNER.
CLEMENTINE, GOD SAVE THE QUEEN, O SOLE MIO, WEST
MINISTER AND DESCENDING OCTAVE CHIME PLUS MANY
MORE!
WITH DETAILED SPECS

WITH DETAILED SPECS

	PARTS
TL490	Bar/Graph Driver 2.50
7805	5V 1A Regulator
78M05	%A TO-5 Reg. 5V (Hse. #)
LM3911	Temp. Transducer 1.10
555	Timer IC
723	Voltage Reg. 14 Pin Dip
7812	1A 12V Reg
2N6028	P.U.T. W/Specs
IL-1	Opto Isolator W/Specs
LM380	2W Audio IC W/Specs50
LM377	Dual LM380 W/Specs 1.09
TIP-30	PNP Power TO-220 3/1.00
TIP-31B	NPN Comp. to TIP-30 (Hise #) 3/1 00

\* NO C.O.D.'s

SEND CHECK M.O. OR CHARGE CARD NO.

PHONE ORDERS ACCEPTED ON VISA AND MASTERCHARGE ONLY

#### (214) 278-3553

ADD 5% FOR SHIPPING

TX. RES. ADD 5% STATE SALES TAX

FOREIGN ORDERS ADD 10% (EXCEPT CANADA) (20% AIRMAIL) U.S. FUNDS ONLY.

catalog free on request

# PARTS WAREHOUSE

PO BOX 10101 Rochester, NY 14610 716-381-7265

We now have available a bunch of goodies too good to bypass. Items are limited so order today

MINI KITS - YOU HAVE SEEN THESE BEFORE NOW HERE ARE OLD FAVORITE AND NEW ONES TOO. GREAT FOR THAT AFTERNOON HOBBY.





A super high performance FM wireless mike kit! Transmits a stable signal up to 300 yards with excep-tional audio quality by means of its built in electret mike. Kit includes case, mike, on-off switch, antenna. hattery and super instructions. This is the finest unit available.

EM. 3 Kir FM-3 Wired and Tested

\$14.95

19.95

#### **FM Wireless Mike Kit**

Transmits up to 300° to any FM broadcast rauses any type of the Runs on 3 to 9V. Type FM-2 added sensitive mike preamp mike.

stage. FM-1 kit \$3.95 FM-2 klt \$4.95

#### Universal Timer Kit

Provides the basic parts and PC board required to provide a source of precision timing and pulse generation. Uses 555 timer IC and includes a range of parts for most timing needs.

UT-5 Kit

\$5.95

#### Color Organ

See music come alive! 3 different lights flicker with music. One light each for, high, and mid-range lows. Each individually adjustable and drives up to 300 W. runs on 110 VAC.

> Complete kit. ML.1 \$8.95

Video Modulator Kil Converts any TV to video monitor stable, tunable over ch 4-6. Runs 15V, accepts std. video signal. Bestuthe market! Complete kit, VD-1

Led Blinky Kit

A great attention get-ter which alternately flashes 2 jumbo LEDs Use for name badges. buttons, warning panel fights, anything! Runs on 3 to 15 volts. Complete kit, BL-1 \$2.95

\$7.95

Super Sieuth A super sensitive ampli-fier which will pick up a pin drop at 15 feet! Great for monitoring baby's room or as general pur-pose amplifier Full 2 W rms output, runs on 6 to 15 volts, uses 8-45 ohm

speaker. Complete kit, BN-9

CPO-1

Runs on 3-12 Vdc 1 watt out, 1 KHZ good for Cl Alarm, Audio Oscillator Complete kit \$2 Tone Decoder

An interesting kit, small mike picks up sounds and converts them to light. The louder the

Complete kit. WL-1 \$6.95

Mad Blaster Kit

obnoxious audio Runs on 6-15 VDC

MB-1 Kit

#### Whisper Light Kit

sound, the brighter the light. Includes mike, controls up to 300 W, runs on 110 VAC.

Can also be used as a stable tone encoder Runs on 5 to 12 volts. Complete kit. TD-1 \$5.95

#### Produces upward and downward wail characteristic of a police siren. 5 W peak audio output, runs Produces LOUD ear shattering and attention getting siren like sound Can supply up to 15 watts of

on 3-15 volts, uses 3-45 ohm speaker Complete kit, SM-3

\$2.95

Tone Decoder
A complete tone decoder on a single PC board. Features: 400-

5000 Hz adjustable range via 20 turn pot, voltage regu-lation, 567 IC Useful for touch-tone burst detection, FSK, etc.

Siren Kit

60 Hz Time Base
Runs on 5~15 VDC Low current (2 5ma)
in/month accuracy TB-7 Kit



Call Your Phone Order in Today

TERMS: Satisfaction guaranteed or money refunded COD add \$1.50 Minimum order \$6.00 Orders under \$10.00 add \$7.5 Add 5% for postage insurance, handling Overseas add 15% NY residents add 7% tax

#### CLOCK KITS

Your old favorites are here again. Over 7,000 Sold to Date. Be one of the gang and order yours today!



Try your hand at building the finest looking clock on the market. Its satin finish anodized aluminum case looks great anywhere, while six .4" LED digits provide a highly readable display. This is a complete kit, no extras needed, and it only takes 1-2 hours to assemble. Your choice of case colors: silver, gold, black (specify).

Clock kit 12/24 hour DC-5

\$29.95 Clock with 10 min. ID timer, 12/24 hour, DC-10 \$29.95 Alarm clock, 12 hour only, DC-8 \$29 95 12V DC car clock, DC-7

For wired and tested clocks add \$10.00 to kit price. Specify 12 or 24 hr. format

#### Car Clock

The UN-KIT, only 5 solder connections



Here's a super looking, rugged and accurate auto clock, which is a snap to build and install. Clock movement is completely assembled — you only solder 3 wires and 2 switches. Takes about 15 minutes! Display is bright green with automatic brightness control photocell — assures you of a highly readable display, day or night. Comes in a satin finish anodized aluminum case which can be attached 5 different ways using 2 sided tape. Choice of silver, black or gold case (specify)

DC-3 kit, 12 hour format DC-3 wired and tested

#### Calendar Alarm Clock

Latendar Alarm Clock
The clock that's got ital! 6-5" LEDs.
12/24 hour, snooze, 24 hour alarm, 4
year calendar, battery backup, and
lots more. The super 7001 chip is
used. Size: 5x4x2 Inches. Complete
htt. loss gose, foot pauliship. less case (not available) \$34.95

Under Dash Car Clock

Under Dash Car Clock

12/24 hour clock in a beautiful plastic case features
6 jumbo RED LEDS. high accuracy J 001%, easy
3 wire hookup, display blanks with ignition, and
superinstructions. Optional dimmer aluminationally
adjusts display to ambied jught level
DC-11 clock with migh pracket.

427.9544

DM-1 dimmer adapter Add \$10.00 Assy and Test

#### Video Terminal

A completely self-contained stand alone video ferminal Card. Requires only an ASCII keyboard and TV self to become a complete terminar unit. Features are single 5V supply. XTAL controlled sync and baud rates (10 660), complete computer and keyboard control of cursor. Parily error control and display. Accepts and generates serial ASCIII plus parallel keyboard input. The 6416 is 64 char by 16 lines with scrolling upper and lower case repointed in and has R5-232 and 20ms loop interfaces on becaute Kris RE 6416. Terminal card kit (add \$60.00 for wired unit). \$189,53. Clower Case of Supply \$13,355. Power Case of Supply \$13,355. Power Case of Supply \$15,355. Power

# **PARTS PARADE**

	IC S	PE	CIA	LS
	LINEAR		T	TL
301	LINEAL	\$ .35	74S00 7447	S

7490 74196

301 324		\$
380	1	
	4.0	31
555	200	- \$
556	1111	\$1
565		\$1
566		\$1
567		. \$1
741		10/\$2
1458		S
3900		\$
3914		\$2
8038		\$2

CMOS

SPECIAL 11C90 10116 7207A 7216D 7107C 5314

\$15.00 \$ 1.25 \$17.50 \$ 5.50 \$21.00 \$12.50 \$ 2.95 \$ 2.95 \$ 6.50 5375AB/G

FERRITE BEADS With info and specs. 15/\$1.00 6 Hole Balun Bends. 5/\$1,00

4011 4013 4046 4049 4059 4511 4518 \$2.00 \$1.35 \$1.75 Sockets 10/\$2.00 READOUTS 14 Pin 10/\$2.00 FND 359 4" C C FND 507/510 5"C A MAN 72/HP7730 33"C A HP 7651 .43"C A \$1.00 16 Pin 24 Pin 28 Pin 40 Pin 4/\$2.00 4/\$2.00

**TRANSISTORS** 15/\$1.00 15/\$1.00 15/\$1.00 15/\$1.00 2N3904 NPN 2N3906 PNP 2N4403 PNP 2N4410 NPN 2N4916 FET 4/\$1.00 2N5401 PNP 5/\$1.00 2N6026 4/\$1.00 2N3771 NPN Silicon \$1.50 2N5179 UHF NPN Power Tab NPN 40W Power Tab PNP 40W MPF 102/2N5484 3/\$2.00 3/\$1.00 3/1,00 \$ 50 50/\$2.50 NPN 3904 Type

50/82.50

3/52.00

PNP 3906 Type

2N2646 LLIT

3/\$2.00 5.1 V Zener 20/\$1.00 1N914 Type 50/\$1.00 1KV 2Amp 8/\$1.00 100V 1Amp 15/\$1.00

**25 AMP** 100V Bridge \$1.50 each

Mini-Bridge 50V 1 AMP 2 for \$1.00

Crystals watt. Cut lead for PC mounting, 1/2" center, 1/4" leads, bag of 300 or 3.579545 MHZ 10.00000 MHZ more. 5.248800 MHZ

\$4.95

Switches Mini toggle SPDT Red Pushbuttons N.O AC Adapters Good for clocks, nicad chargers, all 110 VAC plug one end 3/\$1.00 Earphones one end 8,5 vdc @ 20 mA 16. vac @ 160mA 12 vac @ 250mA

3" leads, 8 ohm, good for small tone speakers, alarm clocks, etc 5 for \$1.00 Solid State Buzzers Mini Speaker Approx 2's diam Round small buzzer 450 Hz, 86 dB, soutput on 5-12 vdc at 10-30 mA. radios mike etc 3 for \$2.00 compatible

Stug Tuned Coits
Small 3/16 Hex Slugs turned coil
3 turns. 10/\$1.00 AC Outlet Panel Mount with Leads CAPACITORS ALUMINUM

dc input prod -9 vdc @ 30ma dc produces-15 vdc @ 35ma \$1.25

OISK CERAMIC 01 16V disk 20/\$1.00 1 16V 15/\$1.00 001 16V 20/\$1.00 100 pF 20/\$1.00 047 16V 20/\$1.00 Electrolytic 1000 uF 16V Radial \$.50 500 uF 20V Axial \$.50 150 uF 16V Axial \$/\$1.00 10 uF 15V Radial 18/\$1.00 Ceramic IF Filters mic filters 7 KHz KHz \$1.50 ea. B. W. 455KHz

Trimmer Caps Sprague - 3-40 pt Stable Polypropylen .50 ea. 25K 20 Turn Trim Pot \$1.00 tK 20 Turn Trim Pot \$.50 Crystal Microphone

Smalt 1" diameter ¼" thick crystal mike cartridge \$.75 Coax Connector Chassis mount BNC type \$1.00

9 Vott Battery Clips Nice quality clips %" Rubber Grommets 10 for \$1.00 Connectors
6 pin type gold contacts for mA-1003 car clock module

10 ft. for \$1,00

Parts Bag
Asst of chokes disc caps, tant resistors, fransistors diodes MICA caps etc. mA-16 sm. bag (100 pc) \$1.00 lg bag (300 pc) \$2.50 price Leds - your choice, please specify
Mini Red, Jumbo Red, High Intensity Red, Illuminator Red
Mini Yellow, Jumbo Yellow, Jumbo Green

8/\$1

Veractors

Motorola MV 2209 30 PF Nominal cap 20-80 PF - Tunable range .50 each or 3/\$1.00

#### Audio

\$1.50

\$5.00

\$5.00

Prescaler Make high resolution measurments, great for musical instrument tuning, PL tones, etc. Multiplies audio UP in frequency, selectable x10 or x100 gives .01 HZ resolution with 1 sec. gate time! High sensitivity of 25 my, 1 meg input 2 and built-in filtering gives great performance. Runs on 9V battery, all CMQS.

PS-2 wired

# PRESCALER

Extend the range of your counter to 600 MHz. Works with all counters. Less than 150 my sensitivity. specify -10 or -100

Wired, tested, PS-1B \$59.95 Kit. PS-1B \$44.95

#### 30 Watt 2 mtr PWR AMP

\$29.95

\$39.95

Simple Class C power amp features 8 times power gain. 1 Win for 8 out, 2 W in for 15 out, 4W in for 30 out. Max output of 35 W, incredible value, complete with all parts, less case and T-R relay. \$22.95 PA-1, 30 W pwr amp kit TR-1, RF sensed T-R relay kit 6.95

MRF-238 transistor as used in PA-1 8-10db gain 150 mhz RF actuated relay senses RF

(1W) and closes DPDT relay. For RF sensed T-R relay

TR-1 Kit \$6.95

#### Power Supply Kit Complete triple regulated

supply provides variable 610 18 volts at 200 ma and +5 at 1 Amp. Excellent load regulation, good filtering and small size. Less transformers, requires 6.3 V a 1 A and 24 VCT Complete kit, PS-3LT

OP-AMP Special antible but 500 000 MEG

50 for only	\$9.00		10 for	\$2.00
78MG	\$1.25		7812	\$1.00
79MG	\$1.25	Regulators	7815	\$1.00
723	\$.50		7905	\$1.25
309K	\$1.15	100	7912	\$1.25
7805	\$1.00	All	7915	\$1.25

Shrink Tubing Nubs Nice precut poes of shrink size 1" x 4" shrink to 4" Great for splices 50/\$1.00

Thermalloy Brand To-220 Heat Sinks Opto Isolators - 4N28 type Opto Reflectors - Photo diode + LED Molex Pina
Molex already precut in length of 7. Perfect
for 14 pin sockets 20 strips for \$1.00

\$.50 ea. \$1.00 ea. CDS Photocells Resistance varies with light, 250 ohms to over 3 meg 3 for \$1.00

5 for \$1.00 3 for \$1.00

93

Dynamic Bias Class "A" circuit design makes this unit unique in its class. Crystal clear, 100 watts power output will satisfy the most picky fans. A perpower output will satisfy the most picky fans. A per-fect combination with the TA-1020 low T.I.M. stereo pre-amp.

Specifications

- Output power: 100W RMS Into 8-ohm 125W RMS Into 4-ohm
- Frequency response: 10Hz 100 KHz T.H.D.: less than 0.008%
- S/N ratio: better than 80dB
- Input sensitivity: IV max.
  Power supply: ±40V @ 5 amp



TA-1000 KIT \$51.95 Power transformer \$15.00 each

#### **PROFESSIONAL 10 OCTAVE STEREO GRAPHIC EQUALIZER!!**



Graphic equalizer have been used for years in sound studios and concert arenas but were too expensive to be considered for home use. Now we offer you the facility at an affordable price. This unit can extend your control of your HI-Fi system by minimizing the non-linearities of the combined speaker/room system. Fantastic features as follows:

- 10 double slide controls for two channels Cut out rumble, surface noise and hiss
- Minimizes speaker/room non-linearities
- Frequency response from 30Hz to 16KHz
- 10 tone controls plus defeat, monitor and tape
- selector
- Control range ± 12dB in 10 octaves (30Hz, 60Hz, 120Hz, 240Hz, 500Hz, 1KHz, 2KHz, 4KHz, 8KHz, 16KHz.)
- Operating voltage 117V 50/60Hz.

FACTORY ASSEMBLED UNIT, NOT A KIT SPECIAL PRICE \$117.00 ea

#### SUB MINI SIZE FET CONDENSER MICROPHONE



Specification: - 65dB ± 3db Sensitivity: FEQ. Response: 50 Hz 8 KHz Output Impedance: 1K ohm max Polar Pattern: Omni-directional Power Supply: 1.5V 10V Sound Pressure Level: Max 120dB EM4RP \$2.50 ea. or 2 for \$4.50

#### NEW MARK III 9 Steps 4 Colors **LED VU**

Stereo level indicator klt with arc-shape display panel!!! This Mark III LED level Indicator is a new design PC board with an arc-shape 4 colors LED display (change color from red, yellow, green and the peak output indicated by rose). The power range is peak output indicated by rose! The power range to very large, from —30dB to +50B. The Mark III in-dicator is applicable to 1 watt - 200 watts amplifier operating voltage is 3V - 9V DC at max 400 MA. The circuit uses 10 LEDs per channel. It is very easy to connect to the amplifier. Just hook up with the speaker output!

IN KIT FORM \$18.50

#### **MARK II SOUND ACTIVATED SWITCH KIT**



A new designed circuit employed 2 1.C., a DPDT relay with a led indicator. A condensor microphone comas with the klt. The relay can handle up to 200 watts contact to allow to control most things. Just click the finger, the relay will close, the sec-ond click will release it

Sensitivity can be adjusted by an on board trim-pot. Operating voltage 9V D.C. TY-18 \$8.50 PER KIT

#### MARK IV 15 STEPS LED POWER LEVEL INDICATOR KIT

This new stereo level indicator kit consists of 36 4-color LED (15 per channel) to indicate the sound level output of your amplifier from -36dB ~ +3dB comes with a well-designed silk screen printed plas-tic panel and has a selector switch to allow floating or gradual output indicating. Power supply is 6 ~ 12V D.C. with THG on board input sensitivity con-D.C. with THG on board input sensitivity con-s. This unit can work with any amplifier from 1W trols. to 200WI

Kit Includes 70 pcs. driver transistors, 38 pcs. matched 4-color LED, all other electronic components, PC board and front panel.



**MARK IV KIT \$31.50** 

# 30W+30W STEREO HYBRID AMPLIFIER KIT

It works in 12V DC as well! Kit includes 1 PC SANYO STK-043 stereo power amp. IC LM 1458 as pre amp, PC Board, all control pots and special heat all other electronic parts,



sink for hybrid. Power transformer not in-cluded. It produces ultra hi-fi output up to 60 watts (30 watts per channel) yet gives out less than 0.1% total harmonic distortion between 100Mz

#### **BATTERY POWERED FLUORESCENT LANTERN**

MODEL 888 R **FEATURES** 



Circuitry: designed for operation by high efficient, high power silicon transistor which enable illumination maintain in a standard level even the battery supply drops to a certain low voltage 9" 6W cool/daylight miniature fluores-

• 9" 6W cool/daylight miniature fluores-cent tube. • 8 x 1.5V UM-1 (size D) dry cell battery. • Easy sliding door for changing batterles. • Stainless reflector with wide angle in-creasing lumination of the lantern.

#### STEREO

#### AMPLIFIER



60 W 60 W

COMPLETED UNIT - NOT A KIT!

OCL pre amp. & power stereo amp, with bass, mid-dle, treble 3-way tone control. Fully assembled and tested, ready to work. Total harmonic distortion less than 0.5% at full power. Output maximum is 60 watts per channel at 8½. Power supply is 24 - 36V AC or DC. Complete unit. Assembled \$49.50 ea. Power transformer S 8.50 ea.

#### **5W AUDIO AMP KIT**



2 LM 380 with Volume Control Power Suply 6 18V DC ONLY \$6.00 EACH

#### PROFESSIONAL PANEL METERS



0-50UA 0-30VDC 8.50 ea 0-50VDC 8.50 9.00 ea E. 0-100VDC 9.00 ea.

All meters white face scales. Plastic cover. with black Type MU-52E

#### SPECIAL 0.5" LED SALE ALARM CLOCK MODULE

ASSEMBLED! NOT A KIT!

Features: • 4 digits 0.5" LED Displays • 12 hours real time format • 24 hours alarm audio output • 59 min. countdown timer • 10 min. snooze control.



ONLY \$7.00 EACH
SPECIAL TRANSFO SPECIAL TRANSFORMER (FREE)

#### **DIGITAL AUTO** SECURITY SYSTEM

4 DIGITS PERSONAL CODE!!

SPECIAL \$19.95 proximity trigger

voltage triggered mechanically triggered

This alarm protects you and itself! Entering pro-tected area will set it off, sounding your car horn or siren you add. Any change in voltage will also trigger the alarm into action. If cables within passenger compartment are cut, the unit protects itself by sounding the alarm. 3-WAY PROTECTION!

All units factory assembled and tested

#### A NEW LED ARRAY AND DRIVER FOR LEVEL METERS

This series covers a wide range of level indication uses, output and input voltage, time related change, temperature, light measurement and sound level. The problem of uneven brilliance often encountered with LED arrangements as well as design problems caused by using several units of varying size are substantially reduced. 12 LEDs in one bar:

LEO ARRAY

GL-112R3 Red. Red. Red \$5.50 \$6.50 GL-112N3 Green, Yellow, Red GL-112M2 Green, Green, Red \$6.50 GL-112G3 Green, Green, Green



2.28"



#### LED DRIVERS

1R 2406G is an I.C. specially designed to drive. 12 LED. The number of LED is lineally illuminated according to the control voltage input terminal 21 Operating voltage is 9 12V D.C. S5.35 EACH

#### PROFESSIONAL FM WIRELESS MICROPHONE

TECT model WEM-16 is a factory assembled FM wire-less microphone powered by an AA size battery. Transmits in the range of 88-108MHz with 3 transis-tor circuits and an omni-directional electric condenser. Element built-in plastic tube type case; mike is 61/4" long. With a standard FM radio, can be heard anywhere on a one-acre lot; sound quality was judged very good.

\$16.50

#### FLASHER LED

Unique design combines a jumbo red LED with an IC flasher chip in one package. Operates directly from 5V-7V DC. No dropping resistor neded. Pulse rate 3Hz @ 5V 20mA.

2 for \$2.20

#### BIPOLAR LED RED/GREEN

2 colors in one LED, green and red, changes color when reverse voltage supply. Amazing! 2 FOR \$1.60

#### LCD CLOCK MODULE!

 0.5" LCD 4 digits display - X'tal controlled circults - D.C. powered (1.5V battery) - 12 hr. or 24 hr. display - 24 hr. alarm set - 60 min. countdown timer On board dual back-up lights . Dual time zone display . Stop watch function

NIC1200 (12 hr) \$24.50 EA NIC2400 (24 hr) \$26.50 EA



#### MINI-SIZED I.C. AM RADIO

Size smaller than a box of matches! Receives all AM stations. Batteries and ear phones included.

Only \$10.50



#### 12 DC MINI RELAY

12V	4PDT	3 AMP	3.50	A
12V	DPDT	2 AMP	2.50	
12V	SPDT	3 AMP	1.60	
6V	SPDT	2 AMP	1.30	2

#### LINEAR SLIDE POT

500Ω SINGLE Metal Case 3" Long 2 FOR \$1.20



#### FLUORESCENT LIGHT DRIVER KIT



With Case Only \$6.50 Per Kit

12V DC POWERED Lights up 8 ~ 15 Watt Fluo-rescent Light Tubes. Ideal for camper, outdoor, auto or boat. Kit includes high voltage coil, power transistor, heat sink, all other electronic parts and PC Board, light tube not included!

#### SUPER FM WIRELESS MIC KIT - MARK III



EMC-105

This new designed circuit uses high FEQ. FET transistors with 2 stages pre amp. Transmits FM Range (88and 120 MHz) up to 2 blocks away with the ultra sensitive condenser microphone that comes with the kit, allows you to pick up any sound within 15 ft. away! Kit includes all electronic parts, OSC coils, and P.C. \$11.50 PER KIT Board. Power supply 9V D.C.

#### PRESS-A-LIGHT SELF GENERATED FLASHLIGHT

EXCLUSIVE!! \$3.95 ea Mever worry about battery, because it has none! Easy to carry in pocket and hand to use. Ideal for emergency light. It generates its own electricity by squeezing grip lever. Put one in your car, boat, camper or home. You

#### **ELECTRONIC DUAL** SPEAKER PROTECTOR



Cut off when circuit is shorted or over load to protect your amplifier as well as your speakers. A must for OCL circuits

KIT FORM \$8.75 EA.

#### "FISHER" 30 WATT STEREO AMP



Super Buy Only \$18.50

MAIN AMP (15W x 2) Kit includes 2 pcs. Fisher PA 301 Hybrid IC all electronic parts with PC Board. Power supply ± Fisher PA 16V DC (not included). Pov band with (KF 1% ± 3dB). Vo age gain 33dB. 20Hz - 20KHz.

#### **SUPER 15 WATT** AUDIO AMP KIT

Uses STK-015 Hybrid Power Amp Kit includes: STK-015 Hybrid IC, power supply with power transformer, front Amp with tone control, all electronic parts as well as PC Board. Less than 0.5% harmonic distortion at full power ½dB re-



sponse from 20-100,000 Hz. This amplifier has OUASI — Complimentary class B output. Output max is watt (10 watt RMS) at 40. ONLY att (10 ONLY

#### HICKOK LX303 DIGITAL LCD MULTIMETER



3½ diglts display - 200 hours 9V battery life - Auto zero; polarity; overrange indication - 100MV DC. F.S. sensitivity - 19 ranges and functions - D.C. volt: 0.1 MV to 1000V - A.C. volt: 0.1 V to 600 V - Resistance: 0.19 to 20 M☉ - D.C current: 0.01 A to 100 MA

**OUR PRICE \$71.45** 

#### **PUSH-BUTTON SWITCH**



N/Open Contact Color: Red, White, Blue, Green, Black 3/\$1.00 N/Close also Available 50¢ each LARGE CTY. AVAILABLE



10 pairs - 5 22" long lead. 5 colors Alligator clips on a lead. Ideal for any testing. \$2.20/pack

#### MANY SOUND DECISIONS!



Solid state sound indicator operating voltage 6V DC 30µA. Small size approximately 3/4"x11/4".

Model EB2116 (Continuous) Model EB2126 (Slow Pulse) **\$3.60 EACH** Model EB2136 (Fast Pulse)







# "C" SIZE

**BATTERY PACK** 10 C size ni-cd battery in dng pack gives out 12.5V D.C. 1.8 amp pe hour. All fresh code, pull-out from movie cameras. Can be disconnected to use as single c rette. ed to use ed to use as single c cells. Hard to find \$15.00 per pack of 1D batteries

#### **ELECTRONIC ALARM SIREN**



COMPLETE UNIT Ideal for use as an Alarm Unit or hookup to your car back-up to make a reverse indicator. Light Output up to 130dB. Voltage sup-ply 6 12V

#### SUB MINIATURE TOGGLE SWITCH

SPST 2 FOR 2.80 SPDT 2 FOR 3.20 6 AMP 125V AC CONTACT

#### TRANSFORMERS

	ALL 117 VOLT	INPUT
30V	4 AMP	\$8.50 EA
36V CT	3 AMP	\$10.50 EA
48V CT	3 AMP	\$10.50 EA
24V CT	3 AMP	\$10.50 EA
24V CT	0.8 AMP	\$2.50 EA
12V CT	0.5 AMP	\$2.50 EA
12V CT	120 MA	\$1.80 EA

#### AC POWER SUPPLY

	Wall Type 1	Transformer	
12V AC	Output	200 MA	\$2.75 EA.
16V CT AC	Output	100 MA	\$2,10 EA.
6V DC	Output	120 MA	\$1.90 EA.
12V DC	Output	100 MA	\$1.90 EA.



ULTRASONIC **SWITCH KIT** 

Kit Includes the Ultra Sonic Transducers, 2 PC Boards for transmitter and receiver. All electronic parts and instructions. Easy to build and a lot of uses such as remote control for TV, garage door, alarm system or counter. Unit operates by 9-12 DC. \$13.50

#### COMPLETE TIME MODULE



0.3" digits LCD Clock Module with month and date, hour, minute and seconds. As well as stop watch function!! Battery and back up light is with the module. Size of the module is 1" dia. Ideal for Size of the module 15 , use in auto panel, computer, instrument \$8,95 EACH

#### SOUND ACTIVATED SWITCH



All parts completed on a PC Board SCR will turn on relay, buzzer or trigger other circuit for 2 - 10 sec. (adjustable). Ideal for use as door sound controlled toys many other projects. Supply voltage 4.5V 9V D.C. 2 for \$3.00

#### **FM WIRELESS MIC KIT**



It is not a pack of cigarettes. It is a new FM wireless mic kit! New de-sign PC board fits Into a plastic cigarette box (case included). Uses cigarette box (case included). Uses a condensor microphone to allow you to have a better response in sound pick-up. Transmits up to 350 ft.! With an LED indicator to signal the unit is on #FMM2 KIT FORM \$7.95

#### REGULATED DUAL **VOLTAGE SUPPLY KIT**

±4 30V DC 800 MA adjustable, fully regulated by Fairchild 78MG and 79MG voltage regulator I.C.



kit includes all electro-nic parts, filter capaci-tors, I.C., heat sinks and P.C. board. heat sinks

\$12.50 PER KIT

#### SPECIAL SALE AA SIZE NI-CD 4 FOR \$3.60

RECHARGEASLE BATTERIES LIMITED QUANTITY AVAILABLE

#### **BECKMAN FET** LIQUID CRYSTAL DISPLAY

Overall size 2" x 1.2" 0-5" characters reflective type.

Model 737-01 — for clock 4 digits with PM, alarm, snooze, colen indicators. Model 739-04 - for panel meter 4 digits.

Model 739-03 — for panel meter 3% digits with  $\pm$  sign and over range indicator.

All displays include zeber connectors and front bezel. With data sheets. Your choice — any model \$7.50 EACH

88:88 739-04

88:88

₹1.8:8.8

#### POWER SUPPLY KIT

0-30V D.C. REGULATED Uses UA723 and ZN3055 Power TR output can be adjusted from 0-30V, 2 AMP. Complete with PC board and all electronic parts. Transformer for Power Supply, 2 AMP 24V x 2 \$8.50 AMP 24V x 2



0-30 Power Supply \$10.50 each

# I.C. TEST CLIPS Same as the E-Z clips With 20" Long Leads

In Black and Red Colors per pair



#### SOUND GENERATOR I.C.

Creates almost any type of sound — gun shot, ex-plosion, train, car crash, star war, birds, organ ext. A built-in audio amplifler provides high level output. Operates from one 9V battery, 28 pin dip; we supply the datas. \$2.90 EACH

#### **ELECTRONIC SWITCH KIT**

CONDENSER TYPE Touch On Touch Off uses 7473 I.C. and 12V relay \$5.50 each



#### 1 WATT AUDIO AMP/

parts are pre-assembled on a ni PC Board. Supply Voltage 6 mini 9V D.C. SPECIAL PRICE \$1.95 ea.



#### LOW TIM DC STEREO PRE-AMP KIT TA-10 20

Incorporates brand-new D.C. design that gives a frequency response from OHz — 100KHz ±0.5dB! Added features like tone defeat and loudness control

Added features like tone defeat and loudness control let you tallor your own frequency supplies to eliminate power fluctuation!

Specifications: T.H.D. less than .005% • T.I.M. less than .005% • T.E.W. less than .005% • T.E.W. less than .005% • Frequency response: DC to 100KHz ±0.5dB • RIAA deviation: ±0.2dB • S/N ratio: better than .70dB • Sensitivity: Phono .2W 47K/Aux. 100MY 100K • Output level: 1.3V • Max. output: 15V • Tone control: bass ±10dB @ 50Hz/treble ±10dB @ 15Hz • Power supply: ±24 B.C. @ 0.5A Kit comes with regulated power supply.

Kit comes with regulated power supply, is a 48V C.T. transformer @ 0.5A.

**ONLY \$44.50** 



#### SOLID STATE **ELECTRONIC BUZZER**

Mini size 1" x 3/4" x 3/4 Supply voltage 1.5V - 12V Ideal for Alarm or Tone Indicator





#### FORMULA INTERNATIONAL INC.

SHIPPING AND HANDLING CHARGES
neer \$50,00 purchase | Over \$50,00 purchase |
| St. | Total Under \$50.00 California e Calif. (includes Mexico & Canada)

Catalogue



Outlide Calif. (Includes Meeths & Arests.)

(Per ICAR)

(Per ICAR) 12603 CRENSHAW BLVD., HAWTHORNE, CA 90250 PHONE: (213) 973-1921 + (213) 679-5162

95



VISA

are paks even a 49'er can dig!

FREE! FREE! WITH ANY \$30 ORDER, PICK A \$2.99er FREE!



		_
rs.		-
H	200 PC-SEMICON SPECIAL, assorted semis of all types. Untested material, (#3300)	\$2.9
H	20-MOTORS MOTORS, assid. sizes speeds & types, 1.5-12 volts, (#2551A)	2.9
H	200-LONG LEAD DISCS, prime, marked caps, assorted material, (#2598)	2.9
Н	100-PLASTIC TRANSISTORS, untested, TO-92, asst. types (#2604)	2.9
ш	50-SLIDE SWITCHES, various shapes, sizes, and types, (#2726) 75-IRANSISTOR ELECTROLYTICS, epoxy encapsulated, asst. values, (#2747) 250-HALF WATTERS, 100%, color-coded resistors, asst. values, (#3046)	2,9
	75-TRANSISTOR ELECTROLYTICS, epoxy encapsulated, asst. values, (#2747)	2.9
	250-HALF WATTERS, 100%, color-coded resistors, asst. values, (#3046)	2.99
	25-SLIDE VOLUME CONTROLS, various values & types, for Hi-Fi, etc. (#3057)	2.9
	50-UPRIGHT ELECTROS, 100%, assorted values & voltages, marked, (#3226)	2.99
	25-SLIDE VOLUME CONTROLS, various values & types, for Hi-Fi, etc. (=3057) 50-UPRIGHT ELECTROS, 100%, assorted values & voltages, marked, (=3226) 20-ROCKER SWITCHES, white rockers, DPDT, solder lugs, 125V 44, (=3302A)	2.9
a.	50-MINI POTS, pc style, single turn, assorted values, (#3345)	2.99
	50-MMN POTS, pc style, single turn, assorted values, (#3345) 20-(JM80 RED LEDS, 3V J0 mA, 100% good material, red dome lense, (#3369) 3-50UND TRIGGERS, sound activated amp, 5CR triggered, on 3" board, (#3625) 50-TRANSISTOR SOCKETS, assortment may include; TO-19,56-63, etc, (#3645)	2.99
	3-SOUND TRIGGERS, sound activated amp, SCR triggered, on 3" board. (#3625)	2.9
	50-TRANSISTOR SOCKETS, assortment may include; TO-19,5,66,3, etc. (#3845) 100-CABLE TIES, 4" non-slip white plastic, like Ty-wrap, (#5218)	2.9
n	100 CARLETIES A" con cliq white plactic like Twoman (#5218)	3 94
	150-FEDT HRU CAPS, assorted types & sizes, for RF, UHF, etc. (-5668A) 250w WAIT RESISTORS, assId carbons, Garbo-films, some 5%ers, (r5979A) 100-PLESSY CAPS, ceramic blocks in assorted sizes & vlaues, (r6221) 30-HOBBY LEDS, assorted types & colors, mostly dims, some good. (r6225) 100-TILS, 7400 series, incl. gales, till-Johns, etc. unlested. (r6225)	2.9
ā	250. WATT BESISTORS world garbons carbon films some Street (#57874)	2.9
7	100. PISSSY CAPS commiss blocks in secreted sings & plants (#5721)	2 9
=	20 MORPY LEDG second from a color mostly disc come and (#4235)	2.9
5	100 TV - TV - 200 color led colors (los les colors)	2.9
=	100-1115, 7400 series, inc., gaies, rip-riops, etc. unlessed, (#0220)	2.7
2	100-11ts, Fauo series, inc. gaies, inp-riops, etc. unlessed, (#6289) 150 PCHEATSHRINK, silp-over type, shrinks 50%, like Thermo-fit, (#6239) 5-88 ASS LOCKS, with key, 1½" long, for doors, windows, etc. (#6253) 250-MOLEX SOCKETS, "On-a-strip", make your own pc sockets, (#6255) 4-LM-747 OP AMPS, 100% prime, dual linear op amp, DIP package, (#6262) 5-8EFA PHONO PLICES, on youlky addictionable place, 100%, experts of 5-2392)	2.9
4	5-BRASS LOCKS, with key, 1½" long, for doors, windows, etc. (#6253)	2.9
	250-MOLEX SOCKETS, "on-a-strip", make your own pc sockets, (#6255)	2.99
	4-LM-747 OP AMPS, 100% prime, dual linear op amp, DIP package, (#6262)	2.99
	50.RCA PHONO PLUGS, popular audio/speaker plugs, 100% material, (=3.293) 25-CRYSTALS, assorted types, some H6/L/, some frequency marked, (=0.256) 150-SUBMINI IF TRANSFORMERS, asst. may include, osc. antenna, etc. (=6.259)	2.9
3	25-CRYSTALS, assorted types, some H6/U, some frequency marked, (#6256)	2.9
3	150-SUBMINI IF TRANSFORMERS, asst. may include; osc. antenna, etc. (#6259)	2.9
3	60-SQUARE OHM RESISTORS, prime resistors, assl. values, grab 'em! (#6261)	2.9
	30-MICRO MINI REED SWITCHES, 1" long, for alarms, relay systems, etc. (#6263)	2.9
	200 PCCAPACITOR SPECIAL, asst, mylars, polys, micas, etc. 100% good. (#6264)	2.9
3	100-SQUARE OHM RESISTORS, prime resistors, assi, way include; osc. amenia, etc. (#0259) 30-MICRO MINI RED SWITCHES, 1" long, for alarms, relay systems, etc. (#0263) 200 PCCAPACITOR SPECIAL, asst, mylars, polys, micas, etc. 100% good, (#0264) 20-PUSHBUTTON ALARM SWITCH, SPST, momentary, NC, w/hardware, (#0267)	2.9
1	500° PC .HARDWARE STIRPRISE (*approx 1 1 lb acct cremes washer at 404290)	2.9
5	500° PCHARDWARE SURPRISE, (*approx.) 1 lb. asst. screws, washers, etc. (#6271)	2.7
1	SUPPLY DATTER CLIFF, stap connection, course, insulated leads, (#8208)	2.9
1	6-WATCH GUTS, 5-function, LED style, assorted sizes, untested, (#6287)	2,9
4	TO-MEANT DUTY LINE CORDS, white, 2 cond. 6 11. 16 gauge, (#6292)	2.9
	6-WATCH GUTS, 5-function, LED style, assurted sizes, unfested, (#6287) 10-HEAVY DUTY LINE CORDS, white, 2 cond. 6 ft. 16 gauge, (#6292) 20-SINGLE PIN LEDS, green, micro style, 3V 10mA, 100%, (#6293) 40-LED/TRANSISTOR SOCKETS, "snap-ln", 3 pc leads, for TO-5,18,46-etc, (#6297) 200-PRE-FORMED % WATTERS, popular values, snown 5 & 10 Ners, (#6246).	2.9
4	40-LED/TRANSISTOR SOCKETS, "snap-in", 3 pc leads, for TO-5,18,46,etc, (#6297)	2.9
4	200-PRE-FORMED 1/2 WATTERS, popular values, some 5 & 10 %ers, (#6246)	2.99
	50-SCRs & TRIACS, assorted values, 10 Amp TO-220, untested, (#6337)	2.99
]	1-CB CONVERTER, receives CB on car radio, 12 VDC operation; (#5193)	2.99
	200-PRE-FORMED 'W WATTERS, popular values, some 5 & 10 %ers, (#6246).  50-SCR & TRIACS, assorted values, 10 Amp TO-220, untested, (#6317)  1-CB CONVERTER, receives CB on car radio, 12 VDC operation; (#5193)  40-EDGE CONNECTORS, asst. 4 & bp Inp. 2-sided, pc leads, (#6364)  20-6 CELL BATTERY HOLDERS, for AA size cells, 9V clip recepiteal, (#6386)  60-THERMAL FUSES, break at 25F, F. la gauge axial leads, (#6367)  4-0.8" HOBBY READOUTS, 4 digit panels, Com. Cathode, untested, (#6384)  50-TO-5 TRIACS, 50-600 prv., 3 lead TO-5 cans, 60%+ yield, (#6321)  50-TO-5 TRIACS, 50-600 prv., 3 lead TO-5 cans, 60%+ yield, (#6321)	2.99
	20-6 CELL BATTERY HOLDERS, for AA size cells, 9V clip recentical. (#6386)	2.99
	60-THERMAL FUSES, break at 257 F. 14 gauge axial leads. (#6367)	2.99
3	4-0.8" HOBBY READOUTS 4 digit pages Com Cathode votested (#6384)	2,99
3	25-TINY SLIDE SWITCH, only 3/7" cube, SPDT, PC leads, (#6385)	2.99
3	50-TO-5 TRIACS, 50:600 prv 3 lead TO-5 cans 60%4 yield (86221)	2.99
3	30.PLASTIC POWERS 35 watt one 50 and 50 and 50 and 60 and	2.95
5	30-PLASTIC POWERS, 23 wait, pnp & pnp, 50-200 byteb, yteld, (#8321) 30-PLASTIC POWERS, 25 wait, pnp & pnp, 50-200 byteb, TO-220, (#6237) 100-2 WATT RESISTORS, assorted carbons, films, etc. some 5%ers, (#6238) 150 PC-HEAT SHRINK, like Thermo-filt, asst, sizes, khrinks 50%, (#6239) 25-MAGNETIC DISCS, Plastalloy 13/16 dia, x 1/8" discs, (#6294) 350-PLUGS & SOCKETS assorted theme. & totale, wide availate, (#6294)	2.99
ñ	150 OF MEAN CHOINE III. The	2.99
í	26 AACASETIC DICCE DI ALL AND	2.99
1	25-MAGNETIC DISCS, Plastalloy 13/16 dia, x 1/8" discs, (n6/294) 150-PLUGS & SOCKETS, assorted types, & styles, wide varlety, (n3527) 15-PA-263 PC BOARDS, for GE PA-263 stereo amps, pre-etched, (#2013) 40-STERED INDIC ATO	2.99
1	The state of the s	4.77
	13-FA-263 FC BUAKUS, for GE PA-263 stereo amps, pre-etched, (#2013)	2.99
3	40-STEREO INDICATORS, tiny red 1.5V bulbs, for Hi-Fi replacement, (#6244)	2.99
1	40-800V 1A RECTIFIERS, type IN4006, epoxy, axial leads, (#6245)	2.99
2	4-2A 500V BRIDGES, silicon, full wave rectifiers, TO-5 case, (#6248)	2.99
2	10-QUAD PHONO JACKS, 4 RCA jacks on 2 x 11/3" Bakelite strlp, (#6249)	2.99
1	13-74-263 PC BOARDS, for GE PA-263 sterco amps, pre-etched, (#2013) 40-STEREO INDICATORS, tiny red 1.5V bulbs, for Hi-fi replacement, (#6244) 40-800V 1A RECTIFIERS, type (N4006, epoxy, atial leads, (#6245) 40-800V 1A RECTIFIERS, type (N4006, epoxy, atial leads, (#6245) 40-800V 1A RECTIFIERS, type (N4006, epoxy, atial leads, (#6245) 10-QUAD PHONO JACKS, 4 RCA jacks on 2 s 1½" Bakelite strip, (#6249) 50-MODULAR SWITCHES, by Centralab, "push-on" DPDT, 6PDT, etc. (#7350A) 150-"4000" RECTIFIERS, (N4000 series, may include; 50 to 1000V, (#2417) 151-THUMBWHEEL TRIM POTS, snap-in type, assorted values, (#6249)	2.99
1	150-"4000" RECTIFIERS, IN4000 series, may include: 50 to 1000V, (#2417)	2.99
]	15-THUMBWHEEL TRIM POTS, snap-in type, assorted values, (#6299) 50-MAGNIFIED MAN-3's, 7 segment 0. "high, w/"bubble" magnifier, (#6257)	2.99
}	50-MAGNIFIED MAN-3's, 7 segment 0. " high, w/"bubble" magnifier. (#6257)	2.99
1		2.99
1	200-BULLPLATES, asst. resistor-canacitor networks, various values (#6282)	2.00
]	150-METAL CAN TRANSISTORS, asst. 2N #'s in TO-5,1,18, some unmarked, (#2603) 24-LM-340T VOLTAGE REGULATORS, untested TO-220, may incl. 5-24V, (#2635)	2.99
)	24-LM-340T VOLTAGE REGULATORS, untested TO-220 may incl 5,24V (#7425)	2.99
1	150-POLYSTYRENE CAPS, assorted types, styles, & sizes, all good, (#2729)	2.77
		2.99
	250. CFRAMIC CAPS asst tubulars NPO's town coefficient ate (#1820)	
)	60.TMERMISTORS various toward a study and and distinct and the state of the state o	2.99
)	60.THERMISTORS, various types & styles, new Coefficient, 100%, (*4089) 25-IC SOCKETS, asst. 24,28, & 40 pin sockets on G-10 board, (*6380) 25-MINI PLUG & CABLE SETS, 3.5mm pokets on G-10 board, (*6380)	2,99
	75. Add Dillo S. Calle Sere 2 See also 41 in the series of	2,99
	20.8CA PHONO IACKS popular life (set an insulated 2 cond. leads, (#6269)	2.99
	20-8CA PHONO JACKS, popular HIFI Jack on a Babeth strip, (#8530) (#8530) 250-9RE-FORMED DISCS, caps w/leads for PC use, mixed values, (#2605) 50-XIAL ELECTROS, evalues, volues, volts, sizes, What a buy', (#2277) 100-AFFA ELECTROS, and the property of the	2.99
	ADDITION OF THE PROPERTY OF TH	2.99
	DO-MAIAL ELECTROS, asst. values, volts, sizes, What a buy!, (#3227)	2.99
		2.99
	100-POWERS POWERS, 3 to 7 watt power resistors, (#6281) 15-IGNITION SUPPRESSION CAPS, for auto radios, decks, etc. 0.5 mf (#6224)	2.99
	15-IGNITION SUPPRESSION CAPS, for auto radios, decks, etc, 0.5 mf (#6224)	2,99
1	200-COILS & CHOKES, asst. RF,OSC,IF, and peaking types. (#6283)	2.99
1	200-COILS & CHOKES, avsl. RE/OSC.IF, and peaking types. (#6283) 50-POWER TAB TRANSISTORS, plastic NPN, TO-220, asst. types, unlested, (#2425) 24-SKINNY TRIM POTS, multi & single tum, asst. values & types. (#6285)	2.99
1	24-SKINNY TRIM POTS, multi & single turn, asst, values & types (#4-795)	2.99
1	30-HOBBY OPTO COUPLERS, untested, mini DIP, 1500V isolation, (#2629)	2.99
	3-25A 50V BRIDGES "block" type with four lun-type leads (#4241)	
i	3-25A 50V BRIDGES, "block" type, with four lug-type leads, (#6311)	2.99
1	100-DTL IC's, mostly dual JK (lip flops, marked, 100% prime, (#6444)	2.99
		2.99
	TOTAL CONTEST REPORT, FOR BALL FOUND SHATES, SOME W/POINTERS, [#6498]	2.99
1		
1	40-INSTRUMENT KNOBS, for half round shafts, some w/pointers, (#6498) 15-LINE CORDS, heavy-duly, 18 gauge, 6', molded plug, 2-cond. (#6499)	2.9



#### **ULTRA-SMALL** LCD CHRONOGRAPH MODULE

• Only 2-3/8 x 1-1/2 Multi-Function Memory Enables Module

**ELAPSED TIME INDICATOR! DUAL ZONE TIMER!** Cat. No. **ALARM CLOCK!** 92CU6403

P.O. BOX 942- R6 SO. LYNNFIELD, MA 01940

HOW TO ORDER
We honor MASTERCHARGE, VISA, check, and C.O.D.
(25% down) Missimum Order: \$10 Order by phone or
mell, state Cat, No. & description, name & month
of magazine, POSTAGE: USA: and \$3, CARADOLIN; add
\$5, FOREIGN; add \$10, IUS funds]. Excess will be
returned. OPEN ACCOUNTS; (must be listed & rated in
Oun & Bradstreel; Not: 30 PMOME; [\$17] 245-3828.

Electricity from the sun.

5 Volt panel 1/4 amp \$50 2.5 Volt panel 1/2 amp \$40 GIANT 31/2 inch cell, delivers 1 amp \$8.50 Above cell with special motor & prop, runs in sun \$10.25

Computer video monitor chassis 9 inch, 12 voltused \$50 Computer video monitor chassis 12 inch, new \$60 Hy Gain CB chassis, trunk mount \$9.00



Govt surplus walky talky, used cond. 47-55.4 mc range. Ant. \$5 each extra. With data.

\$25 ea 2 for \$45

AN/PRC-6



IR viewer, portable, new with choice of one lens...close up, telephoto or gen. purpose. Requires 6 volt DC btry. \$250

PRINTER CENTRONICS # 101 Visually OK, with head. Sold as is......\$400.00

Shipping extra on all merchandise

Meshna Inc., PO Box 62, E. Lynn, Mass. 01904

CIRCLE 6 ON FREE INFORMATION CARD

#### INTERNATIONAL ELECTRONICS UNLIMITED

.4" ORANGE LED DISPLAY 7 ségment RHD MAN4610 — common anode MAN4640 — common cathode JUMBO RED LED-.20" diffused 100/\$65.00

.4" DRANGE overflow \$1 MAN4630 - common anode \$.89ea 10/\$5.95 .3" RED LED DISPLAY 7 segment RHD XAN72(MAN72 equiv) common anode

10/\$1.00 25/\$2.00 SUBMIN RED LED 100/\$7.50 JUMBO GREEN LED .20" diffused 25/\$2.85 SUBMIN GREEN LED 100/\$9.75

Renn

pk-10 pk-25 pk-100 1.50 2.25 7.50 1.25 2.10 7.25 1.00 1.90 6.75 .95 1.75 6.00 .25 .25 .25 .25 R-OHM R860FY (RM60) \*1% 50ppm/°C 1/4w MIL-R-10509 250V/70°C .138" dia X .355" long (body) ALL STANDARD DECADE VALUES FROM 10ohm to 475K 1-999 1000-5000-10000.5" RED LEO DISPLAY 7 segment RHD FND500 Common Cathode \$.89ea. 10/\$7.75 25/\$17.00

TANTALUM CAPACITORS

			solid dipp	eu .	201			
	1-9	10-		1-9	10-		1-9	10
luf/35V	.30	. 25	4.7uf/16V	. 38	. 30	22uf/16V	.50	
22uf/35V	. 30	.25	4.7uf/25V	.45	. 35	22uf/35V	.60	.55
33uf/35V	. 30	.25	6.8uf/6V	. 35	. 28	33uf/6V	.55	. 45
uf/20V	. 30	. 25	6.8uf/16V	. 45	. 39	33uf/10V	.60	.50
.Suf/20V	. 30	. 25	10uf/16V	.40	.30	47uf/6V	. 60	
.2u1/20V	. 35	.25	10uf/20V	.42	. 35	47uf/15V	.65	.55
.2uf/35V	. 38	.28	15uf/6V	.42	. 35	56uf/6V	. 85	. 75
.3uf/35V	.40	. 30	15uf/20V	.50	.40	100uf/20V		1.40

TANTALUM CAPACITOR ASST. 2ea. of above - 48 caps. \$20.00

POWER SUPPLY KIT PS-29

PLL TOME DECODER 567 B pin DIP

IC BREADBOARD 2 5/16" X 6 9/16" UNIYERSAL BREADBOARD 3 3/16" X 5 1/16" DIPSWITCH - 4 sw 8 pin DIP SPST 1-9 \$1.65e

1N4148 400mr 15/\$1.00 100/\$5.00 1N4001 rectifier 12/\$1.00 100/\$7.00 1N4007 rectifier 10/\$1.00 100/\$9.00 TRAN51STOR - 2N2222A general purpose NPN 1 1-9 \$ .39 pk-10 2.95 pk-100 27.50 POWER SUPPLY KIT PS-29
provides simultaneous outputs of
plus & minus 59, 12V, & 15V.
uses 115/29VCT transformer - 1Amp
total output. kit includes PC board
(2 1/8" X 3 15/16"), all parts incl
transformer, schematic & layout dwg,
14.95ea
10-24 13.50ea
95. 12 50ea

TRANSISTORS 2N3904 NPN TO-92 10/\$1.50 2N3906 PNP TO-92 25/\$3.00 100/\$11.00

DIPSWITCH - B sw

UART 1602B \$3.95ea 10/\$35.00 100/\$275.0G;

Payment by check, M.O., UPS-COO, M/C or YISA. Add \$1.00 shipping/handling in US, Canada & Mexico. Other countries \$1.00 + \$5 of order. California residents add sales tax. Minimum order \$10.00

INTERNATIONAL ELECTRONICS UNLIMITED

225 Broadway Jackson Ca phone 209 223 3870

CRYSTAL CONTROLLED TIME BASE XIT provides accurate 1 hz, 10 hz & 60 hz double buffered outputs from 9VDC input. CMDS compatible. kif includes PC board, (1 5/8" X 3"), all parts (except battery) schemat(c, layout dwg, & instructions. \$15.50ea \$10-24 13.75ea \$25-\$12.50ea

#### **NEW PRODUCTS!**

Super Color S-100 Video Kit \$99.95 Expandable to 256 x 192 high resolution color graphics, 6847 with all display modes computer controlled. Memory mapped, 1K RAM expandacontrolled. Memory mapped. 1K RAM expanda ble to 6K. S-100 bus 1802, 8080, 8085, Z80 etc

Gremlin Color Video Kit \$59.95

32 x 16 alpha/numerics and graphics; up to 8 colors with 6847 chip; 1K RAM at E000. Plugs into Super Elf 44 pin bus. Not expandable to high resolution Graphics

#### Elf II Adapter Kit \$24.50

Plugs Into Elf II providing Super Elf 44 and 50 pln bus plus S-100 bus expansion (With Super Expansion). High and low address displays, state and mode LED's optional \$18.00.

1802 16K Dynamic RAM Kit \$149.00

1802/S-100 expandable to 32K, Hidden refresh w/clocks up to 4 MHz w/no wait states Addl. 16K RAM \$79.00.

#### Quest Super Basic

Quest, the leader in inexpensive 1802 systems announces another first. Quest is the first com pany worldwide to ship a full size Basic for 1802 systems. A complete function Super Basic by Ron Center including floating point capability with scientific notation (number range ± 17E30) 32 bit integer ±2 billion; Multi dlm arrays; String arrays; String manipulation; Cassette I/O, Save and load, Basic, Data and machine language proorams; and over 75 Statements, Functions and

Easily adaptable on most 1802 systems. Requires 12K RAM minimum for Basic and user

programs. Cassette version in stock now. ROM versions coming soon with exchange privilege allowing some credit for cassette version.

\$40.00

Super Basic on Cassette

Tom Pittman's 1802 Tiny Basic Source listing now available. Find out how Tom Pittman wrote Tiny Basic and how to get the most out of il Never offered before. \$ 9.95 S-100 4-Slot Expansion

Super Monitor Vt.I Source Listing \$15.00

Coming Soon: Assembler, Editor, Disassembler, DA/AD, Super Sound/Music, EPROM programmer, Stringy Floppy Oisc System.

A 24 key HEX keyboard includes 16 HEX keys

plus load, reset, run, wait, input, memory pro-

and low address. There is a 44 pin standard connector slot for PC cards and a 50 pin connec-

tor slot for the Quest Super Expansion Board Power supply and sockets for all IC's are in-

cluded in the price plus a detailed 127 pg. Instruc-tion manual which now includes over 40 pgs. of

graphics target game.

oftware into, including a series of lessons to help get you started and a music program and

niversities are using the Super Elf as a course

Remember, other computers only offer Super Elf

features at additional cost or not at all. Compare belore you buy. Super Elf Kit \$106.95, High

address option \$8.95, Low address option

\$9.95. Custom Cabinet with drilled and labelled

plexiglass front panel \$24,95. Expansion Cabinet with room for 4 S-100 boards \$41.00. NiCad Battery Memory Saver Klt \$6.95. All kits and

options also completely assembled and tested.

Questdata, a 12 page monthly software publication for 1802 computer users is available by

subscription for \$12.00 per year. Issues 1-12

of study. OEM's use it for training and R&D

Many schools and

tect, monitor select and single step. Large board displays provide output and optional high



#### RCA Cosmac Super Elf Computer \$106.95

Compare features before you decide to buy any other computer. There is no other computer on the market today that has all the desirable bene fits of the Super Eff for so little money. The Super Elf is a small single board computer that does many big things. It is an excellent computer for ng and for learning programming with its machine language and yet it is easily expanded with additional memory, Full Basic, ASCII Keyboards, video character generation, etc.

Before you buy another small computer, see If it includes the following features: ROM monitor: State and Mode displays: Single step: Optional address displays; Power Supply; Audla Amplifier and Speaker; Fully socketed for all IC's; Real cost of in warranty repairs; Full documentation

The Super Elf includes a ROM monitor for pro ram loading, editing and execution with SINGLE STEP for program debugging which is not in cluded in others at the same price. With SINGLE STEP you can see the microprocessor chip opera ting with the unique Quest address and data bus displays before, during and after executing in-structions. Also, CPU mode and instruction cycle are decoded and displayed on 8 LED indicators

An RCA 1861 video graphics chip allows you to connect to your own TV with an inexpensive video nodulator to do graphics and games. There is a speaker system included for writing your own music or using many music programs already written. The speaker amplifier may also be used to drive relays for control purposes

#### Super Expansion Board with Cassette Interface \$89.95

This is truly an astounding value! This board has been designed to allow you to decide how you want it optioned. The Super Expansion Board comes with 4K of low power RAM fully address able anywhere in 64K with built-in memory protect and a cassette interface. Provisions have been made for all other options on the same board and it fits neatly into the hardwood cabinet alongside the Super Elf. The board includes slots for up to 6K of EPROM (2708, 2758, 2716 or Ti 2716) and is fully socketed. EPROM can be used for the monitor and Tiny Basic or other purposes.

A tK Super ROM Monitor \$19.95 is available as an on board option in 2708 EPROM which has been preprogrammed with a program loader. editor and error checking multi file cassette read/write software. (relocatible cassette file) another exclusive from Quest. It includes register save and readout, block move capability and video graphics driver with blinking cursor. Break points can be used with the register save feature to isolate program bugs quickly, then follow with single step. The Super Monitor is written with

Tiny Basic Cassette \$10.00, on ROM \$38.00, original Eff kit board \$14.95. 1802 software; Moews Video Graphics \$3.50. Games and Music \$3.00, Chip 8 Interpreter \$5.50. subroutines allowing users to take advantage of monitor functions simply by calling them up.

Improvements and revisions are easily done with the monitor. If you have the Super Expansion Board and Super Monitor the monitor is up and running at the push of a button. Other on board options include Parallel Input

and Output Ports with full handshake allow easy connection of an ASCII keyboard to the input port. RS 232 and 20 ma Current Loop for teletyne or other device are on board and if you need more memory there are two S-100 slots for static RAM or video boards. Also a 1K Super Monitor version 2 with video driver for full capa bility display with Tiny Basic and a video interface d. Parallel I/O Ports \$9.85, R\$ 232 \$4.50, TTY 20 ma I/F \$1.95, S-100 \$4.50. A 50 pin connector set with ribbon cable is available at \$15.25 for easy connection between the Super Elf and the Super Expansion Board.

Power Supply Kit for the complete system (see Multi-volt Power Supply below).

Same day shipment. First line parts only Factory tested. Guaranteed money back Quality IC's and other components at factory prices.

#### INTEGRATED CIRCUITS

7400TTL 7400N 17	LM320x-12 1 50 I	CD4021 1 25 CD4022 1 10	4	ELEC	TRONICS
7-400h 17-7-7-00h 17-7-7-00h 17-7-7-00h 17-7-7-00h 18-9-7-7-00h 18-9-7-7-00h 18-9-7-7-00h 18-9-7-7-00h 18-9-7-00h 18-9-00h 18-9-	LIMBORN 12 1 50 LIMBORN 12 1 10 LIMBORN 13 1 10 LIMBORN 14 1 10 LIMBORN 14 1 10 LIMBORN 15 1 1	DE 100 1 1 1 1 1 1 1 1 1 1 1 1 1 1 1 1 1	2104A-8 4 95 2107B 6 1 75 21111 2 1 2 1 2 1 1 1 1 1 1 1 1 1 1 1	NaBSS178 3.75 NaBSS178 3.75 NaBSS178 3.75 NaBSS131 3.75 NaBSS131 3.75 NaBSS137 8.75 Na	RESISTORS 1, wat 5% 10 per type 0.01 10 per type 0.01 10 per type 0.05 10 per type 0.05 50
74150N 95	LM709H 28 LM723H N 50 LM733N 67 LM741CH 35 LM741N 32 LM747H 75 LM748N 35 LM748N 35 LM1748N 35	CD4078 .40 CD4081 28	MM5318 5.50	WIRE WRAP LUEL 3  WIRE WRAP LUEL 3  14 May 1	Sericial Product's times with School Science and Times will School Science and Times will School Science and Times of the Science and Scie
CA3045 90 CA3046 1 10 CA3061 1 80 CA3062 1 90 CA3069 2 95 LM301AN/AH 35 LM3054 35 LM3057N 35 LM306N 85 LM306N 15 LM311H2N 90 LM31717X 3 75 LM316 1 35 LM320K-5 1 90	CD40008 288 CD4010 45 CD4010 28 CD4011 28 CD4011 28 CD4012 28 CD4013 39 CD4014 100 CD4015 100 CD4016 45 CD4017 105 CD4019 45 CD4019 45 CD4019 45 CD4019 45 CD4019 45	6724 3 50 8725 3 20 8726 1 69 8728 2 75 8797 1 69 8798 7 69 MOS.*ME MORY RAM 2101-1 3 95 2102-1 95 2102-1 4 1 25 2102AL-2 1 7 18	1702A 3 9 225138 upper case 6 9 2708 7 7 2716 intel 24 5 2732 45 2732 45 2732 45 2732 45 2732 45 2738 22 5 6 748 75 6 748 75 0 6 748 75 0 6 748 75 0 6 748 75 0 6 748 75 0 75 75 75 75 75 75 75 75 75 75 75 75 75	anculor everything supplicated case 2-PC boards 6-50 CLED Displays 5314 clock Chip, fransformer all components and full instructions Orange displays. Red on 221 95 Case 531.75 Case 531.7	11.131 Mea

#### **ROCKWELL AIM 65 Computer**

based single board with full ASCII-keyboard and 20 column thermal printer, 20 char, alphanumeric display, ROM monitor, fully expandable, \$375.00, 4K version \$450.00, 4K Assembler \$85.00, 8K Basic Interpreter \$100.00

Special small power supply for AIM65 assem. in frame \$49.00. Complete AIM65 in thin briefcase with power supply \$485.00. Molded plastic enclosure to fit AIM65 plus power supply \$47.50. Special Package Price: 4K AIM, 8K Basic, power supply cabinet \$599 00

AIM65/KIM/VIM/Super Elf 44 pin expansion hoard: 3 female and 1 male bus. Board plus 3 rs \$22.95

AIM65/KIM/VIM I/O Expansion Kit: 4 parallel and nal timers \$39.00. PROM 2 serial ports plus 2 inte programmer for 2716 \$150.00.

Multi-volt Computer Power Supply 8v 5 amp, ±18v .5 amp, 5v 1.5 amp, -5v .5 amp, 12v .5 amp, -12 option. ±5v, ±12v are regulated. Kit \$29.95. Kit with punched frame \$37.45, \$4.00 shipping. Kit of hardware \$14.00 Woodgrain case \$10.00. \$1.50 shipping.

PROM Eraser Will erase 25 PROMs Ultraviolet, assembled \$37.50 Safety switch/Timer version

60 Hz Crystal Time Base KIt \$4.40 Converts digital clocks from AC line for to crystal time base. Outstanding accuracy

NiCad Battery Fixer/Charger Kit Opens shorted cells that won't hold a charge and then charges them up, all in one kit w/tull

\$7 25

LRC 7000 + Printer \$389.00

40/64 column dot matrix impact, std. paper interface all personal computers.

P.O. Box 4430E, Santa Clara, CA 95054

(408)988-1640

Will calls: 2322 Walsh Ave.

Televideo Terminal \$845.00

102 key, upper, lowercase, 10 Baud rates 24 x 80 char microprocessor cont. edit. cap

Intertube II Terminal \$874.00

Super Brain Floppy Disk Terminal \$2895.00

79 IC Update Master Manual \$29.95 Complete IC data selector, 2500 pg. master reference guide. Over 50,000 cross references. Free service through 1979. Comestic postage \$3.50. No foreign orders.

S-100 Computer Boards	
8K Static RAM Kit	\$135.00
16K Static RAM Kit	265.00
24K Static RAM Kit	423.00
32K Static RAM KIt	475.00
16K Dynamic RAM Kit	199.00
32K Dynamic RAM Kit	310.00
64K Dynamic RAM Kit	470.00
Video Interface Kit	\$129.00

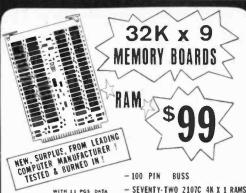
\$8.95 Video Modulator Kit Convert TV set into a high quality monitor w/o affecting usage. Comp. kit w/full instruc.

Digital Temp. Meter Kit \$34.00 Indoor and outdoor. Switches back and forth. Beautiful. 50" LED readouts. Nothing like It available. Needs no additional parts for com-plete, full operation. Will measure - 100° to +200°F, tenths of a degree, air or liquid Beautiful woodgrain case w/bezel \$11.7

TERMS: \$5.00 min. order U.S. Funds. Calif residents add 6% tax. BankAmericard and Master Charge accepted. Shipping charges will be added on charge cards.

FREE: Send for your copy of our NEW 1980 QUEST CATALOG. Include 28¢ stamp.

97



WITH 11 PGS DATA

ACCESS TIME: 250 NS

READ, WRITE: 430 NS

R-M-W: 550 NS

- SEVENTY-TWO 2107C 4K X 1 RAMS

- SELECTABLE 32K X 9 OR 16K X 18

- SIZE: 8.175" X 10.5"

- LOWEST PRICE ANYWHERE!

MOST FAVIASTIC DEMORP OFFER OF ALL THE "MERL'S A CHANCE TO LUND UP YOUR COMPUTER (FILMER B BIT OR 16 BIT) WITH FAST DYNAMIC RAW AT AN UMBELLEVE-ABLE PRICE'S BOARDS ARE NEW, SUMPLUS, COMMERCIAL GRADE, "ISSIED AND BURNED IN, JUMPER SELECTABLE FOR FITHER 752 \*\* 90 FEM : 18 DOPRATION (THE CENTA BITS ARE FOR PARTLY OR EAN BE IDADRED). WITH A LITTLE BIT OF INTERFACING, YOU CAM SAME SEVERAL HUMORD DOLLARS AND RU PAND PLANNING. IN NOT THEY UMITS COMPUTER WITH SOMEWHATEN COMPUTER WITH SERVICE AND THE SERVER HUMORD THE ZION FROM THE TELEVIS EASTER TO QUANTITIES LIMITED GIT UP & RUMAING, SEE "INFO EXPANANCE" BELOW.

ACT FAST ! HE RESERVE THE REGIT TO LIMIT QUANTITIES. INFORMATION PACKAGE ONLY, \$1

INFO EXCHANGE: AS INTERFACTS ARE DEVELOPED BY OUR CUSTOMERS FOR THE VARIOUS POPULAR BUSSES, WE WILL FORWARD COPIES TO YOU IF DESTRED, BE SURE TO INCLUDE A SELF ADDRESSED, STAMPED ENVELOPE WITH YOUR ORDER.

#### DIPSWITCHES

POS. EA DS-4 \$1.10 DS-6 \$1.20 DS-7 \$1.60 DS-8 \$1.50

DELTA-WAKEFIELD TO-3 HEATSINK

10 \$4.50 100 \$380

#### RHYTHM GENERATOR ROM IC

TERN WITH A SWITCH BATA

600 ¥ 154 RCA 40804





"SINGLE 3-6V SUPPLY
"DIRECT DRIVE TO EC LEDS
"O.1 AND 1 SEC. GATE

Build a 7 Digit Portable Counter





DIGITAL VOLTMETER 'ON-A-CHIP' ICL 7106 (LCD) YOUR PICK ICL 7107 (LED) \$1195

ICL8038 FUNCTION GENERATOR S395 C'S FOR MOST V V

**	GOOD BUYS ON POPULAR IC'S	
LM380	5 WATT ANDID POWER AMP	994
LM556	DUAL 555 TIMER	59:
LM723	2-37 VOLT ADJ. VOLTAGE REGULATOR	39€
LM747		394
LM4501	DUAL TRACKING +10 TO +23V REGULATOR	50 .
MM 536	9 60 HZ FREQUENCY GENERATOR	99
	and the same of th	

# IAMONDBACK

ELECTRONICS COMPANY P. O. BOX 12095 SARASOTA, FLA. 33578 [813] 953-2829

... FREE CATALOG ...

ALL MERCHANDISE 100% QUARANTEED
MINIMUM ORDER 3B
FL RESIDENTS ADD 4% SALES TAX
PLEASE INCLUDE SUFFICIENT POSTAGE

#### LONG PLAY 10 HOUR TAPE RECORDER

Top quality AC-DC cassette recorder, modified to provide 5 continuous hours of recording and playback of true fidelity, distortion-free sound on each side of cassette for a total of 10 hours. Unit has many special built in features. TDK D-C180 cassette supplied. NOW ONLY 125.00."



#### PHONE RECORDING ADAPTER

Record incoming and outgoing calls automatically with this all solid state unit connected to your telephone jack and tape recorder. Starts recording unit connected to your telephone jack and tape recorder. Starts recording when phone is lifted. Stops when you hang up, making a permanent record. Easily installed. No monthly charges. FCC APPROVED



# VOX VOICE ACTIVATED CONTROL SWITCH

Solid state. Self contained. Excellent adjustable sensitivity. Voices or other sounds activate recorder. Uses recorder mike or remote mike. 2½ x 1¾ x 1¾ \* \$24.95°



# MICRO MINI MIKE

Among world's smallest, solid state, self contained WIRELESS MIKE. Mercury Bat. furn. Picks up most sounds and transmits without wires up to 300 ft, thru FM Radio, Tuneable. Use as mike, ampf. alarm & alert system, baby sitter, hot line, etc. 2-1/4 x 3/4 x 1/2 \$24.95°

FCC Appro FCC Approved



Phone Call Adapter, VOX, MIKE, (\* plus \$1,00 ea. ship. & hdig.), 10 hr. Recorder (\* plus \$4,00 ship. & hdig.), Calif. res. add tax. Mail Order, VISA, M/C, cod's o.k., quan. dis. avail. Money back gyar. Free data.

AMC SALES, Dept. 19, 9335 Lubec St., Box 928. Downey, CA 90241 (213) 869-8519 CIRCLE 12 ON FREE INFORMATION CARD

#### CIRCLE 44 ON FREE INFORMATION CARD

Omoze	- ON PREE INFORMATION CARD	CIRCI	LE 12 ON FREE INFORMATION CARD
C/MOS IOIODE CLAMPED 1 74C,73 P. 46001 — 22 4073 22 4056 70 74C,73 P. 46001 — 22 4073 22 4056 70 74C,74 90 4000 — 27 4074 74 74 90 4000 — 27 4074 74 90 4000 — 27 4074 74 90 4000 — 27 4074 74 4079 22 4074 74 90 74 4079 22 40 4079 24 74 4079 24 4079 24 4079 24 4079 24 4079 24 4079 4079 4079 4079 80 4079	PRINTED CIRCUIT BOARD  4" x 6" DOUBLE SIDED EPOXY BOARD 1/16" thick 5:50 as	TRANSISTOR SPECIALS 2N130J PNP GET0.5 3/s1 00	PRV   2A   A   A   A   A   A   A   A   A
1468 RS 223 INTENTACE = 11 40 TMS 4050;   1 499 RS 223 INTENTACE = 128 TMS 4056;   1 4 2 2 2 2 2 2 2 2 2 2 2 2 2 2 2 2 2 2	25 wart Infra Red Pulse (SG 2006 equiv.) Laser Diode (Spec sheet included) \$24,95  MINIATURE MULTI-TURN TRIM POTS 100 K , 5K, 10K, 20K, 250K, 1 Meg, \$,75 each3/2.00	TIP 328 PAIP S-10-220 3 86-5 86-5 87-1007 PAIP GE 10-5 3 86-5 86-5 87-1007 PAIP GE 10-5 74155 - 75 87-100 PAIP GE 10-5 74160 - 87-100 PAIP GE 10-7 74161 - 80-7 74161 - 80-7 74162 - 80-7 7	22UF35V 5/81.00 22UF25V 5,40 68UF35V 5/81.00 30UF6V 5/51.00 1UF35V 5/81.00 30UF6V 5/51.00 2.2UF20V 5/81.00 30UF6V 5/51.00 3.3UF20V 4/81.00 100UF15V 5,70 150UF15V 5,95
2716-171-170-174-065 24-99 (ISSS) 2-99 (IS	2N3820 P FET	7401 - 17 7415 - 25 74163 - 22 74163 - 22 74164 - 18 7475 - 35 74164 - 18 7475 - 35 74164 - 18 7476 - 37 7406 - 33 7475 - 48 74165 - 18 7476 - 18	74LS SERIES  74LS01 - 20 74LS103 - 118
DATEL'S DAC 08BC — 8 bit DAC — 89 95  8" DISKETTES — HARD SECTOR \$1.75, 10/915 00  CRYSTALS \$3,45 ca. 2.000 MHz	Silicon Power Rectifiers   PRV   1A   3A   12A   50A   125A   240A   100   06   14   35   30   3.70   5.00   400   0.99   25   65   150   6.50   9.60   6.50   400   0.99   25   65   150   6.50   9.60   11   30   80   2.00   8.50   12.50   800   15   36   1.00   2.50   10.50   16.50   200   20   45   12.5   300   12.50   20.00   SILICON SOLAR CELLS	74174 - 35 74194 - 85 74194 - 85 74194 - 85 7427 - 35 74194 - 85 7427 - 35 74195 - 65 7427 - 35 74195 - 65 7427 - 35 74195 - 85 7429 - 37 74195 - 85 7429 - 37 74195 - 85 7429 - 37 74195 - 87 7429 - 37 7429	741,510
UNIVERSAL 4xx8 MEMORY BOARD KIT 32-2102-1 fully buffered, 16 address innes, on board decoding for any 4 of 64 pages, standard 44 pin buss, may be used with F.8 + KIM SAD 1024 - 1024 STAGE ANALOG SHIFF REGISTER 11 95 LED READOUTS	4" dameter AV at I AMP. \$10.00 IN 4148 (IN914). 15/\$1.00 1 or .01 uf 25V ceramic disc. caps. 16/\$1.00, 100/\$50.00  RS232 DB 25P male. \$2.95 CONNECTORS DB 25S female \$3.50 HOODS \$1.50	14 pin headers 3/13/100 16 pin headers 8/40 ea MM5387AA CLOCK CHIPS 55.95 MM5314 54.75 NO. 30 WIRE WRAP WIRE SINGLE STRAND 100" 51/40	744,5107 - 46 741,5296 - 150 727 50 24,5509 - 65 741,5296 - 150 127,0 50 24,5509 - 65 741,5296 - 150 141,310 - 250 24,45513 - 65 741,5316 - 80 1494 - 50 1494 - 50 24,5514 - 65 744,5316 - 80 24,5516 -
FCS 8024 -4 digit C.C. B* display 9 595 DL707 C.A. 3* 8 .75 FND 503 C.C. 5* 9 55 DL707 C.A. 8* 61 50 FND 510 C.A. 5* 9 55 HP3400 B* C.A. 51 95 DL704 C.A. 5* 9 55 HP3406 B* C.C. 51 95	REGULATORS           323K · 5V 3A * 55,75         340K · 12, 15 or 24 V * 1.50           309K * 51.60         340T · 5.6 .8 .12, 15           723         8 .50         18 or 24 V * \$1.30           320T · 5. 12 or 15V * 81.30         79MG * \$1.35           1M306H * 75         \$ .75	ALCO MINIATURE TOGGLE SWITCHES MTA 106 SPDT. \$11.05 MTA 206 DPDT . \$17.70 MTA 206 PDPDT CENTR OFF. \$18.85 M\$0.206 P.DPDT CENTER OFF LEVER SWITCH. \$11.85	SCR'S TRIACS  1.5A 6A 35A PRV 1A 10A 25A  45 60 1.40 100 100 45 80 1.56  70 80 1.90 200 200 84 1.30 2.10  1.20 1.40 2.90 400 400 1.30 1.90 310  1.20 1.40 2.90 400 400 1.30 1.90 310

Send 250 for our catalog featuring Translators and Rectifiers 145 Hampshire St., Cambridge, Mass.



SOLID STATE SALES P.O. BOX 74D SOMERVILLE, MASS. 02143 TEL. (617) 547-7053

WE SHIP OVER 95% OF OUR ORDERS THE DAY WE RECEIVE THEM

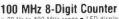
# TEST EQUIPMENT, TOOLS, TELEPHONE DEVICES, FREE 8 pc. Tool Set (value \$14.95) with \$200.00 purchase of merchandise from this ad

#### Logic Probe

Detects pulses as short as 50 µsec • DTL/TTL/HTL/CMOS



**Function Generator** Model 2001 Reg \$185 95





Fully assembled breadboard contains four QT-59S sockets, seven QT-598 bus strips and four 5-way binding posts

#### 31/2-Digit 0.1% Digital Capacitance Meter

9 ranges from 1999 pF to 199.9  $\mu$ F 0.1% of reading accuracy • Auto ver and under range indication



\$15795



**Proto Board with Built-in Power** Supplies

Regulated
Short-proof
Reg. \$154.95

\$12995 Model PB-203A



Model 3001 \$170

#### Portable Digital Capacitance Meter

easures capacitance from of to 1 Farad • Resolves to of • 10 ranges for uracy and resolution • 4 t easy-to-read LED display 0 5% accuracy



Model 2815 Dual Trace 5" 30 MHz

**Triggered Scope** Rise time t1 7 nS or ss • Built-in signal delay line • Flat response with smooth rolloff past 30 MHz • 5mV/cm vertical sensitivity Prohes included

Call for Discount Prices



#### PRECISION



#### 31/2-Digit DMM with LCD Readout

\*\*O .1% DC accuracy = 0.5"
LCD display for high readability = 100 µA current range = 100 µV, 100nA, (£.01 fl resolution = Battery life of over 100 hours = Shielded to stay accurate in RF fields = Low battery warning

LEGISCO.

Model 1479F

LCR Bridge

5 000 W

Highly accurate € digit readout
 Operates on one 9% battery or with AC adapter
 Measures inductance, capacitance, resistance and loss factor

Hickok LX 303 \$69<sup>50</sup>





Simpson 461

Complete with nicke cadmium batteries charger adapter tes

■ 22 Mt? input
resistance ■ 10 Amp
AC DC ■ 1500V Overload
■ EKV Transient
Protection ■ 2 year
battery life \$14995

**LEADER** 

1234

0000



RF Wide Band Signal

DIGITAL MULTIMETERS Sinclair

**PDM 35** 

Reg \$69 95 \$4995

Beckman

**TECH 310** 

5130.

Generator Model LSG-16 Solid state FET oscillator circuitry
 100 kHz to 100 MHz freq. range
 300 MHz on harmonics

**Transistorized** 

Model LCR-740



with Calibrated Variable Delay

Model LBO-515A with probe 1 µsec to 5 sec built-in delay



MHz Dual Trace Oscilloscope

Call for Discount Prices

#### TECHNICIAN AIDS

Attache

Style Model TC100/ST Reg. \$27995

Service Master Model 99-SM Reg \$4750

**EDSYN SOLDAPULLT®** Desoldering Tool\$1595 Model OS017

Econo-Lamp

\$16995

Spring balanced arms Tension control knobs Baked enamel finish Colors: Red. Yellow, Blue, Black, Oyster White. UL for 60W White. • UL for 60W Model XL-334A \$1695 Model MG 10A

SORTIP Cordless Soldering 60 Iron \$2995

Thermal-Spot \$2995 WAHL Circuit Tester

Weller Controlled **Output Soldering** Station

Model WTCPN \$4995

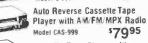
Magnifier Lamp recision ground

#### CAR STEREO PRODUCTS

In-Dash Car Stereos



8-Track Tape Player with AM/FM/MPX Radio \$5250



Cassette Tape Player with AM/FM/MPX Radio \$5750 Model CAS-888

Stereo Power Booster

40% stereo
 20% per channel \$2495
 Bass boost



3-Way Speaker \$1495 BP2000-69TR

Miniature High Fidelity 3-Way Stereo Speakers MINI speakers

sound 69<sup>50</sup> pr

Reg. \$149.95

 Die Cast Aluminum • Long Throw Woofer • Soft Dome Tweeter Extended Midrange Speaker
 80-20,000 Hz • 50 N, 8 ohms

**PRECISION** 

30 MHz Portable Frequency Counter

Model 1827

§65

HICKOK Digital CB

In-Line Tester transmitter output haracteristics.

Frequency • Power • SWR • Modulation % Model 388 Portable VOM Multitester ■ 20 K11 VDC ■ 10 K11 VAC

\$1995

**SPECIALS** 

RCA-VIZ Super Chro-Bar Model WR-538A Reg \$129 95

\$8995 **RC Circuit Box** 30 resistors (15.11 10 M(1) • 18 apacitors (100 pf to 22 μf) \$ 4.0 Neg \$49.95 \$42.



Chess Challenger 7





Portable Oscilloscopes NS

15 MHz



15 MHz Triggered Miniscope Model MS-15 Reg \$319 00 \$26995

30 MHz Dual Trace Triggered Miniscape
Model MS-230 Reg S559 90 \$47995

#### TELEPHONE DEVICES

MURAPHONE Cordless Telephone System

7495

CODE-A-PHONE Telephone Answering



Call Control Reg \$349 95 Model 1400 omatic Dial . \$399.95 \$27995 \$19995 \$24995

GTE Flip-Phone \$3795

BSR X-10 Remote Control for Lights & Appliances



\$7950 NO 19995

Lamp Modules \$14.50 Standard Command Console \$36.00 plance Modules \$14.50 Ultrasonic Command Console \$59.95 with Modules \$14.50 with Hand Held Remote

855 Conklin St. Farmingdale, N.Y. 11735 ■ Master Charge ■ BankAmericard ■ VISA

COD Check Money Order CODs, shipping and insurance extra N.Y. State residents add appropriate sales tax

(800) 645-9518 in N.Y. State call (516) 752-0050

STATIC RAM BOARDS less than 11/2 \$ per lest! • S-100 32K (uses 2114) ASSEMBLED 450ns 499.00 250ns 539.00 Kli 11/2 \$ P. 450ns. 469.00 250ns. 499.00 250ns. 539.00 250ns. 499.00 Bare Board 49.95 Bare Board w/all parts less mem. 99.95

\$-100 16K (S-100 Compatible) WOW!

Low Power
 2 MHz or 4 MHz
 4K Bank Addressable
 Extended Memory Management
 Assembled & Tested

2 MHz ... \$250.00 4 MHz ... \$265.00 LOGOS I BK

149.95 KIT 450ns. 169.95 250ns 450 ns 250ns Bare PC Board w/Data \$21,95 "Special Offer" Buy (4) 8K 450ns

The VISTA V-80 Disk Drive System

23% more storage capacity than

\$ 395.00 \$ 770,00 \$1450.00 \$ 29.95 \$ 39.95

#### THE VISTA V-200 FOR EXIDY



DC-500 HARD DISK INTERFACE

chades CDC Haws 10 MB Drive. Harlace of Your Chaice 500 Controller - TRS 80 Mades II. | 1500.00 | 1500.00 | 1500.00 | 1500.00 | 1500.00

# Apple II # TRS 80 # Cromemco # Others soon A

Cost Bys. 1299.00

#### LOW-COST ADD-ON DISK SUBSYSTEM KIT

★ VISTA Floppy Controller Card Power Supply and Inter-

face Cable
CP/M Disk Operating System
Box of 10 Diskettes

#### IMS STATIC RAM BOARDS

250 ns. \$209.00 \$449.00 \$189.00

\$399.00 \$729.00 ANADEX PRINTER NEW APPLE VERSION Model DP-8000 compact, impact, pa serial. Sprocket feed 84 lines/mln., bi-dire

#### SD SYSTEMS BOARDS

		ICHOMODULE PRICE	LISI
ı	MODEL NO.		PRICI
ı	9600A	Single Board Microcomputer	\$495.00
ľ	9609	Advanced Single Bd Comp. (6809)	595.0
ı	9601	16 Slot Mother Board	175.00
ı	9602	Card Cage	75.0
ı	9603	8 Siot Mother Board	100.00
ı	9604	Power Supply	275.00
	9605	DC Input Power Supply	325.00
	9610	Utility Proto Board	39.00
	9611	Anth Prac/Memory Module	495.00
	9612	Bullered Utility Proto Board	49.00
	9616	32K EPROM/RAM Module	250.00
	9617	EPROM Programming Head	250.00
	9620	16 Channel Parallel I/O Module	295 00
	9622	Serial-Parallel I/O Module	325 00
	9627	16K Static RAM Module 470ns	395 00
	9629	32K Static RAM 450ns	695 DC
	9629A	32K Static RAM 200ns	895 00
	9630	Card Extender	68.00
	9640	Multiple Programmable Timer	395.00
	9650	8 Channel Duplex Serial I/O Mod	395.00
	9655	Intelligent Tape Controller	550.00
	96103	32/32 I/O Module	275 00
	96702	Contact Closura Modula	250.00

UNPOPULATED BOARDS (Also Ave

## APPLE/EXIDY/EXPANDO TRS 80 16K-UPGRADE KIT

Special: TRS80 Schematic ..... \$ 4.95 Expansion Interface Schematic ... \$ 4.95 \* Expansion Interface Con

#### EXPANSIONAM II MEMORY KITS

◆ Phantom
Expando 64 Kit (4116)

16K \$290.00 32K \$365.00

#### LETTER QUALITY SELECTRIC!

TRENDATA 1000 COMMUNICATION STATION

Supplied with docu-mentation. Power input: 115VAZ 10%, 60Hz, 200 Watts. Printer platen, 15° wide Desk size: 20° x 35° wide x 23° deep. Excellent condition. Guaranteed Shpg. Wt. 150 lbs.

NO. TDP-RE232								51	399	9.
NO. TDP-TTRS80								. 1	399	9.
NO. TDP-EBCDIC.								1	299	9.

UV "Eprom" Eraser Model UVs-11E \$69.95 Holds 4 Eprom's at a time. Backed by 45 years

Model S-52T. . . \$265.00

#### EMAKO-20.. Reg. \$777.00 \$599.00

NBELIEVABLEII aps, 60 lpm-Vertica al Unit - 96 Charac



EMAKO-22.....\$799.00 Prints a 132 col/line. Available with parallel or output at same price

MIKA 20.....\$1280.00 9x7, 125 cps 136 characters/line Full 15\* width. Super for business applications requiring large IBM format paper.

#### **NEW CENTRONICS 737 PRINTER**



Uses any paper roll, fanfold, single sheets, 96 character ASCII, 7 x 7 dot matrix, 50 CPS, RS232 or parallel I/O WOW! \$899.00

#### Z-80/Z-80A/8080 CPU BOARD

n board 2708 # 2708 in ower on jump # comple 80 Assembled and Tested -80 Kit. -80 Bare PC Board or 4MHz Speed Add \$15.00 OA Kit. OA Assembled \$129.95

#### S-100 MOTHERBOARD SPECIAL 8 slot expandable w/9 conn reg \$69.95....

SIEMEN'S FLOPPY SALE

• Special buy while
supply lasts.
• 8" Drive with DoubleDensity
• 90 Day Warranty

• 475.00

#### ACOUSTIC MODEM

NOVATION CAT™ 0-300 Baud Bell 103 Answer, Originate



#### DATA BOOKS . COMPUTER BOOKS

1900 R, Master	28.32	Intel MCS 80 f	Manual	7 95
NSC TTL Data	3.95	Intel MCS 40 F	Manual	4.95
NSC Linear.	495	AMD 8080A M	arual .	5.95
NSC Linear App Notes	11.3.95	AMD Schottky	Datahook	4.95
NSC CMOS	3.95	AMI MOS/LSI	Data	3.95
NSC Memory	3.95	G! MOS/LSI D	ata	4.95
Intel Databook .	4.95	Harris Analog (	Jatabash	4.95
Intel MCS 85 Manual.		Ti Linear Contr	ol Data	3.95
SALE + OSBORNE E	OUNS	· BALE	Reg.	Sale
Intro to Micros Vol. 0.			8-60	7.75
Intro to Micros Vol 1			6-40	7.75
8080A Programming.			850	7.75
6800 Programming			850	7.75
Z80 Programming			8'50	7.75
Vol. II Some Real Micro	process	ora w/Binder		27.50

#### SALE . DILITHIUM COMPUTER BOOKS . SALE Underständing Computers BOBOMicrocomputer Expen

FIRST TO OFFER PRIME PRODUCTS TO THE HOBBYIST AT FAIR PRICES

1. Proven Quality Factory tested products only.

2. Guaranteed Satisfaction

3. Over \$1,000,000.00 Inventory 1980 CATALOG NOW AVAILABLE.

Send \$2.00 for your copy of the most complete catalog of co A must fo

101 the 301	ious com	puter user.		
CROPROCE	SSORS	STATIC	D A 84	_
OH 16 bit to 8Mb	\$189.00	STATIC	nam	3
02 16 bit to 64K			1-24	25-99
		21L02 450ns	1.30	1.25
	14.50		1.59	
	16.95	2111	3.75	3.65
0	18.95	2112-1	2.95	2 85
1802	13.95	2101-1	2 90	2.70
OA , .	8.50	2114L-250ns. (4045)	8 95	
OA:4MHz	19.95	2114L-450ns, (4045)	5.50	5 25
E 8085	19.95	4044 250 ns.	8 95	
0.1	14.95	4044 250 ns. 4044 480ns.	5.95	
1.	9 90	EMM4200A	9.75	
1A	14.95	EMM4402	7.95	7.25
3 4-bit Superstice	. 29 95	EMM 4804	12.50	11.50
9900JL	49 95		7.95	
600	39.95	AMD9140/41	10.95	10.25
2	11 50	AMD9130/31	1295	11.95
2A.	16.95	1101	1.95	1.75
100	29 95	P2125/93425 (45ns.)	9.95	8 35
0	11.75	6508 1K + 1 CMOS	7 95	7.95
UB Z.Q MPQ	19 95	6518 1K ± 1 CMOS	7.95	7.95
2P	17 95	74\$189 64 bit Ram	395	3 25
5	19 95	2147 Low Power 4K Static	19.95	18.95

8080/8085 SUPPORT

6502 SUPPORT CHIPS

PROMS

CHARACTER GEN

UARTS/BAUD RATE

KEYBOARD ENCODERS

6809	64 95	DYNAMIC RAN	IS
ADVANCED SU		416/4116 16K (16 Pin) Set of 8 418's 4115 8K (16 Pin)	8 75 62 95 6 95
AM9511 Anth, Processo 9512 Arith Processor 9513 Univ Timing AM9517 DMA Controller AM9519 Universal Intern	175.00 79.95 18.95	4050 4K ± 1 (18 Pin) 4060 4K ± 1 (22 Pin) 4096 4K ± 1 (16 Pin) 2104 4K ± 1 (16 Pin) 4027 4K ± 1 (16 Pin)	4 95 4 95 3 95 4 75 4 95
Z-80 SUPPORT	CHIPS	5261 1.95 64K 110	

			- 1.5
١,	5290 12.45 <b>\$175.00</b>	6002	1.5
	5280 .4.95	6604	49
5	5270 495 RAMS	6605	7.9
	5262 1.95 64K	400BL	4.9
3	5261 1.95 0.44	1103.	19
5	4027 4K a 1 (16 Pint		4.9
5 5	2104 4K + 1 (16 Pin).		4.7
5	4096 4K + 1 [16 Pin].		39
0	4060 4K x 1 (22 Pm).		4.9
D	4050 4K ± 1 (18 Pm)		49
	4115 8K (16 Pin)		6.9
7	Set of 8 418's		629
5	416/4116 16K (16 Pin)		8.7

#### ZERO INSERTION FORCE

8126 Bus Driver	2.95			EDE	EADOUTS	
8228 Svs. Control	5.50			CDF	IEADOU13	
8238 Sys Cont 8251 Prog. I/O 8253 Int. Timer	5.50					
8251 Prog I/O	fl 95	Part No.	3km	Color	Beec/grins	
8253 Int Timer	16.95	DL707	300	And	Corren Carbote	
			300	Rind	Corren Anade	
B257 Prog DMA	18 04	FN0357	357	Red	Comm Cathode	
6259 Prog. Int	17.06	FN0357 FN0501	500	Rest	Comm. Cathode (+1)	
8259 Prog. Int 8275 CRT Controller .	50.05	FN0503 (500)	500	Red	Comm Cathode	
8279 Prog Keyboard.	18.94		500	Rind	Comm. Anage	
		FND508	500	Red	Corren. Arioda (+1)	
6800 SUPPORT C	HIPS	FN0530	500	Green	Comm. Cathode	
-6810 128 ± 8 Ram		FND550	500	Orange	Comm. Cathode Comm. Cathode	
6070 T28 T 0 HBM	475	F MEDBO3 (BOO)	800	Red	Comm. Cathoda	
6820 PIA 6821 PIA	5 95	FN0807(810)	800	Red	Carrem Anade	
6828 Priority Int	6.30	HP5082-7340	600	Red	4 x 7 Hexidecimal	
6834-1 512 : 8 Eprom	9.95	HP5082 7300	600	Red	4 x 7 Sgt Digit RHD	
6845/HD46505 CRT Cont	16.95	HP5082 7731	300	Rec	Comm Acods	
		TIL305 TIL308		Rest	Array 5 c 7	
6850 ACIA	49,95	11L308	270	Red	Numerical Display	
SSS Sevel Advance	3 95	TIL309 TIL311	270	Red	Numerical Display	
EREC Modern	5 95	TIL311	270	Red	4 x 7 Hesidicanial	
6863 Modelin	10.95	MAN2A	320	Red	Array	
6850 ACIA 6852 Senal Adapter 6860 Modem 6862 Modulator 6871A 1 0MHz OSC	11 95	MAN10A	270	Red	Alpha Humano	
6875 6880 Bus Driver	20.95	TAN3061	300	Pent	Comm. Anote Right DP	
6080 B D	8 25	XAN3062	300	Red	Comm. Anode Light DP	
MC68488	8 82	XAN3061 XAN3062 XAN3063	300	Red	Overflow, CA, Left DP	
68047	18.95	XAN3064 XAN3051	300	Auct	Comm Cathode Right DP	
08047	24 95	IJAN3051	300	Green	Correr Anade Regel DP	
1802 SUPPORT CI	HIDE	XAN3052	300	Greater	Corren Anode Laft DP	
		XAN3053	300	Green	Overflow CA, Left DP	
1621 SCD 2K RAM	25 00	KAN3054	300	Green	Comm Cathoda Supr DD	

		The Control of the L	p-
IC S	PECIAL	PURCHA	SE
ICM 7045	Pracision St	Sloowatch/Tune	, 1
ICM 7208 ICM 7209	Seven Deca Clock Gener	de Counter	1
ICL 7107 3	The Digit A/D	(LED)	- 1
MC14433F	31/2 Digit A	D Converter	. 1
LM 3004 (	foltage Refe Battery Op. /	rence .	
LM 1800N	PLL FM Ste	Ndio Amp	3/
LM 1820N	AM Radio	ner O	3/
LM 1850N	Ground Fai	H IC	3/
LM 2900N	Quad Ampli	fier	2/
LM 2901N	(HM) Quad	Comparator.	2/
EW 2917N	Freq to Vot 4% digit DM	Conv	. 21
AY 5-3507	40MHz DVA	d.	5
MEM 4963	Mosfet Smi	oke Detector	1
27508 32 1	8 Prom (IM	5600)	
G115M 6 c	hannel Mos	let	
ULN 2003/	7 channel	Driver	
MCM 1450	5 84 bit Star	or Barn	
7520/25	40	184 377	
1488/1489	2/1 99	LM 387	
MK5014 Ca	ilc. 3/1 99		. 3/
74589. 78M05K	. 3/1 99 6 95	LM 4558	. 3/
LM323K	4 95	RC 4138 RC 4131	. 2/
MC1372	8 95	COM 5027	39

_			_		_
				NOLOGY	۲
Witt	hout RAM	PROM o	y Boards or Date D	Assembled elay Line	
Up	to 64K pe	Board		\$139.9	95

#### FLOPPY DISKS CERTIFIED! 40 TRACKS

DOUBLE DENSIT	Υ
8" 3740 IBM Compet .	\$4.39
5%" Hard 10 Sector	\$3.99
5%" Soft Sector 40 Track	\$3.99
Vista computer diskettes by Verbatim order 10. For quantity purchases ple	Minimum ase call.

DOUBLE SIDED

FLOPPY OISK I/O

A/O CONVERT	ERS
8700 8 bit Binary 8701 10 bit Binary	13.50
8703 8 bit TS	13.50
9400 Volt to Freq Cany 8750 31/2 Digit BCD	7.25
1408L6 6 bit 1408L8 8 bit	. 3.95
DACOI D to A	5 95

#### TV CHIPS/SOUND

AY38500-1 6 Games B/W	4.95
AY38515 Color Converter	295
AY38603-1 Roadrace Game.	.895
AY38605-1 Warlare Game	CALL
AY38606-1 Wipeout Game	9 50
AY38607-1 Shooting Gallery	8 9 5
AY38910 Sound Generator	12.95
SN76477 TI Sound Generator	3.95
MM5320/21 TV Synch Gen.	9.95
MM5369 Prescaler	3.95
LM1889 RF Modulator.	3.95
MM57100 NSC Color TV	6.95
MM57104 Clock Gen	3.75
RF Modulator w/Audio	8 95
MAR Modulator	20.05

#### WAVEFORM CEN

		C 14		
8038 Function	Gen,		3	
MC4024VCO			2	
LM566 VCO			1.	

	SHIFT HEGISTERS		
ad .	MM500H Dual25 MM5056N Dual 256	50	
	MM5060N Dual 128	2 95 2 95	
	2510A Dual 100	1 95	
	2847 Quad 80	4 95	
	3341 Dual 80	4 95 17 95	
	3357 Quad 80	695	
	9403 16 a 4 FIFO	. 24 95	
	9408 10 Bit Sequencer	9 94	

#### CTS DIPSWITCHES

CTS206-2	175	CTS206-7	1.75
CTS206-4	1 75	CTS206-8	1 95
CTS206-5	1.75	CTS206-9	195
CTS206-6	1.75	CTS206-10	1 95

	CONNECTORS (GO	OLO
	DB25P (RS232).	3.25
	D825S Female	3.75
80	Hood .	1.25
19	Set w/Hood, Sale.	\$7.50
19	22/44 W/W, S/T, KIM	2.95
19	43/86 W/W, S/T, MOT	. 6 50
19	50/100 S-100 Connector w/w	4.95
19	50/100 S-100 Connector s/t.	3.04

MAKEDIC	
Z 80 CPU (Whaca)	\$34.95
8080A CPU	34 95
8K Static RAM (Logos)	24.95
16K Static RAM (2114)	29.95
32K Static RAM (2114)	29 95
Floppy I/O (Tarbell)	39 95
Cassette I/O (Farbell)	29.95
8K Eprom (2708)	24.95
1702 Eprom Board	30.00
2708/2716 Eprom (Rhaca)	34.95
2708/2716 Eprom (WMC)	30.00
Reattime Clock	34 95
ACP Proto Bd (3M Conn.)	27.95
Vector 8800 Proto	22 20
Vector 8803 11 slot MB	29.95
ACP Extender w/Conn	18.95
Video Interface (SSM)	31.95
Parallel Interface (SSM)	31 95
13 Slot MotherBoard (WMC	32 95
9 Stoll MotherBoard (WMC)	29 95
8 Slot Mother (expandable)	34 95
Over T on O	34 63

#### COMPUTER SPECIALS

	Apple II Plus w/16K PET 2001-16N	1195 990 995 895
	Exxly Sorcerer w/16K	1099
i	Compucator II w/BK	1895 1795
ı	Cromemco Sys III	
1	Horizon I w/32K	CALL
J	TETP1208 w/32K dual	4995 2495
I	Roppy & CRT	
1	Pascat Microengine	1995 1595
ı	IPSI 1620 Diablo RO	3295 2695
ı	Anadex DP 8000	995 875
ı	Centronics Micro P-1	595 395
ı	Centronics Micro S-1	595 525
1	Soroc IQ 120	995 795
ı	Teletype Model 43	1349,1150
ı	HiPlot Plotter	1085 899
ı	HiPfot Digitizer	795 735
ı	Intertube II	895 784
1	Atari 800	999 899
ı	Atari 400	549 499
1	TI 99/4	1150 1099
1	Leedes 12' Monitor	149, 139
ı	Centronics 737	995 899
ı	Trencom T-100	375, 349
1	Frencom T-200	595 525
1	lianyo 9" Monitor	220 169
	Sanyo 15" Monitor	295 249.

## SOCKET SPECIALS 40 55 75 45 15 15

TERMS: Use check, M/C, VISA, AMEX, CB, or COD COD requires

7,95 1,95 8,95 5,95 6,95 6,95 6,95

#### 7400

SN7400N	.19	SN74123N	59
SN7401N	55	SN74125N	39
SN7402N	22	SN74126N	,44
SN7403N	.22	SN74128N SN74132N	.69
SN7404N SN7405N	22	SN74136N	.95
SN7406N	23	SN74139N	95
SN7407N	23	SN74141N	69
SN7408N	26	SN74142N	2 95
SN7409N	. 23	SN74143N	295
SN7410N	.22	SN74144N	295
SN7411N SN7412N	.29	SN74145N SN74147N	62 1.95
SN7413N	29 39	SN74148N	1 20
SN7414N	59	SN74150N	99
SN7416N	29	SN74151N	67
SN7417N	29	SN74152N	.67
SN7420N	22	SN74153N	.67
SN7421N	35	SN74154N	1.19
SN7422N SN7423N	29	SN74155N SN74156N	82
SN7425N	29	SN74157N	69
SN7426N	29	SN74158N	1,65
SN7427N	29	SN74160N	.95
SN7429N	45	SN74161N	95
SN7430N	.23	SN74162N	89
SN7432N	.29	SN74163N SN74164N	.97
SN7437N SN7438N	29	SN74165N	.97
SN7439N	29	SN74166N	1.20
SN7440N	24	SN74167N	1 95
SN7441N	.79	SN74170N	169
SN7442N	57	SN74172N	5 95
SN7443N	.79	SN74173N	.79
SN7444N	.79	SN74174N SN74175N	89
SN7445N SN7446N	.79	SN74176N	85
SN7447N	59	SN74177N	85
SN7448N	.79	SN74179N	1.80
SN7450N	.23	SN74180N	.75
SN7451N	.23	SN74181N	1.75
SN7453N	.23	SN74182N SN74184N	,75 1.95
SN7454N SN7459N	23 29	SN74185N	1.95
SN7460N	23	SN74186N	9.95
SN7470N	39	SN74188N	3 90
SN7472N	.34	SN74190N	1.15
SN7473N	38	SN74191N	1.15
SN7474N	.36	SN74192N	85
SN7475N SN7476N	.38	SN74193N SN74194N	85 85
SN7479N	4 60	SN74195N	.85
SN7480N	.59	SN74196N	85
5N7481N	1.10	SN74197N	85
SN7482N	1.10	SN74198N	1.39
SN7483N	5.5	SN74199N	1.39
SN7485N	65	SN74221N SN74251N	1 39
SN7486N SN7489N	1.75	SN74273N	1.05
SN7490N	39	SN74279N	89
SN7491N	.65	SN74283N	2.15
SN7492N	.52	SN74284N	3.90
SN7493N	.49	SN742B5N	3.90
SN7494N	.72	SN74290N	1 25
SN7495N SN7496N	65	SN74298N SN74365N	95 68
SN7496N SN7497N	3,10	SN74366N	68
SN74100N	99	SN74367N	_79
SN74107N	.32	SN74368N	79
SN74109N	.53	SN74390N	1.90
SN74116N	1.95	SN74393N	1.90
SN74121N	29	SN74490N	1 90
SN74122N	39		

SN74122N	3.8		
	1	00	
	- M	OS	
	7 1 7 1	90	
C04000	.29	CD4093	99
CD4001	29	CD4094	295
CD4002	29	CD4098	2.49
CD4006	1.39	CD4099	2 25
CD4007	29	MC14408	12.95
<b>CD</b> 4008	1.39	MC14409	12 95
CO4009	.59	MC14410	1295
CD4010	.59	MC14412	1295
CD4011	29	MC14415	8 95
CD4012	.29	MC14419	4.95
CD4013	.49	CD4501	.39
CD4014	1.39	CD4502	165
CD4015	1.39	CD45Q3	69
CD4016	59	CD4505	8.95
CD4017	1.19	CD4506	.75
CD4018	1,19	CD4507	95
CD4019	,49	CD4508	395
CD4020	1.19	CD4510	1 39
CD4021	1,49	CD4511	1 39
CD4022	1.29	CD4512	1.39
CD4023	38	CD4515	3.95
CD4024	.79	CD4516	1,69
CD4025	36	CD4518	1 39
CD4027	.79	CD4520	1.39
CD4028	.99	CD4555	4.95
CD4029	1 29	CD4556	99
CD4030	69	CD4566	2 25
CD4031	3.25	74C00	.39
CD4032	2,15	74C02	39
CD4034	3.25	74C04	39
CD4035	1,19	74C08	49
CD4037	1.95	74C10	49
CD4040	1.29	74C14	1.65
CD4041	1.25	74C20	39
CD4042	99	74C30	.39
CD4043	.99	74C32	99
CD4044	99	74C42	1.85
CD4046	2.25	74C48	2 39
CD4047	1.25	74C73	.99
CD4048	.89	74C74	.99
CD4049	69	74C85	2.49
CD4050	69	74C89	4.95
CD4051	1.10	74090	1.65
CD4052	1.10	74093	1.65
CD4052	1.10	74C95	1.85
CD4055	3.95	74C107	1.19
CD4056	2 95	74C151	2.49
CD4059	9 95	74C154	3.50
CD4060	1 39	74C157	2.10
CD4066	89	74C157	2.10
CD4069	35	U74CC161	2 30
CD4070	69	74C163	2 39
CD4070	35	74C164	2.39
CD4071	35	74C173	2.59
CD4072 CD4073	.35	74C173	2.75
CD4073	35	74C174	
	1 29	74C175	2.75
CD4076 CD4077	35	74C192	
	35	74C193	2.39
CD4078 CD4081	35	740195	
	35		7.95
CD4082	1.95	74C923 MM80C95	1.50
CD4085 CD4089	2 95	MM80C97	1.25
CD4089	5 95	MINIBUL 97	1.25

STORE #1 Showro

#### 741 600

74	L	<b>50</b> 0	
74LS00N	35	74LS164N	1.19
74LS01N	.28	74LS165N	89
74LS02N	58	74L\$166N	2 48
74LS03N	.28	74L\$168N	1.89
74LS04N 74LS05N	39 28	74LS169N 74LS170N	1.99
74LS08N	39	74LS173N	69
74LS09N	39	74LS174N	99
74LS10N	28	74LS175N	99
74LS11N	.39	74LS181N	2 20
74LS12N	.39	74LS190N 74LS191N	1.15
74LS13N 74LS14N	1 25	74LS192N	98
74LS15N	39	74LS193N	96
74LS20N	26	74LS194N	1.15
74LS21N	38	74LS195N	95
74LS22N	38	74LS196N 74LS197N	89
74LS26N 74LS27N	39	74LS221N	1,49
74LS28N	39	74LS240N	2 99
74LS30N	26	74LS241N	2,49
74L532N	39	74L5242N	2 29
74LS37N	.79	74LS243N	2.95
74LS38N 74LS40N	39 .26	74LS244N 74LS245N	8.95
74LS42N	.79	74LS247N	1.10
74LS47N	.79	74LS248N	1.10
74LS48N	79	74LS249N	169
74LS51N	.26	74LS251N	1.79
74LS54N	-35	74LS253N	98 98
74LS55N 74LS73N	.35	74LS257N 74LS258N	98
74LS74N	.59	74LS259N	2 95
74LS75N	68	74LS260N	69
74LS76N	.45	74LS261N	2,49
74LS78N	65	74LS266N	1.75
74LS83AN 74LS85N	99 1.19	74LS273N 74LS275N	4.40
74LS86N	45	7-1L\$279N	59
74L590N	.75	74LS283N	1.10
74LS92N	.75	74LS290N	1.29
74LS93N	.75	74LS293N	1.95
74LS95N 74LS96N	88 98	74LS295N 74LS298N	1.10
74LS107N	45	74LS324N	1.75
74LS109N	,45	74LS347N	1.95
74LS112N	49	74LS348N	1.95
74LS113N	49	74LS352N	1 65
74LS114N	55	74LS353N 74LS363N	1.65
74LS122N 74LS123N	1,19	74LS365N	.99
74LS124N	1.35	74LS366N	.99
74LS125N	89	74LS367N	99
74LS126N	89	74LS368N	99
74LS132N	.79	74LS373N 74LS374N	2.75
74LS136N 74LS138N	89	74LS374N 74LS375N	69
74LS139N	89	74LS377N	1 95
74LS145N	1.25	74LS385N	1.95
74L\$148N	1.49	74LS386N	65
74LS151N	.79	74L\$390N	1 95
74LS153N 74LS154N	79 2,49	74LS393N 74LS395N	1.70
74LS154N 74LS155N	1.19	74LS399N	2 95
74LS156N	.99	74LS424N	2.95
74LS157N	99	74LS668N	1.75
74LS158N	.75	74LS670N	2.29
74LS160N	98	BILS95N	1 99
74LS161N 74LS162N	1.15	81LS96N 81LS97N	1 99
74LS163N	96	81LS98N	1 99

#### LINEAR

	$\mathbf{r}$	SAL	
78H05	5.95	LM1414N	1.90
78M06	1.49	LM1458CN/N	
78M G.	1,49	MC1488N	1,49
LM105H	99	MC1489N	1,49
LM108AH	295	LM1496N	89
LM300H	.79	LM1556N	1.50
LM301CN/H	35	LM1800N	.79
FM304H	96	LM1820N	.95
LM305H	89	LM1850N	95
LM306H	3.25	LM1889N	3.95
LM307CN/H	29 98	LM2111N LM2900N	1.75
LM308CN/H		LM2901N	2.50
LM309K LM310CN	1,49	LM2917N	2 95
LM311D/CN/F		CA3013T	2.29
LM312H	1.75	CA3018T	1.99
LM317T	2.75	CA3021T	3.49
LM318CN/H	1,49	CA3023T	2.99
LM319N/H	1 25	CA3035T	2.75
LM320K-XX	1,49	CA3039T	1.49
LM320T-XX°	1 25	CA3046T	1.29
LM320H-300*	1.25	LM3053N	1,49
LM323K	4.95	CA3059N	3 25
LM324N	1 25	CA3060N	3.25
LM339N	95	CA3062N	4 95
LM340K-XX*	1,49	LM3065N	1.49
LM340T-XX*	1.25	CA3080N	1.29
FM340H-ID(*	1.25	CA3081N	1.69
LW344H	1 95	N\$80EAD	1.69
LM348N	1 85	CA3083N	1.99
LM358CN	98	CA3086N	1 29
LM360N	1,49	CA3089N	2.75
LM372N	1.95	CA3096N CA3097N	1.99
LM376N	3.75	CA3097N	2.49
LM380CN/N	1.25	CA3140T	2.49
LM381N	1.79	CA3146N	2.49
LM383T	1.95	CA3160T	1,49
LM386N	1.49	CA3190N	1.95
LM387N	1,49	CA3401N	.69
LM390N	1 95	MC3423N	1,49
NE531V/T	3.75	MC3460N	3.95
NE555V	39	SG3524N	3.95
NE556N	.98	CA3600N	3.50
NES61T	1995	LM3900N	59
NE562B	7.95	LM3905N	1,49
NE565N/H	1.25	LM3909N	.98
NE566H/V	1.75	RC4131N	295
NE567V/H	1.50	RC4136N	1.10
NES92N	2.75	RC4151N	4.50
LM702H	2 99	RC4194	4 95
LM709N/H	29	RC4195	4,40
LM710N/H	.98	ULN2001	1.25
LM711N/H	.39	ULN2003	1 50
LM715N	1.95	SN75450N SN75451N	59
LM723N/H	.75		,49
LM733N/H	98	SN75452N SN75453N	.49
LM739N LM741CN/H	.33	SN75454N	.49
LM741CN/H		SN75491N	.89
LM747N/H	.79	SN75492N	89
LM748N/H	39	SN75493N	.89
LM760CN	2 95	SN75494N	89
LM1310N	1.90		

RETAIL STORES OPEN MON-SAT

# ADVANCED COMPUTER

#### **FLOPPY DISK DRIVES**

MPI Bs1-5%", 40 tracks	279.0
Shuga 1 SA400-5%" 35 tracks	295.0
Shuga 1 800/801R 8"	475.0
Siemeirs Shugart Compatible Mo	del
FDD-120-8D	
PERSCI Model 277 Dual	
WANGO/SIEMENS 5%" Drive	
MPI Bs2 5%" Dual.	
WANGO/SIEMENS 282 Dual 5%	
WANGO/SIEMENS 82.	



S46, 3½ digit 19
Range DVM, ½° LCD displays
runs 200 hrs on 1 battery, 10 Meg
Ohm Input, 1 yr, guarantee, made in
U.S.A. test leads included

RC-3 15V AC Adapter	\$7.90
CC-3 Dielung Padded Vinyl Carrying Case	\$7.80
VP-10 X10 DCV Probe Adapter/	
Protector 10 Kv	\$14.95
VP-40 40 Ky DC Probe	835.00
CB-1 O Amp Current Shurif	\$14.95

#### TEXAS INSTRUMENTS

Calculate	or Dis	scoun	t Pri	ces
TI 30 S₽				179
TI 50.				. 39.95
TI 55 .				35.95
TL57.				. 54 95
11.58C				112.9
TI 59				2199
TI PC 1DOC.				146 9
TI 1035				. 15.9
TI 1750 .				19.9
TI 5025				69.9
TI 5040				79.90
TI Data Card				. 26.9
TI Data Chron				3790
TI Business Analy	rst II.			42.9
TI Programmer				. 48.98
TI MBA				. 579
TI Business Card		NEW		. 39.9
TI Speak & Spell.				64.95
TI Dataman				. 229
TI Spetting B				. 35 9
TI Lif Professor				. 12.9
TI Vowe Power				. 159
TI Super Stumper	5 4. 5. 6			15 9
TI Super Stumper	5 7, 8 .			159

MONITORS		
Se nyo 9"	\$169.95	
Sanyo 15"	279.00	
Leedex 12"	. 139.95	
Motoroia 12", High Reso	lution,	
22 MHz. OEM Model		
#M3000-340		
Zenith 13" Color Monitor.		
MGA 13" Color TV	349.00	
VaMP 19" Color Monitor	575.00	
V=MP 15" Color Monitor	449.00	

TRS-80/APPLE
MEMORY EXPANSION KITS
4116's
16K (200/250 ns.)

8 pcs. for \$62.95 Call For Volume Pricing

#### HAZELTINE TERMINALS

Co	nti	nental	Specia	Ities
Model	420	\$945.00	Model 1520.	\$1495,00
Model		\$825.00	Model 1510	
Model	400.	\$749.00	Model 1500.	

Continental Specia	Ities
Model 3001 Digital Capacitance Meter.	275.00
Medei 333 Tri-Mode Comparator	. 295.00
Medel LIS-3 40-channel Logic Monitor.	
Madel CM-1 Logic Monitor	60.00
Medel LM-2 Logic Monitor.	147 00
Model 2001 Sweepable Function Generator	
Model 5001 Universal Counter-Timer	. 360 00
Model 5001 650 MHz Frequency Counter	385 00
MAX-100 100 MHz Portable Frequency	
,	. 149.00
PS-500 500 MHz Decade Prescaler	. 70.00
MAX-80 50 MHz Handheld Frequency (	
	77.00
MAX-250 550 MHz Handheld Frequency	

	4001 Pulse Generator.	
Medel	DP-1 Digital Pulser	
Logic	Probes	
Model	LP-1 Digital Logic Probe	
	LP-2 Economy Logic Probe.	
Medal	LP-3 High Speed Lagic Probe.	
Model	LPIG-1 Logic Probe Kit.	
Logic	Probe Accessories	
Medel	LTC-1, LTC-2 Logical Analysis Kits.	2

#### P.O. Box 17329

Irvine, Calif. 92713 Direct Order Lines: (714) 558-8813 (800) 854-8230 or (800) 854-8241

#### Apple II. 16K or Apple II. Plus \$990

16K Apple Upgrade Kit \$62.95

Hi-Speed Serial VO 5174 95	DS65 Digi-Sector \$349.00	Integer RDM Card	\$175.00
Centronics Printer I/O 199.95	Apple Graphics Tablet. 795.00	Proto Card	21.95
Applesoft II Firmware 174 95	D.C. Haves Modern II. 349.95	M & R Modulator	29.95
Apple Clock 189.95	Desk II w/Controller. 475.00	Sanyo Cassette	54.95
Introl X-10 System 269.95	Disk II 575.00	16K Upprade Krt	62.95
Intral X-10 Controller 179.95	Pascal Lang System 475.00	Apple Radio Car	159.00
All Music Synthesizer . 259 95	Parallel Printer Card 165.00	8° Floopy Controller	350 00
16 Ch. Analog Input . 249.95	Communications Card 210.00	Heuristics Speechlab	179.00
Ch Analog Output 164 95	Business Software Pkg . 625 00	Romplus +	169.00
13-Key Keypad. 119.95	Corvus 10 Megabyte Drive	Supertalker	279.00
Visi-Calc 149.95	4625.00	Cashier	250.00



#### /LATARI 800 & 400

**Personal Computer System** ATARI 800 \$899.00 ATARI 400 \$499.00

ATARI 800 Includes: Computer Console, BASIC Lang, Cartridge, Education System Master Cartridge, BASIC Language Programming Manual, 800 Operator's Manual w/Notebook, Atan 410 Program Recorder, 8K RAM Module, Power Supply, IV Switch Box.

Persona		Education System Consults Programs		Speting	35 00
Dinc Drive	599.00	U.S. History	35.00	Basic Electricity	35 00
Propier	499.00	U.S. Government	35.00	Basic Alpabra	35 00
Program Recorder	69.00	Supervisory Skills	35 00	Spot Same and Program Counciles	
Serious - 888 Caryleses	****	World History (Western)	35.00	Guide to BASIC Programming	18.00
Education System Master Cartridor	28.00	Basic Sociology	35.00	BASIC Garne Programs	19.00
Atan BASIC	55.00	Counseling Procedures	35.00	Add-to Benny	
Assertation Debug	55 00	Principles of Accounting	35.00	St RAM Memory Module	11000
Baskethal	42.00	Physics	35.00	16K RAM Merrory Module	225.00
Life	42 00	Great Curanics (Erephone	35.00	Describes	
Super Breatward PM	42.00	Business Communications	35.00	Blara Dissertes	
Music Composit	\$500	Basic Psychology	35.00	Deen File Manager	5 00
Super Bus To	42.00	Effective Arriting	35 00	Accountry Controlors	
Computer Chess.	55 00	Auto Mechanics	35.00	Driving Controller Pair	18 00
Home Finance	55 00	Previous of Economics	35.00	Papde Controller Pair	18 00
- dand - advance	20.00			Investors, Constroller Pass	18.00



#### TEXAS INSTRUMENTS

99/4 PERSONAL COMPUTER

Superior Color, Music, Sound and Graphics - and a Powerful Extended Basic - All Built In.

\$1099.00

#### (commodore PET AS \$775.00

SCOUNT PRICES		CA AAO	•	_	
31-8X 51-168B (1953) -1-168B (1965) -1-132KB (1965) -22 BO-Cor Dot Maria Printer ,	775 00 975 00 975 00 1250 00 1250 00 795 00	2023 BO Cat Pt 2040 Duals Mins Plus to REEE Cat REEE to REEE Cat C274 External C	Degle Des Side Legate	•	695 00 1250 00 39 95 49 95 95 00



## COMPUCIPHISE

\* Zemco, inc.



\$174.95

Model 41 \$154.95 craise castro

An orbitand nevigational computer for automobiles, trucks, and recreational vehicles. Features cruse control, had management system, trip computer, multifunctioned quartz crystal time counter plus many other functions.

HAND HELD COMPUTER SPORTS GAMES \$18,95 EA



FOOTBALL SOCCER

Texas Instruments LANGUAGE TRANSLATOR THAT SPEAKS

The world's first handheld electronic translator to pronounce and display words, phrases and sentences. Suga Ref. 300.00 \$27995 ACP Price

LANGUAGE MODULES SUOD Ret FRENCH • SPANISH 5495 BACK

# Texas Instruments ELECTRONIC DIGITAL THERMOSTAT



The intelligent Way To Cut Energy Costs Year-Round Use Only The Energy You Really Need — With The Fouch Of A Button

uments Electroric Digital Thermo-igent way to cut energy costs year utomatic, 24-hour, set and forget for the home, it can actually pay than one season.

one season. Sugg. Rec. 125.00 ACP Price \$1 0495

#### SINGLE BOARD COMPUTER SELECTION GUIDE

SHOEL D	,,,,,,		
BOARD	PFOCESSOR	ACP PRICE	ENCLOSURE
KIM-1	6502	169.00	Add 29.95
SYM-1	6502	249.00	Add 39.95
Cromemco	Z80	409.00	N/A
SD-SBC100	Z80	239.00	N/A
AIM 65	6502	375.00	Add 49.95
Cosmac Vip	1802	199.00	Inc.

FOR INTERNATIONAL ORDERS: 1401 E. Borchard (714) 953-0604 Santa Ana, CA 92705 TWX: 910-595-1565

# Why Wait for Mail Order Delivery? Make The Shack Your Parts Place!

100% Prime ICs

Low 49¢



Guaranteed Specs 4000-Series CMOS ICs

Туре	Cat. No.	EACH
4001	276-2401	.69
4011	276-2411	.69
4012	276-2412	.79
4013	276-2413	.99
4017	276-2417	1.69
4020	276-2420	1.69
4021	276-2421	1.69
4023	276-2423	.69
4027	276-2427	.99
4028	276-2428	1.29
4046	276-2446	1.89
4511	276-2447	1.69
4049	276-2449	.79
4050	276-2450	.79
4051	276-2451	1.49
4066	276-2466	1.39
4070	276-2470	.79
4518	276-2490	1.49
4543	276-2491	1.99

Improved 5-volt logic devices use Schottky diode technology for minimum propagation delay and high speed at minimum power.

Type	Cat. No.	ONLY
74LS00	276-1900	.49
74LS02	276-1902	.59
74LS04	276-1904	.59
74LS08	276-1908	.49
74LS10	276-1910	.59
74LS13	276-1911	.99
74LS20	276-1912	.59
74LS27	276-1913	.69
74LS30	276-1914	.59
74LS32	276-1915	.69
74LS47	276-1916	1.29
74LS51	276-1917	.59
74LS73	276-1918	.69
74LS74	276-1919	.69
74LS75	276-1920	.99
74LS76	276-1921	.79
74LS85	276-1922	1.29
74LS90	276-1923	.99
74LS92	276-1924	.99
74LS93	276-1925	.99
74LS123	276-1926	1.19
74LS132	276-1927	.99
74LS151	276-1929	.99
74LS157	276-1930	1.19
74LS161	276-1931	1.49
74LS164	276-1932	1.49
74LS175	276-1934	1.19
74LS192	276-1935	1.49
74LS193	276-1936	1.49
74LS194	276-1937	1.49
74LS196	276-1938	1.59
74LS367	276-1835	1.19
74LS368	276-1836	1.19
74LS373	276-1943	2.39
74LS374	276-1944	2.39

All Prime from Major Semiconductor Manufacturers. Specs and Pin Out Diagram Included with Each Device.



4" AC Cooling Fan

1295

Value and Quality!

Ideal for power supplies, computers, hi-fi and Ham gear. Delivers up to 70 CFM, yet very quiet. Dlecast venturi. U.L. recognized motor. 4.63x4.63x2.47." 120VAC. 60 Hz. 273-241

12/24 Hr. LCD Clock Display

19<sup>95</sup>

• Time/Day/Date • 24-Hour Alarm



**Actual Size!** 

Just add switches and a buzzer for a complete alarm clock! 0.25"-tall LCD has backlight, alarm set and PM Indicators. Runs a year on single 1.5V battery. Accuracy:
13 seconds/month. 277-1005

Mini Piezo Buzzer. For above. 273-064

1.99

#### Rhythm Pattern Generator



**5**<sup>99</sup>

Build your own rhythm box or drum synthesizer! Provides 6 separate patterns which can be mixed. Trigger outputs for wood block, brushes, bongo, snare and bass drum. 16-pin with data, circuits. PMOS. MM5871 276-1785 5.99

#### Tri-Color LED



of

A Tri-Color LED. Red on DC, green on reverse DC, yellow on AC. Max. current: 25 mA. 276-035 . . . . 1.39

B Chrome Holders. Ideal for panel mounting above. 276-080 ..... Pkg. of 2/1.19

# SN76477 Sound Effects and Music Synthesizer IC





Combines Linear and I<sup>2</sup>L Technology

Creates almost any type of sound — music. phaser gun, explosions and gunshots! 28-pin DIP has 2 VCOs, low frequency osc., noise generator, filter, 2 mixers, timing logic. Line level output. With data. 276-1765 2.99

#### Noise Generator IC





\$2688. 17-bit shift register clocked by internal osc. provides consistent noise quality. Can also be used as a random event generator. Single or dual supply. 8-pin DIP with data. Use with 276-1785 (above). 276-1768

#### Hall-Effect Sensors



Pkg. of 3 Open-Collector (Switching Type) Output

Ideal for tachs, position sensing, counting. Detects magnetic fields electronically, 750 gauss "on" threshold, 5-16VDC supply, TO-92 case. With data. 276-1646 3/1.98

#### Oscillator/Divider IC







CMOS IC provides accurate 60 Hz square wave. Ideal for a battery-powered time base! Requires 3.58 MHz crystal, available through your neighborhood Radio Shack. 3-15VDC 8-pin DIP with data.

2.6

#### V to F, F to V Converter IC





#### Interfaces With Any Logic

9400CJ. Truly, a multi-function device! Use as A/D converter, data transceiver, FM modulator/demodulator, RPM indicator, systems measurements control and more. Operates to 100 kHz. 14-pln DIP with data. 276-1790

#### Precision Panel Meters

Your Choice

our  $8^{95}$ 

#### Jeweled D'Arsonval Movements

Wide-angle meters let you monitor critical circult changes — and dress up your projects. Accuracy:  $\pm 5\%$  full scale. All are 2%x2%x1%" overall and require a 1%" mounting hole.

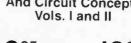
0-50 µA DC. 270-1751 0-1 mA DC. 270-1752 8.9

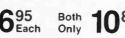
# Infrared LED Emitter/Detector Pair



Use for isolated data transfer. Submini LED source rated 20 mA at 1.7VDC. Matched detector uses a phototransistor for high sensitivity. 276-142 Pair 1 99

# Basic Electricity And Circuit Concepts Vols. Land II









LOW PRICES AND NEW ITEMS EVERY DAY!
IN STOCK NOW AT OUR STORE NEAR YOU

# Radio Shaek®

A DIVISION OF TANDY CORPORATION • FORT WORTH, TEXAS 76102 OVER 7000 LOCATIONS IN 40 COUNTRIES

#### AVAILABLE NOW!

ONLY\$3.95 Add \$1.00 for shipping

JAPANESE TRANSISTOR SUBSTITUTION MANUAL



An involuable Japanese to Japanese substitution guide for approximately 3000 transistors

- \* Covers the 25A 250 25C and 25D series
  \* Introduction includes a guide
- to understanding Japanese transistors

\* A 90 page 812 by 11 soft cover book

# PARTS PROCUREMENT PROBLEMS

FUJI-SVEA Has the Largest Inventory of Original Japanese Parts Anywhere

## Seeking Original Japanese Replacement Parts for CB, TV and Stereo Repair Use?

TYPE  2SA 473 2SA 484 2SA 484 2SA 488 2SA 488 2SA 489 2SA 499 2SA 496 2SA 496 2SA 500 2SA 666 2SA 667 2SA 666 2SA 667 2SA 6883 2SA 666 2SA 678 2SA 6883 2SA 680 2SA 680 2SA 680 2SA 678 2SA 778 2SA 7784 2SA 8154 2SA 8161 2SA 8377 2SA 8161 2SA 8377 2SA 83784 2SA 83784 2SA 83784 2SA 83784 2SA 83784 2SA 83877 2SA 83877 2SA 838787	000
4.20 4.40 4.90 70 .80 90 35 40 45 80 90 1.00 2.30 2.40 2.65 3.40 3.55 3.90 3.80 4.00 4.40 3.10 3.30 3.60 40 .45 50 .50 .64 7.0 80 .90 60 .70 80 50 .64 70 80 .90 80 .90 80 .90	3 - 3
TYPE 2: 258 346 258 367 258 368 258 367 258 368 258 379 258 340 258 340 258 340 258 340 258 340 258 340 258 341 258 343 258 345 258 341 258 342 258 341 258 344 258 344 258 344 258 347 258 347 258 347 258 347 258 359 258 351 258 35	
5-UP 10-24 1-9 30 35 40 110 1.25 1.40 1.80 2.00 2.25 70 80 90 30 35 40 30 .36 20 20 20 20 20 20 20 20 20 20 20 20 20	
TYPE 25-UP 1  2SC 693F 20 2SC 696 1.30 2SC 710 20 2SC 710 20 2SC 710 20 2SC 710 20 2SC 711 2 20 2SC 711 2 20 2SC 712 30 2SC 712 30 2SC 713 2 2SC 727 30 30 2SC 727 30 2SC 727 30 30 30 30 30 30 30 30 30 30 30 30 30	
0-24 19  27 130 1.20 1 30 27 30 27 30 27 30 3.20 3 40 27 30	
TYPE 25-UP 10-24 1-9  2SC 1237 1 80 2.00 2.05  2SC 1237 1 80 2.00 2.05  2SC 1239 2 20 2.70 2.90  2SC 1239 2 20 2.70 2.90  2SC 1306 1 30 1.45 1/60  2SC 1310 20 27 30  2SC 13112 20 27 30  2SC 13112 20 27 30  2SC 13116 4.20 4 40 4.90  2SC 13117 2 0 27 30  2SC 13118 35 40 45  2SC 1318 35 40 45  2SC 1318 35 40 45  2SC 1313 50 55 60  2SC 1335 50 55 60  2SC 1335 50 55 60  2SC 1335 50 55 60  2SC 1342 45 53 59  2SC 1344 45 53 59  2SC 1359 30 35 40  2SC 1359 30 35 40  2SC 1362 35 40 45  2SC 1363 35 40 45  2SC 1363 35 40 45  2SC 1384 35 40 45  2SC 1400 3 3.0 3.0 3.0  2SC 1384 35 40 45  2SC 1400 3 3.0 3.0 3.0  2SC 1384 35 40 45  2SC 1400 3 3.0 3.0 3.0  2SC 1400 3 3.0 3.0 3.0  2SC 1475 80 90 90  2SC 1447 60 70 80  2SC 1448 70 80 90  2SC 1448 70 80 90  2SC 1449 60 70 80  2SC 1455 80 90 1.00  2SC 1466 7 3.00 3.0 3.0 3.0  2SC 1475 80 90 1.00  2SC 1567 60 70 80  2SC 1678 1.00 1.0 1.0 1.20  2SC 1688 35 40 45  2SC 1688 35 40 45  2SC 1728 70 80 90 1.00  2SC 1688 35 40 45  2SC 1996 1.30 3.5 40  2SC 1997 1.30 1.45 1.60  2SC 1998 1.30 1.45 1.60  2SC 1998 1.30 1.45 1.60  2SC 1998 1.30 1.45 1.60  2SC 1999 1.30 1.45 1.60  2SC 1999 1.30 1.45 1.60  2SC 1997 1.30 1.45 1.60  2SC 2D 198 2.50 2.70 2.90  2SC 2D 198 2.50 2.70 2.90  2SC 2D 198 2.50 2.70 2.90  2SC 2D 299 1.30 1.40 1.50  2SC 2D 299 1.30 1.40 1.50  2SC 2D 290 1.30 1.45 1.60  2SC 2D 2D	
TYPE	

PRICES MAY CHANGE WITHOUT NOTICE COD ORDERS WELCOMED

Minimum order \$5.00 Ohio residents add 4% sales tax Add \$1.00 postage and handling Quantity discount prices Ask For Our Complete Price List Menutecturer inquiries Welcomed

All parts guaranteed against factory defect
TOLL FREE TELEPHONE

Nationwide 800/421-2841 Ohio 800/421-2877 Local 513/874-0220 874-0223


o 800/421-2877


Hours Mon-Frl 10-7, Sat 11-5

IMMEDIATE DELIVERY WITHIN 46 HOURS ON ALL TRANSISTORS IN STOCK

#### **FUJI-SVEA ENTERPRISE**


a Division of Fun Suea Incorporated
P.O. Box 40325 Cincinnati. Ohio 45240
Talex 21-4732







**CIRCLE 43 ON FREE INFORMATION CARD** 



Model 178. A nofrills 41/2-digit three-function DMM for production use. High accuracy and all the \$235 capability


needed for most general purpose uses .....

Model 179. Has all the features offered by the 178 plus TRMS AC, AC and DC current, 10µV senswitch selectable HI-LO ohms sitivity, and \$319 sitivity, and



Model 179-20A

Has all the features of the Model 179 but also includes an additional 20A range,



Model 177. This five-function, 41/2-digit DMM has  $1\mu V$ ,  $1m\Omega$ , 1nAsensitivity, TRMS AC, 0.03% basic ac- \$429



Model 191. Our top-of-the-line, 51/2-digit DMM. Microprocessor control provides 0.007% basic DC accuracy.

Model 169. Our macno meter" is a tough, Our "macho 3½-digit bench DMM with 0.25% basic DC accuracy, large 0.6" LCD display, range and function annunciators on the display and 1-year battery life.

Our rugged, hand-Model 130. held 3½-digit LCD DMM has five full functions, 0.5% basic DC accuracy, easy-to-use rotary switches, impact-resistant case, light (only 10 oz.) weight and a 10A current range,



SEND FOR OUR CATALOG

Call TOLL FREE: NORTHEAST REGION (800) 526-2514

> N.J. CALL: (201) 227-7720

# AMPOWER INST., INC.

26 JUST ROAD, FAIRFIELD, N.J. 07006



Bankamericard and **COD Accepted** 

Mastercharge

add \$10,00 to cover shipping handling insurance N.J. res. add 5% tax.

CALL TODAY

> **PRICES SUBJECT** TO CHANGE

"WE SERVICE WHAT WE SELL"

OUT OF NORTHEAST—CALL COLLECT





\$195,00 16 Bit CPU with segmented address space to 8 Megabytes.
\$150.00 16 Bit CPU with non-segmented address space to 64K by es Z8002

All Products Stocked in Depth Largest Zilog Inventory

Z80-CPU Z80A-CPU	2.5 MHz 4.0 MHz	\$10.40 12.05	Z80-SIO/0 2.5 MHz Z80A-SIO/0 4.0 MHz	
Z80-P10 Z80-P10	2.5 MHz 4.0 MHz	6.65 8.00	Z80-SID/1 2.5 MHz Z80A-SIO/1 4.0 MHz	
ZBO-CTC ZBOA-CTC	2.5 MHz 4.0 MHz	6.65	Z80-SIO/2 2.5 MHz Z80A-SIO/2 4.0 MHz	
ZBO-DMA	2.5 MHz			

#### **MICROPROCESSOR CHIP SETS**

Part No.	Price	Part No.	Price	Part No.	Price
8080A	\$5.95	6800	\$6.50	6502	\$9.95
8085	11.95	6802	11.95	6504	9.95
				6505	9.95
8212	2.75	6810	3.75		
8214	3.95	6820	4.95	6520	6.95
8216	2.95	6821	3.75	6522	9.95
8224	3.45	6850	3.95	6532	13.95
8226	2.95	6852	3.75	6551	13.95
8228	4.98			Daniel Control	
8238	4.98				

#### **Special** of the month

16K MOS DYNAMIC RAM's (16 PIN)

416-5 (300ns) CERAMIC 416-3 (200ns) CERAMIC

6.95

10.95

6.95

10.95

12.95

1K BiPolar RAM (25ns)

93425APC/2511-1

8251

8253

8255

8257

8259

#### SCR's and TRIAC's

C106D	.34	SCR 5 amp 400V TO-220
TIC116B	.97	SCR 8 amp 200V TO-220
TIC126B	1.09	SCR 12 amp 200V TO-220
TIC216B	.99	Triac 6 amp 200V TO-220
TIC226D	.95	Triac 8 amp 400V TO-220
TIC236D	1.45	Triac 12 amp 400V TO-220
TIC246D	1.45	Triac 16 amp 400V *O-220

#### PS

	Bi-F	et OP AM
TL064CN	2.00	Quad low power
TL071CP	.59	Low noise
TL072CP	1.19	Dual low noise
TL081CP	49	J-FET input
TL082CP	.99	Dual J-FET input
TL084CN	1.95	Quad J-FET input

#### **EPROM'S**

C270	08		_
1K x	8 450	ns	
TMS	2532		
32K	(4096	x 8) 4	1 <b>5</b> 0 ns
TMS	2716		
4.044	1041	01 45	2 - 0

16K (2K x 8) 450 ns (3 power supplies) T.I. Version

C2716/TMS2516
16K (2K x 8) 450 ns
(Single 5√ supply —Intel version) Special \$19.95

#### 1980 IC MASTER

over 2700 PAGES

Complete integrated circuit data selector. Masi guide to the latest I.C.'s including microprocesso and consumer circuits. 45,000 device types lists 5,000 new device types added, Complete new se and consumer circuits, 45,000 of 5,000 new device types added, C tion on MPL boards & Systems, \$78-00

Free Quarterly Special \$49.95 Updates



5 6 95 \$119.95

\$24.95

#### MOS MEMORIES

IVIOS IVIEIVIONIES	
MOS Static RAM's	
Part No.	Price
2102LFPC	1.19
1K (1E x 1) Low Power 350ns 16 PIN	1.29
2102LHPC 1K (1E x 1) Low Power	1.29
High Performance 250ns 16 PIN	
2102- PC	0.99
1K (1K x 1) 450ns 16 PIN	
P2111-45	3.50
1K (256 x 4) 450ns 18 PIN	
P2112-35	3.25
1K (256 x 4) 350ns 18 PIN	
2114L	5.95
Low Fower 4K (1024 x 4) 300ns	
MOS Dynamic RAM's	
TMS4060-30	3.25
4K (4K x 1) 300ns 22 PIN	
TMS4D60-20	3.95
4K (4K x 1) 200ns 22 PIN	
UART's	
AY5-9013A	3.95
0 to 40K BAUD 40 PIN	
AY3- 015	4.95
0 to 3DK BAUD 40 PIN Single 5V supply	
1K CMOS RAM	
5101	5.95
1K (2 i6 x 4) 450ns 22 PIN Low Power	
4K CMOS RAM	
P4315-45L 4K (4K x 1) 450ns 18 PIN	14.95
P650+	13.95
4K (4K x 1) 550ns 18 PIN 110MW	
P651=	16.95
4K (1 < x 4) 450ns 18 PIN 110MW	
SHIFT REGISTERS	
3341APC FIFO 1 MHz	5.50
3342PC 64 Bit Shift Register	4.45
3347PC 80 Bit Shift Register	3.95

#### LINEAR I.C.'s

3.4	1 M723CH	.69
		49
		1.25
		1.59
		1.29
		.65
		.44
		.59
		.39
1.45		1.29
1.46		.49
		69
		.69
		.99
		.55
		89
		.49
		.99
		99
	.34 89 .29 .89 .95 1.49 1.45 1.75 .59 .59 .79 .79 1.18 .49	B9

# SUMMER

\$5.95 \$8.95

\$8.95

10% qty discount on 100 pieces per device type (offer valid until August 31, 1980)

"ACTIVE IS AGGRESSIVE"

#### DUAL-IN-LINE - LOW PROFILE - I.C. SOCKETS

CONTACTS	PRICE	CONTACTS	PRICE
8 PIN	.07	22 PIN	.21
14 PIN	.11	24 PIN	.23
16 PIN	.13	28 PIN	.27
18 PIN	.17	40 PIN	.39
20 PIN	.19		

LOWEST PRICES ANYMHERE FOR THE HIGHEST QUALITY, AN UNBEATABLE COMBINATION.
 SOCKET SALE

#### **CMOS**

CD40008E CD40018E CD40028E CD4006BE CD4009BE CD4010BE CD4011BE CD40112BE CD40113BE CD40115BE CD40115BE CD40115BE CD40115BE CD40115BE CD40115BE CD40115BE CD40115BE CD40116BE CD40118BE CD40118BE CD40118BE CD40118BE CD4018BE	.19 .39 .34 .29 .29 .84 .69 .49 .39 .59 .89 .59 .89	CD4021BE CD4023BE CD4024BE CD4025BE CD4025BE CD4025BE CD4026BE CD4029BE CD4039BE CD4033BE CD4033BE CD4035BE CD4035BE CD4040BE CD4044BE CD4042BE CD4043BE CD4043BE CD4043BE CD4043BE CD4043BE CD4043BE CD4043BE CD4043BE	.99 1.29 .39 .39 1.79 .49 .89 1.29 .79 1.79 2.99 1.39 1.39 1.75 .89 .99	CD40-46BE CD4047BE CD4049BE CD4059BE CD4053BE CD4053BE CD4053BE CD4066BE CD4066BE CD4069BE CD4079BE CD4077BE CD4077BE CD4077BE CD4077BE CD4077BE CD4077BE CD4077BE CD4077BBE	1.25 1.25 .69 .69 .99 1.25 1.25 1.99 .34 .49 .39 .54 .59	CD40818E CD40928E CD40958E CD40958E CD40998E CD40998E CD45098E CD4508BE CD45118E CD45118E CD45148E CD4516BE CD4516BE CD4516BE CD4516BE CD4516BE CD4519BE CD4519BE CD4519BE	.29 .29 .79 .95 .79 1.75 2.95 1.45 1.25 .99 .99 2.45 2.45 1.75 1.25 89 1.25	CD4522BE CD4526BE CD4527BE CD4527BE CD4531BE CD4532BE CD4533BE CD4553BE CD4553BE CD4558BE CD456BE CD4586BE CD4582BE CD4582BE CD4582BE CD4582BE CD4582BE CD4702BE CD4702BE	1.75 .99 1.45 .99 1.50 1.15 1.65 3.95 .89 89 2.25 .99 1.50 9.95	
---	---	--	--	--	--	--	---	---	--	--

#### PLASTIC POWER **TRANSISTORS**

TIP3C	.39	PNP	1 AMP	100V	
TIP31	.42	NPN	3 AMP	100V	
TIP32	.43	PNP	3 AMP	100V	
TIP41	.59	NPN	6 AMP	100V	
TIP42	.64	PNP	6 AMP	100V	
TIP115	.59	PNP	2 AMP	60V	
TIP120	.64	NPN	5 AMP	60V	
TIP122	.74	NPN	5 AMP	100V	
TIP125	.74	PNP	5 AMP	60V	
TIP127	.85	PNP	5 AMP	100V	
TIP2955	.83	PNP	15 AMP	60V	
TIP3055	.70	NPN	15 AMP	60 V	
FT3055	.59	NPN	10 AMP	60V	

#### OPTO SALE L.E.D. LAMPS T-1 3 mm Red

Special 1.95

.09

ECL RAM

1041#ADC/HM2106 256 x 1 Bit Fully Decoded 15ns 16 PIN

LED209

LED211	T-1 3 m	vm Green		.19	
LED212	T-1 3 m	.14			
LED220	T-1% 5	.11			
LE0222		mm Green		.24	
LED224	T-1¾ 5	mm Yellow		.16	
	DI	SPLAYS			
FND357	.375° Cor	mmon Cath	ode	.99	
FND367		mmon Cath	ode	1.24	
	(hic	h brightnes	3)		
FND500		mmon Cath		.99	
FND507		mmon Anod		1.24	
FND560					
	(hic	h brightnes	s)	1.24	
FND567		Common Anode			
	(hig	h brightnes	s)		
DL704		mmon Cath		1.29	
DL707		mmon Anoc		1.29	
DL747	.630° Co	mmon Anoc	ie.	2.29	
	ISC	LATORS			
ILD74	Dual Opto	Isolator	1500V	1.29	
ILQ74	Quad Opt		1500V	3.95	
MCT6	Dual Opto	Isolator	15COV	1.29	
TIL111	Opto Cou		15COV	.54	
4N26	Opto Isola	ator	2500V	.54	
4N32	Opto Isola	ator	25COV	.69	
4N33	Opto Isoli	ator	1500V	.65	
4N36	Opto Isoli	alor	2500V	.79	
4N37	Opto Isola	ator	1500V	.85	

74LS447N .59 BCD to 7 segment decoder/dr ver o/c



#### P.O. BOX 1035 FRAMINGHAM, MASSACHUSETTS 01701

Over-the-counter sales. 12 Mercer Rd., Natick, Mass 01760 Behind Zayres on Rte. 9 Telephone Drders & Enquiries (617) 879-0077

IN CANADA

5651 FERRIER ST. MONTREAL, QUEBEC H4P 2K5 Tel.: (514) 731-7441

4800 DUFFERIN ST. DOWNSVIEW. ONTARIO M3H 5S9 Tel.: (416) 661-1115

MINIMUM ORDER \$10.00 . ADD \$2.00 TO COVER POSTAGE & HANDLING



	111111111	5N7470N .29 5N7472N .29	111111	
	5N7400N .20	5 N7473N .35	5N74160N	
	5N7401N .20 5N7402N .20	5N7474N _35 5N7475N _49	5N74161N 5N74162N	1.9
	SN7403N .20	SN7476N .35	SN74163N	.81
	SN7404N .25 SN7405N .20	5N7479N 5.00 5N7480N .50	SN74164N SN74165N	
	SN7406N ,29 SN7407N ,29	SN7482N .99 SN7483N .69	SN74166N	1.2
	5N7408N .20	5N7485N .89	SN74167N SN74170N	
	5N7409N .20 5N7410N .18	5N7486N .35 5N7489N 1.75	SN74172N	6.0
	5N7411N .25	SN7490N .45	5N74173N SN74174N	1.00
	5N7412N .25 SN7413N .40	SN7491N .59 SN7492N .43	5N74175N 5N74176N	1.0
	SN7414N .70	5N7493N .43	SN74177N	.79
	SN7416N .25 SN7417N .25	SN7494N .65 SN7495N .65	SN74179N SN74180N	1.95
	. SN7420N .20	SN7496N .65	5N74180N	1.99
	5N7421N .29 5N7422N .39	SN7497N 3.00 SN74100N 1.25	5N74182N 5N74184N	.79
	SN7423N .25	SN74107N .35	5N74184N	
	5N7425N .29 5N7426N .29	SN74109N .59 SN74116N 1.95	SN74186N	9.95
	SN7427N .25	SN74121N .35	5N74188N 5N74190N	1.25
	5N7429N .39 5N7430N .20	5N74122N .39 SN74123N .59	SN74191N SN74192N	1.25
	5N7432N .25	5N74125N .49	5 N74193N	. 75
	5N7437N .25 5N7438N .40	5N74126N .49 5N74132N .75	5N74194N 5N74195N	.89
	SN7439N .25	SN74136N .75	5N74196N	.89
	SN7440N .20 SN7441N .89	SN74141N .79 SN74142N 2.95	5N74197N 5N74198N	
	SN7442N .59	SN74143N 2.95	5N74199N	1.49
	5N7443N .75 5N7444N .75	SN74144N 2.95 SN74145N .79	5N74S200 5N74251N	4,95
	5N7445N .75	SN74147N 1.95	5N74279N	.79
	5N7446N .69 5N7447N .59	5 N74148N 1.29 5 N74150N 1.25	5N74283N 5N74284N	
	SN7448N .79	5N74151N _59	SN74285N	3.95
	5N7450N .20 5N7451N .20	SN74152N .59 SN74153N .59	SN74365N SN74366N	.69
	5N7453N .20	SN74154N 1.50	5N74367N	.69
	5N7454N .20 5N7459A .25	SN74155N .79 SN74156N .79	5 N74368N 5 N74390N	1.95
	SN7460N .20	SN74157N .65	5N74393N	1.95
	CD4000 ,39	20112	CD4070	.55
	C D4001 .39 C D4002 .39	CMOS CD4028 .89	CD4071	.49
	C D4006 1.19	CD4028 .89 CD4029 1.49	C D4072 C D4076	1.39
	C D4007 .25 C D4009 .49	CD4030 .49	C D4081	.39
	CD4010 .49	CD4035 .99 CD4040 1.49 CD4041 1.49	C D4082 C D4093	.39
	CD4011 .39 CD4012 .25	CD4041 1.49 CD4042 .99	C D4098	1.19
	CD4013 .49	CD4043 .89	MC14409 MC14410	14.95
	CD4034 1.39 CD4015 1.19	CD4044 .89 CD4046 1.79	MC1411	14,95 4,95
	C (24016 59	CD4047 2.50	MC14419 MC14433	13,95
	CD4017 1.19 CD4018 .99	CD4048 1,35 CD4049 .49	MC14506 MC14507	.75
	CD4019 .49	C D4050 .69		11.95
	CD4020 1.19 CD4021 1.39	CD4051 1.19 CD4053 1.19	MC14583 CD4508	2.49
	CD4022 1,19		C D4510	3.95 1.39
	CD4023 .29 CD4024 .79	CD4059 9.95 CD4060 1,49	CD4511 CD4515	2.95
	CD4025 .23	C D 4066 .79	C D4518	1.29
	CD4026 2.95 CD4027 .69	CD4068 .39 CD4069 .45	C D4520 C D4566	2.25
	74C00 .39	74C00	74C 163	2,49
	74C02 .39 74C04 .45	74C85 2,49	74C 164 74C 173	2.49
1	74 C 08 .49	74C90 1.95	74C192	2.49
	74C10 .39 74C14 L.95	74C93 1.95 74C95 1.95	74C193 74C195	2.49
	74C14 L95 74C20 .39 74C30 .39	74C 107 L.25	74C922 74C923	7.95
	74C42 1.95	74C154 3.00	74C925	6.25
	74C48 2.49 74C73 .89	74C 157 2.15 74C 160 2.49	74C926	8,95
	74C74 .89	74C 161 2,49	80C95 80C97	1.50
п	78MG 1.75		LM710N	.79
	LM106H .99 LM300H .80	LINEAR	LM711N	. 35
	LM301CN/H .35	LM340K-18 1.35	LM733N	1.00
	LM302H .75 LM304H 1.00	LM340K-24 1.35	LM739N	
	LM305H .60			1.19 H .35
		LM340T-5 1,25 LM340T-6 1,25	LM741CN/I	H 36
	LM307CN/H .35 LM308CN/H1.00	LM340T-6 1.25 LM340T-8 1.25 LM340T-12 1.25	LM741CN/I LM741-14N LM747N/H	H .35
	LM307CN/H .35 LM308CN/H 1.00 LM309H 1.10	LM340T-6 1.25 LM340T-8 1.25 LM340T-12 1.25 LM340T-15 1.25	LM741CN/I LM741-14N LM747N/H LM748N/H LM1310N	H .35 .75 .35 1.95
	LM307CN/H .35 LM308CN/H 1.00 LM309H 1.10 LM309K 1.25 LM310CN 1.95	LM340T-6 1.25 LM340T-8 1.25 LM340T-12 1.25 LM340T-15 1.25 LM340T-16 1.25 LM340T-24 1.25	LM741CN/I LM741-14N LM747N/H LM748N/H LM1310N	H .35 .75 .35 1.95
	LM307CN/H .35 LM308CN/H 1.00 LM309H 1.10 LM309K 1.25 LM310CN 1.95 LM311N/H .90	LM340T-6 1.25 LM340T-8 1.25 LM340T-12 1.25 LM340T-15 1.25 LM340T-18 1.25 LM340T-24 1.25 LM358N 1.00	LM741CN/I LM741-14N LM747N/H LM748N/H LM1310N LM1458CN/ MC1488N MC1489N	H .35 .75 .35 1.95 'H .59 1.95
	LM307CN/H .35 LM308CN/H 1.00 LM309H 1.10 LM309K 1.25 LM310CN L95 LM311N/H .90 LM312H 1.95 LM317K 6.50	LM340T-6 1.25 LM340T-18 1.25 LM340T-12 1.25 LM340T-15 1.25 LM340T-18 1.25 LM340T-24 1.25 LM358N 1.00 LM170N 1.95 LM373N 3.25	LM741C N/I LM741-14N LM747N/H LM748N/H LM1310N LM1458C N/ MC1488N MC1489N LM1496N	H .30 .75 .35 1.95 H .59 1.95 .95
	LM307CN/H .35 LM308CN/H1.00 LM309H L10 LM309H 1.25 LM310CN L95 LM311N/H .90 LM312H 1.95 LM317K 6.50 LM318CN/H L50	LM340T-6 1.25 LM340T-12 1.25 LM340T-12 1.25 LM340T-15 1.25 LM340T-18 1.25 LM340T-24 1.25 LM358 N 1.00 LM170N 1.95 LM377N 4.00 LM377N 4.00 LM377N 1.00	LM741C N/1 LM741-14N/H LM747N/H LM748N/H LM1310N LM1458C N/ MC1488N MC1489N LM1496N LM1556V MC1741SCP	H .35 .75 .35 1.95 H .55 L 95 1.95 1.75
	LM307CN/H.35 LM308CN/H1.00 LM309H 1.10 LM309K 1.25 LM310CN L95 LM311N/H.90 LM3112H 1.95 LM317K 6.50 LM318CN/H L50 LM318CN/H L50 LM319N 1.30 LM320K-5 1.35	LM340T-6 1.25 LM340T-18 1.25 LM340T-12 1.25 LM340T-16 1.25 LM340T-18 1.25 LM340T-24 1.25 LM358 N 1.95 LM373N 3.25 LM373N 3.25 LM377N 4.00 LM370N 1.25	LM741C N/I LM741-14N LM747N/H LM748N/H LM1310N LM1456C N/ MC1488N MC1489N LM1556V MC1741SCP LM2111N LM2901N	H .30 .35 1.95 H .55 L 95 1.95 1.75 3.00 1.95 2.95
	LM307CN/H.35 LM308CN/H1.00 LM309H 1.10 LM309H 1.25 LM310CN 1.95 LM311N/H.90 LM311ZH 1.95 LM3117K 6.50 LM318CN/H L50 LM318CN/H L50 LM319N 1.30 LM320K-5.2 1.35 LM320K-5.2 1.35	LM340T-6 1.25 LM340T-12 1.25 LM340T-15 1.25 LM340T-16 1.25 LM340T-16 1.25 LM340T-24 1.25 LM358N 1.00 LM170N 1.95 LM373N 3.25 LM373N 3.25 LM370N 1.25 LM380N 1.25 LM380N 1.25 LM380N 1.25	LM741C N/I LM7471-14N LM747N/H LM748N/H LM1310N LM1456 C N/ MC1489N MC1489N LM1966N LM1566V MC1741SCP LM2111N LM2901N LM2901N LM3053N	H .30 .35 .35 1.95 1.95 1.95 1.75 2.95 1.75 2.95
	LM307CN/H .35 LM308CN/H 1.00 LM309H 1.10 LM309H 1.25 LM3110CN L95 LM311N/H .90 LM3112H 1.95 LM3117K 6.50 LM318CN/H L50 LM319N 1.30 LM320K-5 1.35 LM320K-5 2 1.35 LM320K-5 2 1.35 LM320K-5 1.25 LM320K-5 1.25	LM340T-6 1.25 LM340T-12 1.25 LM340T-15 1.25 LM340T-16 1.25 LM340T-16 1.25 LM340T-24 1.25 LM358N 1.00 LM170N 1.95 LM373N 3.25 LM373N 3.25 LM370N 1.25 LM380N 1.25 LM380N 1.25 LM380N 1.25	LM741C N/I LM741-14N LM747N/H LM748N/H LM1310N LM1458C N/ MC1448N LM196N LM196N LM156N LM150N LM2111N LM2901N LM3063N LM3006N LM3006N	H .33 .75 .35 1.95 1.95 1.95 1.95 1.75 3.00 1.95 2.95 1.50
	LM3007CN/H .35 LM300CN/H .30 LM309H .10 LM309H .12 LM309H .12 LM310CN lps LM311N/H .39 LM311N/H .39 LM312H .155 LM317K 6.50 LM318CN/H L50 LM318CN/H L50 LM320K-52 .1.35 LM320K-12 .1.55 LM320K-15 .1.55 LM320K-15 .1.55 LM320K-16 .1.55 LM320K-16 .1.55 LM320K-17 .1.55	LM340T-6 1,25 LM340T-18 1,25 LM340T-19 1,25 LM340T-19 1,25 LM340T-19 1,25 LM340T-18 1,25 LM340T-18 1,25 LM340T-18 1,25 LM340T-18 1,25 LM370T 1,25 LM380T 1,25 LM38	LM741C N/I LM7471-14N LM747N/H LM748N/H LM1310N LM1456 C N/ MC1489N MC1489N LM1966N LM1566V MC1741SCP LM2111N LM2901N LM2901N LM3053N	H .30 .35 .35 1.95 1.95 1.95 1.95 1.75 1.75 1.75 1.75 1.75 1.75 1.75 1.7
	LM307CN/H .35 LM306CN/H .00 LM309H .10 LM309H .12 LM310CN 19 LM311N/H .90 LM311N/H .90 LM312H .155 LM312CN 5.1 LM312CN 5.2 LM312CN 5.2 LM32CN 5.2 LM32CN 5.2 LM32CN 5.2 LM32CN 5.2 LM32CN 6.3 LM32CN 6.3 LM32CN 6.3 LM32CN 6.3	LM340T-6 1.25 LM340T-16 1.25 LM340T-12 1.25 LM340T-15 1.25 LM340T-18 1.25 LM340T-18 1.25 LM340T-18 1.25 LM340T-1 1.25 LM340T-1 1.25 LM340T-1 1.25 LM347D-1 1.25 LM347D-1 1.25 LM347D-1 1.25 LM347D-1 1.25 LM347D-1 1.25 LM340C-1 1	L M741C N/I L M741-14N L M747N/H L M748N/N L M1456C N, MC1489N MC1489N L M1496N L M12901N L M2901N L M3065N L M3006N L M3909N L M3909N L M3909N L M3505N L M3505N L M3505N	H .30 .35 .35 1.95 1.95 1.95 1.75 3.00 1.95 2.95 1.49 01).59
	LM307CN/H .35 LM306CN/H .00 LM309H .10 LM309H .12 LM310CN 19 LM311N/H .90 LM311N/H .90 LM312H .155 LM312CN 5.1 LM312CN 5.2 LM312CN 5.2 LM32CN 5.2 LM32CN 5.2 LM32CN 5.2 LM32CN 5.2 LM32CN 6.3 LM32CN 6.3 LM32CN 6.3 LM32CN 6.3	LM340T-6 1.25 LM340T-16 1.25 LM340T-12 1.25 LM340T-15 1.25 LM340T-18 1.25 LM340T-18 1.25 LM340T-18 1.25 LM340T-1 1.25 LM340T-1 1.25 LM340T-1 1.25 LM347D-1 1.25 LM347D-1 1.25 LM347D-1 1.25 LM347D-1 1.25 LM347D-1 1.25 LM340C-1 1	LM741C N/J LM741-14N LM747N/H LM748N/H LM1310N LM1458C N/ MC1489N MC1489N LM196N LM196N LM196N LM2901N LM3903N LM3906N LM3906N LM3906N LM3908N LM3908N LM3908N LM3908N LM3908N LM3908N LM3908N LM3908N LM3908N LM3908N LM3908N	H .30 .79 .30 .1.99 .1.95 .1.95 .1.75 .1.9
	LM307CN/H .35 LM306CN/H .00 LM309H .10 LM309H .12 LM310CN 19 LM311N/H .90 LM311N/H .90 LM312H .155 LM312CN 5.1 LM312CN 5.2 LM312CN 5.2 LM32CN 5.2 LM32CN 5.2 LM32CN 5.2 LM32CN 5.2 LM32CN 6.3 LM32CN 6.3 LM32CN 6.3 LM32CN 6.3	LM340T-6 1.25 LM340T-16 1.25 LM340T-12 1.25 LM340T-15 1.25 LM340T-18 1.25 LM340T-18 1.25 LM340T-18 1.25 LM340T-1 1.25 LM340T-1 1.25 LM340T-1 1.25 LM347D-1 1.25 LM347D-1 1.25 LM347D-1 1.25 LM347D-1 1.25 LM347D-1 1.25 LM340C-1 1	LM741C N/J LM741-14N LM747N/H LM748N/H LM1310N MC1488N MC1488N MC1489N LM1966N MC1741SCP LM2111N LM2901N LM3906N LM3	H .30 .75 .75 .195 .195 .195 .195 .195 .195 .195 .19
	LM307CN/H .35 LM306CN/H .00 LM309H .10 LM309H .12 LM310CN 19 LM311N/H .90 LM311N/H .90 LM312H .155 LM312CN 5.1 LM312CN 5.2 LM312CN 5.2 LM32CN 5.2 LM32CN 5.2 LM32CN 5.2 LM32CN 5.2 LM32CN 6.3 LM32CN 6.3 LM32CN 6.3 LM32CN 6.3	LM340T-6 1.25 LM340T-16 1.25 LM340T-12 1.25 LM340T-15 1.25 LM340T-18 1.25 LM340T-18 1.25 LM340T-18 1.25 LM340T-1 1.25 LM340T-1 1.25 LM340T-1 1.25 LM347D-1 1.25 LM347D-1 1.25 LM347D-1 1.25 LM347D-1 1.25 LM347D-1 1.25 LM340C-1 1	LM741C N/J LM741-14N LM747N/H LM748N/H LM1310N MC1488N MC1488N MC1489N LM1966N MC17415CP LM2111N LM2901N LM2901N LM3906N LM3906N LM3906N LM3906N LM3906N LM3906N LM3906N MC5588V MC5588V MC5588V MC5588V MC7656N MC7656N MC7656N MC7656N MC7656N MC7656N MC7656N MC7656N MC7656N MC7656N MC7656N MC7656N MC7656N MC7656N MC7656N MC7656N MC7656N MC7665N MC7650N MC7	H .30 .33 .77 .35 .1.99 .1.99 .1.90 .1.75 .1.90 .1.75 .1.90 .1.75 .1.90 .1.75 .1.90 .1.75 .1.90
	LM307CN/H .35 LM306CN/H .00 LM309H .10 LM309H .12 LM310CN 19 LM311N/H .90 LM311N/H .90 LM312H .155 LM312CN 5.1 LM312CN 5.2 LM312CN 5.2 LM32CN 5.2 LM32CN 5.2 LM32CN 5.2 LM32CN 5.2 LM32CN 6.3 LM32CN 6.3 LM32CN 6.3 LM32CN 6.3	LMJ40T-6 1.25 LMJ40T-16 1.25 LMJ40T-12 1.25 LMJ40T-12 1.25 LMJ40T-15 1.25 LMJ40T-18 1.25 LMJ40T-	L M731 C N/J L M731-14N L M7347N/H L M7347N/H L M1310N L M1456 C N/MCI488N MCI489N L M1556 V MCI17415 C V MCI77415 C V MCI7745 C V MCI77415 C V	H .30 .75 .35 .1.99
	LM307CN/H .35 LM306CN/H .00 LM309H .10 LM309H .12 LM310CN 19 LM311N/H .90 LM311N/H .90 LM312H .155 LM312CN 5.1 LM312CN 5.2 LM312CN 5.2 LM32CN 5.2 LM32CN 5.2 LM32CN 5.2 LM32CN 5.2 LM32CN 6.3 LM32CN 6.3 LM32CN 6.3 LM32CN 6.3	LMJ40T-6 1.25 LMJ40T-16 1.25 LMJ40T-12 1.25 LMJ40T-12 1.25 LMJ40T-15 1.25 LMJ40T-18 1.25 LMJ40T-	L M731 C N/J L M731-14N L M7347N/H L M7347N/H L M1310N L M1456 C N/MCI488N MCI489N L M1556 V MCI17415 C V MCI77415 C V MCI7745 C V MCI77415 C V	H .30 .33 .75 .33 .1.96
	LM307CN/H .35 LM306CN/H .00 LM309H .10 LM309H .12 LM310CN 19 LM311N/H .90 LM311N/H .90 LM312H .155 LM312CN 5.1 LM312CN 5.2 LM312CN 5.2 LM32CN 5.2 LM32CN 5.2 LM32CN 5.2 LM32CN 5.2 LM32CN 6.3 LM32CN 6.3 LM32CN 6.3 LM32CN 6.3	LMJ40T-6 1.25 LMJ40T-16 1.25 LMJ40T-12 1.25 LMJ40T-12 1.25 LMJ40T-15 1.25 LMJ40T-18 1.25 LMJ40T-	L M731 C N/J L M731-14N L M7347N/H L M7347N/H L M1310N L M1456 C N/MCI488N MCI489N L M1556 V MCI17415 C V MCI77415 C V MCI7745 C V MCI77415 C V	H .30 .33 .75 .35 .1.96
	LM307CN/H .35 LM308CN/H .00 LM309H .10 LM309H .12 LM310CN .15 LM311N/H .30 LM311N/H .30 LM311N/H .30 LM311N/H .30 LM311N/H .30 LM312H .15 LM312CN .21 LM32CN .21 LM32CN .21 LM32CN .22 LM32CN .21 LM32CN .22 LM32CN .25 LM32	LMJ40T-6 1.25 LMJ40T-16 1.25 LMJ40T-12 1.25 LMJ40T-12 1.25 LMJ40T-15 1.25 LMJ40T-18 1.25 LMJ40T-	L M731 C N/J L M731-14N L M7347N/H L M7347N/H L M1310N L M1456 C N/MCI488N MCI489N L M1556 V MCI17415 C V MCI77415 C V MCI7745 C V MCI77415 C V	H .30 .75 .75 .75 .1.99 .1.99 .1.99 .1.99 .1.99 .1.75 .3.00 .1.99 .2.99 .1.99
	LM3007-N/H .35 LM3008-N/H .10 LM309H .10 LM309H .12 LM310-N .15 LM311N/H .30 LM312H .15	LMJ40T-6 1.25 LMJ40T-16 1.25 LMJ40T-12 1.25 LMJ40T-12 1.25 LMJ40T-15 1.25 LMJ40T-18 1.25 LMJ40T-	L M731 C N/J L M731-14N L M7347N/H L M7347N/H L M1310N L M1456 C N/MCI488N MCI489N L M1556 V MCI17415 C V MCI77415 C V MCI7745 C V MCI77415 C V	H .30 .75 .75 .35 .1.96
	LM307CN/H .35 LM308CN/H .00 LM309H .10 LM309H .12 LM310CN .15 LM311N/H .30 LM311N/H .30 LM311N/H .30 LM311N/H .30 LM311N/H .30 LM312H .15 LM312CN .21 LM32CN .21 LM32CN .21 LM32CN .22 LM32CN .21 LM32CN .22 LM32CN .25 LM32	LMJ40T-6 1.25 LMJ40T-12 1.25 LMJ40T-12 1.25 LMJ40T-12 1.25 LMJ40T-12 1.25 LMJ40T-13 1.25 LMJ40T-18 1.25 LMJ40T-	L M731 C N/J L M731-14N L M7347N/H L M7347N/H L M1310N L M1456 C N/MCI488N MCI489N L M1556 V MCI17415 C V MCI77415 C V MCI7745 C V MCI77415 C V	H .30 .75 .75 .75 .1.99 .1.99 .1.99 .1.99 .1.99 .1.75 .3.00 .1.99 .2.99 .1.99
	LM3007-N/H .35 LM3008-N/H .30 LM309H .10 LM309H .12 LM309H .25 LM310CN .25 LM3	LMJ40T-6 1.25 LMJ40T-12 1.25 LMJ40T-12 1.25 LMJ40T-15 1.25 LMJ40T-15 1.25 LMJ40T-15 1.25 LMJ40T-18 1.25 LMJ40T-	LM741-01M LM741-1M LM748-7M LM748-7M LM1458-C LM1458-C LM1458-C LM1458-C LM158	H .30 .75 .75 .75 .76 .77 .77 .77 .77 .77 .77 .77 .77 .77
	LM3007-N/H .35 LM3008-N/H 1.00 LM309H 1.10 LM309H 1.10 LM309H 1.10 LM309H 1.10 LM311N/H 1.59 LM311N/H 1.59 LM311N/H 1.59 LM311N/H 1.59 LM312N-1 1.59 LM312N-1 1.59 LM312N-1 1.59 LM320N-1 2 1.25 LM320N-1 3 1.25 LM320N-1 3 1.25 LM320N-1 3 1.25 LM320N-1 1.25 LM3	LMJ40T-6 1.25 LMJ40T-16 1.25 LMJ40T-12 1.25 LMJ40T-12 1.25 LMJ40T-15 1.25 LMJ40T-15 1.25 LMJ40T-18 1.25 LMJ40T-	LM741 CN/L LM741 NN LM747N/H LM1310N LM748N/H LM1310N LM1458C MC148N MC148N LM1458V MC1411N LM155V LM155V MC1741S LM155V MC1741S LM155V MC1741S LM155V MC1741S LM155V MC1741S	H .33 .37 .37 .38 .39 .19 .19 .19 .19 .19 .19 .19 .19 .19 .1
	LM3007-N/H .35 LM3008-N/H 1.00 LM309H .10 LM309H .10 LM309H .10 LM309H .10 LM309H .10 LM311N/H .10 LM311N/H .10 LM311N/H .10 LM311N/H .10 LM311N/H .10 LM311N/H .10 LM310N-1 .	LMJ40T-6 1.25 LMJ40T-16 1.25 LMJ40T-17 1.25 LMJ40T-12 1.25 LMJ40T-18 1.25 LMJ40T-	LM741 CM/L LM741-1M LM745/M LM745/M LM150N LM155V MC1445C LM155V MC1445C LM250N LM35SIN LM35SIN LM35SIN LM35SIN LM35SIN LM35SIN LM35SIN LM35SIN LM35SIN LM35SIN LM35SIN LM35SIN LM35SIN LM35SIN LM35SIN LM35SIN LM35SIN LM35SIN LM35SIN MC254SEV MC1415C MC1415 MC141	H .33 .37 .38 .37 .38 .19 .19 .19 .19 .19 .19 .19 .19 .19 .19
	LM307CN/H .35 LM308CN/H .30 LM309H .10 LM309H .12 LM310CN .15 LM320K-12 .15 LM320K-12 .15 LM320K-13 .15 LM320K-15	LMJ40T-6 1.25 LMJ40T-12 1.25 LMJ40T-12 1.25 LMJ40T-12 1.25 LMJ40T-13 1.25 LMJ40T-13 1.25 LMJ40T-18 1.25 LMJ40T-	LM741-CM/ LM741-MM LM747N/H LM1310N LM748N/H LM1310N LM1458C MM C1489N LM1458C MM C1489N LM150N LM15	H .33 .37 .37 .37 .37 .39 .1.9
	LM307CN/H .35 LM308CN/H .30 LM309H .10 LM309H .12 LM310CN .15 LM320K-15	LMJ40T-6 1.25 LMJ40T-12 1.25 LMJ40T-12 1.25 LMJ40T-12 1.25 LMJ40T-13 1.25 LMJ40T-14 1.25 LMJ40T-	LM741 CN/L LM741-1M LM747N/H LM1310N LM748N/H LM1310N LM1458CN LM1458CN LM1458CN LM1558CN LM1	H .33 .37 .37 .37 .37 .39 .1.9
	LM3007-N/H .35 LM3008-N/H 1.00 LM309H 1.10 LM309H 1.10 LM309H 1.25 LM3101-N/H 1.00 LM3101-N/H 1.10 LM3101-N/H	LMJ40T-6 1.25 LMJ40T-16 1.25 LMJ40T-17 1.25 LMJ40T-12 1.25 LMJ40T-12 1.25 LMJ40T-18 1.25 LMJ40T-	LM741 CN/L LM741-1M LM747N/H LM1310N LM748N/M LM1310N LM1458CN MC1441SCC LM2511N LM1556V MC1741SCC LM2511N LM3501N LM3	H .33 .37 .37 .37 .37 .39 .1.9
	LM307CN/H .35 LM308CN/H .30 LM309H .10 LM309H .12 LM310CN .15 LM320K-15	LMJ40T-6 1.25 LMJ40T-12 1.25 LMJ40T-12 1.25 LMJ40T-12 1.25 LMJ40T-13 1.25 LMJ40T-14 1.25 LMJ40T-	LM741 CN/L LM741-1M LM747N/H LM1310N LM748N/H LM1310N LM1458CN LM1458CN LM1458CN LM1558CN LM1	H .33 .37 .38 .37 .38 .19 .19 .19 .19 .19 .19 .19 .19 .19 .19

7400 TTL

5N7470N 5N7472N 5N7473N 5N7474N

# G Cromemco

#### Z80-4MHz Single Card Computer



X-C556R .200" red X-C556G .200" green X-C556G .200" yellow X-C556C .200" lear X-C22R .200" red X-C22G .200" green X-C22Y .200" yellow M-V10B .170" red

poler convenience. The card hifter appropriate program is a channel 2716 PROM, and 18 hite of state RAM memory. This stand gloss core side prevents on RAS2 in 2012 PROM and 18 hite of state RAM memory. This stand gloss core side program is a contract to the contract to

SCC-W (Assembled) \$450.00

— retriestions of the 800 ROM Copporary St. Bytes to cled trom addition 0000 to 1FFF ROM 12716 PROM to requirement RAM Copporary. 1K Bytes located from address 2000 to 219 RAM Eyes 4046, Szarv

DISCRETE LEDS MV50 .085" red XC209R .125" red XC209G .125" green XC209Y .125" yellow XC326R .185" red XC526G .185" green XC526Y .185" yellow XC526C .185" clear XCIIIR ,190" red XCIIIG ,190" green XCIIIV ,190" yellow XCIIIC ,190" clear 6/\$1 5/\$1 4/\$1 4/\$1 5/\$1 4/\$1 4/\$1 4/\$1

INFRA-RED LED 4"x 4"x 1/16" flat 5/\$1

#### DISPLAY LEDS

TYPE	POLARITY	HT	PRICE	TYPE	POLARITY	HT	PRICE
MAN 1	Common Andde-red	.270	2.95	MAN 6730	Common Anode-red ± 1	560	99
MAN 2	5 x 7 Dol Matrix-red	.300	4.95	MAN 6740	Common Cathode-red-D.D.	560	.99
MAN 3	Common Cathode-red	.125	.25	MAN 6750	Common Cathode-red ± 1	560	.99
MAN 4	Common Cathode red	.187	1.95	MAN 6760	Common Anode red	.560	.99
MAN 7G	Common Anode-green	.300	1.25	MAN 6780	Common Cathode-red	.560	.99
MAN 7Y	Common Anode-yellow	.300	.99	DL701	Common Anode-red ± 1	300	.99
MAN 72	Common Anode-red	300	.75	DL704	Common Cathode red	300	.99
MAN 74	Common Cathode-red	300	1.25	DL707	Common Anode-red	.300	.99
MAN 82	Common Anode-yellow	300	,49	DL728	Common Cathode-rad	.500	1.49
MAN 84	Common Cathode-yellow	.300	.99	DL741	Common Anode-red	.600	1.25
MAN 3620	Common Anode-orange	300	.49	DL746	Common Anode-red a 1	.630	1.49
MAN 3630	Common Anode-prange ± 1	.300	.99	DL747	Common Anode-red	.600	1.49
MAN 3640	Common Cathode-orange	.300	.99	DL749	Common Cathode-red + 1	.630	-1.49
MAN 4610	Common Anode-prange	300	.99	DL750	Common Cathode-red	600	1.49
MAN 4640	Common Cathode orange	,400	.99	OL338	Common Cathode-red	110	.35
MAN 4710	Common Anode-red	.400	.99	FND70	Common Cathode	.250	.69
MAN 4730	Common Anode-red ± 1	.400	.99	FND358	Common Cathode ± 1	357	.99
MAN 4740	Common Cathode red	.400	.99	FND359	Common Cathode	.357	. 75
MAN 4810	Common Anode-yellow	400	.99	FN0503	Common Cathode(FND500)	.500	.99
MAN 4840	Common Cathode-yellow	.400	.99	FND507	Common Anode (FND510)	-500	.99
MAN 6610	Common Anode orange-D.D.	560	.99	5082-7730	Common Anode-red	300	.99
MAN 6630	Common Anode-orange m 1	.560	.99	HDSP-3400	Common Anode red	.800	1.50
MAN 6640	Common Cathode-prange-D.D.	560	.99	HDSP-3403	Common Cathode red	.800	1.50
MAN 6650	Common Cathode-orange at 1	.560	.99	5082 - 7300	4 x 7 sql. Digit-RHDP	600	19.95
MAN 6660	Common Anode-orange	.560	.99	5082-7302	4 a 7 Sql Digit-LHDP	,500	19.95
MAN 6680	Common Cathode-orange	560	.99	5082-7304	Overrange character (±1)	.600	15.00
MAN 6710	Common Anode-red-D D.	.560	.99	5082-7340	4 x 7 Sql, Digit-Hexadecimal	.600	22.50

RCA L	CALCUL/		CLOCK CHIPS		MOTOROLA		
CA3013T 2.15 CA2023T 3.26 CA3035T 2.46 CA3039T 1.35 CA3046N 3.25 CA3060N 3.25 CA3060N 1.25 CA3080T 1.25 CA3081N 2.00	CA3082N 2.00 CA3083N .65 CA3089N 3.75 CA3130T 1.39 CA3140T 1.25 CA3160T 1.25 CA3160T 1.25 CA3600N 3.50	MM5725 MM5738 DM8864 DM8865 DM8887 DM8889 9374 7-seg. LED drive MM5309	\$2.95 2.95 2.00 1.00 .75 .75	MM5309 MM5311 MM5312 MM5314 MM5316 MM5318 MM5369 MM5387/19 CT 7001	4.95 4.95 4.95 4.95 6.95 9.95 2.95 98a 4.95 6.95	MC1408L7 MC1408L8 MC1439L MC3022P MC3051P MC4016(7441) MC4024P MC4040P MC4044P	4.95 5.75 2.95 2.95 3.50 6)7.50 3.95 6.95 4.50

						1
		W PROFI		40000		NDAR
911111	1-24	25-49	50-100	11111111	1-24	25.40
pin LP	.17	.16	.15	2000000	-	25-49
pin LP	.20	.19	.18	I4 pin 5T	.27	.25
PID LP	.22	.21	.20	16 pin ST	.30	.27
pin LP	.29	.20	.27	18 pin ST	.35	.32
pin LP	.34	.32		24 pin ST	.49	.45
			.30	28 pin ST	.99	.90
pin LP	.37	. 36	. 35	36 pin ST	1.39	126
pin LP	38	.37	.36			
pin LP	.45	,44	.43	40 pln 5T	1.59	1.45
pin LP	.60	.59	58	ATTENDED.		
pln LP	.63	.62	.61	the state of	WIRE	
	_			100121	(GOL	D) LEV

AY 5-9100 AY 5-9200	TELEPHONE/KEYBOARD CHIPS Push Button Telephone Dialler	
AY-5-9200		\$14.95
	Repertory Dialler	14.95
AY-5-9500 AY-5-23%	CMOS Clock Generator Keyboard Encoder (88 keys)	4.95
HD0165	Keyboard Encoder (16 keys)	14.95 7.95
74C922	Keyboard Encoder (16 keys)	7.95
74C923	Keyboard Encoder (20 keys)	6.25
	ICM CHIPS	
ICM7045	CMOS Precision Timer	24.95
ICM7205	CMOS LED Stopwatch/Timer	19.95
ICM7207	Oscillator Controller	7.50
ICM7208	Seven Decade Counter	19.95
ICM7209	Clock Generator	6.95
	NMDS READ DNLY MEMORIES	
MCM6571	128 X 9 X 7 ASCII Shifted with Greek	13.50
MCM6574	128 X 9 X 7 Math Symbol & Pictures	13.50
MCM6575	128 X 9 X 7 Alpha Control Char Gen	13.50
	MISCELLANEOUS	
TL074CN	Quad Low Noise bi-fet Op Amp	2.49
TL494CN	Switching Regulator	4.49
TL496CP	Single Switching Regulator	1.75
11090	Divide 10/11 Prescaler	19.95
95H90	HI-Speed Divide 10/11 Prescaler	11.95
4N33	Photo-Darlington Opto-Isolator	3.95
MK50240	Top Octave Freq. Generator	17.50
DS0026CH	5Mhz 2-phase MOS clock driver	3.75
TIL308	.27" red num, display w/integ, logic chip	
MM5320 MM5330	TV Camera Sync Generator	14.95
LD110/111	4½ Digit DPM Logic Block (Special)	3.95
MC14433P	3½ Digit A/D Converter Set 3½ Digit A/D Converter	25.00/set
M.CT#423b	312 Digit AUD Convener	13.95

LITRONIX ISO-LIT 1 Photo Transistor Opto-Isolator (Same as MCT 2 or 4N25) 49¢ each

SN 76477 SOUND GENERATOR Generates Complex Sounds Low Power - Programmable \$3.95 each

TV GAME CHIP AND CRYSTAL AY-3-8500-1 and 2 01 MHZ Crystal (Chip & Crystal includes score display, 6 games and select angles, etc. 7.95/set

	XR205 XR210	\$8 40 4.40	EX/	<b>AR</b>	XR2242CP XR2264	1.50 4.25	
	XR215 XR320	4.40 1.55	L/\/	111	XR2556 XR2567	3.20	
	XR-L555 XR555	1.50	JE2206KI XR1800		XR3403 XR4136	1.25	
ŀ	XR556	.99	XR2206	3.20 4.40	XR4151	3.95	
	XR567CP XR567CT	.99 1.25	XR2207 XR2208	3.85 5.20	XR4194 XR4202	4.95 3.60	
	XR1310P XR1468CN	1,95	XR2209 XR2211	1.75 5.25	XR4212 XR4558	2.05	
	XR1488 XR1489	1.95 1.95	XR2212 XR2240	4.35 3.45	XR4739 XR4741	1.15	
Ħ		010050		PURE	1101 80 111		

Aires		. 33	AMERIC	3.43	Wildlah Al	1777
	DI	ODES		TYPE	VOLTS W	PAICE
TYPE	VOLTS	w	PRICE	1N4002	100 PIV 1 AMP	12/1 00
		**	PHILE	11/4003	200 PIV 1 AMP	12/1.00
1N746	3.3	400m	4/1.00	1N4004	400 PIV 1 AMP	12/1.00
1N751	5.1	400m	4/1 00	184005	600 PIV 1 AMP	10/1 00
1N752	5.6	400m	4/1.00	1N4006	800 PIV 1 AMP	10/1 00
1N753	6.2	400m	4/1.00	184007	1000 PIV 1 AMP	10/1 00
1N754	6.8	400m	4/1.00	1N3600	50 200m	6/1.00
1N757	9.0	400m	4/1.00	1N4148	75 10m	15/1 00
1N759	12.0	400m	4/1,00	1N4154	35 10m	12/1 00
11/959	8.2	400m	4/1.00	184733	5.1 1w	28
1N965	15	400m	4/1.00	1N4734	5.6 1w	28
1N5232	5,6	500m	28	1N4735	6.2 1w	28
1N5234	6.2	500m	28	1N4736	6.8 1w	28
1N5235	6.8	500m	28	194738	8 2 1w	28
1N5236	7.5	500m	28	1N4742	12 1w	28
1N5242	12	500m	28	1N4744	15 1w	28
1N5245	15	500m	28	191183	50 PtV 35 AMP	1 60
1N456	25	40m	6/1 00	1N1184	100 PIV 35 AMP	1.70
1N458	150	7m	6/1 00	1N1185	150 Pry 35 AMP	1.70
1N485A	180	10m	5/1.00	1N1186	200 PIV 35 AMP	1.80
1944001		4 0 5 5 5 5	00,1183	********	200 FFF 33 MMF	1.80

1N4001	50 PIV	1 AMP	12/1	00	19116	8 4	00 PIV 35 AMP	3.00
	SCR	AND	FW	BRI	DGE	RFO	TIFIERS	
C360		15A @					N1849)	\$1.95
C36M		35A (i)	600V			SCR		1.95
2N2328		1.6A (	0 300V			SCR		.50
MOA 98	0-1	12A @	50V			FW B	RIOGE REC	1.95
MOA 98	0-3	12A 6s	200V			FW B	RIDGE REC.	1.95
C10681		.50	RA	NS	STO	RS	2N3904	1/1 00
MPSA05		. 30	2N305			89	2N3905	4/1 00
MPSA06	5.	/1.00	MJE30	55	1	00	2N3906	4/1.00

most years	21.5	2000		INTURE NOW.	1.90
C10681	.50	TRANSIS	STORS	2N3904	4/1.00
MPSA05	. 30	2N3055	89	2N3905	4/1 00
MPSA06	5/1.00	MJE3055	1.00	2N3906	4/1.00
TIS97	6/1.00	2N3392	5/1 00	2N4013	3/1.00
TIS98	6/1.00	2N3396	5/1.00	294123	6/1.00
40409	1.75	PN3567	3/1,00	PN4249	4/1 00
40410	1.75	PN3568	4/1.00	PN4250	4/1 00
40673	1.75	PN3569	4/1.00	2N4400	4/1 00
2N918	4/1.00	MPS3638A	5/1.00	2%4401	4/1.00
2N2219A	2/1.00	MPS3702	5/1.00	2N4402	4/1.00
2N2221A	4/1.00	2N3704	5/1,00	2N4403	4/1 00
2N2222A	5/1,00	MPS3704	5/1.00	2N4409	
PN2222 Plastic	7/1.00	2N3705		2N5086	5/1.00 4/1.00
2N2369A	4/1.00	MPS3705	5/1.00		
MPS2369	5/1.00		5/1,00	2N5087	4/1 00
2N2484		2N3706	5/1,00	2N5088	4/1 00
2N2464 2N2906	4/1,00	MPS3706	5/1.00	2N5089	4/1.00
	4/1,00	2N3707	5/1.00	2N5129	5/1.00
2N2907	5/1.00	2N3711	5/1.00	PN5134	5/1 00
		2N3724A	.65	PN5138	5/1.00
2N2925	5/1.00	2N3725A	1.00	2N5139	5/1 00
MJE2955	1,25	2N3772	2.25	2N5210	5 1 00
2N3053	2/1.00	2N3823	1.00	2N5449	3 1 00

50 VOLT CERAMIC DISC CAPACITORS

NANANANA

.10 .11 .09 .10 .10 .12 .18 .15 .19 .18 .28 .25 .38 .27 .45 .55

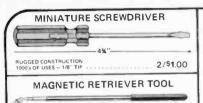
CORNER

.11 .17 .23

.035 .035 .035 .04 .04 .075

.26 .33 .34 .41 .50 .89

1.9 .05 .05 .06 .06



Picks up elusive metal parts or tools in hard-to-reach places. EXTENDS TO 26%" — ROTATES 360° STRONG, LIFETIME MAGNET MRT-2281 .....\$3.95

CONTINENTAL SPECIALTIES

#### LOGIC PROBE KIT

#### SPECIFICATIONS

Input Impedance: 300,000 Ohms. Thresholds: "Lo" 30%Vcc - "Hi" 70%Vcc Maximum Speed: 300 nsec., 1.5MHz Input Protection: \$50VDC continuous 117VAC

for 15 sec. Power: 30mA @5V - 40mA @ 15V - 25V max. reverse voltage protected; 36" cable with color coded clips included.

Operating Temp.: 0-50°C. Dimensions: 5.8L x 1.0W x 0.7D in. (147 x 25 x 18mm) Weight: 30 oz. (85 gm)

LPK-1.....\$21.95/Kit



#### **Proto Clips**

14-PIN CLIP	PC-14			\$ 4.50
16-PIN CLIP	PC-16			\$ 4.75
24-PIN CLIP	PC-24			\$10.00
40-PIN CLIP	PC-40	ı	,	\$16.00

#### Proto Boards



#### Jumbo 6-Digit Clock Kit

- Four .630"ht. and two .300"ht. common anode displays
  Uses MMS314 clock chip
  Switches for hours, minutes and hold functions
  Hours easily viewable to 30 feet
  Simulated welnut case
  115 VAC operation
  12 or 24 hour operation
  Includes all components, case and wall transformer
  Size: 6% x 3% x 1%

JE747 ..... \$29.95



- Bright .300 ht. comm. cathode display
   Uses MM5314 clock chip
   Switches for hours, minutes and hold modes
   Hrs. easily viewable to 20 ft.
   Simulated walnut case
- **JE701**
- First sasty

   Simulated walnut case
   115 VAC operation
   12 or 24 hr. operation
   Incl. ell components, case & well transformer

   Size: 6%" x 3-1/8" x 1%"

# 6-Digit Clock Kit \$19.95

#### Regulated Power Supply

Uses LM309K. Heat sink Uses LM3U9K. Heat sink provided. PC board construction. Provides a solid 1 amp @ 5 volts, Can supply up to ±5V, ±9V and ±12V with JE205 Adapter. Includes components, hardware and instructions. Size: 3½" x 5" x 2"H





ADAPTER BOARD -Adapts to JE200-±5V, ±9V and ±12V

DC/DC converter with +5V Input. Toriodal hispeed switching XMFR. Short circuit protection. PC board construction. Piggy-back to JE 200 board. Size: 3%' x 2" x 9/16"H

JE205 .....\$12.95

#### MICROPROCESSOR COMPONENTS

	MILLULATION	2000				
	BOBDA/BOBDA SUPPORT DEVICES			MICROPRO	CESSOR MANUALS	
080A	CPU	5 7 95		User Manua		\$7.50
212	B-Bit Input/Output	3.25		User Manua		7.50
214	Priority Interrupt Control	5.95		User Manu		5.00
216	Bi-Directional Bus Driver	3.49	MI-5030	Challe metrics		
224	Clock Generator/Driver	3.95			-ROM'S -	
226	Bus Driver	3.49	2513(2140)		ienerator(upper case)	\$9.95
228	System Controller/Bus Driver	4 95			enerator(lower case)	9,95
238	System Controller	5.95		Character (		10.95
251	Prog. Comm. \$70 (USART)	7.95	MM5230N		ead Only Memory	1.95
253	Prog. Interval Timer	14.95	MINI3230H	2040-241	sac only money	
255	Prog. Periph. 1/0 (PPI)	9.95			RAM'S	
257	Prog. OMA Control	19.95	1101	256X1	Static	\$1.49
259	Prog. Interrupt Control	19.95	1103	10242.1	Dynamic	.99
-	- 6800 6800 SUPPORT DEVICES		2101(8101)	256X4	Static	3 95
C6800	MPU	\$14.95	2101(8101)	1024E1	Static	1 75
IC6802CP	MPU with Clock and Ram	24.95	2102	1024X1	Static	1.95
C6810AP1	128x8 Static Ram	5.95	2111(8111)	256X1	Static	3 95
C6821	Periph Inter Adapt (MCN820)	7.49	2112	256X1	Static MOS	4.95
C6828	Priority Interrupt Controller	12.95	2112	102484	Static 450ns	7 95
C6830L8	1024X8 Bit ROM (MC68A30-8)	14 95	2114L	102484	Static 450ns low power	10.95
C6850	Asynchronous Comm. Adapter	7.95	2114-3	102484	Static 300ns	10 95
C6852	Synchronous Serial Data Adapt	9 95		102444	Static 300ns low power	11 95
C6860	0-600 bps Digital MODEM	12.95	21141-3	256XA	Static soons low power	7.95
C6862	2400 bps Modulator	14,95	5101	4096X1	Dynamic	4.95
IC5880A	Quad 3-State Bus, Trans (MC8126)	2,25	5280/2107	163(4	Static	1 75
	OPROCESSOR CHIPS MISCELLANEOR		7489	256X5	Static Tristate	4,95
		\$13.95	74\$200		Static	2.95
(80(780C)	CPU	15.95	93421	256X1	Dynamic 16 pin	4.95
80A1780-1)		19.95	UPD414	46	Physiac to his	4.3.
DP1802	CPU	19,95	(MK4027)	264	Dynamic 16 pm 250ns	9 9
650	MPU		UPD416	16K	Dynamic to pin 230112	9 9.
502	CPU	11 95	(MK4116)	avi	Static	14.95
035	8-8d MPU w/clock, RAM, 1/0 lines		TMS4041-	46	Static	14, 9,
28085	CPU	19.95	45NL		Carrie	14.95
MS9900JL	16-Bit MPU w hardware, multiply	10.55	TMS4045	1024x4	Static 250ca	9.95
	& divide	49.95	2117	16,384X1	Dynamic 350ns	9.90
	SHIFT REGISTERS		44444.000	2476	(house marked)	4/1.00
INI500H	Dual 25 Bit Dynamic	5,50	MM5262	21011	Dynamic	971,0
M1503H	Dual 50 Bit Dynamic	50	_		PROM'S	
4M504H	Dual 16 Bit Static	.50	. 2000	00.4		\$5.9
AM506H	Dual 100 Bit Static	50	1702A	2041	FAMOS	59 9
AM510H	Qual 64 Bit Appumulator	50	2716INTEL	16K°	EPROM	
/M5016H	500/512 Bit Dynamic	89	TMS2516	16H	EPROM	39.5
25041	1024 Dynamic	3 95	(2716)		single + \$V power supply	89.9
518	Hex 32 Bit Static	4.95	TMS2532	41008	EPROM	
2522	Dual 132 Brt Static	2.95	2708	8 K	EPROM	10 9
524	512 Static	.99	2716 T.I	16K *	EPROM	29 9
525	1024 Dynamic	2.95			roltages, -5V, +5V, +12V	11.0
2527	Duai 256 Bit Static	2.95	5203	2048	FAMOS	14 9
2528	Dual 250 Static	1 00	6301-1(7611		Tristate Bipolar	3.4
2529	Dual 240 Bit Static	4.00	6330-1(760)		Open C Bipolar	2 9
2532	Quad 80 Bit Static	2.95	82523	32113	Open Collector	3 9
3341	Erlo	6.95	825115	4055	Bipolar	19 9
74LS670	4X4 Register File (TriState)	2,49	825123	32×8	Tristate	3.9
1450010	and indicates the (1) (quart)		74186	512	TTL Open Collector	9.9
	UART'S	_	74188	256	TTL Open Collector	3 1
		5.06	745287	1024	Static	2 !

#### - UART'S ---JE600 HEXADECIMAL **ENCODER KIT**



A-Y-5-1013 30K BAUD

- FEATURES:

   full 8 bit Bached output for microprocessor use

   3 Use Define keys with one being bestable melythin.

Only -5VDC required for operation

FULL 8 BIT LATCHED OUTPUT-19 KEYBOARD

The LEGO Encoder Reyboard provides two separate hexadecimal signits produced from sequential key entries to allow direct prop-ramming for 8 bit microprocession or 8 bit memory curron. Three 3/3 additional keys are provided for user operations with one harmony a bistable output available. The outputs are latched and monitored

#### DIGITAL THERMOMETER KIT



- neors-switching control for in · Dual

JE300 .....\$39.95

#### 62-Key ASCII Encoded Keyboard Kit



The JE610 62-Key ASCII Encoded Keyboard The JE610 62-Key ASCII Encoded Keyboard Kit can be interfaced into most any computer system. The JE610 Kit comes compete with an industrial grade keyboard switch assembly (62 keys), IC's, sockets, connector, electronic components and a double-sided printed wiring board. The keyboard assembly requires +5V € 150mA and −12V € 10mA for operation.

- FEATURES:

  60 Keys generate the full 128 characters, upper and lower case ASCII set

set
Fully buffered
2 use-define keys provided for
custom applications
Caps lock for upper case only
alpha characters
Utilize as 2376 (40 pln) encoder
read only memory chip
Outputs directly compatible with
TTL/DTL or MOS logic arrays
Easy interfacing with a 16-pln dip
or 18-pin edge connector

JE610 .... \$79.95 62-Key Keyboard only . . \$34.95

#### LX303 Portable LCD Digital Multimeter HICKOK



.5% ACCURACY ..... \$89.95 LX304 7.50 7.50 14.95 35.00 14.95

\$10.00 Min. Order — U.S. Funds Only Callf. Residents Add 6% Sales Tax Postage — Add 5% plus \$1 Insurance (If desired)

Spec Sheets - 25¢ 1980 Catalog Available - Send 41¢ stamp



PHONE ORDERS (415) 592-8097

MAIL ORDER ELECTRONICS - WORLDWIDE 1355 SHOREWAY ROAD, BELMONT, CA 94002 PRICES SUBJECT TO CHANGE

#### The Incredible

Pennywhistle 103"

\$139.95 Kit Only



parts.	a and the second second second second
Data Transmission Method	Frequency-Shift Keying, full duplex (haff-duplex selectable).
Maximum Data Rate	300 Baud
Data Formal	<ul> <li>Asynchronous Serial (return to mark level required between each character)</li> </ul>
Receive Channel Frequencies	
Transmit Channel Frequencies	, Switch selectable (.om -normal) = 1070 space. 1270 mark High = 025 space, 2225 mark.
Receive Sensitivity	
Transmit Level	to -20 dbm
	Frequency reference automatically adjusts to allow for operation between 1800 Hz and 2400 Hz
	<ul> <li>EIA RS-232C or 20 mA current loop (receiver is optoisolated and non-polar).</li> </ul>
Power Requirements	120 VAC, single phase, 10 Watts
	All components moun on a single 5" by 9" printed circuit board. All components included.
Requires a VOM, Audio Oscilla	tor. Frequency Counter and/or Oscilloscope to align

#### **TRS-80** 16K Conversion Kit

Expand your 4K TRS-80 System to 16K.
Kit comes complete with:

- 8 each UPO416-1 (16K Oynamic Rams.) 250NS

- Occumentation for conversion

\$75.00 TRS-16K ...



JUST	WRAP"	Replacement	Wire
	Color		Prior
Part No. R-JW-B	Blue	50 ft. roll	\$2.98
R-JW-W Y-WL-R	White .	50 ft. roll	. 2.98
R-JW-Y	Yellow	50 ft. roll	2.98
R. IW.R	Red	50 ft. roll	. 2.98

#### JUST WRAP" Unwrap Tool \$3.49



# Vacuum Vise

Vacuum-based light-duty vise for small components and assemblish and assemblies. ABS con-struction. 1½" jaws, 1½" travel, Can be permanently Installed. . ABS con

VV-1.....\$3.49



6"- AW-6., \$4.95 10"- AW-10., \$6.95

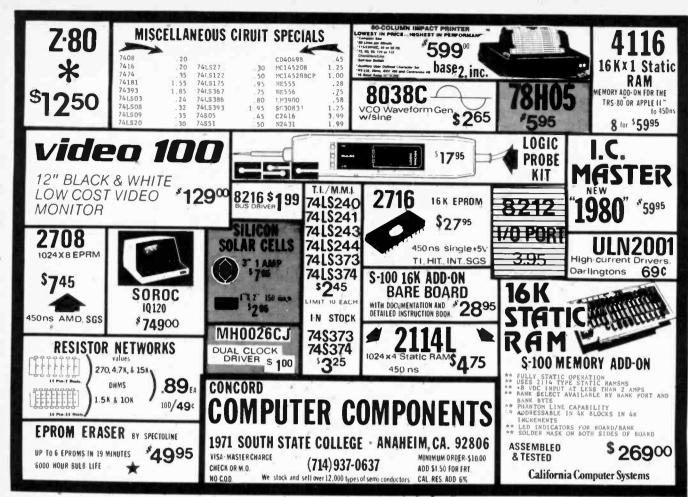
#### JOYSTICK VIDEO CONTROLLER



IDEAL FOR ALL VIDEO GAMES OR REMOTE CON-TROL PROJECTS

SMALL CASE SIZE: 1-1/2"H x 2-3/8"W x 4-5/16"L 2 MINIATURE POTENTIOMETERS-40K OHM EACH · SPST PUSH BUTTON CONTROL


5-WIRE CONNECTION CABLE - 5 FEET LONG RUGGEO PLASTIC CASE



CIRCLE 47 ON FREE INFORMATION CARD

# GET IT ALL! Subscribe today, and don't miss a single issue.

When you subscribe to the best electronics magazine of all-Radio-Electronics-you're making sure that you'll get all the news of electronics you want, every month from now on. Issue after issue. you'll get equipment news, test reports, projects to build, computer technology, servicing tips and more, including regular columns on computers, solid state, hi-fi, hobbies and servicing. And every one is written by the experts, the outstanding authorities in the most exciting, fastestgrowing field in the world today-



And...you save money, too, as much as \$5. off the newsstand price of Radio-Electronics when you select one of the subscription offers listed on the handy coupon. More important—you'll be assured of having your copy reserved, even if it runs out on the newsstands. You save money and time. Make sure you get all the excitement in every issue of Radio-Electronics, every month, by filling in and mailing the coupon, today.

electionics.	WIRE-WRAP TRICKS
GET THE BEST!—Radio-Electronics	(please print)
1 Year—12 issues ONLY \$13.00 (You save \$2.00 off newsstand price.)	Name
2 Years—24 issues ONLY \$25.00 (Save More! \$5.00 off newsstand price.)	Address
Payment enclosed Bill me	City
Extra Shipping: Canada \$3.00 per year, all other countries \$5.00 per	
Mail to: Radio-Electronics SUBSCRIPTION DEPT P.O.	BOY 2520 BOY II DED COLO 20022

109

### S-100 COMPUTER PRODUCTS

Note Most CompuPro boards are available in 3 forms unkit (sockets, bypass caps pre-soldered in place), assembled or qualified under our high-reliability Certified System Component (CSC) program.

#### **DUAL PROCESSOR BOARD**

Introductory prices: \$385 unkit, \$495 assm, \$595 CSC

An 8088 gives true 16 bit power with a standard 8 bit An 8088 gives true 16 bit power with a standard 8 bit 5-100 bus, while an additional 8085 gives compatibility with CPIM and the vast library of 8080 compatible software. Accesses 16 Megabytes of memory, meets all EEE 5-100 bus specifications, runs 8085 and 8086 code in your existing mainframe as well as Microsoft 8086 BASIC and Sorcim PASCAI/M<sup>11</sup>, and runs at 5 MHz for speed as well as power. The Dual Processor Board is built to the same stringent standards that have established our leadership in 5-100 components. Available June 1st. Available lune 1st.

#### SPECTRUM COLOR GRAPHICS BOARD

Introductory prices: \$339 unkit, \$399 assm. \$449 CSC

Includes 8K of IEEE-compatible static RAM; full duplex bidirectional parallel I/O port for keyboard, joystick, etc. interface: and 6847-based graphics generator that can display all 64 ASCII characters. 10 modes of operaton toping all 64 ASCI characters. It modes of opers to ton, from alphanumeric/semi-graphics in 8 colors to ultra-dense 256 × 192 full graphics. 75 Ohm RS170 line output and video output for use with FCC approved modulators. We've got software, too; Sublogic's 2D Universal Graphics Interpreter (normally \$33) is yours for \$25 with the purchase of any Spectrum board. Available June 1st

TERMS: Cal res add tax. Allow 5% for shipping, excess refunded. VISA®/ Mastercharge® call our 24 hr. order desk at (415), 562-0636. COD OK with street address for UPS. Prices subject to change without notice.

# GODBOUT ELECTRONICS

Bldg. 725, Oakland Airport, CA 94614 CIRCLE 39 ON FREE INFORMATION CARD

#### **BSR X-10** SUPER SPECIAL

**DELUXE ULTRASONIC** CONSOLE

REGULARLY \$49.95

Now \$29.95



With the purchase of three or more modules Modules normally \$17.00 ea. Modules of your choice 3 for \$47.95 6 for \$83.95 **Ultrasonic Hand Unit** Normally \$24.95 Now \$18.95 Please add \$3.00 for shipping

> **TOLL FREE HOT LINE** 800-223-0474

54 WEST 45TH STREET, NEW YORK, N.Y. 10036 212-687-2224

> *ADVA*NCE **ELECTRONICS**

4

2

6

#### **ADVERTISING INDEX**

RADIO-ELECTRONICS does not assume any responsibility for errors that may

appe	ear in the index below.	nat mey
Free	Information Number	Page
12	AMC Sales	98
41	AP Products, Inc	34
11	Aaron-Gavin Instruments	82
5	Active Electronics	105
_	Advance Electronics 36-37	7,69,75,110
20,45	Advanced Computer Products	100-101
46	All Electronics	104
30	American Antenna	Cover 4
36	Ampower	104
52	Ancrona	91
54	B & K Precision Dynascan Corp	
_	Bagnall Electronics	
_	Karel Barta	
_	Bullet Electronics	
43	CFR Associates	
8	Chaney Electronics	
_	Chromatronics	
_	CIE—Cleveland Institute of	
	Electronics	
-	Command Productions	_
47	Concord—Computer Components	108
34	The Cooper Group—Electronics Div	Cover 3
_	Dage Scientific	88
28	Delta Electronics	90
_	Deltroniks	90
44	Diamondback Electronics	98
35	Digi-Key	109
_	Edmund Scientific	86
32	Electra Company	73
24	Electronics Book Club (TAB)	41
59	Electronics Technical Institute	79
58	Enterprise Development Corp	83
_	Fair Radio Sales	92
18	Fluke	6-7
_	Fordham Radio Supply	99
16,17	Formula International	
60	Fuji-Svea	103
40	Global Specialties	5
39	Godbout Electronics	
_	Grantham College of Electronics	
22,23	Heath	
55	Hickok Electrical Instruments	-
37	Hitachi Denshi	
_	Information Unlimited	
51	International Electronics Unitd	
_	JS & A	
2,3	Jameco Electronics	
51	Keithley Instruments	
,	Kester Solder	_
_	Lors & Associates	/4

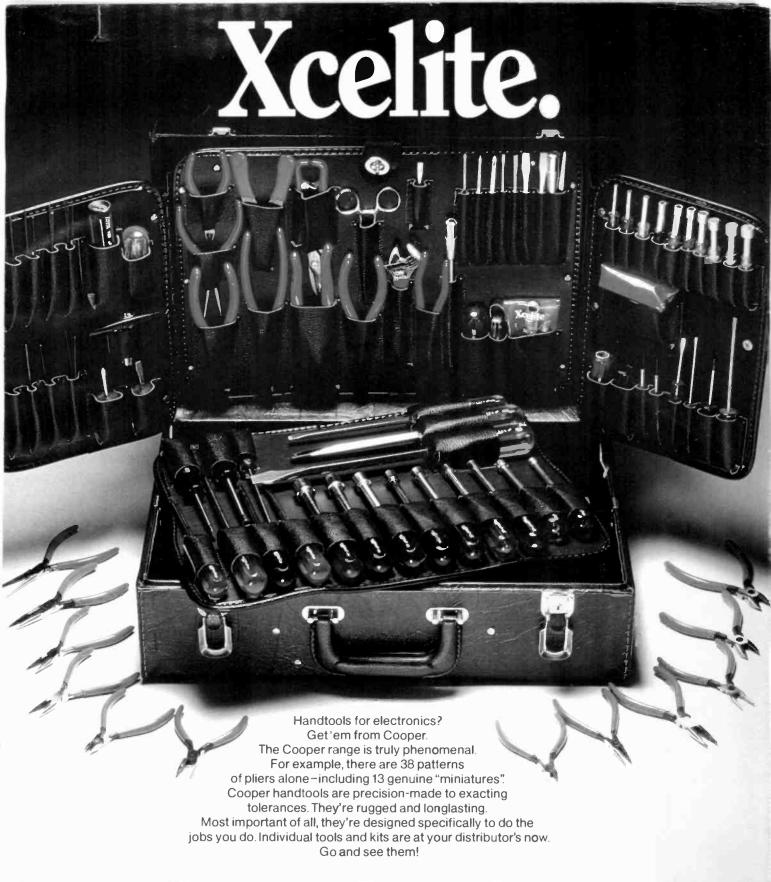
Lors & Associates ...... 88

14	MCM Audio 89
42	MTI-Mobile Training Institute 76
6	Meshna 96
-	National Radio Institute (NRI)—Div. of McGraw Hill8-11
_	National Technical Schools28-31
53	Netronics71
29,27,3	31 O.K. Machine & Tool 17,27,84
15	Optoelectronics
19	PAIA 83
25	PacCom 86
48	Panavise86
38	Poly Paks 96
13	Quest97
_	RCA 32,38-39
33	Radio Shack 102
57	Ramsey Electronics
9	Rye Industries 82
_	Sabtronics
_	Howard W. Sams 77
4	Solid State Sales
_	Spacecoast Research 90
_	Telex Communications, Inc.—Turner 24-25
21	Vaco Products CoCover 2
49	Vector 76
10	Wersi Electronics 74
26	Yamaha2

#### **MOVING?** Don't miss a single copy of Radio-Electronics. Give **ATTACH** us: LABEL Six weeks' no-HERE tice Your old address and zip code Your new address and zip code

name	(please print)	
ddress		
ity	state	zip code

Mall to: Radio-Electronics \
SUBSCRIPTION DEPT., P.O. BOX 2520,
BOULDER, COLO. 80322



# from Cooper The Toolmaker.



# In one year our K40 antenna has become the largest selling CB antenna in the world!

1. It's the most 2. It's made expensive...

better...

3. It's proven best!

... Here's what the leading CB publications said.

CB TIMES: "... it's not often that a product bursts onto the market scene, dominates and Improves CB'ing for everyone. American Antenna and the K40 are doing it-repeated tests showed the K40 could out-perform the major competitive brands.

RADIO-ELECTRONICS: "The results of our tests showed that, in three different positions of the monitoring receiver, the model K40 equaled or out-performed the competitive antenna. Apparently, American Antenna's advertising is not merely Madison Avenue showmanship."

PERSONAL COMMUNICATIONS: "... an Impressive 95% of the trials, the K40 out-performed the existing mobile antennas. We had to try one for ourselves

in every case, the K40 either equaled or out-performed its competitor. "No Ifs, ands, or buts! The K40 Antenna from American Antenna would have to

be just about the best antenna around.

CB MAGAZINE: "Introduced in October, 1977, the K40 quickly became the top seller and in mid 1978, became the number one selling antenna in the nation."

MORE PERFORMANCE:

you expect more!

\$42.50

And when you

pay more.

The K40 is guaranteed to transmit further or receive clearer than any antenna it replaces. We know it will. We've tested it with 771 CB'ers just like you for one

#### MORE FLEXIBILITY:

You can fit your K40 to any mounting surface. It will fit any vehicle you'll ever own! That includes choppers, dune buggies, gutters, mirror mounts, luggageracks, trunks, hatchbacks, through roofs, semis, pick ups and RV's.

#### MORE QUALITY:

It's not imported. It's not made in Taiwan, Korea or Japan, It's American made in an American town. It's made with better materials that cost more and by professional people we pay more. And we designed it right here in the U.S.A.

\*Including optional mounts at extra

... This Antenna is so DYNAMITE you receive a ...



... Here's what CB'ers all across the country said.

ANTENNA SPECIALISTS: "... truck driver and CB'er for 10 years ... 50% further than my M410 'Big Momma'.

-J.H. Collett 207 McFee Bastron LA

AVANTI: "I'm an electronic technician with a Second Class FCC license . . . I was able to transmit 70% further and tune the SWR 75% lower than my Avanti."

-H.R. Castro, VRB, Monserrante D-67, Salinas, Puerto Rico

PAL: " ... 20% better in transmission and reception than my 5/8 wave Pal Firestik."

-John A. Blum, Box 446, Zelienolple, PA

SHAKESPEARE: "... I've been a CB'er for three years and the K40 is the best I've ever had. Better in reception and transmission than my Shakespeare."

-H. Bachert, Jr., 15 King Rd., Park Ridge, NJ

**HUSTLER:** "Compared to my Hustler XBLT-4, the K40 can consistently transmit 40% further and the reception was better. The K40 Is the perfect way to complete a CB system.

-Jerome R. Brown, 7800 S. Linder, Burbank, IL



#### (SPECIAL NOTE) IF YOU'RE A **BEGINNER:**

Our K40 Dealers will be hapby to sell you any of the older style and less expensive antennas that are great bargains for any beginning CB'er



AMERICAN ANTENNA **ELGIN. IL 60120** 

COPYRIGHT AMERICAN ANTENNA 1919

... Sold exclusively by 3500 American K40 Dealers throughout the U.S. & Canada.