NTERNET JULY 1999 ular Electro **New Robotics** Column For Extraterrestrial elligence Learn how to set up your own listening station and hunt for signals from space **Experimenting with Transmitters** From simple communications to covert listening devices, there are circuits here for everyone **Gizmo**® • Using "Big" Satellite **Dishes Today** Shopping Online with iPhone Transmitting Video in a Home And much more #BXBDCCH_CAR-RT Also Inside: Speeding Up Analog Modems Voltage-Reversal Circuits Isolating Causes of EMI \$4.99 U.S. Benchmarking PCs

\$5.99 CAN.



CircuitMaker Version 6 and TraxMaker Version 3 give you the features of professional, high-end software at a fraction of the cost. Plus, with exceptional ease-of-use you'll spend less time learning to use the software and more time designing. Both applications are compatible with your existing software, and feature outstanding technical support. Call now for your free functional demo.

CircuitMaker 6 is a powerful schematic design and simulation program featuring:

- Professional schematic features including printout borders, title block and barred pin names
- · Symbol editor and Macro feature for custom devices
- Fast, accurate SPICE3f5/XSPICE-based simulation
- Complete array of analysis types, including Fourier, AC, DC, Parameter sweep, Transient and more
- Virtual instruments including a digital oscilloscope, multimeter, Bode plotter, curve tracer and more
- Extensive library of over 4,000 models
- Tight integration with TraxMaker® for quick PCB layout
- Output PCB netlists in Protel®, Tango® and TraxMaker® formats for use in a variety of PCB layout programs
- · Windows 3.1, 95 and NT

TraxMaker 3 is a powerful printed circuit board layout program featuring:

- Over 2,000 component footprints in a fully-documented, indexed library. Documentation shows footprints actual size
- · Built-in autorouter and Design Rules Check
- Supports up to 6 signal layers plus power and ground planes, silk screen overlays and solder and paste masks
- Board sizes up to 32" x 32", with no pin limitations
- Intelligent manual routing with unroute capabilities
- Import any PCB netlist in CircuitMaker[®], Protel[®] or Tango[®] format
- Output RS274X Gerber files, Excellon N/C drill files and Bill of Materials
- · Print to any Windows-compatible printer or plotter
- Windows 3.1, 95 and NT



DE For free demo software, or to order, call 1-800-419-4242

927 West Center Street • Orem, UT 84057 • Phone (801) 226-4470 • Fax (801) 226-6532 • www.microcode.com

Popular Electronics ACTIVIST!

FEATURES AND CONSTRUCTION

TEATORES AND CONSTRUCTION	
JOIN THE SEARCH FOR EXTRATERRESTRIAL INTELLIGENCEDr. H. Paul Shuch	29
Find out how to set up your own listening station and hunt for signals from space	
EXPERIMENTING WITH SMALL FM TRANSMITTERSNewton C. Braga	37
From simple communicators to covert listening devices, there are circuits here for everyone	1
SOUND PARTNERNewton C. Braga	43
Build it and connect a second set of headphones to a portable device, without audio-signal loss	
PRODUCT REVIEWS	
GIZMO [®]	18
Using "big" satellite dishes today, shopping online with iPhone, transmitting video in a home, and more	
HANDS-ON REPORT	26
Micro 2000 Basic PC Learning Course	
PRODUCT TEST REPORT	27
RCA Video Source Selector	
COLUMNS	
NET WATCH	0
·	3
Free Internet Access COMPUTER BITSTed Needleman	•
	6
Benchmarking Your PC MULTIMEDIA WATCHMarc Spiwak	0
A USB Modem, Travel Accessories, and Lots More	9
PEAK COMPUTING	10
	12
Getting the Most from Analog Modems ROBOTICS WORKSHOP	64
	04
Using Stepper Motors CIRCUIT CIRCUSCharles D. Rakes	67
	07
Voltage-Reversal Circuits, Plus SCANNER SCENE	71
	/ 1
Space Calls	70
COMM LINKSJoseph J. Carr	72
Unusual Cases of EMI	
DEPARTMENTS	
EDITORIAL	2
LETTERS	16
ELECTRONICS LIBRARY	17
POPULAR ELECTRONICS MARKET CENTER	45
NEW PRODUCTS	75
ADVERTISING INDEX.	80
FREE INFORMATION CARD.	80A
	UU/

Popular Electronics (ISSN 1042-170-X) Published monthly by Gernsback Publications, Inc. 500 Bi-County Boulevard, Farmingdale, NY 11735. Second-Class postage paid at Formingdale, NY and at additional mailing offices. One year, welve issues, subscription rate U.S. and possessions \$24.99. Canada \$33.15 (Includes G.S.T. Canadian Goods and Services Tax Registration No. R125166280), all other countries \$33.99. Subscription orders payable in U.S. funds only international Postal Manney Order or check drawn on a U.S. bank U.S. single copy price \$4.99. Copyright 1999 by Gernsback Publications, Inc. All rights reserved. Hands on Electronics and Gizmo trademarks are registered in U.S. and Canada by Gernsback Publications, Inc. Popular Electronics trademark is registered in U.S. and Canada by Electronics Technology Today, Inc. and is licensed to Gernsback Publications. Inc. Printed in U.S.A. Posimaster: Please send address changes to Popular Electronics, Subscription Dept. P.O. Box 338, Mount Marris, IL 610.54-9932

A stamped self-addressed envelope must accompany all submitted manuscripts and/or artwork or photographs if their return is desired should they be rejected. We discloim any responsibility for the loss or damage of manuscripts and/or artwork or photographs while in our possession or otherwise.

As a service to readers, Popular Electronics publishes available plans or information relating to newsworthy products, techniques, and scientific and technological developments. Because of possible variances in the quality and condition of materials and workmanship used by readers, Popular Electronics disclaims any responsibility for the safe and proper functioning of reader-built projects based upon or from plans or information published in this magazine.

Popular Electronics

Larry Steckler, EHF CET, editor-in-chief and publisher

EDITORIAL DEPARTMENT

Konstantinos Karagiannis, editor Robert Young, technical editor Evelyn Rose, assistant editor Teri Scaduto, assistant editor Janine Abitabile, editorial assistant Andrew T. Angelopoulos, contributing editor

Joseph J. Carr, K4IPV, contributing editor Gordon McComb, contributing editor Ted Needleman, contributing editor Charles D. Rakes, contributing editor Marc Saxon, contributing editor Marc Spiwak, contributing editor

PRODUCTION DEPARTMENT

Ruby M. Yee, production director Ken Coren, desktop production director Kathy Campbell, production assistant Michele Musé production assistant

ART DEPARTMENT

Andre Duzant, art director
Russell C. Truelson, illustrator

CIRCULATION DEPARTMENT
Gina L. Gallo, circulation manager
Christina M. Estrada, circulation assistant

REPRINT DEPARTMENT

Janine Abitabile, Reprint Bookstore

BUSINESS AND EDITORIAL OFFICES

Gensback Publications, Inc. 500 Bi-County Blvd. Farmingdale, NY 11735 516-293-3000 Fax: 516-293-3115 President: Larry Steckler Vice-President: Adria Coren Vice-President: Ken Coren

SUBSCRIPTION CUSTOMER SERVICE/ ORDER ENTRY 800-827-0383 7:30 AM - 8:30 PM EST

Advertising Sales Offices listed on page 80

Composition by Ma es Graphics

Cover by Loewy Design

VISITUS ON THE INTERNET AT: www.gernsback.com

Since some of the equipment and circuitry described in POPULAR ELECTRONICS may relate to or be covered by U.S. patents. POPULAR ELECTRONICS disclaims any liability for the infringement of such patents by the making, using, or selling of such equipment or circuitry, and suggests that anyone interested in such projects consult a patent attorney.

Editorial

Making Contact

It's rare that an amateur in a technical hobby can make more of a contribution to science than a professional can—nuclear physics and aerodynamics, for instance, do not exactly lend themselves to home-based experimentation. However, astronomy and certain other sky-watching sciences are disciplines where amateurs make regular, important discoveries. Using optical instruments (telescopes and binoculars), sky explorers in backyards are often the ones to find new comets approaching our solar system. Perhaps more notably, amateurs using radio-astronomy techniques worldwide are getting ready to make the biggest discovery of all time.

Will you be one of them?

As it turns out, the government can't handle the task of searching for intelligent life in our galaxy. Funding even a few large radio telescopes, which can each only focus on a small part of the sky, costs a truly astronomical amount. And because of the partial coverage offered by using only a few of these so-called pro devices, it's highly likely that the "big boys" would miss the call from an ET when it came.

Enter the amateurs. By combining the sky-blanketing power of thousands of home-brewed listening stations, we have the best chance of catching an intelligent signal from outer space. SETI League is an organization coordinating just such an effort, and this month we're proud to present an article describing how you can enlist in the ongoing search. The story, written by SETI League's Executive Director, begins on page 29.

For those who want to experiment with more terrestrial contact, our feature on small FM transmitters is sure to fascinate. It's a collection of easy-to-build circuits spanning the gamut from standard communicators to electronic bugs—turn to page 37 to check it out.

Also, in keeping with our current phase of change and growth, we're proud to present our new *Robotics Workshop* column. Written by a well-recognized author and experimenter in the field, Gordon McComb, the *Workshop* will cover all facets of experimenting with automatons, androids, and artificial intelligence. We've received your letters asking for more robotics coverage and are happy to be able to bring it to you monthly. The column begins on page 64.

The excitement of change continues next month when we kick off another new surprise—a column dedicated to the most cutting-edge, exciting experiments possible with electronics. Look for it whether you need to find a prizewinning science-fair project for the kids or simply want to push our hobby to its limits.

See you next month.

Editor

Konstantinos Karagiannis

NET MANATES

FREE INTERNET ACCESS

👱 ick of paying 20 bucks or so a month to surf the Web? Tired of vour local provider and its lack of nationwide access numbers? Whether you want to save money or be able to keep in touch with a portable PC, free, nationwide Internet access may interest you ... possibly fascinate you!

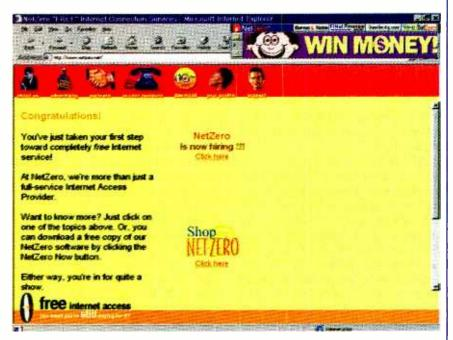
No, we're not talking about those free-e-mail-only accounts. Regular readers of this column might recall that a few months ago we covered them. This month, we're looking at a provider that will hopefully start a trend. In addition to free e-mail service, you get full Internet access. That includes the Web, videoconferencing, you name it.

Well, okay, there is one facet of Net access that's not available through the provider: Usenet newsgroups. However, we'll take a look at how you can still get free Usenet access. See we weren't kidding when we named this month's column.

What's the catch with free Net access? There's always a catch with anything free, right? Don't worry, it's a minor one. Read on to find out how they do it.

NETZERO ARRIVES

Internet access can't be free. Someone has to pay the people who keep a network running, buy and maintain the equipment it's made up of, and handle the fees involved in having the network access the Internet backbone. Normally, these costs are covered through an ISP's monthly fees; twenty dollars times thousands (or hundreds of thousands) of members equals more than enough monthly income to keep a provider running. Of course, there is another way for ISPs to generate the revenue they need ... advertising.



NetZero might just be the company that changes the Internet forever. If you can live with the ad window (shown in the upper right), you can use the Web and e-mail for free.

Enter NetZero, a provider taking just such an approach. By having its members complete profiles that record their interests and demographic data, NetZero can provide advertising that's targeted and of interest to the consumer. This is actually a good thing for all parties. If I had to look at ads for hours, I'd rather they not be for women's clothing or country music, for instance. The advertisers therefore pay to reach only people who are inter-

HOT SITES

DejaNews www.dejanews.com

NetZero www.netzero.net ested in their products, and NetZero gets to offer a free service. Everyone wins this way.

Those turned off to targeted ads might want to keep the following in mind: broadcast TV and radio are free for precisely the same reason. If you listen to a particular type of station, you fit into a certain demographic. Though they might be off in guessing your age (though not as far off as you'd think), chances are advertisers are getting a few of your interests right, and definitely your geographical location.

If you join NetZero your profile is automatically refined depending on your online behavior; however, don't worry about "Big Brother's watching" paranoia. NetZero doesn't sell any lists

NetZero access number	986-4283	OK
Select State W v	or Area Code	Cancel
Select City	Select Phone Num	nber
Eastport Farmingdale Garden City Hempstead	986-4283 (516	

A dialog box lets you choose your local dialup number. You may be surprised by the terrific selection spanning 48 states.

or give away any personal info. Your profile is only used to deliver targeted ads to you.

Whenever you dial into one of NetZero's local access numbers (there are numerous areas and cities covered in 48 states), your e-mail client and Web browser will always turn up "under" a small advertising window called the AdVantage Window. You can't hide the window and you can't close it while online (in fact, any other programs you open, like a word processor, will not cover it)-the ads that rotate in the window are there to stay until you close your connection. You can position AdVantage in the least annoying spot onscreen (the upper right corner usually works for me).

This popup ad window measures about 1 by 3 inches on an 800×600 display. The 30-second ads that AdVantage displays are not only targeted, but intelligent in relation to what site you're visiting. Visit a music site, for instance, and an offer from an online music shop may appear.

In exchange for your viewing of these popup ads, you get free, unlimited access to the Web, and an e-mail address. As mentioned earlier, you'll need to find your own Usenet newsgroup access (more on how to do this later).

Before we move on to how you can take advantage of this free service, one more point deserves attention. Free Net access with advertising may in some ways benefit users. While traditional ISPs make more money when subscribers pay a monthly fee but don't use the service much (i.e., their bandwidth is thereby available for more customers to join), ad-based services like NetZero actually make more money when users are connected. Therefore, count on NetZero to keep strengthening its infrastructure and bandwidth. If you get a busy signal, they're missing out on a moneymaking opportunity. We wouldn't be surprised if free Net access results in better connectivity in future years than what you get with traditional ISPs.

GETTING STARTED

If you're already online, getting a NetZero account is a cinch. Just visit the company's site and download its dialer software package. Those of you who want NetZero to be your first provider, and don't have a friend with online access, can call 888-NETZERO to get a CD with the software plus Microsoft Internet Explorer and Netscape Communicator. Note that downloading is a better option as the CD-ROM has a \$6.95 shipping and handling fee and takes four to six weeks to get to you.

When you run the software, it presents you with a dialog box that lets you enter your state or area code and choose the dialup number closest to you. We found one right in the town that our office is located in.

Then you choose a username and

password—your e-mail account is automatically created as youruser-name@netzero.net. To access e-mail, you'll have to configure an e-mail client (Outlook, Eudora, whatever) using your account info. NetZero's Web site has support information that should help you if you have trouble with the process.

After you have an account, you need to fill in your personal details including address and phone number, and proceed to fill out the questionnaire. The latter asks you your general interests and basic vitals (marital status, income range, etc.). It's surprisingly not intrusive. As mentioned, NetZero's software relies more on sites you visit than on data you enter.

Once you're done, you're ready to go. Each time you want to log on you simply click on the NetZero dialer icon, enter your username and password (or set the dialer to remember them for you), and surf for free.

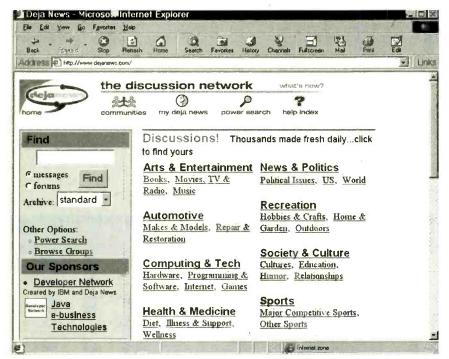
FREE NEWSGROUPS

Usenet newsgroups are wonderful forums where people share information and even post multimedia files. The latter are referred to as binaries and make it possible to share with anyone just about any type of file. People post CD-quality music (in .MP3 format), video clips, and even games. As for the text-based newsgroups, you can learn about fixes to computer problems, post questions to like-minded individuals about a hobby, learn about upcoming events, and perform countless other bulletin-board applications.

To get free newsgroup access you have two choices: visit a Web-based Usenet news service or find a free news server. Each has its pros and cons.

We've covered the best Web-based news service in the past, so we'll only briefly recap on it here. DejaNews lets you not only read and post to most of the newsgroups, but even search for posts that might have been made years ago. If your use of newsgroups is to get specific info (e.g. how to get a pesky peripheral to work with an old computer program), you'll love DejaNews. It uses your Web browser so there's no newsreader-software interface to learn, and you can get data faster than if you had a regular Usenet account.





While it may not offer access to binaries, DejaNews grants free, searchable access to most text-based Usenet newsgroups..

Now, for those of you who love illegally posted and in copyright violadownloading binaries (most of them tion, by the way), you'll want to get access to a free server. Doing so is an exploratory adventure. You have to find a list on the Web of servers that are free, then hope the server hasn't gone out of free service. We won't be listing any server lists here simply because they go out of date so fast. Check with a good search engine for "free Usenet servers" or a similar query. Finding a server is difficult, but when you succeed you might have free access to binary groups. Of course, these files will probably disappear hours after being posted to help keep server space down. As great as free access to Net services is, sometimes you really do get what you pay for. This is definitely the case with free news servers.

And that about does it. We hope NetZero will help some of you take that first step online, or make it possible to cut one more monthly bill for those of you already connected. As usual, send us any questions or comments via snail-mail to *Net Watch*, **Popular Electronics**, 500 Bi-County Blvd., Farmingdale, NY 11735, or e-mail to netwatch@gernsback.com.





CIRCLE 40 ON FREE INFORMATION CARD

COMPUTER 1977



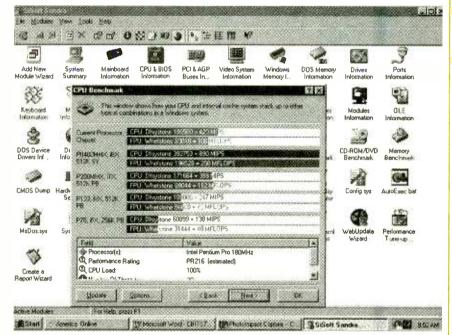
Benchmarking Your PC

his time around, I'd like to show you how to test the performance of your PC using a variety of shareware and freeware software applications. This process is called benchmarking and is identical in theory, if not in specific approach, to the system testing performed by most computer magazines.

These magazines use benchmark testing to show the performance differences between one computer and another, providing additional information to help a prospective purchaser evaluate the attractiveness and appropriateness of a particular brand or model. We'll look at benchmarking from a slightly different perspective. If you are contemplating upgrading an existing PC with more memory, a faster hard disk, a CPU upgrade, a better video card, or even a new motherboard (all topics you may see in our Peak Computing column), you may want to quantify the difference in your system's performance before and after the upgrade. The same thing is true if you are replacing your PC. While you probably won't return an upgrade or new system because of a poor increase in a particular benchmark, it's always interesting to know as much about your system as you can. And, even if you aren't interested in benchmarking your PC right now, you'll have a better understanding of the computer reviews you read if you understand the testing process better.

Before we look at specific products, however, let's take a closer look at the benchmarking process. As with any measurement technique, you really have to understand what it is that you're trying to measure for the measurements that you achieve to make

The term benchmarking is far from new. It is believed by some that the



SANDRA, from SiSoft, is a complete (and free) system information utility. It also offers a useful set of benchmarks, such as CPU Benchmark shown here.

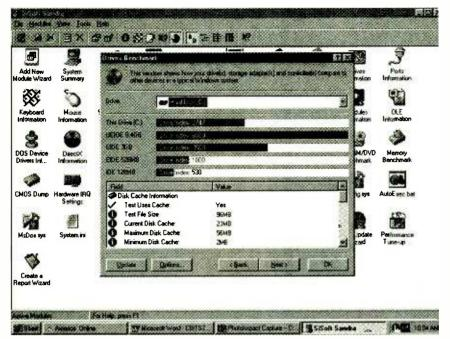
term first came into being during the Renaissance, or even earlier, when skilled craftsmen, seeking a way to make furniture parts to a higher tolerance, actually drew lines on their workbench. To make a leg for a chair, they would measure the board against one line. Table legs were measured against a different line. These benchmarks, then, became a standard of measurement.

While most of us these days don't mark up our workbenches, at least not deliberately, benchmarking is a common process, and not one limited to measuring computer performance. At its simplest, it means selecting an event, or level of performance on a task, as the baseline against which other similar tasks or events will be measured.

That implies a scale of some sort or

another. But it's important to realize that the system of measurement is entirely arbitrary, as long as you define the standard of measurement so that anyone else who needs to use the information can understand how you've derived it. If you're benchmarking the height of individuals, you can use inches, feet, or a stick you found in the backyard. The only true constraint of a benchmark scale is that it has to remain constant. Benchmarking peoples' height in terms of how tall your ten-year-old is won't really work well over the long run, as your ten-year-old will be a different height next year. So telling people you are 1.5 "Johnnies" tall is only valid for this particular moment, as a "Johnnie" will represent a different height at some point in the future.

So rule number one in benchmark-



Another benchmark offered in the SANDRA utility is a hard-disk performance test.

ing is to pick a standard of measurement that is both definable and remains constant over the long run.

YOU LOOK TALLER (WIDER?)

One problem I frequently have with computer benchmarks is that they aren't always relevant to what you want to know. Computer benchmarks break down into two broad categories: application benchmarks and synthetic benchmarks. Application benchmarks actually run one or more applications, such as word-processing or graphics programs, perform a set of specified tasks on predefined files, and measure the time it takes to complete these tasks.

If the suite of tasks is relevant to the type of tasks you also perform, then an application benchmark will tell you the real difference in performance between two systems, or the differential produced by an upgrade. There aren't a lot of application benchmarks available to the casual user. The most commonly used application suite is the SysMark benchmark, produced in several versions by the non-profit group Bapco. This is not a free or shareware benchmark, though the Windows 3.x version is available for a \$10 handling fee. The version for use on a Windows 95/98 or NT system costs a hundred bucks, and few can cost-justify the purchase of the SysMark benchmark suite. The company's Web site is still an interesting spot to visit.

It's not hard to create your own application benchmark suite. Just look at the applications you use most often. You can use a macro utility, such as the Windows Recorder included with Windows 3.x or a commercial version. such as CE Software's QuicKeys (you can download a 30-day trial copy at the Web site) to automate the keystrokes needed to run a typical application session. Time the process with a stopwatch (or better vet, by reading and printing the system clock as the first and last operations of the process). This will give you an application benchmark that can even be used on different PCs, just as long as you move all of the relevant files from system to system.

Synthetic benchmarks attempt to emulate an application benchmark by using a mix of instructions that mimic the applications' processes. The majority of benchmarks in use are synthetic, simply because they usually provide a more consistent result, and the benchmark vendor doesn't have to worry about licensing "real" applications to use. The problem with many synthetic benchmarks is that you really don't have a clue as to what they actually measure. For example, Symantec's popular Norton Utilities includes a System Information (SI) utility that's frequently used as a benchmark. But a single SI score, while convenient, doesn't tell you all that much. The same holds true for popular benchmarks of the past, such as Dhrystones or Whetstones. Both of these are processor performance benchmarks (Whetstones test floatingpoint performance), but by themselves, they give you only a limited basis of comparison.

So rule number two in benchmarking is to use benchmarks that measure the system attributes that you are interested in and to understand what the benchmarking process is telling you. After all, knowing someone's belt size isn't going to tell you if they will fit in a five-foot-long cot.

PUTTING IT TO THE TEST

Now that we've covered some background, let's take a look at some of the many benchmarks you can download for your own use. Not all of them may be germane to your needs or interests, but many of you will find them all useful.

If you don't download any other program, download SANDRA. Despite the funny name, which is an acronym (System ANalyzer, Diagnostic and Reporting Assistant), SANDRA is probably the most useful of the bunch. It's not primarily a benchmarking application, though it does contain benchmarks. Rather, SANDRA provides indepth information on the hardware and even operating system processes of your PC. You can find out at what speed the AGP port in your system is operating, check BIOS information, and even determine what type of RAM



chips are in each of the system's sockets. The Standard version of *SANDRA* is free for the downloading, as long as you don't make commercial use of it. The Professional version, which adds information about SCSI ports and devices, and network cards, costs a reasonable \$29.

Additionally, SANDRA contains a variety of benchmarks. The CPU benchmarks are simply calculations of Dhrystone and Whetstone capabilities, measurements originally developed for mainframe and minicomputers. But they are useful for comparing two systems with different CPUs, different processor speeds, or new CPU

Accredited B.S. Degree in Computers or Electronics

by studying at Home

Grantham College of Engineering offers 3 distance education programs:

- B.S.E.T. emphasis in Electronics
- B.S.E.T. emphasis in Computers
- B.S. in Computer Science

included in our B.S.E.T curriculums
-Approved by more than 200 Companies,
VA and Dantes, (tuition assistance avail.)

For your free catalog of our programs dial

1-800-955-2527

http://www.grantham.edu

GCE

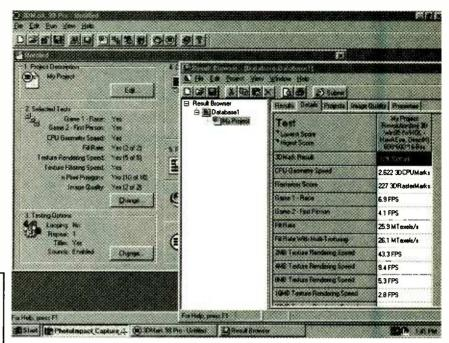
Your first step to help yourself better your future!



Grantham College of Engineering 34641 Grantham College Road Slidell, LA 70460-6815

So typicological services of the services of t

BUY BONDS



3Dmark99 is one of the most comprehensive video benchmarks available for testing 3D video-card performance.

upgrades. Also included are simple benchmarks for measuring the performance of hard drives, CD-ROMs, DVD-ROMs, and memory. Again, these are rather simple tests, and they yield a single number result.

A somewhat more detailed harddisk benchmark is available from Michael's Disk Benchmark, This application allows you to set the size of the test file to be written and the file type (all zeros, random data, or use a predefined test file), and it reports results both with the disk cached and noncached for sequential and random reads and writes. This isn't the ultimate in hard-disk performance testing, but it does provide a bit more basis for comparison than does SANDRA's harddisk benchmark. Between these two applications, you can get a good sense of how the components of the PCs under test are behaving.

There's one more program I recommend that you download for your test suite. This is a comprehensive test suite that measures 3D video system performance using the latest DirectX video drivers. Called 3Dmark99, the "Lite" version is a free download from FutureMark, its vendor. A Pro version, which adds several tests and lets you vary the number of times each component of the suite is run, is also available if you are seriously into benchmarking video cards.

3Dmark99 is a terrific example of what a benchmarking suite should be, with comprehensive tests that include rendering at different texture map sizes, frame rates calculated on two game demos, and even the automatic capturing of screen images generated by the demos, so that they can be compared with reference images supplied with the software. A new version of the suite, which should be available when this appears, will add support for the AMD K6-2 and K6-III's 3DNow! instructions as well as the Pentium III's Katmai instruction extensions. And, best of all, 3Dmark99 includes a terrific "Results Browser," which makes it easy to view the results of multiple test runs side by side. It is a very large program, and does take a long time to download, but it's definitely worth the effort.

I hope this column has gotten you interested in the benchmarking process. Performance metrics are a fascinating area, and while benchmark results often get bandied about, they're much more fun when you can actually perform them and use the information on your own. As always, please feel free to either e-mail me with your comments at tneedleman@aol.com, or send snail-mail to Computer Bits, Popular Electronics, 500 Bi-County Blvd., Farmingdale, NY 11735.

8

MULTIMEDIA WATER

A USB Modem, Travel Accessories, and Lots More


recently came across a wonderful little modem called the Leopard

Pocket USB from Shark Multimedia. This tiny little external modem takes advantage of Windows 98's support of the Universal Serial Bus, or USB. The Leopard really is small-it measures only 3.5 by 1.5 by .75 inch (HWD)-about the size of a candy bar-and it's molded in see-through teal-blue plastic. One of the best things about the Leopard is that it eliminates cables; well, one at least.

A typical external modem has one cable for power, one that connects to the phone line, and another that connects the modem to the serial port of a PC. The Leopard Pocket USB has just one cable for the phone line and a USB cable that provides power for the modem and a data path to and from

Like any USB peripheral, you can connect the Leopard Pocket USB modem into a USB port on a notebook or desktop computer while it is turned on, and plug and play takes it from there. If you've wanted to upgrade to a V.90 modem for your desktop computer, and still have a clunker of a PC card modem for your notebook computer, this is one way to upgrade for both. The catch is that both your desktop and notebook computers must have USB ports and Windows 98 or Windows 95 with added USB support. The Leopard draws less than 40 mA, so it's not a big drain on notebook computers.

The Leopard Pocket USB modem comes with software that turns your computer into a call center with password-protected voice-mail boxes with separate greetings. Of course, it supports faxes up to 14.4 Kbps as well. It costs \$79.95 and comes with a short



The Leopard Pocket USB modem is about the size of a candy bar, and offers V.90 connectivity in a see-through package.

USB cable. If you've been thinking about getting a new modem, and your PC supports USB, then consider Shark's tiny little Leopard.

CASE LOGIC ACCESSORIES

Back in January, I raved about a rugged notebook bag from Tenba. I liked the size and ruggedness of that bag, and also the Velcro straps that secure it to a luggage cart. When I travel on business trips I usually have more stuff to carry than will fit in a typical notebook bag, especially on the trip home. Perhaps somebody at Case Logic read my column and decided to make a bigger bag as well.

Case Logic makes some really nice notebook bags, but they're usually not big enough for me. The new Galileo NCL-60, Case Logic's top-of-the-line notebook bag, has a roomier computer compartment than most bags, measuring 15.5 by 11.5 by 3 inches, and it has useful, roomy compartments on both sides as well. Of course, it has

the usual inside eyeglass pockets, folder pockets, zippered pockets,

> Velcro pockets, penholders, key-chain clip, and more. The bag comes with a zippered organizer pouch that can be stuck with Velcro anywhere inside the bag and a set of Velcro cable ties.

The Galileo notebook bag has a padded leather-wrapped carry handle and comes with a detachable padded shoulder strap. This bag also has a strap sewn on one side that slides over the extendable handle on

most wheeled suitcases. I could not get the strap to fit over the handle on my luggage cart, which is admittedly much wider than the handles on my wheeled suitcases. The Galileo NCL-60 costs \$149.99.

Case Logic also makes smaller, lower priced bags for notebook computers, and specialized cases for handheld computers such as Palm Pilots, removable media drives such as Jaz and Zip, digital cameras, regular cameras, camcorders, and so on. I love Case Logic's CDX-72/36 audio CD/CD-ROM holder. This rugged nylon CD case comes in many wild colors. And not only does it hold up to 72 discs, it has card pockets and a zippered mesh pocket inside, and a zippered pocket outside. This will become my emergency software kit for the next Comdex show, where I'll also keep critical business cards, phone numbers, small tools, and other odds and ends. This handy case costs \$24.99. Smaller and larger ones are available.

I've been using one of Case Logic's gel-filled mouse pads for a few years now. It's basically a regular foam-rubber mouse pad with a gel-filled pad

that sticks to it with Velcro. The company also make a similar, longer pad to place in front of keyboards, but it's hard to keep it in place, especially with kids in the house-it makes a great squishy toy to swing around. But Case Logic came up with a new gel-filled

keyboard pad that has a rigid plastic base and grippy rubber feet, so it stays putand it sure is comfortable on the wrists.

Case Logic also designed a similar mouse pad with a gel-filled wrist rest and textured plastic playing field. This is great if you're tired of those curled fabric edges on regular mouse pads. The mouse

pad has a molded-in slot to press your mouse cable into so that the mouse doesn't wander away from you all the time. These gel-filled accessories cost less than \$20 each.

PARALLEL-PORT CD REWRITERS

I have two new CD-RW drives this month, both of which connect to the parallel port of a PC. The parallel port and the drivers for it have grown up over the years, and now throughput is up to the point where you can do stuff with them that would have been unthinkable years back. Though SCSI is always my first choice for CD-R and CD-RW, sometimes it's just not convenient to use SCSI. All systems have parallel ports, however.

The CRW-726 from EXP Memory Products can write to CD-R blanks and write and rewrite to CD-RW discs at 2X speed (300 KBps), and read all discs at 6X, all through the parallel port. The CRW-726 CD-RW drive comes with Adaptec's Easy CD Creator and DirectCD software, and it supports



The CRW-726 can write to CD-R and CD-RW discs at 2X and read discs at 6X, all through the 10 parallel port.

multisession and track-at-once recording. The drive measures 9.6 by 6.4 by 1.9 inches, and weighs 3 pounds 3 ounces. The drive works with Windows 95/98/NT. You need a Pentium 100 or faster with an EPP port. The CRW-726 costs \$349.



Case Logic's top-of-the-line Galileo NCL-60 notebook bag is roomier than most bags, with compartments on both sides of the computer compartment.

Micro Solutions makes some of the fastest parallel-port peripherals I've ever seen, and the new Backpack CD-Rewriter will write at up to 4X (600 KBps) through a parallel port. You can fill up a disc in about 20 minutes, and the drive reads at 6X speed. The Backpack CD-Rewriter works with desktop and notebook computers, as long as it's a Pentium class or better. Backpack is MPC-2 compliant when connected to an EPP port. This is an easy way to hook up a fast CD-RW drive, and drivers are included for Windows 95, 98, and NT 4.0. A passthrough port lets you print without disconnecting the Backpack. The Backpack CD-Rewriter measures 2.25 by 7 by 11.5 inches and weighs 4 pounds 2 ounces. The Backpack CD-Rewriter comes with Adaptec DirectCD and Easy CD Creator software and retails for \$399.

NEW HP PRINTER-SCANNERS

Hewlett-Packard is always updating its line of printers and scanners, and now you can get HP's well-known quality in a newly designed laser printer that can be purchased with the option of a built-in scanner. I'm talking about the HP LaserJet 1100 printer and LaserJet 1100A combination printer/scanner. Both produce high quality documents at 8 pages per minute with true laser-quality, 600-dpi resolution, and 2MB standard memory. Memory

can be upgraded up to 18MB. You can print on different types and sizes of paper and other media, including Letter, Legal, and A4 paper to transparencies, envelopes, labels, and more.

The HP LaserJet 1100A enhances the basic printer with copying and scanning capabilities. Optical scan resolution is 300 dpi, which is softwareenhanced to 600 dpi. You can make laser copies without the PC turned on, and enlargements, reductions, and multiple copies in conjunction with the PC. All the software you need to transform printed documents into editable text is included with

the 1100A. A parallel cable is also included. The LaserJet 1100A is 14.5 by 15.8 by 14.9 inches, and the 1100 is a bit smaller. The LaserJet 1100 costs \$399 and the LaserJet 1100A costs \$499.

I still use an HP LaserJet IIIP that I got in 1990, so I can attest to Hewlett-Packard reliability. I've never had any problems with my IIIP, though on the page-count meter my printer is still a baby-it has printed only 4000 pages. Hell, I haven't even replaced the original toner cartridge, though I do think its end is near.

Due to my job, I can use almost any printer I want, because new ones are always coming in for review. But I can't bring myself to retire the IIIP before it dies a natural death. I'll even buy a genuine HP toner cartridge for it when this one finally does quit. Even though a new HP cartridge probably costs more than the printer is worth now, I'll still give it a new one. I've had the IIIP for nearly a decade, so it's the least I can do.

GIGABYTE **GA-630 GRAPHICS** ACCELERATOR

If you're looking for a powerful 3D graphics card that's not too expensive. then consider Gigabyte's new GA-630. This graphics accelerator is based on the Voodoo Banshee accelerator chip, which is well-known for fast 3D action in the gaming industry. The card also does 2D acceleration, so you don't need to use it along with a 2D card like some 3D accelerators require. You can get a GA-630 with 16MB of mem-

Popular Electronics, July 1999

WHERE TO GET IT

Activision

3100 Ocean Park Boulevard Santa Monica, CA 90405 310-255-2000

www.activision.com

CIRCLE 60 ON FREE INFORMATION CARD

Case Logic, Inc.

6303 Dry Creek Parkway Longmont, CO 80503 800-925-8111 www.caselogic.com

CIRCLE 61 ON FREE INFORMATION CARD

Electronic Arts

209 Redwood Shores Parkway Redwood City, CA 94065 650-628-1500 www.ea.com

CIRCLE 62 ON FREE INFORMATION CARD

EXP Computer, Inc.

12-C Mauchly Irvine, CA 92618 800-EXP-6922 www.expnet.com

CIRCLE 63 ON FREE INFORMATION CARD

Gigabyte Technology, Inc.

17088 Green Drive City of Industry, CA 91745 www.giga-byte.com

CIRCLE 64 ON FREE INFORMATION CARD

Hasbro Interactive

50 Dunham Road Beverly, MA 01915 978-921-3700 www.hasbro.com

CIRCLE 65 ON FREE INFORMATION CARD

Hewlett Packard Company

3000 Hanover Street Palo Alto, CA 94304 800-752-0900 www.hp.com

CIRCLE 66 ON FREE INFORMATION CARD

Humongous Entertainment

13110 NE 177th Place Suite B101 Woodinville, WA 98072 800-499-8386 www.humongous.com

CIRCLE 67 ON FREE INFORMATION CARD

MicroSolutions

132 W. Lincoln Highway DeKalb, IL 60115 800-890-7227

www.micro-solutions.com

CIRCLE 68 ON FREE INFORMATION CARD

Shark Multimedia

3040 Oakmead Village Drive Santa Clara, CA 95051 800-800-3321 www.sharkmm.com

CIRCLE 69 ON FREE INFORMATION CARD

ory for little more than \$100. It really is a terrific bargain. You'll find Gigabyte's Voodoo Banshee based accelerator card in most major computer outlets.

NEW SOFTWARE

Fans of the old Atari game, Centipede, will be pleased to learn that Hasbro Interactive has newly released it for the PC, now with two modes of play. The arcade mode is what fans will remember, where you zap the bugs before they get to the bottom of the screen. Of course it has been enhanced with 3D graphics. In the new adventure mode, you fight the bugs face to face in 3D worlds generated onscreen. Centipede has a suggested retail price of \$39.95.

Also from Hasbro Interactive comes *Glover*, a glove-shaped hero that saves the day in this game. Seven magic crystals have transformed

themselves into rubber balls and Glover must find them. Balls are used to help solve puzzles and advance through 30 levels. Balls have to be thrown to hit switches and dribbled up stairs in this game filled with action and mystery. Another Hasbro title is Top Gun: Hornet's Nest. You're Maverick, the Navy's top gun, piloting an F/A-18 taking on enemies at full afterburner. Intense 3D flying through 30 missions in 3 theaters provides endless hours of air-combat. Easy-touse controls, weapons, and radar add to the realism. These games cost \$39.95 each.

The HeadGames Extreme Series from Activision brings you one of the most realistic tennis simulators you'll find anywhere, *Extreme Tennis*. This game features tennis playing in the US, England, Australia, or France, with 16 star players from around the world.

There are five match options, and four court surfaces: hardcourt, grass, clay, and synthetic. The graphics make the game, and there's even a virtual pro shop you can visit. *Extreme Tennis* costs \$24.95.

More sports simulation comes from Electronic Arts, in the form of X Games Pro Boarder, a snowboarding festival for the PC. Snowboard enthusiasts don't have to leave the comfort of their home to experience the action and the flavor of snowboarding. It costs \$44.95, which is less than a lot of lift tickets. Electronic Arts' Future Cop: L.A.P.D. is loaded with shoot-em-up action with futuristic weapons and settings. You must help rid the city of the criminal gangs that have taken over the place. Future Cop costs \$19.95. Moto Racer 2 is a new offering where you can race street or dirt bikes in various settings. You can even set up your own custom track. Moto Racer 2 costs \$49.95.

My son loves a new game from Humongous Entertainment that features a familiar character: Putt-Putt. In Putt-Putt Enters the Race, kids go back to Cartown to enter the Cartown 500 Auto Race. Kids help Putt-Putt find stuff that will turn him into a racing car. I can tell when a game is entertaining and easy to play, because my four-year-old son can run the easyto-play ones all by himself, and he's busy for hours if it's entertaining. Sometimes he plays Putt Putt for hours on end. Putt-Putt Enters the Race is \$29.99 well-spent on any child.

An Introduction to Light in Electronics

An introduction to Light in Electronics

FA WESTE



Taken for granted by us all perhaps, yet this book could not be read without it, light plays such an impressive role in daily life that we may be tempted to consider just how much we understand it. This book makes a good start into this fascinating and enlightening subject. It has been written with the general electronics enthusiast in mind.

To order Book #BP359 send \$6.99 plus \$3.00 for shipping in the U.S. and Canada only to Electronics Technology Today Inc., P.O. Box 240, Massapequa Park, NY 11762-0240. Payment in U.S. funds by U.S. bank check or International Money Order. Please allow 6-8 weeks for delivery.

ET08

PEAK GOMPUTING

GETTING THE MOST FROM Analog Modems

he Internet is growing up. Web pages are getting more complex and larger multimedia streams are flooding cyberspace. People with standard modem connections are beginning to feel as though they are sucking data through a clogged straw-their 56-Kbps connections simply feel more sluggish than they should.

Under ideal circumstances, 56 Kbps ought to be just enough bandwidth (though, I am aware you can never have enough) for Web surfing. A simple calculation leads us to believe that 56,000 bits of data per second translates into a download rate of 6222 bytes (6.07K) of real data per second (9 bits per byte in this case: 8 bits of data and one stop bit). Not bad, right?

WHY THE WAIT?

Well, then....

Speed is affected by almost everything, including the weather. Snow, cold, and rain keep people indoors, which means more people are online, which means that many more people dial into your ISP's telephone line and use its bandwidth and computer time just when you wanted to use it.

When a computer makes a connection with a Web site the data transmitted between the two actually makes several detours, or hops, along the way. Data can be a mouse click, a keystroke, or a large file. It's passed from one computer to the next, then retransmitted to another, and so on, until it reaches its target, for example, a Web page. The response (a new Web page or file download) takes an equally convoluted route back to your PC. While seemingly silly, this Dynamic Routing is what makes the Internet so special (think of the

appearance of a spider web when thinking of the Web's dynamics). If part of the system goes down, data simply takes another route there.

Also, data bottlenecks can occur at each of these detours when demand strains processing time and bandwidth to their limits. Perhaps a hot new download at the site you are visiting, the weather, or something unexpected in between is to blame.

With all these possible Net slowdowns, the last thing anyone should have to worry about is something as local as their PC.

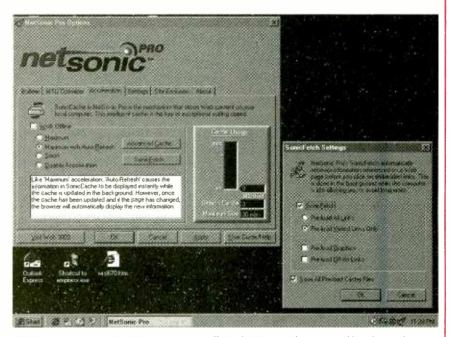
MOVING THE DATA

Data throughput is often compared to a volume of liquid through a pipe, but data doesn't actually travel through

the Internet like water through a garden hose. Data is actually broken up into pieces for transmission, and not always sent so continuously as to emulate fluid.

Each piece of data is put in a virtual envelope called the MTU, or Maximum Transmission Unit. In addition to the data, the MTU also contains addressee and addresser information. Like envelopes, MTUs come in sizes. The "paper" or data inside is called the MSS, or Maximum Segment Size. It has to be smaller than the MTU to be carried by it.

The life expectancy of the message is referred to as TTL, or Time To Live. Each hop, each redirection of your data, is a tick mark against its existence. This way, hopelessly



NetSonic Pro caches visited Web pages more efficiently than your browser, making sites spring onto your screen. You can even set it to store pages for offline viewing.

Then there's the mailbox, the RWIN or Receive Window. If it is too small, transmission rates drop. The mailbox must be "emptied" before more is delivered. Error correction is responsible for asking for missing or damaged mail.

A typical MTU setting is usually 1500, which is great for high-speed connections, like an office LAN or ISDN line. However, it's a lousy setting for regular modems, analogous to mailing a dollar in dimes in ten shoeboxes. Sticking to this analogy, still more trouble arises with analog connections.

Consider the RWIN—typically it has space for fewer "shoeboxes" than "envelopes" and must be emptied more frequently. And then, there is the added difficulty that the Internet likes smaller packages, like an MTU of 576, and busts up our ten shoeboxes into 20 or so smaller packages that have to be put back together in just the right way to get you your dollar. If a couple of packages get lost along the way, you have to wait even longer for vour dollar. If the dimes had been mailed in the right-sized envelopes to begin with, and to the right sized mailbox, only ten packages would need to be put back together.


A large part of your PC's transmission and receive efficiency depends on these aforementioned settings in Windows 95 and 98. The problem with Win95 is that some of the settings are nearly impossible to find and require very detailed knowledge to change. For example, the MTU setting is buried in the Windows 95 Registry. One misstep here and you may end up having to reinstall Windows. In Windows 98, the settings can be accessed through the Control Panel in the Network applet. It's hidden in the advanced section of your Dial-Up Adapter properties. Control is limited to four MTU options: Automatic (Windows' best guess), Large (1500), Medium (1000), and Small (576). RWIN settings are automated. The only way, it seems, to deal easily with Windows' settings involves third-party software. We looked at a couple of programs that handle them, as well as products that boost speed in other ways (more on these in a moment).

POWER TO THE PEOPLE

Before we get to products that tweak transmissions, make sure your modem's as good as it can be. If you have anything less than a 56-Kbps modem or connection, by all means upgrade. You'll love yourself for it. There were some compatibility issues when there were two competing 56K standards (K56Flex vs. x2), but the emergence of the V.90 standard has pretty much put this argument to rest.

Even after you get a 56-Kbps modem (or if you already have one), a lot of usable bandwidth is being wasted. To help take care of that, we looked at four different products that claimed to improve efficiency with Windows 95/98. They were all easy to install and operated using surprisingly simple and clever technologies. How well they work with your system depends on your setup and surfing style.

The cost of these helpers ranges from free to \$49.95. It is almost impossible to gauge improvement concrete-



July 1999, Popular Electronics



MidPoint Teamer, shown here aiding a download, automatically adjusts your Windows MTU/MSS/RWIN settings and lets you use two modems in one PC, providing faster Net connections. With one modem, the connection shown here reached 5.9K/sec, where 3.5K/sec used to be the norm.

ly, since conditions vary on the Net, but we noticed significant improvement with all.

MODEM SHARK

Very neat and very sweet. This little gadget from CyberBay Digital looks like a telephone wall jack with a short tail. The gadget requires no software—it plugs right into your modem and your phone line goes into

It.

Modem Shark filters your phone line from RF frequencies and AC hum. After all, phone companies guarantee only voice-quality lines, not data. The more line noise, the more error-correcting, and the more dropped connections (my personal greatest time waster).

To test the Shark, I connected it to a system that violates every sugges-

iSpeed for Windows [Freeware] Settings | Testing | History | Analysis TCP/IP Profiles Detaults Choose from these DUN TCP/IP profiles that were found in your registry. The MTU value here will DNLY affects the displayed profile. All other settings affect all TCP/IP network connections. See the help file for more details. Calculate ▼ IP Address: 0.0.00 Profile: ...\NetTrans\0001 ES Optimal Max Transmission Unit [MTU/IPMTU] Receive Window (RWIN) 1 C Unset (use Windows default setting) RWIN Multiplier: 552 (lowest normally needed) Calculated RWIN Value: 0 576 (Optimal setting) Save C 1002 (Good with Terminal Servers) Time To Live (TTL)-8 1500 (Win95 default value) TTL Value: 0 C Custom (CAREFUL!) 110 Maximum Segment Size (MSS) MTU Auto Discover Heip MTU Black Hole Detection TCF MSS Value 0 9 NDI CacheSize. 0 Exit

With iSpeed, a freeware program, you can take total control of your computer's MTU/MSS/TTL/RWIN settings. With a little tweaking you should be able to get more optimized Net access.

tion for a clean phone line (part of the reason for all the dropped connections I just mentioned). The system's connected with an overly long (100-foot) extension to a wall jack with a splitter to accommodate PC, fax, and answering machine. While I didn't really notice an increase in throughput, the prematurely dropped connections virtually disappeared.

The Modern Shark's price of \$24.95 includes postage.

NETSONIC PRO

This great Web3000, Inc. program is part Web accelerator and part Windows system tinkerer. If you are a heavy Web-page surfer, you'll love NetSonic Pro. Like other Web accelerators, it caches visited Web pages more efficiently than your browser and, in fact, replaces its cache. The more you browse, and the more often you return to the same pages, the better off you are. They get painted across your screen so quickly you're actually aware the pages couldn't possibly be coming through your modem.

This one also "fetches." In other words, when you visit a page it can be set to start downloading the data from the links (text, graphics, or both) found on that page. You can also limit it to local links or expand the fetch to include all off-site links. When you finally click over to a link, most of the data may already be there. NetSonic Pro conveniently supports offline viewing of visited pages, including an option to save unviewed, but already fetched, pages for offline use.

NetSonic Pro is great for people who primarily surf. While the full version is \$39.95, you can first try out a free, toned-down version available from Web3000's Web site.

MIDPOINT TEAMER

Without a doubt, MidPoint Teamer is a Cadillac. This MidCore Software program is best used by fast surfers, those who click links before a page is done or heavy down/uploaders. It automatically adjusts your Windows MTU/MSS/RWIN settings (without any real control on the part of the user), but offers a host of other technologies, including the option to use two modems in one PC (depending on your provider, you might need two accounts) for home or LAN use.

888-647-0031 www.cyberbay.com

High Mountain Software P.O. Box 591 Pine, CO 80470-0591 www.hms.com

MidCore Software, Inc.

900 Straits Turnpike Middlebury, CT 06762 800-673-6274 www.midcore.com

Web3000, Inc. 7525 166th Avenue NE Suite D-230 Redmond, WA 98052 415-836-3000 www.web3000.com

Another really neat feature is its FailSafe Downloads. If the server you are downloading from supports the Transfer Restart protocol, lost connections are nothing to sweat. Teamer stores the part of the file it has already downloaded, restores the connection, and picks up from where it left off. It works with call waiting, too. Fantastic for the individual or small office and worth the \$49.95 cost.

ISPEED

This little freeware application from High Mountain Software paradoxically does the most and the least while cost-No bells nothing at all. or whistles with iSpeed, but it does offer the most control of MTU/MSS/TTL/RWIN settings, allowing individual tweaking of each. There are optimization guidelines in the help file and an auto-configure option, but it is left to users to investigate their connections and determine which settings best work with their machines. To help ease this task, you can save different configurations and use a chart to compare their performance. Advanced users will love the control it gives them. Novice users can get their feet wet and still feel confident that they can undo mistakes and improve performance.

And hey, iSpeed is a free download. You've got nothing to lose by giving it a try.

Electronics CD ROMs

Want to improve your design skills?

Then you should consider our range of CD ROMs by best-selling author Mike Tooley.

Electronic Circuits and Components provides a sound introduction to the principles and applications of the most common types of electronic components and how they are used to form complete circuits. Sections on the disc include: fundamental electronic theory, active components, passive components, analog circuits and digital circuits. Includes circuits and ossignments for Electronics Workbench.

The Parts Gallery has been designed to overcome the problem of component and symbol recognition. The CO ROM will help students recognize common electronic components and their corresponding symbols in circuit diagrams. Quizzes are included. The Parts Gallery is free with Electronic Circuits and Components.

Digital Electronics details the principles and practice of digital electronics, including logic gates, combinational and sequential logic circuits, docks, counters, shift registers, and displays. The CD ROM also provides an introduction to microprocessor-based systems. Includes circuits and assignments for Electronics Workbench.

Analog Electronics is a complete learning resource for this most difficult subject. The CD ROM includes the usual wealth of virtual loboratories as well as an electronic circuit simulator with over 50 pre-designed analog circuits, which gives you the ultimate learning tool. The CD ROM provides comprehensive coverage of analog fundamentals, transistor circuit design, op-amps, filters, ascillators, and other analog systems.

"...hammers home the concepts in a way that no textbook ever could."

Electronics Australia



mim





Interested in programming PIC micros?

We have the perfect solution:

Our PICtutor CD ROM can teach you how to write assembly language programs for the PIC series of microcontrollers. The CD ROM's 39 tutorial sections will guide you from basic PIC architecture, commands, and programming techniques up to advanced concepts such as watchdag timers, interrupts, sleep modes, and EEPROM data memory use. Over 80 exercises and challenges are provided to test your understanding, and the unique Virtual PIC allows you to write and test programs on screen.

The complementary development kit includes a reprogrammable PIC16C84, which you can program via your printer port. The institution version (designed for use in schools, colleges and industry) includes a quad 7-segment LED display and alphanumeric LCD display. The development kit provides an excellent platform for both learning PIC programming and for further project/development work. Assembler and send (vio printer port) software is included on the CD ROM.



per and send (vio

Institution versions are suitable for use in schools, colleges and industry. Student versions are for student/home use.

out to hous are to housing assis use.	student version	institution version
Electronic Circuits & Components	\$56	\$159
Digital Electronics	\$75	\$189
Analog Electronics	\$75	\$189
PICtutor (CD and development boat Shipping costs to Canada an additional \$5.		\$350
CLAGGK Inc. for shipping costs.	Jverseas oraei	rs piease coniac



development board (institution version)

see http://www.MatrixMultimedia.co.uk for full specs and demos

elow and send it to us. Please allow 4 - 6 weeks for delivery.		Ille
Name:		WIII M
Address:		
Zip: Telepho	one:	INC
I have enclosed my check for \$:		
Please charge my credit card for \$:	Signature:	
Note that the delivery address and the address at which the card is registered must be the same.		
Card type:	Expire date:	
Mastercard, Visa, or Discover only	ZAPITO GALO.	CL02

Claggk Inc., PO Box 4099, Farmingdale, NY 11735-0792 Tel: 516-293-3751 email claggk@poptronix.com July 1999, Popular Electronics

-Editor

ELECTROLYTIC METER CORRECTIONS

There is an error in the schematic in my article: "Electrolytic Meter" (Popular Electronics, May 1999). The wire attached between R16 and R17 should be connected to the base of Q10 (PN2907) instead of the emitter of Q10. Resistors R16 and R17 form a voltage divider between +5V and ground, giving +4.5V to the base of Q10. This voltage is used by Q10 to clamp the output on the emitter to +5.5V.

On page 43, paragraph 3, the text states that R11 is a 10k potentiometer; it is actually 20k. It is correct in the Parts List. Also, I listed R1 incorrectly in the Parts List as 1/4 watt; R1 should be 1/2 watt.

Eugene W. Vahle, Jr. Quincy, IL

SEMICONDUCTOR **TESTER UPDATES**

I noticed that a few errors crept into my article: "Semiconductor Tester" (Popular Electronics, May 1999). In Fig. 1, the resistors are missing from current-range switch S7. The value for R39 is incorrect in Fig. 2; it should be 4.99K, not 41.99K. On page 33, paragraph 4, diode D18 should actually read D17.

Table 1 has the step polarity for the JFETs reversed. N-channel requires polarity and P-channel requires + polarity. Lastly, in the Parts List, the value for R39 should be 4990 ohms. not 4199 ohms (to match the correction I just made to Fig. 2).

Your staff did an excellent job with all the complicated artwork. I'm amazed how small they can make the schematics and still have them come 16 out legible.

Charles Hansen Tinton Falls, NJ

HAVES & NEEDS

I'm in need of a high-voltage multiplier block for an HP Model 1706A oscilloscope and a schematic for a Ramsey Model 2200 oscilloscope.

Thanks for your help. Stan Bogovich c/o Audio Video Kina 820 N. Beach St. Davtona Beach, FL 32114

I am looking for a low-cost circuit that would be able to step up 12 volts

KEEP IN TOUCH

We appreciate letters from our readers. Comments, suggestions, questions, bouquets, or brickbats ... we want to hear from you and find out what you like and what you dislike. If there are projects you want to see or articles you want to submitwe want to hear from you. And now there are more ways than ever to contact us at Popular Electronics.

You can write via snail mail to:

Letters **Popular Electronics** 500 Bi-County Blvd. Farmingdale, NY 11735

Please note the above address is the snail-mail way to get the quickest response. Some readers send letters to our subscription address, and although the mail is forwarded to our editorial offices, it does increase the time it takes to answer or publish your letters.

Send e-mail to:

peeditor@gernsback.com

Of course e-mail is fast.

Check the end of your favorite columns, too. Many of them list individual e-mail addresses for their respective authors.

And don't forget to visit our Web site: www.gernsback.com

DC to 120 volts AC 60 Hz at about 10-15 amps.

I have a friend who is in the battery business, and we have many used 12volt sealed lead-acid batteries that we would like to use as a 120-volt AC source during power outages. The amperage draw on the batteries is no problem for us.

Also could anyone figure out how many amps (from the batteries) I would need to run 10 amps (AC) for two hours?

Please send me any designs or tips. Thanks for your help. Josh Sponenbera 3553 First Street Bloomsbura. PA 17815-3303 e-mail: dolphin@sunlink.net

I have been a reader of Popular Electronics since its beginning, and I congratulate you for a great and helpful magazine.

I am in need of plans to adapt a single-trace Heathkit scope for use in displaying the firing patterns of 4-, 6-, and 8-cylinder auto ignitions. I know this has to be some type of inductive pickup, but I am not certain how to go about constructing one.

Any help would be greatly appreciated.

Marcel E. Faust 2731 E. 35th Street Terrace Kansas City, MO 64128

Help! I desperately need a schematic, assembly manual, or even model number, for the Allied Radio (of Chicago) "Knight-Kit" 20-watt, "hifidelity," "ultra-linear" amplifier sold in their catalog, circa 1957-60, or a copy of the catalog in which it was featured. I would even happily pay for a copy of the page in that catalog that shows that amplifier.

Is there a source for the "Knight-Kit" literature or for the Allied Radio cata-

Thanks for any help. F. Nelson Farnslev 7320 W. Cinnabar Peoria, AZ 85345


Electronics, July 1999

Electronics Library

AVR RISC MICROCONTROLLER **HANDBOOK**

by Dr. Claus Kuhnel

This comprehensive guide to designing with Atmel's new controller family, which offers high speed and low power consumption at a low cost, is the only book currently available on the subject. It is a practical handbook for advanced hobbyists or design professionals.



The text is divided into three sections: hardware covers all internal peripherals, software covers programming and the instruction set, and tools explains using Atmel's Assembler and Simulator (available on the Web) as well as IAR's C compiler.


AVR RISC Microcontroller Handbook costs \$34.95 and is published by Newnes, Butterworth Heinemann, 225 Wildwood Avenue, Woburn, MA 01801; Tel. 781-904-2500 or 800-366-2665; Fax: 800-446-6250 or 781-904-2620: Web: www.bh.com/newnes.

> **CIRCLE 90 ON FREE INFORMATION CARD**

SILICON SKY: HOW ONE **SMALL START-UP WENT OVER** THE TOP TO BEAT THE BIG **BOYS INTO SATELLITE HEAVEN**

by Gary Dorsey

For more than a decade, some of the world's most powerful defense compa-



nies have raced to launch the first lowearth-orbit commercial satellites. The prize? An explosive global market for personal communications worth billions of dollars.

This is the story of David Thompson, who started out with a crazy idea: to build his own rockets, satellites, and a multi-million-dollar corporation. It reads like a fast-paced novel, but it's a true story that traces the advent not just of a single company but an emerging technological industry.

Silicon Sky costs \$26 and is published by Perseus Books, 1 Jacob Way, Reading, MA 01867; Tel. 781-944-3700: Fax: 781-944-8243.

> **CIRCLE 91 ON FREE INFORMATION CARD**

FIBER OPTICS AND THE **TELECOMMUNICATIONS EXPLOSION**

by Norma Thorsen

In this book, fiber optics is explained in language that everyone can understand. Readers learn how fiber optics works and how fiber networks are constructed. The author also discusses how fiber technology and the


Books Now To order books in this magazine or,

any book in print. Please call anytime day or night: (800) BOOKS-NOW (266-5766) or (801) 261-1187 ask for ext. 1456 or visit on the web at http://www.BooksNow.com/popularelectronics.htm.

Free catalogs are not available.

Telecommunications Act of 1996 changed the telecommunications industry.

In addition, the book examines all the applications that fiber makes pos-



sible—including video-on-demand, telemedicine, videoconferencing, telecommuting, remote education, CAD/CAM, robotic surgery, home security, "smart houses," multiplayer games, virtual reality, and more.

Fiber Optics and the Telecommunications Explosion costs \$49.99 and is published by Prentice-Hall, One Lake Street, Upper Saddle River, NJ 07458; Tel. 800-811-0912; Web: www.phptr.com.

> **CIRCLE 92 ON FREE INFORMATION CARD**

BEYOND VAN ECK TEMPEST

by John J. Williams

The author describes in detail how to eavesdrop on computer and TV CRT video signals using an ordinary TV and a specially designed sync circuit, with ranges up to 1 km. Among the topics covered are electromagnetic interference, video-signal components, receivers, and Van Eck displays.

Beyond Van Eck Tempest costs published and is Consumertronics, P.O. Box 23097. Albuquerque, NM 87192; Tel. 505-237-2073; Fax: 505-292-4078; Web: www.tsc-global.com.

CIRCLE 93 ON FREE INFORMATION CARD

(Continued on page 78) 17

Internet Screen Phone

InfoGear Technology's iPhone (\$299) is an integrated telephone and Internet-access device. In addition to the standard phone handset, keypad, and speakerphone, it features a touch-screen interface, a pull-out keyboard, and built-in software that allows you to send and receive e-mail, find information on the Internet, and conduct e-commerce transactions.

The Version 1.3 software upgrade, now available free to all registered iPhone users, offers expanded e-mail support for four users or accounts, enlarged font size for easier reading, and "persistent cookies" for faster customized interaction with personalized Web sites.

(Cookies are the technical mechanisms that enable a server to "remember" a user

and his preferences.)
Having a
persistent (i.e.,
permanent)
cookie means that
when you log into a frequently visited site,

quently visited site, such as Amazon.com, the iPhone browser will remember your information and password, so that you won't have to re-enter it.

"Smart" Digital Camera

The Olympus *D-340R* is a pointand-shoot digital camera with an 18 entry-level price of \$499 but with features and picture quality for which you'd expect to pay more. The camera has a maximum resolu-

tion of 1280 × 960 and offers an uncompressed TIFF recording mode for maximumquality images. It also offers an all-glass lens system and a 1.3megapixel CCD, a burst mode of 10 shots

in ½-second intervals for sequence shooting, a four-mode intelligent flash system, and 2X digital telephoto mode. Video output allows images to be viewed on a standard TV set or transferred to videotape. The camera comes with a video cable and a serial cable for connection to a Mac or PC.

The filmless camera stores photos on SmartMedia cards, and stored images can be directly transferred

to a PC or Mac using an optional "FlashPath" floppy-disk adapter. SmartMedia cards are available in 2, 4, 8, and 16MB versions. Storage capacity ranges from nine shots with 1280 × 960 resolution on a 2MB card (or one uncompressed TIFF image) to 240 images with 640 × 480 resolution on a 16MB

Mobile "Home" Theater

You've already got your home rigged up with a state-of-the-art

home theater—now, what about your car? One of the fastest growing categories of automotive options is mobile theater, represented here by the Audiovox *Prestige PAV-1* (\$1100). The double-DIN head

unit includes an AM/FM radio with full-logic cassette player, CD-changer controller, and a five-inch color

for video viewing. The PAV -1 features a motorized tilt front panel, and comes with a credit-card style remote control.

Two A/V line inputs and one output are provided. The car stereo outputs 25 watts each into 4 channels and offers electronic bass, treble, volume, balance, and fader controls.

Family Communicator

How can you keep in touch with family members at Disney World when your wife takes the little ones to "It's a Small World" and you bring the older kids down the Matterhorn slide? When you split up at the mall and everyone's heading to a favorite shop, food court, or arcade? When you're taking a bike trip and not everyone pedals at the same speed?

The Family Radio Service (FRS) offers a simple, inexpensive way to communicate with each other via two-way radios. FRS radios operate at an ultra-high FM frequency and require no tests or licenses. The first FRS units to carry the GE brand are the bright-blue model GE 3-5873 and the light orange model GE 3-5877 (\$69.99 each) from Thomson Consumer Electronics. The small, colorful two-way radios, which operate on three AA batteries, provide clear



reception for up to two miles. They have 14-channel electronic tuning and feature a two-way page function that can be set to communicate with other GE radios or with competing brands of FRS.

Flat TV

Samsung adding Pure Flat Progressive Scan sets to its Tantus line of high-end televisions. Shown here is the 27-inch TSJ2799 (\$1699), said to deliver 900 lines of resolution without the distortion of a standard CRT set. The Pure Flat TV features a pro-

gressive-scan system that doubles the scanning lines to produce a picture with impressive depth, vivid colors, and no flicker. A PC VGA input is included, allowing the set to be used

as a computer display as well as a video monitor

The Pure Flat set boasts "Dynamic Multiple Focus," which focuses the image evenly from corner to corner, and not just in the center of

the screen. Two-tuner picture-inpicture allows you to watch two broadcast shows simultaneously. A built-in four-speaker sound system with 12.5 watts of audio output per channel and Polby Surround Pro Logic rounds out the home-theater system with high-quality sound.

Monitor Magnifier

What can you do to combat the eyestrain associated with long hours spent in front of a computer? Bausch & Lomb's PC Magni-Viewer (\$295) is one solution. The device magnifies onscreen information 175%, offers multiple adjustments for customized viewing, and allows PC users to position themselves in an ergonomicorrect cally posture.

The magnification system features a 19.5 X 15-inch rotating base that sits under any 13-, 15-, or 17-inch monitor; an adjustable swivelarm that extends over the top of the monitor; and an adjustable 6×8 inch acrylic opti-

cal lens. The image viewed through the device looks as if it is 30 to 60 inches away from the user (depending on placement). That reduces the need for near focusing, which is harder on the eyes than repetitive focusing from farther away.

Besides easing eyestrain, the Magni-Viewer allows writers to fit more words on a page, lay-

> out artists to view full pages and still read the text, finance professionals to add more columns and rows to a spread-sheet, and engineers to elarge schematics or block diagrams.



Serving Up A Big Dish-Full

Are you one of those people who-on principle or for lack of local service—never went the cable-TV route? Did you install, way back when, one of those great big satellite dishes that used to provide virtually unlimited free programming, unparalleled picture quality, and the thrill of hunting down those entertaining wild feeds?

It was great while it lasted, wasn't

Then came scrambling and sub-

scription services, and you could no longer laugh quite so loudly at your friends who were paying for cable. Next came digital satellite television, and you began to wonder just who had the best deal in town, as

> your favorite C-band channels began switching to digital transmissions, and those small dish- es began cropping up all over town.

Well, perhaps you can get the last laugh after all.

General Instrument's 4DTV digital satellite receiver (\$1200) brings your full-size, C-/Ku-band dish into the

It allows big-dish owners to watch four different types of satellite signals: "in-the-clear" analog signals (the free stuff), VideoCipher-encoded analog subscription channels (with an add-on VideoCipher descrambler), free digital channels, and encrypted subscription digital broadcasts.

With 4DTV, it's almost like the good ol' days, just more expensive. You won't get HBO or MSG for free but neither do cable or DIRECTV subscribers. 4DTV allows you much more flexibility in program purchases than either cable or small-dish satellite providers. You're not obligated to accept a bundle of stations if you want to receive a premium movie or sports channel; you can order just what you want a la carte—and you can shop around for the best price. So, although your initial cash outlay is large (the 4DTV receiver's street price is about \$900), you get more for your programming money.

And you'll still be able to get those wild feeds—even more of them than before, in fact. Your friends with small dishes never get to eavesdrop on sportscasters' conversations during commercial breaks, or watch The X Files, commercial free, on Sunday morning (14 hours before its network air time). You get the same first- 19

generation studio-quality analog and digital signals that professional broadcasters receive.

Programming might not be unlimited, but it sure seemed that way to us. We couldn't count the number of channels we received during the review period (when GI activated virtually all channels for us), but we estimate it to be well over 500 video channels and more than 150 stereo audio channels (though not all were available 24 hours a day). Even after

all the subscription channels had been deactivated, there was still plenty to watch—the beauty of big-dish satellite TV.

house.

The sheer quantity of available programming demands a comprehensive onscreen guide, and 4DTV supplies one that is also easy to use. The interactive program guide contains information about a week's worth of programming. Updated data is downloaded each night, while the 4DTV's power is turned off.

You can scroll through the entire guide, calling up information about any program that interests you. Of course, you won't have much time left for actually watching anything if you try to tackle the entire guide. Instead, you can customize the guide by creating favorite-channel lists. You can also opt to see listings by category, such as movies, sports, music, news, education, pay-per-view, etc. You can press a button to display the program title, rating, satellite and channel name and number, start and finish time, and current time. A Mini-Guide appears as a small box, allowing you to watch a show while you access program information.

One of the problems that's long plagued satellite viewers is that providers often move programs to different satellites or transponders. You'll go to tune in a favorite show at its usual place and time, and it's simply disappeared. 4DTV solves that problem by automatically tracking your favorite programs to their new locations.

4DTV offers several other conve-

nience features, including parental control with password protection, instant pay-per-view by ordering movies at the touch of a button, and program timers that you can set to automatically tune to a certain channel at any time. The included remote control can be programmed to operate your TV and VCR as well as the satellite receiver. The remote uses both infrared and UHF technologies, allowing it to operate the 4DTV receiver from anywhere in the

The satellite receiver is equipped with highspeed data ports for inter-

facing it to a computer or peripheral device. A high-speed "multimedia access port" is capable, theoretically, of outputting high-definition television information when available. Unfortunately—particularly with the vast number of digitally transmitted movies and digital music channels available—no digital audio output is provided on the 4DTV receiver. Dolby Digital audio-encoded material can be played as stereo or decoded by a Dolby Pro Logic processor for four-channel surround sound.

4DTV is a couch potato's dream come true. There is simply so much to watch that you can spend your entire life (or at least whole weekends) glued to the tube, just flipping through channels and from satellite to satellite. And having someone else keep track of satellite and channel changes is much easier than doing it yourself.

If you're the type of person who loves "video DXing" you'll be in heaven, even though the 4DTV takes a little too long to hook onto channels and its reception characteristics—such as audio and video bandwidth—can't be manipulated as much as we'd like. Nevertheless, we had plenty of fun tracking down news feeds, including some great footage from Mardi Gras. And you can't really claim to be Monica-ed out until you've watched the countless news feeds we have!

For those family members who prefer to watch particular shows at specific times, we'd recommend setting up Favorite Channels on the programming guide. That will let them easily access the programs they want to see, without subjecting them to the wild feeds and weird shows that make big-dish satellite TV so appealing to true believers.

4DTV is a one-of-a-kind product that provides the best of both worlds—subscription and stuff—in digital and analog transmissions. It puts your big satellite dish way ahead of the mini-dish pack, and provides you the best picture quality and program choices available today and into the future. But if you're not bitten by the video bug, and you just want a system that will let your kid watch Nickelodeon and you watch CNN, then you might as well stick with cable or get a little dish-you just don't appreciate the finer points of TV!

A/V: Here, There, And Everywhere

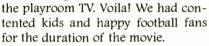
There we were, two hours into our annual Super Bowl party. As usual, we'd set a projector and 10-foot screen up in our living room (which is much too small for such equipment unless it's Super Bowl or World Series time). The lights were dimmed, the surround-sound system tweaked, and we'd found a brilliantly clear satellite feed. Just in case anyone had to leave the room for some hot food or cold beer, we also had the game on in the kitchen and the "family" (play) room.

We'd finally made it through all the pre-game blabber and settled in for some serious football, when the under-7 set (who, unfortunately, outnumbered the adults) decided they were finished playing with every toy in our house (including all the new ones from Santa) and needed to watch a video. They couldn't all fit in the kitchen to watch the 13-inch TV/VCR, and the playroom was temporarily VCR-less. There was no way we were going to relinquish our bigscreen game to *The Land Before Time VI*, but a dozen bored kids were

becoming a major distraction.

How lucky for us that we'd just gotten Terk's *Leapfrog HomeNetwork* (\$179.95) in for review. Leapfrog uses existing phone lines and jacks to transmit audio and video signals from sources in one room to TVs or PCs in another.

It isn't fair to test review units "under fire," but we must admit that Leapfrog rose to the occasion. It took just a few minutes (in football time) to get the device connected to the living room VCR and send the signal to



The next day, we took a closer look. Leapfrog consists of two small $(6 \times 6 \times 2^{-1/2}\text{-inch})$ units—a transmitter and a receiver—that look almost identical. While both units have 15-VDC-power, phone-in, and line-out ports, the transmitter adds an IR input for remote control signals and the receiver has an IR window. Both units have stereo-left and -right jacks and composite-video inputs; the transmitter has a second set of loop-through outputs as well.

Also included in the package are three A/V cables for connecting the Leapfrog to your gear, two 15-VDC power adapters, two phone wires for connecting the transmitter and receiver to phone jacks, and an IR emitter. Hookup is really pretty simple. The transmitter is connected to the source—say, a satellite receiver or VCR. It's also connected to a phone line (a pass-through phone jack is provided on the rear panel). The receiver is connected to a remote TV (through its A/V inputs) and plugged into a phone line (a pass-through connector is also provided on the receiver). Our hookup was simplified by the fact that we've installed phone jacks everywhere we have A/V equipment (and more), including in our office in a detached garage about

50 feet behind the house.

Leapfrog HomeNetwork transmits analog signals through the twisted-pair telephone wiring that's already in place in every home. It claims an effective range of more than 500 feet, which should be sufficient for all but the largest mansions.

Terk opted to design a system that uses phone wiring to avoid the problems inherent in transmission systems that use RF or AC power lines. RF broadcast-based systems

are susceptible to interference from other RF sources, and AC power lines are plagued by noise and interference from outside sources as well as "spikes" caused by the generation of alternating current.

Telephone wiring, on the other hand, is engineered for optimum transfer of low-voltage signals. You might think of phone lines as being too "slow" for video transmissions. But it's not the lines themselves that limit the speed of our modems, it's the switching equipment at the phone company that's the problem. In addition, HomeNetwork uses differential amplifier circuitry, which means that only those signals (carried by two signal conductors) that are different from one another are amplified. Because noise signals are identical in both wires of a twisted pair, they are blocked from the system and remain unamplified.

It sounds good on paper, but we were a bit skeptical about Leapfrog's real-life capabilities. Our phone lines are anything but quiet, and we worried that the noise would affect the HomeNetwork's performance.

We worried needlessly. Our first test came the day following our Super Bowl bash, leaving the Leapfrog setup the same as the night before. Once again, the source material was a kid's movie, played through our living room VCR and transmitted to the family-room TV. There was no noticeable difference in picture quality between the transmitted signal and the image displayed on the living-room TV.

This time, we also put Leapfrog's remote-remote control capability to the test. The device allows you to control the source device from the remote location. The original remote control can be aimed at the IR window on the Leapfrog receiver, and its commands will be transmitted through the phone lines and back to the source component. We were able to fast-forward conveniently through the opening commercials from the family room.

HomeNetwork's patented technology allows users to maintain full control of source components throughout the home by adding multiple receivers to the system. The system can be operated remotely from anywhere in the house, allowing you to pause a movie without having to leave the room in which you're watching it, for instance.

Next, we tried using it to transmit satellite signals to other rooms in the house. The results were slightly less impressive. There was some video degradation visible—but certainly not enough to ruin our son's enjoyment of viewing Rugrats in the comfort of "his" family room (which doubles as the playroom)—or our enjoyment of a DVD film in the living room while he was otherwise occupied.

The signal was not quite up to our digital standards. However, the Leapfrog's purpose is not to provide a signal to a home-theater, but to transmit a signal from that (digital or other) source to other rooms in the house. And that it does very well. Terk's Leapfrog HomeNetwork is probably the cheapest and easiest way to achieve whole-house A/V.

Phone For Two

Like many families whose house is not only home but a home business, we are constantly seeking a way to keep our family and business phone calls and messages straight. We have 21

two phone lines, of course, and our "communications central" is a conveniently located shelf in the dining area. We started with a two-line corded phone and two digital answering machines. As any at-home worker knows, a cordless phone is mandatory for those times when a business call catches you switching the laundry from washer to dryer. We eventually ended up adding two cordless phones, and the requisite phone books, note pads, and writing implements, until we ended up where we are now-with a conveniently located mess.

Casio offers a communications clutter-buster in the form of its PhoneMate TC-945 (\$179), a two-line, 900-MHz cordless phone with a built-in, twoline digital answering machine. It offers several features designed to keep your family and your business (or your calls and your kids' calls) separate but equal, including separate message playback for each line, and simultaneous answering of both lines. The TC-945 also offers Casio's patent-pending Modem Monitor connection protection to prevent broken Internet connections.

The TC-945 takes up about the same space standard as я phone/answering combination, measuring about $8 \times 10 \times 2$ inches. A telescoping antenna swings up from the right side of the base. The handset is equipped with a "rubber duckie" antenna and several convenience features, including hold, redial, and intercom/page buttons; a flash button; a button for switching channels (the phone offers 30); a conferencecall button; and a volume control.

The handset also provides easy access to the unit's dual answering machine. There's a red LED that flashes to let you know there are messages. And the first six numeric keys double as answering-machine controls that allow you to play, save, 22 erase, file, and file messages; retrieve

filed messages; and even record conversations to the answering machine.

The digital answering machine can hold a total of 24 minutes of outgoing and incoming messages on both lines, in as many as 59 separate messages. A backup battery protects stored messages and greetings. Digital recording technology offers convenience features not possible with tape-based recorders, including the ability to play back new messages only, selectively save and erase messages, and instantly repeat or skip over a message during playback.

The TC-945's dual-line answering machine adapts those digital features to two-line recording and playback. For instance, if a call comes

in on one line while the answering machine is recording a message on the other line, the TC-945 will broadcast a message to the second caller. "Hello. Thank you for calling. Your call will be answered shortly,"

repeated every ten seconds until the machine is clear to record the second caller's message. You can use the same greeting for both lines—or separate ones for each. The TC-945 stores messages by line—which means that you can play back messages from one line or opt to play back only the new messages on one line—and provides a separate LCD message counter for each line. The answering machine also provides an audible time/day stamp for all messages, variable-speed playback, and voice assistance to help you get through the initial setup.

If you receive a long message—be it complex shipping instructions, directions to an out-of-town meeting, or just a bunch of friends sending birthday greetings—you can store it in a separate location using the proprietary Message File feature. A press of the message file button on the base or handset during playback automatically files that message away for safekeeping, future reference, or just to

keep the digital memory clear for more messages. Messages stored in the Message File can be retrieved, played, or deleted using either the handset or the base unit.

All answering-machine functions, including Message File features, can be accessed remotely. The phone is "short burst/cellular compatible," which means that you can use any phone, including a cell phone, to remotely access messages stored on the TC-945's answering machine.

The base unit offers several features not found on the handset, including an LCD screen. When the TC-945 is idle, the screen displays message counters for both lines and a clock. When the phone or answering machine is in use, various other icons appear to let you know there's a conference call in progress, for instance, or the message number during playback. The base unit also serves as a speakerphone on each line—a necessity for those times when a call comes in and the handset is in another room. The ringer can be programmed to sound different on each line, making it easy to distinguish between the two. Finally, the base has a 10-station auto-dialer for speed dialing, and the capacity to store 10 additional autodial numbers.

The PhoneMate TC-945 features "Modem Monitor" technology, which prevents the telephone from interrupting an online session or fax transmission and safeguards data transfers. file during Dubbed "Connection Protection," the technology can distinguish between voice calls and a data stream by looking for the periods of silence that occur during normal speech, but not during modem or fax transmissions. If Modem Monitor recognizes that a voice call is in progress, normal phone operation is allowed. If it senses a modem or fax call, it protects the connection by preventing the telephone from seizing the line. The feature works only with PhoneMate phones, however, so if someone picks up a non-PhoneMate extension, the online session will not be protected.

We inadvertently tested that feature several times the first day the

phone was installed (before we'd become accustomed to glancing at its line-in-use indicators before trying to make a call). Each time we tried to use line one, we were prevented from interrupting an ongoing Internet session. Annoying as it was from our end, the Net surfer was blissfully unaware of our attempts to use that line.

Another thing that took a few days to get used to was the TC-945's halfsecond or so delay in accessing the line we'd selected. Whether picking up an incoming call or trying to place a call, that tiny pause caused problems. We had to train ourselves to wait for a dial tone instead of dialing immediately, as with our other

phones. It was even harder not to say "hello" immediately upon answering the phone; instead, we had to wait to hear the connection made before speaking.

The answering machine offered exceptional clarity, especially when compared with the two first-generation digital units that it replaced, which offered great convenience at the expense of fidelity. Now, however, it seems that technology has caught up with real life. Early cordless phones were plagued by interference; early digital answering machines were low on fidelity. The TC-945 seems to have those problems beat.

But in our opinion, the best thing about the PhoneMate TC-945 is its capability. clutter-busting kitchen telephony equipment has been reduced to the TC-945 and our old-standby corded two-line phone (for use when the battery in the handset is dead or it is in another room and we'd rather not use the speakerphone). The other cordless units have been tucked out of sight in bedrooms, while the two stand-alone answering machines are now relegated to the basement.

Big Brother Is Listening

Now that he's almost four years

old, our son's movie tastes have begun to mature. His favorites are still primarily animated tales (The Land Before Time, The Lion King), but he's begun to venture into PG territory, with films like The Borrowers and Angels in the Outfield. And we've been prepping him for the big-screen release of the latest Star Wars saga, Episode I, by renting the original three films.

While it's nice to be able to enjoy movies together as a family (as opposed to leaving the room when he watched Thomas the Tank Engine for the umpteenth time), PG movies, by definition, require parental guidance. There are many films that we don't feel are

> appropriate at all for small children. We've vetoed Iurassic Park and Godzilla. for instance.

due to their violent content.

But there are plenty of films out there that, while not particularly gory, sexy, or gross, include foul language. Those that are aimed at teenage and older audiences are particularly profanity-prone, but many classic family films also include some words or phrases that parents might find offensive or simply not appropriate for young ears. It comes as no surprise that Ransom contains 143 offensive words, and Men in Black, 66. But E.T (13)? Mrs. Doubtfire (21)? Home Alone (12)?

In fact, the average PG-rated movie today contains more than 15 obscenities, and words that were once heard only in R-rated films are now commonplace in PG films and even in prime-time television shows. In those late 70s and early 80s Star Wars movies, somehow the rebels and even Darth Vader managed to wage war and wreak havoc upon each other without uttering a single profanity. Good luck finding a modern action film that doesn't punctuate every punch with a curse!

Technology offers parents a couple of solutions. First, there are blocking devices, which stop programming that parents have deemed inappropriate from being viewed at all. But what if it's a movie or program that (to paraphrase the Supreme Court), "has some redeeming social value." Do you ban it on the basis of a few offensive words?

Another option is Principle Solutions' TVGuardian "Foul Language Filter" (\$199.95), a set-top add-on that removes profanities without otherwise disrupting the program's con-

TVGuardian is an innovative device that makes use of the closedcaption signal that's included in most movies and broadcast with most primetime shows. TVGuardian compares the words in the captions with those in its "internal dictionary of offensive words and phrases." When one is detected, the audio is muted to remove that offensive word or phrase from the dialog.

Of course, not everyone has the same opinion as to just which words are considered offensive or obscene. That's why TVGuardian offers several different modes. In "tolerant" mode, words such as "butt-head" get by. That wouldn't cut it in "strict" mode, however. The strict setting also analyzes the context around words such as God or Jesus to determine if they are being "taken in vain" or otherwise misused. At the other extreme, you have the option of bypassing the filter altogether.

Three different captioning settings are also available. You can opt to have the caption appear only when a word is muted; a profanity-free version of the phrase will be shown. Hearingimpaired viewers can watch continuous filtered captioning during the entire program. Or the captioning can be turned off entirely.

TVGuardian connects between your TV and source (VCR, cable box, satellite receiver). The different modes are selected via slide switches inside the unit, and the back of the box can be locked shut to prevent the kids from tampering with the settings.

If you want to preview a movie before watching it with the kids, you might want to keep the filter setting switched to "off": You'll hear the 23 soundtrack as recorded, but a count of the words that TVGuardian would filter is displayed. Bad language has become so commonplace, that sometimes you won't even notice it, until you check the count!

In our initial test, we turned TVGuardian to its strict setting with the captioning on. Then we cheated. We used the H.H. Scott Cinema-Surround system (reviewed here last month) so that we could bypass the TV sound and the TVGuardian's mute effect. We could hear the original soundtrack, intact, while reading in the closed captioning the replacement words used by TVGuardian. (Make sure your kids don't think of this!)

We popped in Men in Black, and boy did it keep TVGuardian busy. The first line, and most of the rest of the dialog in the first two minutes, was filtered. "__damn bugs" changed in the caption to simply "bugs" and two commonly used expletive phrases both were changed to "oh, crap." "Who the hell are you?" became "Who are you?" and "swear to God" was replaced by "swear to ___". (This was in strict mode). When we switched to tolerant mode, that was the only instance in which a phrase that was filtered in strict mode was left intact—at least in the first part of MIB.

Next, we switched to TV sound to hear how the dialog sounded when words were being muted. To our surprise, TVGuardian was muting every sentence that contained a curse. (Will Smith was practically silenced!)

A call to Principle Solutions verified that our unit was, indeed, functioning properly. Entire sentences are often deleted from the soundtrack, which is why the company included the option to have the closed captioning pop up whenever something is muted—that way you can keep track of the dialog without being exposed to offensive language.

TVGuardian works differently depending upon the dialog and even on the film itself. If the movie contains "standalone" curses (such as might be uttered when you bang your thumb with a hammer or your

MANUFACTURERS

Audiovox Corporation 150 Marcus Blvd. Hauppauge, NY 11788 516-231-7750

www.audiovox.com

CIRCLE 100 ON FREE INFORMATION CARD

Bausch & Lomb

One Bausch & Lomb Place Rochester, NY 14604-2701 800-553-5340

www.bauschvision.com

CIRCLE 101 ON FREE INFORMATION CARD

Casio Phonemate Inc. 20665 Manhattan Place

Torrance, CA 90501 310-618-9910

www.casiophonemate.com

CIRCLE 102 ON FREE INFORMATION CARD

General Instrument Corporation of Delaware

Satellite Data Networks Group 5744 Pacific Center Blvd. San Diego, CA 92121 www.4dtv.com

CIRCLE 103 ON FREE INFORMATION CARD

InfoGear Technology Corporation 2055 Woodside Road, Suite 200 Redwood City, CA 94061 650-568-2909 www.infogear.com

CIRCLE 104 ON FREE INFORMATION CARD

Olympus America Inc. Two Corporate Center Drive Melville, NY 11747-3157 800-347-4027 www.olympus.com/digital

CIRCLE 105 ON FREE INFORMATION CARD

Principle Solutions P.O. Box 670 Rogers, AR 72756 888-799-4TVG www.tvguardian.com

www.sosimple.com

CIRCLE 106 ON FREE INFORMATION CARD

Samsung Electronics America, Inc. 105 Challenger Road Ridgefield Park, NJ 07660-0511 201-229-4000

CIRCLE 107 ON FREE INFORMATION CARD

Terk Technologies Corporation 63 Mall Drive Commack, NY 11725 516-543-1900 www.terk.com

CIRCLE 108 ON FREE INFORMATION CARD

Thomson Consumer Electronics 10330 North Meridian Street Indianapolis, IN 46290-0124 317-587-4450 www.rca-electronics.com

CIRCLE 109 ON FREE INFORMATION CARD

buddy's plane is downed by alien missile), they will be deleted without affecting the next sentence. That's often the case with action films (like Independence Day). In Good Will Hunting, however, every scene featuring the title character and his neighborhood friends was almost entirely muted, because they couldn't seem to speak a sentence without a few curses sprinkled in.

Occasionally, TVGuardian makes some amusing changes. We had left the TVGuardian in tolerant mode, and forgot all about it until later that evening when the title characters in *Dharma and Greg* were arguing over who would get to drive a sports car. She asked why he should drive; he

responded, "I don't suppose because I'm a guy' would cut it." Dharma snapped back "Not unless you drive with your penis!" (Hey, if they can say it in the presidential hearings ... which, as a live broadcast, could not be filtered with TVGuardian.) The captioning read, "Not unless you drive with your jerk!"

(Ironically, our little boy didn't notice that anything untoward had

Gizmo is published by Gernsback Publications, Inc., 500 Bi-County Blvd., Farmingdale, NY 11735. Senior Writers: Christopher Scott and Teri Scaduto. Copyright 1999 by Gernsback Publications, Inc. Gizmo is a registered trademark. All rights reserved.

been said until we began discussing the change made by TVGuardian. Then he began giggling, highly amused that grownups on TV would be talking about "peepees.")

Such quirks can be amusing. Even so, we found TVGuardian to be extremely intrusive during MIB and Good Will Hunting, and somewhat annoying during Independence Day. Maybe we're super-liberal, but we found ourselves wishing they'd included a third filter level that might leave in words like hell and damn so that at least a few conversations could remain intact!

Personally, we prefer to do our viewing uncensored. Our tastes in video lead us away from actionpacked, expletive-filled films anyway, and our son is still young enough that most of the films that need a language filter are unsuitable for other reasons as well.

But if your kids are old enough to handle the content of a film, yet you prefer not to have them hear filthy language in your home (can't do anything about it outside!), the TVGuardian could be a good solution for your family.

GIZMO NEWS

Meet The Linux "Gnome"

Although Linux is a powerful, stable, and free operating system, it hasn't gained widespread acceptance with corporate and technical users of server computers and workstations. That's because its user interface, like that of other Unix-family operating systems, depends on complex commands rather than the point-andclick simplicity associated with the graphical Windows and Macintosh systems.

But a new software program, dubbed Gnome for GNU Network Object Model Environment, will make it easy for non-programmers to use Linux and the software that runs on it. Gnome adds a graphical user interface between the operating system and the user. It uses a set of "themes" that resemble various operating systems such as Windows and Macintosh. It also adds several new and sophisticated technical features to the Linux environment.

Gnome's creators and the backers of the free software movement see the software as a direct challenge to Microsoft's dominance via the Windows desktop. Aimed at ordinary PC users as well as corporate systems engineers, Gnome includes a word processor, database, presentation manager, and spreadsheet, as well as a Web browser and e-mail. Gnome's designers are trying to convince commercial software companies to adapt their Windows-based programs to use the Gnome interface.

Two Hewlett-Packards

Hewlett-Packard Company is reorganizing to form two independent companies, one focused on test and measurement devices and the other on computing and imaging. "We are taking this action to sharpen the strategic focus of our businesses, improve their agility, and increase their responsiveness to customers and partners," said HP president and CEO Lewis E. Platt. "This will offer exciting opportunities for our employees and will enhance the two new companies' growth and earnings potential."

Each company will be a distinct entity, with its own central researchand-development team and its own board of directors. The new measurement company will include HP's test-and-measurement, components, chemical-analysis, and medical businesses. Edward W. (Ned) Barnholt, currently HP executive vice president and general manager of the Measurement Organization, has been named chief executive officer of the newly formed measurement company. It will focus on high-growth opportunities, such as communications and life sciences.

The new computing and imaging company, which will continue to operate under the Hewlett-Packard

name, will include all of HP's enterprise computing systems, software and services, personal computer, printing, and imaging solutions businesses, as well as the recently formed Internet Business Unit (IBU). The company will be active in the mass proliferation of electronic services over the Internet. Platt stated, "HP will provide the fundamental innovations and solutions that make it easier for companies to build and deploy eservices, including enabling technologies that allow these services to interact with and leverage each other."

Next-Generation **PlavStation**

Not to be outdone by Sega's Dreamcast gaming console, due to be released this fall, Sony has unveiled specs for its next-generation PlayStation. The new unit includes a CD/DVD-ROM drive, a whopping 128-bit 300-MHz CPU with 32MB RAM, an enhanced graphics synthesizer, MPEG-2 image decompression, "3D" digital sound processing and enhancement, a PC-Card slot, and something called "Emotion Synthesis" that, according to Sony, "not only enhances the appearance of objects and characters, it allows them to think, act, and behave as they would in the real world with real-time processing."

For instance, a character's hair and clothing might be affected by a digital wind that's calculated and processed in real time. The concept requires a computer system that, in Sony's words, "approaches the performance of large-scale super-computers used for scientific simulation."

In a first for the video-game industry, the system will be backward compatible with the more than 3000 titles currently available for today's PlayStation, thanks to the inclusion of an I/O processor that uses a 32bit core identical to that of the current system. The next-generation PlayStation will debut in Japan by spring of 2000, followed by a fall **G** 25 roll-out in the U.S.



f you're new to the world of PCs and would like to expand your awareness of what's really going on inside those beige boxes, Micro 2000 has come up with a great hands-on learning tool. Unjustifiably named the Basic PC Learning Course, it's anything but a mere primer. The Course will leave you not only well aware of numerous facets of computer operation, but supplied with some tools to help you maintain computers for years to come.

Instruction. While the Learning Course is not a certified program, it does a decent job of covering all the basics of PC repair. diagnosis, and building. The included manual has step-by-step lessons that cover basics such as how memory works and how a system's components interact. After you feel confident in what makes up a PC, you can move on to learning troubleshooting basics and upgrading projects.

Those with PCs that are a year or more old (up to Pentium II) will benefit greatly from the upgrading instructions included in the manual. Not only do older computers have more to gain from upgrades, but the static nature of a printed course limits its contents to slightly older systems (unfortunately, computers change too fast for books to keep up with). Of course, you wouldn't need to upgrade a brand new Pentium III anyway, would vou?

Still, the computer architecture detailed here is handled completely, making the Course a great way to "catch up" with all but the newest facets of the computer industry.

As this magazine makes evident on a monthly basis, you learn best by doing. This is probably why the 26 Course comes with a couple of

Micro 2000 Basic PC **Learning Course**

Learn how to repair, diagnose, and even build your own PC with this course in a box.



videocassette tutorials that guide you through hands-on applications. We'll deal with the diagnostic video in a moment, but for now let's focus on the hour-long PC Assembly & Configuration.

The cost savings of building your own PC aren't what they used to be; in fact, without a bulk discount you'd pay more to build a PC than to buy one, in most instances. Still, building and setting up a PC is a terrific way to fully master computer-hardware concepts. The PC Assembly & Configuration video guides you through the process of assembling a Socket 7 system with two hard-disk, a CD-ROM, a tapebackup, and two floppy-disk drives. You'll also see the installation of a video card, modem, sound card, and power supply. Then you get to watch the steps required to get the creation up and running.

Diagnostics Worth Keeping. When you build a PC or buy one, it's a good idea to know how to keep it operating smoothly. To help you achieve this end, Micro 2000 has included a couple of wonderful diagnostic items—things you'll be using long after you've mastered the concepts in the Learning Course.

We're talking about Micro-Scope, a diagnostic program, and its accompanying tutorial videocassette. The packaging of Micro-Scope makes the software a tool you're likely to bring with you when an offsite PC is on the fritz. The program comes in a zipper case, complete with diagnostic manual and three loopback pluas, which help the software test a system's parallel and 9- and 25-pin serial ports.

Micro-Scope is a boot disk, letting you check out a system that won't otherwise start up (unless the problem's related to the power supply or a fried motherboard). Contained within the program are easy-to-master, yet effective, applications. You can log all hardware in a system, as well as the software configuration—useful if you have to call a service center, or if you're not sure what you're dealing with. It's then possible to run individual diagnostics covering every possible error or problem we could think of.

An interesting feature of Micro-Scope is that you can run it on a system with any type of IBM-compatible processor (Intel, Cyrix, AMD, etc.). Further, because the program speaks directly to a PC and has its own "operating system" built in, it doesn't matter which OS your machine uses, whether DOS. Windows (any version), OS/2, Novell, Unix, whatever.

The videotape tutorial is even more in-depth than the tape describing PC assembly. Just under two hours, the video will help you fully master the features of Micro-Scope. Indeed, the tape's a perfect ingredient for those who like to toss away instruction manuals.

The Basic PC Learning Course retails for \$249. Contact Micro 2000, Inc., 1100 East Broadway, Suite 301, Glendale, CA 91205; Tel. 800-864-8008; visit the company's Web site at www.micro2000.com; or circle 50 on the Free Information Card.

PRODUCT TEST REPORT

RCA Video Source Selector

STEPHEN A. BOOTH

t's always gratifying to discover a l product that serves a particular need, more so when that product performs up to its claims—and better still when it sells for a reasonable price. Based on these criteria. Thomson Consumer Electronics' RCA brand has hit the bull's-eye with its VH920 Video Source Selector, a set-top black box that feeds multiple S-Video sources to the single S-Video input now found on many TVs.

For the record, S-Video connections (sometimes called "S-VHS" and seldom, though more technically correct, referred to as "Y/C") should provide a visibly better image than the standard composite video connection (and RF hookups). Whereas the luminance ("Y" for B/W brightness) and chroma ("C" for color) are multiplexed in composite-video connections, each is sent separately to the TV (or another compatible component) through an S-Video connector.

Net result? On a worthy TV (and any boob-tube with an S-Video connector ought to be), certain artifacts of composite NTSC transmission are eliminated. The most visible of these is the so-called "dot crawl" along the edges of video images. Eliminating the vertically percolating dots tends to make the picture appear sharper. In and of itself, S-Video doesn't yield greater sharpness in terms of more lines of horizontal resolution—that's inherent to the source-format (e.g., DVD and digital satellite at a nominal 480 lines, S-VHS at about 420). But splitting the luminance and color components does make the available lines of resolution look cleaner.

What makes the VH920 a "welcome" product? The answer is simple arithmetic.

MORE INPUT

More and more video sources today offer S-Video output, yet a typical mid-line TV (say, 27-inch size and up) has but a single S-Video input. Even higher-priced TVs (direct-view

tube or rear/front projection) typically have two S-Video inputs at best. Meanwhile, among the source units that offer S-Video output there are DVD players, satellite TV receivers, camcorders, and increasingly cheaper S-VHS videocassette recorders (now down to as little as \$299 MSRP). And it's likely that even some conventional VHS decks will offer S-Video output soon.

THX, the Lucasfilm Ltd. subsidiary that polices quality control for the picture and soundtrack of movies and videos, has recently proposed a spec for improved VHS

playback

Among other things, get-

ting a THX logo on a VCR would require manufacturers to incorporate an S-Video output even on conventional VCRs. This stands to reason: VCRs record video as separate Y/C components. Rather than multiplex (and muddy them!) as composite output. THX is challenging electronics companies to offer consumers the better option of S-Video output-even at the VHS format's 240 lines.

There aren't, to date, enough S-Video source units to occupy all the seven available ports in RCA's VH920 (unless you've got multiple VCRs). Six connections are on the back panel, and source selection is done either through corresponding lighted buttons on the front or by remote control (more on this later). There's also a convenience connection on the front panel, for temporary hookups, such as a camcorder.

Besides S-Video, the switcher provides a composite video input for each device and left- and right-channel RCA photo jacks for audio. The composite-

video inputs enable you to run through the switcher non-S sources, such as laserdisc players, videogame consoles, conventional VCRs, and camcorders. Consequently, the switcher provides both an S- and compositevideo output to the TV monitor (along with the audio outs).

Although sources can be selected manually through buttons on the VH920, that would be wasteful of the wireless remote controls for the source units. One of the dandiest features of the VH920 is its ability to learn the infrared codes from virtually any remote control. This enables you to power up the switcher and select the input when you activate the desired

The VH920 is preprogrammed for the remote controls of Thomson brand (GE, ProScan, RCA) sources. For other brands, the "teaching" process is a straightforward matter of engaging the "Learn" and source buttons on the switcher, then aiming the appropriate remote at the switcher's IR receiver and pressing the zapper's power-on button. You'd do this in turn for the remote control of each source connected to the switcher. The VH920 accepts IR remote commands only, not RF or ultrasonic. Also, although each source button is labeled (e.g., DVD, VCR, AUX), it doesn't matter what sources you connect to the inputs.

LAB RESULTS

source.

Although using a switching device is certainly convenient, you wouldn't want to sacrifice picture or sound quality. We were happy to see that the VH920 generally doesn't compromise video or audio fidelity from the source. The only exception might be academic, as you'll see in the numbers generated by the Advanced Product Evaluation Laboratory, the independent testing facility in Bethel, CT that performs the measurements for Product Test Report in this magazine.

In APEL's experience, there's sometimes signal loss when sources are routed through passive (unampli- 27 fied) switchers—but also the possibility of distortion in active switchers that amplify the source signal. The VH920 is an active switcher, but its amp is whistle-clean.

APEL's measurements for S- and composite-video signal-to-noise ratio far exceed the S/N ratio of any video source available today (DVD players we've tested weigh in at about 51 dB, compared with better than 70 dB for the VH920). Similarly, video frequency response is flawless. It doesn't begin to drop off until 11 MHz, beyond the

range of even DVD.

Besides video, DVD provides a performance benchmark for the audio capabilities of the VH920. It's here where we've spotted a potential shortcoming, but one with a ready remedy.

As Table 1 indicates, frequency response is virtually flat through the audible range, and although total harmonic distortion is higher than the 0.01% typical of DVD, it's still inaudible. Where the VH920 falls short of DVD's audio capability is in signal-tonoise ratio (65.1 dB) and channel sep-

aration (63 dB at 1 kHz).

In both cases, these measurements are far superior to the output of any other video sound source, as well as the sound reproduction quality from the audio section of virtually any TV. But they fall short compared with the 84 dB and above channel separation of DVD players we've tested, and their 94 dB and better signal-to-noise ratios.

This shouldn't be much of a concern, for two reasons. People who want to exploit all the multi-channel soundtrack quality of DVD will probably route the audio directly to a Dolby Digital or Dolby Pro Logic surround-sound amplifier—not to a TV. And for those who do connect the DVD player's audio output to a TV, the VH920 won't be the limiting factor.

The TV's audio section itself is very unlikely to have an S/N ratio as good as the VH920 (we can think of only one that APEL has tested, where the TV's S/N ratio was 69 dB). Meanwhile, no TV will have as good channel separation as what the VH920 will feed it—the best APEL has tested doesn't reach 30 dB.

Two other things that make the comparative channel separation of the VH920 and DVD a moot point have to do with psychoacoustics and the operation of Dolby Surround.

Some experts argue that human hearing doesn't need more than about 15 dB of separation to detect the directionality of sounds. Be that as it may, the circuits that "steer" sounds to the proper channels in Dolby Surround decoders are believed to need 25 dB of separation from the source unit to distribute the matrixed audio correctly. (We say "believed" because Dolby Laboratories does not divulge its specification publicly.) So, regardless of the inherent Channel Separation of DVD, the VH920 provides enough for the ears and the equipment to do their job. At a typical street price below \$100, this black box will let all of your video components perform to the limits of their capabilities—not just the one connected to the TV's single S-video input.

For more information on the RCA VH920 Video Source Selector, contact RCA/Thomson Consumer Electronics, 10330 North Meridian St., Indianapolis, IN 46290; Tel. 800-336-1900; Web: www.rca.com; or circle 120 on the Free Information Card.

TABLE 1—PERFORMANCE MEASUREMENTS

The following test results were furnished by the Advanced Product Evaluation Laboratory, an independent testing facility located in Bethel, CT. All electrical measurements were performed using both S-Video (Y/C) and composite-input signals, and analog stereo.

Brand: RCA

Model:

VH920 Video Source Selector

Price: \$129 (MSRP)

S-VIDEO MEASUREMENTS

Video Frequency Response:

Frequency (MHz) Video Output (dB) 00.50 0.00 11.00 -0.6

Video Signal-to-Noise Ratio (Luminance, 10 kHz to 4.2 MHz);

Level (IRE) Video Output (dB)
100 70.5
50 72.5
10 71.5

COMPOSITE VIDEO MEASUREMENTS

Video Frequency Response:

Frequency (MHz) Video Output (dB) 00.50 0.00 11.00 -0.6

Video Signal-to-Noise Ratio (Luminance, 10 kHz to 4.2 MHz):

Level (IRE) Video Output (dB)
100 70.0
50 72.0
10 71.0

Video Signal-to-Noise Ratio (Chroma, 100 Hz to 500 kHz):

Modulation Video Output (dB)
AM 77.0
PM 60.0

AUDIO MEASUREMENTS (Input Level: 500 mV)

Frequency Response: 20 Hz to 20 kHz, -3.0 dB to +1.0 dB

Signal-to-Noise Ratio ("A" Weighted): 65.1 dB

Total Harmonic Distortion plus Noise (@1 kHz, versus output voltage level):

Output THD+N
100 mV 0.30%
1.0 V 0.34%
Channel Separation (left channel):

63.0 dB @ 1 kHz 63.9 dB @ 20 kHz

ADDITIONAL DATA

Power Consumption: 3.5 watts

Dimensions (HWD, inches): $2 \frac{1}{4} \times 11 \frac{7}{16} \times 7 \frac{1}{4}$

Weight: 2 ½ pounds

Extra-Terrestrial Intelligence

emember SETI, the electromagnetic search for extra-terrestrial intelligence? For more than

three decades, beginning in 1960, this quasi-government research project sought clear, unambiguous evidence of other technologically advanced civilizations in the cosmos. SETI existed under the auspices of the National Radio Astronomy Observatory (NRAO), National Atmospheric and lonospheric Center (NAIC), National Science Foundation (NSF), National Aeronautics and Space Administration (NASA), other various alphabet-soup organizations, and several universities. Three dozen different SETI programs once scanned the skies with the world's greatest radio telescopes, sifting through "buckets of bits" with massive computers, trying to separate the "cosmic wheat" from the "galactic chaff." When each search came up dry, tax dollars funded the next with still more sensitive

receivers, yet more massive antennas, even grander computers. SETI, so the conventional wisdom held, required the kinds of facilities that only governments could afford.

Then in 1993, Congress pulled the plug, pushing SETI away from the public trough. SETI science was just too expensive. SETI, it began to appear, required the kinds of facilities that *not* even governments could afford. By terminating gov-

DR. H. PAUL SHÜCH, N6TX

ernment-funded SETI, Congress reduced the federal deficit by 0.0006 percent!

But SETI is a science that refuses to die. Driven by humankind's insatiable curiosity, it seeks to answer the fundamental question that has haunted humankind since first we realized that the points of light in the night sky are other suns: "Are we alone?" Today the search continues, privatized by laymen from all walks

of life who cannot let that question go unanswered. Around the world, dozens of amateur SETI observatories are springing up, built by radio hams, microwave experimenters, and computer hobbyists who hope to make up in strength of numbers what they lack in government funding. Today's "SETIzens" embrace a new wisdom: that as technology advances, SETI begins to require the kinds of facilities that ordinary citizens can afford.

Ham radio operators call SETI the ultimate DX. In this article, we'll explore the privatization of SETI, what it takes in nuts and bolts and ones and zeroes to seek out our cosmic companions, and how you can join the search.

Where Do We Look? Today's amateur SETI efforts scan the skies in the range of radio frequencies known

as the *microwave window*, where photons (the fastest spaceship known to man) can travel relatively unimpeded through the interstellar medium. Most searches concentrate on the 1.3- to 1.7-GHz band, exactly where the pros started out. That's a spectral region for which much inexpensive equipment

v 1999, Popular Electronics

Is Earth the only planet in the universe that's capable of sustaining intelligent life? You can help to answer that question for yourself by joining the legion of dedicated enthusiasts who are already scanning the heavens for signs of intelligent life—it can be an exciting as well as fulfilling pastime.

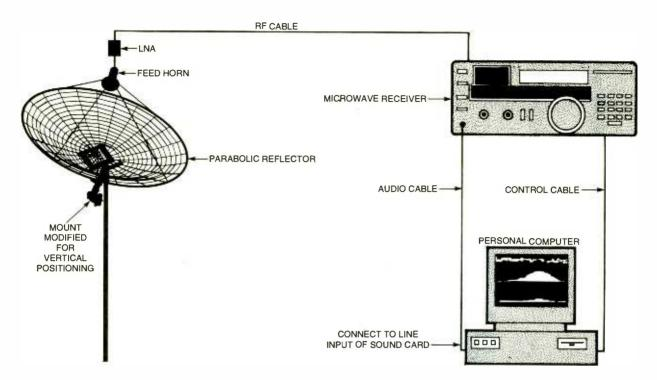


Fig. 1. While no two amateur SETI stations are ever exactly alike, they all have much in common—all contain some sort of antenna, an amplifier, a receiver (aownconverter), and a computer.

already exists and much amateurradio activity takes place on planet Earth. Though other interesting frequency bands show considerable promise, they generally require equipment that is either too costly or too complex for today's amateurs.

But that is changing even as we speak. The rule is that, since we don't know exactly from where ET might be transmitting, there are no wrong frequencies for SETI. So we build the best equipment today's technology allows and search where we can. If we get incredibly lucky, we'll find the definitive proof we seek. If not, we'll continue searching, knowing that tomorrow's technology will tune wider, hear farther, dig deeper, and greatly improve the odds. Amateurs are not discouraged by the primitive nature of their stations, because today's private SETI observatory is fully as sensitive as the best NASA had to offer just twenty years ago. And with NASA out of the game, the gap is narrowing!

Strength in Numbers. The giant radio telescopes from the era of
 NASA SETI were incredibly sensitive.

They dug deep into the noise by zeroing in on an incredibly small portion of the sky and surveying it for hours on end. But the immensity of the antennas, wnile making the telescope tremendously powerful, also imparted an important limitation. The typical research-grade radio telescope only sees about one millionth of the sky at a time. Even if it were tuned to exactly the right frequency, at exactly the instant when the call came in, there would still be a 99,9999% chance it would be pointed the wrong way, and miss the signal completely.


One solution to that dilemma is to build a million such research-grade instruments and point them in all possible directions. But at a cost of about \$100 million apiece, we've just exceeded the *gross* planetary product. Isn't there a cheaper way?

The SETI League believes there is. Small radio telescopes of the type that amateurs have been building for years are perhaps 200 times less sensitive than NASA's finest. That means they'll be somewhat deaf, detecting only the very strongest

extra-terrestrial signals. It also dictates that each unit cut across a swath of sky that's about 200 times wider than what its professional counterpart can handle. So, it would only take about 5000 small SETI telescopes, properly aimed and coordinated, to accomplish something NASA never even contemplated—to see in all directions at once, so that no direction in the sky could evade our gaze.

Better still, the cost of the typical amateur SETI station is today on the order of \$2000 US dollars. That means the entire global network described above can be built for a total cost of about a tenth of that of a *single* research-grade radio telescope. And that's individual hobbyists' money, not tax dollars, at work. SETI's detractors call it a waste of time and money. And I agree. This is, after all, a hobby for most of us, and isn't "wasting time and money" the very definition of a hobby?

The dream of real-time all-sky monitoring is still a long way off, but it is the vision of The SETI League to be implemented by its *Project Argus* search. Argus was the mythical Greek guard-beast who had a



Three dozen different SETI programs once scanned the skies with the world's greatest radio telescopes, sifting through "buckets of bits" with massive computers, trying to separate the "cosmic wheat" from the "galactic chaff."

hundred eyes and could see in all directions at once. Mythology tells us that when Argus died, the gods put his eyes on the tail of the peacock. Though that's a lovely story, we of The SETI League know better. When Argus died, the gods put his eyes in the backyards of 5000 ama-

teur-radio astronomers, all over the world. With their help, we'll someday see in all directions at once.

The Typical Station. While no two amateur SETI stations are ever exactly alike, they all have much in common. For example, all use some



Though many other antenna types have been used successfully, by far the favored antenna for amateur SETI use is the parabolic reflector (or dish). For reception in the 1.3 to 1.7 GHz L-band region, which is highly favored for amateur SETI activity, optimum dish size is about three to five meters in diameter.

kind of antenna to scoop up weak photons from space, an amplifier to boost weak signals, a receiver to shift them down (downconvert) to audio signals, and a computer to sift through the audio noise in search of patterns that could not have been naturally occurring phenomena. Figure 1 shows a typical block diaaram of just such a station.

The sections below provide a general overview of the main elements of a typical amateur SETI station. Further details are available in the appropriate chapter in The SETI League Technical Manual online at www.setileague.org or in hard-copy from The SETI League, Inc., PO Box 555, Little Ferry, NJ 07643 USA. While it's unlikely that the average experimenter can build a successful station from either this article or the tech manual alone, The SETI Legaue's worldwide network of volunteer regional coordinators stands ready to assist any member in getting his or her station on the air.

The Antenna. Though many other antenna types have been used successfully, by far the favored antenna for amateur SETI use is the parabolic reflector (or dish). The chief advantage of the parabolic reflector is that it operates over an extremely wide range of frequencies, limited at the low end by its diameter (which must be a respectable multiple of the longest wavelength being received to provide reasonable gain), and at the high end by its surface accuracy (which must not deviate from the parabolic shape by more than a small fraction of the shortest wavelength being received to maintain reasonable efficiency). Typical satellite TV dishes generally provide reasonable performance over the 1- to 10-GHz portion of the microwave window.

For reception in the 1.3- to 1.7-GHz L-band region, which is highly favored for amateur SETI activity, optimum dish size is about three to five meters in diameter. In countries such as the US and Canada, where C-band satellite television distribution has been widely used for two decades, suitable dishes are abundantly available at low to no cost. In other parts of the world, they're 31 harder to come by, Enterprising SETI League members have acquired surplus commercial telecommunications dishes or even built their own from scratch.

The size of the dish and the operating wavelength together determine antenna gain. As a first order approximation, the voltage gain (as a ratio) is equal to the circumference of the reflector, measured in wavelengths. Consider, for example, a three-meter dish that has a circumference of 3 \times π (i.e., 3 \times 3.1416) or about 9.4 meters. At the 21-cm resonant wavelenath of neutral hydrogen atoms (which corresponds to the popular SETI frequency of 1420 MHz), the voltage gain of the dish would approach (940/21) = 45.

Since the power ratio equals the voltage ratio squared, the power gain of such an antenna would be about 2000; i.e., a gain of +33 dBi. However, since the efficiency of amateur SETI antennas is generally about 50%, the actual gain realized is more like +30 dBi.

Dish size also determines beamwidth, thereby dictating the of aiming precision required when targeting specific stars. As an approximation, halfpower beamwidth in radians equals wavelength divided by antenna diameter. Thus, for our example of a three-meter dish operated at 21 cm, the beamwidth is approximately (21/300) = 0.07radians or 70 milli-radians, which is about four degrees.

If you choose to use a surplus antenna, dish condition is an important factor. The main consideration for the dish is surface accuracy. In order to perform up to expectations, the dish surface cannot deviate from the parabolic by more than a tenth of a wavelength. At 1420 MHz, that's about 2 cm of allowable surface error. If the dish surface is dimpled, dented, or distorted beyond 2 cm, avoid that dish! Look for something that approximates a smooth parabolic curve. If panels are missing or bent, performance is sure to suffer.

Next, look at the mounting hardware. If it's rusted, expect trouble in getting the dish apart and even 32 more trouble reassembling it. Weight is sometimes a consideration, as is wind loading. If weight or wind concerns you, a more realistic approach might be to use a mesh dish instead of a solid one.

Many of the accessories that come along with a satellite TV dish are of limited use for SETI; therefore,



The most common feedhorn for amateur SETI use is a metal pipe, closed off at the end farthest from the dish, forming a shorted cylindrical waveguide. The chief drawback of the cylindrical waveguide feedhorn is its large physical size, which actually blocks a part of the dish surface from the "view" of incoming signals, thereby reducing the effective gain of the parabolic antenna.

you should not pay extra for them. C-band or Ku-band feedhorns and preamps are only useful if you're going to search in C-band or Kuband (some of our members do; most prefer to scan the popular Lband region). TVRO systems are great sources of microwave components, but unless ET uses exactly the same TV transmission standards as we Earthlings, they're not particularly useful as SETI receivers. And a motorized mount that tracks the Clarke geosynchronous orbital belt is not particularly useful for driftscan, meridian transit-mount radio telescopes, except if modified per the instructions in the following "Antenna Mount" section of this article.

In the final analysis, your financial situation is likely to be your chief limitation, so go with what you can afford. Any old dish receives better than no dish at all!

(Additional information on various SETI antenna options, along with vendor recommendations, may be found in the "Antennas and Feedhorns" chapter of The SETI League Technical Manual.)

The Antenna Mount. The beauty of mounting a parabolic antenna for SETI use is that you just can't ao wrong. Since we are interested in monitoring the sky for artificial signals from beyond, the antenna merely need be pointed up—there are stars (with potentially habitable planets) to be found in all directions. So mounting an antenna for SETI use is considerably simpler than, for example, using the same antenna for satellite TV, where it must be precisely aimed at the satellite's location.

Because there are no wrong directions for SETI, many SETI antennas are simply set on the ground, "bird-bath" style, looking straight up. But a disciplined sky survey, such as The SETI League's Project Argus effort, requires coordinated sky coverage, and that, in turn, necessitates a limited steering ability for at least some of the antennas in the network.

Where steering of the antennas is desired, we need to consider two degrees of freedom: azimuth (the compass heading to which the antenna points) and elevation (the angle that the antenna's beam makes with respect to the horizon). In terms of celestial coordinates, the azimuth of a radio telescope (along with a station's latitude and longitude, and the date and time) determines the right ascension (RA) of its target, while elevation (again, along with latitude/longitude, time, and date) determines declination (Dec). Conversion between terrestrial and celestial coordinates is handled by a spreadsheet found on The SETI League's Web site.

Since we live on a rotating sphere, the earth itself makes a most cost-effective RA rotor, as long as you are patient enough to let the proper portion of the sky eventually rotate into view. But since (thankfully!) the earth doesn't rotate north-tosouth, the only way to achieve Dec control is to physically rotate the antenna along a north-south line.

Times Are Tough

Today's headlines scream of the lack of qualified individuals to fill new and existing high-tech job openings. If you feel the robust economy is passing you by, there is something you can do

about it. Become CIE Qualified. Since 1934, The Cleveland Institute of Electronics has been providing its students with the necessary technical and academic credentials employers are seeking. In fact, CIE was started in 1934 to fill a similar void in the radio/television industry.

Since then, CIE boasts of over 150,000 worldwide graduates who have benefited from a patented, independent-study program that lets the student complete a Career Course, Associate Degree program, or through our affiliate school

World College, a Bachelor Degree program.

If you are currently "under-employed" and want to increase your level of income, the most proven method is an education. With CIE's independentstudy program you study when and where you wish with no time constraints on how quickly you can proceed. And though it is an independent-study program you have the full support of the faculty and staff at CIE's Cleveland Campus.

To discover all the Benefits, Career Courses and Degree Programs available from CIE send for your Free Course Catalog Today!

The Cleveland Institute of Electronics has been approved for the training of eligible veterans and active duty military service members, under the G.I. Bill.

Military tuition assistance (Up-Front and Basic) is also available under the DANTES Distance Learning Program.

For Employers

Cleveland Institute of Electronics 1776 E. 17th Street Cleveland, Ohio 44114-3679 Visit Our Web-Site: www.cie-wc.edu

A School of Thousands. A Class of One. Since 1934. YES! Please send me a catalog.

State:

Zip:

Name:

Address:

City:

Phone Number:

Check Box for a Bulletin on Military Education Benefits:

☐ VA Benefits ☐ DANTES Benefits

July 1999, Popular Electronics

That can be accomplished by aligning a satellite-TV antenna's position rotor as a vertical (elevation) rotor, as described in an article on The SETI League's Web site.

(Additional information on mounting SETI antennas

can be found in the "Antennas and Feedhorns" chapter of The SETI League Technical Manual.)

The Feedhorn. When radio waves strike a dish antenna, the parabolic shape of its reflector directs all the energy to a single point—called its focus or focal point—out in front of the dish. The purpose of the feedhorn, which is mounted at the focus facing the reflector, is to scoop up all that energy and route it to the low-noise amplifier (LNA) and receiver for processing.

The most common feedhorn for amateur SETI use is a metal pipe, closed off at the end farthest from the dish, forming a shorted cylindrical waveguide. The horn contains a small metallic probe (connected to the center pin of a coaxial connector) that is used to collect the energy and channel it to the LNA. The horn might be surrounded by a metal ring, which serves to improve the efficiency of energy collection from the dish surface or to block interference from entering the feed from beyond the periphery of the dish (as described in yet another SETI League Web site article).

The chief drawback of the cylindrical waveguide feedhorn is that its large physical size actually blocks a part of the dish surface from the "view" of incoming signals, thereby reducing the effective size (hence, the gain) of the parabolic antenna. That signal loss due to blockage is most severe for small dishes, but is almost negligible at the popular 1.3- to 1.7-GHz SETI frequencies when the dish diameter exceeds about four meters.

An alternative to the cylindrical waveguide feedhorn is the helical feed, which consists of about three turns of heavy-gauge wire wound into a corkscrew shape with a circumference of one wavelength at the operating frequency, and a spacing between turns of a quarter



High-end microwave scanning receivers (typified by the Icom models R-7000, R-7100, and R-8500, as well as the AOR 3000, 5000, and 7000) are multi-mode receivers capable of receiving AM, FM, CW, SSB, and sometimes video and digital modes

wavelength. A helix feed doesn't block the aperture of the dish to the extent that the waveguide horn does, but it is more prone to interference from signals off to the side of the antenna. Both helix and waveguide feedhorn designs have been used successfully by SETI League members.

(Additional information on various SETI antenna feeds, along with vendor links, can be found in the "Antennas and Feedhorns" chapter of *The SETI League Technical Manual.*)

The Low-Noise Amplifier. The LNA, which is also sometimes called a preamplifier or preamp, is used to turn an impossibly weak signal into a merely ridiculously weak one. The critical parameters to consider in selecting an LNA are its frequency response, gain, and noise temperature.

Frequency response determines that portion of the electromagnetic spectrum over which a particular LNA will boost the received signal with minimum distortion or added noise. The LNA should be selected to have a frequency range consistent with your particular SETI station requirements. For example, C-band satellite-TV LNAs cover the portion of the spectrum ranging from 3.7 to 4.2 GHz; ergo, they are not suitable for use in SETI stations designed to monitor the 1.4-GHz hydrogen line.

Incorporated into some LNAs are filtering circuits that reduce the overall range of frequencies amplified; the filtering circuits can also help to reduce out-of-band interference.

Gain, which is measured in decibels (dB), indicates how much the LNA boosts the incoming signal. Although in many things "if a little is good, a lot is better," that's not the case for preamplifier gain. In fact, excessive LNA gain can actually reduce the sensitivity of a SETI receiver. The rule of thumb is that the

gain of the LNA should equal the sum of the microwave receiver's noise figure (in dB) plus the RF cable insertion loss (also in dB), plus an additional ten dB. For the average SETI station with a short coaxial cable between the LNA and the receiver, 20 dB of preamp gain is usually about right. If a very long or unusually lossy RF cable is used, a 30-dB gain LNA might be more appropriate.

Noise temperature is a measure of how much additional noise the LNA adds to your SETI system. Since any actual signal has to compete with a variety of natural and artificial noise sources, the lower the noise temperature, the better. The LNAs commonly used for amateur SETI typically have between 35 Kelvin and 100 Kelvin of internal noise. Noise is sometimes expressed not in Kelvins, but as noise figure (in dB) or noise factor (a unitless power ratio). (The SETI League provides a Microsoft Excel spreadsheet for conversion between these various noise units.) The noise temperature of an LNA can sometimes be reduced by thermally cooling it. (An additional spreadsheet allows vou to calculate the improvement achieved by lowering an LNA's ambient temperature.)

Many commercial LNAs are provided with a choice of coaxial input and output connectors. Most SETI League members prefer to standardize on the coax connector known as Type N, since that's the connector used on most feedhorns and microwave receivers. To minimize losses, the LNA should be mounted directly on the output connector of the antenna feedhorn, with the appropriate coaxial adapter (probably an N-type male-to-male barrel adapter).

An additional consideration is how to get the appropriate operating potential to the LNA. Most LNAs operate from a DC power supply, typically in the +12-volt DC range. Some designs require that the operatina voltage be applied via the center-conductor of the RF cable, and some LNA vendors aive vou a choice between internal and separate DC feed, DC feed via the transmission line The first generation of computer-controlled requires that the microwave receiver be designed to provide the voltage or that an accessory called a *DC Inserter* or *Bias Tee* be connected in the signal path

ahead of the receiver and tied in to an appropriate power source. Although that's the scheme commonly used to power antennamounted circuitry in commercial satellite-TV receivers, most SETI experimenters see direct DC feed through the coax as more of a problem than a cure, It's generally preferred that a separate DC cable be run outside to the LNA; the DC potential is then applied to the LNA from inside the SETI station, (Caution: It is extremely important that the polarity of voltage applied to the cable be double-checked, as reversing the positive and negative power-supply leads can damage the LNA.)

Although most commercial (and many home-built) LNAs are housed in metal enclosures to provide shielding against radio-frequency interference (RFI), few reside in weather-proof enclosures. To prevent damage from exposure to the elements, I like to put my LNAs in Tupperware sandwich plastic boxes. It is necessary to drill or punch holes in the plastic for the input coax adapter, output cable, and power wiring. Be sure to seal the openings with room-temperature vulcanizing (RTV) silicon rubber (which can be purchased from most any hardware store).

(Information on various commercial LNAs available in kit form or fully assembled, along with vendor links, can be found in the "Preamplifiers and Filters" chapter of The SETI League Technical Manual. For the experienced microwave experimenter, schematics, component-selection criteria. and do-it-vourself information are also provided.)

The RF Cable. The most common SETI station configuration places the



receivers, which were prone to RFI generated by the computer itself, were built on ISA cards, and plugged directly into one of the vacant slots on the scanning receivers—typified by motherboard of a personal computer.

microwave receiver, signal-analysis computer, and related accessories inside the house, with the antenna and LNA mounted outside some distance away. An RF cable—usually coaxial (i.e., "coax" cable), preferably those with low loss at radio (specifically microwave) frequencies is—used to link the two halves of a SETL station.

The stuff used for cable TV is cheap (pennies per meter), but pretty lossy in the 1.4- to 1.7-GHz region of the spectrum typically used for amateur SETI. The kind used for, say, CB radio antennas is a little better, but a bit more costly, If you have a local RadioShack or similar store, you can probably find what they call low-loss coax. Low-loss coax is larger (perhaps 1 cm diameter) than the CB or TV type, costs maybe a dollar or more per meter, and may go under such part numbers as Belden 9913, RG-8 Polyfoam, etc. It may take special connectors—called Type N—which require some experience to properly install.


For any type of coax, the longer the run, the lossier. So try to keep your antennas near the radio room. If that's not practical, there are several things that can be done: Use more gain in the preamp (to boost the weak signal before it suffers cable loss), mount the whole receiver or just the downconverter outside on the dish (pumping a lower frequency through the cable is more efficient), or use specialized cables such as hardline or Andrew Heliax (which can cost upwards of tens of dollars per meter).

The Microwave Receiver. The microwave receiver takes a small, selected portion of the radio spectrum and converts it to audio for signal analysis. Selection of the appropriate receiver leaves more to the discretion of the experimenter than any other portion of the amateur SETI system. Four distinct options present themselves. In descending order of cost, they are:

- High-end microwave the Icom models R-7000, R-7100, and R-8500, as well as the AOR 3000, 5000, and 7000—are multimode receivers capable of receiving AM, FM, CW, SSB, and sometimes video and digital modes. Various IF bandwidths are usually available, and these receivers are normally programmable to scan a selected range of frequencies. They typically tune from a few hundred kHz all the way up to about 2 GHz, which actually exceeds our SETI needs. Prices are likely to start around \$2000 US, making the receivers as expensive as all other portions of an amateur SETI station combined.
- radio-tele-Modified scope receivers. One of the very few vendors of commercial radioastronomy receivers for the amateur market is Radio Astronomy Supplies of Roswell, GA, USA. Their microwave receivers, which are designed specifically for continuum radio astronomy (that is, searching for natural astrophysical phenomena) can sometimes be modified for SETI use. Such modifications generally require considerable electronics expertise, but offer the ultimate in performance. As this is being written, Radio Astronomy Supplies reports being hard at work developing a dedicated SETI receiver, named Seeker 2000, which is slated to sell in the \$1200 (US) range.
- Computer-controlled receivers. The first generation were built on ISA cards and plugged directly into one of the vacant slots on the motherboard of a personal computer. The units were prone to RFI generated by the computer itself. Later units, like the Icom PRC1000 and WinRadio 1500e, are separate boxes that plug into a computer via a serial, parallel, or USB port. They have many of the features offered by high-end microwave scanning receivers, but 35

since they rely on a companion computer for digital control, they typically cost half as much.

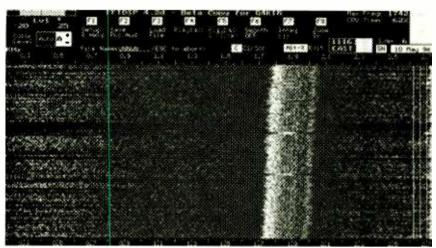
Downconverter/receiver combinations are available to down-shift selected portions of the microwave spectrum for reception via a shortwave or VHF ham-radio receiver. Popular units are available from Down East Microwave in the US, and VHF Communications in Europe. Downconverters are appealing for those who already own a high-performance communications receiver, which unfortunately doesn't tune to the SFTI frequency of interest. Downconverters cost about half as much as the computer-controlled receivers, but require the user to couple them to an existing receiver.



Downconverter/receiver combinations are available to down-shift selected portions of the microwave spectrum for reception via a shortwave or VHF ham-radio receiver.

Whichever receiver scheme is selected, present practice suggests operating it in single sideband mode (either upper sideband or lower sideband) and leaving it fixed-tuned, rather than scanning it across the spectrum. The reason for avoiding frequency scanning is that the Earth is turning the antenna continually, so that the spatial dimension of the observation is always changing. Only by holding frequency constant for at least one rotational period of the Earth (i.e., one day) can we avoid the problem of "too many variables."

The bandwidth of the receiver's audio stages will typically be the limiting factor, as far as instantaneous frequency span is concerned. Many SSB receivers cover as little as 3 kHz of spectrum at a time, which is an inefficient way to search for ETI.



To accomplish their objective—to reach farther and farther out into space in the hopes of contacting intelligent life forms—SETI stations use digital signal processing. Shown here is an example of the first candidate signal received by The SETI League in May of 1996, which turned out to be interference from a classified military satellite.

Advanced SETI experimenters sometimes modify their receivers for up to 22 kHz of instantaneous IF and audio bandwidth, while custombuilt receivers can cover from several hundred kHz to a few MHz of the spectrum at a time.

(Information on various commercial and kit receivers, recommended modifications, and vendor contact information can be found in the "Receivers and Converters" chapter of The SETI League Technical Manual.)

The Computer. Even the simplest of today's personal computers is thousands of times more powerful than the ones NASA used to put men on the moon. Of course, the objective of SETI is not to reach the moon, but rather to reach much farther out into space for intelligently generated signals. To do so, a technique known as digital signal processing (DSP) is used.

The first step in the DSP process is to feed the receiver's audio output into the computer in a form (i.e., binary data) that the computer can recognize. An analog-to-digital converter (ADC) is required to accomplish that task; the ADC of choice for amateur SETI is the PC sound card. Just about any SoundBlaster-compatible audio card will work with The SETI League's signal analysis software. The cards sample an audio waveform 44,000 times per second. One of the rules of information theory is

that to digitize a signal, it must be sampled no less than twice for every cycle at its highest frequency. With 44-ksps (kilo-samples per second) sound cards, it's possible to digitize and analyze audio components out of our receiver up to 22 kHz in frequency—a rather narrow bandwidth that even a 486 computer can analyze in real time with excellent resolution. The typical DSP program chops the received audio band into 2048 individual channels, each about 10 Hz wide, analyzing and displaying all those channels simultaneously, in real time. Thus, the computer turns the SETI station into a 2048-channel receiver.

The required software, developed by SETI League members, typically runs under the Microsoft DOS or Windows operating systems. It is shareware, offered at low or no cost to all participating SETI League members via the software pages of The SETI League Web site. Its job is to identify signals that exhibit the hallmarks of artificiality—characteristics that distinguish intelligently generated signals from natural phenomena—and then to help determine whether those characteristics might have come from some terrestrial source. Our civilization pollutes its own radio environment, so we need to sift through any detected signals rather thoroughly in order to rule out manmade interference from our own transmitters, aircraft, spacecraft,

(Continued on page 79)



here are those who would say that the wireless communications hobby has gone the way of the dinosaur—and perhaps they're right ... from a particular point of view, that is. No one would dispute that the ranks of ham radio enthusiasts and DXers have been on the decline for some time now. Even so, there are still plenty of communications enthusiasts out there searching for simple low-power FM transmitters. This article, in catering to that all but forgotten segment of the electronics hobby, presents a number of RF transmission circuits with which the hobbyist can experiment. All of the circuits—which are composed of readily available components, powered from sources ranging from 3 to 9 volts, and capable of covering dis-

Build one or more of these elementary FM transmitters and learn how simple it is to convey intelligence from one point to another.

NEWTON C. BRAGA

tances up to half a mile—are tolerant of modifications, such as increasing the power or altering the frequency band or the modulation signal used.

One-Transistor FM Transmitter. Our first transmitter circuit (see Fig. 1), which is built around a single transistor, is probably the simplest of its kind. The signal transmitted by that circuit can be picked up by any FM receiver within 150 feet or less of the transmitter. The circuit, which offers excellent performance, is ideally suited to wireless microphone applications. As the Fig. 1 circuit lacks an audio amplifier stage, it's necessary to speak directly into MIC1.

Inductor L1 is a hand-wound, aircore coil comprised of 4 turns of 18 to 22 AWG enameled wire wound on a 1-cm form. The number of turns comprising L1 can be varied in order to produce a circuit that can output signals in the high VHF band (2 or 3 turns) or the low band between 50 and 80 MHz (5 to 7 turns). Operating in the low VHF band, the signal from the transmit- 37

Fig. 1. The output of this One-Transistor FM Transmitter circuit, which can be picked up by any FM receiver within 150 feet or less of the transmitter, offers excellent performance and is ideally suited to wireless microphone applications.

ter can be picked up on any VHF TV channel between 2 and 6.

Capacitor C6 can be any trimmer with a value ranging from 20 to 40 pF. The transmitter, as shown, can be powered from a 3- to 6-volt source. However, if greater output power is desired, the circuit can be driven from a 9-volt battery—in that case, the value of R4 must be increased to 120 ohms. The antenna is little more than a 4- to 15-inch length of bare wire, connected to the second turn of L1. The wire antenna can be replaced by a telescoping antenna.

To use the circuit, simply tune your receiver to a free point on the FM band. Adjust C5 until you hear

the signal from your FM transmitter. Speak near the microphone to test the sound reproduction. If carrying the transmitter to a position far from the receiver causes the signal to disappear, you've probably tuned a spurious signal or harmonic frequency. In that case, readjust the circuit and try again.

Two-Transistor FM Transmitter.

Our next transmitter, see Fig. 2, is nearly identical to the previous circuit, except that an extra transistor has been added to the mix and a couple of resistor/capacitor values have been altered to accommodate the new circuit configuration. The inclusion of a single transistor in

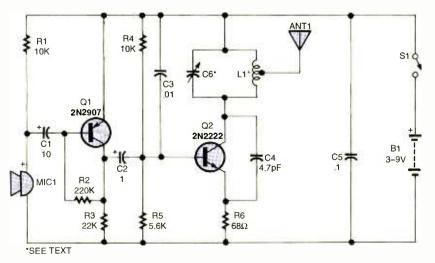


Fig. 2. The Two-Transistor FM Transmitter is nearly identical to the previous circuit, except that an extra transistor has been added to the mix and a couple of resistor/capacitor values have been altered to accommodate the new circuit configuration.

PARTS LIST FOR THE ONE-TRANSISTOR FM TRANSMITTER (Fig. 1)

RESISTORS

(All resistors are 1/4-watt, 5% units.)

R1, R2-10,000-ohm

R3---5600-ohm

R4-68-ohm

CAPACITORS

C1-47-µF ceramic-disc or metal-film

C2-0.01-µF ceramic-disc

C3-4.7-pF ceramic-disc

C4-0.1-µF, ceramic-disc

C5-Trimmer capacitor, see text

ADDITIONAL PARTS AND MATERIALS

Q1—2N2222, BF494, etc., or equivalent, general-purpose NPN silicon transistor

L1-See text

ANT1-See text

MIC1—Electret microphone

S1-SPST toggle or slide switch

B1-3- to 6-volt power source

the microphone circuit increases the circuit's sensitivity to signals that are picked up by the microphone.

Low-volume conversations, bird songs, and natural sounds can be

PARTS LIST FOR THE TWO-TRANSISTOR FM TRANSMITTER (Fig. 2)

SEMICONDUCTORS

Q1—2N2907 general-purpose PNP silicon transistor

Q2—2N2222 general-purpose NPN silicon transistor

RESISTORS

(All resistors are 1/4-watt, 5% units.)

R1, R4—10,000-ohm

R2-220,000-ohm

R3-22,000-ohm

R5-5600-ohm

R6--68-ohm

CAPACITORS

C1-10-µF, 16-WVDC, electrolytic

C2—1-µF, metal-film or electrolytic

C3-0.01-µF, ceramic-disc

C4-4.7-pF, ceramic-disc

C5—0.1-µF, ceramic-disc

C6-Trimmer capacitor, see text

ADDITIONAL PARTS AND MATERIALS

L1---See text

ANT1—See text

MIC1—Electret microphone

S1—SPST toggle or slide switch

B1-3- to 9-volt power source, see text

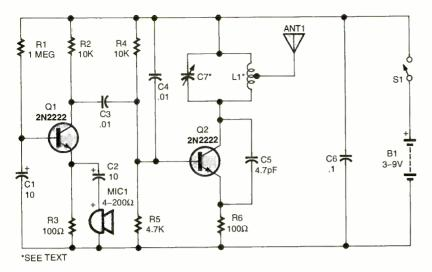


Fig. 3. The Low-Impedance Transmitter, using a telephone receiver pick-up coil (which does not load down the phone line), can be used to intercept telephone conversations without being discovered.

picked up and transmitted to a common FM receiver placed as far as 150 feet from the transmitter. The microphone itself can be placed at the focal point of a parabolic reflector, making it ideally suited to picking up very weak sounds emanating from a single direction. Such a circuit might find application in surveillance operations.

Inductor L1 and antenna ANT1 in the Fig. 2 circuit are identical to the coil and antenna used in the Fig. 1 circuit, and like the Fig. 1 circuit this one can be powered from 3- to 6-volt sources with no modifications to the circuit. In order to operate the Fig. 2 circuit from a 9-volt source, the value of R1 must be changed to 120 ohms. That modification allows the output of this circuit to be picked up at distances of up to 600 feet when operating in an open field. The transmission range diminishes considerably when the transmitter is operated

PARTS LIST FOR THE LOW-IMPEDANCE TRANSMITTER (Fig. 3)

RESISTORS

(All resistors are 1/4-watt, 5% units.)

R1-1-megohm

R2, R4-10,000-ohm

R3, R6-100-ohm

R5-4700-ohm

CAPACITORS

C1, C2—10-μF, 12-WVDC, electrolytic C3—0.01-μF, ceramic-disc or metal-film

C4-0.01-µF, ceramic-disc

C5-4.7-pF, ceramic-disc

C6-0.1-µF, ceramic-disc

C7—Trimmer capacitor, see text

ADDITIONAL PARTS AND MATERIALS

Q1, Q2—2N2222 general-purpose NPN silicon transistor

L1-See text

ANT1—See text

MIC1—1- to 2-inch loudspeaker or lowimpedance transducer, see text

S1—SPST toggle or slide switch

B1-3- to 9-volt source, see text

from within a closed solid structure, such as a brick or metal edifice. Tuning for this circuit is accomplished as it was for the previous transmitter.

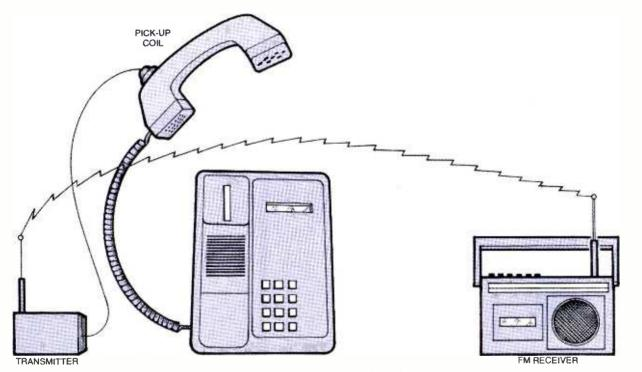


Fig. 4. Using a telephone pick-up coil and the Low-Impedance Transmitter, as depicted here, phone conversations can be heard at a remote location through any FM receiver.

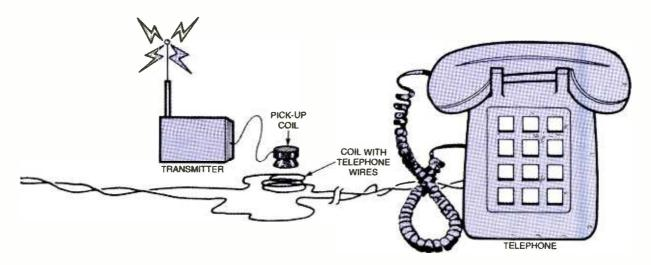


Fig. 5. The telephone pick-up coilltransmitter combination is sensitive enough that it can be used to inductively snare conversation from a coiled section of telephone line.

To use the Fig. 2 circuit in spying applications, place the transmitter far from metal objects, such that the microphone has an unobstructed "view" of the area that is being monitored.

Low-Impedance Transmitter. The third circuit (see Fig. 3) is designed to use a low-impedance transducer as the pick-up device. The transmission range for this circuit is the same as for the two previous transmitters, but offers some advantages over the prior circuits. One of the advantages is that a small low-impedance speaker can be used as a microphone. In addition, with a telephone pick-up coil attached to

the telephone receiver (as shown in Fig. 4), the conversation can be fed to a receiver placed several feet away. The pick-up coil can also be coupled to the telephone line in the manner illustrated in Fig. 5, allowing you to intercept telephone conversations without being discovered. Since there is no direct connection to the telephone line with that arrangement, the transmitter won't have a loading effect on the phone line.

When coupling the circuit to the telephone line in the manner outlined here, the telephone feed (the wire cable that connects to the telephone base) must also be coiled, as illustrated in Fig. 5. While the pick-up

coil can be purchased from almost any electronic parts dealer, a homebrew unit can be manufactured by winding 1000 to 5000 turns of 30 or 31 AWG enameled wire on a small ferrite rod. Inductor L1 in this circuit is the same as described in the previous circuits. And like the other transmitter circuits, this one can be powered from a 3- to 9-volt source, with the 9-volt power source requiring that R6

PARTS LIST FOR THE TONE TRANSMITTER (Fig. 6)

SEMICONDUCTORS

IC1—555 oscillator/timer, integrated circuit

Q1—2N2222 general-purpose NPN silicon transistor

RESISTORS

(All resistors are 1/4-watt, 5% units.)

R1-47,000-ohm

R2, R3—10,000-ohm

R4-5600-ohm

R5---68-ohm

CAPACITORS

C1—0.022- to 0.1-µF, ceramic-disc or metal-film

C2, C3—0.01-μF, ceramic-disc or metal-film

C4-0.0047-µF ceramic-disc

C5-4.7-pF, ceramic-disc

C6-0.1-µF, ceramic-disc

C7—Trimmer capacitor, see text

ADDITIONAL PARTS AND MATERIALS

L1—See text ANT1—See text

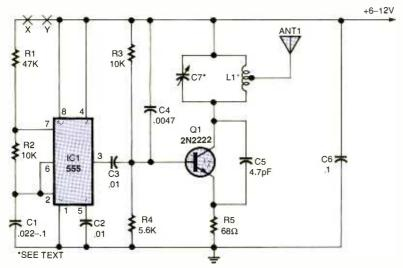


Fig. 6. The Tone Transmitter can be used as part of a wireless alarm, Morse-code practice circuit, or as part of a wireless annunciator (using an appropriate sensor).

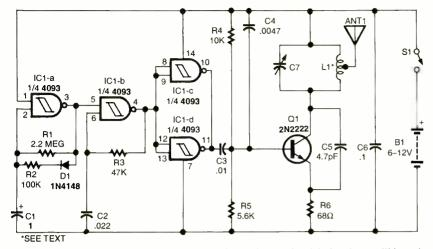


Fig. 7. The Beep Transmitter outputs intermittent beeps that can be picked up by any FM receiver within its coverage range.

be replaced by a 120-ohm resistor. Also like the previous circuits, this one is tuned via a variable capacitor (C7).

If the received signal saturates the transmitter, causing it to output distortion-rich audio, it may be necessary to alter the value of R3, which can range from 22 ohms to 220 ohms.

Tone Transmitter. The Tone Transmitter circuit shown in Fig. 6 can be used as part of a wireless alarm, Morse-code practice circuit, or as part of a wireless annunciator (usina an appropriate sensor). Wired to a trap, the circuit can be used to alert you when the trap is sprung. For example, to use the circuit as a remote temperature or light sensor, replace R1 with a light-dependent resistor (LDR), or a negative-temperature coefficient (NTC) thermistor. Regardless of the type of sensor selected, it should have the nominal resistance of between 10k and 100k. In such an arrangement, the frequency of the output signal depends on the amount of light striking the LDR or the temperature sensed by the thermistor. The sensor can be connected in the circuit at points X and Y.

The output frequency of the transmitter can be determined by connecting a frequency-counter to the output of an FM receiver. The circuit generates an FM signal that's modulated by an audio tone whose frequency is determined by R1, R2, and C1. Inductor L1 is the same used in the other transmitters,

with circuit tuning accomplished in the same manner.

The Tone Transmitter has a range of between 150 and 600 feet in an open field when the circuit is powered from 4 AA-cells. The circuit's output power can be increased (in order to provide greater transmission coverage) by powering the circuit from 9- or 12-volt DC supply. To reconfigure the circuit for 9-volt operation, replace R5, a 68-ohm resistor, with a 120-ohm unit. If 12volt operation is desired, replace Q1, a 2N2222 general-purpose NPN transistor, with a 2N2218. Those alterations allow the circuit to transmit over distances of up to a mile in an open field.

Caution: The FCC forbids operation of high-powered versions of a circuit like this one within city limits, where the signals can cause interference in emergency or other communications, FM receivers, and VHF TV.

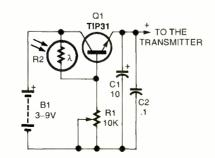


Fig. 8. This simple Light-Activation Circuit can be added to any of the transmitters, except those powered from 12-volt sources, allowing the transmitters to turn on whenever the light level detected by R2 dips below the threshold set by potentiometer R1.

PARTS LIST FOR THE BEEP TRANSMITTER (Fig. 7)

SEMICONDUCTORS

IC1—4093 CMOS quad 2-input NAND Schmitt trigger, integrated circuit

Q1—2N2222 general-purpose NPN silicon transistor

D1—1N4148 general-purpose, small-signal, silicon diode

RESISTORS

(All resistors are 1/4-watt, 5% units.)

R1-2.2-megohm

R2-100,000-ohm

R3—47,000-ohm

R4---10,000-ohm

R5---5600-ohm

R6---68-ohm

CAPACITORS

C1-1-µF, 16-WVDC, electrolytic

C2—0.022-μF, ceramic-disc or metal-film

C3—0.01-µF, ceramic-disc or metal-film

C4-0.0047-µF, ceramic-disc

C5—4.7-pF, ceramic-disc

C6—0.1-µF, ceramic-disc

C7—Trimmer capacitor, see text

ADDITIONAL PARTS AND MATERIALS

L1-See text

S1—SPST toggle or slide switch

B1-6- to 12-volt power source, see text

Beep Transmitter. The circuit shown in Fig. 7 transmits intermittent beeps to a remote FM receiver. The pitch of the transmitted tones and the interval between beeps can be altered according to the application. Resistor R3, which can range between 10k and 100k, determines the pitch of the tone, while the beep interval is determined by R1,

PARTS LIST FOR THE LIGHT-ACTIVATION CIRCUIT (Fig. 8)

RESISTORS

R1—10.000-ohm trimmer potentiometer

R2—Light-dependent resistor

CAPACITORS

C1-10-µF, 16-WVDC, electrolytic

C2-0.1-µF, ceramic-disc capacitor

ADDITIONAL PARTS AND MATERIALS

Q1—TIP31 NPN silicon power transistor

B1—3- to 9-volt power source (see text)

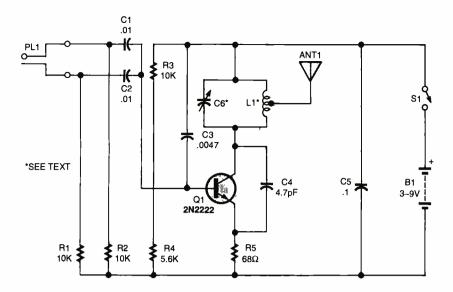


Fig. 9. This CD-Player/Multimedia Transmitter allows audio signals from a PC or CD player to be sent to your FM sound system for reproduction through the system's loudspeakers without the need for interconnecting wires.

whose value can range between 100k and 10 megohms.

The Beep Transmitter can be used in a game named "Fox Hunt." The transmitter is the fox and the hunters are those using receivers to locate the fox by the transmitted signal.

To increase the transmitter's coverage area, make the same modifications described for the Fig. 4 circuit. The circuit, when operated from a 12-volt supply, should be used only in an open field, far from radio receivers, so as not to interfere with their reception.

Light-Activation Circuit. The simple circuit shown in Fig. 8 can be added to any of the transmitter circuits, except those powered from 12-volt supplies, allowing the transmitters to turn on whenever light level detected by R2 (an LDR) dips below the threshold set by potentiometer R1.

CD-Player/Multimedia Transmitter.

The circuit shown in Fig. 9 allows audio signals from a PC or CD player to be sent to your FM sound system for reproduction through the system's loudspeakers without the need for interconnecting wires. The circuit is monophonic, so the left and right channel audio signals are mixed in the transmitter circuit before being output to the antenna (ANT1) as shown in Fig. 9. As there is no multiplexing of the signals, the receiver can't reconstitute the left and right stereo channels.

The circuit can be powered from a 3- to 9-volt power supply. For 3- to 6-volt operation, no changes are necessary, but for 9-volt operation, the value of R4 must be increased to 120 ohms.

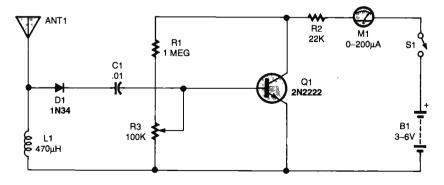


Fig. 10. The Field-Strength Meter can be used to indicate the strength of the signals output by any of our transmitters.

PARTS LIST FOR THE CD-PLAYER/MULTIMEDIA TRANSMITTER (Fig. 9)

RESISTORS

(All resistors are 1/4-watt, 5% units.) R1-R3--10,000-ohm R4--5600-ohm

R5---68-ohm

CAPACITORS

C1, C2-0.01-µF, ceramic-disc or metal-film

C3-0.0047-u.F. ceramic-disc

C4-4.7-pF, ceramic-disc C5-0.1-µF, ceramic-disc

C6-Trimmer capacitor, see text

ADDITIONAL PARTS AND MATERIALS

O1-2N2222 general-purpose NPN silicon transistor

L1-See text

ANT1-See text

PL1—Stereo plug

S1—SPST toggle or slide switch

B1-3- to 9-volt power source, see text

Field-Strength Meter. Our final circuit, see Fig. 10, is a useful little circuit that can be used to indicate the strength of the signals output by any of the transmitters that we looked at here.

PARTS LIST FOR THE FIELD STRENGTH METER (Fig. 10)

SEMICONDUCTORS

Q1-2N2222 general-purpose NPN silicon transistor D1-1N34 or 1N60 or similar germanium diode

RESISTORS

(All fixed resistors are 1/4-watt, 5% units.)

R1-1-megohm

R2-22,000-ohm

R3-100.000-ohm, trimmer

potentiometer

ADDITIONAL PARTS AND MATERIALS

C1-0.01-µF, ceramic-disc capacitor

L1-470-µH coil

ANT1-See text

M1-0-200-µA meter

S1-SPST toggle or slide switch

B1-3- to 6-volt power source (see text)

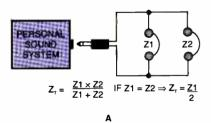
Potentiometer R3 (a 100k unit) is used to adjust the sensitivity of the circuit, by biasing the transistor near the point of conduction. The antenna (ANT1) is nothing more than a 5to 20-inch length of wire.

SOUND PARTNER

This simple circuit allows you to connect a second set of headphones to your portable personal-sound system without concern that doing so could destroy the unit's output drivers.

NEWTON C. BRAGA

n these times, it's not unusual to see people listening to personal radios, cassettes, or even CD players through a set of headphones while walking, or while riding on buses or trains. Those devices are just fine for the individual. But what about those times when you find yourself traveling with a companion with whom you'd like to share a particularly memorable cut from a tape or CD, or a song on the radio? Of course, you could plug a dualheadphone adapter into your audio device, allowing you to con-



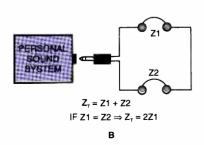


Fig. 1. Dual-headphone adapters (as shown in A) simply tie the two sets of headphones in parallel. If the two headphones are series connected to the personal sound system (as shown in B), the increased impedance produces power losses and possibly distortion.

nect two headphones.

At first glance taking that route might seem the ideal solution, but there is an unforeseen downside. Such adapters simply (as shown in Fig. 1A) tie the two sets of headphones in parallel. That reduces by half the total impedance seen by the output driver of your personal sound system and places unnecessary strain on the sound system's output circuits. And that, in turn, could lead to overheating and other problems that could possibly cause irreversible damage. Even if connecting the adapter and a second headphone doesn't completely destroy the unit's output driver, the loading effect is sure to severely distort the output audio to a point where it's almost unintelligible. Alternatively, if the two headphones are series connected to the personal sound system (as shown in Fig. 1B), the increased (doubled) impedance produces power losses and could possibly severely distort the output signal.

Enter the Sound Partner—a small low-power audio amplifier designed to provide sufficient output current to drive a second set of headphones without distorting the output audio or loading the unit's output driver. The Sound Partner, based on National Semiconductor's LM386 low-power audio amplifier and powered from 4 AA-cell batteries (i.e., a 6-volt source), can output up to 100 mW.

A Little Background. The Sound Partner, as shown in Fig. 2, is extremely easy to use. You simply connect it to the headphone jack of your personal sound system and then connect two headphones to the Sound Partner. Note from Fig. 2

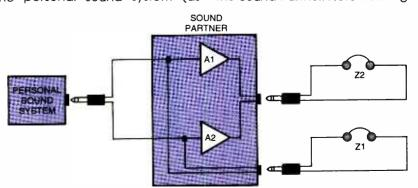


Fig. 2. The Sound Partner is configured such that audio from a personal sound system is fed to the headphones connected to J1 without modification, while the same two-channel audio is fed to a pair of amplifiers, which provide two-channel audio to a second set of headphones.

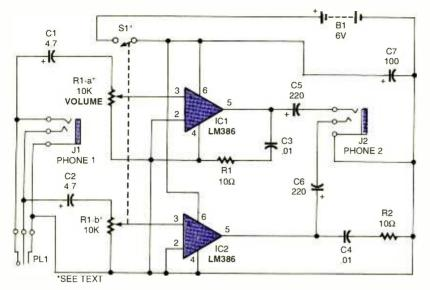


Fig. 3. The Sound Partner, which is built around a pair of LM386 low-power audio amplifiers (IC1 and IC2), can be used with headphones with impedances ranging from 16 to 100 ohms.

that audio from the personal sound system is fed to the input of the Sound Partner, where the signal is split into distinct and separate left and right channel signals that divide along two paths. In the first path (going to the first set of headphones), the unaffected signal is applied to Z1. In the second path, the left and right channel audio is applied to a pair of low-power amplifiers. Because the two amplifiers have a very high impedance, the Sound Partner offers no loading to the personal sound system.

How It Works. A schematic diaaram of the Sound Partner is shown in Fig. 3. The circuit, built around a pair of low-cost LM386 low-power audio amplifiers (IC1 and IC2), can be used with common headphones with impedances ranging from 16 to 100 ohms.

The audio from the portable sound system is routed though PL1 (a stereo phone plug) to the Sound Partner, where the stereo signal is broken down into its left and right channel components. The stereo (the left and right channel) audio is AC coupled through a pair of 4.7μF capacitors (C1 and C2) to vol-UME CONTROL R1 (a 10k dual-ganged audio-taper potentiometer with a piggy-backed SPDT switch, S1). Capacitors C1 and C2 are used to prevent any DC from reaching the circuit. After signal level adjust-44 ment, the left- and right-channel

signals are fed to a pair of LM386 amplifiers, where the signal is ramped up to a level sufficient to drive a set of stereo headphones. The amplified outputs of IC1 and IC2 are routed through C5 and C6, respectively, to jack J2 and applied to the connected headphones.

Power for the Sound Partner is provided by a 6-volt power source. B1 (comprised of 4 AA-cell batteries). The source voltage is filtered by C7, a 100-µF electrolytic capacitor, to establish a relatively ripple-free power source for the Sound Partner.

Construction. There is nothing critical about the construction of the Sound Partner, so the circuit can be put together using any assembly method with which you are comfortable. The author's prototype of the circuit was assembled on a



Fig. 4. The author's prototype of the circuit was assembled on a printed-circuit board, measuring 1 % by 1 % inches. A full-size template of the author's board is shown here.

printed-circuit board, measuring 1 % 16 by 1 7/16 inches. A full-size template of the author's printed-circuit layout is shown in Fig. 4.

Once vou've obtained all of the components listed in the Parts List, construction can begin. If you intend to build the circuit on perfboard, using point-to-point wiring techniques, assemble the circuit using the schematic diagram (Fig. 3) as a guide. If you take a nonprinted-circuit approach to assembling the circuit, be sure to pay strict attention to the electrical orientation of the polarized components. For those who prefer the printed-circuit approach, assemble the Sound Partner's printed-circuit board guided by the parts-placement diagram shown in Fig. 5. Note that with the exception of the input and output jacks, the batteries and battery holder, and the VOLUME control (R1), all of the components mount to the printed-circuit board. The off-board components can be wired to the rest of the circuit using 22- or 24-gauge stranded wire. Note: If desired, separate components can be used in place of R1-a, R1-b, and S1. Once completed, the circuit can be housed in any plastic or other non-metallic enclosure, with the printed-circuit board fixed in position using a few (2 or 3) machine screws with nuts and washers. If the board is housed in a metallic enclosure, it is wise to mount the board on auarter-inch spacers to prevent shorting.

Prior to mounting the circuit board and off-board assembly into its enclosure, carefully drill holes at convenient locations in the enclosure wall(s) to accommodate the off-board components—\$1, J1, J2, PL1, B1 (along with its 4 AA-cell battery holder), and R1 (the volume control). Be careful when drilling holes in a plastic enclosure: Too much pressure can cause the plastic to crack.

Testing. Once the circuit has been completely assembled, check your work for the usual construction errors—solder bridges, misoriented or mispositioned (e.g., improperly located) components, etc. When you are satisfied that the circuit contains no construction errors, it is

(Continued on page 79)


<u> Popular Electronics`</u> **JULY 1999**

Paperback Books

GREAT BOOKS AT BUDGET PRICES


□ 100 RADIO HOOKUPS **--#7--\$3.00**

First published in May, 1923 this popular booklet went into reprint editions nine times. It is packed with circuits, theory, antenna installation and tips on consumer radio receivers that were popular in the early 1920's. Antique radio buffs and those inquisitive about the early days of radio will find this booklet an exciting, invaluable and excellent reference into the minds of earlyday radio listeners. Sorry, we cannot honor the original 25-cent cover price.



☐ GUIDE TO THE WORLD'S **RADIO STATIONS** -BP355---\$7.99

An easy-to-read guide for trhe casual listener and top notch QSL getter! The Guide is an essential reference work designed to steer the listener around the ever more complex radio bands. Listings cover world-wide shortwave stations with a special emphasis on international broadcasts in English. Medium and long-wave listings are also included for the US, Canada, European, Middle and Near East, and North Africa regions



pscieioxa

☐ THE INTERNET AND **WORLD WIDE WEB EXPLAINED** —BP403-\$7.99

Strip away the hype and mystery of the WWW and you'll be cruising on the information Superhighway! Understand the jargon used: ftp, protocols, TCP, hypertex, http, URL, home pages, threads, HTML, domains, FAQs, etc. Discover that e-mail is easy, fast and free! Learn how to guard against hackers and viruses. Develop friendships and "buddies" in Singapore, India, Cape Town, Peru-just about anywhere!



□ WIRELESS & **ELECTRICAL CYCLOPEDIA —ETT1--\$4.99**

A slice of history. This early electronics catalog was issued in 1918. It consists of 176 pages that document the early history of electricity, radio and electronics. It was the "bible" of the electrical experimenter of the period. Take a look at history and see how far we have come. And by the way, don't try to order any of the radio parts and receivers shown, it's very unlikely that it will be available.

Number of books ordered

ELECTRONIC TECHNOLOGY TODAY INC. P.O. BOX 240, Massapequa, NY 11762-0240

Name		
Address	State	Zip

SHIPPING CHARGES IN

\$0.01 to \$5.00	\$2.00
\$5.01 to \$10.00	\$3.00
\$10.01 to 20.00	\$4.00
\$20.01 to 30.00	\$5.00
\$30.01 to 40.00	\$6.00
\$40.01 to 50.00	\$7.00
\$50.01 and above	

SORRY No orders accepted outsid

e of USA & Canada	
Total price of merchandise\$\$ Shipping (see chart)\$\$	
Subtotal\$	
Sales Tax (NYS only)\$	
All payments must be in U.S. funds!	ETO

Features

- . 20 kHz real-time bandwith
- Fast 32 bit executable
- · Dual channel analysis
- High Resolution FFT
- Octave Analysis
- THD, THD+N, SNR measurements
- · Signal Generation
- . Triggering, Decimation
- Transfer Functions, Coherence
- . Time Series, Spectrum Phase, and 3-D Surface plots
- · Real-Time Recording and Post-Processing modes

Applications

- Distortion Analysis
- Frequency Response Testing
- Vibration Measurements
- · Acoustic Research

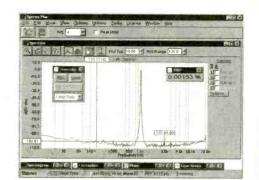
System Requirements

- 486 CPU or greater
- . 8 MB RAM minimum
- Win. 95, NT, or Win. 3.1 + Win.32s
- . Mouse and Math coprocessor
- 16 bit sound card

Sales: (360) 697-3472



24460 Mason Rd Poulsbo. WA 98370 a subsidiary of Sound Technology, Inc. Spectra Plus



Priced from \$299

(U.S. sales only - not for export/resale)

DOWNLOAD FREE 30 DAY TRIAL! www.spectraplus.com



FFT Spectral Analysis System

e-mail: pioneer@telebyte.com



ATTENTION DEALERS: WHOLESALE ONLY!

Fax: (360) 697-7717



BEST PRICES! FAST SERVICE SAME DAY SHIPPING






2 PIECE SETUPS: \$85°°

Latest Technology • Universal Combo's - Ask For Details CALL US LAST! LOWEST PRICES GUARANTEED!

TOLL FREE: 800-375-3682



FAX: 516-246-5634



Visit our web site! www.mouser.com

Subscribe, download, or view catalog online!

- Over 87,000 Products
- More than 145 Suppliers
- · Same Day Shipping
- No Minimum Order

800-992-9943

817-483-6828 Fax: 817-483-6899 catalog@mouser.com

958 North Main St., Mansfield, TX 76063

CIRCLE 165 ON FREE INFORMATION CARD

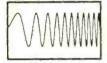
Any waveform you want!



New Features:

- ✓ 21.5 MHz
- ✓ .01 Hz steps
- multi-unit phaselock

Telulex Inc. model SG-100A



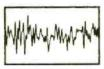
DC to 21.5 MHz linear and log sweeps



Pulse Generator



Int/Ext AM, SSB, Dualtone Gen.



Noise

Synthesized Signal Generator Clean sinewaves DC-21.5 MHz, .001% accuracy! .01 Hz steps. DC Offset. RS232 remote control.


Arbitrary Waveform Generator 40 Megasamples/Second. 32,768 points. 12 bit DAC

• Function Generator Ramps, Triangles, Exponentials & more to 2 MHz!

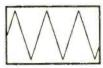
Pulse Generator Digital waveforms with adjustable duty cycle



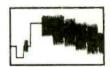
Int/Ext FM, PM, BPSK, Burst



Arbitrary Waveforms



Ramps, Triangles, Exponentials



Unlimited Possibilities!

Telulex Inc.

2455 Old Middlefield Way S Tel (650) 938-0240 http://www.Telulex.com

Mountain View, CA 94043

Fax (650) 938-0241

Email: sales@Telulex.com

CIRCLE 137 ON FREE INFORMATION CARD



JAN BK PRECISION

The 5300 Series, one of the world's finest digital multimeters. The best of the ASYC II Series, it has the best accuracy, a built-in counter, and displays AC voltage as resistive power or dB (impedance selectable), saving you the time of making the calculation. A careful examination of the performance features and user-conscious design will tell you that you hold a superior DMM in your hand, designed with measurement capability needed by users who demand the best.

MFG	MODEL	ACC'Y	LIST	SPECIAL PRICE
8&K 8&K 8&K	5360/MX53B 5380/MX55 5390/MX56B (resistive power of	0.1% 0.025% 0.025% on model #53	\$229.00 \$309.00 \$325.00 890/MX56B)	\$129.00 \$139.00 \$149.00

• meters made in France by Metrix for B&K, feature 50,000 count capabil-ity, bargraph, true RMS, mains disturbance indication, good transient protection, a wide temperature range, conform to IEC 1010 class 2 safety compliance and feature a 3 year warranty



Call, fax or email today for complete specs, a free B&K Precision catalog, and a copy of our 84 page test and measurement instrument catalog

8931 Brookville Rd * Silver Spring, MD, 20910 800-638-2020 * Fx 800-545-0058 * www.prodintl.com * sales@prodintl.com



No costly school. No commuting to class. The Original Home-Study course prepares you for the "FCC Commercial Radiotelephone License."This valuable license is your professional "ticket" to thousands of exciting jobs in Communications, Radio-TV, Microwave, Maritime, Radar, Avionics and more...even start your own business! You don't need a college degree to qualify, but you do need an FCC License.

No Need to Quit Your Job or Go To School This proven course is easy, fast and low cost! GUARANTEED PASS-You get your FCC License or money refunded. Send for FREE facts now. MAIL COUPON TODAY! Or, Call 1-800-932-4268 Ext. 240

COMMAND PRODUCTIONS

FCC LICENSE TRAINING, Dept. 240 P.O. Box 2824, San Francisco, CA 94126 Please rush FREE details immediately!

TE	ZIP
١	TE

www.unbound-tech.com

1-877-UNBOUND

Development Boards, Microcontrollers, Kits, Control and Measurement

Development, Prototype and Testing

- . ICM Vulcan Logic Trainer: Design and test digital circuits in minutes with this trainer and a breadboard. \$32
- JCM Advanced dig daughterboard \$39 . JCM Analog Trainer Use on its own, or to
- complement to the logic trainer, test analog circuits in minutes.
- UTI PIC-Micro Trainer: This system gives you the flexibility to test and experiment with micro based designs, includes a 64K-bit non-volatile E2 mem, and RS-232 and RS-485 drivers. \$129
- · UTI Control Trainer: Real world interface for the trainer series, with inputs and outputs for measurement and control, analog cond, relays. buffered dig I/O, and more.
- JCM Cybug1 kit, a great little robot kit for the hobbyist \$32
- · Prototyping breadboard to fit the above

Microcontroller Boards and Interfaces

These boards include voltage regulation, 64K-bit serial E², RS-232 and RS-485 drivers, interface with screw terminals and/or stackable expansion headers

- UTI-P76F: A flash PIC micro dev board \$169 • UTI-11A1: A 68HC11 based 58C \$49-500 Some interfaces available: \$49-\$99
 -4 and 8 channel analog zero and span cct

 - 8 SPDT relays with 2A contacts
 - 2A dual H-bridge for motors and solenoids Audio capture. 2-4 min of audio
 - Micro modem rates @ 2400 28.8
 - LCD, 2 line x 16 char, and 4 line x 20 char Ambient temperature and relative humidity
- UTI-t2CM-XXX-X: Non-volatile t2C memory boards (up to \$12Kb per board))

Serial Control and Measurement

- UTI-XX-232,485 Series: measure Inputs and trigger events over serial, uses simple ASCII \$99-\$299 protocol
- UTI-05-XXX: 0-5VDC 4-channel 8 bit A/D - UTI-DI-XXX: 0-30VDC 4 channel digital input.
- adjustable trigger level -UTI-OC-XXX: 8 channel open collector outputs, opt 5V pull-up, drive relays or
- solenoids UTI-RE-XXX: 4 SPDT relays w/ 2A contacts
- UTI-PM-XXX: 2 channel PWM output with two buffered digital outputs, good for motor
- control apps. opt H-bridge version.

 UTI-WM-XXX: amblent temperature and relative humidity. 8 bit resolution More available...
- . UTI- 232-485: Speak to an RS-485 device with your PC, extend 500' to other serial devices, or chain several UTI-XX-485 devices.

Other Exciting Products

- UTI-WC1: Serial CCD Camera. Board level. takes serial commands through RS-232 at up to 115K Baud, returns CCD data in various res. Great for pics and experimenting, PC S/W incl. \$249
 • UTI-SCL: WinCam.Live. Serial port based
- webcam system for your PC. \$499

 UTI-SCP: SecureCam Pro. Remote access surveil-
- lance camera, event trigger, motion detection. outdoor encl. available \$599
- UTI-ACC: Capture and play 2-4 min of audio.
- line level input, dry contact trigger \$129 UTI-MP-XXX: serial R\$232 radios, 900MHz narrow band RF, ch selectable, 1000' range outdoor, combine with our control and measure ment products for a telemetry system. \$519

* All prices in USS

oards (up to 512Kb per boardl) 539

**Shipping and handling not included

We also provide affordable electronic design, consulting, assembly, and product development.



UTI Unbound Technologies Inc. 1-877-UNBOUND (1-877-862-6863) #25-1725 30 Ave NE Calgary, Alberta, CANADA T2E 7P6 Tel: 403-291-0054 Fax: 403-291-0017

Payment by Cash, Chk, MO, COD Call us to receive details via fax, mail or email

Learn MICROCONTROLLERS EMBEDDED SYSTEMS and PROGRAMMING...

...with the AES learning system embedded control system. Extensive manuals guide you through your development project. All programming and hardware details explained. Complete schematics. Learn to program the LCD, keypad digital, analog, and serial I/O. for your applications

THREE MODELS AVAILABLE. Choose from an Intel 8051, Intel 8088, or Motorola 68HC11 based system. All models come with:

32K Byte ROM, 32K Byte RAM · 2 by 16 Liquid Crystal Display by 5 Keypad · Digital, Analog, and Serial I/O · Interrupts, timers, chip-selects · 26 pin expansion connector · Built-in Logic Probe · Power Supply (can also be battery operated) · Powerful ROM MONITOR to help you program · Connects to your PC for programming or data logging (cable included) · Assembly, BASIC, and C programming (varies with model) · Program disks with Cross Assembler and many, well documented, program examples · User's Manuals: cover all details (over 500 pages) · Completely assembled and ready to use · Source code for all drivers and MONITOR · Optional Text Book

Everything you need. From \$279. Money Back Guarantee

Call for Free Info Pack, or see WEB at http://www.aesmicro.com 714-550-8094, FAX 714-550-9941



Call 1-800 -730-3232

AES 575 ANTON BLVD., SUITE 300, COSTA MESA, CA 92626, USA

48

www.dalbani.com





Computer Cases Lexon®

Nickel Chassis with built in 250 power supplies 7 ATX Slots

7 AT Slots **FCC** Approved

F-Quick Cable

\$975

Gold Plated 3ft., 75Ω



Item # 17-7395

MAGNAVOX

Remote Control

Min. 5 pieces Controls 3 Units TV, VCR. Cable Box

Item # 82-1380

Item # 95-4025

RCA Video Tapes

Min. 10 pieces

6 Hours Hi-Fi Sound

Item # 50-1005

SONY PlayStation

Laser Pickup

Original Sony# KSM-440ACM

Item # 46-4720

GEMINI || Power Strip

25 Joules 6 Outlets

Item # 40-1755

Multimeters

6 Functions 19 Ranges 9V Battery Included

Item # 50-2895 Clearance

Aluminum frame Tool Case

Item# 50-1890 Black

\$7495

CALL TOLL FREE

e-mail: savings@dalbani.com

\$20.00 Minimum Order not including shipping & has



and handling

vhelle in the U.S.A. raii & Puello Rico. Up to 5 lbs anywh

SPECIAL SHIPPING RATE

CIRCLE 164 ON FREE INFORMATION CARD

Se Habla Español

C&S Sales

Look For Other Monthly Specials On Our Website

Excellence in Service

www.cs-sales.com

Power Supplies

Elenco Quad Power Supply

\$79.95



4 Fully Regulated DC Power Supplies in One Unit

Elenco DC Power Supply

Model SPL-603 \$79 95 3A 0-30VDC The SPL-603 is a solid-state DC power supply provid-

The SPL-odd is a solid-state UC power supply provid-ing the exact output voltage no matter what current you use. It contains one fully regulated power supply. The variable voltage is capable of delivering 0-30V at up to 3A. The output is precisely held to the desired output voltage by a special regulating circuit. Output fully protected from overload.

Elenco Power Supply Kit Model XP-720K

\$54.95 1 5VDC - 15VDC @ 1A -1.5VDC - -15 5VDC @ 3A 6.3VAC @ 1A & 12.6VAC center tapped @1A -

000. XP-720 Fully Assembled \$85



Miscellaneous

Elenco Model EP-50

Electronic Playground and Learning Center Contains Over 50 Experiments

\$19_95

Elenco Model XK-150

Digital/Analog Trainer

\$**89.**95

Ideal for Schools

Elenco Model MX-9300 Four Functions in One



Features:

- One instrument with four test and measuring systems:
- 1.3GHz Frequency Counter
- 2MHz Sweep Function Generator
- Digital Triple Power Supply 0-30V @ 3A, 15V @ 1A, 5V @2A

Generators & Counters

Elenco Sweep Function Generator w/ bullt-in frequency counter Model GF-8036



This sweep function generator with counter is an instrument capable of generating square, triangle, and sine waveforms, and TTL, CMOS pulse over a frequency range from 0.2Hz to 2MHz.

Elenco RF Generator with Counter (100kHz - 150kHz) Model SG-9500



Features internal AM mod. of 1kHz, RF output 100MV 35MHz. Audio output 1kHz @

\$225

(analog, w/o counter)

10 Function 1.3GHz Universal Counter

Elenco Model F-1300

Frequency .05Hz - 1.3GHz 3 Ranges
Period - Can read 60Hz to 80.000000 F=1/T
Totalize - Counts to 199, 999, 999
RPM - 3 to 2099994 RPM
Duty Cycle
Max/Min/AVG with Time
\$225

watch set 2 sec. to 100 hrs.

Timer - 2 sec. to 99 days Pulse Width - 0.1ms to 66666.6ms

B&K 20MHz Sweep/Function Generator with Frequency Counter Model 4040

O.2Hz to 20MHz
 AM & FM modulation
 Burst Operation
 External Frequency counter to 30MHz
 Linear and Log sweep

10MHz Model 4017 5MHz Model 4011



BK PRECISION

Multifunction Counter B&K Model 1875 10Hz - 2.5GHz

\$189 Ultra sensitive

synchronous detector bargraph and RF strength.

3 Channels

Measures Frequency, Period, Data Hold, Relative, Memory (min., max., average). High Sensitivity. Microprocessor

Elenco Handheld Universal Counter 10Hz - 2.8GHz Model F-2800





ment and RF signal strength bargraph. includes antenna. NiCad battery.

Kit Corner

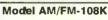
over 100 kits available

Model AK-870

Radio Control Car Kit

\$24.95

- Solderless 7 Functions
- Radio Control Transmitter Included



AM/FM Transisto Radio Kit w/ Stand \$29 95



Model AK-700

Pulse/Tone Telephone Kit



Elenco Digital / Analog Trainer

Model XK-700

Elenco's newest advanced Digital / Analog Trainer is specially designed for school projects. It is built on a single PC board for maximum reliability. It includes 5 built-in power supplies, a function generator w/ continuously sine, triangular and square waveforms, 1,560 tie point breadboard area. Tools and meter shown optional. (Mounted in a professional tool case made of reinforced metal).

XK-700 \$189.95 XK-700K - Kit \$159.95



Made in USA 15 DAY MONEY BACK GUARANTEE

Guaranteed Lowest Prices

UPS SHIPPING: 48 STATES 5% OTHERS CALL FOR DETAILS IL Residents add 8.25% Sales Tax

C&S SALES, INC.

150 W. CARPENTER AVENUE WHEELING, IL 60090 FAX: (847) 541-9904 (847) 541-0710 **2 YEAR FACTORY WARRANTY**

ICES SUBJECT TO CHANGE WITHOUT NOTICE

CIRCLE 32 ON FREE INFORMATION CARD

50

Excellence in Service

CALL OR WRITE FOR OUR FREE

64 PAGE CATALOG! (800) 445-3201

Digital Multimeters

Elenco LCR & DMM Model LCM-1950



12 Functions Freq. to 4MHz Inductance Capacitance and Much More

\$69

Elenco Model M-1740



\$39.95

- 11 Functions:
- Freq. to 20MHz
- Cap. to 20uF AC/DC Voltage
- AC/DC Current Beeper
- · Diode Test

Transistor Test . Meets UL-1244 safety specs Model M-2760 - \$24.95 (9 functions)

Fluke 79III



- Built-in frequency counter of voltage input from 1Hz to over
- Lo-Ohms range, a 400 range with Fluke's proprietary Zero Calibration, offers 0.01 reso-lution with increased noise

Series II (limited atv.) \$179

Fluke 87III



Features high performance AC/DC voltage and current measurement, frequency, duty cycle, resistance, conductance, and capacitance measurement.

Series II (limited qty.) \$289

Elenco Model LCR-1810



- Inductance 1µH to 20H Resistance .01Ω to 2000MΩ
- Temperature to 750°C · DC Volte 0 - 20V
- Signal Output Function
- Frequency up to 15MHz Diode/Audible Continuity
- 3 1/2 Digit Display

Elenco Model M-1005K



Digital Multimeter Kit

- 18 Ranges
- 3 1/2 Digit LCD
- Transistor Test Diode Test

M-1000B (Assembled)

\$14.95

Dual-Display LCR Meter w/ Stat Functions B&K Model 878



range Many features

with Q factor **High Accuracy**

B&K Model 5390



- **\$295**

- 50,000 Count 0.025% DCV True RMS, AC or AC+DC
- 0.07% ohms 100kHz AC Response
- TOURHZ AC Hesponse
 Autoranging, Bargraph
 with Zoom.
 Capacitance to 50,000µF
 Frequency, Duty Cycle,
 Pulse Width
 dB across 1Ω to 10kΩ
 Dishtybace Indicators

 Tourney

 Tourney

- Disturbance Indicator

Oscilloscopes

Free Dust Cover and 2 Probes



	-		
S-1325	25MHz	Dual Trace	\$325
S-1330	25MHz	Delayed Sweep	\$439
S-1340	40MHz	Dual Trace	\$475
S-1345	40MHz	Delayed Sweep	\$569
S-1360	60MHz	Delayed Sweep	\$749
S-1390	100MHz	Delayed Sweep	\$995

DIGITAL SCOPE SUPER SPECIALS

DIGITAL SCOPE SUPER SPECIALS					
DS-203	20MHz/10Ms/s Analog/Digital	\$69			
DS-303	40MHz/20Ms/s Analog/Digital	\$99			
DS-603	60MHz/20Ms/s Analog/Digital	\$129			

TEKK Radios

Both Models Available in Yellow, Blue & Black **Pro-Sport FRS Two-Way Radio** Model PRO-SPORT+

Talk up to 2 mlles!

Model PRO-SPORT

- 1/2 Watt Output, 14 Channels TX LED Indicator.
- Removable Belt Clip.
 Highly Water Resistant.
- Economy Type
 No License Required!

\$68.00 each or 2 for \$109.95



- Model PRO-SPORT + . 1/2 Wait Output, 14 Channels.
- . TX & RX LED/LCD Indicators
- · Large LCD Display.
- 38 Privacy (CTCSS) Tones. · Plus All Features of Pro-Sport

\$79.00 each or 2 for \$149.95



Elenco Technician Tool Kit

Model TK-1500

\$49.95

28 tools plus a DMM (M-1000B) contained in a large flexible tool case with a handle ideal for everyone on the go.



Guaranteed Lowest Prices

UPS SHIPPING: 48 STATES 5% OTHERS CALL FOR DETAILS Residents add 8 25% Sales Tax SEE US ON THE WEB

www.cs-sales.com



15 DAY MONEY BACK GUARANTEE **YEAR FACTORY WARRANTY**

LEADER

For Professionals Who Know The Difference

- Oscilloscopes
- Video Sync/Test Generators
- Waveform Monitors/Vectorscopes
- **▼** EFP/ENG Instruments
- RF Signal Level Meters
- Audio Generators & Meters
- Frequency Counters
- Meters & Bridges
- Power Supplies
- Function Generators
- RF Generators





Call, fax or email for your free test and measurement instrument catalog today! 800-638-2020 * Fax 800-545-0058 www.prodintl.com

DATA ACQUISITION & CONTROL
AFFORDABLE PLUG-IN BOARDS FOR PC'S ISA BUS

DIG100 Digital I/O ..

. \$ 39

82C55 PPI


. \$ 99

8 Channel 8-Bit

ANA100 Analog I/O ...

Test Instruments, Equipment, Tools & Supplies For Electronic Production, Maintenance & Service 8931 Brookville Road, Silver Spring, MD, 20910 * 800-638-2020 * Fax 800-545-0058

CIRCLE 143 ON FREE INFORMATION CARD





444 COLTON ROAD * COLUMBUS, OH 43207

FAX 614-497-9971

PHONE 614-491-0832

The Hack & Crack Bible Book & CD-ROM



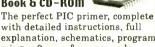
Everything you've always wanted to know about hacking, but everyone was afraid to publish. Only \$29.95!

Secrets of DSS Book & CD-ROM

Hundreds of channels, and you can't get them all...until now! Learn the secrets of DSS! Only \$29.95!



PIC Projects



Home Automation Book & CD-ROM

Control every appliance in your home from one central location...or even remotely! The local control module doesn't even require a computer! Only \$29.95!

Book & CD-ROM

with detailed instructions, full explanation, schematics, program ming software & source code. Only \$29.95!

Virtual Reality Book & CD-ROM

Ever want to just reach inside your computer and grab something? Learn how to construct and use your own VR interface devices! Do it like the pros! Only \$29.95!

- Free Energy \$19.95 Anti-Gravity \$19.95
- Home-Brew Lasers \$24.95 PlayStation Secrets \$29.95
- The Moon: NASA's Secrets! ... \$19.95

We accept the following:

Secrets of Free Cable Book & CD-ROM

From test chips and boxes to line traps for stopping the "magic bullet" -everything you need to know to enhance your cable viewing experience! Only \$29.95!

- Testa/High Voltage \$29.95
- Secrets of UFOs \$19.95 True Origins of Man..... \$29.95
- Earth-Mars Connection \$19.95







or visit us on the web @ http://www.worldwyde.com

WEB-TROM You'll "Bookmark" This Site!

B/W Board Camera with Infra-Red ONLY \$59

Part #VMCB-21 And that's not all!

Full-Sized, Full Feature DMM ONLY

Part #9300G Even includes the rubber boot

Hard Drive ONLY Slide Rack for 3.5" IDE **Drives** Part #RH-10C-IDE

removal of hard drives. Includes key-lock!

Allows for easy

Color Board Cameras with Audio Function ONLY \$144 Part #VM3010-A We also have grea deals on bullet (B/W & color) cameras. pinhole cameras (B/W & color), some with audio. Get specs, details & prices from our web site.

Electronic Soldering Station with Ceramic Heating Element, 3-Conductor Grounded Power Cord, 250-480°C (470-900°F) Fast Heating ONLY

Part #SR-976

Extra tip selection on our web site. Get all of the specifications and detailon these items

and thousands of other electronic components, test equipment, PCB supplies, computer parts, and much much more at

Secure on-line ordering, or by FAX, toll free, or snail mail. Please check our web site

for the latest prices.

Circuit Specialists, Inc. 800-528-1417/(602)464-2485

FAX (602)464-582

FA ELECTRONICS

Visit www.alfaelectronics.com for complete info Call 1-800-526-2532 for Order and Free Catalog

HIGH QUALITY TEST EQUIPMENT

DMM-895 (\$179,00); true rms, AC/DC (V.A), Q. 4433 bar graph, freq, capac., dBm, logic, diode DMM-23T (\$99.95): 41/2 digit, true rms, high resol (10μV, 10nA, 10mΩ), hFE, diode, contin.

DMM-20 (\$74.95): AC/DC (V, A), Freq, cont., Capac, Induct., Ω, hFE, diode, duty cycle DMM-122 (\$59.95): DC/AC(V,A), Ω, hFE, diode capacitance, freq, logic, continuity DMM-123 (\$44.95): DMM + capacitance,

DC/AC(V,A), Q, hFE, diode, continuity DMM-10 (\$19.95): 31/2 digit, DC/AC V, Ω, hFE, diode, signal output(+3V,-0.5Vsq.,50%duty)



LCR-24 (\$119.95): 0.1μH-200H, 0.1pF-2000μF, 0.01Ω-20MΩ, diode test. New Model.

LCR-131D (\$219.95): autorange, 0.1μH-10kH, 0.1pF-10mF, 1mΩ-10MΩ, Q Factor, serial/parallel, 120Hz/1kHz testing mode. 'C-1200 (\$129.95): 1.25GHz

Handheld, 8 digits display, 10ppr accurary, sensitivity 5mV (130-350MHz), 30mV (440MHz)

87-111 \$325.00 92B-111 \$1,445 96B-11 \$1,695 99B-111 \$2,095 105B \$2,495 123-111 \$1,130 \$555

\$740

867B

| CAP-15 (349.95): 3½ digit, 0.1pF-200mF, 9 Ranges, 0.1pF resolution zeto adjustment. | CAP-15 (349.95): 0.1μH-200H, 0.1pF-2000μF, 0.01Ω-20MΩ, diode test. New Model. | CAP-18 (349.95): 0.1μC-20MΩ, diode test. IR Thermorrieter \$189.95 \$169.95 Sound Level Meter \$169.95 Tachometer \$169.95-\$219.95 EMF Tester \$69.95 \$299.95 \$129.95 Pressure Meter Watt Meter High Voltgae Probe
 pH Meter
 Light Meter \$79. \$59.95 \$79.95-\$89.95

Single Output DC Power Supplies

Constant current, constant voltage mode Short Circuit and overload protected

Analog Meters Display PS-303 (\$159.00) 30V/3A PS-305 (\$219.95) 30V/5A PS-8112 (\$399.95) 60V/5A

Digital Volt, Analog Current PS-8200 (\$179.95) 30V/3A PS-8201 (\$239.95) 30V/5A Digital Volt & Current Display PS-8300 (\$199.95) 30V/3A PS-1610 (\$289.00) 16V/10A PS-8300 (\$199.95) 30V/3A PS-8107 (\$399.95) 30V/10A PS-8301 (\$259.95) 30V/5A

Triple Output
Independence or Tracking operation
Parallel to double current output (PS-8102 & PS-8103 only)

Triple Output (Analog displays) PS-8102 (\$399.95) 30V/3A/30V/3A PS-8103 (\$489.95) 30V/5A/30V/5A

<u>Digital Displays</u> PS-8202 (\$499.95) 30V/3A/30V/3A PS-8203 (\$549.95) 30V/5A/30V/5A

AUDIO/RF/FUNCT. GEN. RF Generator • SG-4160 (\$124.95) 100kHz-

RF Generator • SG-4160 (\$124.95) 100kHz-150MHz sinewaves in 8 ranges • SG-4162AD(\$229.95) with 6 digit counter Audio Generator • AG-2601 (\$124.95) 10Hz-IMHz, 0.89tpp sine, 0-10Vpp squarewave • AG-2603AD (\$229.95) with 6 digit counter Function Generator • FG-2100A (\$154.95) 0.2Hz-2MHz_5mV-20Vp • FG-2103 (\$329.95) Sweep 0.5Hz-5MHz

DC POWER SUPPLIES

20 MHz Scope Cursor Readout

Triple Output Single Output Programmable [] = [

FUNCTION BENCHTOP <u>DMM</u>

OS-620 \$324.95

- Most economical scope Dual CH/X-Y operation
- 1 mV/div sensitivity Z-axis input, CH1 output TV syn, ALT trigger



OS-626G \$599.95

- · Readout a Cursor meas Built-in delay line
- · Dual CH / Delay sweep ALT trigger, Hold-Off
 Z-axis input, CH1 output



- 2 variable out 0-30V.0-3A.
- · One fixed 5V,3A output · Auto track, serial, parallel · Const. volt, current mode 4 analog or 2 digital display
 PC-3030 (\$499.95)





• Const voltage, current mo
• Auto serial/parall (PPT series)
• Voltage regulation ≤0.01%
• Auto track (PPT series)
• Current regulation ≤0.2%
• PS-1830 (\$198.95) 18V/3A
• PS-1850 (\$214.95) 18V/5A
• PS-3635G(\$1.149.95)18V/3A
• PS-3635G(\$1.149.95)8V/3A
• PS-1850D(\$244.95)18V/3A
• PS-3615G(\$1.499.95)8V/3A
• O.05H2-2MHz w/counter
• PS-1850D(\$244.95)18V/3A
• PS-3615G(\$1.499.95)8V/3A
• O.05H2-5MHz w/counter
• PS-1850D(\$244.95)18V/3A
• PS-3615G(\$1.499.95)8V/3A
• PS-3615G(\$1.499.95



DM-8034(\$179.95) 31/2 dgt · AC/DV(V,A),C,Ω,diode DM-8040(\$339.95) 33/4 dgt · ACV to 50kHz, true rms DM-8055G(\$889.95)51/dg • 0.006% accuracy, GPIB • dBm,auto REL, min/max

ALFA ELECTRONICS

C-3030D (\$549.95) TEL: (800)526-2532 / (609) 897-1135 FAX: 609-897-0206 E-mail: sales@alfaelectronics.com

Call / Write / Fax / Email for FREE CATALOG Visa, MC, AMEX, COD, PO Accepted. OEM Welcome.

1 Year Warranty (2 Years for GW/Instek)

Velocitys Up To 3000 m/sec with 50mg Projectile!! Easily Scaled Up or Down

Easy to Build-Kit and Parts Available Approximately .16 Caliber Bore

JACOBS LADDER

Observe a pyrotechnical display

of "traveling" fleryplasma.
Starts off as 1/2" arcand expands
to over 3" before evaporating into
space. This is an excellent attention

getting display aswell as a winning science project!! With arc control.

12KVGEN20 Pwr Supply Only...........\$99.95 12KVGEN2K Kit of Pwr Supply........\$79.95

SMI FM VOICE TRANSMITTER
Safety Product Allows Listening to Children
or Invalids in Hazardous Areas, Pools,
Ponds etc. Great Security Intrusion Alert!
Uses FM Table Top Radio. Become the
local neighborhood D.J.

FMV1K Kit/Plans:.....\$39.95

JACKI Pians..... JACKIK KIt Minus Case... JACKIO Ready to Use

Labelled Dangerous

PPR01 Plans, Parts Lists and Sources.....\$20.00

\$8.00

Includes Our HEP Series Plans Used for RAILGUNS, COIL GUNS, EMP LEVITATION, ANTIGRAVITY, MASS WARPING, LATTICE SNAPPING etc

CYBERNETIC EAR!

Enhances Normal Hearing 3 to 4 Times. Provides That Extra "Edge" for Hunters Trackers Nature Enthusiasts

AdjustableVolume Control Fits Into Either Ear Built In Long Lasting Batteries CYBEREAR Ready to Use..\$19.95

MICRO TESLA COIL

Lights up a 4 ft Flourescent Tube Without Contact!!! Yet Only 3" Tall!

Super Magic Trick Low Cost Science Project 12 VDC/115 VAC Operation

MTC1K Kit/Plans...... MTC10 Ready to Use...

BURNING LASER RAY GUI BLASTS THRU THE HARDEST OF METALSI. All Parts A FUTURISTIC Available CONCEPT!! LAGUN2 Plans. \$20.00

BURNING CO2 BENCH LASER

PHASOR PAIN FIELD PISTOL

Blast out rats and rodents

HOVERBOARD PLANS

Kit Soon to be Available

28 Pages of "how to" build a magnetic force field capable of

containing a column of ionized

with high power Shock Waves Handheld and Battery Operated

PPP1K Kit/Plans......\$49.50 PPP10 Ready to Use......\$79.50

HOTTER THAN MOST TORCHES!

Easy to Assemble

PPPI Plans



\$8.00 \$49.50

BOX 716 AMHERST, N.H. 03031

TAKE CONTROL!! ELECTRONIC HYPNOSIS & MIND MACHINES

UNLIMITED DEPT GEN+ 119Attp://www.amazing1.com

VISIT OUR "ACTION" WEB SITE®

Electronic Circultry Induces Hypnotic as Well as ALPHA Relaxed States of the Mind. Place Subjects " Under" You Control. Enhances Hidden PSYCHIC Ability in Many

MIND Plans..... MIND2K Kit and Plans... \$15.00 \$49.95 MIND20 Assembled........\$89.95

TELEPHONE TAPING SYSTEM EXTENDED X4 PLAY

Tapes Both Sides of Phone Conversation - Check Laws TAP30X Ready to Use........\$84.95 BEEP 10 Beeper Alert........\$29.95

TRANSISTORIZED TESLA COIL

TURNS A LIGHT BULB INTO A SPECTACULAR PLASMA DISPLAY

Transmils Wireless Energy. Transmils Wireless Energy. Brush and Corona Discharge Noiseless Operation. Pyrotechnic Effect. 12 VDC/5 Amps or Battery 115 VAC Optional Converter. Adjustable Frequency Control For Effect.

Shown With Oil Fill Or

\$8.00 \$59.95

air up to several psil Includes theory on how to build a HOVERBOARD prototype capable of lifting 200 lbs. HOVER Plans and Data. \$25.00

Research Project

221 1705 ORDERS ONLY! FAX 1 603 672 5406 INFO 9-5pm 1 603 673 4730 FREE CATALOG ON REQUEST Pay by MC, VISA, Cash, Chk, MO, COD. Please Add \$5.00 S&H plus \$5.00 if COD. Overseas Please Contact for PROFORMA 1 800 221 1705 ORDERS ONLY!

Electronic Training Videos



Learn electronics quickly and easily with UCANDO's computeranimated training videos. Students can learn at their own pace and professionals will find the UCANDO videos to be a valuable source of reference material. If these videos aren't the best learning tools you've ever seen, return them within 30 days for a

complete refund. These videos are being used by Tech-Schools, CET's, Military Branches, Ham Operators, Industries, and more, across the United States and around the world. Order today and see how UCANDO

"Changing The Way The World Learns Electronics."

VCR Maintenance & Repair ... \$29.95 Intro to VCR Repair * Direct Current * Alternating Current * Semiconductors • Power Supplies • Amplifiers • Oscillators • Digital 1 • Digital 2 * Digital 3 * Digital 4 * Digital 5 * Digital 6 * AM Radio * FM Radio Part 1 * FM Radio Part 2 * TV Part 1 "Intro to TV" * TV Part 2 "The Front End" * TV Part 3 "Audio" * Fiber Optics * Laser Technology *

SAVE!!! 6 videos for only \$240 or 12 videos for only \$450



1-800-678-6113

or mail check or money order to: **UCANDO Videos** P.O. Box 928 Greenville, OH 45331



FREE Shipping ... FREE Catalog

CAD FILES TO CASH PILES

IMAGINE THE POSSIBILITIES!



TURN YOUR

DREAMS

INTO

3 AXIS UNITS FROM 112" X 12" TO 60" X 60" MACHINING AREAS

ROBOPRO X50

CNC ROBOTIC MACHINING SYSTEM

YOUR WISH IS ITS COMMAND!

ROUTE, MILL, DRILL, CARVE, ENGRAVE, PAINT, ETC. . . . IN WOOD, PLASTIC, VINYL, PC BOARD, & LIGHT METALS

FREE 3D

STARTING AT

U.S. CYBERLAB, INC., 14786 SLATE GAP ROAD WEST FORK, AR 72774 (501) 839-8293

Visit us at www.uscyberlab.com

July 1999, Popular Electronics

"I earned \$1,000 on just 12 VCR repairs in one week"

A true statement by Paul B.* of San Pedro, California

How to cash in on skyrocketing field of VCR repair!

You too can earn up to \$85 an hour, pocket \$200 a day, double your income...in the high-profit field of VCR repair...part-time or full time. There are over 77 million VCR's currently in use in America today - a lot of business out there just waiting for you!

Here is a once-in-a-lifetime opportunity to go into a booming business of your own, make really big money starting right away, be your own boss and enjoy financial freedom and security.

It's easy to learn VCR cleaning, maintenance and repair at home in just a few short weeks through Foley-Belsaw's unique method which emphasizes the mechanics involved in 90% of all repairs, without dwelling on all the unnecessary basic electronics. This exclusive practical hands-on course was developed and proven over a long period of time in an actual VCR repair shop. It combines simple step-by-step lessons with easy-to-follow video cassette quidance. No special experience or electronics background is necessary. Just average mechanical aptitude and the ability to follow simple A-B-C repair procedures that are clearly outlined for you. And when you complete the course you will receive the School's official diploma attesting to your expertise.

Send coupon today for FREE Fact Kit. No obligation.

Don't miss out on this opportunity to give your income a tremendous boost. Send in the coupon NOW. Get all the facts and study them in the privacy of your own home. There's absolutely no obligation and no salesmen will call on you. So don't delay. Mail the coupon today!

"I started 3 months ago, now earn over \$900 a week." D.K., New York, NY

"Took in over \$3,200 in the past 10 days!" H.H., Denver, CO

"Doubled my income within 6 weeks."

R.B., Bakersfield, CA

*Last name withheld by request.



MAIL TODAY FOR FREE INFORMATION PACKAGE

Foley-Belsaw Institute. 6301 Equitable Road Kansas City, MC 64120-1395



CHECK ONE BOX ONLY FOR FREE INFORMATION KIT!

- TYES, without obligation send me information on how I can learn at home to become a VCR technician, 62942
 - ☐ Computer Repair 64851
 - □ Computer Programmer 35660
 - ☐ Networking Specialist 39465
- ☐ TV/Satellite Dish 31713
- ☐ Electrician 95521
- □ Computer Specialist 38478

Direct from Manufacturer We will beat any competitor's price World's Smallest Wireless Video Camera! Transmits video up to 1000 ft.

Runs on 9V bartery for 12 hrs. Can be built into just about anything (beeper, clock, etc.)

We also carry: Color micro vioco

World's smallest plug & play system about 1" x 1"

- · B&W micro video cameras
- Hidden cameras
- Custom video Eystems Countersurveillance
- & More

Looking for

Distributors

Call for a free catalog (305) 667-4545 SECURETEK Fax (305) 667-1744 7175 SW 47 St. #205 • Miami, FL 33155

PIC Programmer Kits

Our PIC Programmer kits of parts attach to the parallel port of a PC and contain the following: PCB, parts and nstructions. Uses a straight through (25) pin) cable (not supplied) S&H: USA

\$4.95, Canada \$7.95 Other \$11.95 P16PRO PIC Programmer

● Program all 8, 18, 28 & 40 pin PICs \$19.95 €PS96



 Separate erase command ● Test command to check programmer & cable Vpp (programming voltage) is under software control • Microchip data sheets on disk • \$28.95 Software can read, verify & load (Win95/3.x/Dos)

Code:CPS81 For the beginner

Foll Free 1-888-549-3749 (USA& Canada) ICI (330)-549-3726. Request a FREE catalog or visit us at: www.electronics123.com for more products. Amazon Electronics, Box 21 Columbiana OH 44408

PCB LAYO

Software For Windows - FREE

 Download our board layout software ② Design your 2 sided plated-through PCB Send us your layout over the Internet

o In 2-3 business days, UPS delivers your boards, often under \$100

www.expresspcb.com

Do You Repair Electronics?

R.C. Distributing, PO Box 552, South Bend, IN 46624

VIDEO SYNC GENERATOR

For Free Information Package and Pricing

Call (219) 233-3053 www.south-bend.net/rcd

Repair Databases for TV, VCR, Monitor, UL Over 76,000 records

- Private user forums Audio, FCC, and more. Live on-line chat rooms

and Vertical

Distorted Video

nc Lines from

Lost Sync

Restored Sync with VSG

RepairWorld.com

EAVESDROPPING is unbelievably widespread! Electronic Devices with emezing capabilities can be monitoring your telephone and room conversations RIGHT NOW! Are you sure you're safe? FREE CATALOG tells you fast, includes Free Bonus deteils on fantastic opportunities, now open in Counter-Surveillance field. Exclining, immensely interesting and EXTREMELY profitable (up to \$250 hr) full/part-time Call Now! 1-800-732-5000

CABLE EQUIPMENT LOW, LOW WHOLESALE PRICES!

New 1-piece Jerrold-5 units \$109/ea: 10 u. \$99/ea: 20 u. \$89/ea New RFT-M - 5 units \$109/ea; 10 u. \$99/ea; 20 u. \$89/ea

WHOLESALE ELECTRONICS
Check out our website: www.whe,net

1-800-521-0512

Basic Converter - 5 units \$75/ea; 10 u. \$65/ea; 20 u. \$55/ea

We manufacture a carry Stereo FM Transmitters, RF Amplifiers, Low Pass Filters, Antennas, DJ MixIng Boards & Consoles, Mics, Compressor/Limiters, Digital Reverbs, Automation Software, RF Test Equipment, RF Parts including BGY133's, and much morel Call For Free Catalog.

Progressive Concepts
BOX 586 STREAMWOOD, IL 60107 VIA
30)736-9822 FAX-(630)736-0353



32K 68HC11 - PLUG 'N PLAY!



Adapt11C24DX is a compact (2.8' x 2.1') 68HC11 module that plugs right in' to virtually any solderless breadboard. own application circuit in minutes! Adapt11C24DX has all essentia: 68HC11 support circuitry, including 32K-EEPROM for your code, lots of digital & analog input/output lines, RS232 interlace and a 5-Volt regulator. Program if in C. BASIC, or assembler. Easy in-circuit re-programming via your PC's senal port makes it a valuable re-usable educational & hobby tool. Starter Package #AD11C24DX-SP......only \$139 includes serial cable, deino program, utility software & handbook Other configs available, from \$74.95. See website, or call.

TECHNOLOGICAL ARTS

Phone: (416) 963-8996 • Fax: (416) 963-9179 w w w . technological-arts.com

eeder **Technologies**



Visit our ON-LINE CATALOG



PO Box 2426, Ft. Walton Beach, FL 32549

www.weedtech.com

Voice/Fax 850-863-5723

Stackable RS-232 Kits

Digital I/O - 12 I/O pins Individually configurable for Input or output. DIP switch addressable; stack up to 16 modules on same port for 192 I/O points. Turn on/off relays. Sense switch transistions, button presses, 4x4 matrix decoding using auto-debounce and repeat.

Analog Input - 8 Input pins. 12-bit plus sign self-calibrating ADC. Returns results In 1mV steps from 0 to 4095. Software programmable alarm trip-points for each input. DIP switch addressable; stack up to 16 modules on same port for 128 single-ended or 64 differential inputs.

Home Automation (X-10) - Connects between a TW523 and your serial port. Receive and transmit all X-10 commands with your home-brewed programs. Full collision detection with auto re-transmission.

Caller ID - Decodes the caller ID data and sends it to your serial port In a pre-formatted ascil character string. Example: *12/31 08:45 850-863-5723 Weeder, Terry <CR>->. Keep a log of all incoming calls. Block out unwanted callers to your BBS or other modem applications. \$35

Touch-Tone Input - Decodes DTMF tones used to dial telephones and sends them to your serial port. Keep a log of all outgoing calls. Use with the Caller ID kit for a complete in/out logging system. Send commands to the Home Automation or Digital I/O kits using a remote telephone.

Telephone Call Restrictors

Two modes of operation; either prevent receiving or placing telephone calls (or call prefixes) which have been entered into memory, or prevent those calls (or call prefixes) which have 'not' been entered.

Block out selected outgoing calls. Bypass at any time using your password. \$35

Block out selected incoming calls. Calls Identified using Caller ID data. \$46

Phone Line Transponder

7 individual output pins are controlled with buttons 1-7 on your touch-tone phone.
Automatically answers telephone and waits for commands. Monitor from noises with built in mic. "Dial-Out" pln instructs unit to pick up phone and dial user entered number(s). Password protected. \$49

IR Remote Control Receiver

Learns and responds to the data patterns emitted by standard Infrared remote controls used by TVs, VCRs, Stereos, etc. Lets you control all your electronic projects with your TV remote. 7 Individual output pins can be assigned to any button on your remote, and can be configured for either "toggle" or "momentary" action. \$32

DTMF Decoder/Logger

Keep track of all numbers dialed or entered from any phone on your line. Decodes all touch-tones and displays them on a 16 character LCD. Holds the last 240 digits in a non-volatile memory which can be scrolled through. Connect directly to radio receiver's speaker terminals for off-air decoding of repeater codes, or numbers dialed on a radio program.

56

CABLE VIEWERS ... get back to your

BASIC Cable Needs

Call 1-800-577-8775

For information regarding all of your BASIC cable needs.

5 GOOD REASONS TO BUY OUR FAR SUPERIOR PRODUCT

- PRICE
- **EFFICIENT SALES AND SERVICE**
- WE SPECIALIZE IN 5. 10 LOT PRICING
- ALL FUNCTIONS (COMPATIBLE WITH ALL MAJOR BRANDS)
- ANY SIZE ORDER FILLED WITH SAME DAY SHIPPING o



ELECTRICAL

SUPPLY &

WAREHOUSING

CORPORATION

We handle NEW equipment ONLY -Don't trust last years OBSOLETE and UNSOLD stock! COMPETITIVE PRICING - DEALERS WELCOME

It is not the intent of B.E.S.W. to defraud any pay television operator and we will not assist any company or individual in doing the same. *Refer to sales personnel for specifications.


P.O. Box 8180 • Bartlett, IL 60103-8180 • 847-584-2099

OSCILLOSCOPES

from \$169 !!!

ATC O-Scope uses printer port to turn PC-AT into Digital Storage Oscilloscope, Spectrum Analyzer, Freq. Counter, Logger, DVM. DC-500KHz





Spectrum

- · Print, log to disk, or export data
- Accepts standard scope probes
- · Uses standard printer port
- Small and portable
 Works with laptops
- · Made in U.S.A.
- · Same day shipping
- · Single channel units from \$169
- Dual channel units from \$349
- Options: · Probe sets
- Automotive probes
- · Battery packs

Order yours today.

800 980 9806

MC/Visa/Amex

Allison Technology Corporation

2006 Finney-Vallet, Rosenberg, TX 77471 PH: 281 239 8500, FAX: 281 239 8006

http://www.atcweb.com





Start an exciting career as a **Telecommunications** Technician Train at home in your spare time for an exciting new

career! Earn as much as \$35,000 a year and more working with fiber optics, radar and cellular networks.

This ICS program is endorsed by the National Association of Radio and Telecommunications Engineers (NARTE) and features a voucher for the NARTE Class IV Technician Certification exam.

Mail Coupon below for FREE facts or call toll free

1-800-595-5505 ext. 3105

Call Anytime - 24 hours a day, 7 days a week. http://www.icslearn.com AG01

YES! Please send me free information on how I can train at home for a career as a Telecommunications Technician. There's no obligation.

Phone (



A Subsidiary of Harcourt Brace & Company Dept. AEM069S, 925 Oak Street, Scranton, PA 18515

Popular Electronics



Video Stabilizers 1 Year Warranty 30 Day Money Back Guarantee



"ABSOLUTE LOWEST **WHOLESALE & RETAIL PRICES"** CABLE U.S. 1-888-388-CUBE

PicC C Compiler

for Microchip's PIC microcontrollers Supports PIC16C55x, 16C8x, 16C62x, 16C8x, 16C92x PIC families

SnXC C Compiler

Supports SceniX sx18ac and sx28ac microcontrollers

Both compilers based on ANSI C standard. Arrays, unions, structures, pointers, strings, function calls, if, for, switch, while, interrupt vectors, in-line assembler code, 8 & 16 bit variables, etc. Outputs Intel Hex format and assembly code. Code optimizer included. Excellent development tools!

DebugIDE Debugger \$79

C source level debugger for PicC and SnXC compilers. Integrated Development Environment. Step, Run, Stop, Reset. Variable monitoring and modification. Oscillator/cable kit (\$39) 732-873-1519 fox: 732-873-1582 e: grichre@aol.com Grich RC Inc. 120 Cedar Grove Ln, Ste 340, Somerset NJ USA 08873

URL: http://members.aol.com/piccompile

SURVEILLANCE

The Latest High Tech Professional Electronic Devices

Our latest catalog offers a HUGE selection of surveillance, countersurveillance privacy devices: spy pinhole camera \$9900, hidden video, "realtime"

15-Hour telephone recorder \$14900, 12 hour VOX recorder

phone call register, bug detectors, phone tap detectors, voice disguisers, locksmithing tools, wireless video, vehicle tracking via the internet and much more. Wholesale/retail.

We will not be undersold. Catalog \$5.00 or www.spyoutlet.com

SPY OUTLET PO Box 337, Buffalo NY 14226 (716) 691 3476/(716) 695-8660

\$150.00 Plus S&H Hexapod Walker Kit



This easy to build robot really walks using an alternating tripod gait. It can walk forward, reverse, and turn on a dime, left or right. With a payload of more than 12 oz., this robot is a real workhorse. The robot is programmed using simple BASIC instructions. It makes an excellent foundation for many simple and advanced robot experiments. The kit includes all the hardware, structural components, Hitec servos, First Step Micro kit, software, and an illustrated assembly manual. The Lynxmotion Hexapod Walker is a lot of fun to build and even more fun to operate

We have many more coel robots, check out our web page or ask for our free catalog!

Lynxmotion, Inc. 104 Partridge Road Pekin, IL 61554-1403 www.lynxmotion.com





Tel: 309-382-1816 Fax: 309-382-1254 sales@lynxmotion.com tech@lvnxmotion.com

Shown with the IRPD no

contact obstacle detector

One tree can make 10000000 matches.



One match can burn 3,000,000 trees.

Website www.i-tron.com

Visit us online and enter our contest for a test meter Call J-Tron todayl

- Components
- e Kite
- Meters

888-595-8766




MAY THE SOURCE BE WITH YOU

on't let the dark forces of ignorance defeat you. Tap into the source of free or low-cost government publications--the free CONSUMER INFORMATION CATALOG.

Call toll-free 1-888-8 PUEBLO

Or set your coordinates for our web site:

www.pueblo.gsa.gov





1-800-906-66

2609 S. 156TH CIRCLE • OMAHA, NE 68130

http://www.modernelectronics.com

Instrumants

Visit our catalog on the web

PO Box 10158 Bedford, NH 03110-0158

A device programming system for design, repair and experimentation

- · EXCEPTIONAL POWER FOR THE PRO ◆ EASY-TO-USE FOR THE NOVICE
- ◆ INCLUDES STEP-BY-STEP TUTORIAL

Here's what you get: A rugged, portable programming unit including the power pack and printer part cable both of which store inside the case. A real printed user and technical manual which includes schematic diagrams for the programming unit plus diagrams for all technology family dadpers. *Comprehensive, easy-to-use software which its specifically designed to run under DOS. Windows 3.1. 95 and 98 on any speed machine. The software has features which let you READ. Windows 3.1. 95 and 98 on any spece machine. The software not returned with a PROGRAM, COPY and COMPARE filts much more. You have full access to your system's disk including LOADING and SAVING chip data plus automatic processing of INTEL HEX. MO-TOROLA S-RECORD and BINARY filts. For detailed work the system software provides a full screen buffer editor including a comprehensive bit and byte tool kit with more than 20 functions.

DEFORM REVICE SUPPORT: FIRST GENERATION EPROMIS (2708, TSNS-716): 255X SECOND GENERATION EPROMIS (2716-28C180), 40 AND 42 PIN EPROMIS (27-62-27C1 FLASH EPROMIS (28), 202-29FL201). EPEPROMIS (28, 26, 26): 2010. NYRAMS (12XX, 2210): 21 8 PIN SERIAL EEPROMIS (28, 28, 85, 95, 800) (A) PI I S ERT 400/M58657* AND ER5901 BIPOLAR PROMIS (72 XX).
MICROCONTROLLERS' (874X, 875X, 87C5XX, 87C5XX, 89C5X)
ATMEL MICROS' (84-0) PIN 80CX051, 89SXXXX (AVR) 90SXXXX PIC MICROS' (8-18, 28, 40 PIN (12CXXX-16CXXX, 16) XX, 17C)
MOTOROLA MICROS' (687055242) R3, 68HC705, 68HC711)
MOTOROLA MICROS' (687055242) R3, 68HC705, 68HC711) Broad device support: FIRST GENERATION EPROMS (2708, TMS2716*, 25XX) \$289

LYEAR WARRANTY - 30 DAY MONEY BACK GUARANTEE VISA+MASTERCARD+AMEX

ANDROMEDA RESEARCH, P.O. BOX 222, MILFORD, OH 45150 (513) 831-9708 FAX (513) 831-7562 website - www.arlabs.com

Home Automation

- · World's Largest Selection!
- Best Customer Service
- Top Technical Support



Dealers/Resellers ask about our SmartFome PRO Dealer Program 800-949-6235

Take a step into the future -d scover the latest in innovative home technology, from remote controls to high-tech toys to voice-activated systems. We will snow you the smart (and easy!) way to automate your home.

Lowest Prices Guaranteed!

c+ 800-SMART-HOME 800-762-7846

or visit us on the web@ smarthome.com to order your FREE catalog today!

Order 24 Hours • 7 Days

On ality Microwave TV Systems
WHELESS CABLE - ITFS - MMDS
ATV - INTERNATIONAL - S-BAND
ATDIffers - Antennas - Books - Components
Filters - Systems - Video Products
- 3F Frequency 1990 - 2700 MHz
- Dable Ready - VHF - UHF Outputs
- SASE FO' FREE' Catalog or Send \$1
PHILLIPS-TECH ELECTRONICS
PC Box 8533 - Scottadala A7 85552

PC Box 8533 • Scottsdale, AZ 85252

Use minimum hidden comerc, is done, smoke or motion desector of risk. BW or Color. Whose were onight, care light seasibility is upon shorp images, plus video and country or purpose of the property of the pr

CHALLENGER SYSTEM ORDER LINE 800-880-MMDS 33-Channel S2d9-93in ORDER LINE 602-947-7700 Complete Grid \$25 CATALOG / INFO 602-947-7799 Frivo Year Warrarty FAX LINE 602-947-7799

FREE SHIPPING Visa • M/C • Amx • Disc • COD's • Qty Pricing

HOME AUTOMATION Systems, Inc.

The Pocket Programmer



\$129.95 The portable programmer that uses the printer port of vour PC instead of a internal card.

Easy to use software that programs E(E)prom, Flash & Dallas Ram. 27(C)/ 28(C)(F)/29(C)(F)/25 series from 16K to 8 Megabit with a 32 pin socket. Adapters available for MCU's 874X, 875X, Pic, 40-Pin X 16 & Serial Eprom's, PLCC, 5-Gang and Eprom Emulator to 32K X 8.

Same Name, Address & Phone # for 13 Years.... Isn't it Amazing?

Intronics, Inc.

Box 13723 / 612 Newton St. Edwardsville, KS 66113 Add \$4.75 COD

Tel. (913) 422-2094 Add \$4.00 Shipping Fax (913) 441-1623

Visa / Master Charge

CARIF TV ROXES



(WE'LL BEAT ANY PRICE!)

30 DAY TRIAL* 1YR, WRNTY, *FREE CATALOG QTY DISCOUNTS . DEALERS WELCOME!

1-800-538-2225

HABLAMOS ESPANOL







http://www.tvcableboxes.com GLOBAL ELECTRONICS INC.

BEST BY MAIL

Rates: Write National, Box 5, Sarasota, FL 34230

STOP HAIR LOSS! Treat three major causes of hair loss. Clinically tested. Pharmaceutically prepared. FREE information: Kessler Pharmaceutical, POBox 76, Tallmadge, Ohio 44278.

WIN AT HORSE RACING, INCREDIBLE! Free audio tape WB, Box 1540, Minden, NV 89423.

STOP PAYING FULL PRICE for hotels, restaurants, airfines, etc. 50% Discount Card. Send \$24.95. P.O. Box 415, Salinas, PR 00751

LOSING YOUR HAIR?! Send for easy solution. 1-888-456-6593 24hr Msg. www.hairlosstlps.com

HEALTH PROBLEMS. Wealth needed. Please put Arthur in your will. Arthur F. Bothwell, P.O. Box 31, Wildwood, NJ 08260. Thank you. God bless you. Jesus Christ loves you.

FCC License Preparation

CD, Check Tony Office VacANC.

SCLIDE IF TERNATIONAL CORPURATION
FH: (80C) 355-895 or (626) 575-8178
660 Flair Drive #218, El Monte, CA 91731

Electronics Tech., Avionics, Marine & Radar HOMESTUDY-Fast, Easy & Inexpensive Manuals, Audio, Video, PC disks, latest Q&As Free 1-800-800-7555 "Guaranteed Pass" See at http://www.worldaccessnet.com BusinessShowcase/wpt. 4701 NE 47th St. Vancouver, WA 98661 - WPT Publications

Max '99'



Used world wide for research!



- * Three 12 inch diameter decks
- * 30 lbs payload capacity
- * HC11 microprocessor w/ 32k ram
- * Basic, Forth and 'C' programming lang.

Zagros Robotics PO Box 460342 St. Louis, MO 63146-7342 (314)768-1328 http://www.zagrosrobotics.com info@zagrosrohotics.com



ATTENTION CABLE VIEWERS Own Your Own Unit Today Cable TV Converters & Descramblers

All Makes / All Models

Call 1-800-577-8775 Technical Info: 847-584-209

LEARN ELECTRONICS REPAIR

Home study. Leam to repair, service, and install stereos, TVs, VCRs, camcorders, sound/lighting systems. Free literature: send or call now.

CALL 800-223-4542

The School of Electronics 430 Technology, Dept. ELH341 PCDI, Narcross, GA 30092



Prices Dealer Discounts 30-Day

Money back 1-year

warranty MC, Visa, AE. COD



www.cable4vou.com

July 1999, Popular Electronics

READ BY BUYERS OF ELECTRONIC EQUIPMENT ACCESSORIES AND PARTS

INSTRUCTIONS FOR PLACING YOUR AD!

HOW TO WRITE YOUR AD

TYPE or PRINT your classified ad copy CLEARLY (not in all capitals) using the form below. If you wish to place more than one ad, use a separate sheet for each additional one (a photo copy of this form will work as well). Place a category number in the space at the top of the order form (special categories are available). If you do not specify a category, we will place your ad under miscellaneous or whatever section we deem most appropriate.

We cannot bill for classified ads. PAYMENT IN FULL MUST ACCOMPANY YOUR ORDER. We do permit repeat ads or multiple ads in the same issue, but, in all cases, full payment must accompany your order.

WHAT WE DO

The first word and company name of each ad are set in bold caps at no extra charge. No special positioning, centering, dots, extra space, etc. can be accommodated.

RATES

Our classified ad rate is \$1.75 per word. Minimum charge is \$26.25 per ad per insertion (15 words). Any words that you want set in bold are each .40 extra. Indicate bold words by underlining. Words normally written in all caps and accepted abbreviations are not charged anything additional. State abbreviations must be post office 2-letter abbreviations. A phone number is one word.

If you use a Box number you must include your permanent address and phone number for our files. ADS SUBMITTED WITHOUT THIS INFORMATION WILL NOT BE ACCEPTED.

For firms or individuals offering Commercial products or Services. Minimum 15 Words. 5% discount for same ad in 6 issues within one year; 10% discount for same ad in 12 issues. Sorry, no discounts on credit-card orders. Boldface (not available as all caps), add .40 per word additional. Entire ad in boldface, add 20%. Tint screen behind entire ad, add 25%. Tint screen plus all boldface ad, add 45%. Expanded type ad, add \$2.25 per word.

General Information: A copy of your ad must be in our hands by the 13th of the fourth month preceding the date of issue (i.e. Sept issue copy must be received by May 13th). When normal closing date falls on Saturday, Sunday or Holiday, issue closes on preceding work day. Send for the classified brochure.

DEADLINES

Ads not received by our closing date will run in the next issue. For example, ads received by November 13 will appear in the March issue that is on sale January 17. POPULAR ELECTRONICS is published monthly. No cancellations permitted after the closing date. No copy changes can be made after we have typeset your ad. NO REFUNDS, advertising credit only. No phone orders.

CONTENT

All classified advertising in POPULAR ELECTRONICS is limited to electronics items only. All ads are subject to the publishers approval. WE RESERVE THE RIGHT TO REJECT OR EDIT ALL ADS.

AD RATES: \$1,75 per word, Minimum \$26.25

Send you ad payments to:

Place this ad in Category #

POPULAR ELECTRONICS 500 Bi-County Blvd, Farmingdale, NY 11735-3931

CATEGORIES

100 - Antique Electronics 270 - Computer Equipment Wanted 300 – Computer Hardware 130 - Audio-Video Lasers

160 - Business Opportunities 330 - Computer Software 190 - Cable TV 360 -- Education

210 - CB-Scanners 390 -- FAX 450 - Ham Gear Wanted

480 -- Miscellaneous Electronics For Sale

510 - Miscellaneous Electronics Wanted

540 - Music & Accessories 570 -- Plans-Kits-Schematics 630 -- Repairs-Services

660 - Satellite Equipment 690 - Security


710 - Telephone 720 - Test Equipment

CLASSIFIED AD COPY ORDER FORM

Place this ac	l in Category #_			Special Ca	tegory \$20.00 A	dditional		
1 - \$26.25	2 - \$26.25	3 - \$26.25	4 - \$26.25		29 - \$50.75	30 - \$52,50	31 - \$ 54.25	32 - \$56.00
5 - \$26.25	6 - S26.25	7 - \$26.25	8 - \$26.25		33 - \$57.75	34 - \$59.50	35 - \$61.25	36 - \$63.00
9 - \$26.25	10 - \$26.25	11 - \$26.25	12 - \$ 26.25		37 - \$64.75	38 - \$66.50	39 - \$68.25	40- \$70.00
13 - \$26.25	14 - \$26.25	15 - \$26.25	16 - \$28.00		Total words \$1.75 per word = \$_			vord = \$
17 - \$29.75	18 - \$31.50	19 - \$ 33.25	20 - \$35.00		Во	ld Face	\$0.40 per v	vord = \$
21 - \$36.75	22 - \$38.50	23 - \$40.25	24 - \$42.00	_	Special I	Heading	\$20.00	\$
25 - \$ 43.75	26 - \$45.50	27 - \$47.25	28 - \$49.00			Other	:	\$
Total class	ified ad paymen	ıt \$	_ enclosed			TOTAL C	OST OF AD	\$
[] Check	[] Mastercard	[] Visa	[] Discover	Card #	· 		Expiration Date	/
				Signature		,		
Name _				P	hone			-
Address				City	v State Zip			

Popular Electronics, July 1999

60



20 MhHz, 2 Channel, includes probes Suggested Price \$595.00 Super Special \$389.00!!!



Free KENWOOD t-shirt with purchase of CS-4125 oscilloscope!!!



SPARE SCOPE PROBE SPECIAL:

Kenwood PC-35 - 10:1, DC to 50 MHz

Regular \$62 00

Kenwood PC-41 - 10:1/1:1, DC to 50 MHz Regular \$62.00

Call today for your free 84 page test & measurement instrument catalog!

8931 Brookville Rd * Silver Spring, MD, 20910 * 800-638-2020 * Fx 800-545-0058 www.prodintl.com

CIRCLE 142 ON FREE INFORMATION CARD

e-Owned





Model OS-5100 - \$899.00 **Full 100 MHz Bandwidth!**

· Dual-Channel, High Sensitivity

- TV Synchronization Trigger
- · Calibrated Delayed Sweep
- Includes Two Probes, 2 Year Warranty

Test Equipment

We Buy Surplus

Leader CATV Signal Level Meter Model LF 941 √TV/CATV Coverage from 46 - 870 MHz \$695.00!

√ Video/Audio Carrier Measurements Just Released! → "Series III" Multimeters

Fluke Model 87III \$319.00 !!!

Spectrum Analyzer Avcom PSA-37D

Satellite Downlink Installation

Maintenance & Service

- Band 1 10 1750 MHz
- · Band 2 3.7 4.2 GHz
- . Built-in DC Block & Power for LNA/LNB's
- · Line or Battery Powered

Only \$2,475,00!

Pre-Owned Oscilloscope Specials

Tektronix 2213 60 MHz \$549.00 Tektronix 2215 60 MHz \$649.00 100 MHz Tektronix 465 \$599.00 100 MHz \$729.00 Tektronix 465B \$829.00 Tektronix 475 200 MHz \$999.00 Tektronix 475A 250 MHz

- · Professionally Refurbished
- Aligned & Calibrated to Original Specifications
- The Industry Standard of Oscilloscopes
- 1 Year Warranty The Longest Available!!!

SIMCHECK®II PLUS **Module Tester**

- Tests SIMMs/168 p DIMMs
- Stand alone/portable
- Identifies Module properties
- Advanced Setup Capabilities Only \$2750.00!

(1-800-996-3837)

See us on the Web! www.fotronic.com

Test Equipment Depot

A FOTRONIC CORPORATION COMPANY 99 Washington St. Melrose, MA 02176

(781) 665-1400 • FAX (781) 665-0780 email: sales@fotronic.com







TOLL FREE 1-800-99-METER



Precision Stepper Motor

Mineba Co., "Astrosyn" Miniangle Stepper IBM P/N 1039265 Bipoiar, 150 step per revolution motor. 1.9 volt, 0.75 amps per phase. Mounted on a hard plastic bracket and easily removable, the

motor appears to be prepped but unused. The 0.25" diameter shaft is 1.125" long and has a brass gear press-fit on about mid way. The shaft also extends 0.375" from the rear of the motor. Motor body is 2.21"

diameter x 1.55". Mounting bracket is 2.25" square. Four 7" leads. CAT # SMT-35

\$550 each 10 for \$45.00

20 Character X 4 Line LCD

Optrex # DMC 20434-CEM (PWB 20434-CEM) 5 x 8 dot format. 3" x 1" viewing area. 3.88" x 2.38" module. Removed from new



equipment. May have felt padding on metal bezel, 14 pin single row header is pre-attached. Spec/hook-up sheet included. Large quantity available. CAT # LCD-46

10 for \$60.00

30 Minute Timer Board

Timer circuit board will operate 120 or 240 Vac devices. Originally designed to run a vibrating motor in a massage chair, the circuit automatically shuts-off

a motor, lamp or other device after approximately 30 minutes. Shut-off time can be varied by replacing one of the resistors on the board with a pot or resistor of different value. Hook-up instructions included with the board explain how to make this modification, 1.9" x 2.5".

CAT # TMR-5

ORDER TOLL FREE

CHARGE ORDERS to Visa, Mastercard. American Express or Discover

TERMS: NO MINIMUM ORDER. Shipping and handling for the 48 continental U.S.A. \$5.00 per order. All others including AK, HI, PR or Caneda must pay full shipping. All orders delivered in CALIFORNIA must include local state sales tax. Quantities Limited, NO COD, Prices subject

CALL, WRITE FAX or E-MAIL for our FREE 96 Page

MAIL ORDERS TO: ALL ELECTRONICS CORPORATION P.O. Box 567 CATALOG Outside the U.S.A. Van Nuys, CA 91408 send \$3.00 postage FAX (818)781-2653

e-mail allcorp@allcorp.com internet - http://www.allcorp.com/

CLASSIFIED

AUDIO-VIDEO-LASERS

Unique Video Products Pattern Generators with character identification, composite, s-video, RGB, distribution amplifiers, kits also available. Free catalog, GEKCO Labs, PO Box 642 Issaguah, WA 98027-0642, 425-888-5756, www.gekco.com

BUSINESS OPPORTUNITIES

Inventions/new products. ISC, America's leading invention firm, helps submit to companies. Patent Services. 1-800-288-IDEA.

\$400 Weekly Assembling electronic circuit boards/products form home. For free information send SASE:Home Assembly-PE, Box 216, New Britain, CT 06050-0216

EASY WORK! EXCELLENT PAY! Assemble Products At Home. Call Toll Free 1-800-467-5566 Ext 5730

CABLE TV

Cable TV Descramblers. One piece units Scientific Atlanta, Jerrold, Pioneer, and others. Lowest Prices Around, Precision Electronics, Houston, TX, anytime 1-888-691-4610.

CABLE Descrambling, New secret manual. Build CABLE Descrambling, New secret manual Bulluy your own Descramblers for Cable and Subscription TV. Instructions, schematics for SSAVI, Gated Sync, Sinewave, \$12.95. \$2 postage. CABLETRONICS, Box 30502PE, Bethesda, MD

ALL CABLE TV BOXES, WE'LL BEAT ANY PRICE. 30 DAY TRIAL 1 YEAR WARRANTY. 1-800-538-CABLE(2225)

CABLE BOXES ALL MODELS, ALL CHANNELS, lowest prices in the United States. Open seven days a week, till midnite, Pacific time. Call (877) 789-7337 Toll-Free.

CABLE DESCRAMBLERS, including activators for all Jerroid Dp5- CFT 22xx's and SP's. Lowest single or lot prices. Also, RFT-Dams Zenith, Scientific Atlanta, and Pioneer. Se habla en espanol. Call 888-684-9277

DESCRAMBLERS. WHOLESALE AND VOLUME PRICING. FULL TECHNICAL SUPPORT. 1-888-922-0671.

Descramblers, Converters, Activators, Rit's, Ftg's, Bullet Snoopers, All Options Explained, Best Prices, Services, 2yr. Warranty, Free Catalog 1-800-854-1674 www.resource-

ADVANTECH EETOOLS NEEDHAMS DATA VOICE TECHNOLOGY HILO SYSTEM GENERAL CHROMA MODULAR CIRCUIT TECHNOLOGY YELTEK









PROMAX FMP-20 MEGAMAX MEGAMAYA SIMM/SIP TESTED FMI IPA

CALL ADVANTECH LABTOOL 599 EETOOLS SIMMAX 629 ICE TECH MICROLV 650 EETOOLS ALLMAX + 409 EETOOLS MEGAMAX 509 EETOOLS MEGAMAX4 369 XELTEK SUPERPRO II 409 XELTEK SUPERPRO II P 240 YELTEY SUPERPROLL 165 XELTEK ROMMASTER II 739 STAG ORBIT-32

795 CHROMA SIMM/SIP 359 MOD-MCT-EMUPA/R 279 MOD-MCT-EMUP/R 49 EPROM 1G TO 512K 69 EPROM 1G TO 1MEG 99 EPROM 4G TO 1MEG 199 EPROM 16G TO 1 MEG 89 FPROM 1G TO 8MFG 129 EPROM 4G TO 8MEG 250 EPROM 8G TO 8MEG

LABTOOL48 MICROMASTER SUPERPRO ALLMAX PLUS ROMMASTER2

General Device Instruments

Sales 916-393-1655 Fax 916-393-4949 BBS 983-1234 Web www.generaldevice.com E-Mail icdevice@best.com Have A Beeping or Chirping Sound with Scrambled Video on Channels. We can help. Professional quality positive notch filters, \$16,00ea. Discounts on 5 or more. 100 @ 7.00. Fast Courteous Service. All credit cards. Call the Filter Company, 1-800-684-0527 or www.gofilters.com.

DESCRAMBLERS Scientific, Atlanta 8580 with remote. Original factory one piece unit. Like new. 99 channels. Guaranteed \$190.00 BETHEL EN-TERPRISES 412-833-0773.

MISC. ELECTRONICS **FOR SALE**

RF Transistors & Tubes MRF454, SD1446, 2SC2879, 2SC1969, 2SC2166, 3-500ZG, 4CX250B, 572B, 3CX3000A7, Westgate 800-213-

PLANS-KITS-SCHEMATICS

"HEATHKIT COMPANY is selling photocopies of most Heathkit manuals. Only authorized source for copyright manuals. Phone: 616-925-5899, 8-

AWESOME KITS: Voice Changers, Levitators, Lasers, Solar Robots and morel Catalog \$1.00.

LNS Technologies, PO Box 67243, Scotts Valley, CA95067. www.ncal.verio.com/~Lnstech

ELECTRONIC PROJECT KITS: \$3.00 catalog. 49 McMichael St. Kingston, ON., K7M 1M8. www.qkits.com - QUALITY KITS

REPAIRS - SERVICES

CIRCUIT Diagnostic Initiatives provides schematic evaluation, trouble-shooting assistance and repair services for technicians, kit builders, students. Reasonable rates. 336-495-7032 8-4ET.

SATELLITE EQUIPMENT

FREE CATALOG-Satellite TV/GPS-DIY Technical Books, installation Videos, Computer Analysis Software. www.baylin.com 800-483-2423.

DSS Test card. Authorizes all channels for information, plus free bonus. Call toll free 1-888-416-

FREE Satellite TV Buyer's Guide, Best Products -Lowest Prices – Fastest Servicel Dish Network, Direct TV, C/Ku-band, including 4DTV, Parts-Upgrades-Accessories! SKYVISION 800-543-3025. International 218-739-5231. www.skyvision.com

DSS Hacking: How to construct and program smart cards, with pic 16C84, PCB layout. Complete DSS system schematics. \$16.95 Software \$25 CABLETRONICS. Box 30502PE, Bethesda, MD 20824.

TEST EQUIPMENT

Large assortment of used test equipment for sale. Request catalog or visit our website. STEVEN-SON EQUIPMENT COMPANY 609-888-2846 Fax: 609-888-2847 http://www.stevensonlabs.com

CB-SCANNERS

CB Radio Modifications! Frequencies, kits, highperformance accessories, books, plans, repairs, amps, 10-Meter conversions. The best since 1976l Catalog \$3.00. CBCI, Box 1898PE, Monterey, CA 93942. www.cbcintl.com

COMPUTER SOFTWARE

Mother of all CD-ROMSI Everything you need to start your home business! Free Details: PARA-DIGM-CD, 1516 E. Fountain Mesa, AZ. 85203

RETAILERS THAT SELL OUR MAGAZINE EVERY MONTH

Arizona

Circuit Specialists, Inc. 220 S. Country Club Dr. Bldg 2

Mesa, AZ 85210

Elliott Elec. Supply 1251 S. Tyndell Ave. Tucson, AZ 85713

California

California Electronics 221 N. Johnson Ave. El Cajon, CA 90202

Ford Electronics 8431 Commonwealth Ave Buena Park, CA 90621

All Electronics 14928 Oxnard Street Van Nuys, CA 91411

Electronics Warehouse 2691 Main Street Riverside, CA 92501

Orvac Electronics 1645 E Orangethorpe Ave. Fullerton, CA 92631

Sav-On Electronics 13225 Harbor Blvd. Garden Grove, CA 92643 JK Electronics 6395 Westminster Blvd. Westminster, CA 92683

Kandarian Electronics 1101 19th Street Bakersfield, CA 93301

Minute Man Electronics 37111 Post St., Suite 1 Fremont, CA 94536

HCS Electronics 6819 S. Redwood Drive Cotati, CA 94931

Halted Specialties Co. 3500 Ryder Street Santa Clara, CA 95051

Metro Electronics 1831 J Street Sacramento, CA 95814

HSC Electronics 4837 Amber Lane Sacramento, CA 95841

Colorado

Centennial Elec. Inc. 2324 E. Bijon Colorado Springs, CO 80909

Connecticut

Cables & Connectors 2198 Berlin Turnpike Newington, CT 06111 Electronic Service Prod. 437 Washington Avenue North Haven, CT 06473

Illinois

Tri State Elex 200 W. Northwest Hwy. Mt. Prospect, IL 60056

Indiana

Black Cat 566 S. Main Street North Webster, IN 46555

Maryland

Mark Elec. Supply Inc. 5015 Herzel Place Beltsville, MD 20705

Michigan

Purchase Radio Supply 327 East Hoover Avenue Ann Arbor, MI 48104

The Elec. Connection 37387 Ford Road Westland, MI 48185

Minnesota

Acme Electronics 224 Washington Avenue N. Minneapolis, MN 55401

New Jersey

Lashen Electronics Inc. 21 Broadway Denville, NJ 07834

New York

LNL Distributing Corp. 235 Robbins Lane Syosset, NY 11791

Unicorn Electronics Valley Plaza Johnson City, NY 13790

Ohio

Philcap Electronic Suppliers 275 E. Market Street Akron, OH 44308

Oregon

Norvac Electronics 7940 SW Nimbus Avenue Beaverton, OR 97005

Texas

Tanner Electronics 1301 W Beltine Carrollton, TX 75006

Mouser Electronics 958 N. Main Street Mansfield, TX 76063

Electronic Parts Outlet 3753 B Fondren Houston, TX 77063

Computers Electronics Etc. 110 E. Medical Center Blvd. Webster, TX 77598

July 1999, Popular Electronics

If you'd like to sell our magazine in your store, please circle 180 on free information card or Contact
Christina Estrada at (516) 293-3000 ext 223

Robotics Workshop

Using Stepper Motors

GORDON MCCOMB

Electronics robotics column! Each month we'll bring you exciting tips, techniques, and news on hobby robotics. For this column, we'll talk about using stepper motors in your robot creations.

Dismantle most any computer printer or floppy disk drive and you'll encounter a stepper motor. Instead of being powered by a continuous flow of current-as with an AC or DC motor—a stepper motor is driven by pulses of current. Each pulse drives the shaft a fraction of a rotation. The more pulses that are fed to the motor. the more the shaft turns. Stepper motors are inherently digital devices, a fact that comes in handy when you want to control your robot by computer.

Stepper motors aren't as easy to use as standard DC motors because they require specialized control circuitry. Still, they are common finds in surplus stores and catalogs, and their price (under \$10 or \$12, on average) makes them affordable for most any robotics project.

INSIDE A STEPPER

There are several designs of stepper motors. Perhaps the most popular and commonly available stepper motor is the four-phase unipolar stepper. A four-phase stepper motor is actually two motors sandwiched together. Each motor is composed of two windings. Wires connect to each of the four windings of the motor pair, so there are as many as eight wires coming from the motor. However in actual practice the commons from the windings are often ganged together, reducing the wire count to five or six.

In operation, the common wires are attached to one side of the power supply (either positive or negative). Each winding is then energized in turn by providing a pulse of current from the power supply. The motor shaft turns a fraction of a revolution each time a winding is energized. For the shaft to 64 turn properly, at minimum the windings 1

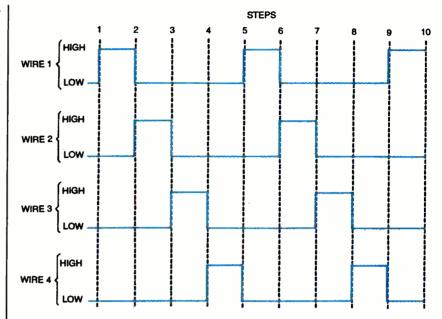


Fig. 1. Shown here is the basic wave-step activation sequence of a four-phase stepper motor.

must be energized in wave-step sequence. For example, energize wires 1, 2, 3, and 4 in sequence, as shown in Fig. 1, and the motor turns clockwise. Reverse the sequence, and the motor turns in the opposite direction. The wave-step sequence is the basic actuation technique of fourphase stepper motors. An alternative approach actuates two windings at once in an on-on/off-off sequence, as shown in Fig. 2. The enhanced actuation sequence increases the driving power of the motor and provides greater shaft-rotation precision.

Another form of stepper motor is

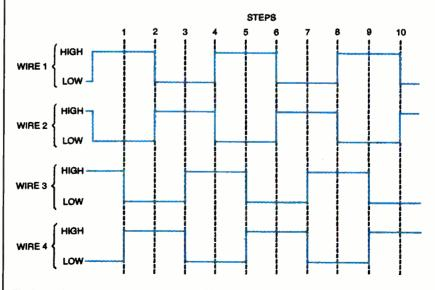


Fig. 2. An alternate to wave-step actuation of four-phase steppers is the enhanced on-on/off-off actuation sequence shown here.

the bipolar variety. It has four wires and is operated by reversing the polarity of the power supply for each of the four steps. Bipolar steppers are not quite as common as four-phase unipolar motors, and their drive circuitry is more complex. For the rest of this column, I'll concentrate just on the four-phase unipolar motor.

STEPPER DESIGN

A four-phase stepper requires a sequence of four pulses applied to its various windings for proper rotation. By their nature, all stepper motors are at least two-phase. Most are four-phase—some are six-phase. Usually, but not always, the more phases in a motor, the more accurate it is.

Stepper motors vary in the amount that the shaft turns each time a winding is energized. The amount or rotation, called the *step angle*, can vary from as small as 0.9 degrees (1.8 degrees is more common) to 90 degrees. The step angle determines the number of steps per revolution. A stepper with a 1.8-degree step angle, for example, must be pulsed 200 times for the shaft to turn one complete revolution.

Obviously, the smaller the step angle, the more accurate the motor is. But stepper motors have an upper limit to the number of pulses they can accept per second, a limit that determines the maximum speed of the shaft. Heavy-duty steppers usually have a maximum pulse rate (or step rate) of 200 or 300 steps per second, so they have an effective top speed of no more than 60 to 180 rpm. Bear in mind that stepper motors cannot be motivated to run at their top speeds immediately from a dead stop. Applying too many pulses from a dead stop may cause the motor to freeze up. To achieve top speeds, the motor must be gradually accelerated over a period of several milliseconds.

Stepper motors cannot deliver as much running torque as standard DC motors of the same size and weight. A typical 12-volt, medium-size stepper motor may have a running torque of only 12 or 25 oz-in (an ounce-inch is the force a motor applies when a one-ounce weight is suspended one inch from the center of the shaft). The same 12-volt, medium-size standard DC motor may have a running torque three or four times more. It is important

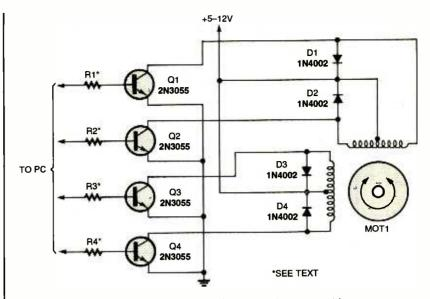


Fig. 3. Add four transistors with bias resistors and protection diodes to provide a power output stage for any TTL- or CMOS-level stepper-motor interface.

to note that stepper motors are at their best when turning slowly. With a typical stepper motor, the slower the motor revolves, the higher the torque—the reverse is usually true of continuous DC motors.

Actuation of one of the windings in a stepper motor advances the shaft. Continue to apply current to the winding and the motor won't turn any more. In fact, the shaft will be locked, as if you've applied brakes. The amount of braking power of a stepper motor is expressed as holding torque. Small stepper motors have a holding torque of a few oz-in. Larger, heavier-duty models have holding torque exceeding 400 oz-in.

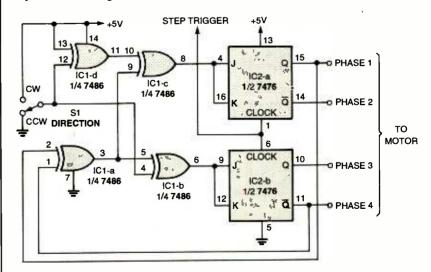
Like DC motors, stepper motors vary in their voltage and current rat-

ings. Steppers for 5-, 6-, and 12-volt operation are not uncommon. But unlike DC motors, using a higher voltage than specified doesn't result in faster operation, but more running and holding torque. It is inadvisable to operate a stepper motor at voltages higher than its specified rating.

The current rating of a stepper is expressed in amps (or milliamps, if it's a small motor) per phase. The power supply driving the motor needs to deliver no less than twice the perphase specification (preferably more), because with the traditional unipolar drive circuit, two phases are activated at any one time.

PC CONTROL

Though stepper motors are often



three or four times more. It is important | Fig. 4. A stepper-motor translator circuit can be easily built using a pair of TTL ICs.

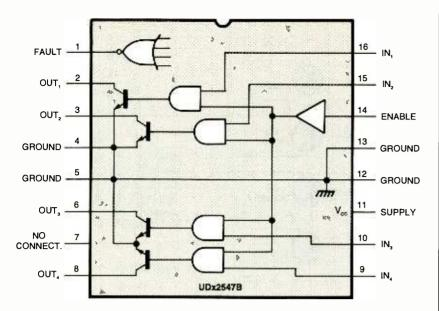


Fig. 5. The UDx2547B family of quad-power drivers can be used to drive unipolar stepper motors of up to 600 mA per phase.

associated with the personal computing age, they've been around for decades. In years past, stepper motors were typically actuated by a mechanical switch, a solenoid-driven device that pulsed each of the windings of the motor in the proper sequence. Now, stepper motors are invariably controlled by electronic means. Basic actuation can be accomplished via computer control (say, a parallel printer port) by pulsing each of

1000-ohm units: D1 through D4 are 1N4002 units (the diodes prevent back EMF generated by the motor windings

the four windings in turn. The computer can't directly power the motor, so transistors must be added to each winding. Figure 3 shows a very basic wiring diagram using common 2N3055 NPN power transistors (Q1-Q4) and is suitable for driving stepper motors with up to about 1-1.5 amps per phase. Resistors R1 through R4 are 270- to from destroying the transistors).

The phasing sequence is provided by software running on the computer (this is a subject for a future column). The software generates the necessary stepping pattern following a four-bit binary sequence: 1010, 0110, 0101, 1001. To reverse motor MOT1, you merely reverse the binary sequence.

USING AN IC

Direct connection to data-output pins on a PC isn't the only means to control a stepper motor. Another approach is to use an integrated stepper motor controller (or "translator") IC. The Philips SAA1027 has been a popular choice for years, but it appears rather difficult to find these days. Fortunately, a number of other chip makers, including Ericcson and Allearo Microsystems (see "Stepper Motor Web Resources" box), provide ICs expressly for use with the common four-phase stepper. As an example, the UCN5804LB from Allegro can control a stepper motor of up to 1.5 amps per phase.

Common to all stepper-motor controller chips is a "trigger" and a "direction" pin. Setting the direction pin high or low controls the direction of the motor-either clockwise or counterclockwise. Applying a pulse or continuous square wave to the trigger pin advances the stepper motor shaft. For a free-running motor, a 555 timer IC can be used to supply the train of pulses to trigger the stepping.

USING DISCRETE COMPONENTS

Discrete gates and clock ICs are yet another method to control stepper motors. You can assemble a stepper motor translator circuit using just two IC packages, either TTL or CMOS chips. A simple TTL version is shown in Fig. 4. Four exclusive or gates from a single 7486 IC (IC1) provide the steering logic. You set the direction by pulling pin 12 high or low. The stepping actuation is controlled by a 7476 (IC2), which contains two JK flip-flops. The outputs of the flip-flops control the phasing of the motor. Stepping is accomplished by triggering the clock inputs of both flip-flops.

The 7476 does not provide sufficient current for powering a stepper motor directly. You must use power *****(Continued on page 70)

STEPPER MOTOR WEB RESOURCES

CONTROL ICS

www.allegromicro.com/ Allegro Microsystems

www.ericsson.se/microe/industri.html Ericcson Industrial ICs

www.ericsson.se/microe/apn_ind.html Ericsson Stepper motor application notes

eu.st.com/stonline/index.htm STMicroelectronics home page; controller ICs. etc.

www.eio.com/ Surplus stepper motors

STEPPER MOTORS, CONTROL **BOARDS**

www.robotics.com/ Arrick Robotics

85. 85 W/V

www.newmicros.com/txs7040.html Integrated stepper motor controller board >

GENERAL STEPPER RESOURCES

www.cs.uiowa.edu/~jones/step/ Tutorial on stepper motor control

www.unet.com/ph/mas/projects/scotch/saa 1027.htm SAA-1027 IC overview.

www.eio.com/jasstep.htm Working with stepper motors

www.eio.com/stepindx.htm Introduction to stepper motors

www.eio.com/public/stepper/subject.html Stepper motor discussion board

members.tripod.com/~schematics/stepper2.htm Stepper motor control circuit (using 555 and 74194)

Circuit Circus

Voltage-Reversal Circuits, Plus

CHARLES D. RAKES

ast month, when we met, we were deep into a number of voltage-reversal circuits and ran out of time and space before completing all that I wanted to cover. As promised, we are continuing that discussion with a few new voltage-reversal circuits and a number of add-on circuits. If you missed our last meeting and can not locate a copy of the material covered, all is not lost because most of the add-on circuits we are going to look at this time can be used with our new reversal circuits as well as the reversal circuits covered last month.

VARIABLE-OUTPUT ADD-ON CIRCUIT

Our first add-on circuit, see Fig. 1, can be used to turn any of the PNP-input, voltage-reversal circuits that appeared in Figs. 2, 6, and 7 of last month's column into a variable-output circuit. The basic circuit illustrated in Fig. 1A can also be modified to function with any of last month's NPN-input

circuits (as we'll see shortly), but first, let's get a clear understanding of how our first circuit for this month operates.

The circuit in Fig. 1A is comprised of half a 4011 CMOS quad 2-input NAND gate (IC1), a couple of diodes (D1 and D2), a transistor (Q1), and a few support components. In that circuit, two gates from the 4011, IC1-a and IC1-b, are configured as a free running-oscillator that operates at about 40 Hz. Potentiometer R1 adjusts the oscillator's output pulse width over a range of almost 98% or from less than 1 millisecond to about 25 milliseconds. The oscillator's output frequency remains almost constant during pulsewidth changes, providing a smooth and wide range of output control for the voltage-reversal circuits.

Transistor Q1, a 2N3906 PNP unit, functions as a buffer amplifier, affording some degree of isolation between the output of IC1-b and the input circuitry of the PNP-reversal circuit.

Figure 1B illustrates the variable-

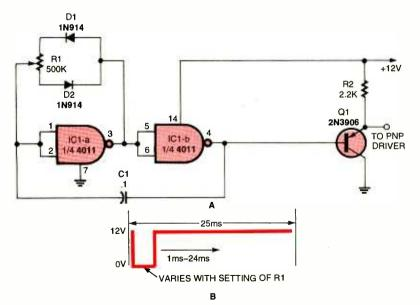


Fig. 1. The variable-output add-on circuit illustrated in A—which is comprised of half a 4011 CMOS quad 2-input NAND gate (IC1-a and IC1-b are configured as a free running-oscillator that operates at about 40 Hz), a couple of diodes (D1 and D2), a transistor (Q1), and a few support components—is designed to be used with any of the PNP-input, voltage-reversal circuits that appeared in last month's column. The graph in B illustrates the waveform generated by the circuit in A.

PARTS LIST FOR THE VARIABLE-OUTPUT ADD-ON, CIRCUIT (FIG. 1)

SEMICONDUCTORS

IC1—4011 CMOS quad two-input NAND gate, integrated circuit Q1—2N3906 general-purpose silicon PNP transistor D1, D2—1N914 general-purpose, small-signal silicon diode

RESISTORS

(All fixed resistors are ¼-waft, 5% units.) R1—500,000-ohm potentiometer R2—2200-ohm

ADDITIONAL PARTS AND MATERIALS

C1—0.1-µF, ceramic-disc capacitor Printed-circuit or perfboard materials, wire, solder, hardware, etc.

output pulse generated by the Fig. 1A circuit. When the negative portion of the waveform is very small, the average output voltage of the reversal circuit is also very small. But, as the negative pulse increases in width, output power also increases. Since the reversal circuits are primarily used to run small DC motors, the variable pulse width generator does a smooth job in controlling the motor's speed. The direction of rotation is selected by which transistor input is being driven.

MODIFIED VARIABLE-OUTPUT ADD-ON CIRCUIT

The driver circuit shown in Fig. 2 is essentially identical to the one shown in Fig. 1, except that the Fig. 2 circuit has a third gate added to the mix. The Fig. 2 circuit is designed to operate NPN-input reversal circuits, including the Fig. 4 circuit in last month's column, as well as the circuits in Figs. 5 and 6 this month.

Like the previous circuit, this one revolves around an oscillator comprised of two gates (IC1-a and IC1-b, half of a 4011 CMOS quad two-input NAND gate). The output of the oscillator

Fig. 2. The basic circuit illustrated in Fig. 1A can be modified—as illustrated here—so as to function with any of last month's NPN-input circuits. Note that this circuit and the previous one are identical except that a third gate has been added to the circuit and R2 has been switched from the collector lead of Q1 to its emitter terminal.

at pin 4 is fed to a third gate (IC1-c). which is configured as an inverter. The inverter flips the polarity of the input signal and applies the resulting signal to the base of Q1, a 2N3904 NPN transistor configured as an emitter follower. Transistor Q1 is used to amplify the output signal. The circuit's output can be switched from one NPN input to the other to reverse the output voltage or the motor's direction of rotation.

D1

Up to this point all of the voltagereversal circuits we've worked with have been strictly DC output circuits, but our next circuit, which generates an AC output waveform, can be used to alter the operation of the voltagereversal circuits.

AC-DRIVER

Our next add-on circuit, see Fig. 3, connects to both inputs of any of last month's or this month's NPN-input voltage-reversal circuits, turning it into an AC output generator circuit. That allows you to experiment with a variable-frequency drive that can be used to control the speed of low-voltage AC motors: or, with the aid of a step-up transformer, the circuit can be used to drive a standard low-power 117-volt AC motor.

In the Fig. 3 circuit, half of a 4011 CMOS quad two-input NAND gate (IC1a and IC1-b) is configured as a variable-frequency square-wave oscillator, with an adjustable output frequency that ranges from about 20 Hz to over 1000 Hz. The oscillator's output at pin 4 of IC1-b is fed to the clock input of IC2, half of a CMOS 4013 dual D-type flip-flop. The outputs of the flip-flop at pins 1 and 2 are always 180 degrees out of phase; i.e., when one output is high or near 12 volts, the other output is low or at ground potential. The 4013—which in this application functions as a simple divide-by-two counter-produces a symmetrical output waveform that toggles at half the input frequency. The two outputs of IC2 at pins 1 and 2 are, respectively.

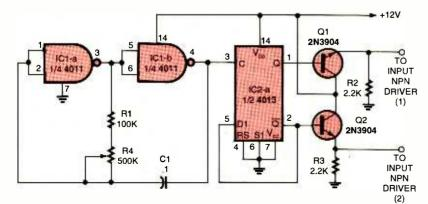


Fig. 3. The complementary outputs of this AC-driver circuit can be connected to the two 68 inputs of any of the NPN-input voltage-reversal circuits.

PARTS LIST FOR THE MODIFIED VARIABLE-OUTPUT ADD-ON CIRCUIT (FIG. 2)

SEMICONDUCTORS

IC1-4011 CMOS quad two-input NAND gate, integrated circuit Q1-2N3904 general-purpose silicon NPN transistor D1, D2—1N914 general-purpose, small-signal silicon diode

RESISTORS

(All fixed resistors are 1/4-watt, 5% units.) R1-500,000-ohm potentiometer R2---2200-ohm

ADDITIONAL PARTS AND MATERIALS

C1-0.1-µ.F. ceramic-disc capacitor Printed-circuit or perfboard materials, wire, solder, hardware, etc.

routed to a pair of 2N3904 generalpurpose NPN transistors, Q1 and Q2. Those transistors, configured as emitter followers, are used to supply drive current to the base terminals of the NPN transistors in the voltage-reversal circuits. To see how the AC Driver works, we'll jump ahead to this month's first voltage-reversal circuit to see how it operates, and then connect the two circuits together.

HexFET VOLTAGE-REVERSAL CIRCUIT

Figure 4 shows this month's first voltage-reversal circuit: Note that instead of bipolar junction transistors (BJTs) or conventional FETs, the Fig. 4

PARTS LIST FOR THE AC DRIVER (FIG. 3)

SEMICONDUCTORS

IC1-4011 CMOS quad two-input NAND gate, integrated circuit IC2-4013 CMOS dual D-type flip-flop, integrated circuit Q1, Q2-2N3904 general-purpose NPN silicon transistor

RESISTORS

(All fixed resistors are 1/4-watt. 5% units.) R1-100,000-ohm R2, R3-2200-ohm R4—500,000-ohm potentiometer

ADDITIONAL PARTS AND MATERIALS

C1-0.1-µF, ceramic-disc capacitor Printed-circuit or perfooard materials. wire, solder, hardware. etc.

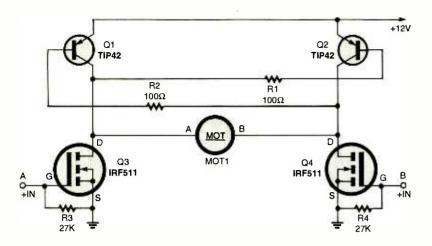


Fig. 4. This circuit differs from previous ones in that it combines a pair of PNP bipolarjunction transistors (Q1 and Q2) with a couple of N-channel HexFETs.

circuit uses a combination of PNP BJTs and N-channel HexFETs. The HexFETs are used as power-controlling components in this application. The two PNP power transistors, Q1 and Q2, are biased in a crisscross fashion as was done in our other voltage-reversal circuits (see last month's column). The two IRF511 N-channel HexFETs replace the two MJE3055 power transistors used in last month's Fig. 7 voltage-reversal circuit. In addition, the Fig. 4 circuit is set up for a positive instead of a negative input, as was used in last month's Fig. 7 circuit.

The following is a brief description of the Fig. 4 circuit and is presented especially for those who where unable to join us last month. As shown, the gate of each HexFET, Q3 and Q4, is tied to ground through its respective 27k resistor, R3 or R4, biasing each

HexFET off, allowing no current to flow from source-to-drain. When +12-volts is applied to input A, Q3 turns on, pulling its drain low. Turning Q3 on pulls the base of Q2 low, causing it to turn on, forcing its collector voltage to rise toward the positive supply voltage. The motor's A terminal is now tied low, while its B terminal is tied high, causing the motor to rotate in one direction.

When the positive bias previously applied to Q3 is removed and instead applied to the base of Q4, Q4 turns on feeding a forward-bias voltage to the base of Q1. That causes Q1 to turn on, feeding + 12-volts to the motor's A terminal. At the same time, Q4 provides a path to ground through Q4 for MOT1. Under those conditions, the motor rotation reverses.

Now let's see what happens when the Fig. 3 and Fig. 4 circuits unite to

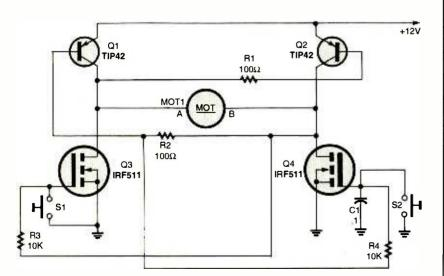


Fig. 5. This latching HexFET voltage-reversal circuit is little more than a slightly altered rendition of the Fig. 4 circuit.

PARTS LIST FOR THE HexFET VOLTAGE-REVERSAL CIRCUIT (FIG. 4)

SEMICONDUCTORS

Q1, Q2—TIP42 silicon PNP power transistor
Q3, Q4—IRF511 N-channel power HexFET

RESISTORS

R1, R2-100-ohm, ½-watt, 5% R3, R4-27,000-ohm, ¼-watt, 5%

ADDITIONAL PARTS AND MATERIALS

MOT1—12-volt DC motor
Printed-circuit or perfboard materials,
wire, solder, hardware, etc.

form a single motor-controller. The two outputs from the AC Driver (Fig. 3) connect to the A and B inputs of the reversal circuit in Fig. 4. Since the two outputs of the AC driver are always 180-degrees out of phase, only one of the HexFETs in Fig. 4 can be turned on at any given time. Each time the inputs flip-flop, the output polarity reverses, producing an alternating effect, making the voltage applied to the motor an AC source.

As an experiment, connect the secondary of a 12-volt, 1- to 3-amp transformer to the voltage-reversal output circuit in Fig. 4, and connect a very low-power 117-volt AC motor to the transformer's primary winding. Set the AC Driver to generate a 120-Hz output so that frequency of the signal applied to the transformer is 60 Hz. If the motor takes off, try varying the oscilla-

PARTS LIST FOR THE LATCHING HexFET VOLTAGE-REVERSAL CIRCUIT (FIG. 5)

SEMICONDUCTORS

Q1. Q2—TIP42 PNP silicon power transistor
Q3, Q4—IRF511 N-channel power

HexFET

RESISTORS

R1, R2—100-ohm, ½-watt, 5% R3, R4—10,000-ohm, ¼-watt, 5%

ADDITIONAL PARTS AND MATERIALS

C1—0.1-μF, ceramic-disc capacitor S1, S2—Normally open pushbutton switch

MOT1—12-volt DC motor Printed-circuit or perfboard materials, wire, solder, hardware, etc.

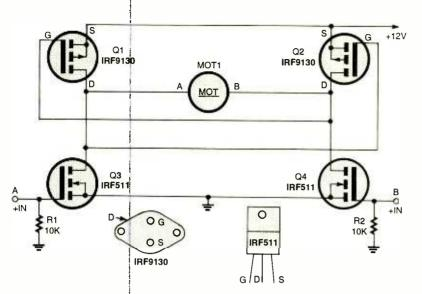


Fig. 6. This circuit, built around a pair of IRF9130 P-channel (Q1 and Q2) and a couple of IRF511 N-channel (Q3 and Q4) HexFETs, operates like the previous circuit.

tor frequency. The motor should increase in speed as the frequency increases and decrease as the frequency drops (I've not tried this so proceed with caution!). Adding a fuse in series with the power source feeding the circuit might be a wise move.

LATCHING HexFET VOLT-AGE-REVERSAL CIRCUIT

Our next entry, see Fig. 5, is a slightly altered rendition of the Fig. 4 circuit, making the resulting configuration a latching HexFET voltage-reversal circuit. In the Fig. 5 circuit, the gates of the two HexFETs (Q3 and Q4) are cross-coupled to each other's drain through a 10k resistor. A normally open pushbutton switch is connected from each HexFET's gate to ground. A 0.1-µF capacitor (C1) is connected from the gate of Q4 to ground. When power is first applied to the circuit, the input to Q3 goes high for a very brief period. Duting that period, the input to Q4 remains low because C1 has not had time to charge. That turns Q3 and Q2 on, supplying a positive voltage to output terminal B and ground to terminal A. The circuit is now latched in that condition. Pressing S1 turns Q3 off allowing Q4 and Q1 to turn on, reversing outputvoltage polarity. Pressing S2 causes the polarity of the output voltage to revert to its initial or startup condition.

ALL-HexFET VOLTAGE-REVERSAL CIRCUIT

Our last entry this time around,

PARTS LIST FOR THE ALL-HexFET VOLTAGE-REVERSAL CIRCUIT (FIG. 6)

SEMICONDUCTORS

Q1, Q2—IRF9130 or similar Pchannel power HexFET Q3, Q4—IRF511 or similar Nchannel power HexFET

ADDITIONAL PARTS AND MATERIALS

R1, R2—10,000-ohm, ¼-watt resistor

MOT1—12-volt DC motor Printed-circuit or perfboard materials, wire, solder, hardware, *etc.*

refer to Fig. 6, is an all-HexFET voltage-reversal circuit. The circuit is comprised of a pair of IRF9130 P-channel HexFETs (Q1 and Q2) and a couple of IRF511 N-channel HexFETs (Q3 and Q4), which probably don't constitute the best-matched complementary pairs. However, they were available and I found that they worked very well together.

The All HexFET Voltage-Reversal Circuit operates just like the previous circuit, but requires no base drive current as did the transistor version. The cross-coupled gates require only a voltage input not a current input. If a high-power voltage-reversal circuit is required, the all-HexFET approach would be the best choice to follow. It would be wise to search out and use a matched complementary pair of HexFETs with a suitable voltage and current ratings for the application at hand.

ROBOTICS WORKSHOP

(continued from page 66)

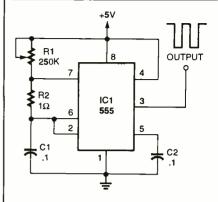


Fig. 6. A 555 timer IC can be configured to provide a train of pulses to operate a stepper motor in free-run mode—R1 controls the speed.

transistors (see Fig. 3), Darlington arrays, or MOSFETs to increase the current capacity of the circuit. Darlington arrays make short work of connecting stepper motors to CMOSand TTL-level components. For example, the ULN2003 Darlington array from Allegro Microsystems supports outputs of up to 500 milliamps per phase. The ULN2003 contains seven Darlington transistors with TTL-compatible inputs. Self-contained power driver ICs, such as the UDx2547B ICs also from Allegro, will drive all four inputs of a four-phase unipolar motor. Each phase can draw up to 600 milliamps without additional external circuitry. Figure 5 shows a pinout diagram of the UDx2547B.

Finally, you need a square-wave generator to provide the trigger pulses that drive the stepper motor. You can use the 555 timer wired as an astable multivibrator (see Fig. 6), if you merely want a free-running stepper motor demonstrator. If you're connecting your robot to a computer, such as through a parallel port, connect a pin from the PC to the trigger input of the stepper motor translator IC or circuit. Connect another pin from the PC to the direction input of the translator IC or circuit. You'll have to write control software using C, QBASIC, Visual Basic, or another programming language to activate the proper pins on the parallel port. Note that filter capacitors C1 and C2 are important, as the 555 puts out a lot of noise into the power supply, and this noise could regularly disturb the counting logic in the translator circuit or IC.

Next month: Robots and vision.

SCANNER SCENE

Space Calls

MARC SAXON

ptoelectronics has introduced an interesting and versatile receiver they call the OptoCom. Physically, it's a compact box that connects to any laptop or desktop computer. With the OptoCom's special software installed, you end up with a computer-controlled well-endowed triple-conversion receiver that's a 25-520- and 760-1300-MHz highspeed scanner. (Cellular frequencies are blocked, per federal requirements.)

OptoCom will provide you with the only scanner having the ability to follow both the Motorola and also the LTR trunked systems on any frequency. So you could, for example, monitor 400-MHz, 500-MHz, 800-MHz, and 900-MHz trunked systems. You can set up multiple trunked systems as well as conventional frequencies for scanning simultaneously.

This receiver can decode CTCSS, DCS, LTR, DTMF, and Motorola talk group IDs. It scans at up to 65 channels/second. Pipeline tuning scans 60-100 channels/second. A storescan feature allows downloading up to different frequencies OptoCom's internal memory. This permits scanning when away from the computer, such as while mobile.

NFM sensitivity is 0.5 µV from 25-1000 MHz, 3 μV above 1000 MHz. WFM sensitivity is 3 µV from 25-1000 MHz, 10 µV above. AM sensitivity is 2 μV from 25-1000 MHz, 5 μV above. NFM selectivity is -6 db at ±10 kHz and -50 db at ± 20 kHz.

The OptoCom has a built-in speaker, plus jacks for tape out, headphones, and an external speaker. There's a built-in telescoping antenna. It operates from 120 VAC and 13.8 VDC. The unit comes with the software and CI-5 interface. The cost is \$549.

For more information, contact Optoelectronics, 5821 NE 14th Avenue, Ft. Lauderdale, FL 33334; Tel. 954-771-2050; Web: www.opto electronics.com.

FOR THE BIRDS?

There has been increased hobby interest in extraterrestrial signals, what with the multinational space station finally under construction. This seems like a good time to run down some relevant frequencies within tuning range of scanners.

The Russian MIR has been noted in NFM mode on 121.75, 130.165, and

OFTOCOM OFTOELECTRONICS

> Connect the Optoelectronics OptoCom to any laptop or desktop computer and you'll have a terrific computer-controlled triple-conversion receiver that scans 25-520 and 760-1300 MHz.

143.625 MHz. Our Space Shuttle astronauts use 259.7, 270.0, and 296.8 MHz, AM mode, for voice communications while working outside the vehicle. The Space Shuttle has been reported with a data channel on 416.50 MHz.

The 137.00-138.00-MHz band has long been used for various satellite downlink transmissions, so it's worth searching here in NFM mode 5-kHz increments. A few of the frequencies reported of late include: 137.30, 137.40, 137.44, 137.46, 137.50, 137.62, 137.665, 137.685, 137.71, 137.745, 137.77, 137.80 and 137.85 MHz. These are beacons and data transmissions. You may discover a number of others.

Between 243.845-269.95 MHz (mostly NFM mode, but some WFM) there are numerous voice and data downlinks of U.S. military satellites. Sometimes the voices are scrambled, but not always. Once in a while you hear Russian, French, or Italian being spoken (occasionally even using AM mode). Search in 12.5- or 25-kHz steps.

The 399.90-404.00-MHz band is authorized for numerous satellite downlink uses. Search in 12.5- or 25kHz steps, NFM mode.

The Navstar GPS satellites transmit navigation signals on 1227.6 and 1575.42 MHz. These are primarily intended for military purposes, such as guiding smart missiles to zero in for pinpoint accuracy hits on designat-

targets. Military **GPS** receivers can also receive nuclear explosion alerts that the system transmits on 1381.05 MHz. There are several Russian navigational satellites on frequencies in the 149.90-150.03 MHz band, NFM mode.

For best results when using a hobby-grade scanner to search for any satellite signals, you'll need an outside antenna. A signal preamplifier (such as the GRE SuperAmplifier) is a definite help.

JEEPERS BEEPERS

When someone says beeper, the first thing that comes to mind is a radio pager. But remember the bumper beeper. That's a tiny electronic surveillance device surreptitiously attached to a suspect's vehicle by a federal or local enforcement agency. The unit transmits a signal to aid tailing and locating a suspect's vehicle. These devices most often transmit in the VHF low band using a 1/3-watt unmodulated carrier. They will transmit for 10 days and then automatically shut off.

Fact is, using electronics to locate and track vehicles is as much of an art as it is a science. While the humble bumper beeper remains in active use, it has inspired several high-tech spin-

Popular police and federal-agency bumper-beeper frequencies can be

(Continued on page 74) 71

COMM Links

Unusual Cases of EMI

JOSEPH J CARR

of our Ham Radio column. In addition to the types of topics we've addressed in the past, we'll be covering even more aspects of the electronics behind communications.

This month our focus will be on one of the undesirable things that comes

along with radio communications-electromagnetic interference (EMI)-as well as the necessity for electronic products (communications and otherwise) that possess electromagnetic compatibility (EMC). It's not always so easy. The problems of EMI/ EMC afflict all communications: commercial. governmental, citizen's band, and amateur radio. It's one of the things these services have in common.

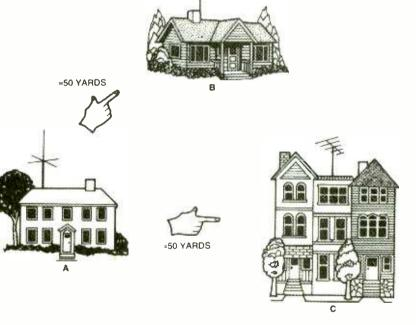
Over the years I've serviced a lot of different problems of EMI/ EMC, including residential, business, in-Some of them are pretty funny.

Even if your field of interest is limited to eliminating mobile ignition-system noise, the task can be daunting. I've seen cases where an ungrounded hood caused massive noise problems. And the fiberglass hoods found on some cars are absolutely evil if the bonding comes loose! In other cases, noise all across the band.

The master technician, a rough and ready fellow named Moodie, came down to the garage, determined to "... show that Carr kid how it's done." He inspected my work and could find no fault. He tried a few things himself, and after two hours was still unsuccessful.

> At that point, weary from lack of success (not to mention a twohour chewing out by Moodie), I leaned my elbow against the chrome roofline of the Crown Vicky. The noise stopped!

Why? One the features that distinguished the '56 Crown Vicky from less costly models was a 9-foot long curved chrome decoration strip around the front of the roof line, continuing on to the two sides of the vehicle. Get



dustrial and mobile. Fig. 1. This diagram shows the layout of one of the first EMI trouble spots I looked into. House "A" was the site of the CB equipment involved, while "B" and "C" were sites of interference.

SOME REMINISCING

During a much earlier period of my life I worked installing CB and landmobile two-way radios, as well as ordinary automobile radios. One of the main jobs for an installer of mobile electronic gear is to locate and suppress interference sources. And vehicles abound in such sources! The ignition and the charging system are prime culprits, but also causing problems are things like the gas-gauge sending unit, power windows, and almost anything else electrical. Today, we have a number of digital processors and computers on board as well 72 as the traditional noise sources.

noise is induced on the DC power lines that pass through the firewall from the engine compartment to the passenger compartment, where it is re-radiated and picked up by the electronic equipment. In some cases, an ungrounded engine exhaust pipe will re-radiate noise as effectively as an antenna.

All of those things are routinely found. But some are not so routine. Once (if you will permit me a nostalgic regression), I was working installing CB sets at the dawn of the CB era (late 1950s and early 1960s). The vehicle was a then recent-model 1956 Ford Crown Victoria sedan. I tried everything in the technician's bag of tricks, and the CB kept clicking with ignition the point? Nine-feet is guarter wavelength at the 11-meter (27 MHz) citizen's band, so even minute amounts of radiation would find a resonant situation and re-radiate right into the antenna! Cleaning and resetting the clips and screws that held the chrome strip fast solved the problem.

During that same period I worked part-time for an AM/FM broadcaster. It played mostly country music in the past, but had just started carrying what passed for "folk music" in those days. FM broadcasting was relatively new, and only then were large numbers of FM broadcast receivers being installed on hi-fi sets. In previous times. FM receivers were add-ons to AM

designs, so they tended to be low-fi. Listeners didn't notice the 60-Hz hum that permeated the signal because their receivers' audio rolled off considerably above 60 Hz (the -3 dB point was usually about 200-300 Hz). But when Dick Cerri's Music Americana went on the air, a lot of listeners called |

in and complained. The audience for that show had a lot of hi-fi owners whose equipment worked really well at 60 Hz. That hum was a huge component of the signal.

The problem with that system was that someone managed to install a new studio and never even considered using a common ground. One night, the chief engineer showed up with a roll of copper roofing flashing (7-inches wide, 1-lb/ft²), a foot-square 1/4-inch copper plate, some tinned copper braid, and a

drill. We placed the copper plate underneath the disk jockey's desk, and ran bonding braid from all pieces of equipment to that plate. The copper flashing was routed down the back of the desk, under the fake wall, to the transmitter. The flashing was bolted to a grounding surface on the footers of the transmitter. Unfortunately, there were no connectors and I broke three bits on some of the hardest steel I've seen trying to fasten that darn copper flashing.

When the chief engineer measured the hum before and after we had achieved at least 50 dB of suppression. It might've been more, but that was the limit of our test equipment at the time.

Some years later I was at Old Dominion College in Norfolk, Virginia, and working part-time to pay my way. Another rough and ready fellow was named Dexter. He was a fellow hamradio operator (which is how I met him), but he was also a broadcast engineer for one of the larger independent AM broadcast stations in the area. In his free time, ol' Dexter would found new FM broadcast stations, get the license, rent it and his station in his garage to budding new broadcasters, and sit back and collect the money. The broadcaster would stay in Dexter's garage until they could build their own transmitter and get it FCC approved. I was rather amused when someone showed me a copy of a book by televangelist Pat Robertson that showed the Christian Broadcasting Network's first FM station-it was a clear picture of Dexter's garage.

One day I was riding with another ham operator on the way over to Dexter's house. We were listening to

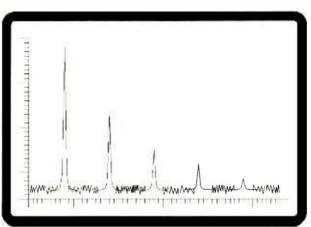


Fig. 2. Spectrum analyzers are essentially swept receivers that display output on a cathode-ray oscilloscope. The amplitude-vs.-frequency plot shown here is an example of such output.

another station, but were soon pretty certain that the interference we were hearing was coming from Dexter's transmitter. It was all up and down the FM band! Every half megahertz or so, there was Dexter's FM signal. The signal itself was really broad on its own frequency. When we got over to the house we ran inside and told ol' Dexter what we heard. He said that the shoestring had slipped again.

Huh? The what slipped?

We followed Dexter out to the garage and watched him open the rear door of the transmitter. Oddly, the thing didn't go off the air (the door AC interlocks were all shorted-don't try that at home, kids). The deviation meter was slashing back and forth, rather than oscillating about a fixed (legal) point. The 1000-watt final amplifier was in one deck of the 19-inch rack, and the exciter/modulator were in another deck. The coaxial cable between them had a black piece of shoelace dangling free. Dexter pushed the coax over to the side of the cabinet and refastened the knot that secured it. Sure enough, the deviation meter settled down as a result of this action.

A quick check on my buddy's car radio showed the problem was cured. even though the car radio was close enough to the antenna to be overloaded. For all these years I haven't been able to figure out why tying off the coax that way stopped the oscillation. If you have any good theories. please contact me (see the end of this column).

DON'T COMPLAIN TOO LOUDLY

My final example is one that I handled for a customer of a radio shop. A local ham operator was accused of causing television interference. His neighbors could hear his voice on their sets. In our area, the local FCC Field Engineering Office relied on volunteers to solve TVI problems for commercial, amateur-radio, and CB stations, and I was one of the volunteers. Consider Fig. 1, which represents the layout of the area. The interfering

signal was located in a duplex house ("A" in the diagram), and it had a vertical antenna.

Although the guy was a ham operator, he was using a citizen's band set. I checked the output of the transmitter and it was right at four watts (where it legally should be). I then inserted a pretty heavy-duty low-pass filter with a 33-MHz cut-off frequency and a very sharp roll-off slope. The output of the CB set went down only a very small amount equal to the insertion loss of the filter. That's a good sign that there was no harmonic radiation. Other tests showed that there were no spurious emissions of any sort. Yet the interference persisted even with the filter inline. Grounding was ruled out.

Refer to Fig. 1 again. The buildings were separated by not more than fifty yards or so. Again, the CB rig was at "A." The complainants were at "B" (a single family home), and "C" (a townhouse block). The loudest and most profane of the complainers was the president of the townhouse homeowner's association.

My first attempt was to solder a high-pass TVI filter directly to the antenna terminals of the tuner inside the TV set at "B" (I was also a qualified consumer electronics Certified Electronics Technician). The problem persisted. The interference didn't even abate. That's not supposed to happen, by the way. Putting a low-pass filter on 73 the HF transmitter and a high-pass filter directly on the TV tuner front-end is supposed to nip the problem in the bud. Right? After all, the ARRL Handbook said so.

Not if the interfering signal is onchannel!

So how could that be? The emission from the transmitter at "A" was at 27 MHz or so, and the interference was to VHF television channels, some of which weren't harmonically related to the transmitter frequency. I borrowed a Stoddard Field Strength Meter and went to work looking for the source of the problem. Sure enough, a signal was present on one of the non-harmonically related TV channels, and it got stronger and stronger as I got closer to the townhouse block ("C").

The problem turned out to be quite simple. The townhouse block had one television antenna in the center of the cluster (antennas were frowned on, and cable hadn't been installed in that neighborhood), so they used a Master Antenna TV (MATV) system. A single high gain antenna served the entire block. To give it enough signal, there was a 60-dB wideband amplifier at the antenna "head end." My more physically fit buddy climbed into the attic of the townhouse cluster and turned off the amplifier, while the CBer at "A" was transmitting. Simultaneously, the interference at "B" also disappeared!

We later pieced together what happened. The front-end RF amplifier transistor (a PNP germanium unit) was leaky (weren't most of 'em in those days?), and it was easily saturated. When the CB signal was picked up on the twin-lead transmission line (they didn't even use coax from the antenna to the amplifier!), it was rectified by the RF amplifier transistor. This created a large number of harmonics. To make matters more interesting, there were also a large number of TV and FM signals applied to the amplifier as well. These mixed together to produce a mish-mash of intermodulation products that were re-radiated back out the TV antenna. Unfortunately, for many of the frequencies the antenna was not only resonant (making the re-radiation very effective), it produced gain. The overall result was interference to both "B" and "C" sites.

I proved that the amplifier was causing the problem (and have since learned that it was not a rare case), but

the president of the homeowners association still complained that it must've been the CBer's four-watt setup that wrecked the amplifier. You can't win with some people.

One lesson learned: Keep your blaming, rebuking mouth zipped until you know for sure where the fault lies. After all, the cause of a problem might be in your own house.

The years I was doing EMI troubleshooting were a bit different than today. In those days, we would look for spurious emissions (parasitics) and harmonics from a transmitter with a communications receiver. field strength meter, or a tunable wavemeter. Today, we would probably use a spectrum analyzer. These instruments are essentially swept receivers with the output displayed on a cathode-ray oscilloscope as an amplitude-vs.-frequency plot (see Fig. 2 for an example of this).

If the spectrum analyzer is used, then it becomes really easy to check the output of a transmitter to see if the harmonics are legal. If the rules call for a harmonic to be -40 dBc (decibels below the carrier), then it becomes immediately apparent on the spectrum analyzer if the spec is not being met. You can also see if any other signals are present and do a site analysis to determine the possible signal combinations.

Spectrum analyzers can be quite expensive. It's possible to pay \$40,000 for one. But today you can also buy commercially built spectrum analyzers for less than \$2000. Some of these work by using your oscilloscope as the display, while others have a built-in oscilloscope.

If you are the type of person who doesn't find the building of complex electronic projects from scratch a daunting experience, then you might want to try building the Poor Man's Spectrum Analyzer kit produced by Murray Barlowe of Science Workshop (P.O. Box 310N, Bethpage, NY 11714-0310; Tel. 516-731-7628; Fax: 516-796-1693; e-mail mbarlowe@hoflink.com; Web: www.science-workshop.com). I've built two of them, one in the 1980s and one more recently. No, it will not replace a \$40,000 instrument, but it will give a good account of itself alongside some of the lesser instruments. Some people have built rather sophisticated versions of the Poor Man's Spectrum Analyzer using clever additions of their own.

As always, I can be reached by snail mail at P.O. Box 1099, Falls Church, VA 22041; or by e-mail at carrij@aol.com.

SCANNER SCENE

(continued from page 71)

monitored on any scanner, though most are shared with other radio services. Try these in either AM or NFM mode: 30.86–31.06 MHz (channels in 40-kHz steps), 31.12 MHz, 31.18–31.98 MHz (40-kHz steps), and 33.015, 33.06, 40.12, 40.17, 40.22, and 40.27 MHz. There are other frequencies available, but the foregoing appear to be the ones most often used. The US Secret Service is reported to use UHF frequencies 408.50 and 408.975 MHz.

Note that the well-known Lojack stolen-vehicle recovery system operates on 173.075 MHz. When a Lojack-equipped vehicle is reported stolen, a 300-watt base station transmitter sends out a signal to activate the 2.5-watt tracking transmitter hidden in the stolen vehicle. In many cities, police cars specially equipped with direction finders can use this signal to quickly track and locate the stolen vehicle, regardless of whether it's parked or in motion.

A system called Teletrac is used by many owners of vehicle fleets, such as trucks. The Teletrac base frequently transmits a signal that polls all of the vehicles in a fleet. This causes them to respond automatically with signals advising their specific locations, as determined by on-board **GPS** receivers. The Teletrac operator then notifies the fleet owner of the location of each vehicle. Brief messages can also be exchanged in this network. The frequency pairs used include 906.875/927.875 and 908.00/925.015 MHz. Teletrac is used in the Chicago, Detroit, Buffalo, and New York City metro areas, and possibly elsewhere as well.

Keep us posted! Let's hear from you with frequencies, column ideas, and questions. Our direct e-mail address is sigintt@aol.com. Our snail mail address is *Scanner Scene*, **Popular Electronics**, 500 Bi-County Blvd., Farmingdale, NY 11735.

New Products

HEAVY-DUTY MULTIMETER

Designed to withstand constant use in the field, the *HD110B Multimeter* is resistant to damage from water, dust, chemicals, voltage transients, and spikes. Special features of the HD110B include an oversized character display and an ergonomic shape. It is ideal for electricians, electrical contractors, industrial plant personnel, and HVAC/R installers and service people.



Functions include a 1500 VDC/1000 VAC voltage range; measurement of current to 10A and resistance to 20 megohms; and continuity, diode test, and data hold. A unique Safety Tester feature quickly checks for live circuits and indicates the presence of common power-supply voltages with a series of LEDs. Other features are high-voltage alerts, thirty-minute autooff to preserve battery life, anti-skid rubber holster, and tilt-stand.

The HD110B Multimeter costs \$149. For more information, contact Wavetek Wandel & Goltermann, Inc., 9045 Balboa Avenue, San Diego, CA 92123; Tel. 619-279-2200; Fax: 619-450-0325; Web: www.wavetek.com.

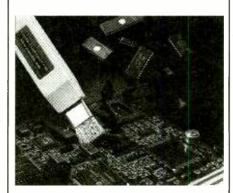
CIRCLE 70 ON FREE INFORMATION CARD

CONNECTIVITY TESTER

A small handheld connectivity tester, the *CT100* enables technicians to accurately locate all the interconnected points on a PCB within seconds,

simply by wiping a conductive brush over the surface of the board and listening for a tone. This design significantly reduces fault-finding time on virtually any type of PCB, especially boards with bus structures or surfacemount components where locating shorts and opens often is time consuming and frustrating.

To locate all points directly connected to a particular circuit node, the user attaches the CT100's clip to that node and sweeps all soldered connections on the board with the unit's conductive brush. An audible tone indicates a connection, and the edge of the brush or a single-point test probe can home in on its exact location. The CT100 has a maximum output of 150mV and comes complete with test probes, circuit marker, carrying case, and user manual.



The CT100 costs approximately \$151 (US). For more information, contact Circuit Trace, P.O. Box 70, Retford DN22 OSY, United Kingdom; Web: www.toneohm.com.

CIRCLE 71 ON FREE INFORMATION CARD

RADAR DETECTOR

The ESD-7850, a 7-band detector, alerts drivers to the presence of speed-monitoring systems—X, K, Ka, and Laser. The Safety Alert Traffic Warning band provides early warning of potential driving hazards, including nearby emergency vehicles, stationary road hazards, and oncoming trains. Strobe Alert technology warns of vehicles with transmitters that activate traffic lights at intersections in high-speed

emergency situations.

All seven bands provide audio and visual alerts on a high-visibility LED display. The detector is equipped with Cobra's LaserEye 360-degree laser




detection, which supplies multi-directional protection, and has a VG-2 band invisible to radar "detector detectors."

The ESD-7850 has a suggested retail price of \$239.95. For more information, contact Cobra Electronics Corp., 6500 W. Cortland St., Chicago, IL 50707; Tel. 773-889-8870; Fax: 773-794-1930; Web: www.cobraelec.com.

CIRCLE 72 ON FREE INFORMATION CARD

BATTERY CHARGER

The Power Advantage 30 Battery Charger is designed to increase the delivery of DC power to a solar electrical system's batteries from photovoltaic (PV) panels. The charger finds the maximum power point of the solar pan-



els and constantly re-adjusts for changes in sunlight, temperature, and battery voltage.

In addition to delivering 30 amps of 75


output current to deep-cycle lead acid batteries—typically used in solar systems—the Power Advantage features a powerful processor that monitors energy production, energy consumption, battery use, battery temperature, and illumination of the solar cells. The charger's processor communicates to Power Advantage's Virtual Control Panel software, which quickly monitors the system and shows voltage, current, and power of the PV panels. Data can easily be downloaded via modem to popular spreadsheet programs for monitoring and historical analysis.

The Power Advantage 30 Battery Charger has a list price of \$699. For more information, contact Fire-Wind&Rain Technologies LLC, 3920 E. Huntington Dr., Flagstaff, AZ 86004; Tel. 520-526-1133; Web: www.firewindandrain.com.

CIRCLE 73 ON FREE INFORMATION CARD

COMPUTER MONITOR PATTERN GENERATOR

Compact (1.5 \times 3.8 \times 5.7 inches) and lightweight, the *Model 1275 Hand-Held Computer Monitor Pattern Generator* is ideal for use by service technicians in field and bench applications. The Model 1275 provides basic test and alignment patterns necessary



for internal or external monitor adjustment, using crosshatch or dot pattern, color bars, and Raster patterns in red, green, blue, black, and white.

The device can be used to test 76 CGA, EGA, VGA, SVGA, and Mac

monitors with a wide range of resolutions. It works with both interlaced and progressive monitors. The pattern generator features convenient frontpanel controls and indicators, including the POWER ON/OFF switch, LED power indicator, left- or right-column switch, monitor-type selector switch, step-through Video Pattern Switch, and AC Adapter Power Jack.

The Model 1275 Hand-Held Computer Monitor Pattern Generator costs \$189. For more information, contact B&K Precision Corp., 1031 Segovia Circle, Placentia, CA 92870-7137; Tel. 714-237-9220; Fax: 714-237-9214; Web; www.bkprecison.com.

CIRCLE 74 ON FREE INFORMATION CARD

TWO-WAY RADIO

The *GRMS-21X*, a long-range two-way radio, produces one-watt RF out-put power and provides two-channel operation in the UHF (462-MHz) frequency range. It offers automatic squelch and a dual-color LED for identifying transmit "TX" and busy conditions. The compact radio is perfect for stuffing into a backpack, gear bag, or glove compartment.

The radio comes packaged with antenna and belt clip, as well as a desktop charger with power supply and two battery packs, and a rechargeable NiCd battery. Optional accessories include an ear bud speak-




er with in-line Push-to-Talk and microphone, a lapel speaker/microphone with ear jack, and a ¼-wave UHF magnetic mount mobile antenna.

The GRMS-21X costs \$199.95. For more information, contact Maxon America, Inc., 10828 NW Air World Drive, Kansas City, MO 64153; Tel. 816-891-6320; Fax: 816-891-8815; Web: www.maxonusa.com.

CIRCLE 75 ON FREE INFORMATION CARD

COMPUTER/CONTROLLER BOARD

The SBC-1 Single Board Computer/ Controller board and developer package was designed to make prototyping and final assembly quick and easy for the system designer. The SBC-1 features 8K of EEPROM and 8K of RAM; a powerful ROM-based monitor and



developer interface, including commands that allow the SBC-1 to be operated as a "slave" to any RS-232 device; 50 digital I/O signals when used in its maximum I/O configuration; and a 50-pin I/O port to connect I/O "brick" modules and racks where each one of 24 I/O signals can be selected as an input or output. There is one 0-to 5-volt, 8-bit, analog-to-digital-converter input, two RS-232 physical ports with DB-9 connectors, and a real-time clock that can be set or read from the monitor or TinyBASIC.

The SBC-1 comes complete with circuit board, a serial-port cable for connection to an IBM-compatible PC, a wall-block power supply, host computer software and programming examples, and a manual.

The complete SBC-1 package is \$179 in single quantities. For more information, contact Industrologic Inc., 3201 Highgate Lane, St. Charles, MO 63301; Tel. 314-707-8818; Web: www.industrologic.com.

CIRCLE 76 ON FREE INFORMATION CARD

Popular Electronics, July 1999

LINEAR POWER SUPPLY

The HWD Constant Voltage/Current Linear Power Supplies are designed for the lab bench or for a variety of system applications. The HWD Series provides full-rated voltage or current at any setting, without the need for any detailing.




The availability of RS-495 and RS-232 programming options makes the HWD series a versatile system test instrument. Digital voltmeter and ammeter provide accurate readings of the output voltage and current without the need of external DVMs. Features include digital meters, remote programming and sensing, and series parallel operation. The half-rack size unit has 10-turn voltage control, 10-turn current control, and an RS-485/RS-232 control option.

Models include maximum voltages of 6, 10, 20, 40, 60, 100, 200, and 400 VDC, and they range in price from \$950 to \$1200. For more information, contact Mid-Eastern Industries, 100 School St., Bergenfield, NJ 07621; Tel. 201-385-0500; Fax: 201-385-0702; Web: www.mideastind.com.

CIRCLE 77 ON FREE INFORMATION CARD

SOLDERING STATION

The Antex Model 660-TC Temperature Controlled Soldering Station can be mounted on a wall or bench and features an ergonomically designed 50-watt iron that remains cool to the touch



because the heating element is located directly under the tip. Providing tip-to-ground continuity for soldering sensitive electronic devices, this station has a thumbwheel for adjusting the tip temperature from 65° to 450°C (150° to 840°F).


Available with a wide selection of slide-on tips that fit the iron for specific types of soldering, the Antex Model 660-TC has LEDs to indicate "poweron" and "power-to-iron." A separate stand stores four extra tips and has a sponge to collect excess dross.

The Antex Model 660-TC Temperature Controlled Soldering Station has a list price of \$264.88. For more information, contact M.M. Newman Corp., 24 Tioga Way, P.O. Box 615, Marblehead, MA 01945; Tel. 800-777-6309 or 781-631-7100; Fax: 781-631-8887; Web: www.mmnewman.com.

CIRCLE 78 ON FREE INFORMATION CARD

GPS NAVIGATION UNIT

With a database of more than 20,000 cities world-wide, the *GPS 315* hand-held receiver can guide travelers from



place to place or simply help relate their position and location to the nearest city. Connecting it to a PC enables users to download additional information on attractions. Users can also access information from an optional companion CD-ROM containing hundreds of thousands of points of interest around the world. The unit has the ability to transfer saved locations, landmarks, and routes to a PC for storage and editing. It can be used with most PC software mapping systems that are available.

The GPS 315 contains a user-friendly menu interface that's easy to learn. Its powerful 12-parallel-channel receiver coupled with a sensitive quadrifilar antenna ensures superior tracking performance anywhere you may end up.

The GPS 315 has an estimated street price of \$149.99. For more information, contact Magellan Corp., 960 Overland Court, San Dimas, CA 91773; Tel. 800-611-7955 or 909-394-5000; Fax: 909-394-7050; Web: www.magellangps.com.

CIRCLE 79 ON FREE INFORMATION CARD

CABLE VERIFIER SERIES

Ranging from a LAN and Telco cable tester to a LAN multi-cable checker



and traffic detector, the Cable Verifier (CV) Series testers are among the smallest in the market and easily fit into shirt pockets, tool belts, and tool kits.

Testing is as easy as plugging the connectors into a particular tester and viewing the status of the front-mounted LED array. The CV Series is ideal for locating and fixing problems in existing Datacom, Telecom, and Video cabling systems.

For LAN cable applications, there are nine CV models. Other models help wiring installers and service technicians in the Telco industry verify proper wiring. There is also a tester that provides quick and easy verification of 75-ohm CATV cabling or any coax cables that terminate in "F"-type connectors.


The Cable Verifier Series range in price from \$79 to \$799. For more information, contact Wavetek Wandel & Goltermann, Inc., 9045 Balboa Ave., San Diego, CA 92123; Tel. 619-279-2200; Fax: 619-450-0325; Web: www.wavetek.com.

CIRCLE 80 ON FREE INFORMATION CARD

MOBILE ROBOTS: INSPIRA-TION TO IMPLEMENTATION. 2nd EDITION

by Joseph L. Jones. Bruce A. Seiger. and Anita M. Flynn

Robotics has made quantum leaps since the first edition of this book was published. This book helps readers keep pace with the ever-growing and rapidly expanding field of robotics. Using photographs, illustrations, and informative text, this edition provides step-by-step instruction in the process



of building two robots-the TuteBot and the Rug Warrior.

Additional material includes a number of projects for the Rug Warrior, examples of robot projects and products by commercial and research groups, and heuristics and advice about robot design. The appendices have been revised and updated, and an appendix on robot contests has been added, as has information on programs and activities for robot enthusiasts.


Mobile Robots: Inspiration To Implementation, 2nd Edition costs \$32 and is published by A. K. Peters, Ltd., 63 South Avenue, Natick, MA 01760; Tel: 508-655-9933: Fax: 505-655-5847.

> **CIRCLE 94 ON FREE** INFORMATION CARD

PATENT, COPYRIGHT & **TRADEMARK**

by Stephen Elias

This book provides clear, plain-English definitions of intellectual property ter-78 minology, including definitions of new intellectual property terms spawned by the Internet. Whether you're completely new to the topic and want a basic overview, are about to enter into an



agreement and want to understand all the terms before you sign, or need the answer to a specific question, this book is an essential guide. The book contains clear and concise overviews of patent. copyright, trademark, and trade secret laws.

Readers can find the information they need quickly and easily-all entries are organized by topic and extensively cross-referenced. Key statutes and sample forms are included along with intellectual property resources and Web sites.

Patent, Copyright and Trademark, 3nd Edition costs \$24.99 and is published by Nolo Press, 950 Parker Street, Berkeley, CA 94710; Tel: 800-992-6656 or 510-549-1976: Fax: 510-548-5902: Web: www.nolo.com.

> **CIRCLE 95 ON FREE** INFORMATION CARD

CIRCUIT TROUBLESHOOTING **HANDBOOK**


by John D. Lenk

This problem-solving guide helps readers coax peak performance from and resolve faults in a wide variety of circuits. It provides a complete description of the operation of important circuits and shows how each circuit's characteristics may figure in its failure or poor performance.

Books Now To order books in this magazine or,

any book in print. Please call anytime day or night: (800) BOOKS-NOW (266-5766) or (801) 261-1187 ask for ext. 1456 or visit on the web at http://www.BooksNow.com/popularelectronics htm.

Free catalogs are not available.



Among the circuits covered are Op-Amps, Audio Amps, Linear Supply, Switching Supply, Data Converter, Voltage-Frequency Converter, and Oscillator/Generator.

Without abstract theory or complicated math, this handbook gives clear explanations and hands-on troubleshooting procedures that point quickly toward the source of any circuit malfunction-whether it's the capacitor, transistor, resistor, IC, or any other component. Emphasis is placed on testing and the circuit's responses to the tests.

Circuit Troubleshooting Handbook costs \$39.95 and is published by McGraw-Hill, 1221 Avenue of the Americas, New York, NY 10020; Tel. 800-2MCGRAW; Web: www.ee.mcgraw-hill.com.

> **CIRCLE 96 ON FREE** INFORMATION CARD

MAKING YOUR OWN PRINTED CIRCUIT BOARDS, 2nd EDITION

from JV Enterprises

Designed for the home hobbyist or small-business owner, this book describes a process that results in perfect single- and double-sided printed circuit boards with feature resolutions of 10 mils and less. The second edition adds over 50 pages of new material, as well as 30 illustrations and additional tables.

New chapters cover schematic capture; placement and routing, including information on the layout of analog, digital, and RF circuits; and an updated resource list.

Making Your Own Printed Circuit Boards, 2nd Edition costs \$14.95 plus \$3 S&H and is published by JV Enterprises, P.O. Box 370, Hubbardston, MA 01452; Tel: 978-928-5655; Web: http://home.att.net/~jventerprises.

> **CIRCLE 97 ON FREE** INFORMATION CARD

JOIN THE SEARCH

(continued from page 36)

and orbiting relay stations.

In addition to analyzing signals, some SETI League computers also control the station. Remember the computer-controlled microwave receivers discussed above? They can often be tuned by software, driven from the PC's serial, parallel, or universal-serial-bus (USB) port. Antennas can similarly be computer-aimed, if they're equipped with software-driven azimuth and elevation rotors. Some SETI computers make lights flash and bells ring whenever they detect something interesting. And the most advanced of the computers used by SETI League members also dial into the Internet when an interesting candidate signal is received, automatically alerting other participants that their assistance in signal verification is required.

(More SETI computer information may be found in the "Software" chapter of The SETI League Technical Manual.)

Putting It All Together. When I built my first amateur dish more than twenty years ago, I was going it alone. That was frustrating, because I had to learn from my own mistakes. Today there's assistance. The nonprofit, membership-supported SETI League exists to help you become one of the 5000 active Argus observers. Though only 1000-members strong at present, The SETI League is still a young organization, just three years into its search. The aroup's volunteer regional coordingtors in over 50 countries on six continents have already helped more than five dozen members to put stations on the air. The SETI League's extensive Web site and various books and articles are already attracting hundreds of like-minded enthusiasts into the SETI community. To come on line with The SETI League, e-mail them your postal address (join@setieague.org), call their membership hotline (800-TAU-SETI), or write for a free brochure. Together, amateur SETI volunteers may well end humanity's isolation in the universe.

SOUND PARTNER

(continued from page 44)

time to test the project. Note: No calibration adjustments are needed. Simply plug PL1 into the headphone output of the personal sound system and connect two 16-

Adjust the audio level for headphone 1 (J1) using the volume control of the personal-sound system. After that, adjust volume of headphone 2 by adjusting R1. Caution: Never use the Sound Partner without a headphone connected to J1. Doing so could damage your

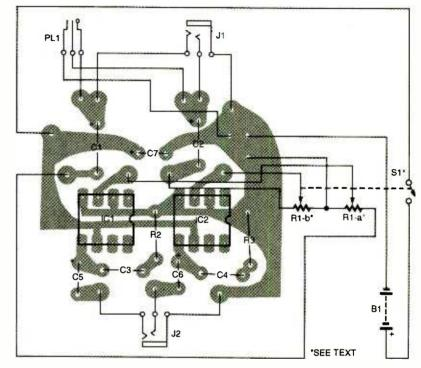


Fig. 5. Assemble the Sound Partner's printed-circuit board guided by this parts-placement diagram. Note that with the exception of the input and output jacks, the battery with its holder, and the VOL-UME control (R1), all of the components mount to the printed-circuit board.

to 100-ohm stereo headphones to the Sound Partner outputs (J1 and J2). Set power switch \$1 (ganged to R1) to the off position, install the batteries in their holder, and the Sound Partner is ready for use.

personal sound system.

When all is working properly, there is nothing left to do but seal the project into its enclosure, plug it into your personal sound system, and share that must-hear tune.

PARTS LIST FOR THE SOUND PARTNER

RESISTORS

(All fixed resistors are 4-watt, 10%

R1-10,000-ohm dual-gang audio taper potentiometer with SPST switch (see text)

R2, R3-10-ohm

CAPACITORS

C1, C2-4.7-µF, 16-WVDC, miniature electrolytic

C3. C4 0.01-µF, ceramic-disc or metal-

C5, C6-220-µF, 16-WVDC, miniature electrolytic

C7-100-µF, 16-WVDC, miniature electrolytic

ADDITIONAL PARTS

AND MATERIALS IC1, IC2-LM386 low-power audio-

amplifier, integrated circuit

B1-6-volt battery, see text J1, J2-4-inch stereo phone jack (see

text)

PL1-1/s-inch stereo phone plug (see text)

S1—SPST (ganged to RI)

Printed-circuit materials, 8- to 100-ohm headphones, plastic knob, enclosure, battery holder, IC sockets, wires, solder, hardware, etc.

Popular Electronics, July 1999

ADVERTISING INDEX

Popular Electronics does not assume any responsibility for errors that may appear in the index below.

Free Information Number Page		Free Information Number Pag		
	AES 48	26	Interactive Image Technologies CV4	
_	Alfa Electronics53	_	Intronics, Inc59	
_	All Electronics62	_	James Electronic Services46	
_	Allison Technology57		KNS Instruments58	
	Amazon Electronics56		Lynxmotion58	
	Andromeda Research59	161	MCM ElectronicsCV3	
	Arrow Electronics46	139	Mendelson's57	
_	Basic Electrical Supply57	174	MicroCode EngineeringCV2	
_	Bsoft 52	_	Modern Electronics58	
32	C&S Sales, Inc50	165	Mouser46	
_	Cable USA58		Pioneer Hill Software46	
173	Cadsoft, Inc13	150	Prairie Digital Inc52	
_	Circuit Specialists53	143	Print 52	
_	CLAGGK, Inc15	142	Print 61	
	Cleveland Inst. of Electronics33	153	Print Products Int'l47	
_	Command Productions48		ProPlanet59	
164	Dalbani 49		Securetek56	
_	EDE Spy Outlet 58	40	Sencore, Inc5	
-	Electronic Tech. Today45	_	Technological Arts56	
_	Engineering Express56	137	Telulex 47	
_	Foley-Belsaw55		Test Equipment Depot61	
_	General Device Instruments62		UCANDO Videos54	
_	Global Electronics59	_	Unbound48	
_	Grantham College of Eng8	_	US Cyberlab54	
	Grich RC Inc58	_	Vision Electronics57	
_	Home Automation Systems59	_	Weeder Technologies56	
_	ICS Computer Training57		World Wyde 53	
	Information Unlimited54	_	Zagros Robotics59	

ADVERTISING SALES OFFICES

Gernsback Publications, Inc. 500 Bi-County Blvd. Farmingdale, NY 11735-3931 Tel. 516-293-3000 Fax: 516-293-3115

Larry Steckler, EHF/CET

President (ext. 201) e-mail: advertising@gernsback

Adria Coren

Vice-President (ext. 208)

Ken Coren

Vice-President (ext. 267)

Christina Estrada

Assistant to the President (ext. 209)

For Advertising ONLY Tel. 516-293-3000 Fax: 516-293-3115

Larry Steckler

Publisher

Marie Falcon

Advertising Director (ext. 206)

Adria Coren

Credit Manager (ext. 208)

Subscription/ Customer Service/ Order Entry

Tel. 800-827-0383 7:30 AM - 8:30 PM CST

ADVERTISING SALES OFFICES

EAST/SOUTHEAST

Megan Mitchell

9072 Lawton Pine Avenue Las Vegas, NV 89129-7044

Tel. 702-240-0184 Fax: 702-838-6924

e-mail: mmitchell@gernsback.com

MIDWEST/Texas/Arkansas/ Oklahoma, Colorado, Arizona

Ralph Bergen

One Northfield Plaza, Suite 300 Northfield, IL 60093-1214

Tel. 847-559-0555 Fax: 847-559-0562

e-mail: bergenrj@aol.com

PACIFIC COAST/Mountain States

Anita Bartman

Hutch Looney & Assoc., Inc. 6310 San Vicente Blvd.

Suite 360

Los Angeles, CA 90048-5426 Tel. 323-931-3444 (ext. 227)

Fax: 323-931-7309

e-mail: anita@hlooney.com

The Source For All Of Your Electronics Needs then ordering, please provide this code: SOURCE CODE: POP66

Prices effective May 18, 4399 through July 30_1995

For over 20 years, MCM has been the leading supplier to the electronics service industry. Huge inventory, rapid delivery and competitive prices have made MCM the choice for:

- Hobbyists
- Service Technicians
- **Educators**

- Installers

Discover the MCM difference, call today for your free catalog.



Order #50-6265

100W Subwoofer **Amplifier** Module

Ideal for anyone interested in making their own powerful subwoofer. Internally, this amplifier isolates, then sums the left and right inputs to give a single mono channel with 100W RMS output @ 40hm, 85W RMS @ 80hm. • Speaker level inputs •Satellite outputs •Line level inputs •Auto turn-on •12dB continuously variable 60Hz~160Hz crossover •Adjustable level control •0°/180° phase

selector •Fully sealed rear housing • Requires 81/2" square opening • Call for quantity pricing



Order #82-835

DEFENDER O CCD Camera

format black and white CCD camera features built-in iris and operates in subdued light to 0.3 lux. Includes 12VDC, 150mA adaptor. NTSC composite video output via BNC connector. Lens not included. Regular price \$129.00

Lenses

viewing						
Order #	Description	Angle	Mount	(ea.)		
82-870	4mm	101°	CS	\$59.95		
82-875	8mm	40°	С	59.95		
82-880	16mm	21°	C	59.95		

Viewing



Order #29-1335

aled Lead Acid Batte 12 volt, 4.5 Amp/hour battery is ideal for security and other power backup applications. 0.25" tabs accept standard

quick-disconnects. Dimensions 31/2" x 2%" x 4". Regular price \$26.95



Order #72-4025



3½ digit DMM measures AC/DC voltage from 200mV~600V, resistance to 2000Mohm, capacitance

to 20µF, transistor her gain and audible continuity test. Requires 9V battery (#290-080) not included. Dimensions: 234" (W) x 534" (H) x 114" (D) Regular price \$65.95.

Order #32-4425

temote Control A/B Switch

Remote controlled RF switch allows selection from two sources for output to TV or VCR, via infrared remote. Frequency range: 5MHz-8900MHz. "F" type in/out connections. Remote requires two "AA" batteries not included (#290-070). Regular price \$25.75



Multi-Voltage Power Supply Fully regulated supply

provides up to two amps, at the following selectable voltages: •3 •4% •6V •7%V •9V •12V. Regular price \$16.95.





Pre-Assembled **Circuit Modules**

Ideal for repairing old equipment, prototype work or your latest project. These well constructed PC boards are fully assembled, tested and ready to use. Supplied with application instructions and technical specifications. All operate from a single 12VDC source. Call your MCM Sales Representative for more information on over 120 available modules.

urder #	Description	Heg.	Sale
28-4795	1W audio amplifier	\$7.49	\$5.99
28-4796	5W audio amplifier	13.95	11.15
28-4800	5W x 2 stereo amplifier	24.95	19.96
28-4801	15W x 2 stereo amplifier	39.95	31.96
28-4851	88~108MHz FM	24.95	19.96
	transmitter		
28-4785	2 digit LED counter	14.95	11.96
28-5115	Flip-flop relay	14.95	11.96
28-4825	VOX relay	17.95	14.36
28-4815	Electric quitar preamplifie	r 8 95	7 16



Solar "Power Supply"

Intended to maintain car batteries when vehicle is parked for extended periods of time, this solar panel generates 350mA @ 15VDC in full sunlight. Completely weatherproof design is UV/shock/hail resistant, Dimensions: 12" (L) x 12" (W) x 1" (D). Regular price \$74.95.

00-543-4330

www.mcmelectronics.com Hours: M~F 7 a.m.~9 p.m., Sat. 9 a.m.~6 p.m., EST.

Shipping! In stock orders received by 5:00 p.m.

Same Day

(YCUR TIME), are shipped the same day.




MCM ELECTRONICS®

650 CONGRESS PARK DR CENTERVILLE, OH 45459 A PREMIER FARNELL Company

SOURCE CODE: POP66

CIRCLE 161 ON FREE INFORMATION CARD

THE WORLD'S MOST POPULAR DESIGN TOOL CHOSEN BY OVER 100,000 USERS!





Full-featured schematic capture and SPICE circuit simulation!

The world's most popular circuit design tool that sets the standard for powerful, insightful SPICE simulation. Create professional looking schematics and then with the flick of a switch, display simulated waveforms live on a suite of virtual instruments. Includes 15 powerful analyses and a library of over 4,000 robust component models.





Power-packed PCB layout with autorouting and real-time DRC!

EWB Layout is a powerful board layout package for producing high-quality, multi-layer printed circuit boards. Offering tight integration with our schematic capture program, EWB Layout is the best way to quickly produce well-designed boards.

CALL FOR INFORMATION AND PRICING ON OUR PROFESSIONAL EDITION.

800.263.5552

BUY BOTH AND SAVE! \$598.\$548

30-DAY MONEY-BACK GUARANTEE

Fax: 416-977-1818

E-mail: ewb@interactiv.com



For a free demo, visit our website at www.electronicsworkbench.com

CIRCLE 26 ON FREE INFORMATION CARD