

NEW VERSION!

Electronics Workbench Version 5 with analog, digital and mixed A/D SPICE simulation, a full suite of analyses and over 4,000 devices. Still the standard for power and ease of use. Now ten times faster. Still the same low price.

Join over 75,000 customers and find out why more engineers and hobbyists buy Electronics Workbench than any other SPICE simulator. You'll be working productively in 20 minutes, and creating better designs faster. We guarantee it!





High-End Features

TRUE MIXED ANALOG/DIGITAL	YES
FULLY INTERACTIVE SIMULATION	YES
ANALOG ENGINE	SPICE 3F5, 32-BIT
DIGITAL ENGINE	NATIVE, 32-BIT
GMIN STEPPING	YES
TEMPERATURE CONTROL	EACH DEVICE
PRO SCHEMATIC EDITOR	YES
HIERARCHICAL CIRCUITS	YES
VIRTUAL INSTRUMENTS	YES
ON-SCREEN GRAPHS	YES
ANALOG COMPONENTS	OVER 100
DIGITAL COMPONENTS	OVER 200
DEVICE MODELS	OVER 4,000
MONEY-BACK GUARANTEE	30-DAY
TECHNICAL SUPPORT	FREE

Powerful Analyses

DC OPERATING POINT	YES	
AC FREQUENCY	YES	
TRANSIENT	YES	
FOURIER	YES	
NOISE	YES	
DISTORTION	YES	

30-DAY MONEY-BACK GUARANTEE

VERSION 5.0 FOR WINDOWS 95/NT/3.1. Upgrades from previous versions \$79.

FEATURES OF ELECTRONICS WORKBENCH VERSION 5

GENERAL

ANALYSES

COMPONENTS

7421 7422 7425 7426 7427 7428 7430 7432 7433 7437 7439 7440 7442 7445

VIRTUAL TEST INSTRUMENTS Ought / ERF U / Lee lost / Er / Lee / Le



INTERACTIVE IMAGE TECHNOLOGIES LTD., 908 Niagara Falls Boulevard, #068, North Tonawanda, New York 14120-2060 / Telephone 416-977-5550 TRADEMARKS ARE PROPERTY OF THEIR RESPECTIVE HOLDERS. OFFER IS IN U.S. DOLLARS AND VALID ONLY IN THE UNITED STATES AND CANADA. ALL ORDERS SUBJECT TO \$15 SHIPPING AND HANDLING CHARGE

CALL 800-263-5552



Fax: 416-977-1818 Internet: http://www.interactiv.com CompuServe: 71333,3435/BBS: 416-977-3540/E-mail:ewb@interactiv.com CIRCLE 13 ON FREE INFORMATION CARD

Popular Electronics

COVER STORY

31 Build a Lie Detector

Find out who's telling the truth with this Galvanic Skin Resistance monitor. Just press two fingers on the Detector's "electrodes" and you're all set. It's great for parties or even classrooms. The Lie Detector can also be used as a biofeedback device by providing you with a visual and audible indication of how your skin's resistance is changing—Skip Campisi

CONSTRUCTION

42 Build a High-Efficiency Lighting System

Tired of high lighting bills? Quit wasting electricity on lights that don't work as efficiently as they could; here's a better option. With this system you'll save 90 percent on your monthly lighting bill—these are substantial savings you'll notice right away. Build these units for both home and office lights and save at both locations—Stephen R. Rosenberg

FEATURES

39 Recharging Electric-Vehicle Batteries

Electric vehicles have finally hit the streets, but just how far can you travel in them before they run out of battery power? Join us for a look at the methods and systems being put in place to ensure EVs get you to and from your destinations—*Bill Siuru*

45 All About Amateur Communications Modes

The technology used by radio amateurs has certainly improved over the years; we've really come a long way. Here's a historical exploration of the many communications methods used by hams, past and present. From Morse code to computers, it's all right here—Karl T. Thurber, Jr.

APRIL 1997

Vol. 14. No. 4





Page **31**



Page 39



POPULAR ELECTRONICS (ISSN 1042-170-X) Published manthly by Gernsback Publications, Inc. 500 Bi-County Baulevard, Farmingdale, NY 11735.

Periodicals postage paid at Farmingdale, NY and at additional mailing offices. One-year, twelve issues, subscription rate US, and possessions \$21.95. Canada \$28.84 (includes G.S.T. Canadian Goods and Services Tax Registration No. R125166280), all other countries \$29.45. Subscription orders payable in US funds only. International Postal Maney Order or check drawn on a US, bank, US, single copy price \$3.99. Copyright 1996 by Gernsback Publications, Inc. All rights reserved. Hands-on Electronics and Gizmo trademarks are registered in US, and Canada by Gernsback Publications, Inc. Popular Electronics trademark is registered in US, and Canada by Electronics Technology Today, Inc. and is licensed to Gernsback Publications, Inc. Printed in USA.

Postmaster: Please send address changes to Popular Electronics, Subscription Dept., P.O. Box 338, Mount Morris, IL 610.54-9932

A stamped self-addressed envelope must accompany all submitted manuscripts and/or artwork or photographs if their return is desired should they be rejected. We disclaim any responsibility for the lass or damage of manuscripts and/or artwork or photographs while in our possession or otherwise.

As a service to readers. Popular Electronics publishes available plans or information relating to newsworthy products, techniques, and scientific and technological developments. Because of possible variances in the quality and condition of materials and workmanship used by readers. Popular Electronics disclaims any responsibility for the safe and proper functioning of reader built projects based upon or from plans or information published in this magazine.

April 1997, Popular Electronics

PRODUCT REVIEWS

8 Hands-On Report

Heathkit camcorder servicing course

12 Product Test Report

Canon ES6000 camcorder

COLUMNS

20 Net Watch

Become Your Own Travel Agent—Dan Karagiannis

25 Multimedia Watch

A Pair of Unusual Controllers—Marc Spiwak

27 Scanner Scene

Scanning the Wild Blue Yonder—Marc Saxon

57 Think Tank

Craig's Back With a Vengeance—John Yacono

60 Antique Radio

Roaming the Stars Once More—Marc Ellis

62 DX Listening

Answering Mail—Don Jensen

63 Computer Bits

Customize Your Greatest Hits Web Page—Jeff Holtzman

65 Circuit Circus

Code-Practice Oscillators—Charles D. Rakes

68 Ham Radio

A New Chip for RF Builders—Joseph J. Carr

DEPARTMENTS

- 4 Editorial
- 6 Letters
- 28 New Products
- 29 Electronics Library
- 71 Popular Electronics Market Center
- 102 Advertiser's Index
- 102A Free Information Card

Popular Electronics

Larry Steckler, EHF CET. editor-in-chief and publisher

EDITORIAL DEPARTMENT

Dan Karagiannis, editor Teri Scaduto, assistant editor Evelyn Rose, editorial assistant

Joseph J. Carr, K4IPV, contributing editor

Marc Ellis, contributing editor
Jeffrey K. Holtzman,
contributing editor

Don Jensen, contributing editor

Charles D. Rakes, contributing editor

Marc Saxon, contributing editor Marc Spiwak, contributing editor John Yacono, contributing editor

PRODUCTION DEPARTMENT

Ruby M. Yee, production director Ken Coren, desktop production director Lisa Baynon, desktop production Kathy Campbell, production assistant

ART DEPARTMENT

Andre Duzant, art director Russell C. Truelson, illustrator

CIRCULATION DEPARTMENT Jacqueline P. Cheeseboro,

circulation director Theresa Lombardo, Circulation assistant

Michele Torrillo, POPULAR ELECTRONICS bookstore

BUSINESS AND EDITORIAL OFFICES

Gernsback Publications, Inc. 500 Bi-County Blvd. Formingdale, NY 11735 1-516-293-3000 FAX. 1-516-293-3115 Web: http://www.gernsback.com President. Larry Steckler

SUBSCRIPTION CUSTOMER SERVICE/ ORDER ENTRY 1-800-827-0383 7:30 AM - 8:30 PM EST

Advertising Sales Offices listed on page 102

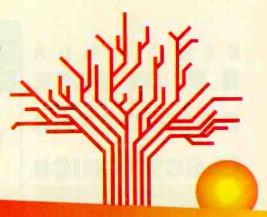
Composition by Mates Graphics Cover Illustration by Michael Linley



Since some of the equipment and circuitry described in POPULAR ELECTRONICS may relate to or be covered by U.S. patents. POPULAR ELECTRONICS disclaims any liability for the infringement of such patents by the making, using, or selling of such equipment or circuitry, and suggests that anyone interested in such projects consult a patent attorney.

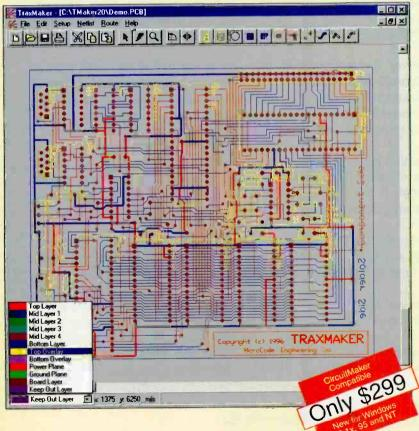
TraxMaker

A Virtual Environment For Growing Printed Circuit Boards



"Finally, a low cost, easy to use, professional quality, PCB design tool"

TraxMaker is a Printed Circuit Board (PCB) layout program that supports multiple layers along with full auto placement of components and autorouting of tracks. TraxMaker makes good design practice easy, according to user definable "Design Rules". It has a familiar, easy to learn Windows interface. TraxMaker is a truly cost effective package which is sure to handle your most demanding PCB design tasks. TraxMaker can be used as a standalone product or with compatible schematic capture products. When used in conjunction with CircuitMaker, TraxMaker completes a powerful beginning to end circuit design system.



TraxMaker Features

- Exceptionally easy to learn and operate
- 6 signal layers plus power and ground planes, top and bottom overlays, and solder and paste masks
- Built-in autorouter which provides routing of entire board, individual nets, pad to pad (without net), or interactive (using ratsnest)
- Automatic component placement with user definable placement grid and keep-out areas
- Full support for both through-hole and surface mount components
- Output to any Windows compatible printing device, Gerber files, and Excellon N/C drill file
- Import CircuitMaker, Protel, and Tango netlists
- · Orthogonal, curved, and any angle tracks
- Design objects include tracks, pads, vias, arcs, free text, rectangular and polygon fills
- Includes a wide selection of component patterns and new patterns can be quickly and easily created
- Choose either Metric or English units
- Maximum resolution of .001 inches (1 mil)
- Maximum board size of 32 x 32 inches

Call Now to Order or Request Additional Information

800-419-4242







FREE Functional Demo

Product literature and a free functional TraxMaker demo are available on the Internet at http://www.microcode.com, on CompuServe (GO MICROCODE) and on America Online by doing a file search for TraxMaker

EARN YOUR B.S. DEGREE IN COMPUTERS OR ELECTRONICS



By Studying at Home

Grantham College of Engineering, now in our 46th year, is highly experienced in "distance education"—teaching by correspondence—through printed materials, computer materials, fax, modem, and phone.

No commuting to class. Study at your own pace, while continuing on your present job. Learn from easy-to-understand but complete and thorough lesson materials, with additional help from our instructors.

Grantham offers three separate distanceeducation programs, leading to the following accredited degrees;

(1) The B.S.E.T. with Major Emphasis in Electronics.

(2) The B.S.E.T. with Major Emphasis in Computers.

(3) The B.S.C.S. — the Bachelor of Science in Computer Science.

An important part of being prepared to move up is holding the right college degree, and the absolutely necessary part is knowing your field. Grantham can help you both ways—to learn more and to earn your degree in the process.

Write or phone for our free catalog. Toll free, 1-800-955-2527, or see mailing address below.

Accredited by the Accrediting Commission of the Distance Education and Training Council

GRANTHAM College of Engineering

Grantham College Road Slidell, LA 70460

Editorial

Truthfully Speaking

They have been around for years and used in thousands of police investigations. But even in this decade of high-profile criminal cases, lie detectors, or polygraphs, are still not admissible as evidence in most courts.

Why is that?

The answer lies (no pun intended) in how professional lie detectors work. They are called "polygraphs" because they measure various biological factors—such as heart and respiratory rate, and Galvanic Skin Resistance (GSR)—to determine when someone's "fibbing." The idea behind taking those measurements is that people supposedly get nervous when they lie; as a result their readings should change accordingly.

However, it might not work that way in the real world. Let's face it, everyone's different. Even if you begin with a solid baseline reading of a relaxed subject to use as a reference point for changing conditions, it's impossible to tell whether that person is lying or just going through some kind of biological fluctuations peculiar to him or her.

Does that mean polygraphs don't work? Or that they only work sometimes on some people? Well, we decided to let you try to figure out for yourselves the answers to these questions this month by presenting our own Lie Detector.

Of course, building a complete polygraph is impractical for most. That's why our Lie Detector works by monitoring just one of the factors I mentioned earlier: a subject's changing skin resistance.

Once you build the unit, you can gather your friends and have some fun trying to figure out who's telling the truth or not. Or, perhaps you'd just like to practice varying your skin resistance by using the Lie Detector as a biofeedback device. Either way, we're sure you'll enjoy experimenting with GSR. The story begins on page 31.

Dan Varagiannis

Dan Karagiannis Editor

Your Ultimate Source For Electronic Components

Internet Access...

- 24 hours-a-day, seven days-a-week
 - Online ordering & stock status
 - Fast, efficient parts search
 - No minimum order

https//www.digikey.eom/ex



#1 for Availability of Product #1 for On-Time Delivery #1 for Overall Performance

Same-Day Shipment on orders entered by 5:00 p.m. central time!

CIRCLE 173 ON FREE INFORMATION CARE

April 1997, Popular Electronics

LETTERS

A Call To Our Readers

POPULAR ELECTRONICS **NEEDS YOU**

Are you looking for a challenging and rewarding change of career? If you are a Popular Electronics reader, and live in the Long Island area, we might have just the position for you to take on.

We're looking for someone with a background in electronics, as well as excellent communication skills, to fill our current opening for an Associate Editor. Why not put your love of electronics to work for you?

This is an on-the-site, permanent position; no freelancers or telecommuters will be considered. If you're interested, send a resume and cover letter with salary requirements to:

Dan Karagiannis Editor Popular Electronics 500 Bi-County Blvd. Farmingdale, NY 11735

We offer an attractive health- and dental-care package, and are an equal-opportunity employer.

If you'd like to be a part of the magazine that's brought you the best in electronics for years, we want to hear from you.

-Editor

WHERE ARE ALL THE **CORRECTIONS?**

been reading Popular Electronics for about five years now, and have built several of the projects that you published. However, I have a question: I haven't noticed any corrections in your Letters column for a while; have you stopped publishing them?

Also, are you planning on posting corrections to your Web site so we can access them quicker? The reason I'm asking is I've built things in the past, had them not work, and then found a correction a couple of months later that explains whatever problems I encountered.

Thanks in advance for any answer you can give me.

And keep up the good work.

L.B.

Los Angeles, CA

Thank you for writing. The reason you haven't been seeing corrections recently is there haven't been any. Because this is a technical magazine we make every effort possible to ensure the projects published will work as published.

However, sometimes errors in artwork or text are missed, and in the past we have had to wait to bring them to the attention of our readers due to editorial lead time. For example, if an error is caught when a magazine hits the stands, we've already completed the following issue by that time.

But we have been planning and preparing to implement one of the suggestions you made. In addition to discussion forums that we will be adding to our Web site, you'll also be able to read online corrections before they are printed in this column of the magazine. That could save a month or more of aggravation if a particular circuit isn't working properly.

Hope this answers your questions. -Editor

HAVES & NEEDS

I have subscribed to Popular

KEEP IN TOUCH

Now there are more ways than ever to contact us at Popular Electronics.

You can write to:

Letters

Popular Electronics 500 Bi-County Blvd. Farmingdale, NY 11735

Or you can send e-mail to: peeditor@gernsback.com

And don't forget to visit to our Web site at: http://www.gemsback.com

Electronics for two years. I would like to find out where I might be able to get the tuning and band-spread knobs for a Hallicrafter S53 receiver. (The tuning and band-spread knobs are both identical.)

I am willing to pay for these items, and I will also cover any shipping costs.

Thank you. ALBERT C. ANDERSON 5258 Cordelia Ave. Baltimore, MD 21215-5023

Several years ago, I got involved in electric-flight, radio-controlled, model aircraft. The first plane I built was involved in a don't-bother-to-fix-it-type of crash.

Now, the only salvageable items from the wreck were the plane's two servos, although I have been trying to fix the electronic speed control, which is an integrated receiver/speed control that cost me about \$200.

Crashes are not uncommon, and I can't afford to keep replacing the integrated unit. What I'm looking for are plans for building a separate speed control.

I could buy stand-alone receivers for a relatively cheap \$70 per crash. I'm also pretty sure that I could build the simple speed controls for pennies each.

Does anyone out there have any ideas?

Any assistance from the readers of Popular Electronics would be greatly appreciated! MIKE CRISWELL

2810 Florence Street Hopkinsville, KY 42240

I am trying to locate an operator's manual for an Eico VOM that I have. The only information I have is its model number, which is 565.

Thanks in advance for any help that you or the readers of your fine magazine can give me.

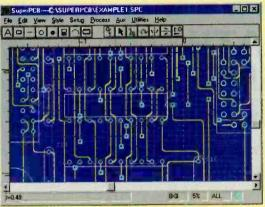
LARRY COOK

362 East South Street Richland Center, WI 53581-2721

Announcing mental MAXTM

The First All-In-One Circuit Design Software Package!
Only \$549!





Complete Schematic Entry Software

mentalMAX includes the easy-to-use, powerful SuperCAD schematic entry software. SuperCAD comes with nearly 1800 parts including most TTL and CMOS logic, opamps, discrete symbols, and others—plus you can easily add custom symbols.

Because of our association with McGraw-Hill in producing the Encyclopedia of Electronic Circuits CD ROM (available separately for \$99), the SuperCAD schematic editor is fast becoming a standard for schematic entry. The Encyclopedia includes 1000 SuperCAD schematics in 142 different categories (audio, radio, etc) that can be used as a starting point for designs.

Mixed Mode SPICE Simulator

For simulating purely analog circuits or circuits with some digital components, mentaMAX includes mentalSPICE. This simulator is based on the Berkeley SPICE 3F5 simulator and allows you to do timing analysis, frequency analysis, DC curve analysis and others. It comes with over 350 semiconductor and 250 IC models. Signals can be introduced into a circuit using a virtual function generator, and the resulting waveforms can be viewed in the Oscilloscope window.

Digital Simulator

For heavy-duty analysis of computer interfaces, timers, state machines, controllers, and others, mentalMAX provides the digital simulator SuperSIM. This comes with 150 common TTL and CMOS models. You can stimulate circuits with a built-in virtual pattern generator and view results in a logic analyzer window. You can also single-step a circuit and monitor its progress using virtual LEDs and displays.

Circuit Board Layout Software

mentalMAX comes with the popular SuperPCB program for doing layouts on printed circuit boards up to 32" x 32". SuperPCB features 1 mil (.001") resolution, 2 signal layers, silk-screen, paste and solder mask layers. It includes industry-standard Gerber and Excellon outputs, and you can also print your artwork on laser and other printers. SuperPCB comes with 150 package parts for both through-hole and surface-mount devices; you can add your own parts.

In many cases SuperPCB can automatically build a circuit board from just a SuperCAD schematic input, using the built-in autorouter and auto-placement tools. You can also layout or edit circuit board artwork using SuperPCB's intuitive, easy to learn editing features.

Buy With Confidence

Our products come with a 30-day money-back guarantee and free, unlimited technical support.

Free Functional Demo

You can obtain a free demo from the Internet at http://www.mentala.com, or give us a call.

Call now for more information or to order

800-794-2141









HEATHKIT CAMCORDER SERVICING COURSE

If you're interested in learning how to service camcorders, this servicing course is the way to go.

amcorders are everywhere these days. Anybody can now buy what is essentially a hand-held TV studio, and instantly become an amateur movie producer/director.

Camcorders come in many flavors. With features such as autofocus and automatic light compensation, camcorders make it easy to point and shoot—anybody can do it, and the results can be impressive.

Yes, camcorders are very easy to use, but the technology that makes them so easy to use also makes them quite fragile. And when you have lots of people carrying around these fragile devices, many of them are bound to fall from high places, get soaked in a thunderstorm, and otherwise succumb to an unexpected demise. In other words, lots of camcorders end up needing servicing of some kind, whether it be to repair a smashed lens, or just clean the heads after many hours of use.

All these camcorders in need of servicing are a veritable gold mine for anyone who can repair them. The problem is that while anybody can use a camcorder only highly trained individuals should attempt servicing them. When untrained people try to service camcorders, they run the risk of causing more problems than they could fix.

Even somebody who's familiar

with VCRs should not mislead themselves into thinking that camcorders and VCRs are the same. Yes, many of the components found in a VCR are also found in a camcorder. The belts, gears, motors, pulleys, springs, and circuit boards are all there. But many familiar parts, such as the tuner section of a VCR, are missing from a camcorder. That doesn't present a problem to those familiar with VCRs, but the presence of things like an autofocus lens and CCD (charge coupled device) can present problems.

A camcorder is essentially a VCR minus the tuner, but with an autofocus camera added. Advanced camcorders also have additional features thrown in such as imagestabilization circuitry and color viewfinders, so a camcorder really is a whole different animal than a VCR.

With all of the potential problems that can arise with camcorders, and all of the general maintenance they require, it makes good sense for those involved in electronics repair to familiarize themselves with camcorders. Then they can tap into the "well" of broken and in-need-of-service camcorders and start making some good money. Camcorder servicing is also a good career opportunity. It is a career that is sure to have years and years of job security.

There are many ways you can

learn about camcorder servicing. You can take a formal course at an electronics school, get a job as an apprentice with someone who already services them, or you can wing it by gathering together a camcorder in need of servicing, the necessary replacement parts and tools, and all of the required documentation. Or you could take the easy way out with Heathkit's Camcorder Servicing Course, which teaches you all about basic camcorder maintenance, and how to perform various repairs. All materials in this course are of the highest quality. Documentation is clearly written and error-free—that goes a long way to understanding how anything works.

The Camcorder Course. The Heathkit Camcorder Servicing Course comes with everything you need to perform basic camcorder maintenance. But the heart of the course is the camcorder included with it. The camcorder is a full-size RCA VHS-HQ unit. While this unit is admittedly bulkier and heavier than most on the market, and is certainly not the one you would want to take on vacation with you, the full-size unit is easier to service than compact units. That makes it the perfect choice for a course in which you are required to open up the unit and service and replace various parts.



World's quietest and most effective air purification system finally available to the public!

Breakthrough air purification system uses negative ions to actively remove contaminants better than any other filter and operate in total silence.

LEARVEIL ADVANTAGE

No noise. Because it

doesn't rely on a fan, Clear-

veil operates in perfect

silence 24 hours a day.

■ No misses, Because

it doesn't draw air through

that even HEPA filters miss.

a filter, Clearveil catches

■ No mess. Clearveil

uses a positively-charged

collection sheet to draw

the unit once they have

collected dust.

The negative ions combine

with positively-charged

Clearve iors.

dust particles and

form a negatively

charged unit.

3 Then a collection

positive charge

attracts those

charged units.

removing them from

your air and home.

plate with a

negatively-

Clearveil releases

the necative ions back into

minute particles of dust

by Vicky S. Hindelang

o you have a problem with the air in your home? Is it musty and stale? Do you sneeze the second you walk in the

After 168

hours of use,

the Clearveil

filter (B) has

collected

much more

dust than the

door? Are you bothered by tobacco smoke, dust, dander or odors? Trust me...you are not alone.

But, because you don't want a bulky, noisy air filter, you just live with the problem. A remarkable new product is now available that ends this compromise: Clearveil 250's compact design rids your home of airborne contaminants and operates in total silence

Proven technology.

HEPA filter (A). Clearveil 250, a fanless electronic air purifier, uses patented microprocessorcontrolled ionization and collection technology for contaminate removal. This method has been proven superior to other air filters, including High Efficiency Particulate Arresting (HEPA) filters. Clearveil is Japan's market leader in air purification devices, selling over 350,000 units since 1988.

The best method. In the past, the HEPA filter was considered to be the most

nology behind Clearveil is significantly more advanced. Scientific studies have shown

How it

works

Clearveil to be more effective in capturing a higher percentage of even the smallest contaminants.

effective air purification method. But the tech-

HEPA filters have a certain level of permeability because they must allow air to pass through them. This means that small dust particles including bacteria, viruses, smog and tobacco smoke are also free to pass. But Clearveil's non-permeable sheet doesn't allow those particles to escape. This makes a big difference to anyone concerned with pure, pollutant-free air.

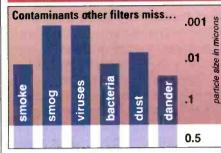
Energy efficient. Because Clearveil is so unobtrusive you will want to run it all day long. And since it only uses about four watts of

electricity, you can! One Clearveil unit, running 24 hours a day, will only cost about \$4 a year! Just one Clearveil unit will purify a 250-squarefoot area. Additional units can be purchased to purify the air in larger

homes or office buildings.

The success of Clearveil ... is directly attributed to the design of a sleek, silent unit that removes smoke, microbacteria, dust and viruses while replenishing negative ions to levels found in clean, mountain air."

-Gary Jones, Marketing Director, Clearveil Corp.



You'li feel healthier.

Negative ions do more than just remove the harmful contaminants from the air that you breathe. They can actually improve your environment, making it healthier and more envigorating. Studies have shown these ions can help increase alertness and ease tension.

HEPA filters are rated to remove contaminants as small as .3 micron. But many contaminants, including dander, smoke and viruses, consist of smaller particles. Clearveil's superior collection system will remove particles as small as .001 micron.

Risk-free. Clearveil is

backed by Comtrad's exclusive risk-free home trial. Try it, and if you're not totally satisfied, return it within 90 days for a full refund, "No Questions Asked." It also comes with a one-year manu acturer's limited warranty.

Three easy payments. We're so sure you'll love what Clearveil does for your environment that for a limited time we're





Clearneil is so compact you can put it anurohere!

offering it at the special introductory price of \$199. And for credit card customers you can get the Clearveil for three monthly payments of \$67. We guarantee that you'll notice a difference in the air you breathe and that Clearveil will operate in total silence. If you don't agree, return it for a full refund, "No Questions Asked."

Clearveil 250 \$199 \$16 S&H Credit card customers: Three payments of \$67 Replacement sheets (12) \$20 \$2 S&H For optimum results, replace the sheet once a month.

Please mention promotional code 894-PL-10227.

For fastest service call toll-free 24 hours a day 800-236-6139





To order by mail, send check or money order for the total amount including S&H. To charge it to your credit card, enclose your account number and expiration date.

Virginia residents only-please add 4.5% sales tax.

comtradindustries

2820 Waterford Lake Drive, Suite 102 Midlothian, VA 23113

You also have the added convenience of being able to use standard VHS tapes that are—figuratively—a dime a dozen these days. (Note, however, that Heathkit, RCA. and Popular Electronics magazine all recommend that you don't ever use cheap no-name tapes in anv deck, or you're asking for trouble.)

While the RCA camcorder uses full-size VHS cassettes, and is considered large by today's standards, it is by no means as large or as heavy as the first full-size units were. And even though the full-size VHS format is now considered somewhat outdated for a camcorder, this unit is loaded with features that didn't exist when camcorders first came out. This results in beautiful video recordings, whether they are made indoors or out, or in brightly or dimly lit locations. While the camcorder records audio in mono-only. this is more than sufficient for the bulk of home video recording and sufficient for the servicing course.

The RCA camcorder also includes many frills that you might not expect to see in a full-size unit. Among them are 1-lux low-light recording, which means that you will rarely need auxiliary lighting to record a scene. Even with the lights dimmed to a cozy level for chatting with company, the 1-lux camcorder can produce good results. A 12× power zoom quickly brings you closer to or farther from the action. The unit also includes a built-in 2line/2-page titler so you can add captions to your home videos.

The camcorder comes with an AC charger, one battery pack good for about an hour's use, a lens cover, a shoulder strap, and a cable for connecting the unit to a TV. However, a full line of optional accessories for the camcorder, such as extra-capacity battery packs, AC/DC chargers, hard and soft cases, an automobile power cord, and add-on lighting is available from RCA. An accessory hot shoe is located on the top of the camcorder for connecting things such as auxiliary lights.

The camcorder has quick-10 response infrared autofocus. This is much more effective and faster to react than sonar-type autofocus systems. Simply put, whatever you're recording stays in focus. For times when the autofocus might not work, such as when shooting through glass, the autofocus can be turned off and you can focus manually.

A feature called PROedit makes for smooth transitions between starts and stops and at points of dubbing. This feature is made possible by the flying erase head contained within the camcorder. The flying erase head is a nice thing to have because home videos are usually the result of many starts, stops, and dubs. An unedited home video is often more boring than the worst B-movie, and an edited video with lots of "junk" visible between edits isn't much better.

The camcorder includes many features that help you make great video. But the point behind the course is servicing, so let's see how the course teaches that,

Servicing the Camcorder. Plenty of documentation is included with the Camcorder Servicing Course. Besides the manual for the course supplied by Heathkit, which covers all of the experiments and activities pertaining to the course, a camcorder textbook is also thrown in that describes the general maintenance and repair of camcorders. In addition, the RCA service manual for the particular camcorder is also included. This is the same service manual that an authorized RCA repair shop would use. The manual covers all mechanical and electrical operation of the camcorder, and offers tips on troubleshooting, as well. We know that factory service manuals often cost hundreds of dollars by themselves—ridiculous but true.

Two prerecorded tapes and one blank one come with the course. One of the prerecorded tapes, the Heathkit test-pattern tape, provides you with all the test patterns you need for testing and adjusting any VHS equipment. The other prerecorded tape teaches you how to do surface-mount soldering repairs,

which is absolutely necessary inside the cramped housing of a camcorder. The blank tape, of course, is for recording things on with the camcorder.

Also included with the course is a clear plastic VCR tape simulator that lets you observe how a VCR is operating without having an actual tape installed. This lets you see mechanisms that would normally be blocked by an actual tape, and also prevents a good tape from being ruined by a malfunctioning camcorder. Of course the VHS cassette simulator can be used to troubleshoot any VHS player/recorder.

The course includes all of the common hand tools vou need to service a camcorder. These are screwdrivers, pliers, cutters, and soldering tools including a soldering iron. The only things you'll have to supply to get the most out of the course are a multimeter and an oscilloscope. You do, of course, need a TV set in order to view the recordings you make. You can play back tapes in the camcorder and watch them in its black-and-white viewfinder, but you can't see enough detail, color or otherwise, to know whether servicing is required. So you have to supply a TV set, as well, but most people should have no trouble locating a color TV—they are quite common these days!

All of the basic maintenance supplies, such as cleaners and lubricants, are supplied with the course. These include video-head cleaner. lintless swabs, chamois wands. grease, and rubber revitalizer. Surprisingly, these supplies are all you need to service most of the camcorders you'll see. That's because, more often than not, all a camcorder needs to get it working again is a good cleaning and lubrication of its moving parts. And sometimes all a slipping belt or tire needs is a quick application of rubber revitalizer, which both cleans the rubber and makes it "grippy" again.

Material is included in the course to familiarize oneself with VHS tapes and how they operate.

(Continued on page 16)

Reaction Tune

Connect the SCOUT with your AOR AR2700*

ECC ACCESOTION

Purchase the Scout

Purchase the FREE

and receive FREE

and receive FREE

Antenna

DB32 Antenna

CC40 Carry

Spectrum

Spectrum FCC Database CD



DB32 Antenna



CC30 Carry Case

The Scout, with its revolutionary Reaction Tune feature, can tune the AOR Model AR2700 to the frequency it captures in less than one second. No more scanning through an entire band of frequencies, hoping to find that one elusive unknown signal. The Scout will lock onto and capture into memory all nearfield frequencies, up to 400, while simultaneously tuning the AR2700 to the recorded frequency. Take it along to a sporting event, amusement park, shopping mall, or downtown, and start building your own frequency database. See below for list of other compatible Scout Reaction Tune receivers.

- Automatically tunes the AR2700 to the frequency captured
- Takes guess work out of scanning for active frequencies
- Records and saves up to 400 frequencies in memory
- Records up to 255 hits on each frequency in memory
- Interface to a PC for frequency download using the optional Optolinx PC Interface
- indicate frequency hits, pager style vibrator for discreet recording
 - Automatic EL backlight for night operation
 - 16 segment RF signal strength bargraph
 - Frequencies are automatically saved when unit is turned off

10MHz 1.4GHz Frequency Range

lso Reaction Tunes: AOR AR8000

ICOM R7000, R7100, and R9000. Radio

Shack Pro 2005/2006 (OS456 installed)

and Radio Shack Pro 2035/2042 (OS535

installed)



*Modification to AR2700 required for Reaction tune. Instructions included in Scout manual.



order now!

AOR AR2700 scanner not sold by Optoelectronics

FACTORY DIRECT ORDER LINE 800 • 327 • 5912

"CITCELECTRONICS

5821 NE 14th Avenue • Ft. Lauderdale, FL • 33334

Visa • Mastercard • C.O.D. • Prices and Specifications are subject to change without notice or obligation

TEL (954)•771•2050 FAX (954)•771•2052 Email opto@igc.net Internet: www.optoelectronics.com

CIRCLE 43 ON FREE INFORMATION CARD



PRODUCT TEST REPORT

Canon ES6000 Camcorder

BY STEPHEN A. BOOTH

y any standard, Canon's ES6000 is a handful. The new camcorder combines all the advanced features introduced in earlier models into a single high-end, Hi8-format bundle.

Those advanced features include Canon's unique Eye Control technology for focusing and camcorder operation, and the recently introduced Auto Editing Function for in-camera assembly editing and VCR dubbing. Besides these, there's Canon's Optical Image Stabilization—by which the gyroscopic lens itself corrects for operator movement, rather than depend on electronic signal processing.

Consequently, there's a lot to learn about the ES6000, and the comprehensive instruction manual is must-reading. As you'd expect, there's an Easy Recording mode for point-and-shoot-type movie-making. But for all its automation, this camcorder also offers the manual controls that advanced videographers demand.

FEATURES

The most unusual function in the ES-6000 is Eye Control, a system unique to Canon for either focusing the lens, or for hands-free operation of the camcorder's controls. It actually focus-

es your subject or activates camcorder functions by tracking the movement of your eye in the color viewfinder.



Fig. 1. As this vectorscope photo shows, the ES6000's phase is right on target while its chroma—at the rim of the scope, above the crosshairs—is slightly oversaturated.

How so? In the Eye Control Focus mode, two beams of infrared light detect the position of your pupil, and transmit the data regarding direction and speed to the lens-focusing motor. Operation is similar in the Eye Control Switch mode: You eyeball a function on the Menu displayed at the edges of the viewfinder, and it's activated.

Canon says the IR beams are harmless. The system works with eyes

of virtually any color or shape, through prescription glasses or contact lenses—anything but opaque or reflective lenses. A simple set-up process calibrates the system to your eyes. There are memories for two settings—either for different individuals, or, for an individual who might sometimes wear eyeglasses. After this, it's set—but a "Guest" mode enables the Eye Control to be recalibrated for other users.

Eye-controlled switching is an alternative to the focus mode. In this mode, the ES6000 reverts to conventional, centered autofocusing. In either case, the main benefit of eye-control is steady videos because generally, there's less need to move the camcorder.

For example, with eye-controlled effects your hands don't have to fumble for tiny buttons. With eye-control focus you won't have to move the camcorder much to keep moving subjects sharp—and operator-shake does become magnified at extreme telephoto lens settings. That operator-shake is further minimized by the image-stabilization technology built into the ES6000, a particularly useful feature given this Hi8 camcorder's extreme 20× and 40× telephoto magnifications.

The other useful technology built into the ES6000 is its Auto Editing Function. Like similar systems, such as the Random Assembly Edit in JVC's camcorders, an on-board memory lets you edit your camcorder tapes for dubbing to a VCR.

With the ES6000, you can select and, if you wish, rearrange up to eight segments of any length, and the camcorder remembers the sequence. When you're ready to dub, the ES6000 has an infrared transmitter that controls the recording and transport function of any VCR you connect for copying. Because the camcorder includes RC Time Code, your editing can be accurate to the frame.

TEST RESULTS

The ES6000 underwent the usual battery of electrical exams at the Advanced Product Evaluation Laboratory



Thanks to Canon's Eye Control system, using the ES6000 camcorder couldn't be simpler. Combine that with its other great features, like built-in optical image stabilizing, and you have a superior camcorder.

New breakthrough clones TV signals and sends them to any other TV in your home

Recoton's new development duplicates cable, TV, VCR and satellite signals and transmits them...without any wires!

Satellite in bedroom



by Charles Anton

oday, television choices are virtually unlimited. Between cable, satellite TV, videos and network programming, it's almost a full-time job trying to keep up with all the alternatives. And it promises to get more complicated in the future. Breakthroughs in fiber optic technology will bring over 500 channels into your home.

Home broadcasting breakthrough. The problem with all this technology is the expense required to maintain your system and keep it up-to-date. Now, a wireless video broad-

casting system from Recoton gives you the power to utilize this technology without the hassle and expense of re-wiring your entire

Today, Recoton introduces the next generation in wireless broadcasting. The wireless video broadcaster transmits (re-broadcasts) cable, TV, VCR or satellite programs to any other TV in your home...wirelessly!

Wave of the future. Never drag your VCR from room to room again: Recoton's wireless video broadcasting system transmits video or TV signals to any other TV in your home.

Because the system is totally wireless, you won't have to worry about running miles of wires. Besides, who wants to install cable in every room of their home? With Recoton's wireless video broadcasting system, you

won't have to. You can even watch one program on your main TV while someone else watches something different on another TV. It's just like having a personal broadcasting system in your home-and it's legal in every state.

Network in family room

Cable in den

Hi-tech home broadcast. Recently, the Federal Communications Commission allocated a band of radio frequencies specifically for wireless, in-home product applications. Recoton took advantage of the FCC ruling by creating and introducing wireless equipment that can transmit within the prescribed frequency over distances of up to 150 feet.

One transmitter, unlimited receivers.

One transmitter will operate an unlimited number of receivers. This means that a transmitter in the den can send signals to a TV in the living room, kitchen, bedroom and anywhere else you may have a TV. Recoton puts your favorite programs where you want them most.

Unlimited choices. Since the broadcasting system uses the latest in 900 MHz frequency signals, there is no time-consuming or complicated wiring. The receiver can be easily moved from one television to another.

The transmitter will also broadcast to multiple receivers, so you can watch the same program on multiple TVs simultaneously. The transmitter connects to the source TV; the receivers simply connect to the others.

Exclusive factory-direct offer. With this breakthrough in home video broadcasting technology, you can have the convenience of your

own personal wireless broadcasting system for a fraction of the cost of owning your own TV station. For a limited time only, we are offering Recoton's wireless video broadcasting system (one transmitter and one receiver) for the low price of \$99. You can order additional receivers for other TVs for just \$59

Risk-free offer. The wireless video broadcasting system by Recoton is backed by Com-

trad's exclusive risk-free home trial. Try it, and if you are not completely satisfied, simply return it within 30 days for a full "No Questions Asked" refund. It also comes with a 90-day manufacturer's limited warranty. Most orders are processed within 72 hours and shipped UPS.

Video Broadcasting System \$99 \$9 S&H Includes one transmitter and one receiver.

Additional receivers (each) \$59 \$7 S&H

Please mention promotional code 173-PL-10226 -For fastest service, call toil-free 24 hours a day










To order by mail, send check or money order for the total amount including S&H (VA residents include 4.5% sales tax). Or charge it to your credit card by enclosing your account number and expiration date

INDUSTRIES

2820 Waterford Lake Drive, Suite 106 Midlothian, Virginia 23113





(APEL), an independent testing facility located in Bethel, Connecticut. For the first time, though, you're seeing the results of a new-and overduemethod for measuring illumination.

You might think "They don't make 'em like they used to" if you compare the 10-lux rating of the ES6000 to the low-light sensitivity of last year's camcorders. It's an honest assumption. Henceforth the low-light ratings will be two- to five lux higher than the one- to five-lux scores obtained in recent years.

With lux, the lower the number, the better the camcorder's ability to record in low-light conditions. But camcorders haven't gotten worse. Instead, manufacturers have finally agreed on a single standard for measuring light sensitivity. This measurement, developed under the auspices of the Electronic Industries Assn., will be used on all advertising and packaging, and by all labs that conduct independent tests, such as for magazines.

For the first time, you'll be able to compare low-light performance among camcorders for the 1997 model-year and beyond, but not against older ones. You never could. In the past, each manufacturer measured lux differently-and by whatever method yielded the best rating. Magazines and independent labs tested differently from one another too, but APEL's method at least was consistent, so you could compare camcorders over time.

For the record, lux is a metric version of the footcandle measure. One footcandle is the illumination on a surface one foot distant from a standard candle in a dark room-and it's equal to 10 lux. In real-world conditions, the indoor lighting in a typical home ranges from 60 to 100 lux, about the same as the interior of a church, or an outdoors amusement park at night. Meanwhile, the typical business office, supermarket and department store weigh in at about 600 lux. On a clear day, nature's outdoor lighting hits 2000 lux an hour after sunrise.

APEL was one of the companies that participated in developing the new lux spec, formally called EIA Standard EIA-639. Besides the consistency it provides for rating illumination, APEL president Frank Barr points out that EIA-639 also mandates specific performance levels in other key camcorder measurements-including resolution 14 and signal noise. Consequently, a manufacturer can't steal a better lux rating at the cost of fuzzy, grainy images. When you read APEL's test data in Table 1, keep the following in mind.

"Illumination" rates the camcorder's ability to record in low light and still capture a viewable image. At 10 lux the ES6000 is typical of the higher-resolution Hi8-format. You'll get better indoor movies though if you invest in an inexpensive accessory lamp-if only to punch-up colors.

Perhaps a more meaningful measurement for camcorders is "signal-tonoise." It's measured under optimal lighting conditions and shows the amount of usable signal, for color (Chroma AM) and brightness (Luminance, black-and-white), above the threshhold of electrical noise. On both video (the on-tape recording) and camera (straight through-the-lens operation) output, the ES6000 performs well.

The S/N ratio for the camcorder's AFM stereo recording is quite good. Meanwhile, the input sensitivity for the external microphone jack isn't the most sensitive APEL has measured, but still means you can equip this camcorder with many affordable accessory mikes.

"White balance" rates a camcorder's ability to adjust to different temperatures of light, for example, sunshine or incandescent, to reproduce white purely (and thereby, correctly-balanced colors). The ES6000's automatic adjustment performs just fine here. Ditto for "color contamination," the test that would reveal the presence of unwanted color when the camcorder's trained on a black-andwhite test pattern.

In "resolution" the ES6000 is typical of Hi8 camcorders-360 lines of horizontal resolution recorded to tape at the video output. This is close to the

TABLE 1—TEST RESULTS

The following test results were furnished by the Advanced Product Evaluation Laboratory, an independent testing facility located in Bethel, CT.

Brand.

Canon

Model:

ES-6000

Price:

\$1,699.

Weight:

2.25 pounds (including battery and cassette)

Video Measurements:

Minimum Illumination: Resolution (Video Output):

10.0-lux

(Camera):

360 lines 450 lines

Signal-to-Noise Ratio (Video Output):

Chroma AM: Luminance:

42.0 dB 41.9 dB

Signal-to-Noise Ratio (Camera):

Chroma AM: Luminance:

49.3

41.2

Color Contamination:

5 IRE

White Balance:

5 IRE

Streaking/Lag, Image Retention:

Excellent

Color Quality (see Fig. 1):

Phase Accuracy: Excellent

Chroma Saturation:

Slight oversaturation

Minimum Focus Distance:

Telephoto:

31 inches

Macro:

0.25-inch

Audio Measurements:

Signal-to-Noise Ratio:

59.2 dB

Maximum Output (built-in mic):

0.72-voits

Input Sensitivity (external mic):

4.7-millivolts

April 1997, Popular Electronics

Take This Giant Circuit Library For Only \$1 **1**9

when you join the **Electronics Engineers' Book Club®**

Hundreds of circuit ideas alphabetically arranged-from Alarm circuits to Zero crossing detector circuits!

"...includes schematics for the latest electronics circuits from industry leaders..."-Popular Electronics



4,490 total illustrations

Turn to this comprehensive circuit library for hundreds of project ideas...and concise pinout diagrams and schematics. In each volume you'll find more than 700 electronic and integrated circuits and 100+ circuit categories right at your fingertips to give you ideas you can use on the job or at your workbench.

If coupon is missing, write to: Electronics Engineers' Book Club® A Division of The McGraw-Hill Companies P.O. Box 549, Blacklick, OH 43004-9918

As a member of the **Electronics Engineers**² Book Club...

you'll enjoy receiving Club bulletins every 3-4 weeks containing exciting offers on the latest books in the field at savings of up to 50% off the regular publishers' prices. If you want the Main Selection, do nothing and it will be shipped automatically. If you want another book, or no book at all, simply return the reply form to us by the date specified. You'll have at least 10 days to decide. If you ever receive a book you don't want due to late delivery of the bulletin, you can return it at our expense. Your only obligation is to purchase 3 more books during the next 2 years, after which you may cancel your membership at any time. And you'll be eligible for FREE BOOKS through our Bonus Book Program. Publishers' Prices Shown © 1997 EEBC

A Division of The McGraw-Hill Companies, P.O. Box 549, Blacklick, OH 43004-9918 □YES! Please send me The Encyclopedia of Electronic Circuits-Vols. 1-4 (5861488), billing me just \$14.95, plus shipping/handling & tax. Enroll me as a member of the Electronics Engineers' Book Club according to the terms outlined in this ad. If not satisfied, I may return the books without obligation and have my membership cancelled

Name		
Address/Apt.#		
City	State	

Valid for new members only, subject to acceptance by EEBC. Canada must remit in U.S. funds drawn on U.S. banks. Applicants outside the U.S. and Canada will receive special ordering instructions. A shipping/handling charge & sales tax will be added to all orders.

theoretical limit of 400 lines (compared to 240 for the conventional 8mm format). Resolution means sharpness, and it's gauged by the number of image-making lines the camcorder records, in picket-fence fashion across your TV screen. It's much higher (450 lines) in "camera" mode.

The test for streaking/lag, image retention looks for flares or tails of light and color that trail behind the highlights of a moving subject. You'll see this on TV sportscasts, usually when light reflects off shiny helmets. It's virtually nonexistent with the CCD-based image sensors used in camcorders.

The tests for color quality examine phase accuracy and chroma saturation. Each is measured using the color red-the most difficult for video to reproduce. The Phase Accuracy portion of the test looks for deviation from true red, toward magenta or yellow. Chroma Saturation gauges depth, or intensity of hue.

As the vectorscope photo (see Fig. 1) shows, phase is right on target while chroma-at the rim of the scope, above the cross-hairs—is slightly oversaturated. Saturation, over and under, does affect an image visibly. The richer red of the ES6000 can be toned down with your TV's color controls.

OTHER FEATURES

The ES6000 comes with a feature seldom seen in camcorders anymore: Negative/Positive conversion. Although Canon touts this as a movie-making special-effect (along with solarization, mosaic, black-and-white, and sepia recording) it has a very practical function.

In conjunction the optional FP-100 Film Adapter (\$199), this function lets you convert color film negatives to positive images for recording on video. The adapter also works with transparency slides, and offers another neat trick. Besides recording photos to video, you could use the camcorder, in camera mode, to input photos directly to a personal computer without the added expense of a photo scanner. Whence, the importance of the ES6000's 450line camera resolution.



Turn Your Multimedia PC into a Powerful Real-Time Spectrum Analyzer

Features

- 20 kHz real-time bandwith
- Fast 32 bit executable
- · Dual channel analysis
- Up to 65,536 pt FFT
- Octave analysis (1/1 1/24)
- . THD, IMD, SNR measurements
- Signal Generation
- . Digital Filtering
- · Triggering, Decimation
- Transfer Functions, Coherence
- Dynamic Data Exchange (DDE) . Time Series, Spectrum Phase,
- Spectrogram and 3-D Surface plots
- · Real-Time Recording and Post-Processing modes

Applications

- Distortion Analysis
- Frequency Response Testing
- Vibration Measurements
- Acoustic Research

System Requirements


- 486 CPU or greater
- 8 MB RAM minimum
- Win. 95, NT, or Win. 3.1 + Win.32s

Pioneer Hill Software

Poulsbo, WA 98370

24460 Mason Rd. N.W.

· Mouse and Math coprocessor



Real-Time FFT Analyzer (single channel)	\$299
Options	
Dual Channel Operation	\$99
Recording, Post-Processing Modes	\$99
Signal Generator	\$99
Professional Quality Sound Cards Available	Call

DOWNLOAD FREE 30 DAY TRIAL!

www.telebyte.com/pioneer

Svectra Plus 4.0 Affordable Signal Processing Software

Sales: (360) 697-3472

Fax: (360) 697-7717

e-mail: pioneer@telebyte.com

HANDS ON REPORT

(continued from page 10)

After all, how can you service a recorder or player when you don't know how the cassette itself operates. After that, one can open up the camcorder and take a look inside. It is important to become visually familiar with the inside of a camcorder before attempting to take it apart. After that you can remove whole sections of the camcorder and service them.

All of the sections inside the camcorder are thoroughly discussed. The sections include the camera portion that receives and processes an image for recording and the video circuitry that the camcorder has in common with a VCR. Servos, sensors, motors, audio circuitry, power supplies, and everything else is also covered. Once a camcorder is physically back up to snuff, all of the adjustments that lead to a clean recording must be performed, and the course discusses these, as well.

As one might imagine, the workings inside a camcorder are governed by a microprocessor. The course covers all aspects of the microprocessor's operation, and how it controls camcorder functions.

While you'll probably want to start servicing the camcorder as soon as you open up the box, you should note that the unit is brand new, under factory warranty, and shouldn't require any servicing for years to come. It's just that the course makes it so tempting to open up the camcorder and start disassembling it. But that is the intent of the course, and Heathkit has obviously done its job well.

Heathkit's Camcorder Servicina Course sells for \$1295. While that sounds steep at first, remember that the course includes a brand-new camcorder and everything you need to keep it working foreverwell almost.



"I needed a refresher in fundamentals and a piece of paper that said I had a degree. CIE gave me both."

Louis P. Briant Senior Engineer Sentel Corp.

"CIE allowed me to use my G.I. Bill benefits and independent-study allowed me to continue my studies

while deployed."

Charles Hopper

Electronics Senior Chief U.S. Navy

"The lact that I intended to continue pursuing my Associate Degree with CIE was a key factor in being considered for my current position."

Annamarie Webster Project Engineer -Instrumentation Katchikan Pulp

My associates at work recommended CIE...The lessons were tructured so they were easy to imprehend."

Vincent R. Buescher Communications Technician

Treenrolled and received my A.A.S. legree from CIE because of the

CIE's career courses."

Maurice M. Henthorn, Jr.

Electronic Technician The Denver Post

It's Not Just Training

Independent study from CIE will give you the skills you need to win your own

independence in a successful career.

At CIE, we pride ourselves in keeping pace with the latest developing technologies. In turn, this assures our students that upon graduation they can mesh seamlessly into a variety of exciting and rewarding technologybased careers.

Back in the 1930's. we specialized in teaching radio and television sciences. Today, it's computer technology, programming, robotics, broadcast engineering, information systems management, and the electronics behind it all.

But some things have not changed, like the desire of CIE's faculty and staff to see their graduates succeed.

That is why at CIE we teach not only the hands-on, practical aspects of electronics technology, but also delve into the "why" behind today's technology. Why does it work the way it does?

The insights to be gained from such a broad, rich and comprehensive

education at CIE matches or exceeds those gained through

traditional commuter institutes while providing an education schedule to match your commitments and lifestyle.

Our patented learning program is specifically tailored for independent study and backed up by a caring team of professional educators who are at your call whenever you need their help.

At CIE, we'll match our training with your background and career goals and help vou decide which of the many career courses that we offer suits you best. We offer an Associate Degree Program and through our affiliation with World College a Bachelor Degree



Computer Programming



Electronics Technician

Program.

If you have the sincerity, the smarts and the desire, CIE can make it happen. CIE is already the institute of choice for many Fortune 1000 companies. Why shouldn't you

...It's an Education.

1776 East 17th Street Cleveland, OH 44114 (216) 781-9400 • 1-800-243-6445

YISI Please sen CIE's Associate Degree F CIE's Career Courses World College's Bachelor	rogram		
Name			
Address			_
City	State	Zip	
Phone:			_
Check for G.I. Bill Active Duty	y Veteran	At	190

NET WATCH

Become Your Own Travel Agent

BY DAN KARAGIANNIS

sk anyone in the industry and | they'll tell you that travel agencies are in trouble. Such forecasters of doom will explain how "times are tough" and people aren't going away on trips anymore. I suppose they might be right.

However, this month I'm going to add my own reason why conventional travel agents might lose some sleep. It seems that there is a brand new way to make your airline, hotel, and carrental reservations-all without the have. Actually, you're presented with so many options once you log on that I'm going to have a difficult time keeping short my description of what you can accomplish here.

For starters you're presented with a ticker-tape-type banner at the top of the screen. This "news flash" banner lets you know what airlines are offering specials, and could give you some valuable hints to planning your next trip around whatever fare wars are currently being waged.

Forget about going to travel agents or calling for flight information, Travelocity lets you arrange all your getaways online.

help of another living soul. Welcome to the age of do-it-yourself trip planning, all made possible by your computer, modem, and Net connection.

I found a travel site on the Web that's so comprehensive, covering any others in detail this month would only use up space. So, I decided to focus on that site, and briefly mention a few others. Let's get to our premier online marvel, shall we?

TRAVELOCITY

Our featured site this month is one that I'm not only impressed with, but somewhat addicted to as well. Called Travelocity, it's sure to handle just 20 about any travel concern you might | you'll spend most of your time online.

To the right of this page you'll find headline topics of interest. These change on occasion, but when I was last here they included links to special last-minute airfare deals, and information on how to earn 500 AAdvantage miles on American Airlines by using Travelocity.

On the same opening page you can choose from Travel Reservations. Destinations & Interests, Points of View, and Travel Merchandise. Let's now spend some time on each of these impressive sites, beginning of course with the heart of Travelocity.

The Travel Reservations section is definitely the area of Travelocity where

When you first click on it you're presented with several choices: Flights, Cars, Hotels, Retrieve Existing Reservations, and Vacation Packages.

Flights lets you either look through flight timetables and listings of fares, pick a particular flight you'd like to catch, or (this is my favorite) find the three lowest fares available to your destination.

How the lowfare finder works is simple. First you choose a login ID and password. This is because Travelocity will let you save itineraries and actually pay for them online using a credit card and a secure browser mode.

Next you enter the number of passengers, the type of class you'd like to fly (picking "low fare with restrictions." which seats you in coach, yields the best prices), and airline preferences. The form goes on to let you select what's most important to you in choosing a flight; you'll have to rank factors like price, whether it's non-stop, etc.

With all the preliminaries set, you must then choose the most obvious parameters: where you're leaving from, where you're going, and when you want to travel. The same goes for the return leg of your trip. You could enter several such segments, taking you from place to place, if you have a need to get to more than one place, that is.

Once you enter your data you submit it, wait a moment, and before you know it, the three lowest fares available will show up on your screen. Each gives you all the flight information you'll need to make up your mind.

The Cars reservation link is similar in that you're presented with a form to fill out online. Except here you are asked for the price range and type of car you're looking for, along with where and when you'll need it. You can even link to rental policies and rules of each company.

Choosing a hotel is another simple online process. What's neat about this reservation system is that you can make special requests. And I don't just mean whether or not your room is a smoking or non-smoking one. You can

How to make your car invisible to radar and laser...legally!

Rocky Mountain Radar introduces a device guaranteed to make your car electronically "invisible" to speed traps—if you get a ticket while using the product, the manufacturer will pay your fine!

■ The Phazer will "iam" both radar measuring your speed.

If your heart doesn't skip a beat when you drive past a speed trap-even if you aren't speeding-don't bother reading this. I can't tell you how many times that has happened to me. Driving down the interstate with my and laser guns, pre-cruise control set at eight venting police from miles over the limit, I catch a glimpse of a police car parked on the side of the road. My heart skips a

beat and for some reason I look at my speedometer. After I've passed the trap, my eyes stay glued to my rear view mirror, praying the officer will pass me up for a "bigger fish."

It seems that as speed-detection technology has gotten more and more advanced, speeding tickets have become virtually unavoidable. And although devices exist that enable motorists to detect these speed traps, they are outlawed in many states... including mine.

RADAR

The solution. Today, Rocky Mountain Radar offers drivers like me a perfect solution—the Phazer. Combining a passive radar scrambler with an active laser scrambler, the Phazer makes your automobile electronically "invisible" to police speed-detecting equipment.

The radar component works by mixing an X, K or Ka radar signal with an FM "chirp" and bouncing it back at the squad car by way of a

waveguide antenna, effectively confusing the

computer inside the radar gun. The laser component transmits an infrared beam that has the same effect on laser Lidar units.

Shown actual size, the Phazer is only 3"W x 4"L x 1.5"H!

Perfectiv

Police laser

legal. Some radar devices have been outlawed because they transmit scrambling radar beams back to the waiting law enforcement vehicle. The Phazer, however, reflects a portion of the signal plus an added FM signal back to the police car. This, in effect, gives the waiting radar unit an electronic "lobotomy."

Best of all, unless you are a resident of Minnesota, Oklahoma or Washington, D.C., using the Phazer is completely within your legal rights.

HOW TO MAKE YOUR CAR DISAPPEAR

Radar and laser scramblers are devices that foil speed traps by making vehicles electronically "invisible" to police radar. Radar scramblers mix a portion of the radar signal with background clutter and reflect it back to the squad car. This technique, pioneered by Rocky Mountain Radar, creates an unreadable signal that confuses the computer inside the radar gun

The laser scrambler in the Phazer works in a similar manner. It transmits a special infrared beam with information designed to scramble the laser signal. The result? Readouts on police radar and laser guns remain blank. As far as the police officer is concerned, your vehicle is not even on the road.

■ The Phazer makes your car invisible to police radar and lasers or the manufacturer will pay your speeding ticket!

How it scrambles radar.

Police radar takes five to 10 mea-

surements of a vehicle's speed in about one second. The Phazer sends one signal that tells the radar the car is going 15 m.p.h. and another signal that the car is going 312 m.p.h. Because police radar can't verify the speed, it displays no speed at all. To the radar gun, your car isn't even on the road.

Works with laser, too! The Phazer also protects your vehicle from Lidar guns that use the change in distance over time to detect a vehicle's speed. The Phazer uses light-emitting diodes (LEDs) to fire invisible infrared pulses through the windshield. Laser guns interpret those pulses as a false indication of the car's distance, blocking measurement of your speed. Again, it's as if your car isn't even on the road.

Range up to three miles. The

Phazer begins to scramble both radar and laser signals as far as three miles away from the speed trap. Its range of effectiveness extends to almost 100 feet away from the police car, at which point you should be able to make visual contact and reduce your speed accordingly.

Ticket rebate program. Rocky Mountain Radar is so confident that the Phazer will protect you from both radar and laser speed-detection devices that if you do get a speeding ticket within the first year while using your Phazer, they will pay your fine!

Encourage responsible driving. While the Phazer is designed to help you (and me) avoid speed traps, it is not intended to condone excessive speeding. For that reason, the manufacturer will only pay tickets where the speed limit was not exceeded by more than 30%, or 15 miles per hour, whichever is less

Risk-free. Thanks to the ticket rebate program, speed traps don't make my heart skip a beat anymore. Try it. Your car will be invisible to police radar and laser, or the manufacturer will pay your fine! It's backed by our risk-free trial and three-year manufacturer's warranty. If you're not satisfied, return it within 90 days for a full "No Questions Asked" refund.

■ The Phazer is a completely legal way to protect vourself from speed traps (except in OK, MN and Washington DC).

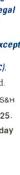
The Phazer.... Please mention promotional code 1901-PL-10225.

For fastest service call toll-free 24 hours a day


800-992-2966



2820 Waterford Lake Drive, Suite 102 Midlothian, VA 23113



Reflected radar with an FM "chirp" Police radar LASER Special infrared beam with "noise" April 1997, Popular Electronics



Want a look at where you're going before you get there? Load some photos of your next destination; shown here is some New Orleans architecture courtesy of Travelocity.

actually look for hotels that have entertainment, indoor pools, exercise facilities, etc.

Once you make travel plans, you can store them and get them later with Retrieve Existing Reservations. Need some more ideas about how to put it all together? Check out Vacation Packages for getaways that are textbook perfect.

Now that we covered that first feature of Travelocity, it's time to move on to the others I mentioned. Our next is Destinations & Interests, which is a first-rate section in itself. The page opens with a banner and a clickable map of the world; the banner lets you choose from Maps, Photos, Videos, Currency, Weather, or Features.

Selecting Maps is the same as picking a destination off the onscreen map. You'll get just what the name implies maps, maps, and more maps to help you plan your trip.

Photos and Videos are similar in that they both let you see the places you plan on visiting before you actually buy a ticket. I personally liked the short video tours, which are provided in Quicktime format. Check out New Orleans, Paris, Cancun, and several other fun getaway spots.

Selecting Currency will provide you with a feature that's very useful to world travelers. Simply choose a unit of currency from the list provided, enter an amount in that currency, and select a unit to translate the amount into. Just about every country's currency is here, so consider yourself free of conversion 22 tables and formulas for good.

Weather provides you with current climate information about North America, Europe, and Asia. Under each little map of these regions you can choose from: Full-Size Map. Airport Conditions, Current Outlook. and Forecasts. All of these are pretty self explanatory.

Last in this section is Features. which presents you with several travelarticle titles. Just click on a story about a region you're interested in to read more.

The next section you can visit in the Travelocity site is Points of View. There you can link to World Views. Travelive, Bulletin Boards, and Trivia.

In World Views you'll find featured reviews (which are updated regularly) by travel writers Worldview's editorial staff. When I loaged on before writing this column, there was a winter-sports feature.

Travelive lets you chat in real time with other travelers and industry insiders. The site uses the WebChat Broadcasting System (WBS), which means you only need a standard browser to participate (unlike Internet Relay Chat, for which you need special IRC software). You can talk about destinations, travel styles, and lanquages.

The Bulletin Boards let you participate in non-real-time online discussions about travel. These are like USENET groups and BBS forums. You'll find posted tips for traveling with kids, adventure travel, insider travel tips, and more.

Last in this section is Fun & Games. There are no prizes, but if you feel like having your travel knowledge challenged, you should enjoy this section's trivia games.

The final major section Travelocity is Travel Merchandise. Here's where you'll find AC Adapters. Books, Games, Luggage, Maps and Guides, and links to dozens of other types of products that you wouldn't want to leave home without. There's even software you can buy to help you plan a getaway, though I can't imagine what such software does that this site doesn't already cover!

FOR FREQUENT FLYERS

While Travelocity is a great site, some of you reading this might have a frequent-flyer plan with, or just a preference for, a specific airline. If that's the



case, and you only want a way to make airline reservations, you might want to cut out the middle man and go straight to your carrier-of-choice's web site.

In this month's "Hot Sites" box you'll find URLs for American, Continental, Delta, Northwest, Pan Am, TWA, United, and USAir. I'm often logged on to Delta's site in particular, because I'm a new frequent flyer with them, but the other companies have great Web pages as well.

That's it for this month. Until next time, I hope all your travels online and through the air are pleasant ones. Want to drop me a line? Feel free to do so at peeditor@gernsback.com or Net Watch, Popular Electronics, 500 Bi-County Blvd.. Farmingdale, NY 11735.



"But why do you need a mobile answering machine?'

CATALOG SUPERMARKET



Top Secret Consumertronics

This eye-popping catalog features 200+ exciting and controversial Hi-Tech Survival Offers. Includes Computers, Phones, Crime, Security, Survival, Vehicles, Energy, Mind Control, Strange Phenomena, Medical, Financial, much more! Discover how people are making \$\$\$\$ hacking just about everything! How to protect yourself from hi-tech crimes. Since 1971. Order today! \$3.00

number 504 in coupon



RNJ Electronics, Inc. New 1997 Catalog

RNJ Electronics, Inc., a distributor of electronic products since 1981, is now offering their new 1997 catalog. The catalog contains 136 pages of test equipment, TV and VCR repair parts, electronic kits, instructional videos, tools & soldering equipment, CCTV systems, commercial sound & intercom systems as well as parts and accessories. In addition the catalog also contains breadboarding aids, digital trainers, as well as A/V carts, screens and projectors. \$2.00

For a catalog call 1-800-645-5833.

number 509 in coupon



All Phase Video Security Inc.

The All Phase Video Security Catalog containselectronic test equipment, cable TV convertors, connectors and cable accessories. Video surveillance equipment, video cameras, monitors, etc. Power supplies, metal detectors (power line stabilizers and UPS's). Cables for audio. Telephone connectors & accessories. Hand tools. PA sound equipment. DJ lighting effects & sound systems. Car Radios. C.B.'s & two-way radios. Solder & soldering equipment. Security mirrors. \$2.00

number 503 in coupon



Professional Sign Making Machines

Production machines for professional sign makers. The Roland Corporation produces the CAMM-1 series of roll-feed sign making machines. Catalog 963 features a sampling of the 10,000 computer items that California Digital offers. Please contact our technical service representatives to assist you with items not featured in this publication, \$2.00

number 508 in coupon



A.M.C. Sales, Inc.

A.M.C. Sales, Inc., a 27 year old company, specializing in Electronic Surveillance offers its catalog which contains equipment of all types for the individual and/or company who are active in Electronic Surveillance. 80 to 100 items are displayed and priced, a must for the amateur and/or professional. \$5.00

number 507 in coupon



American Eagle Publications

American Eagle Publications offers a unique catalog of educational information about computer viruses, computer hacking, security and cryptography that you just won't find anywhere else. The information offered here goes far beyond the vague descriptions offered by most publications, giving you the solid how-to information you need if you want to explore these little-discussed subjects from a technical point of view. \$2.00

number 500 in coupon

ORDER YOUR CATALOG TODAY!

Circle the numbers of the items you are ordering. Completely fill out the coupon. Enclose your payment, add \$1.50 for service and handling.

- \$2.00

506 - Mouser Electronics Catalog

 500 – American Eagle Catalog 501 – American Innovations Catalog 502 – Antique Radio Classified 503 – All Phase Video Security Catalog 504 – Consumertronics Catalog 505 – Information Unlimited Catalog 	- \$2.00 - \$6.00 - \$4.00 - \$2.00 - \$3.00 - \$2.00	507 - 508 - 509 - 510 -	Mouser Electronics Catalog A.M.C. Sales Inc. Catalog California Digital Catalog RNJ Catalog EDE Spy Outlet Catalog IEC Catalog	- \$7.00 - \$2.00 - \$2.00 - \$5.00 - \$2.00
Payment, please check one	☐ Money Order and Handling \$1.		Total Enclosed	
Street				
City/State/Zip				

Mail to: CATALOG SUPERMARKET, P.O. Box 5110, Pittsfield, MA 01203-5110

Void after June 30, 1997

April 1997, Popular Electronics

Free

ORDER YOUR CATALOG TODAY!

Circle the numbers of the items you are ordering. Completely fill out the coupon.

Enclose your payment, add \$1.50 for service and handling.

500 - American Eagle Catalog 501 - American Innovations Catalog 502 - Antique Radio Classified 503 - All Phase Video Security Catalog 504 - Consumertronics Catalog 505 - Information Unlimited Catalog	- \$2.00 506 - Mouser Electronics Catalog - \$6.00 507 - A.M.C. Sales Inc. Catalog - \$4.00 508 - California Digital Catalog - \$2.00 509 - RNJ Catalog - \$3.00 510 - EDE Spy Outlet Catalog - \$2.00 511 - IEC Catalog	- Free - \$5.00 - \$2.00 - \$2.00 - \$5.00 - \$2.00
Payment, please check one Check Total for items selected \$ Service	☐ Money Order and Handling \$1.50Total Enclosed	
Name		
Street		
City/State/Zip		
Mail to: CATALOG SUPERMARKET, P.O. Box 5	5110, Pittsfield, MA 01203-5110	



Void after June 30, 1997

Antique Radio Classified

Antique Radio Classified is antique radio's largest-circulation monthly magazine. A typical 100-page monthly issue contains articles and hundreds of classifieds for old radios, TVs, ham equipment, hi-fi, art deco and transistor radiose telegraph, books & more. We also offer price guides and books on repair and restoration and guides for the novice collector. Antique Radio Classified is your link to the world of collecting old radios. Sample: \$4.00

number 502 in coupon

AMERICAN INNOVATIONS

SURVEILLANCE
COUNTERSURVEILLANCE
PROTECTION
SECURITY EQUIPMENT
FOR BUSINESSES, INDIVIDUALS &

LAW ENFORCEMENT AGENCIES

American Innovations Catalog

Featuring: Micro Cameras, Hidden Cameras, Board Cameras, Voice Changers, Scrambling Systems, Tracking Devices, Transmitters, Bomb & Weapons Detection, Drug Detection, Telephone Analyzers, Tape Recorder Detection, Video Detection, Recording Devices, Telephone Recorders, PBX Security, Wireless Video Systems, Night Vision, Bionic Ears, Body Armor, Air Tasers, And Much More...

\$6.00 (Includes \$10 discount off 1st order.)
number 501 in coupon



2

EDE Spy Outlet

The Latest High Tech Professional Electronic Devices. Our latest catalog offers a **HUGE** selection of surveillance, counter-surveillance/privacy devices: hidden video equipment, pinhole camera w/audio \$144., electronic kits, telephone recording systems: 7-Hour \$125. – 16-Hour \$199., touch tone decoders, scanners, bug/phone tap detectors, voice disguisers, telephone scramblers, locksmithing tools, and more. *\$5.00*


number 510 in coupon



Information Unlimited

The catalog of amazing and fascinatng electronic and scientific products. Learn how to build a burning, cutting laser, an electronic gun capable of ballistic velocities, particle beams, surveillance devices, force fields, anti-gravity, mind control and hypnotism, ultrasonic, infrasonic shockwaves, telsa coils, lightning generators, free energy, telekinetic enhancers, time quenchers, plasma guns, high power pulsers for rail guns and exploding water, security, personal protection, electronic, magic devices plus etc., etc. \$2.00 refundable on first order.

number 505 in coupon



Free

Electronics Purchasing Manual

For same day shipping, helpful technical assistance, no minimum orders and broad inventory selection, send for Mouser's newest catalog featuring 68,000+ components from 125+ leading manufacturers including 3M, Amp, NEC, SGS Thomson, Rohmn and more. Mouser also provides many specialized services including cross-referencing, same day credit, drop shipments, scheduled orders and guaranteed pricing. Mouser Electronics, 958 N. Main St., Mansfield, TX, 76063. Catalog (800) 992-9943; Fax (817) 483-0931; http://www.mouser.com; E-mail:catalog@mouser.com.

number 506 in coupon



International Electronics Corporation

International Electronics Corporation offers a variety of quality SMT kits for students and hobbyists as well as engineers. Our 1997 catalog contains pictures, detailed descriptions, and pricing of all kits currently available, as well as manufacturing services offered. \$2.00

number 511 In coupon

CATALOG SUPERMARKET

April 1997, Popular Electronic

Multimedia Watch

A Pair of Unusual Controllers

BY MARC SPIWAK TECHNICAL EDITOR WINDOWS MAGAZINE

I've tried to keep you all—and myself—up to date on the wide variety of controllers available for PCs. Because even if you only need a mouse for what you do with your computer today, you or someone you know might have to do something out of the ordinary some day. And sometimes tasks can be made a lot easier with a specialized controller of some kind. So this month I've got two very specialized PC controllers, one intended mostly for business presentations and the other obviously for gaming.

REMOTEPOINT PLUS

I've reported on products manufactured by Interlink Electronics before. Interlink's ingenious force-sensitive resistor (FSR) technology uses a thin film that changes its resistance according to the pressure applied to it. The material indicates how much pressure is applied and where on the film the pressure is applied. The latest FSR device I've seen Interlink demonstrate (but will report on in a future column) is a new kind of touch pad for notebook computers.

Traditional touch pads generate a capacitive field above them that responds to moisture in your fingertip. You don't even have to touch the pad for it to respond. I find these very flaky in general, and I'm always inadvertently highlighting, cutting, and moving text. Interlink's touch pad will use much less power by not having to generate the field and should be a lot more predictable by requiring a light force on the pad to make it do anything. Interlink will OEM the device to certain notebook manufacturers and will also market a standalone touch-pad controller that I'll report on as soon as I get one.

This month I will discuss Interlink's newly designed *RemotePoint Plus*, a handheld wireless infrared (IR) mouse. It's sort of like a TV remote with a circular rubber disc that can be tilted 360 degrees. The tilting motion replaces a mouse's X-Y movement by moving the cursor in the direction that the disc is tilted. Cursor speed depends on the

amount of pressure applied to the edge of the disc. You point RemotePoint Plus at a small desktop IR receiver that plugs into your computer's mouse port. The transmitter works up to 40 feet away from the receiver.

The original RemotePoint basically had just primary (left) and secondary mouse buttons. In addition to those buttons, the new RemotePoint Plus has four extra buttons that can be assigned to as many as 15 functions

Game Pad. This one looks and feels like the handle bars from a futuristic, miniature motorcycle. It's very comfortable to hold and all of the buttons are easy to access. The game pad has 6 action buttons, an 8-way cross-key pad, and 2 trigger buttons. It works with games running under Windows 95 or in an MS-DOS box in Windows 95. Because it's a digital controller with exotic new drivers, the game pad won't work with a lot of older software. It



Interlink's RemotePoint Plus is a handheld wireless infrared (IR) mouse. In addition to primary (left) and secondary mouse buttons, it has four extra buttons that can be assigned to as many as 15 functions to access presentation tools, start games, mute sound, launch a Web browser, and so on


to access presentation tools, start games, mute sound, launch a Web browser, and so on. Software bundled with the device provides more than 50 presentation screen tools including an on-screen highlighter, laser-pointer emulator, underliner, and more. Anyone who does business presentations will definitely want to have a RemotePoint Plus. It has a suggested list price of \$199.95.

THE SIDEWINDER

This month I've also got a new controller from Microsoft: the SideWinder

does provide lightning-fast response for games that do work with it, though.

Up to four users can play games simultaneously by daisy-chaining game pads together, with all the functions of each pad maintained. The Game Device Profiler software lets you create macros by programming complicated multibutton and keyboard strokes into single button presses. That gives you the edge in games that require a lot of complicated maneuvers. To use the SideWinder game pad you need a 486/66 or higher multimedia PC and Windows 95.



The Microsoft SideWinder Game Pad looks and feels like the handle bars from a futuristic, miniature motorcycle. It has 6 action buttons, an 8-way cross-key pad, and 2 trigger buttons.

NEW STUFF

I've been into photography for a long time. I actually had my own darkroom, back when I was a kid, for processing and printing black-and-white photos. While I haven't done any photographic work in a long time, aside from taking pictures that is, I'm sure the skills would come back to me in an instant. However, some day soon, my long-lost skills won't even be valuable anymore-digital cameras and computers are taking over everything. MGI Software is helping photographers get their feet wet in digital processing, without the use of a digital camera. You start with regular film.

The MGI PC PhotoStarter Kit (\$24.99) is intended for beginners. The kit includes everything you need to place, edit, and manage photos on your PC. The kit includes a 12-exposure roll of Kodak 35mm film and free Kodak processing of film to disk-you pay for the regular developing, and they throw in electronic prints for free. You also get MGI PhotoSuite Starter Edition software and a helpful guide with step-by-step instructions.

MGI PhotoSuite 8.0 is for those who've already played with image-editing software and know they like it. PhotoSuite 8.0 includes everything you need to customize and catalog your photos: 30 special effects, a photo lens kit, image capture, a slide show, photo albums, and more. This package sells for \$74.95, and it's only \$49.95 if you 26 upgrade from the PhotoStarter kit.

There's new software this month from Microsoft. For one there's the newest release of the Encarta encyclopedia, Encarta 97. This is basically an update to the ever popular treasure chest of information, except that now you can buy two versions: there's the usual Encarta 97 Encyclopedia on a single CD for \$54.95 and a new Deluxe Edition that comes on two discs for \$79.95. The Deluxe Edition contains nearly twice as much multimedia content as the regular version. with more pictures, more video clips, extensive Internet links, and 18 months of free online updates. Also available is the new Encarta 97 World Atlas. Including 1.2 million places and over 8000 web links, this is the biggest world atlas ever, and all for only \$54.95.

I've also got Microsoft's latest release of its interactive movie guide, CineMania 97. This one contains all you'd ever want to know and more about more than 25,000 movies-who starred in them, what they're about, the director, the producer, and so on. All information is cross referenced. For example, if you know one movie someone has been in, all the others will show up as well. There are also plenty of still images, video clips, movie reviews from respected critics, and other fascinating information. CineMania can also sug-

WHERE TO GET IT **DreamWorks Interactive** 640 North Sepulveda Blvd. Los Angeles, CA 90049 CIRCLE 60 ON FREE INFORMATION CARD Interlink Electronics 546 Flynn Road Camarillo, CA 93012 CIRCLE 61 ON FREE INFORMATION CARD LucasArts Entertainment Company PO Box 10307 San Rafael, CA 94912 **CIRCLE 62 ON FREE** INFORMATION CARD MGI Software Corp. 40 West Wilmot Street Richmond Hill, Ontario Canada L4B 1H8 CIRCLE 63 ON FREE INFORMATION CARD Microsoft Corporation One Microsoft Way Redmond, WA 98052 CIRCLE 64 ON FREE INFORMATION CARD

gest movies for you to watch based on types and topics. If you like movies, you'll find this disc to be valuable.

Microsoft apparently wants to help you with everything under the sun, and buying a new car is one of them. Unless you know exactly what you want, there are just too many makes, models, and features to choose from. The Microsoft CarPoint Internet carbuying guide is a huge database of information on new cars. Find out what the features cost, where the hidden charges are, and much, much more. CarPoint can help you decide on a model based on the features that are most important to you. You can even check out the interiors of new cars with Surround Videos that let you see 360degree views. Visit CarPoint on the Web at http://carpoint.msn.com/.

Star Wars fans are going to do cartwheels when they find out that not only is the trilogy of original movies being re-released along with special digital enhancements, but also that The LucasArts Archives Vol. II: The Star Wars Collection is now available. The collection includes three classic titles: Rebel Assault, Rebel Assault II: The Hidden Empire, and TIE Fighter Collector's CD-ROM. You also get the Dark Forces Super Sampler Edition. But the icing on the cake has to be the bonus CD-ROM, Making Magic: A Behind the Scenes Look at the Making of the Star Wars Trilogy Special Edition. Star Wars was released about 20 years ago, and a lot has happened to movie-making technology in the years since. Making Magic shows you how some of the movie magic is done today.

I've three new children's software titles this month from DreamWorks Interactive. The first one is Goosebumps: Escape From HorrorLand, where you are trapped in a scary theme park. It's based on RL Stine's series of children's books. Someone's in the Kitchen! is a musical multimedia title that lets kids experiment in the kitchen without making a mess. Kids can follow recipes or create their own, and they learn about food and kitchen safety along the way. The Neverhood is a multimedia adventure game with photorealistic environments created from over three tons of clay. You play the hero Klaymen and must save the Neverhood from Klogg, an out-of-control clay creation.

SCANNER SCENE

Scanning the Wild Blue Yonder BY MARC SAXON

eronautical monitoring is one of the rare aspects of the hobby that offers scanner owners a taste of DXing. High-altitude aircraft can be monitored while they are several hundred miles off into the distance. To add

Using the CD-ROM through a Windows program, you can look up any aircraft by its tail number or its owner's name, or by its category, its make and model, or its engine make and model. Remember that an aircraft's tail regis243-9889; Web: http://hitech.superlink.net/.

McMONITORING

No doubt about it, fast-food drivethrough windows continue to attract an inordinate amount of attention from scanner owners. Although we have run some of the frequencies in the past, we continue to get letters providing frequencies as well as asking for them.

Whatsamatta-you can't enjoy a burger and fries in your car without also eavesdropping on the counter folks? Think maybe they're talking about you behind your back? They might be!

Although frequencies vary from location to location, many McDonalds are reported to be using 30.84, 31.00, 33.14, 35.02, 151.715, 151.775, 151.895, 154.06, 154.57, 154.60. 154.70, 165.60, 169.446, 170.245, 170.305, 171.105, 171.905, 467.775, and/or 467.55 MHz.

Burger King is said to prefer 30.84, 31.00, 154.57, 170.305, 457.5625, 457.60, 467.825, 467.7875, and 461.2875/466.2875 MHz.

Try a Taco Bell on 30.84, 31.00. 33.40, 154.515, 154.54, 154.57, 457.5375, 457.55, 460.8875, 461.0375, 461.0875, 461.5375, 464.9625, 466.0375, 466.8075, 466.5375. 468.3875, and/or 469.9625 MHz.

If you're at a KFC, don't be a chicken! Try 30.84, 31.00, 33.40, 154.57, 170.305, 457.5875, 457.60, 460.8875, 461.0875, 462.75, 462.7625, 465.8875, 467.8125, and/or 467.8875 MHz.

Keep in mind that you won't hear anything if you drive much beyond the limits of the parking lots of these places because they use short-range equipment. Some places use single frequenment. Some places use single frequency (simplex) systems, in which case 9 you will hear both sides of conversations. Otherwise, they are transmitting and receiving on different channels, and you'll pick up only half of what's being said, unless you use two scanners. Two scanners? You wouldn't go that far, would you?

Oh dear.

Microsoft FexPro [+] 2 INT'L AIR CO

Search by Tail Number

785C

TYPE THE TAIL #. NO 'N' IS REQUIRED FOR U.S.A.

785AA	BEECH	35-B33	CD-413
785AR	CESSNA	172N	17273549
785AU	BOEING	737-487	25024
785BK	CESSNA	182Q	18265768
786C	STINSON	108 3	108-3785
785DK	BEECH	C23	M-2250
785DL	LOCKHEED	L-1011-385-1	193A-1121
785EL	LUDTKE EDWARDL	THORP T-18	2026

USE UP AND DOWN ARROW KEYS TO MOVE THE POINTER

YOU CAN ALSO USE PAGE UP AND PAGE DOWN

With the International Air CD-ROM, finding information on a particular aircraft couldn't be easier.

a further touch of MHz spice, the aircraft you'll monitor might have originated at some exotic foreign locale. No matter. English is the language for all aeronautical communications.

A common complaint from scanner owners, however, has been that although aircraft make for great VHF scanning, not knowing their types, owners, and other stats keeps them too anonymous. You can't look them up, like the police or fire stations a scanner can receive. That was true-but not any longer!

Thanks to the International Air CD-ROM, you can now search out the information on virtually every individual aircraft (well, except for military) registered in 84 nations of the world. The data covers 23 categories, such as airliners, private aircraft, agriculture, training, weather, balloons, gliders, research, utility, racing, acrobatic, and more

tration number constitutes its official radio call letters or identification. You can learn the year an aircraft was built, its number of engines, city of registry, number of passengers, maximum takeoff weight, average cruising details, engine horsepower, and fuel-consumption rate. There are also pilot records, as well as telephone and fax numbers for pilots and aircraft owners in the U.S. and Canada.


An enormous amount of useful data is available on this CD-ROM. Any aircraft you monitor can be identified in seconds. New editions are updated quarterly in order to keep the information current. International Air installs quickly and easily and is very userfriendly. It comes with a 22-page manual just in case questions arise.

The CD-ROM costs \$189. It's sold by International Air CD, 2234 North Federal Highway, Boca Raton, FL 33432; Tel. 561-243-1219; Fax: 561-

New Products

CLAMP-ON AMMETER

Wavetek's Model AD105 clamp-on ammeter is designed for the installation, testing, verification, servicing, and troubleshooting of today's electrical systems and equipment. Its clamp style allows for both AC and DC amp measuring and frequency test in a non-invasive manner for quicker and safer current measuring.



The Model AD105 features a large LCD readout, autoranging, true-RMS measuring, and a peak-hold button. Hall-effect technology allows for the measuring of both AC and DC current to 1000 amps and frequency to 10 kHz. The ammeter's "hand-guard" design meets international safety standards. Wavetek's No Hassle™ warranty assures that the ammeter will be replaced anywhere in the world with an instant, over-the-counter exchange. if necessary.

The Model AD105 clamp-on ammeter has a list price of \$224,95. For additional information, contact Wavetek Corporation, 9045 Balboa Avenue, San Diego, CA 92123; Tel. 619-279-2200: Fax: 619-565-9558.

CIRCLE 80 ON FREE INFORMATION CARD

DIGITAL VOICE RECORDER

Sony's Voice File Model ICD-50 is a palm-sized IC chip recorder that holds 28 up to 99 messages in each of two separate files. Measuring just 2-1/8×3-3/8×7/8 inches and weighing only 2-3/4 ounces, the digital recorder is equipped with a backlit digital LCD readout that clearly displays recording and feedback functions



The Voice File provides crisp, distortion-free recordings, with up to 16 minutes of continuous recording time. Messages can be recorded over again and again. The ICD-50 also features a built-in alarm with personal message reminder.

Messages and notes can be recalled easily at a later time. At the touch of a button, the recorder's quick random access and flash memory capabilities help locate and play specific messages.

The scan function allows users to play back the first few seconds of each message. The insert function allows users to add additional information to an existing message.

The Voice File ICD-50, which runs on one "AAA" battery, has a suggested retail price of \$189.95. For further information, contact Sony Electronics, 1 Sony Drive, Park Ridge, NJ 07656; Tel. 800-222-SONY; Web: http://www.sonv. com.

MONITOR-TOP ORGANIZER

Kantek's Spectrum Superstor™ provides quick access and convenient storage of office and computer essen-

tials, placing everything right at your fingertips-on top of your computer monitor. It takes up no desk space, and clears much of the clutter off your desktop.

The Superstor holds and organizes all sorts of office supplies and computer media, with compartments sized to hold CD-ROMs, 3.5- and 5.25-inch disks. ZIP disks, back-up tapes, paper, stationery, envelopes, note and full-size pads, file folders, and Post-Its. Holes in the top of the unit hold pens, pencils. markers, scissors, and rulers. The compartments are adjustable to accommodate an assortment of supplies.



The Superstor works with all popular monitor and terminal sizes (from 12 to 21 inches) and slopes. Its mounting system allows full tilt, swivel, and centering adjustability for efficient positioning. The organizer is compatible with all existing glare filters and copy holders. It can also be used as a desktop organizer.

The Superstor monitor-top organizer has a suggested retail price of \$49.95. For further information, contact Kantek Inc., 15 Main Street, East Rockaway. NY 11518; Tel. 516-593-3212 or 800-536-3212; Fax: 516-593-3295; e-mail: kantek@interserv.com; Web: http:// www.kantek-spectrum.com.


> **CIRCLE 81 ON FREE** INFORMATION CARD

Electronics Library

SATELLITE COMMUNICATIONS Second Edition

by Dennis Roddy

This book provides students, technologists, and engineers with an introduction to the complexities of satellite communications systems that is both comprehensive and readable. It delivers clear explanations, in plain English, of all types of analog and digital systems in use today, without glossing over important technical details.



The book covers the many practical issues that are of interest to professionals and students alike. It presents the latest information on frequency-division multiple access (FDMA) and time-division multiple access (TDMA) and how those competing methods of satellite access measure up. It explains orbital mechanics, with full descriptions of hardware such as satellite structures, antennas, and earth stations. The second edition also explores cutting-edge applications including global-position-satellite and mobile-satellite systems.


Satellite Communications, Second Edition, costs \$60 and is published by McGraw-Hill, Inc., 11 West 19th Street, New York, NY 10011; Tel. 800-822-8158.

CIRCLE 90 ON FREE

MICROSOFT WORD FOR WINDOWS 95 The Complete Reference

by Mary Campbell & Gabrielle A. Lawrence

This book provides clear answers about the newest version of the best-selling word processing system, Microsoft Word. Written in an easy-to-use format, with helpful tips, shortcuts, and techniques presented along the way, the book is designed to help readers quickly and effortlessly find the information they need. Beginners will learn how to install Word for Windows 95 and find thorough instructions on creating, editing, and formatting documents. More advanced users will find information on topics including how to exchange data with other applications, use Word's desktop-publishing features, and use Word in a workgroup environment.




The book describes every Word for Windows 95 feature, menu item, command, and function, and provides examples on every topic. An alphabetic reference of all Word for Windows 95 features and a handy cross-referenced index are included.

Microsoft Word for Windows 95: The Complete Reference costs \$29.95 and is published by Osborne/McGraw-Hill, 2600 Tenth Street, Berkeley, CA 94710, Tel. 800-227-0900.

CIRCLE 91 ON FREE INFORMATION CARD DESIGNING 3D GRAPHICS: How to Create Real-Time 3D Models for Games and Virtual Reality by Josh White

This book-and-CD-ROM package gives readers everything they need to create sophisticated real-time 3D graphics for games and virtual-reality applications. The book is full of design tips, animation techniques, and step-by-step directions for the most popular drawing tools. The accompanying CD-ROM features a collection of 3D objects and textures that can be used immediately, a sample of every 3D model shown in the images in the book, and textured models.

The author, a professional computer graphics artist, reveals his in-depth knowledge of software tools and handson modeling techniques. Readers learn how to design 3D artwork that is optimized for real-time; create realistic 3D objects that render at a high frame rate; master industry-standard tools such as 3D Studio and Photoshop; and create graphics for different platforms, including PC, Macintosh, Sony Playstation, Nintendo, and Sega.



Designing 3D Graphics costs \$39.95 and is published by John Wiley & Sons, Inc., 605 Third Avenue, New York, NY 10158-0012; Tel. 800-225-5945; Web: http://www.wileycom/compbooks.

CIRCLE 92 ON FREE INFORMATION CARD April 1997, Popular Electronics

29

RETAILERS THAT SELL OUR MAGAZINE MONTHLY

Alaska

Frigid North Co. 1207 W. 36th Avenue Anchorage, AK 99503

California

California Electronics 221 N. Johnson Ave. El Cajon, CA 90202

Ford Electronics 8431 Commonwealth Avenue Buena Park, CA 90621

All Electronics 14928 Oxnard Street Van Nuys, CA 91411

Gateway Electronics of CA 9222 Chesapeake Drive San Diego, CA 92123

Mac's Electronics 191 South "E" Street San Bernardino, CA 92401

Electronics Warehouse 2691 Main Street Riverside, CA 92501

Orvac Electronics 1645 E Orangethorpe Ave. Fullerton, CA 92631

Sav-On Electronics 13225 Harbor Blvd. Garden Grove, CA 92643

JK Electronics 6395 Westminster Blvd. Westminster, CA 92683

Marvac Dow Electronics 980 S. A Street Oxnard, CA 93030

Kandarian Electronics 1101 19th Street Bakersfield, CA 93301 Whitcomm Electronics 105 W. Dakota #106 Clovia, CA 93612

Marvac Dow Electronics 265-B Reservation Road Marina, CA 93933

Minuteman Electronics 37111 Post St., Suite 1 Fremont, CA 94536

HCS Electronics 6819 S. Redwood Drive Cotati, CA 94931

Halted Specialties Co. 3500 Ryder Street Santa Clara, CA 95051

Metro Electronics 1831 J Street Sacramento, CA 95814

The Radio Place, Inc. 5675-A Power Inn Road Sacramento, CA 95824

HSC Electronics 4837 Amber Lane Sacramento, CA 95841

Colorado

Gateway Electronics of CO 2525 Federal Blvd. Denver, CO 80211

Connecticut

Signal Electronics Supply 589 New Park Avenue W. Hartford, CT 06110

Cables & Connectors 2198 Berlin Turnpike Newington, CT 06111

Electronic Service Prod. 437 Washington Avenue North Haven, CT 06473

Georgia

Norman's Electronics, Inc. 3653 Clairmont Road Chamblee, GA 30341

Illinois

Tri State Elex 200 W. Northwest Hwy. Mt. Prospect, IL 60056

Maryland

Mark Elec. Supply Inc. 5015 Herzel Place Beltsville, MD 20705

Amateur Radio Center 1117 West 36th Street Baltimore, MD 21211

Massachusetts

U-Do-It Electronics 40 Franklin Street Needham, MA 02194

Michigan

Purchase Radio Supply 327 East Hoover Avenue Ann Arbor, MI 48104

The Elec. Connection 37387 Ford Road Westland, MI 48185

Minnesota

Acme Electronics 224 Washington Avenue N. Minneapolis, MN 55401

Missouri

Gateway Electronics Of MO 8123-25 Page Blvd. St. Louis, MO 63130

William Elec & Ind Supply 803 Davis Blvd. Sikeston, MO 63801

New Jersey

Lashen Electronics Inc. 21 Broadway Denville, NJ 07834

New York

Sylvan Wellington Co. 269 Canal Street New York, NY 10013

R&E Electronics 4991 Rt. 209 Accord, NY 12404

Unicorn Electronics Valley Plaza Johnson City, NY 13790

Ohio

Philcap Electronic Suppliers 275 E. Market Street Akron, OH 44308

Oregon

Norvac Electronics 7940 SW Nimbus Avenue Beaverton, OR 97005

Pennsylvania

Business & Computer Bookstore 213 N. Easton Road Willow Grove, PA 19090

Texas

Mouser Electronics 2401 Hwy. 287 N Mansfield, TX 76063

Tanner Electronics 1301 W Beltine Carrollton. TX 75006

Electronic Parts Outlet 3753 B Fondren Houston, TX 77063

Electronic Parts Outlet 17318 Highway 3 Webster, TX 77598

Washington

Amateur Radio Supply Co. 5963 Corson Ave., Ste 140 Seattle, WA 98108

If you'd like to sell our magazine in your store, please circle 180 on Free Information Card.

ust about everyone is familiar with the "polygraph" instrument, or "lie detector" as it is commonly known. A typical unit will monitor respiratory rate, heart rate, and galvanic skin response (GSR) as a subject is being questioned. Some units also use an EEG to monitor brain waves. A skilled operator supposedly can determine if the subject is being truthful or not.

Of all the components of a typical polygraph, the easiest circuit for a hobbyist to reproduce is the GSR monitor, which will indicate relative changes in skin resistance. Such a device is the basis for the simple *Lie Detector* described in this article. While it only lets you perform one of the tests of a traditional polygraph, the Lie Detector could still provide you with hours of fun, and might even help you catch a "fibber."


GSR Basics. While most hobbyists know how to measure resistance in a circuit, few know how to measure it in skin. Let's take a brief look at how that is possible.

Skin resistance varies at the rate of about 0.01 to 0.5 Hz under normal "at rest" conditions. However, the factor most important to us is the degree of perspiration, which drastically affects skin resistance under certain conditions.

As your skin has an average of 500 to 600 sweat glands per square inch, a simple set of non-invasive electrodes is all that is required for good skin contact, assuming constant electrode pressure and contact area are maintained during testing. The resistance change is most easily observed at the fingers and palms of the hands, and the soles of the feet.

Because the degree of perspiration is related to stress levels in the body, stress directly affects skin resistance. The more stressed or excited you become, the more you perspire, and skin resistance drops accordingly. Strangely enough, not all skin areas seem to be affected equally, and tend to behave actively at one time, and then become inactive at other times!

Obviously, galvanic skin response is ripe for further experimentation as far as different types of electrode contacts and placement are concerned. The Lie Detector presented here is just



the "tool" required for advanced experimentation, having all of the capabilities for expansion, with precise control of GSR measurements already incorporated in its design.

Circuit Description. To make an accurate resistance measurement of

any type, a stable constant-current generator of some type is the basic requirement. Due to the small contact area of the electrodes used for the prototype instrument, the skin resistance to be measured is in the megohm range; thus the current required for a usable output voltage is quite low.

To generate stable currents of 1 microampere and lower, special constant-current circuitry is required, with the ability to go down to zero current (no leakage)—a very desirable quality. This would allow control down into the lower nanoampere range for measurements of very "dry-skin" conditions.

The schematic diagram for the Lie Detector is shown in Fig. 1. Basically, the circuit can be divided into three sections: a current generator, a visual (LED) display, and a tone generator. A standard alkaline 9-volt battery (B1) provides sufficient power for the circuit. More about this power supply later.

The current generator composed of Q1 (2N3906) and Q2 (2N3904) and their associated components is quite unusual, as it allows adjustment down to zero current. This is not normally possible with either a current "source" or a current "sink" alone. By combining a source and a sink, however, it is possible to have one cancel the other by adding equal and opposite currents.

Changing the current in either section will provide a difference current (either positive or negative) at the output. In this generator, Q1 is configured as the current source, and Q2 is configured as the current sink. Note that their collectors are directly connected to each other and the output, and that both sections are symmetrical.

An infrared light-emitting-diode, LED1, presents an input voltage of about 0.9 volts to Q1, which is in an emitter-follower configuration. As Q1's base-emitter voltage is about 0.6 volts, about 0.3 volts appears across the series combination of R1 and R2, which equals around 10,000 ohms when calibrated.

Thus a constant current of about +30 microamperes is sourced from Q1's collector. Also, LED1 provides temperature compensation for Q1's base-emitter forward voltage; thus the constant current is also relatively temperature stable.

With potentiometer R5 (the "range" setting) in its full counter-clockwise ("off") position, LED2, another infrared light-emitting-diode, generates an equal but opposite current of -30 microamperes that is sunk by Q2's col-

lector. Thus the net difference output current is equal to zero. Potentiometer R1 allows exact matching of these two currents to compensate for component variations between the source and sink sections.

Utilizing an audio (semi-log) taper for potentiometer R5, allows very fine control of output current by "stacking-up" progressively higher currents near the end of the shaft rotation.

Turning R5 in a clockwise direction gradually reduces the negative current sunk by Q2 to a minimum of -15 microamperes. Thus a nominal +30 microamperes (sourced) added to -15 microamperes (sunk) yields a maximum sourced output of +15 microamperes, which is sufficient for most skin conditions.

When the sink and source current sections are in proper balance, you can expect the following output currents while you're turning R5 in the clockwise direction: 0 to +1 microampere over the first 33% of rotation; +1 to +5 microamperes over the next 33%; and +5 to +15 microamperes over the last 33% of rotation. This allows extremely fine adjustment over a large range (three or more decades) of current using only one control.

The output current is applied via jack J1 to the electrode cable harness made up of spring-loaded RCA phono plugs PL2 and PL3, which are connected to PL1. As you can see in the schematic, PL1 connects to J1, and the skin area to be tested is applied to PL2 and PL3. The configuration of these electrodes (more about this later) assures constant pressure and contact area for consistent readings.

The voltage drop generated by the constant current through the skin resistance is applied to IC1, an LM358 dual op-amp. Section IC1-a is configured as a non-inverting, high-impedance buffer, driving IC1-b, which is configured as a unity-gain inverting amplifier. Resistors R8 and R9 set the reference level (+4.5 volts) for IC1-b, allowing its output to swing in exactly the opposite direction from which your skin's voltage drop changes during testing.

A CD4046 CMOS phase-lockedloop, IC2, is configured as an audiofrequency, voltage-controlled oscillator. The control voltage is obtained from IC1-b, the inverting amplifier; thus the output frequency drops as your skin resistance rises. This is desirable as a drop in pitch would indicate a lowering stress level, and a rise in pitch would indicate more stress or excitement.

A high-impedance piezoelectric speaker element, BZ1, is directly driven by IC2's output to more than ample sound levels. As a result, no power amplifier is required. The output pitch is variable via potentiometer R10, to whatever range suits the user.

The visual display is provided by IC3, a LM3914 dot/bar display driver, and DISP1, a 10-segment light-emitting-diode bar-graph display (ten separate LEDs could also be used, if desired). The input of IC3 is taken from IC1-a's output; thus the display follows the magnitude of your skin's resistance.

To preserve battery life, IC3 is configured to present a "dot" display, illuminating only one LED (at about 6 mA) at a time. Diode D1 and LED3 set the LED connected to pin L10 of IC3 to have a trip point of about +7 volts, while LED4 sets the LED connected to pin L1 of IC3 to have a trip point of about +2 volts. Thus, the entire display covers about 5 volts, at 0.5 volts per step, centered around the midpoint of +4.5 volts.

Jack J2 is also connected to IC1-a's output, and provides a DC voltage output equal in magnitude to the voltage drop across your skin resistance. This output can be monitored via a DVM or a chart recorder for precise readings. If long-term measurements are desirable, a line-operated 7- to 10-volt regulated DC power supply should be substituted for B1.

Construction. As the Lie Detector operates in the lower frequency spectrum, actual layout and fabrication methods are not critical to performance. Use any convenient method; however, keep leads as short as possible to avoid noise pickup.

The author's prototype was built using a RadioShack number 276-170 "PC board." Using such a board can simplify assembly, but any perforated board will work just as well.

Begin by installing sockets for the ICs. Then begin wiring the circuit following the schematic in Fig. 1. Note that for long-term temperature stability, all fixed resistors should be metal-film units, and all variable resistors should be cermet or other similar low

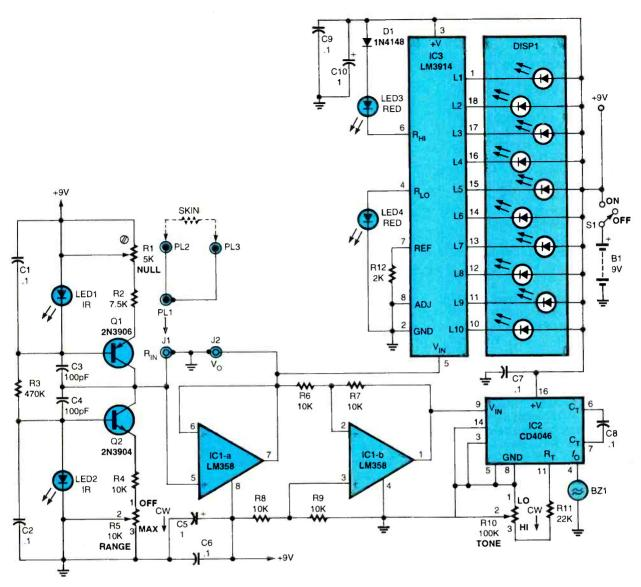


Fig. 1. Here's the schematic for the Lie Detector. Plugs PL2 and PL3 provide skinresistance inputs. Both visual and audible output readings are available from DISP1 and BZ1.

tempco materials.

For proper operation, R5 and R10 must have their lugs connected correctly. With the shaft of the unit pointed directly at you, and the lugs positioned at the top, the right-hand lug is lug 1, the center one is lug 2, and the left one is lug 3. Potentiometer R5 has lugs 2 and 3 shorted together to ground, while R10 has lugs 1 and 2 shorted together to ground.

While installing the parts to the board, be careful to follow proper orientation of the polarized components. Depending on which enclosure you will use (the one used in the author's prototype is specified in the Parts List), you could mount all the parts except the Piezo speaker ele-

ment on board, and then drill holes to allow access to the parts. Otherwise, the potentiometers, power switch, and possibly the jacks will have to be mounted off-board and connected with insulated leads.

When all the on-board parts are connected, it's time to prepare the enclosure. If you will be operating in an area prone to 60-Hz hum or RFI, a shielded enclosure should be considered rather than the plastic enclosure specified, as the Lie Detector is a very high-impedance circuit.

Drill a series of 1/10-inch diameter holes, evenly spaced, in a grid-type pattern in the top cabinet half, at the approximate location of where you will mount the speaker element inter-

nally. Then, drill holes for the potentiometers, display module, jacks, and power switch.

Use two thin beads of silicone rubber sealant to mount the speaker inside the cabinet. Don't press the speaker down flat, rather, let it "float" on the rubber. Set the assembly aside to cure the sealant. You could also label the controls and use a clear acrylic spray overcoat, if desired.

To complete the board assembly, install the 9-volt battery and the ICs correctly in their sockets and turn on the power. Set your DMM to read current on its 200—µA scale. Connect the common DMM lead to the junction of R8, R9, and pin 3 of IC1 and the positive lead to J1's center conductor.

PARTS LIST FOR THE LIE DETECTOR

SEMICONDUCTORS

IC1—LM358 dual op-amp, integrated circuit

IC2—CD4046 CMOS phase-locked loop, integrated circuit

IC3—LM3914 dot/bar-graph display driver, integrated circuit

Q1—2N3906 PNP transistor

Q2-2N3904 NPN transistor

D1-1N4148 silicon switching diode

DISP1—10-segment LED display (RadioShack number 276-081 or equivalent)

LED1, LED2—Infrared lightemitting diode

LED3, LED4—Light-emitting diode, red

RESISTORS

(All fixed resistors are 1/4-watt, 5% carbon-film units.)

R1—5000-ohm single-turn trimmer potentiometer

R2-7500-ohm

R3-470,000-ohm

R4, R6-R9-10,000-ohm

R5—10,000-ohm audio-taper panelmount potentiometer (RadioShack number 271-1721 or equivalent)

R10—100,000-ohm linear-taper panel-mount potentiometer (RadioShack number 271-092 or equivalent)

R11-22,000-ohm

R12-2000-ohm

CAPACITORS

C1, C2, C6, C7, C9—0.1-μF, monolithic ceramic C3, C4—100-pF, monolithic ceramic C5, C10—1-μF, solid-tantalum electrolytic

C8-0.1-µF, Mylar

ADDITIONAL PARTS AND MATERIALS


BZ1—Piezoelectric speaker element (RadioShack number 273-091 or equivalent)

PL1-PL3—RCA-type phono plug, strain-relief (RadioShack number 274-319 or equivalent)

J1, J2—RCA-type phono jack, panelmount (RadioShack number 274-346 or equivalent)

S1—SPDT miniature toggle switch, l-ampere

B1—9-volt alkaline battery
Perforated board, plastic enclosure
(RadioShack number 270-213 or
equivalent), control knobs, two ¼× 1-inch coil springs (compression
type), two #4-40 × 1-inch
machine screws with nuts, ½-inch
spacers, 2¼-inch small plastic box
or vial, IC sockets, hardware,
wire, solder, etc.



As shown in this photo, the electrodes used with the Lie Detector are two spring-mounted RCA plugs.

Set R5 to its full counter-clockwise ("off") position. Adjust R1 back and forth and you should see the current vary between about ± 5 microamperes. Now set R1 for a reading of 0.0 to -0.2 microamperes. This will assure that R5 will actually reach the zero current level. Advance R5 clockwise and the current should rise to its maximum of +15 microamperes at the end of rotation.

The cabinet construction is now complete. Assemble the cabinet halves and install the knobs on their control shafts. Using large-diameter plastic knobs makes adjustments simple, and reduces noise coupling to the circuit.

The Electrodes. The "key" to successfully completing a functional GSR monitor or lie detector is in using quality electrodes for the measurements. As stated before, contact area and pressure must be maintained to realize consistent results.

Small-contact-area, spring-loaded electrodes were chosen for the author's prototype, due to the wide availability of the components. Details will be given here for easy duplication, but feel free to experiment! Although the prototype electrodes work extremely well, many alternate methods exist.

The first thing you need is a small plastic box or vial measuring about

2%-inches long. It should be thick enough to clear the diameters of phono-plugs PL2 and PL3, and wide enough to have both plugs side-by-side on 3%-inch centers. The prototype measured $3\% \times 13\% \times 2\%$ inches.

Begin by drilling two 1/4-inch-diameter holes on one end of the box spaced 3/4 inch apart and centered on the end. Drill two 1/4-inch-diameter holes exactly opposite the 1/4-inch holes on the other end of the box. Note: These two box ends are the ones separated by the 21/4-inch dimension.

Install a #4 flat washer on a #4-40, 1-inch screw, and install it in one of the 1/8-inch holes, capturing it with a #4-40 nut on the inside of the box. Repeat the process with another screw in the remaining 1/8-inch hole. Leave the nuts a little loose.

Unscrew the plastic grip from PL2, and cut off the ground lug. Solder a 12- to 18-inch length of 22-gauge stranded, Teflon insulated hookup wire to the center conductor lug. Drill a 3/2-inch diameter hole in the plastic grip end, right alongside and parallel to the strain-relief section of the grip.

Install the plastic grip back on PL2, feeding the wire through the 3/32-inch hole, rather than the strain-relief. It should screw right on without twisting the wire. Prepare PL3 in the same manner. Obtain a couple of lightgauge (0.010- to 0.015-inch wire di-

WHEN YOU JOIN THE

Electronics Book Club®

VALUES TO \$189.75

The leading source of information for electronics hobbyists for over 30 years!

Troubleshooting

AUDIO & VIDEO

CASSETTE PLAYERS

1577564 \$22.95

1554637 \$16.95

How to Read

Diagrams

ctronic Circuit



0053146 \$24.95



036432X \$29.95

073092X \$21.95

COMPUTER HNICIAN'S HANDBOOK



0157537-XX \$44.95 Hardcover/Counts as 2



0487375 \$24.95

155016X-XX \$34.95

Counts as 2

How to test

0304068 \$15.95

almost

everything


electronic



0331898-XX \$89.50 Hardcover/Counts as 2




0156492 \$34.95 Hardcover





0157553-XX \$44.95





0582157 \$26.95



5872625-XX \$30.00 Counts as 2



1575472 \$27.95

9122264-X \$39.95 Counts as 2



0717753 \$19.95



1570519 \$17.95



0052387 \$28.95 Hardcover



015676X-XX \$69.00 Counts as 2



0157626 \$24.95





Course 1574875 \$19.95

Electronics





0376115-XX \$36.95



0535469 \$29.95



5869179 \$12.95



0650780-XX \$24.95

As a member of the ELECTRONICS BOOK CLUB®...you'll enjoy receiving Club bulletins every 3-4 weeks containing exciting offers on the latest books in the field at savings of up to 50% off the regular publishers' prices. If you want the Main Selection, do nothing and it will be shipped automatically. If you want another book, or no books at all, simply return the reply form to us by the date specified. You'll have at least 10 days to decide. If you ever receive a book you don't want due to late delivery of the bulletin, you can return it at our expense. Your only obligation is to purchase 3 more books during the next 12 months, after which you may cancel your membership at any time. And you'll be eligible for FREE BOOKS through our Bonus Book Program.

A shipping/handling charge and sales tax will be added to all orders. All books are softcover unless otherwise noted. (Publishers' Prices Shown)

PE497

April 1997, Popular Electronics

ameter) springs about an inch long. They should slide easily onto the strain-relief section, and butt up against the ends of the grips without sliding up the grips.

Install a spring on PL2's strain-relief and slide the strain-relief and spring over one of the #4-40, 1-inch screws. Guide the wire out the side of the box through a small hole. Apply pressure to PL2 to compress the spring until you can slip PL2's center conductor through the %4-inch hole on the opposite end.

Allow PL2 to snap in place, and then tighten the nut to secure the screw. Assemble PL3 in the same manner, routing its wire out of the same-side hole as PL2's wire. Arrange the wires in the box so that the plugs move freely on their springs. Twist the pair of wires together, and terminate them with phono-plug PL1, using both of its lugs.

Try pressing the center conductor pins of PL2 and PL3 flush to the cabinet end simultaneously with one finger. It should take very little pressure. If it appears that the pressure might be uncomfortable, you can cut down the length of the springs, or replace them with weaker units. A comfortable grip for somewhat long periods of time is mandatory for proper and consistent measurements!

Using the Unit. To observe the following initial GSR measurements, you have to prepare your body first! Wash and dry your hands completely to remove any material that may hinder proper readings, such as flux, oil, etc. You should also be in a semi-relaxed mental state. If you happen to be "hyped up" at the time, you may only see little, if any, GSR change.

Plug the electrode assembly into J1 and set R5 and R10 to their mid positions. Be seated in a relaxed position and turn on the power. Grasp the electrode assembly in one hand and using either one or two fingers, press the pins of PL2 and PL3 down flush to the box surface.

Use a relaxed grip, as even the tension caused by a "death grip" on the electrodes will disturb the readings of this extremely sensitive device. As long as the pins are gently held flush to the surface, you will get perfect readings.

Now adjust R5 until DISP1 shows an indication near the center of its scale. If you can't get an indication on the

scale, change your area of finger contact on the pins slightly. There are "dead spots" on some skin areas probably due to old injuries, burns, etc. If you are of the type with hands that have very high perspiration rates, you may need higher currents than provided. More about this later.

Once you are in the correct operating range, you may now adjust R10 for any pitch that pleases you. Pick a pitch at which it that is easiest for you to detect a pitch change. This varies for each individual, and may take a little experimenting.

Now just relax and listen to the tone. As you relax even more deeply, the pitch will start to slowly drop as your skin resistance increases due to less perspiration. The slightest new physical activity will send the pitch right back up! Try scratching your neck, or shaking your free hand, for example.

After a second or two, the pitch will go right up. Stop moving, and it will drop again. Try grasping the electrodes with different fingers and even the other hand, looking for a real "sweet spot." The author found that the first two fingers on his left hand would send the range display right off the scale with only mild exertion, while his wife's right hand worked better for her.

If you normally have trouble relaxing, the Lie Detector by itself may not work too well for you. You may require a "visual" aid to stimulate "alphawave-type" bio-feedback rhythms in your body. The author's "Multi-Chrome Projector" (see the January 1997 issue of **Popular Electronics**) is just such a device.

Once you are able to relax, you'll notice how simple anxieties, such as those caused by lies, could change your GSR readings. But what if the device isn't working for you?

Alterations. If it turns out that you require more current to get "on scale," there are several alterations you can make in the current generator section of the circuit to accomplish this. You can easily add another 5 microamperes just by resetting R1 with your DMM for a maximum positive calibration reading, rather than nulling at zero microamperes. With this setting you will no longer achieve "zero" output.


To gain 5 microamperes and still be

able to achieve "zero" output, you may connect a 47,000-ohm resistor in parallel with R3. Replacing LED1 and LED2 (infrared LEDs) with standard "red" LEDs will just about double the available output current, and still enable the device to reach zero output current. Of course, you can always reduce the values of R1–R5 proportionally for higher current levels if you care to go that far.

Different electrode designs could also require higher current levels; especially those with large contact areas. The key word here is "experiment." A third electrode, possibly clipped lightly to an earlobe and connected to ground, may indeed show some interesting results.

If you plan on using the Lie Detector to drive an external DVM for higher resolution readouts, or a chart recorder for permanent records, it might be wise to make the modifications already described. As the LM358 is only capable of driving capacitive loads of less than 50 pF, the output cable from J2 should be short coax, or a "twisted-pair" if long runs are required.

As you can see, the Lie Detector is a very flexible GSR monitor, requiring only your imagination for applications and experiments. Try using it to help you relax. As for its name, can it really detect lies? You'll have to build one and judge for yourself!



"This time I think it's definitely a hardware problem."

ANTIQUE RADIO CLASSIFIED Free Sample!

Antique Radio's Largest Circulation Monthly. Articles, Ads & Classifieds.

6-Month Trial: \$18.95. 1-Yr: \$36.95 (\$53.95-1st Class) A.R.C., P.O. Box 802-L16, Carlisle, MA 01741 Phone:(508) 371-0512 VISA/MC Fax:(508) 371-7129 The GM EV $_1$ is essentially the same as the Impact that GM began building in 1992, but with a big difference. Instead of running on gas, it has 26 12-volt lead-acid modules that deliver energy. Under the hood there's a 137-horsepower electric motor driving the front wheels. Top speed is 80 MPH, and the EV $_1$ can accelerate from 0–60 MPH in 7.7 seonds.

Depending on terrain, temperature, use of accessories, driving style, etc., the EV_1 can go 70–90 miles between recharges, which take up to three hours when connected to a 220-volt source, and up to 15 hours when connected to 110 volts. However, under the worst driving conditions (cold weather and hilly roads) it might go as few as 40 miles before depleting its batteries. It has a sticker price of around \$34,000, though it is only currently available for lease.

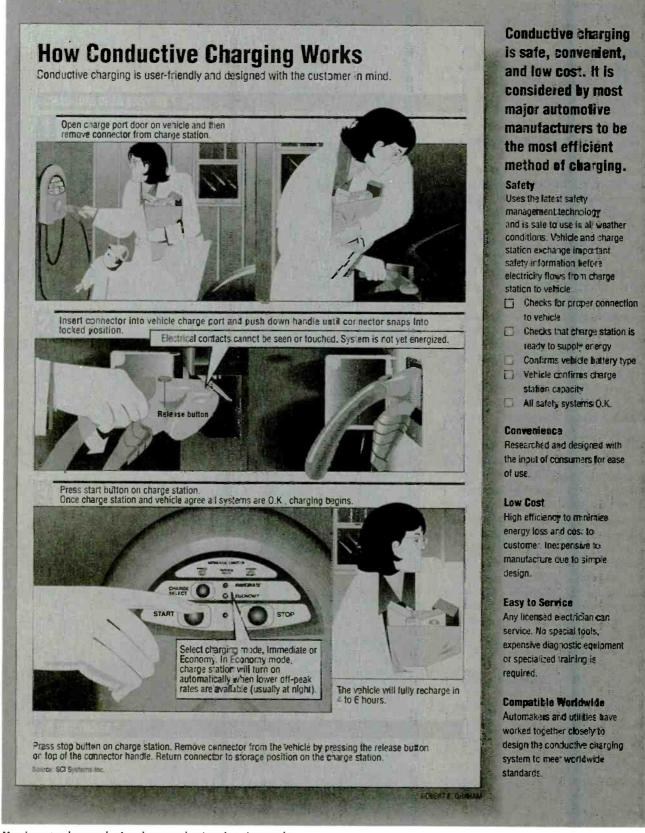
In addition, Chevrolet and Ford will soon be offering electric-powered Chevrolet S-10 and Ford Ranger pickups, mainly to commercial-fleet operators. Chrysler's entry in the EV market is the EPIC, a Dodge Caravan/Plymouth Voyager minivan converted to electric power. Many of the world's other major automakers are working on EVs and many independent companies are also developing them.

Pressure for Electric Vehicles. The impetus for EVs in the U.S. comes mostly from California. Originally, the California Air Resources Board (CARB) mandated that by 1998, 2% of the vehicles sold by the major automakers in California had to be zero-emission vehicles (ZEV), in other words EVs. The percentage jumps to 10% in the year 2003.

Mainly because of pressure from the automakers most affected by the mandate—Chrysler, Ford, GM, Honda, Nissan and Toyota—who are aided by oil companies and their trade associations, the mandate will







Here's a step-by-step look at how conductive charging works.

be scaled back a bit. Instead, of the 2% requirement equating to about 22,000 ZEVs annually, the automakers

will most likely offer some 14,000 EVs in 1998, all voluntarily. This group successfully convinced the CARB that they cannot produce or, in reality, sell this many EVs to interested Californians. With the range between charges being less than 100 miles even under ideal climate and driving conditions, several hours required for battery recharging, and list prices as much as three times more than equivalent gasoline powered vehicles, EVs are still not ready for prime time. CARB's 10% requirement for 2003 remains in effect.

Recharging Facilities. Besides the EVs. the infrastructure to keep them rolling is also being developed. This includes the very important battery recharging. The design as well the location and number of recharging facilities is dictated by the EV's somewhat limited range and need for frequent recharges. Unlike a filling a tank with gasoline, which takes only a few minutes, recharging an EV battery pack can take hours, even allday or overnight for deeply discharged ones. Therefore, recharging would be done where people stay for relatively long periods of timehomes, offices, factories, apartment complexes, etc. "Quick charge" recharging stations for "topping off" batteries could be located at shopping malls, movie theaters, health clubs, restaurants, or other places where people stay for moderate periods of time.

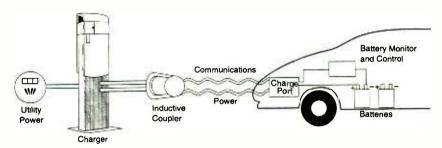
Besides transmitting electricity for recharging, "smart" chargers communicate with the EVs they are charging. The information exchanged in this manner includes checks for proper connection, that the vehicle is ready to accept the charge, the compatibility between the facility and the EV's recharging system, and if all the on-board safety systems are operating correctly.

Rechargers themselves would be part of the EV so that charging facilities need only provide generic electric power. Computers in the EV's recharger would continually monitor items such as battery state-of-charge, individual battery-module voltages, and temperatures and usage history.

Other requirements for recharging facilities includes the user friendliness of a gasoline pump and of course, foolproof safety. While fill-ups with gasoline always present an explosive risk, albeit a minute one, EVs represents potential electrical shock and burn hazards plus the remote possibility of an exploding battery.



The GM EV, might look a lot like the GM Impact, but the EV, runs on batteries.



This diagram shows how inductive charging systems work. The Magne Charge system in particular can handle power levels from 1.5 to 25 kW.

Conductive Charging. If EVs are to be used like gasoline fueled vehicles, recharging facilities have to have standardized connections. Currently, two basic means to transfer electricity from the recharging station to the EV are being developed for U.S. EVs: conductive and inductive charging. Many experts in the EV industry believe the recharging techniques must be further standardized. Otherwise, there could be a repeat of the VHS vs. Beta videotape controversy.

Or the two, conductive charging is the most familiar since it is effected by a heavy-duty cable and plug like the type used to transfer electricity to appliances. For EV recharging, conductive charging is bit more complicated, though, since information also has to be communicated via the connection and cable. Ford and Chrysler have joined forces to develop a common conductive charging system for their production EVs. SCI Systems, Inc. did the actual development to the specifications of Ford, Chrysler, five other major automakers, electric utility companies, and CARB.

According to Ford and Chrysler, conductive charging was chosen for several reasons. Besides being safe, it is the most efficient and cost-effective method of charaina available. Beina the traditional method of connecting electrical equipment to power sources, it is well understood by electricians. In addition, installation requires no special tools, expensive diagnostic equipment, or specialized training. Like a clothes dryer, the EV charging system would use a unique, yet standardized, plug that is easy to use and safe under all weather conditions because the electrical contacts cannot be seen or touched. Also it does not produce a high-frequency magnetic field that could result in electromagnetic and radio-frequencv interference.

With the SCI conductive charging system, drivers could choose from two charging modes. Selecting the "Immediate" mode results in charging starting right away. With the "Economy" mode, charging will instead automatically start when lower off-peak (Continued on page 70)


BUILD A HIGH-EFFICIENCY





Lower the cost of your monthly lighting bill by 90 percent!





BY STEVEN R. ROSENBERG

re you wasting electricity? If you're using standard light Afixtures in your home or office, then you definitely are spending more for illumination than you have to. The truth of the matter is that conventional lamps are nowhere near efficient. For that reason, in this article we'd like to introduce you to a more economical source of light: The High-Efficiency Lighting System.

With this easy-to-build unit you'll save a bundle on electric bills in no time. That's because the Lighting System uses about 10% of the electricity that a standard lamp uses! Just think how much you'll save if you build one for every room.

Lamp Efficiency. When dealing 42 with lamps, as well as many other

types of electrical devices, achieving efficiency requires reducing the amount of energy used up, without weakening the output. Performing this with a transformer has been done, but it is rather ineffective. We needed to find a better way.

When solid-state components are used to simulate a step-down transformer, a secondary voltage is produced with the reliability of a transformer, but at a much more efficient rate. You see, as a generator rotates through its 360-degree cycle, sine-wave energy is produced. At any given fraction of a degree this energy can be conducted through a thyristor. That will result in an instantaneous voltage, unipolar power pulse.

A unipolar pulse is more efficient than a bipolar pulse. That's because

the latter consists of two identical current pulses of opposite polarity per cycle; eliminating one pulse decreases current by fifty percent. Also, the second pulse may arrive prior to the full release of heat energy, thereby wasting the energy released by the second bipolar current pulse. With pure resistive loads, heating continues after the pulse ends (the pulse actually used by the Lighting System is from 151 to 168 degrees). By correcting for these problems found in standard lamps. the High-Efficiency Lighting System (when used with the lamp specified in the Parts List) manages to use 90% less electricity.

The bar graph shown in Fig. 1 demonstrates how much less power is used by a 30-volt, 50-watt lamp connected to the Lighting System, as opposed to that used by a standard light fixture. Keep in mind that the light output by the Lighting System lamp is equal in brightness to that of the conventional light fixture.

The efficiency of the System can translate into very tangible savings on your electric bill. For example, if you have a lamp that needs to stay on 24 hours a day, seven days a week, you should save approximately \$100 a year.

Circuit Description. The schematic for the Lighting System is shown in Fig. 2. Plug PL1 connects to a standard 117-VAC outlet to provide power for the circuit. A capacitive/resistive filter made up of C6 and R5 eliminates SCR tracking of

TAI	3LE	1
-----	-----	---

Conduction Angle (Degrees)	Lamp Voltage (Volts)	Lamp Current (Amperes)	Power Used (Watts)	Lumens (Foot Candles)	Lamp Simulated (Watts)
151.10	12.30	0.60	7.38	1750	100
152.00	10.81	0.57	8.16	1190	75
158.70	9.28	0.50	4.64	870	60
159.70	8.85	0.48	4.24	810	50
162.50	7.69	0.45	3.46	505	40
167.60	5.42	0.36	1.95	190	25

the AC source voltage; \$1 is the power switch.

Capacitors C2-C4 are used to prevent undesirable triggering of SCR1-SCR3 from transient voltage, and for this reason are connected between the gates and cathodes

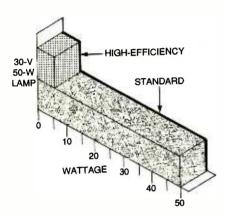


Fig. 1. As shown in this bar graph, a 30-volt, 50-watt lamp connected to the High-Efficiency Lighting System uses only 10 percent of the power used by a conventional light fixture.

of the thyristors. Decoupling against line-voltage transients acting on unijunction-transistor Q1 is provided by capacitor C5. As a result, positive or negative transients on the unijunction supply voltage will not trigger Q1.

Transistor Q1 is connected through resistor R3 to the voltage "low side" and directly to the gate of SCR1. The other base of Q1 connects through the serial combination of resistors R1 and R2 to the "hot side" of the supply. Resistor R1 drops the AC source voltage to the supply voltage of the timing circuit, while resistor R2 serves to compensate Q1 from thermal variations. Potentiometer R4 can be used to vary the brightness of the circuit as it determines the charging voltage on timing capacitor C1, and the

range of conduction angles available (more on this later).

Thyristors SCR2 and SCR3 are connected in parallel to improve stability and to allow two lamps to be powered by the circuit. The lamps, I1 and I2, plug into AC sockets SO1 and SO2. Note that the cathodes of SCR2 and SCR3 are connected to the sockets, while the anodes connect to the hot side of the AC supply. This configuration removes the low-voltage load from the power supply of Q1 and supplies the load through the thyristors.

Construction. The author's prototype for the Lighting System was built on a printed-circuit board. If you'd like to do the same you can either etch your own board using the template shown in Fig. 3, or order a board from the source mentioned in the Parts List (complete kits of parts are available from the source as well). Another option is to build the circuit on a piece of perforated board.

For those using a PC board, refer to the parts-placement diagram while building the unit. To begin assembly, attach two wires to the board to allow for connections to toggle-switch \$1 and AC-sockets \$01 and \$02. The wire leading to \$1 should be red, signifying a direct connection to the house wiring.

Install R5, C3, C4, C6, SCR2, and SCR3 to the board, being careful to orient correctly the last two parts. The thyristors have an on-state current of 4-8 amps and a peak reverse voltage of 200-600 volts maximum. These parts are strongly recommended because the high conduction angle of the switching in the circuit could lead to component failure. Only use the highestrated (in terms of amperage) SCR available; heatsink material is recommended for extended service.

Make the following off-board connections shown in the parts-placement diagram. Attach switch \$1 to the red wire you installed, then connect the other terminal of the switch to PL1 with one lead of an AC line cord (make sure to use the lead that is *not* connected to the wide blade of PL1). Connect the other lead of the line cord (the one connected to the wide blade of

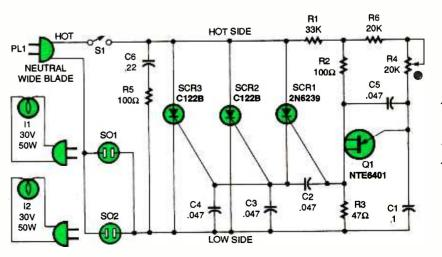


Fig. 2. Here's the schematic for the Lighting System. Lamps II and I2 plug into AC sockets SO1 and SO2, providing two efficient sources of light.

PARTS LIST FOR THE HIGH-EFFICIENCY LIGHTING SYSTEM

SEMICONDUCTORS

QI-NTE6401 or EGC6401 N-channel unijunction transistor SCR1-2N6239 200-volt, 4-ampere silicon-controlled rectifier SCR2, SCR3---C122B 200-volt, 8ampere silicon-controlled rectifier

RESISTORS

(All fixed resistors are 1/2-watt, 5% units.) R1-33,000-ohm R2---100-ohm R3-47-ohm

R4-20,000-ohm, trimmer potentiometer R5-100-ohm

R6-20,000-ohm

CAPACITORS

C1-0.10-µF, 50-WV, Mylar C2-C4-0.047-µF, 200-WV, Mylar C5-0:047-µF, 50-WV, ceramic-disc C6-0.22-µF, 250-WV, Mylar

ADDITIONAL PARTS AND MATERIALS

11. 12-30-volt, 50-watt lamp, General Electric order code 16385, description 50A21, or equivalent SO1, SO2-Two-terminal AC socket PL1-Two-terminal AC plug, polarized S1-SPST toggle switch Printed-circuit materials, plastic electrical box, AC receptacle cover plate. AC line cord, wire, solder, hardware, etc.

Note: The following are available from Advance Power System (1307 Maple Ave., South Plainfield, NJ 07080; Web: http://members.aol.com/Apsinfo/Apsinfo.h tml; e-mail: apsmail@aol.com): etched and drilled PC board-\$9.50; kit of parts including everything except the lamps \$25,50; assembled and tested kit, not including lamps-\$35.50; two lamps-\$6. Add \$2.50 for shipping and handling: NJ residents please include appropriate sales tax. Please allow 4 to 6 weeks for delivery.

PL1) to one terminal of each of the two AC sockets. Connect the other terminals to the remaining lead you soldered to the board earlier.

You now have to test the partially assembled board before you can 44 proceed with assembly. Plug a stan-

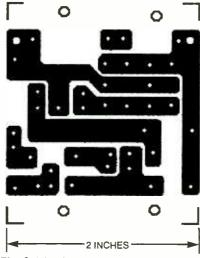


Fig. 3. This is a full-size foil pattern for the Lighting System PC board.

dard 120-volt lamp into SO1 and plug PL1 into an AC outlet.

Use an alligator-clip-equipped jumper to briefly connect the gates of SCR2 and SCR3 to the AC hot side. The lamp should light. If the lamp is on all the time, or it does not light, check that the SCRs are installed correctly and not overheating, and the circuit components are of the correct voltage rating.

Unplug the circuit from the outlet and connect SCR1 and C2 to the board. Plug in PL1 again and test the circuit as just described. Once you're sure the aforementioned components are working properly, mount the remaining components to the PC board as shown in Fig. 4.

Verify that you can vary the conduction angle with R4 (although it is board-mounted in the prototype, potentiometer R4 can be replaced with an off-board component).

Setup and Use. As hinted at earlier, you will need to select a conduction angle using R4. To do this, connect a standard 100-watt, 120volt AC lamp to the circuit. Adjust R4 until the standard lamp is almost extinguished.

Disconnect the 120-VAC lamp and connect the 30-volt lamp specified in the Parts List (make sure you don't use a three-way lamp, as it will drastically reduce the life of the bulb). Connect a DMM across the lamp's terminals. As you perform the next step, be certain to keep the voltage of the lamp below 15 VDC. Adjust R4 until the values measured across the lamp are 12.3-volts DC at 0.6 amperes. These values will result in a conduction angle of 151.1 degrees, which results in a 1750-foot-candie measurement. This is equivalent to a conventional 100-watt lamp's advertised initial lumens. The average power used at this setting is 12.3 volts \times 0.6 amperes, or 7.38 watts.

It is possible to simulate conventional lamps that have other wattage values by setting a different (Continued on page 56)

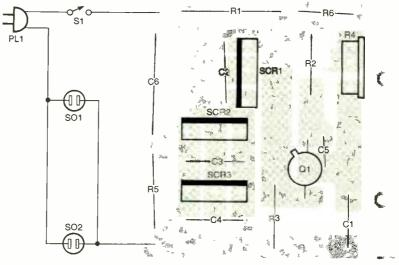



Fig. 4. If you're building the System on a PC board, use this parts-placement diagram as a guide.

ALL ABOUT AMATEUR **COMMUNICATION MODES**



From Morse code to the digital age, here's a look at the past and present communication methods used by radio amateurs.



BY KARL T. THURBER, JR.

mateur radio is more exciting than ever, due largely to high-tech and digital operating modes and personal computers. But the vast number of communicating options available to hams today is only part of the story. Join us now for a look at the past, present, and future of amateur communications modes.

Classic Non-Digital Modes. One way to appreciate today's hightech digital modes is to contrast the present with the pre-high tech days-say, the 1940s and 1950s. The radio and electronics world was different then; FM repeaters, packet radio and exotic digital modes, amateur satellite communications, and PCs didn't exist. The 1940s and 1950s were mostly an "analog world."

Amateurs could exchange messages by Morse telegraphy, voice (AM, FM, and SSB, or single-sideband); a few pioneering amateurs could even use TV. One classic digital mode, radioteletype (RTTY), was available, but it was more mechanical than digital. More sophisticated communication modes such as facsimile (fax), satellite, and packet weren't available.

The earliest radio amateur communications mode was that of spark, but it's been gone for about two-thirds of a century. Another simple mode, which is still in use today, is CW. That system consists of interrupting a "continuous wave" (CW) carrier in accordance with a code, such as International Morse (you could call it a digital mode if you wanted to).

Amplitude modulation, or AM, is an early form of voice communications. This relatively broad mode was the standard on the amateur bands until the 1950s, when a related mode became popular. That higher-tech mode was SSB (singlesideband).

SSB telephony makes use of a reduced or suppressed carrier and just one sideband, unlike AM, which transmits the full carrier and both sidebands. Either sideband can be used, but radio amateurs normally use lower sideband (LSB) below 10 MHz and the upper sideband (USB) above 10 MHz. SSB with little or no carrier isn't popular with broadcastband and shortwave broadcasters because it can be difficult to tune.

Narrow-band frequency modulation (NBFM) is used widely on VHF and UHF not just by amateurs but by many communications usersalthough AM still is standard on the VHF civilian and UHF military aircraft bands, FM is fairly immune to static.

Packet Radio. One form of "data by radio" in which the data is transported between PCs and radio transceivers is called packet radio. It's a high-speed, space-efficient 45



There's still room in this high-tech, digital amateur-radio world for a simpler mode: Morse Code, or CW. This MFJ electronic keyer combines built-in dot-dash memories. speaker, sidetone, and pushbutton mode selection with a classic paddle.

mode that lets you send, receive, store, and forward messages. It's similar to RTTY, but data are sent at a higher speed, and in a "connected" (telephone-like), nearly interference-free, error-checking mode.

Packet sends data in small bundles. Each contains the sending and receiving station callsigns and optional routing. The packets are sent one at a time; each is acknowledged when received. When a packet arrives error-free, the receiving station sends an "OK" (an ACK) and the next packet is transmitted. If a packet isn't received correctly, it's retransmitted.

Most packet is at a slow rate of 1200 bits per second (bps), although 9600 bps is becoming common. Some amateurs even experiment with higher rates. Even though the data transfer rates are relatively slow for the moment. packet provides low-cost, global connectivity, and it's still clear that higher speeds are on the way.

Packet radio seems to have three main advantages over simpler digital modes, such as RTTY. These are transparency, error correction, and automatic control.

First, transparency simply refers to the fact that a packet station's operation is transparent to you. Your Terminal Node Controller (TNC) automatically "packetizes" your message, keys the transmitter, and sends the packets. While receiving packets, the TNC automatically decodes them, checks for errors, 46 and displays received messages. A

packet TNC also can be used as a packet relay station, or digipeater.

Second, packet radio offers builtin error detection and correction. When you receive a packet, it's checked for errors and displayed only if correct. If the receiving station detects an error, it discards the faulty packet and does nothing. As mentioned earlier, after a while without an ACK from the receiving station, the transmitting station resends the packet. If the data can't be delivered intact, transmission is aborted.

Finally, there's automatic control. One advantage of packet is the ability for many users to use the same frequency simultaneously. With VHF/UHF packet, you can operate in an automatic control mode and leave your station (and its "mailbox") on at all times.

Some view packet as a tool to enhance their overall enjoyment of the hobby; others go further, using packet as their main means of onthe-air communication. With these thoughts in mind, let's detail the most popular applications of VHF/UHF packet today.

You can use packet radio to communicate directly with other amateurs, even over long distances using a packet radio network. Thus, you may find yourself chatting with an amateur in the same town, in the next state, or even halfway around the earth—without using HF.

Many packet operators communicate using BBS technology, which lets you transfer mail and bulletins over the network. Like telephoneline BBSs, PBBSs promote "time-shifting": you can transfer information between users who needn't be on the air and connected to the BBS at the same time. Besides mail and bulletins, many PBBSs also have a file section, and some PBBSs offer additional services.

A recent refinement is the use of packet radio for "DX spotting" to announce the presence "choice" DX stations they find on HF. DX spotting allows hundreds of contesters and DXers to be connected to the same system at the same time for DX reports.

Pavillion Software's DX-Cluster, formerly known as PacketCluster (R), lets multiple stations connect to the DX-Cluster station or node, or to connect to other nodes to form a network. It offers DX spotting and logging, real-time announcements, talk and mail, database access, and much more.

While packet radio isn't one of the more popular modes for awards-seekers, some packet operators do enjoy such pursuits. The ARRL, for example, issues packetradio endorsements to the basic Worked All States (WAS) award, although it doesn't issue packet WAS as a separate award.

Two ARRL contests specifically include packet radio. One is Field Day, in which participants can earn bonus points for making packet contacts. A second is the ARRL RTTY Roundup, a "digital contest" for RTTY, AMTOR, and packet modes. The objective is to work as many digital stations as you can worldwide. So far, most HF digital contesting has focused on these modes: PacTOR, G-TOR, and CLOVER (to be discussed later) are not yet popular contest modes.

Packet radio lets you handle message traffic. By "traffic" we mean radiogram messages sent via the ARRL's National Traffic System (NTS). Amateur packet and other digital mode stations and PBBSs are well suited to exchanging traffic. and the NTS depends heavily on these modes to move vital messages. To find out more about traffic-handling, check into a local VHF/UHF voice network on an FM amateur repeater, or contact your ARRL Section Manger. The ARRL Operating Manual also contains information on procedures.

It's also possible to perform public service and emergency communications with packet radio, Many amateurs have their digital-mode stations ready for emergencies. The stations can become "digital lifelines," since transmissions don't depend on telephone lines. Packet, RTTY, and AMTOR can provide some security for messages while freeing voice channels for other uses. PBBSs

also are used productively for these purposes.

Another high-tech use of packet radio is to monitor and communicate with amateur satellites. Many satellites are orbiting bulletin boards, relaying packet messages around the world. Others transmit images that you can display on your computer screen.

Finally, it's possible to transfer files between packet stations, using the TCP/IP protocol. Transfers are more satisfactory at higher bps transfer rates, but are still practical at 1200 bps (more on this later).

Packet Equipment. Now that we've discussed the main things you can do with packet, let's talk about how you can get in on the action. One special piece of equipment vou'll need is a terminal node controller, or TNC. TNCs resemble phone modems that connect PCs and telephones to transmit computer data. But TNCs, or "radio modems," transmit data by radio rather than wire. TNCs usually contain the modem (used to interface with your radio) and a microprocessor or packet assembler and disassembler (PAD).

In transmitting, the TNC assembles packets from the data on the RS-232 serial line, computes an error check for the packet, modulates it at audio frequencies, and generates appropriate signals to transmit over the radio. On receiving, it reverses the process, translating the audio the radio receives into a data stream on the RS-232 line. Most TNCs use 1200 bps for local VHF and UHF packet, and 300 bps for HF communication. FCC regulations allow higher speeds on VHF and UHF, but not on HF.

You'll need a radio transceiver, too. For 1200 bps UHF/VHF packet, you can use commonly available FM transceivers. For HF packet, 300 bps data is transmitted using SSB. For high speed packet (greater than 1200 bps), modified radios may be required.

For packet transmissions, you can use a computer running a terminalemulator program, a packet-specific program, or just a so-called "dumb terminal" as a user interface. Almost any modem communications program can be adapted for packet, but there are also custom packet programs.

There are three basic TNC operating modes: command, converse, and transparent. You use the command mode to configure and control the TNC: the converse and transparent modes are used to especially since you might already have some of the components. TNCs are around \$130 and up. MCPs cost \$300 or more.

If you already own a PC, you already have the potentially most expensive part of a packet station. And, if you have an amateur FM transceiver (or HF SSB transceiver), then you're set. If not, you can purchase a used two-meter FM transceiver from \$100-\$250; new ones



MFJ offers TNCs for HF and VHF packet radio, several of which are based on classic TAPR designs. Thousands of units similar to this rugged basic model are used as digipeaters, nodes, and BBSs, and in commercial applications.

communicate with others. You use the converse mode for most communications, while the transparent mode sends special characters to another station without being interpreted as commands by your TNC.

Most VHF packet activity is on 2meter FM. You'll also find packet on UHF, on 222 and 420 MHz. Packet is alive on 6 meters as well, with many opportunities for DX under the right ionospheric conditions.

Once you have all the basics, can you get your station up and running? Most TNCs connect to the transceiver microphone plug for push-to-talk and transmit audio connections, plus they need a connection to the audio output from the FM receiver. If you can plug an RS-232 cable into a modem, and wire the TNC to your radio, you have the technical savvy to get on packet.

The cost of setting up your station shouldn't hold you back either, cost from about \$300 up. An HF rig costs more.

Packet Operation. A protocol is a standard stating how computer systems communicate with each other. One of the more popular protocols for amateur packet radio is known as AX.25.

The amateur AX.25 protocol standard was developed in the 1970s and accepted by the FCC and ARRL in the 1980s. It's based on the wired-network commercial protocal X.25, which was modified to suit amateur needs. One advantage of AX.25 is that every packet that's sent contains the sender's and recipient's callsign, thereby providing station identification.

The Automatic Packet Reporting System (APRS) sends and receives station location or position information from various types of stations, including fixed and mobile stations, 47 nodes, digipeaters, DX clusters, packet mailboxes, and the like. APRS graphically applies packet radio to real-time events by displaying information as a symbol on a map on your PC screen.

The position information includes, as a minimum, latitude, longitude, and station type. APRS is very useful in emergencies, exercises, weather nets, and other events that are most concerned with where things are and where they're going. Several firms, including PacComm, make equipment compatible with APRS and with GPS (Global Positioning System) satellite receivers.

Loosely related to packet operation is another VHF/UHF digital mode that's just getting off the ground: digital paging. The technology is being heavily promoted by Kantronics. Digital-paging transmission and reception formats adhere to the same Radiopaging Code No. 1 (POCSAG) signal format used by paging providers. Thus, most commercial pagers can be converted to amateur use.

If you're on packet, you already have much of the equipment needed: the Kantronics KPC-9612 TNC handles this mode. Kantronics offers pager crystals and will sell refurbished and "recrystalled" pagers for 2 meters and 70 cm. Pagers promise to be useful for amateur emergency communications.

Packet Networking and Gateways.

If you're too far away from another station to make a direct connection, you can use the nodes, or switches, of a packet network. A wide variety of available networking schemes include digipeaters, KANOdes, TheNet, NET/ROM, ROSE, X1J, TPRS TexNet, FlexNet, and others.

Gateways offer access to another type of network, usually nonamateur. In the radio network world, you'll also see references to wormholes, amateur links that pass through nonamateur services, like the telephone system or the Internet.

Digipeaters made up the first packet networking schemes, but they're largely obsolete today.


Digipeating, short for digital repeating, allows you to extend the range of your station by retransmitting packets addressed to the digipeater. But the links between digipeaters aren't 100-percent efficient, and they're dumb: they simply look at a packet, and if the callsign is in the digipeater field, they resend the packet.

Digipeating worked well with only a few people on the channel. However, as long-distance packet became more popular, digipeaters clogged the airwaves. Also, if a packet got lost by one of the digipeaters, the originating station had to retransmit the packet, forcing every digipeater to transmit again.

Kantronics improved on the digipeater concept with KA-Nodes. As with digipeaters, KA-Nodes repeat AX.25 frames. But a KA-Node NET/ROM was one of the first networking schemes to address the problems with digipeaters. You connect to a NET/ROM station as if connecting to any other packet station. From there, you can send commands to instruct the station to connect to another local user or to another NET/ROM station. This scheme improved reliability considerably.

Another scheme is ROSE, which is an acronym within an acronym, standing for the "Radio Amateur Telecommunications Society (RATS) Open Systems Environment." A ROSE network includes a PBBS, an online callsign directory and database server, a bulletin broadcast controller, a message management system, a packet switch, and other features.

Now let's get back to gateways,



TAPR, a nonprofit, scientific R&D corporation, is one of the cradles of amateur radio packet civilization. Various other high-tech and digital interests are supported on the TAPR home page, including spread spectrum, DSP, networks, the Internet, and other special interests. TAPR is found at http://www.tapr.org.

acknowledges every transmission for each link instead of over the entire route; this allows for more reliable connections than digipeaters, because acknowledgments are only carried on one link. KA-Nodes are not true networks, and they don't offer automatic routing as do other schemes, like NET/ROM.

which let you access other bands and operating modes. Gateways allow connectivity between two normally "non-connectable" communication technologies. For these reasons Gateways have become an integral part of most PBBS and digital networking schemes. They include crossband gateways,

Internet/packet radio BBS gateways, and packet wormholes via the Internet.

You can participate in a variety of activities using an Internet-topacket radio gateway. These transferring include "Telnetting," or accessing TCP/IP stations remotely through the gateway; and sending and receiving email. Another activity is a "QSO bridge," a keyboard-to-keyboard QSO (contact) roundtable in which vou enjoy real-time conversations.

TCP/IP and Packet Radio.

Transmission Control Protocol/ Internet Protocol, or TCP/IP, is a "suite" of protocols used over the Internet, Amateur TCP/IP nets, referred to collectively as AMPRNet, use an adaptation of Internet TCP/IP protocols. TCP/IP protocols provide a high level of flexible, intelligent packet networking that isn't possible with AX.25. Actually, TCP/IP software emulates many TNC functions so you aren't limited to the functions programmed into the TNC, which now can be proarammed to do much more.

TCP/IP networks are mostly local and regional. But TCP/IP enthusiasts see a future when the entire country, and perhaps the world, will be linked by TCP/IP using microwave and satellites. Presently, most TCP/IP activity is on 2 meters and 70 cm.

What are some of the benefits of your using TCP/IP, in addition to its inherent ability to multitask (do several things simultaneously)? Let's take a brief look at some benefits:

With TCP/IP you can send mail reliably. You need only prepare the message and leave it in your own TCP/IP "mailbox." Your PC attempt to make a connection and deliver the message directly—there are no PBBSs involved. The message packets travel through the net until they reach the other station. In the meantime, you can talk to, or receive mail from, the other station. If someone can't connect to you because you're not on the air, their PC holds the message and tries later.

With FTP software and TCP/IP, you

can pass binary files over the Internet to other stations. Under TCP/IP, you can send and receive mail or talk to others while the transfer is occurring.

Already amateurs and other hobbyists have constructed Internet Web pages and USENET newsgroups for a variety of purposes. You might want to check out some of these newsgroups:

alt.ham-radio.packet alt.radio.digital rec.radio.amateur.digital.misc rec.radio.amateur.equipment rec.radio.amateur.homebrew rec.radio.amateur.misc rec.radio.amateur.space rec.radio.info rec.radio.swap

But some amateurs also have constructed packet TCP/IP "radio Webs" with on-the-air, Internet-style Web page servers. Doing so effectively blends their several interests in amateur radio, computer communications, and networking.

As for hardware, all you really need is a computer; a 2-meter FM transceiver; and a "KISSable" TNC, one with KISS ("Keep It Simple Stupid") mode capability.

The heart of your TCP/IP setup probably will be the TCP/IP-based software written for the IBM PC by Phil Karn, KA9Q, called NOSNET, or simply "NOS," NOS, the Network Operating System, takes care of all TCP/IP functions, using your "KISSable" TNC. You'll find NOS software on CompuServe in the HamNet Forum, among other places on BBSs and the Internet.

When you place your TNC in KISS mode, you disable the AX.25 protocols and reduce it to a basic packet modem; the host PC must implement all high level protocols. Thus all of the incoming and outgoing data are processed directly by your PC and its software, not by your TNC. Most recent TNCs and MCPs have this feature.

You also need your own IP address, much like on the Internet. AMPRnet volunteer IP address coordinators issue the IP addresses; you have to contact the coordinator in your area for an address. But you don't need to memorize the addresses of TCP/IP-equipped stations; NOS keeps track of them. When you try to contact another station using TCP/IP, all network routing is performed automatically according to the TCP/IP address of the distant station. TCP/IP networks are transparent to most users.

Most amateur TCP/IP networks depend on dedicated switches to move data through the system. Like NET/ROM nodes, TCP/IP switches communicate with each other over high-speed backbone links on 222 MHz or 70 cm. Many TCP/IP users access local switches on 2 meters, at 1200 bps, while TCP/IP switches use backbone links to relay data at 9600 bps or higher.

HF Digital Communications Modes. Packet radio is one of amateur radio's most popular modes. But today's digital world is more than just packet, which isn't all that areat a communications medium on HF. The packet goal of efficiently, rapidly, and reliably transmitting information between distant stations is still elusive: sending data via HF radio is downright tricky. Ionospheric conditions change rapidly, frequently causing distortion and errors in received data.

While you can generate each of the new and high-tech digital modes using a dedicated controller, the advent of one particular piece of hamshack equipment is largely responsible for amateurs being able to use a wide variety of digital modes. That device is called the Multimode Communications Processor, or MCP.

Today, the heart of many digitally-equipped hamshacks is an MCP that lets you use several digital modes with your transceivers. All modes may be handled by the same box, which like a TNC incorporates microprocessor design features and internal memory. With MCPs, you may be able to operate Packet, PactOR, AMTOR, RTTY, SSTV, fax and WeatherFax (WeFax), CW, and several other high-tech modes.

Before we explore more sophisticated HF digital modes, let's discuss 49 RTTY (Radio TeleType), a common HF communications protocol. RTTY is a half-duplex, non-error-correcting mode. It's primarily for single keyboard-to-keyboard contacts, and operating practices closely resembling those of Morse. RTTY still is king of digital DXing and contesting.

RTTY uses Baudot encoding, a five-bit code. These five bits allow only 32 possible combinations, not enough for a full alphanumeric character set. While ASCII coding can be used in RTTY, it's uncommon. Most RTTY is at a slow 45 bps (about 60 WPM, in Morse terms), as opposed to telephone modems which typically use 9600 to 28000 bps and VHF packet at 1200 bps or higher.

So just how efficient and effective is packet when used under real world, rough-and-tumble HF conditions? The AX.25 protocol isn't an efficient protocol for HF. Even using a good radio modem, you frequently get errors—with the AX.25 protocol, one bad bit makes an entire packet unusable. This is the main reason why AX.25 isn't good to use on the error-prone channels typically encountered on HF.

Presently, no better packet HF protocol is available. However, candidates for improved HF digital communications performance include PacTOR, G-TOR, and CLOVER. You can expect to see more exotic modes develop over the next few years.

Generally, to operate HF packet you need an MCP, a HF SSB transceiver, and a PC running an appropriate terminal software program. All MCPs today have HF packet capability; so do many packet-only TNCs. You probably already have the SSB transceiver, and likely have a PC. (Actually, it's possible to operate all HF digital modes except CLOVER without using a computer, using a simple data terminal.)

Operating on HF packet is different from VHF/UHF packet: interference and noise are anathema. Whereas you can use 1200, 9600, or even higher bps data rates on VHF and UHF, and lots of high-speed packet equipment is available, FCC

regs place an upper limit on the maximum data rate on HF. This is 300 bps below 28 MHz, and 1200 bps on 10 meters.

Another difference is the way in which the packet-radio signals are generated. On VHF and UHF, we usually use audio frequency shift keying (AFSK), with audio tones being applied to the FM transceiver's mike input. On HF, we normally use the SSB signal to generate an FSK (frequency shift keying) signal. Most packet activity today is on 2-meter VHF, using FM AFSK.

AMateur Teleprinting Over Radio (AMTOR) was one of the earliest methods of bringing amateur HF digital communications into the computer age. It's an error-checking mode for HF text communication that minimizes interference (QRM), fading (QSB), and static (QRN), one that's suitable for casual keyboarding and contacting HF BBSs. Importantly, you often can maintain a usable connection during poor signal-to-noise (S/N) ratio conditions when a packet connection wouldn't hold.


In one sense AMTOR's a throwback to an earlier era, in that it uses the same character set as Baudot, encoded differently: each character has a constant mark to space ratio. This constant ratio is how errors are detected. Errors are corrected using either of two methods: ARQ (Automatic Retransmit reQuest), and FEC (Forward Error Correction). However, the five-level code makes binary data difficult to send, error correction is weak, and effective "throughput" is low.

In ARQ mode, two stations connect. The station with data to transmit sends three characters, then waits for the other to send an acknowledgment. This activity makes for the "chirp-chirp" sound of AMTOR ARQ signals, and it means that each station transceiver must switch from sending to receiving mode quickly. Each station also has to turn the link over to the other station at the end of each exchange.

Before you operate AMTOR ARQ mode, you have to choose a selective call identifier, or SELCAL, a series of letters of your choosing that you use to establish the link. Most amateurs use some combination of letters that match part of their callsign.

Unlike in ARQ mode, in FEC mode one station can communicate with many others at once, since there's no back-and-forth acknowledging of data. FEC gets its error-correction capability from time diversity, in which it sends characters twice. In FEC mode, you can call CQ to make contacts.

Both AMTOR and packet are popular on HF, but performance



Color Slow Scan for the Sound Blaster SSIV software from Harlan Technologies offers color SSTV send and receive using your PC and its sound card. Color and black-and-white, receive-only versions also are available. A typical received SSTV image is shown.

isn't optimum. Packet Teleprinting Radio (PacTOR), which Over appeared in 1990, is a robust, RTTYlike, error-correcting mode to overcome the shortcominas of packet and AMTOR on HF. PacTOR is like an enhanced AMTOR combining its best features with packet, for operation on noisy, fluctuating channels. There's about a fourfold increase in throughput over AMTOR. A new version. PacTOR II, is even more robust,

produce severe signal distortion, and so it takes measures to compensate for the distortion and maximize data throughput.

Developed jointly by Ray Petit, W7GHM, and HAL Communications president Bill Henry, K9GWT, it's a very popular HF mode, since CLOVER arguably offers the best overall HF digital performance. CLOVER also is very conserving of spectrum space: it requires only



A popular DSP receiver enhancement device is the JPS NIR-12 Dual DSP Noise/Interference Reduction Unit. The NIR-12 provides "spectral subtraction" noise reduction in addition to dynamic peaking. The spectral subtraction mode is effective in reducing impulse noise.

This hybrid mode sends error-free data by using a handshaking system which requires that the receiving station send an ACK if data is received intact, PacTOR's most important feature is that of memory ARQ, which lets even noisy packets be restored: it tries to compensate for incomplete data by looking for missing data and filling the gaps. PacTOR also adjusts its speed automatically to changing band conditions.

PacTOR has built-in message storage and can hook up to most APLink systems; you can pass traffic interchangeably using PacTOR or AMTOR, There also are many PacTOR BBSs on the air.

CLOVER is a complex and very efficient HF digital communications waveform, system, and protocol, named after its clover-like oscilloscope wave pattern. The proprietary CLOVER properly recognizes that HF signal propagation may about 500 Hz, as compared with about 2 kHz for HF packet and 1 kHz for AMTOR.

CLOVER uses a four-tone modulation system; you can manually or automatically select any of ten modulation formats to adjust to different conditions. CLOVER incorporates ingenious adaptive modulation schemes: the more complex, high speed modulation formats are used when conditions allow them, while the slower, less error-prone modes are used otherwise.

To use CLOVER, you need a special HF digital modem, usually an IBM PC-compatible HAL Communications computer card, along with terminal software. But you won't need a separate interface since the PC card performs this function. And, while early cards were CLOVER-only, newer cards have multimode capability and offer RTTY (both Baudot and ASCII), AMTOR, and PacTOR.

First used in 1994, G-TOR is a highthroughput, narrow-bandwidth hybrid HF system developed by Kantronics Corp. G-TOR stands for Golay-coded Teleprinting Over Radio. It makes use of the error-correction system created by M.J.E. Golav used in space vehicle communications to ensure that data transmitted from the vehicle could be recovered despite serious errors caused by noise and interference. Like CLOVER, the system is very conserving of spectrum space and usually takes up 500 Hz or less.

Reliability and effective data rates generally are superior to both AMTOR and PacTOR modes; in fact, G-TOR sometimes even approaches CLOVER's efficiency. Operating using G-TOR is fairly simple and is similar to operating AMTOR or PacTOR.

Spread Spectrum. Spread spectrum isn't a discrete modulation scheme. Rather, it tries to get around the twin obstacles to sendina greater and greater amounts of information: frequency congestion and bandwidth. It involves "slicing" a whole band of frequencies into various frequency ranges that it uses almost simultaneously. A signal is present only on one frequency at a time, but the overall effect is like being able to operate on a whole band of frequencies.

First allowed by the FCC in amateur radio in 1980, spread spectrum is still an experimental mode that's limited to certain frequencies and implementation methods. It requires sophisticated equipment that few amateurs have, and it also suffers from the objections of amateurs who don't like its basic (and arguably inefficient) premise of using whole bands of frequencies. But it has potential advantages in being able to resist interference and share frequency bands with other users.

Image Communication Modes. Many amateurs effectively extend the PC and home-video revolutions to amateur radio. They send and receive images by graphical modes such as fax (facsimile), FSTV 51 (fast scan television), and SSTV (slow-scan television)—sometimes the latter two modes are lumped together as amateur TV, or ATV.

SSTV and fax can be handled by multimode hardware interfaces and appropriate PC software. The more advanced MCPs offer a sort of "one-stop communications center" for various on-the-air modes including CW, RTTY, PacTOR, AMTOR, fax, SSTV, and more.

Fax is the oldest amateur image

mode. Offering higher image resolution than SSTV or even FSTV, fax sends a high-resolution photocopy of a two-dimensional image of a piece of paper or a still photograph.

Today, amateur faxes usually are sent using PCs equipped with special software. The images sent may be in any one of several different formats that may be displayed as received or saved to a disk file for later viewing. Color fax also is possible, though the ups-and-downs of HF transmission generally limit its successful use to VHF and UHF.

Many amateurs and SWLs also enjoy receiving government WeatherFax (WeFax) broadcasts, which often originate from weather satellites, to obtain a graphical depiction of the weather. The bulk of this activity lies below the amateur 2-meter band, in the 137-138 MHz range using AM video subcarriers, and at 1691 MHz using FM transmission formats.

You can use SSTV to transmit black-and-white or color still pictures on HF, using relatively narrow bandwidths comparable to those used by SSB stations. Conventional SSB rigs generally are used to transmit and receive SSTV signals.

Recent years have witnessed the availability of inexpensive MCPs and PC-based scan converters. You can use an MCP for SSTV, or you can use a dedicated SSTV adapter. Several firms offer dedicated SSTV hardware and or software, including Absolute Value Systems and Harlan Technologies.

Getting on FSTV isn't a great deal different from voice modes, except that you also hook up your camcorder to provide the signal input to your transmitter, and use your TV set to receive the picture. A special radio isn't required. Amateurs typically show their radio hamshacks, home videos, construction projects, and computer graphics, or they repeat SSTV video and audio. Some even transmit local radio club meetings for shut-ins.

A FSTV signal looks like a commercial TV signal; you won't find FSTV on HF. Rather, it's on UHF, mostly on the 70-cm band because of the spectrum space required, and there also are many UHF FSTV repeaters across the country. Some FSTV buffs equip themselves with professional equipment, including special-effects devices to manipulate and control video images. A full range of FSTV equipment is offered by P.C. Electronics and several others.

Satellite and Space Communications. Since 1961, when the first

SUGGESTED READING

Books

Baker, Keith, KB1SF. How to Use the Amateur Radio Satellites, Third Edition. Washington, DC: The Radio Amateur Satellite Corporation, 1992.

Crisler, M. The PACSAT Beginner's Guide. Washington, DC: The Radio Amateur Satellite Corporation, 1991.

Curtis, Anthony R., K3RXK. *HamSat Handbook*. Lake Geneva, WI: Tiare Publications, 1993.

Curtis, Anthony R., K3RXK. Outer Space Frequency Directory. Lake Geneva, WI: Tiare Publications, 1994.

Davidoff, Martin, K2UBC. The Satellite Experimenter's Handbook, Second Edition. Newington, CT: The American Radio Relay League, Inc., 1990.

Ford, Steve, WB8IMY, ed. The ARRL Operating Manual, Fifth Edition. Newington, CT: The American Radio Relay League, Inc., 1995.

Ford, Steve, WB8IMY. Your HF Digital Companion. Newington, CT: The American Radio Relay League, Inc., 1995.

Hedtke, John, KD7WS. *Using Computer Bulletin Boards, Third Edition.* New York: MIS Press/Henry Holt & Co, 1995.

Horzepa, Stan, WA1LOU. *Practical Packet Radio*. Newington, CT: The American Radio Relay League, Inc., 1995.

Mayo, Jonathan, L., KR3T. The Radio Amateur's Digital Communications Handbook. Blue Ridge Summit, PA: TAB Books, 1992.

Schetgen, Robert, KU7G, ed. The ARRL Handbook for Radio Amateurs, Seyenty-Third Editlon (1996). Newington, CT: The American Radio Relay League, Inc., 1995.

Taggart, Ralph, WB8DQT. Weather Satellite Handbook, Fifth Edition. Newington, CT: The American Radio Relay League, Inc., 1994.

Articles

Anderson, Phil, WOXI. "Ham Radio Paging: Putting 'POCSAG' on Packet." CQ VHF, July 1996.

Bible, Steve, N7HPR. "Spread Spectrum: It's Not Just for Breakfast Any More!" In the *Digital Communications* column, *QEX*, June 1995.

Bible, Steven, N7HPR, and Greg Pool, WH6DT. "Amateur Radio on the World Wide Web." *QST*, June and July 1995.

Ford, Steve, WB8IMY. "Exploring the Internet." *QST*, September through December 1994.

Ford, Steve, WB8IMY. "Gateways: Amateur Radio Meets the Internet." *QST*, January 1995.

Ford, Steve, WB8IMY. "KISSes, POPs, and Pings." *QST*, June 1995.

Hershberger, Dave, W9GR. "DSP—an Intuitive Approach." *QST*, February 1996.

Kleinschmidt, Kirk, NTOZ. "Go Digital!" QST, September 1994.

"Packet Bulletin Boards—Ham Radio's 'General Store.'" In the Basics column (no author stated), CQ VHF, June 1996.

Rotolo, Don, N2IRZ. "A Packet Networking Primer." CQ VHF, June 1996.

Townsend, Jay, WS71. "CQ Reviews: The HAL Communications P38 HF Radio DSP Modem." CQ, October 1995.

NAMES AND ADDRESSES

Absolute Value Systems 115 Stedman St. Chelmsford, MA 01824-1823

Advanced Electronic Applications

P.O. Box C2160 Lynnwood, WA 98036

Amateur Radio Research and Development Corp. P.O. Drawer 6148 McLean, VA 22106-6148

Amateur Television Quarterly 3 North Court St. Crown Point, IN 46307

American Radio Relay League, Inc. 225 Main St. Newington, CT 06111-1494

International Digital Radio Association P.O. Box 2550 Goldenrod, FL 32733-2550

HAL Communications Corp. 1201 West Kenyon Road PO Box 365 Urbana, IL 61801-0365

Harlan Technologies 5931 Alma Dr. Rockford, IL 61108

JP\$ Communications, Inc. P.O. Box 97757 Raleigh, NC 27624-7757

Kantronics 1202 East 23rd St. Lawrence, KS 66046-5099

MFJ Enterprises, Inc. P.O. Box 494 Mississippi State, MS 39762

Orbiting Satellite Carrying Amateur Radio (OSCAR) was launched, amateurs have communicated via satellite over thousands of miles using VHF and UHF, frequencies that normally are used for short distance communications.

Many amateur satellites contain microcomputers that provide specialized information and communications. Some have onboard cameras that let you download images of the earth and the stars. Others provide "store-and-forward" packet **MIS Press** A division of Henry Holt & Co. 115 West 18th St. New York, NY 10011

P.C. Electronics 2522 Paxson Lane Arcadia, CA 91007-8537

PacComm Packet Radio Systems, Inc. 4413 N. Hesperides St. Tampa, FL 66614-7618

Pavillion Software c/o XX Towers, Inc. 814 Hurricane Road

Mason, NH 03048

Radio Amateur Satellite Corp. P.O. Box 27 Washington, DC 20044

Radio Amateur **Telecommunications Society** (RATS) P.O. Box 93 Park Ridge, NJ 07656-0093

Tab Books A division of McGraw-Hill, Inc. P.O. Box 5445 Blacklick, OH 43004-0545

Texas Packet Radio Society PO. Box 50238 Denton, TX 76206-0238

Tiare Publications P.O. Box 493 Lake Geneva, WI 53147

Tucson Amateur Packet Radio Corporation 8987-309 E. Tanque Verde Rd. Tucson, AZ 85749-9399

mailboxes for message transfers. Some satellites use the AX.25 protocol; others use special packet protocals developed for satellite communications.

Since 1984, when OSCAR 10 was used as a repeater to connect packet stations on the two coasts, packet radio TNCs and related gear has been carried aboard amateur satellites. This has enabled packet communications either of a real-time or "store-and-forward" (PBBS-like) nature—the latter is more common. There are some amateur satellites in orbit that are dedicated to packet radio (called "PACSATs"). These are PBBS-like and help distribute packet traffic around the world.

You'll find PACSAT operation to be fairly similar to conventional, earth-bound packet, and the same AX.25 protocol is used. But the PACSATs use a variety of data rates and signal modulation schemes and formats. Special modems must be used with your TNC to communicate with the 1200-bps phase shift keying (PSK) satellites (PacComm dedicated "satellite makes modems" to support both modes). You also need a 2-meter FM transmitter to send data and a 70-cm SSB ria to receive downlink transmis-

Several satellites are 1200 bps PACSATs; these are OSCAR 16, OSCAR 19, and OSCAR 26. OSCAR 22. OSCAR 23. and OSCAR 25 are 9600-bps PACSATs. The 9600-bps birds have become popular—their 9600-bps capability is excellent for a satellite that may be "in view" for but short periods. Unfortunately, the PACSATs can serve only so many stations at one time.

Several packet-radio based Shuttle Amateur Radio Experiments (SAREX) have been conducted by amateur astronauts. Usually special "robot software" is used that enables stations to make contact with the Shuttle. This onboard software recognizes connect requests, sends sequential contact numbers to the station, disconnects, and loas the contact. The Shuttle also carries a beacon which transmits lists of successful contacts. Most of the experiments are digital-based, but ATV operators have successfully transmitted 70-cm FSTV signals to the Shuttle.

Russian cosmonauts have conducted live packet QSOs using amateur radio aboard the Russian Mir Space Station. It uses standard, 1200-bps AFSK packet. The station includes a PBBS-style mailbox for communicating with the cosmonauts.

While Mir is fairly simple to work, and no special equipment is need- 55 ed, the problem with actually working it is its erratic schedule, caused by the cosmonauts' scrambling to find the time to operate. They're sometimes forced to turn off their amateur equipment altogether to avoid interference to other systems during critical duties and tests.

The Phase 3D international satellite project is a replacement for the amateur workhorse satellite, OSCAR 13, which soon will plunge into the atmosphere and be destroyed, But it's more, being aimed squarely at reducing the cost and complexity of ground-based, satellite-capable amateur stations. It adds several new frequency and data format choices, including digital-mode capabilities.

The new satellite will have powerful transmitters, receivers, and antennas for frequencies from 21 MHz to 24 GHz. The new satellite also will be easy to find, since its orbit will place the satellite at the same position above your horizon every 48 hours.

Communications with manned spacecraft and satellites are not the only amateur digital comms in the "outer space" realm. For several vears, amateurs have experimented using "natural space objects" for packet radio communication. They long have used packet radio in meteor scatter communication, bouncing packets off the ionized trails of meteors that enter the earth's atmosphere, allowing much greater than line-of-site between VHF and UHF packet stations.

Amateurs also have used earthmoon-earth (EME), or "moonbounce" communications, to bounce their own beacon signals off the moon and listen to them on the rebound. Two-way moonbounce is a little more difficult, however, as EME signals typically are very weak and fluttery.

DSP: Digital Magic. A promising technology that can dramatically enhance your hobby enjoyment is digital signal processing (DSP). DSP represents a highly flexible, entirely digital approach to decoding, 56 encoding, modulating, demodulating, and filtering signals for various operating modes.

Unlike regular analog communications processors, DSP units use software to encode and decode signals, so they aren't dependent on specialized hardware. In DSP svstems, the incoming audio is converted into digital data for verv effective, thorough processing by the DSP software, which rejects noise and interference accordina to the specified bandwidth. The result of this processing is converted back into audio for your MCP.

Most applications have focused on receiver filtering, where DSPbased CW filters add narrow, razorsharp selectivity to receivers that lack it. Since DSP filters are virtual, existing only in microprocessors, they also can offer "adaptive filtering" to react to changing conditions, automatically reduce noise or hiss on weak signals, and notch out interference.

DSP filters are being used to perform more and more functions. Besides receiver filtering, we're seeing DSP-based filters in transceivers, MCPs, TNCs, and radio modems to do such things as generate SSB, process speech, generate and detect FSK and FM signals, and more. Best of all, with a DSP processor it's possible to add practically any mode to your MCP by adding new software.

PCs in the Radio Hamshack, Do you use a PC in your radio shack? If so, great, since you have to have one for at least some of the digital modes. Microcomputers perform valuable tasks in the radio hamshack and listening post, from doing calculations to cutting down on record-keeping time to beaming in on other stations.

While computers other than the IBM PC and compatibles can be used in the hamshack, the IBM PC has pretty much become standard. But any computer for which you can obtain terminal-emulation software will work in digital communications, except for CLOVER, which requires a CLOVER board installed in an IBM PC.

Hamshack PC software used to be quite limited, and it focused on QSO and contest logging. But amateur software has come a long way since it first appeared in the late 1970s. Today, hamshack software lets you use your PC for much more, including at least a dozen-and-ahalf distinct classes of hamshack software applications.

These applications include Morse Code and radio-theory practice, instruction, and testing; computer-based radio and station control; logging, contesting, and awards tracking; automated QSL card processina; directional-antenna aiming; radio propagation prediction; antenna design and modeling; satellite tracking and antenna control; CW and RTTY reception and transmission; and support for packet radio and other digital communications modes.

Other hamshack computer applications you may enjoy include support for image communications such as fax, WeFax, SSTV, and FSTV; electronic circuit design and performance calculation; CD-ROM based callsign lookup; and online communications.

BUILD A LIGHTING SYSTEM

(Continued from page 44)

conduction angle. Use Table 1 to set your Lighting System for light levels that mimic 75-, 60-, 50-, 40-, and 25watt lamps.

With the potentiometer set, you can complete the Lighting System by mounting it in a plastic electrical box with an AC receptacle cover. You can also modify a small project box. No matter what enclosure you use, however, never touch any of the components while the circuit is plugged in and turned on!

If the glow of the lamp seems to waver, check that other appliances on the circuit are in good condition. Also check that all outlets have the proper polarity (housewiring testers are available for this purpose); appliances with reverse polarity can adversely affect the circuit.

Think Tank

Craig's Back With a Vengeance

BY JOHN J. YACONO
TECHNICAL EDITOR
WINDOWS MAGAZINE

This month, we've got various circuits from a former contributor, Craig Kendrick Sellen. Since he's sent enough circuits to fill a column he'll get a 1967 MCL1010 chip and a kit in addition to the book we award for single submissions. If you'd like to try for a book, or the whole ball of wax, send your own complete circuit schematics and explanations to *Think Tank*, **Popular Electronics**, 500 Bi-County Blvd., Farmingdale, NY 11735.

Last month we talked about the characteristics of a diode and it seems like a good idea to discuss its "characteristic curve." A characteristic curve is a plot of the current through a device vs. the voltage applied across it. For a standard diode the plot looks like Fig. 1.

The action of applying positive potential to the anode or "forward biasing," results in the upper half of the graph. Note the diode does not conduct current until after the barrier potential is overcome by the application of voltage greater than the barrier voltage. That's around 0.7 volts for silicon-based diodes and 0.3 volts for germanium units. Even after that, though, the curve is not linear, particularly before the knee-bend. Linear behavior is really what you'd see with a resistor, but not a diode. That's important to keep in mind if you pass an audio signal through a diode: low-level signals that would fall around the knee bend or dip into the barrier-potential region would be very distorted.

Another important figure of merit in the forward-bias state is the maximum forward current, labeled I_{FMAX}. That's the maximum recommended current for the device. Running the diode beyond that would cause it to overheat and fail.

As you can see, when reverse biased, a tiny amount of "leakage current" flows through the diode. You can increase the current passing through the diode if you apply a voltage greater than the "reverse breakdown voltage" or "peak-inverse voltage" (PIV). When a diode is designed to be a "rectifier," a device that only permits current flow in one direction, it's not intended to work

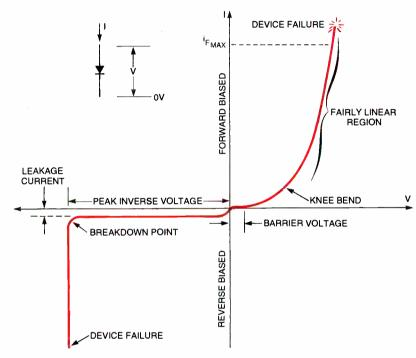


Fig. 1. Here's the characteristic curve of the current through a standard diode vs. the voltage applied across it.

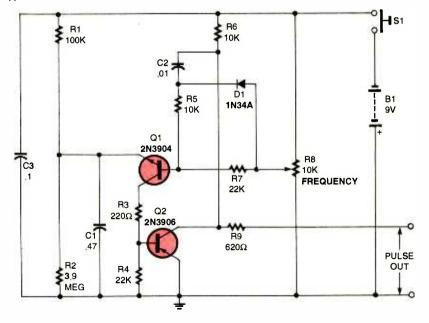


Fig. 2. This simple pulse generator can provide several waveforms. Potentiometer R8 sets the frequency.

below the reverse breakdown point.

There are special diodes called "Zeners" that are designed specifically

to operate in that region when reverse $\[Beta]$ biased. We'll talk more about them when we discuss how to use diodes as 57

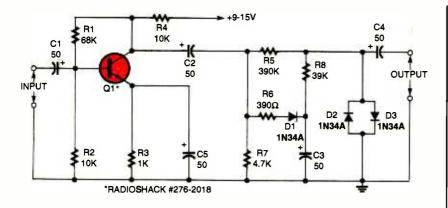


Fig. 3. Here's a compression-type amplifier that can be used to keep the volume level of an organ constant.

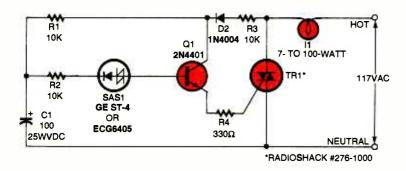


Fig. 4. With the component values shown, this flasher circuit has a rate of approximately once per second.

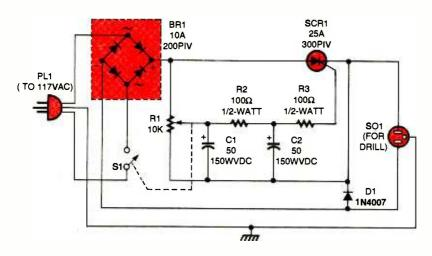


Fig. 5. Add this circuit to a single-speed drill to make it a variable-speed one.

voltage references and regulators. Now let's look at Craig's work.

PULSE GENERATOR

I came up with a nifty pulse generator, shown in Fig. 2, which as you'll see can generate more than simple pulses. Timing-capacitor C1 is charged by battery B1 through R1, until Q1 is forward 58 biased and starts conducting. When

this occurs a forward base bias is applied to Q2 through Q1 and R3. As Q2 starts conducting, a pulse is made across collector-load R6, which is coupled back to Q1's base through C2 and series-resistor R5. That drives Q1 to rapidly discharge C1, and then the cycle starts over. In essence Q1 and Q2 form a high-gain amp with C2 providing positive feedback. Diode D1 reduces C2's recovery time, while R8 establishes Q1's base bias level and thus the point at which timing-capacitor C1 charges before feedback and capacitor discharge is initiated.

The lower Q1's initial base bias, the higher the circuit's repetition rate. Resistor R8 therefore serves as a frequency control providing nine octaves of coverage. The circuit will work from 5 to 25 volts, but a 9-volt source is optimum. Output impedance 600 ohms.

Although designed as a pulse generator, the circuit can provide other waveforms at various points. A sawtooth signal suitable for use as a linear scope sweep is available across C1. For frequency-divider, sweep-generator, and time-marker uses, synchonization pulses can be applied to Q1's base through a small capacitor. The frequency range can be shifted by using other values for C1 and C2. With values of 100 μF for C1 and 3 μF for C2, the circuit will work down to about 1/20 Hz. Lower values than those shown in the circuit will permit operation at ultrasonic frequencies, but it may be necessary to reduce resistor values to a tenth of those listed, except for R3, which should not be less than 100 ohms.

---Craig Kendrick Sellen, Waymart, PA Very unusual design. Interesting purposes, too! An AC powered supply. or at least regulation might make it more stable.

COMPRESSION AMPLIFIER

The output signal level of an organ is dependent upon the setting of the foot-pedal volume control, the number of stops or voices switched in, and the number of keys depressed at a given moment. For a fixed volume-pedal setting and a fixed number of stops on line, the volume level heard will vary considerably, depending on how many keys are depressed simultaneously. Although the organist can compensate for the changes in volume by using the volume pedal, on a fast change of stops or a quick switch from solo to rhythm the audio change is too fast for the organist to react. A choppy audio burst is the result.

It is desirable to have a means for keeping the volume level constant when such rapid changes are made. To accomplish this, a compression-type amplifier like the Organ-Leveler shown in Fig. 3 can be used. Unlike compressors used for public-address-system applications, the Organ-Leveler can respond to the entire range of frequencies generated by the organ without coloring the voices. It can handle large fluctuations in input signal without clipping. It also works well as a microphone-leveler.

—Craig Kendrick Sellen, Waymart, PA Compression amps also allow you to increase the volume of music to bring out the more subtle passages. I wonder if two of these circuits could be added to a stereo to reveal quiet intro tracks and the like.

LIGHT FLASHER

Shown here (see Fig. 4) is a simple flasher circuit. With the component values shown, the flash rate is approximately once per second. The incandescent-lamp load glows at half brightness for about one-third of the total flasher period and is off for the remaining two thirds. Electrolytic-capacitor C1 charges up during the positive half cycle of the AC waveform through R1, R3, and D2. When the voltage across the capacitor reaches the break-over voltage of the silicon asymmetrical switch (D1), the capacitor starts to discharge through R2, D1, Q1, R4, and the TRIAC. Emitter-follower Q1 is driven by the discharge current from C1, and in turn provides gate drive for the TRIAC. Thus the TRIAC conducts and the light glows while C1 is discharged.

The lamp goes dark when C1 is depleted of charge and remains dark until the AC power waveform goes positive again and charges the capacitor sufficiently. The TRIAC should be triggered into conduction by a gate current of no more than 5 mA. The flash rate can be varied by changing the value of capacitor C1. Using more capacitance results in a slower flash rate, and less capacitance in a faster flash rate.

—Craig Kendrick Sellen, Waymart, PA I once had a thermal flasher. It had a coil wrapped around a bimetallic strip. The strip (with a built-in contact point), the coil, and the load were all in series. When current flowed through the circuit, the coil would slowly heat the strip, which would then bend, moving its contact from its mating contact, thereby breaking the circuit. The coil/strip assembly would eventually cool, and the strip would relax and re-establish the circuit.

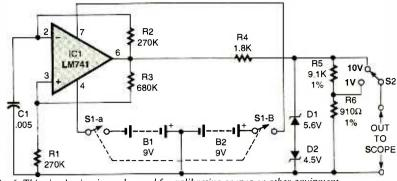


Fig. 6. This simple circuit can be used for calibrating scopes or other equipment.

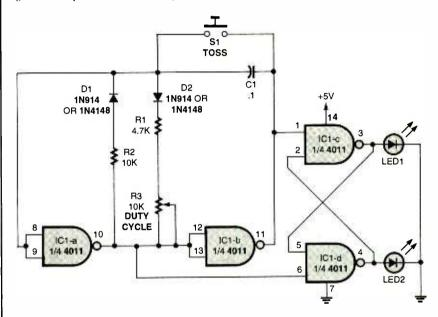


Fig. 7. Here's a simple CMOS coin-toss circuit. Make sure to adjust R3 to a 50% duty cycle.

SOLID-STATE DRILL-SPEED CONTROL

Drilling holes in different types of metals, plastic, etc. is often easier with a variable-speed electric drill. If, like me, you don't own a multi-speed drill, you can add the little circuit shown in Fig. 5 to a single-speed drill to make it more useful.

The bridge rectifier (BR1) provides the full-wave pulsing direct current for the SCR switch (SCR1); BR1 should be rated at 200 PIV and have a current rating of 10A, while SCR1 should have a PIV of 300V and a current rating of 25A. Diode D1 is used to counter the back voltage developed by the drill motor; D1 can be rated at 2A. The speed of the drill is varied by R1. Also, try using the circuit with a soldering iron.

—Craig Kendrick Sellen, Waymart, PA

I'd recommend using this circuit with a soldering iron rather than a drill. Coils tend to heat when driven with pulsating DC, especially when the current is suddenly turned on mid-phase repeatedly.

PORTABLE SCOPE CALIBRATOR

I developed a simple circuit for calibrating scopes or other equipment (see Fig. 6). Ideally, the Zener diodes should be matched with a total voltage of 10 volts. Unable to obtain a perfect match, I assembled my model using a 5.6-volt Zener for D1, and a 4.5-volt diode for D2, providing a nominal 10.1-volt output signal. The actual output voltage, of course, will depend on the Zener-diode voltage tolerances.

If a particular application requires an accurately known output voltage, a simple test will establish this value. Disconnect R4's upper lead (the one

continued on page 61

vil 1997, Popular Electronics

ANTIQUE RAdio

Roaming the Stars Once More BY MARC ELLIS

t the conclusion of last month's column, I was hoping to wrap up our work on the *Star Roamer* with a quick realignment. However, I was stymied by an intermittent connection that made the set's audio cut in and out in a random and unpredictable fashion.

For those who might just have joined us, the Star Roamer was a Knight Kit (Allied Radio's house brand) low-end communications receiver that was a ing through the strongest station on the dial. Figuring that the problem could very well be a weak IF channel, I broke out the alignment equipment and began to hook it up to the set.

ANNOYING INTERMITTENTS

That's when a new problem became obvious. It was one of those annoying hair-trigger intermittents. The

An annoying intermittent connection was finally discovered in the tangle of wires associated with the 12AX7 tube socket.

popular starter set for SWLs and wouldbe hams in the mid-1960s. Mine was rescued (in pretty good cosmetic condition) from a trash can by a friend. After changing the filter capacitors and replacing the selenium rectifier with a modern silicon unit, I tried it out—and discovered that the set would receive only on the broadcast band. Even those signals were weak, as well as distorted at higher volume.

On top of that, there was no AVC (automatic volume control) action, as evidenced by the fact that the "S"-meter 60 remained rock-steady even when tun-

static would begin whenever the chassis was tapped, even lightly, almost anywhere on its surface. That made the trouble very difficult to localize, but I finally traced it to the tangle of wiring associated with the 12AX7 dual triode used as the first and second audio amplifier. Because the wiring for those two stages had to be crammed around the base of just one tube socket, it was quite dense and hard to check.

However, I finally found the problem in the lower eyelet hole of one of the 12AX7 socket's solder lugs. It seems as though, even though there was a large blob of solder on the upper eyelet (blocking the view below it), no solder had found its way to the wire passing through the lower one. Gingerly sliding the tip of a small iron through the wire tangle, I was able to deposit a drop of solder on the connection that had gone naked all these many years, and the problem went away—or so I thought.

With the radio still playing, I began moving it into position to hook up the signal generator and AC VTVM that I use for alignment. That's when I found the second intermittent! Now I'd hear loud static whenever I tried to pick up the radio by the upper right-hand corner of the front panel.

The second problem was almost as hard to find as the first because it disappeared completely when I turned the chassis upside-down. That obviously made it very tough to see where the bad wiring was. But, acting on a hunch that I had probably disturbed the wiring while searching for and repairing the first problem, I looked over the connections under the 12AX7 with a careful eye.

Sure enough, I found a couple of tube socket connections that were within a hair's-breadth of touching. No doubt I had disturbed them during my earlier explorations. Moving them a safe distance apart, I turned the chassis over again and checked for the problem. It was gone at last! Now I could get back to my realignment.

SERIOUS TROUBLE-SHOOTING BEGINS

I connected a wire to the output terminal of the vintage Navy LM frequency meter that I use as a signal generator and wrapped the other end around the Star Roamer's 6BE6 converter (oscillator-mixer) tube. Tuning the LM to the set's IF frequency (455 kHz), I could hear the LM's modulated tone weakly in the speaker. Then I connected my equally vintage Ballantine AC VTVM across the speaker terminals so I could read signal strength.

Shutting off the set's AVC, as is required for alignment, I began tweak-

60

ing the adjustments of the IF transformers while watching the meter. The adjustments seemed very sloppy and broad, and no amount of tweaking did much to increase the strength of the signal coming through the IF channel. Obviously, IF realignment, by itself, was not going to correct this problem.

Lack of AVC action, broad IF tuning, and distorted audio are classic symptoms of a bad AVC filter capacitor. To check that, I looked at the table of typical tube-pin resistance readings in the Star Roamer's construction manual. It told me that the reading from pin 7 (the control grid) of the 6BE6 converter tube to ground should be 3.4 megohms, just a little more than the value of AVC load resistor, R7 (a full-page schematic of the radio was reproduced in last month's column; space doesn't permit its inclusion this month).

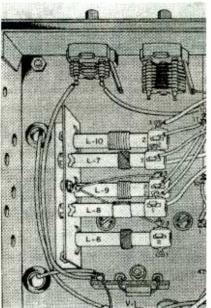
It was obvious from the schematic that if the filter capacitor (which is connected from the AVC line to ground) were leaky or shorted, that resistance value would become relatively small, or even zero. The cap is labeled C19 on the schematic shown last month. The resistance turned out to be about 200,000 ohms, so I quickly removed C19 (a 0.1- μ F, 16-volt, disc) and replaced it with an equivalent unit.

FINAL ALIGNMENT

That brought the set to life in a very satisfying way. Signals were stronger, the sound was clean, and I could hear signals on the shortwave bands even with just a few feet of antenna wire draped around the workshop. Peaking the IF transformers once more, I found that the response was much sharper and that I was able to make a significant improvement in the sensitivity of the IF channel.

With the IF channel nicely tweaked and the set operating normally, I then went ahead and realigned the tuned circuits in the Star Roamer's front end. The realignment, which was done exactly per the specifications in the construction manual, involved adjusting the slug-tuned coils in the RF and oscillator circuits of each band for maximum response at certain test frequencies. Trimmer capacitors on the oscillator and RF sections of the main tuning capacitor also required adjustment.

In general, the RF circuits tune the set to receive the radio signal of interest. The oscillator circuits determine



The oscillator coils (L6-L10) for all five bands are mounted under the chassis, and adjusted through holes in the chassis apron.

where the signal will appear on the dial and must be adjusted accurately to obtain accurate calibration.

TRYING OUT THE "ROAMER"

The Star Roamer covers 200 to 400 kHz and 550 kHz to 30 MHz in five bands. Listening at about 7:00 in the evening (CST), using the built-in loop-stick for broadcast-band reception and a few feet of antenna wire for the long-wave and shortwave bands, I was able to detect at least some signs of activity everywhere.

On the broadcast band, I was able to hear strong local stations and some DX stations over the entire tuning range. There wasn't much to be heard on the 200- to 400-kHz band, which was to be expected given that my antenna was so short as to be nonexistent at those frequencies. Even so, I thought I could make out faint Morse signals from an automated aircraft beacon, probably a local one.

In the 1.8- to 4.8-MHz band, I could hear ham CW (Morse) signals at both 160 meters (about 1.8 MHz) and 80 meters (3.5 MHz). I also heard some typical "Donald Duck" ham sideband voice signals at 80 meters. But the Roamer's BFO (beat frequency oscillator), which worked well enough for its intended purpose of making CW signals audible, was not stable enough to provide the carrier reinsertion required

to make the sideband signals understandable.

Switching to the 4.8- to 12-MHz range, I found several very strong international broadcasters, some using English and some not, clustered around 6 MHz. Another group was heard clustered around 9.5 MHz. On the top band (12 to 30 MHz), I couldn't hear much of anything except some faint CW signals in the amateur 40-meter band (about 14 MHz).

I agree that this was not an outstanding performance. But, considering that the Roamer is a very minimal set and was operating from a very short antenna, the results establish that the radio is now operating pretty much as it was intended to do.

THINK TANK

(continued from page 59)

that goes to pin 6 of IC1), reverse D2, and connect R4's free lead to the positive terminal of a 15- to 18-volt DC source that shares a ground with the rest of the circuit. Measure the voltage across the Zeners with an accurate meter, then restore the circuit to its original condition for normal operation.

—Craig Kendrick Sellen, Waymart, PA Keeping the Zeners in thermal contact is also a good idea to improve accuracy. Try sealing-bundling them together side-by-side in a piece of heat-shrink tubing packed with thermal grease.

COIN TOSSER

Shown in Fig. 7 is a CMOS coin-toss circuit that works well and can be built with a single 4011 or 4001 CMOS IC. (Note that IC pin numbers in the diagram apply for both the 4001 and 4011.) Two gates form a clock, and the others make up a bistable multivibrator.

With this circuit, it is necessary to adjust the 10,000-ohm potentiometer (R3) for a 50% duty cycle. If you don't have a scope to do this, simply measure the direct current flowing through each LED while adjusting R3. When the same current level flows through each LED, the clock will be adjusted for a 50% duty cycle.

—Craig Kendrick Sellen, Waymart, PA A common-cathode, three-terminal diode would be an interesting replacement for the LEDs. It would glow red or green to indicate heads or tails, glowing an eerie orange during oscillation.

That's all we have for this month. 'Till next time, happy soldering!

DX Listening

Answering Mail

et's devote most of this month's column to your letters, starting off with something very basic.

Jerry D'Amato of San Francisco, CA, writes: "How can shortwave signals travel such great distances?"

It is a curious phenomenon, Jerry, particularly since radio signals travel in a straight line, while the earth's surface is curved. So before the electromagnetic energy goes too far from the transmitting antenna, it reaches the horizon and heads off into space.

How, then, is it possible to hear shortwave broadcasts thousands of miles away from the transmitter site? For the answer, consider a simple experiment you may have performed back in Mrs. Averback's grade-school science class. You placed a pencil in a glass of water; then viewed the glass from the side. The pencil seemed to have been broken just at the point where it entered the water. It seemed to bend off at a strange angle.

The reason, Mrs. Averback explained then, was that the light waves are affected by the different media through which they pass, in this case, ordinary air and the more dense water. The pencil really wasn't broken; it just looked that way because of the effect that these varying media have on the light waves. Like light, radio waves also are bent when they travel from one medium to a denser one.

As shortwave signals travel outward from the earth, they encounter the ionosphere, a region containing bands of gases circling the globe at altitudes of between about 50 and 200 miles. Here solar radiation causes changes in the makeup of the gases in the ionospheric belts. These changes, called ionization, alter the effective densities of these layers.

As radio waves encounter these layers on their outbound journey from

(CREDITS: Brian Alexander, PA; Peter Costello, NJ; Richard D'Angelo, PA; William McGuire, NJ; Denis Pasquale, PA; Joel Whitaker, NJ; North American SW Association, 45 Wildflower Road, Levittown 62 PA 19057)



A woodcut illustration showing Tahitian drummers from a QSL card issued by Tahiti's shortwave station, RFO.

the earth, they are bent. If the ionization is great enough, the shortwave signals are bent back toward the earth at an angle equivalent to that which they entered the ionized zone.

You can think of it as reflection. although the process is really called refraction. The shortwave signals bounce back to the earth's surface. thousands of miles from their starting point, like a stone skipping off the surface of a lake.

It's not surprising that DXers call it "skip," this phenomenon that bounces the radio signal once or several times between the ionosphere and the earth's surface to make distant shortwave reception possible.

TAHITI UPDATE

"I've been a shortwave listener for more than a dozen years, now," notes Maryanne Swift, Lexington, KY. "I used to hear Tahiti on shortwave around 11,825 kHz or so with quite good signals during the late night hours. I remember the great island music and, especially, the Tahitian drumming! But I haven't heard the station for a long

BY DON JENSEN

time. What happened to Tahiti?"

To be honest, Maryanne, it's been a long time since I heard the station too. There was some speculation that perhaps RFO Tahiti had left shortwave. But not long ago, DXer Terry Palmersheim visited Tahiti. He reported, via the Cumbre DX service, that the station is. for the present, alive and well on SW.

Terry says that RFO still broadcasts on shortwave, but only on 15,167 kHz and a local service medium-wave frequency of 738 kHz. Other former frequencies of 6,135 and 11,827 kHz are not in use.

The station plans to continue on shortwave until the transmitter gives out, and then it will not be repaired or

"Both medium wave and shortwave transmitters are on 24 hours, near as I could tell," Terry reported, "but the SW is really quite weak, even near the site. If they are using 20 kilowatts (of power) you couldn't convince me of that."

Still, according to reports, weak signals from RFO's 15.167 kHz transmitter have been heard on occasions in both Europe and North America, Keep trying, Maryanne.

HARD TO UNDERSTAND

"One thing that bothers me about SW is the announcing, or rather, some of the announcers I hear," writes Tom Fenner of Rochester, NY. "They're supposed to be speaking English, but their accents are so bad they are really hard to understand."

Well, Tom, having once traveled across South America with little more to support me than my high school Spanish, I'm hesitant to criticize anyone struggling with my language.

But, on the other hand, shortwave stations that are making a conscious effort to reach English-speaking listeners really are fighting a losing battle when that very audience has trouble understanding the programming.

Peter Bowen recently wrote in the North American SW Association's continued on page 64

BY JEFF HOLTZMAN

Computer Bits

Customize Your Greatest Hits Web Page

his is part two of a series on putting HTML to practical use. Last time we showed how to create a basic "greatest hits" page that allows you to organize your favorite Web sites. This time we'll talk a little more about why such a page is useful, and then get into the nitty-gritty of how it works. Armed with this knowledge, you'll be able to customize your page.

But before we go on, let me address a concern that some of you might be having. Particularly, "why bother?" Internet Explorer (Microsoft) and Navigator (Netscape) both provide a means to mark and return to favorite Web sites. So why create an external solution? There are several reasons. One is that I use several browsers, and I need a solution that works with all of them. Another is that as the browser I

wars continue, I don't want to be locked in to any one particular tool. My solution works with any browser.

HOW IT WORKS

Refer to Listing 1 in what follows. The HTML page breaks down into ten sections. Section one (lines 1-6) provides a title for the page. This title is not displayed; rather it is what appears in the history list. It's really more the name of the page than its title.

Section two (lines 8-20) provides a table of contents for all the site groupings listed on the page. Overall, the TOC provides eight groups of sites. The first of those eight is the Delphi Sites; lines 22-43 contain the listings for the Delphi sites (we'll discuss the details later). The remaining seven sections provide placeholders for the other seven site groupings.

Before continuing, we need to discuss Anchor Tags. Anchor tags are the most important tags in Web pages; it is anchor tags that allow the hypertext structure-the links among web pages—to be specified.

We use two kinds of anchor tags in this page. One simply labels a particular location in a document, like pinning a flag on a map. The other says to go to a new location, i.e., to make the specified document the current document.

Let's look at section two, the TOC. It has a title (that does display), followed by an anchor tag and an unordered list of site groups. The page title is "My Favorite Sites." It is displayed in a style called Heading 1, or H1 for short. Squeezed in between the <H1> tag and the text of the page title

LISTING 1—BASIC HTML FILE

- 1. <HTML>
- 2. <HEAD>
- 3. <TITLE>
- 4. My Favorite Sites
- 5. </TITLE>
- 6. </HEAD>
- 8. <BODY>
- 9. <H1>My Favorite Sites</H1>
- 10. <H2>My TOC</H2>
- 11.
- 12. Delphi Site
- 13. Shareware Site
- 14. Other Sites 1
- 15. Other Sites 2
- 16. Other Sites 3
- 17. Other Sites 4
- 18. Other 19. Other
- Sites 6 20.
- 21.

- 22. <H3>Delphi Sites</H3>
- 24. <TABLE BORDER WIDTH=50%>
- 26. <TR>
- <TH>Description</TH>
- <TH>URL</TH>
- 29. </TR>
- 30. <TR>
- 31. <TD>Borland Developer's
- Conference</TD>
- <TD><A
- HREF="http://www.dbex.com/bdc96.htm"> Borland DevCon</TD>
- 33. </TR>
- 34. <TR>
- 35. <TD>Delphi 32</TD>
- <TD>Delphi 32</TD>
- 37. </TR>
- 38. <TR>
- <TD>cell 1</TD> 39.
- <TD>Cell 2</TD> 40
- 41. </TR>
- 42. </TABLE>
- 43. Back
- 44.
- 46. <H3><A Name = "ShareWare

- Sites">ShareWare Sites</H3>
- 47. Back
- 49. <H3>Other
- Sites 1</H3>
- 50. Back

- 52. <H3>Other Sites 2</H3>
- 53. Back
- 55. <H3>Other Sites 3</H3>
- 56. Back
- 57.
- 58, <H3>Other
- Sites 4</H3>
- 59. Back
- 61. <H3>Other Sites 5</H3>
- 62. Back
- 64. <H3>Other Sites 6</H3>
- 65. Back
- 67. </BODY>
- 68. </HTML>

is an anchor tag, which names this location in this page. In this case, the name is simply "TOP." When viewed in a browser, that anchor tag displays nothing.

Following that is another heading style tag, followed by a list of items. It is the tag that specifies that all items until the following tag appear as bullet list items. If we had used an ordered list tag , the site groups would have been numbered in order. Each list item begins with a tag that resembles the following:

 ...

That is the other type of Anchor tag. It is a "goto" tag that specifies where the browser should pick up the next page to display. The text string between the quotation marks could specify any legal Web address. It could be a page on a site halfway across the world, or it could be a different page on the same site as our example is (hypothetically) running. Or it could be a location in the same page, which is the way we're using it.

The pound sign (#) and the text following it together are known as a bookmark. The bookmark could be preceded by a different site and page address, or, as used here, by nothing, in which case, the goto location is the same page.

As discussed so far, an anchor tag would do nothing. However, a text string between the anchor's start and end tags (where the second ellipsis (...) appears in the figure) appears as underlined text in a browser. When the user clicks on that underlined text, the browser knows that the corresponding bookmark says what to display next and does so.

The first item in the list specifies "#Delphi Sites" as the goto location. Scan down to line 22, and you'll see the actual destination specified by the bookmark-in this case, "Delphi Sites."

That's all it takes to create a hypertext jump, whether within the same Web page, or among pages separated by thousands of miles and hosted by completely different computer systems. That's the beauty of HTML.

To recap, there are two basic kinds of Anchor tags: HREF and NAME. The NAME type names the current loca-64 tion. The HREF type specifies a goto location. Those are the key concepts. Understand those, and you can do quite a lot with Web pages.

BACK LINKS

From our page TOC we have eight "outgoing" links to our eight site groups, beginning with Delphi Sites. We also have eight "incoming" links, one each from each of the eight site sections. For example, examine line 43, which displays underlined text ("Back"). When that's clicked, it causes the current page to be redisplayed literally from the top.

That's it for now. Next month we'll show how the table commands in the Delphi Sites section work. We'll also provide complete details for a page listing numerous sites of interest to Popular Electronics readers.

DX LISTENING

(continued from page 62)

Journal about one such programming failure, Radio Prague's Economic Report.

"The host speaks with a very heavy Czech accent. In fact, his accent is so thick that it is frequently difficult to understand what he is saving. This in itself is bad enough, especially when you take into account the fact that shortwave propagation adds to the difficulties faced by listeners in comprehending what is said. But it is made even worse by the fact that his reading style is quite flat and boring.

"After a minute or so of hearing him speak, the listener's mind tends to shift elsewhere due to boredom, which in turn makes it quite difficult to concentrate on what is said

"Of course, Radio Prague is not alone in this regard. Numerous international broadcasters use announcers with atrocious-speaking styles and accents."

To which, Richard Cuff, moderator of the Journal column, "Easy Listening," responded:

"Perhaps as these countries get their economies stabilized, they'll be able to enhance the speaking qualities of their on-air teams."

VOA STILL GROWING

Al LoCicero, Jefferson City, MO, writes with word on a new Voice of America relay station under construction in the Pacific.

"The Mariana Radio Relay Station is

targeted for opening in December, 1998," says Al. "A contract was awarded last August to the Sayed Hamid Behbehani and Sons construction firm to build the new shortwave facility on the island of Tinian in the Commonwealth of the Northern Mariana Islands."

Three existing 500-kilowatt SW transmitters will be moved from a deactivated Radio Free Europe/Radio Liberty broadcasting site in Portugal. The \$20-million-plus facility will have four pairs of curtain antennas to transmit broadcasts to China, Southeast Asia, and Indonesia.

VOA programming in English, Standard Chinese, Cantonese, Khmer, Indonesian, Burmese, and Vietnamese will be relayed by the new station.

"The relay broadcast facility is being built on an 800-acre site made available to the U.S. Information Agency, the VOA's parent organization, by the Department of Defense."

DOWN THE DIAL

Looking for some interesting shortwave listening? Try these:

ALGERIA-15,160 kHz. Radio Algers International can be heard at 1800 UTC with English news, commentary, and program preview.

AUSTRALIA—9580 kHz. Radio Australia has English at 1030 UTC. with identification, international and business news, followed by a musical program.

BOLIVIA-9,625 kHz. Radio Fides has been noted through the evening hours until sign off at 0506 UTC. Programming is all in Spanish, with a disc jockey playing Bolivian rhythms and ballads, and taking phone-in requests. GERMANY-15,600 kHz. Ireland's RTE Radio One is airing special programs via a transmitter owned by Deutsche Telekom in Germany. This has been heard signing on just before 1400 UTC. It identifies as "It's RTE Radio One coming to you live."

MEXICO-9,705 kHz. Radio Mexico International has English language news of Latin America at 0300 UTC, followed by a cultural affairs report and light music. It switches back to Spanish at 0330 UTC.

SAO TOME-4,750 kHz. Voice of America is relayed from this island location off the west coast of Africa. Look for it signing on at 0258 UTC with the program, Daybreak Africa, leading off with English news and a weather report.

Circuit Circus

Code-Practice Oscillators

BY CHARLES D. RAKES

itting here in front of the PC I glanced out at the early snow that covered the surrounding countryside and was reminded of a similar time back in the early '50s when the postman delivered a mysterious package to our door. Earlier in November that year Dad had secretly sent off an order to Burstein Applebee, our nearest electronic mail-order house, for a pair of deluxe code-practice oscillators. As I remember they were equipped with a built-in key, a tunable buzzer and a lamp for visual and secret code practice.

Dad was capable of copying 20 words a minute in his head while doing other things, and I was still struggling to reach the 5 WPM plateau. That prompted me to look elsewhere for someone to practice with that wasn't too familiar with the code but had an interest. The neighbor girl turned out to be the perfect neophyte for the visual code practice feature. Oh, I forgot to mention that each CPO had the code spelled out on a metal plaque so even if you didn't know "A" from "Z" you could search out each letter or number and decode a very slow-speed message.

Well you've probably guessed by now that we're going to look at some code-practice-oscillator (CPO) circuits this time around. Look them over and select one to build and use to increase your CW speed for a license upgrade or present one to a youngster who would enjoy becoming a Ham and going beyond the Tech level.

TOUCH-OPERATED CPO

A touch-operated CPO is shown in Fig. 1. Here we have a single 4093 quad 2-input NAND-gate Schmitt-trigger, IC1, doing all of the CPO's chores. The gates of IC1-a are biased high through the two 22-megohm resistors (R1 and R2) keeping its output in the low state. Gates IC1-b and IC1-c are connected in an audio oscillator circuit that can only operate when pin 5 of IC1-b is high. The last gate of the 4093, IC1-d, adds isolation to the

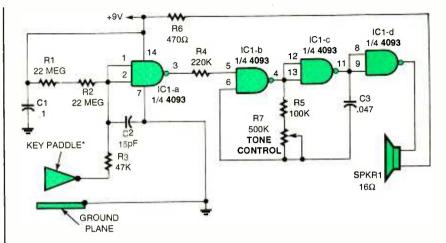


Fig. 1. Here's a touch-operated CPO that has a quad NAND-gate doing most of the work.

PARTS LIST FOR THE TOUCH-OPERATED CPO (Fig. 1)

RESISTORS

(All fixed resistors are 1/4-watt, 5% units.) R1, R2-22-megohm

R3-47,000-ohm

R4-220,000-ohm

R5-100,000-ohm

R6-470-ohm

R7-500,000-ohm potentiometer

CAPACITORS

C1-0.1-µF, ceramic-disc

C2-15-pF, ceramic-disc

C3-0.047-µF, Mylar

ADDITIONAL PARTS AND MATERIALS

IC1-4903 quad 2-input NAND-gate Schmitt trigger, integrated circuit SPKR1—16-ohm speaker Paddle and ground-plane materials (see text), power source, Wire, solder, etc.

oscillator's circuit and drives the speaker (SPKR1).

Touching the key paddle and ground plane lowers IC1-a's input gate voltage to near zero, allowing the output at pin 3 to go high. The tone generator then turns on and sends out an audio note.

The touch key paddle and ground plane can be made from a circuit board or any other conductible material. Note that the ground plane should lie flat for a hand rest and the key paddle should be positioned for ease of touch. Any configuration that works best for you is the way to go.

PLL CPO

Our second CPO (see Fig. 2) uses a 567 phase-locked loop, IC1, as the variable tone generator. The oscillator's frequency is set by R6, and the frequency range can be changed by selecting a different-value capacitor for C5. To

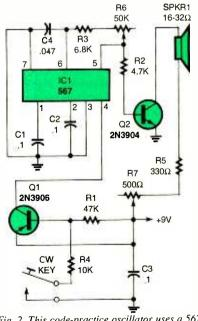


Fig. 2. This code-practice oscillator uses a 567 phase-locked loop, ICI, as its variable tone generator.

April 1997, Popular Electronics

65

PARTS LIST FOR THE PLL CPO (Flg. 2)

SEMICONDUCTORS

IC1-567 phase-locked loop, integrated

Q1-2N3906 PNP general-purpose tran-

Q2-2N3904 NPN general-purpose transistor

RESISTORS

(All fixed resistors are 1/4-watt, 5% units.)

R1-47,000-ohm

R2-4700-ohm

-6800-ohm

R4-10,000-ohm

R5--330-ohm

R6-50,000-ohm potentiometer

R7-500-ohm potentiometer

ADDITIONAL PARTS AND MATERIALS

C1-C3-1-µF, ceramic-disc capacitor C4-0.047-µF, Mylar capacitor SPKR1-16- to 32-ohm speaker CW key, power source, wire, solder, etc.

lower the oscillator's frequency range make the value of C5 larger, and to increase the frequency range reduce C5's value.

A general purpose 2N3906 PNP transistor, Q1, supplies power to the 567 through pin 4 each time the CW key is closed. Meanwhile, Q2, a general-purpose 2N3904 NPN transistor, buffers the oscillator's output and drives the speaker. Potentiometer R7 sets the output volume.

WIRELESS TRANSMITTER

The next circuit, shown in Fig. 3, is a low-power, tone-modulated FM transmitter that can be used with any FM broadcast receiver for real wireless code practice. Transistor Q1 and its associated components make up a phase-shift audio-frequency generator circuit. Potentiometer R11 sets the tone frequency.

Transistor Q2 is connected in a high-frequency RF oscillator circuit that operates in the FM broadcast band. By adjusting C8 and the size of L1, the entire FM band can be covered. The audio output tone is coupled to the base of Q2 through C4, R4, and R12. Potentiometer R12 sets the modulation level. Transistor Q3 operates as a switch turning on the FM transmitter each time the CW key is closed.

Coil L1 is a home-made air-wound coil. Take a 6-1/2-inch length of 20gauge enamel-covered wire and close-66 wind it around a 1/4-inch-diameter form;

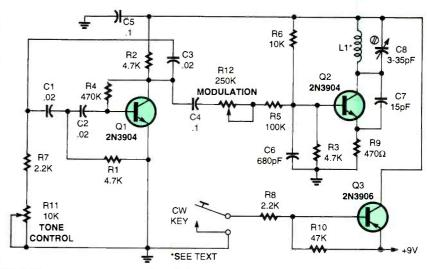


Fig. 3. This low-power, tone-modulated FM transmitter can be used with any FM broadcast receiver for real wireless code practice.

PARTS LIST FOR THE WIRELESS TRANSMITTER (Fig. 3)

RESISTORS

(All fixed resistors are 1/4-watt, 5% units.)

R1-R3-4700-ohm

R4-470,000-ohm

R5-100,000-ohm

R6-10,000-ohm

R7. R8-2200-ohm

R9-470-ohm R10-47,000-ohm

R11—10,000-ohm potentiometer

R12-250,000-ohm potentiometer

CAPACITORS

C1-C3-0.02-µF, Mylar

C4, C5-0.1-µF, ceramic-disc

C6-680-pF, ceramic-disc

C7-15-pF, ceramic-disc

C8-3- to 35-pF, trimmer

ADDITIONAL PARTS AND MATERIALS

Q1, Q2-2N3904 NPN general-purpose transistor

Q3-2N3906 PNP general-purpose tran-

L1—Coil made of 20-gauge enamel-covered copper wire (see text)

Power source, CW key, wire, solder, etc.

leave about 1/4-inch free at each end. Remove the insulation from the ends and slide the coil off the form. The overall length of the finished coil should be about 1/4 inch.

The circuit may be built on perforated board with all interconnecting leads kept as short as possible. Checking out the circuit is easy. Set R11 and R12 to mid position and close the CW key. Then set your FM receiver to a clear spot on the low end of the dial and slowly adjust C8. Once the tone is heard R11 may be set for the desired tone frequency and the tone level set by R12. If your oscillator won't tune to the top end of the band, carefully stretch the windings of L1 and retune. The circuit's operating range can be increased by adding a very short antenna to the emitter of Q2.

CRYSTAL-CONTROLLED OSCILLATOR

Our next entry (see Fig. 4) takes the CPO to the ham bands via a simple

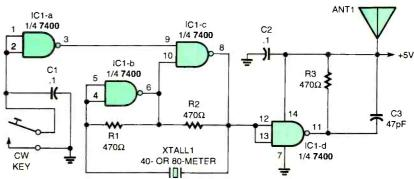


Fig. 4. Using a simple crystal-controlled oscillator, this CPO transmits on the ham bands.

PARTS LIST FOR THE **CRYSTAL-CONTROLLED** OSCILLATOR (Fig. 4)

IC1-7400 TTL quad NAND gate, integrated circuit

R1-R3-470-ohm, 1/4-watt, 5% resistor C1. C2-0.1-uF, ceramic-disc capacitor

C3-47-pF, ceramic-disc capacitor

XTAL1-40- or 80-meter crystal

ANT1-Short clip lead antenna

CW key, power source, wire, solder, etc.

crystal-controlled oscillator. A single 7400 TTL (IC1) does it all. When the CW key is closed, IC1-a's output goes high allowing IC1-b and IC1-c to oscillate. The crystal supplies the feedback path setting the oscillator's operating frequency. The circuit will operate on the 40- and 80-meter bands.

Section IC1-d isolates the oscillator from the short antenna, ANT1. A clip lead should do here to get the signal out and about for operation.

Using this circuit couldn't be easier. Tune your ham-band receiver to the crystal's frequency and key down. If the receiver doesn't have a CW mode. turn on the BFO and tune for the desired CW tone.

IR TRANSMITTER

Our last code-practice oscillator

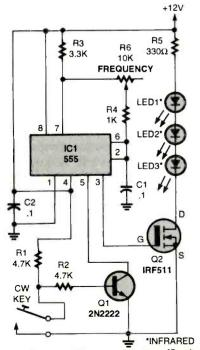


Fig. 5. Here's a CPO that transmits on IR using LED1-LED3.

PARTS LIST FOR THE IR TRANSMITTER (Fig. 5)

SEMICONDUCTORS

IC1-555 timer, integrated circuit Q1-2N2222 NPN transistor

Q2-IRF511 hexFET

LED1-LED3—IR light-emitting diode

RESISTORS

(All fixed resistors are 1/4-watt, 5% units.)

R1, R2-4700-ohm

R3-3300-ohm

R4---1000-ohm

R5-330-ohm

R6-10,000-ohm potentiometer

ADDITIONAL PARTS AND MATERIALS

C1, C2-0.1-µF, ceramic-disc capacitor CW key, power source, wire, solder, etc.

operates on IR; Fig. 5 shows the transmitter circuit. A 555 timer. IC1, is connected in an audio-oscillator circuit with its frequency set by potentiometer

Transistor Q1, with the CW key up, is biased on, thereby holding pin 5 of IC1 low, and keeping it turned off. The 555 timer's output, at pin 3, ties to the gate of a power hexFET, Q2, which drives the three IR emitters, LED1-LED3.

Placing the CW key in the down position turns the 555 oscillator on. That sends out the audio tone signal via IR.

IR RECEIVER

Take a look at the IR receiver circuit shown in Fig. 6. An IR phototransistor, Q1, is direct coupled to the input of opamp IC1-a. The output of IC1-a is fed through the gain-control potentiometer

PARTS LIST FOR THE IR RECEIVER (Fig. 6)

RESISTORS

(All fixed resistors are 1/4-watt, 5% units.)

R1-R3-10,000-ohm

R4, R5-100,000-ohm

R6—2200-ohm R7—220,000-ohm

R8-470-ohm

CAPACITORS

C1-0.22-uF, Mylar

C2-0.1-µF, ceramic-disc

C3, C4-47-µF, 25-WVDC, electrolytic

C5-4.7-µF, 25-WVDC, electrolytic

ADDITIONAL PARTS AND MATERIALS

IC1-LM324 quad op-amp, integrated circuit

Q1-IR NPN phototransistor (just about any IR unit will work)

J1-Phono jack

Reflector (see text), power source, wire, solder, etc.

(R9) to the input of op-amp IC1-b, which has a voltage gain of 10. Section IC1-b's output drives IC1-c, which has a voltage gain of 100. The output of IC1c supplies audio to the headphones, via J1.

The IR LEDs from the last circuit and the IR phototransistor in this one may be mounted in reflectors to increase the CPO's operating range. Layout of either IR circuit isn't critical, so just about any assembly scheme should work.

Keep in mind that a CPO in the hands of a child can produce the spark that ignites a high-tech career and the chance for a better life. So until next month, good circuitry.

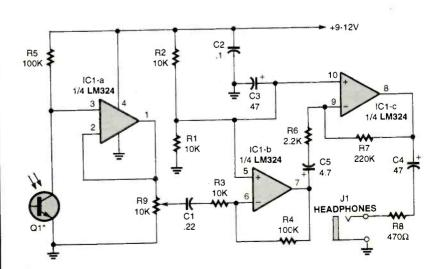


Fig. 6. This IR receiver works with the transmitter in Fig. 5.

A New Chip for RF Builders

builders have known that Mini-Circuits (P.O. Box 350166, Brooklyn, NY 11235; Tel. 718-934-4500) has made reasonably priced RF components that work well. Perhaps the two most widely used Mini-Circuits components, at least in our circles, are the MAR-x series of monolithic microwave integrated circuits (MMIC), and the SBx/SRx series of doubly balanced mixers (DBM).

The SBx/SRx series mixers are widely available in unit quantities from dealers such as Ocean State Electronics (P.O. Box 1458, Westerly, RI 02891; Tel. 401-596-3080). One of the nice things about a DBM (as opposed to other forms of mixer) is that the DBM suppresses the local oscillator (LO) and RF signals in the output, so only the sum (LO + RF) and difference (LO - RF) signals exist (or other mixer products of higher order).

The other product is the line of MAR-x amplifiers. These MMIC devices provide gains from +8 to +20 dB, at power levels from 100 to 500 mW. Some of the MAR-x (the "x" is the specific type number for a particular member of the series) offer low noise figures (2.8 dB), while others offer higher power. Some operate from near-DC to 1,000 MHz, and others from near-DC to 2,000 MHz.

These amplifiers have a relatively constant input and output impedance over the entire frequency range. If impedance matching is necessary, use simple transformers to do the job rather than L-C matching networks. The standard input and output impedances are 50 ohms; impedance matching is not needed in most cases (50 ohms is the "standard" system impedance for RF circuits, except video where 75 ohms is used).

THE ERA AMPLIFIERS

Mini-Circuits has continued the tradition of constant-impedance MMIC chips with the new ERA-x series devices. While the concept is similar to the MAR-x series, the specifications are quite exciting. The application circuitry is just

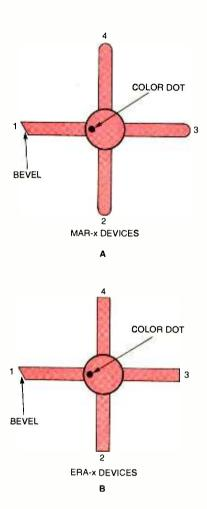


Fig. 1. Here are the packages of the MAR-x (A) and ERA-x (B) compared.

as simple as that of the MAR-x (indeed, it looks the same!).

The ERA-x devices are Gallium-Arsenide (GaAs) technology, which accounts for their frequency range. Some of the devices operate over the range near-DC to 3,000 MHz, while others operate from near-DC to either 4,000, 6,000, or 8,000 MHz. The "near-

	TABLE 1	
	Frequency	
Type No.	Range (MHz)	Gain (dB)
ERA-I	8,000	11.6
ERA-2	6.000	14.9
ERA-3	3.000	20.2
ERA-4	4.000	13.9
ERA-5	4,000	19.0

BY JOSEPH J. CARR

	TABLE	2	
	-1 dBComp	NF	IP3
Type No.	(dBm)	(dB)	(dBm)
ERA-1	13	7	+26
ERA-2	14	6	+27
ERA-3	11	4.5	+23
ERA-4	. 19.1	5.2	+36
ERA-5	19.1 19.6	4	+36
SO PROPERTY ASSESSMENT			

DC" can be "DC," except for the fact that the input and output terminals are coupled to the external circuitry through capacitors. The low-end frequency limit is determined by these capacitors.

Table 1 shows the gain and operating frequencies for these devices. In each case, the type number shown is for the standard package. For surface-mount packaging add "SM" to the type number (e.g. ERA-1 is the standard drop-in packaging, while ERA-1SM is the same amplifier in surface mount packaging). Note that there are some minor gain differences between ERA-x and ERA-xSM in some cases.

Table 2 shows some of the other important parameters of the ERA series GaAs MMIC amplifiers. The noise figure gives us a measure of the amount of noise that is added to the system by the amplifier (nothing is noise-free). The lower the number the better the noise contribution. The noise figures shown in Table 2 are quite good, although for under 1,000 MHz, the 2.8-dB noise figure of the MAR-6 device by the same company is a better selection.

The power output is measured in dBm at the -1-dB compression point. A "dBm" is power decibels relative to 1 mW, or 10 LOG (PMW/1 MW).

The -1 dB compression point tells us something of the dynamic range of the device, as well as the maximum power available. It is measured in dBm also. The -1 dB compression point is the input level at which the gain drops off -1 dB from the nominal gain. If you graph power output vs. power input, the line is a straight line for whatever gain is achieved, up to the point where the amplifier begins to saturate. When that point is reached, the gain begins to drop a little. When the gain PO/Pin has

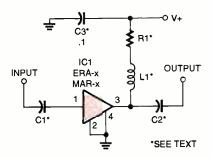


Fig. 2. This operating circuit can be used with MAR-x and ERA-x amplifiers. See text for component values.

dropped -1 dB from the linear region, we have the Pin value that is the -1 dB compression for that amplifier.

The other dynamic range measure is the third-order intercept point, also called TOIP or the IP3 point. If you graph PO vs. Pin, then you will note that the gain for harmonics generated in the amplifier increases more rapidly than the gain for the regular signal. At some point, usually above the -1-dB compression point, the gain for regular signals and the gain for harmonics generated will cross. The input signal power level (dBm) at which this occurs is the IP3 rating.

In larger quantities (e.g. ten each) the prices of these amplifiers are as low as \$1.80 and as high as \$4.15, depending on type number. Dealers will charge considerably more, but that is the price of buying small quantities. Mini-Circuits will accept credit-card orders, but may have a minimum order

Mini-Circuits has several kits available for those who would like to experiment with all of the ERA-x devices. These kits include the K1-ERA for \$49.95 (ten each of ERA-1, -2, and -3) and the K2-ERA for \$69.95 (ten each of ERA-4 and -5). The surface-mount-version prices are the same; those kit numbers are K1-ERASM and K2-ERASM.

Figure 1 shows the package of the more familiar MAR-x devices, along with that of the ERA-x devices. The body of the MMIC devices is about the same size, but the leads on the ERA-x devices are shorter than the MAR-x series. Both of them have four leads: input, output, and two grounds (the use of two grounds is necessary at these frequencies. Pin no. 1 (input) is identified on both MAR-x and ERA-x by a dot and the fact that the end of the lead is beveled. In the case of the MAR-x

devices the type number is indicated by the color of the color dot, but on ERA-x devices all of the dots are red.

	ABLE 3
FMIN (MHz)	C1,C2
	0.1 μF
10	0.01 μF
100	1000 pF (0.001 µF)
500	100 pF
1.000	10 pF

TYPICAL CIRCUIT

The standard circuit for the ERA-x devices is similar to that of the MAR-x, and is shown in Fig. 2. There are two grounds (neither optional, both are required). The input and output terminals are blocked for DC by capacitors C1 and C2. The values of C1 and C2 determine the minimum operating frequency. Values to 0.1 μ F are used for low-frequency work, but if higher bands are being contemplated, then use the recommended values in Table 3.

These values are not absolute. Experiment with other values, if you please, but don't stray too far from these values (e.g. more than a 2:1 ratio).

The ERA-x devices want to see +5-volts DC applied through a resistor and an optional RF choke between pin 3 and ground. The devices draw 80 mA (0.080 A). From these bits of information you can calculate the value of resistance for R1. For example, if you use a 78L08 regulator, it produces a regulated +8-volt DC output. R1 is:

R1 = ((V+) - V)/I = (8-5)/0.080 = 3/0.080 = 37.5 ohms

For practical reasons select a standard-value of 39 ohms for R1.

The RF choke is optional, and is used more as a peaking coil to smooth out gain variations as frequency increases. Typical values to try for starters are 100 μ H from 1 to 10 MHz, 10 μ H from 10 to 30 or so MHz, 1 μ H to 100 MHz, and values between 0.01 and 1 μ H above 100 MHz. For high VHF, UHF up to the top end of the response range, the "RF choke" is typically a ferrite bead slipped over a piece of 22-gauge solid hook-up wire.

The ERA-x and MAR-x series of chips makes designing wideband RF amplifiers a "game for all," even well into the microwaves.

I can be reached by snail mail at P.O. Box 1099, Falls Church, VA, 22041, or by e-mail at carrji@aol.com.

SCANNER SCENE

(continued from page 27)

A.T.F.

Of all the vital federal agencies that always seem to be in the news, few have missions that equal the edge-of-the-seat, white-knuckle excitement of the U.S. Treasury's Bureau of Alcohol, Tobacco, and Firearms.

Based upon our compilation of information submitted by a number of readers, we have assembled a tentative listing of frequencies reported or presumed to be used by the ATF. You may have others, or see errors here. Your corrections are invited.

Bases and repeaters are found on 165.2875, 165.925, 166.5375, and 166.925 MHz. Local offices use 165.35 MHz. Car-to-car conversations can be heard on 165.9125, 166.85, 168.00, and 173.8875 MHz.

For surveillance, try 165.2875, 165.5125, 166.2875, 170.4125 MHz. The Organized Crime Task Force uses 164.55 and 168.8625 MHz. Treasury Common uses 165.4875, 166.4375, 166.4625, 414.80, and 414.90 MHz.

TOO MUCH?

Alex Pressman, of Dallas, Texas, has a problem that is not at all uncommon. He wanted to increase the coverage of his scanner as much as possible to help with weak signals. So he added an in-line signal preamplifier that could boost incoming signals by as much as 20 dB. A good idea. But now Alex complains that his scanner keeps detecting and locking up on all sorts of "images and especially digital paging signals."

Whoa, Alex! Most scanner preamps have a variable gain control, and it sounds like you are running yours at full blast. You are obviously overloading the front end of your scanner with so many powerful local signals that it's having indigestion. Back down on that preamplifier's gain control and you'll see those unwanted images vanish, leaving just the stations you wanted to monitor in the first place.

Scanner owners in large metropolitan areas are more prone to that type of signal overload than folks who use scanners out in the boonies where local transmitters aren't quite so plentiful. Radiopaging transmitters operating in the 152-MHz band appear to be a prime culprit when it comes to interference complaints along these lines.

ELECTRIC-VEHICLE BATTERIES

(Continued from page 41)

electric rates are offered by utility companies.

Inductive Charging. General Motors is using its Delco Magne Inductive Charger System, which transfers electricity using a magnetic field rather than metal-to-metal contact. The user inserts a lightweight, weatherproof plastic paddle, called an inductive coupler, into the vehicle's charge port. The coupler consists of copper secondary windings around a ferrite core encased in thick, nonconductive plastic. The Charge port is a "take apart" transformer consisting of the ferite transformer core and the copper primary winding. After being transferred inductively at high frequencies (80-350 kHz) between the charger and charger port, the system rectifies the incoming AC power to DC power for battery recharging. High frequencies plus high voltages up to 260 volts means small physical size of components and cables for power

levels from 1.5 to 25 kW.

Like conductive systems, the inductive system could be installed just about anywhere there is source of electrical energy, including homes and offices. The microcomputer-controlled Magne Charge has the flexibility to interface with virtually any battery technology or configuration, and to any EV equipped with the Magne Charge charge port.

A bi-directional communications link uses close-coupled radio frequencies (915 MHz) for system monitoring, control, and built-in diagnostics. The link can be used for other functions such as communicating with the utility company for remote monitoring, automatic billing, control of load management, and reporting power-usage patterns.

According to GM, inductive coupling is safer because there is no direct metal-to-metal contact. This eliminates the possibility of electrical shock even under very wet conditions. Also, it stays cool during charging, does not need a heavy and bulky cable, and is easier to complete the connection. The system is designed so that the in-

ductive coupler cannot induce circulating currents in nearby objects, like jewelry, heating them to produce skin burns.

Finally, in some communities, zoning and building codes may have to be modified to allow charging facilities. New health, safety, fire, and rescue procedures and educational programs will have to be developed. Parking spaces will have to dedicated for EV recharging in public and private parking lots. Also, trained technicians and special tools will be needed to service electric vehicles and charging facilities.

But despite all the steps that have to still be taken, the EVs are out there. How long will it be before you say goodbye to gasoline too?

GIVE THE POWER TO BECOME.



Have you ever given a gift
so wonderful,
someone carries it with them
the rest of their life?

Please give blood.

There's a life to be saved right now.

Call 1-800 GIVE LIFE



Miami Beach FL 33139-0120

June - mid Dec. sailings only. Restrictions apply.

CIRCLE 172 ON FREE INFORMATION CARD






American Red Cross

Paperback Books

GREAT BOOKS AT BUDGET PRICES


□ 100 RADIO HOOKUPS --#7--\$3.00

First published in May, 1923 this popular booklet went into reprint editions nine times. It is packed with circuits, theory, antenna installation and tips on consumer radio receivers that were popular in the early 1920's. Antique radio buffs and those inquisitive about the early days of radio will find this booklet an exciting, invaluable and excellent reference into the minds of earlyday radio listeners. Sorry, we cannot honor the original 25-cent cover price.



── INTERNATIONAL RADIO STATIONS GUIDE—BP255 -\$9.95

Provides the casual listener, amateur radio DXer and the professional radio monitor with an essential reference work designed as a guide for listening tothe complex radio bands. Includes coverage on Listening to Shortwave Radio, ITU Country Codes, Worldwide Radio Stations, European Long Wave and Medium Wave Stations, Broadcasts in English and more.



How to Use Op Amps

MOW TO USE OP AMPS -BP88--\$5.95

The engineer's best friend is the op amp. This basic building block is found in many circuits, analog and digital alike. The op amp finds many useful purposes such as: oscillators, inverters, isolators, high- and low-filters, notch and band-pass filters, noise generator, power supplies, audio, MIDI, and much more. Prepared as a designer's guide, some limited math is used, however engineers and hobbvists alike find it a useful text for their design needs.



☐ WIRELESS & **ELECTRICAL CYCLOPEDIA** -ETT1-\$5.75

A slice of history. This early electronics catalog was issued in 1918. It consists of 176 pages that document the early history of electricity, radio and electronics. It was the "bible" of the electrical experimenter of the period. Take a look at history and see how far we have come. And by the way, don't try to order any of the radio parts and receivers shown, it's very unlikely that it will be available

Number of books ordered

ELECTRONIC TECHNOLOGY TODAY INC.

P.O. BOX 240, Massapequa, NY 11762-0240

Address State ___

SHIPPING CHARGES IN HEA AND CANADA

\$0.01 to \$5.00	\$2.00
\$5.01 to \$10.00	\$3.00
\$10.01 to 20.00	\$4.00
\$20.01 to 30.00	\$5.00
\$30.01 to 40.00	\$6.00
\$40.01 to 50.00	\$7.00
\$50.01 and above	

SORRY No orders accepted outside of USA & Canada

Total price of merchandise Shipping (see chart) Subtotal Sales Tax (NYS only) Total Enclosed....

All payments must be in U.S. funds!

4pril 1997, Popular Electronics

AMAZING ELECTRONIC & SCIENTIFIC DEVICES

Lasers, Tesla, Ions, Anti-Gravity, Magnetics & More!

Plans • Ready-to-Use • Easy-to-Build Kits



Visible Beam Gas Lasers

Millions degree temp equiv. Illuminates low level clouds · Light Shows Window Listener · Optical Projects 12/115V

· Science Project LAS1KM 1 mw, low cost Kit \$69.50 LGU6K 2-3mw Kit. \$119.50 HNE70 5-7mw, ready to use \$299.50

lon Ray Gun Project Energy! Star Wars technology demonstrates weapons potential. IOG7K Kit/Plans\$99.50

4000 Voits 10ma High Voltage Module - Ready to use - for many projects from hoverboards to pyrotechnics. MINMAX4 While they last!

250KV Tesla Coil 10-14" of Explosive

Bolts of Lightning!

- Transmit Wireless Energy
- · Ion Motors
- · Anti-Gravity
- · Strange and bizarre pyrotechnical effects
- Many other experiments shown in detail

· Award winning science project! BTC3 Plans BTC3K Kit/Plans with coil .. \$299 50 BTC30 Assbid Ready to Use \$399.50 BTC4 Plans, 500KV unit ... \$20.00

Gravity

Generator Levitate an object! Great science fair project! GRA1 Plans GRA1K Power Supply Kit/Plans ... \$99.50 GRA10 Assbld Kit/Plans\$149.50 Includes text book on Anti-Gravity theory!

Talking" Plasma Globe

Telephone

Infinity Transmitter

Use tone phone anywhere in the world to:

· Monitor your premises - avoid break-ins

Access ongoing calls - longwinded kids

Control up to 8 appliances in your home!

· Re-direct costly toll calls from pay phones!

TELCON3 Plans (credit to purch) .. \$ 10.00

Line Grabber

Spectacular color, Pulsates to musi sounds!. 8-9", with intensity and sound controls. PLASMA1 Ready to Use . \$79.50

ATTENTION: Experimenters & Researchers!

Caution

can hear a

distant

whisper! BUG Mother

Nature!

Anti-Gravity, Rail & Coil Guns, Mass Warping, Levitation Research, Exploding Water, Propulsion Drivers Lattice Snapping, EMP etc. Loss-less Energy Charger with triggered spark switch. . Adjustable 500 to 3KV out

· Charges up to 25KJ · Programmable Output HEP1 Plans \$15.00 HEP1K Kit/Plans with 500J \$399.50

HEP10 Lab Assembled - to your spec's. Write, call or fax for price & delivery

HEP10 shown connected to potential rail gun system.

Solid State Tesla Coil

· Generate fiery electrical plasma discharge

· Powers light and objects without contact

· Experiment with electrical and mechanical fields. TCL5 Plans . \$8.00 TCL5K Kit/Plans 12VDC \$49.50

Electronic Hynotizer

Required Control their minds! Programmable audible and visual stimuli induces hypnotic trances. HYP2K Kit with Book \$39 95 EH2 Hypnosis Book & Plans ..

Pioneer a Futuristic Weapon!

Electric Gun prototype designed

in our lab - Join the research! Ballistic Velocities

· Handheld · Battery Operated Labelled as DANGEROUS Product

Experiment now before it is classified as a firearm! EGUN1 Plans \$20.00

(Must be 21 for purchase of hardware)

We can design and build high voltage systems - to your spec's!

Call or fax us with your requirements!



3 Mi Telephone Xmitter

- Tune-able 80-130 Mhz Undetectable · Only transmits when phone is used VWPM7K KIt/Plans.
- Extended 0 0 Play **Telephone Taping System**
- TAP30X Ready to Use

3 Mi Tracker Transmitter

- Tunable Output · Uses FM Radio
- Excellent Signal Beacon
- \$39.50 HOD1K Kit/Plans ..



Aim at window and listen to sounds from reflected light. CAUTION - Not for illegal \$10.00

use LWB3 Plans ... LWB3K Kit/Plans (reg's vid tripod) \$149.50 TELCON30 Ready to Use \$149.50 3 Mi Voice Transmitter

· Ultra-Sensitive Mike

TELCON3K Plans/Kit

- Crystal Clear
- Tunes 80-130 MHz
- FMV1K Kit/Plans .



\$99.50

"Drop-In" (Imi) Telephone Transmitter

Easily tunable over FM radio. Never needs batteryl #DROPIN Kit/Plans ..

MIND CONTROL!

MIND20 Assembled Unit

100 XX Places subjects under your control. Programmable audible & visual stimuli with biofeedback, Induces strange & bizarre halucinations without drugs. Caution - not FDA approved. MIND2 Plans \$15 00 MIND2K Kit and Plans . \$49.50

Long Range "Ultra-Ear"

20" dish uses satellite technology to capture distant sounds. PM5 Plans

\$ 8.00 PM5K KIt/Plans \$149.50 · Optional Wireless Retrofit transmits

captured sounds to an FM radio. WM5K Kit for Wireless Option \$29.50

FireBall Gun

Shoots flaming ball - two shot capacity. Great for special effects and remote fire starting. CAUTION REQUIRED! FIREBALL Plans (dangerous product), \$10.00

See In Total

DARKNESS!

 High Quality IR Night Vision Scope with IR illuminator. SD10 Ready to Use



High Quality Laser Pointer LAPN64 15mw equv, 2000'. \$39.50 LAPN61 50mw equv, 4000' \$84.50

1000' Potato Cannon Not a Toy! Uses electronic or piezo ignition. CAUTION REQUIRED! POT1 Plans (dangerous product) ... \$10.00

Parabolic Mic **Phasor Sonic Blast Pistol**

Rids areas of unwanted pests. Trains and conditions wild and domestic animals. Great for bams, attics, cellars, gardens. PPP1K Kit/Plans \$39.50

Shocker Force Field/ **Vehicle** Electrifier

Make hand and shock balls, shock wands and electrify objects. Great payback for those wiseguys!

SHK1K Easy to Assemble Kit \$19.50

Electric Charge Gun Life is Precious -

Stuns & immobilizes attackers 15 feet away! Check your state

laws for legality. More knockdown power than most handguns. No permanent Injury. ID coded.

(Creditable to purch)\$10.00 ECG10 Charge Gun, Ready to Use, includes FREE Stun Gun! \$249.50

STUN GUNS - sold separately: STUN100 100,000 Volts .. \$34.50

TUN200 200,000 Volts \$49.50

VISIT US ON THE WEB!

http://www.amazing1.com



Dept PEM-7, Box 716, Amherst, NH 03031 Phone: 603-673-4730 FAX: 603-672-5406 MC, VISA, COD, Checks accepted Please add \$5.00 S & H

CATALOG! FREE with Order or send \$1 P&H

24 Hour Phone 800-221-1705 Orders Only Please!

Whether you're servicing in the lab or in the field, your success depends as much on your choice of test accessories as it does on the accuracy of your instruments. That's why professionals all over the world put their trust in Tenma. From test equipment to test accessories, Tenma products offer the performance and dependability professionals demand.

The new line of Tenma test accessories comply with IEC1010 international standards and are designed with the safety of the user in mind. So whether its design or repair, rely cn Tenma to get the job done.



SMD Surface Mount Tweezer Set

#76-001 Reg. \$16.95

SALE

Announcina!

MCM Electronics Is now ISO9002 Certified.




Certificate No. RS#3

Basic Test Accessory Kit

#76-081 Reg.\$27

SALE

you must supply this code: To get these discounts,



Deluxe Test Accessory Kit #76-032 Reg.\$53

SALE

Same Day Shipping!

In stock orders received by 5:00p.m. (YOUR TIME), are shipped the same day from distribution centers near Reno, NV and Dayton, OH.

Prices effective from February 17, through March 29, 1997



Authorized

Panasonic

Quasar/Technics Orlginal Parts Distributor

REAL SE Premier Distributor

To order or receive a FREE catalog, Call...

Hours: M~F 7 a.m.~9 p.m., Sal 9 a.m.~6 p.m., EST.



MCM ELECTRONICS®

650 CONGRESS PARK DR. CENTERVILLE, OH 45459

A PREMIER FARNELL Company

CODE:POP39



DMM 89 \$179.00 Most Advanced DMM

-80.7 to 81.4 dBm with 4Ω-1200Ω 20 reference impedances True RMS Frequency counter: 100 Hz -10MHz

Capacitance: 5nF-50mF Measure AC volt to 20kHz 5000 counts, 0.1% basic accuracy Auto/manual range, fast bar graph Min/Max/Ave/DH/Relative/Zoom Auto power off

Splash proof Volt, amp, ohm, logic, diode, continuity Ruggerdized case Rubber holster included



DMM A91 \$49.95 NOW \$39.00

Plus Free Case Solar Cell Powered

Large Display

Diode, Continuity Volt, Amp, Ohm Data Hold Auto power off 7 functions, 19 ranges 3.5 Digit, 0.6% accuracy Auto/Manual ranging Student & hobbyist's favor



DMM 20 \$74.95

Inductance: 2mH-20H Capacitance:2nF-200uF Resistance:200-200MΩ Resistance 200-200MΩ Frequency: 2ld-lz-20M-lz 3.5 Digit, 0.5% accuracy DC/AC Current and Volts Transistor hFE, diode est Continuity, Duty % Peak hold/Max Ruggerdized case Rubber holster \$8:00

Full line of DMMs economy, compact, ruggerdized, solar cell, automotive, heavy duty, industrial, electrical starts from \$19.95 Fluke 12 \$84.95 Holster C-10 10 Fluke 70 II \$75.95 Fluke 73 II \$97.50 Fluke 75 II \$129 Holster C70 \$16 Fluke 77 II \$155 Fluke 79 II \$175 Fluke 29 II \$175 Fluke 76 \$175 Fluke 87 \$287

Fluke Multimeter

Fluke 867 \$1199 Scope Meter Fluke 97 \$1785 Fluke 105 \$2799



LCR Meter 131D \$229.95

Most Advanced LCR

Dual display: L/Q or C/D Inductance: 10mH-10,000H Capacitance:10nF-10mF Resistance:10Ω-10MΩ Auto/manual range Dissipation factor & Q factor Serial & parallel mode Relative mode for comparison and to remove parasitics Statistics, tolerance, Best for design, incoming

testing & production

test probe \$25.00



LCR Meter 814 \$189.95

Best Resolution LCR

Inductance: 200uH-200H Capacitance: 200pF-20,000uF Resistance: 2Ω-20MΩ Resolution of 0.10F, 0.1pF, and 1mΩ are useful for high frequency

and SMD Dissipation factor indicates leakage in capacitor and Q factor in inductor Zero adjustment to reduce parasitics Best for high frequency RF SMD and chip component test probe

Padded deluxe case \$6.00



Frequency Counter FC-1200 \$129.95

Frequency:10Hz-1,25GHz Display: 8 digit LCD Penod: 0.1us-0.1s Records Max/Mir/Average Data hold, relative mode Telescoping antenna \$8.00 Deluxe case \$5.00

Also Avallable:

AC/DC clamp meter, Light meter, AC/DC clamp meter, Light meter, Thermometer, pH meter, High voltage Probe, Digital Caliper, Anemometer, Electronic scale, Force Cauge, Tachometer, Stroboscope, Hurnidity & EMF adapter, Sound level meter, Frequency counter, SWR/field strength/power meter, Dip meter



20 MHz Oscilloscope with Delay Sweep PS-205

Dual Trace, Component test, 6" CRT, X-Y Operation, TV Sync. Z-Modulation, CH2 Output, Graticule Illum, 2 probes each has x1,x10 switch. Best price with delay sweep,

PS-200 20 MHz DUAL TRACE PS-400 AD MHZ DUAL TRACE \$404.05 PS-405 40 MHz DELAY SWEEP \$569.95 60 MHz DELAY SWEEP \$769.95 PS-1000 100 MHz DUAL TRACE \$999.95

Scope Probe: 60MHz x1, x10 \$15, 100MHz x1, x10 \$22 250MHz x1, x10 \$29, 250MHz x100 \$39

Digital Storage Scope DS-303 30MHz, 20M Sample/sec \$849.95

DS-303P w/ RS-232 interface \$1,049.96

Switchable between digital and analog modes 2 K word per channel storage

8 bit vertical resolution (25 Lerel/div) Expanded Timebase 10ms/div - 0.5 s/div

Refresh, Roll, Save all , Save CH2, Pre-Trig

Plotter control



DC Power Supply PS-303

\$159.00

0-30 VDC , 0-3A output Constant voltage & constant current mode 0.02% + 2mV line regulation 0.02% + 3mV load regulation
1 mVrms noise and ripple
Short circuit and overload protected PS-8200 with digital vollmeter \$179,00 Also available: 30V/5A, 60V/3A, 60V/5A 16V/10A, 30V/10A



DC Power Supply Triple Output PS-8202 \$499.95

Two 0-30 VDC , 0-3A outputs One fixed 5VDC, 3A output Capable of independent or tracking operation Constant voltage and constant current mode Four digital meters for volt and current display Excellent regulation and low ripple Short circuit and overload protected Also available: 30V/5A triple output \$549.9 Dual tracking 30V/3A, 30V/5A, 60V/3A, 60V/5A \$549.95



RF Signal Generator SG-4160B \$124.95

100 kHz-150MHz sinewave in 6

ranges RF Output 100mVrms to 35 MHz Internal 1kHz. External 50Hz-20kHz

AM modulation Audio output 1 kHz, 1 Vrms Output Impedance: 50 Ohm Size: 5.9"H x 9.8"W x 8.1"D

RF Signal Generator Counter SG-4162AD \$229,95

Generates RF signal same as SG-4180R

6 digit frequency counter 1Hz -150 MHz for internal and external source Sensitivity <50mV

Audio Generator AG-2601A \$124.95

10Hz - 1MHz in 5 ranges Output: 0-8Vrms sinewave

0-10Vp-p squarewave Synchronization: ±3% of oscillation frequency per Vrms Output distortion:

0.05% 500Hz - 50kHz 0.5 % 50Hz - 500kHz Output impedance: 600 ohm

Audio Generator/Counter AG-2603AD \$229.95

Generates audio signal same as AG- 2601A

digit frequency counter 10Hz-150MHz for internal and external sources Sensitivity <50mV

Function Generator FG-2100A \$169.95

0.2 Hz -2 MHz in 7 ranges Sine/square/triangle/pulse/ramp Output: 5mV-20Vp-p 1% distortion, DC offset ± 10V VCF: 0-10V control freq. to 1000:1

Function Gen./Counter FG-2102AD \$229.95

Generates signal same as FG-2100A Frequency counter 4 digits Feature TTL and CMOS output

Sweep Function Gen./Counter \$329.95

0.5Hz to 5 MHz in 7 ranges Sweep:Linear10:1/Log 10:1 20ms-2s **AM Modulation**

Gated Burst, Voltage Control Gener. Generator Control Voltage & 6 digit counter 1Hz-10MHz for internal & external sources

1 YEAR PARTS AND LABOR WARRANTY

ALFA ELECTRONICS

P.O. BOX 8089, Princeton, NJ 08543-8089

(800) 526-2532/(609) 897-1135 FAX:(609) 897-0206

CALL / WRITE / FAX FOR FREE CATALOG

Visa, Master Card. American Express, COD, Purchase Order Welcome

CIRCLE 26 ON FREE INFORMATION CARD

EPROMS (24,28,32 & 40 PIN*)+27C AND 25XX 1702*,2708, TM\$2716*,32,32A,64,64A,128,128A 256,512,513,011,010,101,1001,1000,1024,210,020 2205, 212, 313,011,010,1001,1001,1000,1024,210,020
2001,220,20048,4001/2,040,080,240,4096,68764/66

FLASH EPROMS 28F256, 28F512, 28F010
28F020,29C257,29C010,29C040,29F010,29F040
EEPROMS & NVRAMS (18,24 & 28 PIN+CXX)
2210, 2212, 2804, 2816, 2816A, 2817, 2864, 2865
28256, 28C010, DS1220, DS1225, DS1230

ADAPTER REQUIRED - DIAGRAMS INCLUDED

SOFTWARE READ, VERIFY, PROGRAM, COPY DISK FILE LOAD/SAVE, CHECKSUM, FULL SCREEN BUFFER EDITOR W/20 COMMANDS READS HEX, S-RECORD AND BINARY FILES FAST-DEVICES PROGRAM IN UNDER 20 SEC RUGGED (9"X6"X3")ENCLOSURE W/HANDLE MADE IN USA - 1 YEAR WARRANTY



SYSTEM INCLUDES: PROGRAMMING UNIT PRINTER PORT CABLE POWER PACK, MANUAL AND SOFTWARE

\$5.00 C.O.D. VISA/MASTERCARD

ANDROMEDA RESEARCH, P.O. BOX 222, MILFORD, OH 45150 (513) 831-9708 FAX (513) 831-7562

Learn MICROCONTROLLERS **EMBEDDED SYSTEMS and** PROGRAMMING...

with the AES learning system/ embedded control system. Extensive manuals guide you through your development project. All programming and hardware details explained. Complete schematics. Learn to program the LCD, keypad digital, analog, and serial I/O. for your applications.

THREE MODELS AVAILABLE. Choose from an Intel 8051, Intel 8088, or Motorola 68HC11 based system. All models come with:

•32K Byte ROM, 32K Byte RAM • 2 by 16 Liquid Crystal Display • 4 *32K Byte ROM, 32K Byte RAM *2 by 16 Liquid Crystain Display *4 by 5 Keypad * Digital, Analog, and Serial I/O * Interrupts, timers, chip-selects *26 pin expansion connector * Bailt-in Logic Probe * Power Supply (can also be battery operated) * Fowerful ROM MONITOR to help you program * Connects to your PC for programming or data logging (cable included) * Assembly, BASIC, and C programming(varies with model) · Program disks with Cross Assembler and many, well documented, program examples • User's Manuals: cover all details(over 500 pages) • Completely assembled and ready to use • Source code for all drivers and MONITOR • Optional Text Book

Everything you need. From \$279. Money Back Guarantee

Call for Free Info Pack, or see WEB at http://www.aesmicro.com 714-550-8094.FAX 714-550-9941



Call 1-800 -730-3232

AES 970 W. 17TH STREET, SANTA ANA, CA 92706, USA

The Pocket Programmer



\$129.95 The portable programmer that uses the printer port of your PC instead of a internal card.

Easy to use software that programs E(E)prom, Flash & Dallas Ram. 27(C)/ 28(C)(F)/29(C)(F)/25 series from 16K to 8 Megabit with a 32 pin socket. Adapters available for MCU's 874X, 875X, Pic, 40-Pin X 16 & Serial Eprom's, PLCC, 5-Gang and Eprom Emulator to 32K X 8

Same Name, Address & Phone # for 13 Years.... Isn't it Amazing?

Intronics, Inc.

Box 13723 / 612 Newton St. Edwardsville, KS 66113 Add \$4.75 COD

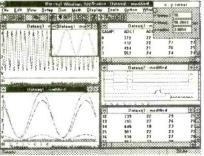
Tel. (913) 422-2094 Add \$4 NO Shipping

Fax (913) 441-1623 Visa / Master Charge

PORTABLE DATA **ACQUISITION FOR** WINDOWS



- NO External Pwr Required, Uses Parallel Port
- 8 Analog Inputs, 8 Dig, 6 Dig Out
- · Fully Featured Analysis S/W Included
- 10 Bit or 12 Bit Versions, Starting at \$99.95



Base2 Computer Corp.

P.O. Box 950, Pasadena, CA 91102 818-583-5525



EMP-20 MEGAMAX MEGAMAX4 SIMM/SIP TESTER EMUPA

CALL ADVANTECH LABTOOL 599 EETOOLS SIMMAX 629 ICE TECH MICROLV 650 EETOOLS ALLMAX + 409 EETOOLS MEGAMAX 509 EETOOLS MEGAMAX4 369 XELTEK SUPERPRO II 409 XELTEK SUPERPRO II P 249 XELTEX SUPERPRO L 165 XELTEK ROMMASTER II 479 MOD-MCT-EMUPA 739 STAG ORBIT-32

795 CHROMA SIMM/SIP 359 MOD-MCT-EMUPA/R 279 MOD-MCT-EMUP/R 49 EPROM 1G TO 512K 69 EPROM 1G TO 1MEG 99 FPROM 4G TO 1 MEG 199 EPROM 16G TO 1 MEG 89 EPROM 1G TO 8MEG 129 EPROM 4G TO 8MEG

250 EPROM 8G TO 8MEG



General Device Instruments Sales 408-241-7376 Fax 241-6375 BBS 983-1234

Web www.generaldevice.com E-Mail icdevice@best.com

Be a computer i repair expert!

Accredited, career-level home study course. You'll learn all about repairing, troubleshooting, installing, servicing, and up-grading PCs. Increase your value as an employee or open your own business. Send or call 24 hours a day for free career literature.



Call 800-223-4542 i

Address	Phone ()
City/State_	Zip
The	School of PC Repair
	COCE Postuall Pond PCDI

Dept. JJE341, Atlanta, Georgia 30328

http://www.loop.com/~base2

75

WORLD'S SMALLEST

Wireless Video Transmitters

Used by hundreds of hobbyists and professionals alike in R/C models, Robots, Surveillance Video, movie Special Effects, and Law Enforcement.

"... previously, I used expensive wireless units from Pelco, MVP, and Supercircuits. Nothing approaches the VidLinks in power, picture quality, size, and value. Thank you." R. Leslie, CCTV Installer, NY. "The best... Incredible color, resolution... very easy to use... cool." P. Davis, Movie Props, CA.

Actual Size!!!



Live Remote Video From \$99.00

- Full 100 mW RF Power. Range 500ft. to 1/2mile Crystal Controlled
 - High-Resolution Full Color/ B&W video ●
- Fully epoxy encased- no exposed components
 Fully assembled- only two wires to attach
 MONEY BACK GUARANTEE.

VidLink 100: 100mW Power- upto 1/4 Mile \$199.00 New! High-Power!
VidLink 15: 15mW Power- upto 150 Feet \$99.00 New! Low Price- Same Size!
Covert Camera: 1 1/4" sq. Pinhole Lens \$169.00 Pro Grade Japanese Quality!

*** Audio Module Now Available. Call. ***
Check/MO, COD +\$5.00, S&H \$5.50

AEGIS RESEARCH #671-1225 E. Sunset Dr. Bellingham, WA 98226-3529 USA

1-604-224-0416

Visit our virtual catalog on the INTERNET at: http://www.lynx.bc.ca/virtualspy



CABLE TV

Converters & Descramblers

Compatible with

Jerrold, Scientific Atlanta, Pioneer, Oak, & Hamlin

Equipment

BRAND NEW!

6-MONTH GUARANTEE

LOWEST PRICES

Volume Control & Parental Lockout Available

Greenleaf Electronics 1-800-742-2567

NO ILLINOIS SALES

It is not the intent of Greenleaf Electronics to defraud any pay television operator and we will not assist any company or individual in doing the same.



1000KHz to 1.00GHz Spectrum Analyzer System Up to 500MHz Span. Two bands.

All the advantages of a Spectrum Analyzer at a very affordable price. Great for interference and signal hunting. RS232 connect for logging signals to disk. Real time display sweep outputs on any X,Y scope. Variable span and sweep rate. Marker function and selectable bandwidth. Demods in AM/NFM/WFM plus BFO for CW/SSB modes. For instant information use our fax back service at 317 849 8683, #405. Or, email Scanns@www.acecoms.com . http://www.acecomms.com/Scanns.












Order Line: 1 888 445 7717 10707 E. 106th, Fishers, IN 46038 International: 317 842 7115

107 E. 106th, Fishers, IN 46038 International: 317 842 711: Fax 317 849 8794 Email: Scanns@www.acecomms.com

DALBANI



\$20 MINIMUM ORDER CALL NOW FOR YOUR 232 PAGE FREE CATALOG 1-800-325-2264

HOT PRICES ON POPULAR SEMI'S

Order N°	Brand	Min	Price	
BU-208	TESLA	10	\$1.49	
BU-208/O	TOSHIBA	1	4.50	
2N-3055	TESLA	10	0.60	
2N-3773	TESLA	5	1.20	
2SD-1398	SANYO	10	1.49	
2SD-1650	SANYO	. 5	1.69	
STRD-1005	SANKEN	1	4.15	
STR-30130	SANKEN	- 1	2.66	
STRS-6301	SANKEN	- 1	8.50	
TA-7777N	TOSHIBA	1	6.96	
TDA-2005	SGS	5	1.49	



CODE PE96 PLEASE MENTION WHEN ORDERING

Items are subject to availability. Prices are subject to change without any prior notice

FLYBACK TRANSFORMERS



Replaces GOLDSTAR 154-074R ORDER № 63-0189

UNIQUE REALTIME **OSCILLOSCOPE BUILT-IN FUNCTION GENERATOR**

Order Nº 50-820



1 MHZ FUNCTION GENERATOR

Features

· Wider than specified

frequency response • High deflection factor of 1mV/div. Wide dynamic range up to 30MHz without form distortion • Algebric sum of CH1 and CH2 • Low drift with compensation circuit • Superb trigger sensitivity • Maximum sweep rate of video signals with internal TV sync. separator • Jittless trigger circuitry • CH1 signal output terminal available • Variable trigger hold-off • High precision X-Y phase difference measurement up to 50kHz • Built-in function generator with BNC output of 50Ω and TTL • Three kinds of waveform are available with 50Ω output • Flat output waveform frequency up to 1MHz

Manuf # OS-9020G

20MHz 2-CH DUAL TRACE

Specifications:

Vertical deflection: • Bandwidth :DC coupled (DC to 20MHz normal), AC coupled: (10Hz to 20MHz normal) • Deflection factor: 5mV/dlv to 5V/ div in 10 calibrated steps of 1-2-5 sequence • Rise time: 17.5nS or less Horizantal deflection: • Time Base A: 0.2µs to 0.2S/div in 19 calibrated steps.1-2-5 sequence • Uncalibrated continuous control between steps of at least 1: 2.5.

DIGITAL MULTIMETERS

· Overload protect 1000VDC or peak AC on all other ranges

· Input impedance 10M Ohm on

all ranges . Base accuracy range ± 0.5 % to ± 1.0 % • Resistance

200Ω, 2K, 20K, 200K, 2M, 20M

· Audible continuity response

lower than 50Q • DC Voltage


200mV, 2V, 20V, 200V, 1000V

AC Voltage 200mV, 2V, 20V,

Digital

NEW!

TUN-O-WASH® ORDER Nº 30-0100



Fast drying electronics grade cleaner for tuners, controls and PC boards.

TUN-O-WASH is excellent cleaner and degreaser for tuners, controllers and PC boards.

. Designed for cleaning and degreasing consumer electronics . Cleans in one step, no rinsing required . Contains no ozone depleting compounds . CFC and HCFC free

· Hex key set · Fitted vlnyl · Soft zippered case

· 3 Reverseable screwdrivers (Small-Flat-Philips)

- · Not for use on energized equipment
- 12.5 Oz aerosol (12 cans per case)

VCR ALIGNMENTTOOL KIT

Dimensions: 91/2"(W) X 121/4"(L)

• 7 Assorted head & guide aligners

ORDER # 50-888

The most popular

VCR Head puller

· Micro screwdriver

· Retaining ring

· Spring hook

remover



ORDER Nº 50-815

200V, 700V

LOGIC Probe ORDER Nº 51-1015

- · Length: 8 inches
- Range: 4.5 To 15 VDC
- · Includes Test Leads · Compatible With TTL.DTL.RTL,HTL,CMOS, NMOS Logic

SOLDER ROLL

- 1 LB Spool
- 370 deg F melting point
- · Fastest solder
- · Alloy 60/40, tin lead, non corrosive flux, Diam. 1.2mm

ORDER Nº 51-1005



DALCO

COLOR CODED * LEADS HEAVY DUTY ORDER Nº 56-500

- 11" Long Wire Lead
- Insulated 11/2" Alligator Clips
- 20 Gauge Wire Size 10 Leads · BLACK, GREEN, RED, YELLOW, WHITE

SOLDER WICK

- · Solder Remover
- Length 5 Feet

ORDER Nº 51-1050



TEMPERATURE CONTROLLED \$64.00

Adjustable Temp.: 300°F - 790°F - 150°C - 480°C

· Grounded Tip for Soldering

SOLDERING STATION

- Static Sensitive Devices, Heater Aid
- · Led Power Temperature Indicator
- Overheat Protection W/ Temperature Control
- · Auxiliary Grounded Terminal
- · Comes in digital LED display
- · 48 Watts soldering iron

ORDER Nº 51-1035



Universal Audio/video Remote ORDER Nº 82-1055

· Controls basic functions of TV, VCR, cable box, and CD or laser player • Ergonomic design! Main buttons are in line with natural thumb motion . Two-minute memory allows time to replace batteries without reprogramming • Programming reminder sticker inside battery compartment • Sleep time for 60, 30, or 15 minutes(according to your TV) . Set key recessed to prevent accidental deprogramming Spanish Instruction included, . Requires four AAA Batteries (not included)

MAGNAVOX

Smart, Very smart

· Cable (11 brands)

· VCR (68 brands)

· TV (77 brands) · Compact disc and

Laser Disc (94 brands)

4225 N.W. 72nd AVE MIAMI, FLORIDA 33166 TEL: (305) 716-1016 FAX: (305) 594-6588

email:sales@telulex.com

(415) 938-0240

Fax: (415) 938-024 2455 Middlefield Way

S, Mountain View, Ca.

NSA

C.O.D.

http://www.telulex.com.

Felulex Inc.

Call, email, or fax us for your free information kit. Visit us on the web for specs and application

you can download new instrument functions to Flash memory, you can ensure

be performed using an internally generated or externally applied signal.

just not offered on any other signal source such as DTMF Detection and Power Level Measurement. And because

You also get signal analysis functions that

of which car

are

that your SG-100 will never become





608-643-8599 • FAX 608-643-6754

846 SEVENTEENTH STREET • PRAIRIE DU SAC, WISCONSIN 53578 CIRCLE 47 ON FREE INFORMATION CARD



SYNTHESIZED



Internal/External AM Linear/Log Sweep DTMF Detection Burst

DC-20 MHz, .1 Hz resolution, DC offset DTMF Generation **Dualtone Generation**

Internal/External FSK



The SG-100 gives you clean .1 Hz synthesized precision and a wide diversity of modulation functions all

* ATTENTION CABLE VIEWERS *

CABLE VIEWERS. . . get back to your BASIC Cable Needs



Call 800-577-8775

For information regarding all of your BASIC cable needs.

- 5 GOOD REASONS TO BUY OUR FAR SUPERIOR PRODUCT
- PRICE
- **EFFICIENT SALES AND SERVICE**
- **WE SPECIALIZE IN 5, 10 LOT PRICING**
- ALL FUNCTIONS (COMPATIBLE WITH ALL MAJOR BRANDS)
- * ANY SIZE ORDER FILLED WITH SAME DAY SHIPPING

We handle NEW equipment ONLY - Don't trust last year's OBSOLETE and UNSOLD stock! COMPETITIVE PRICING—DEALERS WELCOME

HOURS: Monday-Saturday 9-5 C.S.T.

It is not the intent of B.E.S.W. to defraud any pay television operator an we will not assist any company or individual in doring the sa Refer to sales personnel for specifications

CORPORATION

P.O. Box 8180 Bartlett, IL 60103 800-577-8775

lesign/build/modify/repair/consult on any device / system / process / project elec-tronic / computer / mechanical / optical (eg. phone/auto/security/Radionic/lab/energy/ HV/EM/RF/radar/ultrasonic/IR/UV/ commo) for business and personal/invention needs. Describe & include nonrefundable \$30 pre-engineering fee. Time & cost estimates sent in 7-10 days. Confidentiality guaranteed!

OFF-THE-SHELF HARD

ystems # Data Card ★RF/EM/µWave/Radar/Ultrasonic/IR/ Light/Sound Detectors/Xmitters/Jammers/ Blasters ★ Security/Surveillance ★ EM Weapon Diasters # Security/Surveilance # Em Weapoin Countermeasures # Neurophone/Rife/Crystal Radionics # Bug & Tap Detectors/Blasters # Lineman's Handsets # Phone Color Boxes # Voice Disguisers # ESS Infinity Devices # DTMF Decoders # Child Finder # Panic Button ★ Slot Machine Masters ★ Subliminal Mixer/ Amps (Ultrasonic/Infrasonic) * TENS * Hearing Assistors * Electronic Dowsers *Shriek Modules ★ Ghost Detectors ★ Vortex Generators ★ Alien Brainblasters ★ 6th Sense Communicators ★ More! Order Catalog Today!!

AUTOMATIC TELLER ACHINES

ATM crimes, abuses, vulnerabilities and defeats exposed! adjustes and defeats exposed:
100+ methods detailed, include:
Physical, Reg. E, cipher, PIN compromise, card
counterfeiting, magnetic stripe, false front,
TEMPEST, Van Eck, tapping, spoofing, inside
job, super-cool, vibration, pulse, high voltageothers. Case histories, law, countermeasures,
detailed security checklist labeled. detailed security checklist, labeled internal photos, figures. ATMs contain up to \$250,000 in cash!

PAGER (BEEPER) 39 MANUAL

der Describes in detail how Pagers work, different types and uses, frequencies, advantages over and uses with cellphones, and tips and tricks. How Pagers are hacked and countermeasures. Includes plans for a Personal Pocket Paging System (xmitter and receiver).

HACKING FAX MACHINES

Describes in detail how Fax Machines are hacked and countermeasures. Includes G3 Fax protocols, commo param-

eters, compression algorithms, Class 1 & Class 2 commands, Spy Fax Switcher, Fax Servers, FODs/FOCs, and Makeup/Terminating Codes. And insights into designing Fax interception devices and modifying existing Faxes into Stealth Faxes. Eye-popping and invaluable!

HACKING

PBXs are hacked to the tune o about \$8 Billion/yr! Hacking" exposes all issues relating to PBX hacking, including countermeasures. This manual was featured in Forbes Magazine! Shocking!

VOICE MAIL HACKING

Exposes how Voice Mail Box systems are used and specific ways they are hacked Includes ASPEN, MESSAGE
CENTER, BIX, GENESIS, RSVP,
CENTAGRAM, EZ, AUDIX, SYDNEY, PHONE MAIL, CINDY, SPERRY LINK, etc. A must for all users, hackers, and security personnel!

100 OFF O-ders Over 100!

NOT FOUND IN BOOKSTORES!

Alamogordo, NM 88311

ORDER TODAY! 505-439-1776

Fax: 505-434-0234 (ORDERS ONLY)

Fop Secret Homepage: users.aol.com/wizguru/hi-tech.html

Established in 1971. Featured on CBS "60 Minutes," Forbes, New York Times. Add \$5 total S/H (US, Canada). Sold for educational purposes only. Postal M.O. is fastest. VISA, MC OK. COD (\$49-\$999), add \$6 Postal M.O. is fastest.

•

"60 MINUTES"! How devices As reported on can slow down (even stop) watt-hour meters while loads draw full power! Device plugs into one outlet and normal loads into other outlets. Describes meter creep, overload droop, etc. Plans!

THE I.G. MANUAL: External magnetic ways (applied to meter) to slow down and stop power meters while drawing full loads. Plans. \$25.

FW-HR METERS: How watt-hour meters work, calibration, error modes (nany), ANSI Standards, etc. Demand and Polyphase Meters. Experimental results to slow and stop meters by others. A real eye-opener! \$25.

Special! All 3 (above), Only \$59!

BEYOND PHONE COLOR BOXES

HACKING

ENSWERING MACHINES

All the known ways

znswering machines are hacked to listen to

Hone

Lozens of PCB's scribed - many circuits. Plus Call Forwarding, | Conferencing, Phreak 370 33X = History, Glossary, Diverters, Extenders, Loops, REMOBS, Bridging Heads & Cans, Optocom, 3rd Party and many other non-box methods - more! \$29.



MIND CONTROL

CONTROL and ultrasonic mind control technologies especially implants! Many more lies published than facts. Secret agents are often used for reporting back to covert organizations. Learn shocking truth about this bizarre phenomenal \$39.

10000

UNDER ATTACK!

NDER Electromagnetic ATTAC weapon attacks cause cancer, birth defects, and profound psy-chological and neurological dis-

orders! This manual includes actual cases of EM attacks (we investigated)! Includes how to tell if you are under an EM attack, and specific countermea-sures. Much more! Shocking! \$29.

PHREAKING CALLER ID & ANI

and erase messages, and to convert them into mini-

WMBs. Plus countermeasures - protect yourself from hackers/thieves! \$29.

Details on how they lective ways of defeat-

ing Caller ID, ANI, '69,
'57, Call Blocking, '67 etc. Also
describes Caller ID, Orange, Beige,
Cheese & CF Boxes, ESS, SS7, E-911, various Class services, CN/A, Non Pub DA, CAMA, DNR, 800-ECR, Diverters, LD Extenders, Centrex - much more! \$29. Extenders, Centrex - much more!

CELLULAR AND **CORDLESS MODS**

losive we can't even tell you what its about! See our Catalog for our infamous cellphone mod guide detailed, comprehensive, covers most makes - 10 times more info than any competitors' manual!

HACKER FILES

Compilation of 100s of the best eye-popping articles written by top hackers/phreakers. ASCII text. Covers every major topic in hackerdom! On 3 HD PC Disks! \$49.

BY AN ORDER OF

THE MAGNITUDE The most comprehen sive, hard-hitting, hitech survival book ever written! Topics include

written: topics include electronic, computer, commo, chemis-try, weaponry, cryptography, energy, con-cealment, revenge, alarm, disguise & ID change. Designs, tactics & strategies to survive an increasingly dangerous and brutal world. Field-expedient use of technology in various threat and conflict environments and scenarios. \$49

THE ULTIMATE SUCCESS MANUAL

How to lie, cheat, steal, influence, and intimidate your way to success! Underpaid? Overworked?

Harassed? Manipulated? Forget job performance. This manual outlines what it really takes to make it to the top in today's corporate BS world! \$19

Net cons and related trauds now rake in \$2+Billion annually! Most are done with little fear of prosecution. Detailed + countermeasures



INTERNET TRACKING & TRACING

The Net is infected spammers, stalkers, scammers, infectors, and other wrongdoers who hide behind its ano-

nymity. Learn how to trace them down in this comprehensive, eye-popping manual!

COMPUTER PHREAKING

Describes in detail how com puters penetrate each other, and how VIRUSES, TROJAN HORSES, WORMS, etc are

implemented. Dozens of computer crime and abuse methods and countermeasures. Includes disk filled with hacker text files and utilities, and the legendary FLUSHOT+ protection system. Internet advice, password defeats, glossary - much more! Manual + PC Disk!

BEYOND VAN ECK \$29 PHREAKING

Eavesdropping on TV and computer video signals using an ordinary TV described in detail. Includes security in-

dustry reports. Range up to 1 KM.
Plans include both the Consumertronics and the original Top Secret Van Eck designs!

CREDIT CARD SCAMS

Completely describes every known means of credit card fraud and scams, + countermeasures. Protect yourself!



CONS & SCAMS \$34 Most comprehensive manual on C&S available! Details 100s, their many variations, and countermeasures!

STEALTH TECHNOLOGY \$29

Every known police radar error - stealth method and material used to minimize radar and laser reflections -tactic and strategy to fight speeding tickets!

THE PLACAK REPORT \$39

How to read and decrypt the magnetic flux-reversals on popular credit and debit card magnetic stripes. How to determine the decrypted PIN, PAN, bank number, dates, number of uses remaining. No hardware needed!

HIGH VOLTAGE DEVICES \$29
Many HV device plans: Stun Gun, Taser, Prod, Cane,
Flasher, Blaster, Zapper, Radar Jammer, Jacob's Ladder,
Fence Charger, Geiger Counter, Fish Stunner, much morel RADIONICS MANUAL \$29

Exciting electromagnetic therapeutic, diagnostic devices (mostly experimental). Descriptions, plans, availability.

ROCKET'S RED GLARE \$29 The most definite and comprehensive source on solid-pro-pellant survival and amateur rocketry! Many plans!

FREE! \$19 How you can get FREE money, jobs, land, housing, meals, medical care, equipment, merchandise, much more!

POLYGRAPH DEFEATS \$29 How anyone can tell "the truth" to a "lie detector". Many proven methods to beat the test, and what to avoid.





April 1997, Popular Electronics

EARN MORE MONEY!



No costly school. No commuting to class. The Original Home-Study course prepares you for the "FCC Commercial Radiotelephone License." This valuable license is your professional "ticket" to thousands of exciting jobs in Communications, Radio-TV, Microwave, Maritime, Radar, Avionics and more... even start your own business! You don't need a college degree to qualify, but you do need an FCC License.

No Need to Quit Your Job or Go To School This proven course is easy, fast and low cost! GUARANTEED PASS—You get your FCC License or money refunded. Send for FREE facts now. MAIL COUPON TODAY!

Or, Call 1-800-932-4268 Ext. 240

COMMAND PRODUCTIONS

FCC LICENSE TRAINING, Dept. 240 P.O. Box 2824, San Francisco, CA 94126 Please rush FREE details immediately!

NAME		
ADDRESS		
CITY	STATE Z	IP

CABLE BOX EXPRESS

CALL 1-888-561-4796


FOR ALL YOUR CABLE TV NEEDS

GET THE COMPLETE PICTURE

ORIGINAL EQUIPMENT TEST ACTIVATORS

FILTERS (97,106,108,110)

REPLACEMENTS FOR ALL SYSTEMS
HAVE MAKE AND MODEL NUMBER READY!



GUARANTEED LOW PRICE!

SAME DAY SHIPPING

CALL NOW 1-888-561-4796

1 YEAR WARRANTY ON ALL PRODUCTS

VOID WHERE PROHIBITED

Anyone implying theft will be denied assistance



Are you <u>overpaying</u> . . .
. . . your cable company?

You are if . . .



... you are <u>leasing their</u> equipment.

- Forest Electronics, Inc. offers a complete line of New Cable Decoders and Converters that are fully Compatible with your cable system.
- All systems come with: Remote Control, & Parental Guidance Feature. Volume Control is also available.
- All Equipment is fully guaranteed & comes with a 30 day money back option.

For More Information Call Us 24 Hours a Day At:

800-332-1996

FAX: 813-376-7801



QUALITY **PARTS**

FAST SHIPPING

DISCOUNT **PRICING**

CALL, WRITE, FAX or E-MAIL For A Free 64 Page CATALOG. Outside the U.S.A.

send \$2.00 postage.



PC MOUNT POWER RELAY 24 Vdc

Potter & Brumfield # T90N5D12-24 24 Vdc. 675 ohm coil. SPDT contacts rated 20 amps (N.O.), 10 amps (N.C.) @ 240 Vac. 1.15" X 0.09" X 0.65". PC terminals. UL and CSA listed. 00 each

CAT# RLY-55

10 for \$18.50 • 100 for \$150.00

SPECIAL PRICE! TWIST ON F-56 CONNECTOR

We recently made a large purchase of this twist-on co-ax connector for RG-6 cable.



Special pricing while the supply lasts. CAT #FTO-56R

100 for \$15.00 500 for \$50.00 1000 for \$70.00

S-VHS VIDEO CORD





4' cable with miniature 4 pin mini DIN plugs on both ends.

CAT# CB-363

\$300 each

10 for \$25.00 100 for \$150.00

"HI-8" VIDEO CASSETTE (USED)

SONY Hi-8 Top quality, metal particle 120 minute video cassettes. Used for a short time, then bulk-erased. Each cassette has its own plastic storage box. Satisfaction Guaranteed.



CAT # VCU-8

10 for \$28.00 • 100 for \$250.00

THE INSULTINATOR A Programmable Electronic Insult Machine with Thousands of Sayings

"You're A Completely Slobbering Greasy Dweeb!"

"You're a totally ugly gross boring nerd!"

"You're A Totally Freaky Wacky Bonehead!"

Hand-held voice synthesizer plays a variety of insults which can be altered by selecting various programming buttons. Even though no profanity is used, a major nationwide retailer rejected these as being too insulting for their customers. Wild green and black case with belt or pocket clip. Includes 3 AA batteries Attractive display package.

CAT# INS-5

case of 24 - \$4.50 each

POWERFUL NEODYMIUM. RARE EARTH MAGNETS

Aprox. 1.86" X 1.02" X 0.08" thick. CAT# MAG-26

50

25 for \$31.25 100 for \$100.00

RECHARGEABLE SEALED LEAD ACID BATTERIES

6 Volts 7 A/h Yuasa # NP7-6

5.95" X 1.3" X 3.7" 0.1875" gc connectors



CAT# GC-67

SECURITY ALERT SIGNALLING SYSTEM

Designed for the traveler to hang on the inside of a hotel door, the Datawave KL-1 Security Alert emits loud beeps and flashing lights when someone knocks or if someone tampers with the door. Ideal for hearing impaired, the four highbrightness LEDs are easy to see from far away. Can be switched for audible alarm with lights or lights only. Requires 3 AA batteries CAT # KL-1 (not included).



950 each

SMALL STEPPER MOTOR

Unipolar, two phase, 6 lead stepper motor. 53 ohm coil. Operates well on 12 Vdc. 15 degree per step. Motor body is 1" diameter X 0.5" 0.08" (2mm) diameter

shaft is 0.365" long. The shaft is covered with a threaded plastic sheath (0.25" dia X 0.75" long) which acts as a worm gear. This mechanism, if not required, is easily removable. Rectangular mounting bracket, 1.73" X 1.10".

CAT# SMT-21

10 for \$12.50

EDGEVIEW PANEL METER FS=1 MICROAMP

Beautifully constructed edgeview meter movement. 2.75" X 0.8" face. Scale is labeled "BEATS/MINUTE" and is calibrated from 50-150. It

can be easily removed or reversed to create a blank scale. The black bezel is 3.53" X 1.33" and can be adjusted or removed. 0.1' thick clear plexiclass case. Maximum case size behind mounting plane: 2.75" X 1.18" X 2.18". Solder lug terminals. \$5

CAT # MET-47

ORDER TOLL FREE

MAIL ORDERS TO: ALL ELECTRONICS CORP. P.O. BOX 567 VAN NUYS, CA 91408-0567

1-800-826

FAX (818) 781-2653 • INFO (818) 904-0524 INTERNET http://www.allcorp.com/ E-MAIL allcorp@allcorp.com



NO MINIMUM ORDER • All Orders Can Be Charged to Visa, Mastercard, American Express or Discover • Checks and Money Orders Accepted by Mail • Orders Delivered in the State of California must include California State Sates Tax • NO C.O.D • Shipping and Handling \$5.00 for the 48 Continental United States - ALL OTHERS including Alaska, Hawali, P.R. and Canada Must Pay Full Shipping • Quantities Limited • Prices Subject to change without notice.



MANUFACTURERS - We Purchase EXCESS INVENTORIES ... Call, Write, E-MAIL or Fax YOUR LIST.

S-232 Networkable

ISPLAY INCLUDED



NEW: RS-232 programmable 240x64 Graphic Display Module. Upload your BMP/GIF Image Files at 9600/19200 Baud. Complete Support for 30x8 and 40x8 Text. Documentation and QBasic Software Gets You Running FAST!!! Counts as 2 Devices on the NCD RS-232 Network, Combine up to 8 GDSPs on a Single Serial Line. GDSP Intro: \$279. Fully equipped: \$349.



8/16 Hobby Servo Controller Futaba-J Compatible, Infrared Receiver Included with SV16 upgrade. Perfect in all animatronic applications.

SV8 Kit \$79 Asm \$99 SV16 Upgd Kit \$39 Asm \$59



8-Relay Driver, includes 8 LED Status Lights, 12V Operation, Includes Infrared Receiver for Remote Operation, With Omron Mechanical Relays, Call for info on our 4-Relay Model. R85 (5A) Kit \$109 Asm \$139 R810 (10A) Kit \$129 Asm \$159

Includes Drivers in QBasic, Mac & Amiga Software Also Supported.

National Control Devices Contact Ryan Sheldon Phone: (404) 244-2432 FAX: (417) 646-8302 Include \$5 Shipping.

Visa/MC Accepted. NCD, Box 384, Osceola, MO 64776

High-Power DC Motor Controller, 9-12 Volt Operation for Motors Up to 4 Amps. Forward/Reverse 64 Speeds. With Infrared Receiver. Hexfet H-Bridge Driver stage. NCD-M1 Kit\$129 Asm\$159



Combination to Your

Audio/Video Switcher: 8 Inputs, 2 Outputs, Infrared LCD Display Driver for Dis-Controllable, Routes Any In- plays up to 40x2 (not inc). put to Any Output. 12-18 volt Two AUX outputs for Relay DC operation. For Low-Power & Light. Connect up to 16 (Line-Level) Signal Switching. | Displays per RS-232 port. AVS8 Kit \$129 Asm \$179



NCD-LCD Kit \$34 Asm \$44

Infrared Transceiver for Remote RS-232 Communication with 16 IR Controllable Devices. IRTR Kit \$39 Asm \$49 RSB Serial Booster Gives your RS-232 Port the Power It Needs to Drive 16 NCD Devices. RSB Kit \$29 Asm \$34 On-Line Catalog http://members.aol.com/ncdcat/index.html E-mail: ncdryan@aol.com

Cable TV

Descramblers • Converters





"Full Channel Viewing"

Movies * Fights * Events

Call Now - Save \$\$\$

One Year Warranty

Credit Cards

800-299-7985 QUALITY ELECTRONICS



serial cable, 32K of battery backed RAM and Assembler/Terminal software. EXPERIMENTS USING THE PRIMER INCLUDE:

Measuring Temperature

Upgrade includes: an RS232 serial port, a

- Using a Photocell to Detect Light Levels
- Making a Waveform Generator
- Constructing a Capacitance Meter
- Motor Speed Control Using Back EMF
- Interfacing and Controlling Stepper Motors
- Scanning Keypads and Writing to LCD/LED Displays
- Using the Primer as an EPROM Programmer

The PRIMER is only \$119.95 in kit form. The PRIMER Assembled & Tested is \$169.95. Please add \$5.00 for shipping within the U.S. Picture shown with upgrade option and optional heavy-duty keypad (\$29.95) installed.



BOX 2042. CARBONDALE. IL 62902 618-529-4525 Fax 457-0110 BBS 529-5708 1985 - 1996 OVER 10 YEARS OF SERVIC



ainbou Many of our kits are

available completely built!

Our TV filters eliminate

unwanted TV channels or

interference that alters both



WIRELESS FM MICROPHONE

Small but mighty this little jewel will out perform most units many times its price. It really stomps out a signal. The WM-2 kit is a buffered wireless

mike that operates from 80MHz to 120MHz FM, the frequency of any broadcast FM radio. Includes a mini-electret mike. 6 to 12v DC. SIZE: 1.25" x 1

WM2

KIT \$14.95



MICRO-MINIATURE PHONE TRANSMITTER

We haven't seen a smaller phone transmitter than the MMPT2 kit. Powered by the phone, it requires no battery. Transmits both sides of a

phone conversation to an FM radio up to a 1/4 mile away. Tunable from 88 to 108MHz FM. Attach it to one phone or add it to the line to pick up all incoming calls. The MMPT2 is undetectable if properly installed. Unit has surface mounted parts, you install the leaded parts. Size .45 "x .6"

MMPT2

кіт \$29.95



MICRO-MINIATURE WIRELESS MIKE So small you could hide this one

on some real bugs! It's the smallest we've ever seen. With it's super sensitive mike it transmits a whisper or a room of conversa-

tion to an FM radio, tunable from 88 to 108MHz FM. With a proper antenna it transmits about 1/2 mile. The kit is made with surface mounted parts, we have already mounted these parts. You install the leaded parts. Power requirement 6 to 12v DC. Size .35"x.9"

MMWM5

кіт \$34.95



STROBE LIGHT

Do you need an attention getter, warning light,or flashing light for model air-planes? Then this kit is for you. Use it as an emergency light for your auto,

radio tower, even use it on your bicycle. Has a variable flash rate. Power requirement 6 or 12v DC Size 3.5"x1.9"

ST-1

кіт \$11.95

FM STEREO TRANSMITTER



Own your own FM radio station. Any stereo signal you plug into the FMST-100 will be transmitted to any FM radio

tuneable from 76 to 108MHz FM. Transmit a wireless link through an auditorium, from your car to your camper, listen to your CD's while mowing the lawn, Play music on one channel sing on the other. Clarity is excellent, aprox. 40dB stereo separation. Length of antenna determines the distance of transmission. Complete with stereo input level controls & crystal for stereo separation. 9v battery operation. SIZE: 1.5" x 2.5" x 3"

FMST-100

Cabinet \$8.95 KIT \$29.95

TV NOTCH **FILTERS**

sound and video with a beep FOR CHANNELS 2 thru 22 ONLY

beep beep. Works on cable channels (2 thru 22) only. NOTE: All TV Filter Kits are

sold for educational purposes only. You must obtain permission from your local cable company before using these filters on your cable system.

DF-222

кіт \$14.95



This Manual contains schematics, parts lists & P.C. board layouts for many of the Rainbow Kits. Use your own parts to construct our kits.

KIT BOOK \$14.95

\$9.95 with the purchase of any kit.



INDUCTANCE METER

This is the kit everyone has been asking for. Turn your digital volt ohm meter into an inductance meter. It will read inductors 3uH to 7MH. Power requirement 9v DC. SIZE: 1.75" x 2.5"

IA-1 IA-1 CABINET

кіт \$14.95 \$8.95



DIGITAL THERMOMETER

The DT-3 kit will turn your digital volt ohm meter into an accurate digital thermometer with .1 degree resolution. Measure temperatures from -40° to 250F° remote sensor is 25" sq. and can be mounted many feet from the meter. Power requirement 9V DC. SIZE: 2" x 1.35" кіт \$8.95

DT-3



CAPACITANCE METER This kit will turn your digital volt meter into a capacitance meter. Turn that junk box of unmarked capacitors into a fortune of usable parts. Measure capacitors from <2.2pF to 2.2uF.Power requirement 9v DC. SIZE: 1.80" x 2"

CA-1

кіт \$12.95



TEMPERATURE GENIE

Ever lost frozen food because your freezer stopped? The TC-2 kit would have saved you money. An alarm activates when the temperature reaches

a critical point. Turn ceiling fans on automatically when it gets too hot. This kit gives you 100mA of output. SIZE: 2" x 1.4" Power requirement 6 to 15V DC.

If you want to switch more power see our Triac (TP-1) or Relay (RP-1) Power kit.

TC-2

кіт \$7.95



PHONE TRANSMITTER

Small but mighty, it fits anywhere. Phone line powered, never needs batteries. Transmits both sides of a phone conversation loud and clear, wireless, to any FM radio at

great distances. Variable tunes from 70MHz to 130MHz FM. You can also use it as a speaker phone. SIZE:1.25" x .6".

TEL-B1

KIT \$12.95



SUPER SNOOPER **BIG EAR**

Listen through walls, hear conversations across the room. Add a parabolic reflector and hear blocks away. The BIG EAR can be hidden about

anywhere. Makes an ultra sensitive intercom. Can be used as a 1.5W AMP. We supply a mini-electret mike in the kit. Power requirement 6 to 12v DC. SIZE:1.75"x 1"

AA-1

BUILT \$29.95

KIT \$10.95




RELAY POWER KIT

Increase the output of any kit from 100mA to 3 Amps If you need to switch more power, up to 300 Watts, with the Light Genie,

Temperature Genie, Timer or Vox kits, use the Relay Kit. We supply a two pole relay 1.5 Amps ea., tie both poles together and get 3 Amps. Size .75" x 2'

RP-1

KIT \$9.95



WIDE BAND PRE-AMP

Uses PCB and surface mount technology for better performance. Use for scan-

ners, HTs, Frequency counters, Satellite Receivers. It amplifies low-level (weak) signals. If the signal is extremely low, two amplifiers can be used in a series.

- 1MHz to 2.5 GHz 2.8dB NF
- 1dB compression=OdBm
- · Gain: 1MHz- 20dB to 2.5GHz-6dB • Power requirement: 12v @ 6Ma

WBA-6

KIT \$19.95



Please add sufficient postage First lb \$5.00 Canada \$7.00 Additional LB. Add \$1.00 US FUNDS ONLY We will accept telephone orders for Visa or Mastercard

Electronic Rainbow Ind., Inc. 6227 Coffman Rd. Indianapolis, IN 46268

RONIC CALL 317-291-7262 FAX 317-291-7269

INTERNET: www.rainbowkits.com

6N

Add \$4 Ship/Hand US & Canada

FREE CATALOG!





PO Box 421, Batavia, OH 45103

weedtech@iglou.com

Home Automation

Connects between a TW523 and an RS-232 serial port. Use your PC/Mac to receive and transmit all X-10 commands. Create your own program to control your home automation system, turning on/off automation system, turning on/orn any device plugged into an electrical outlet with response to time/date, other X-10 transmissions or any other computer Input stimull. \$38.50

Caller ID / RS-232

Connects between a telephone wall jack and an RS-232 serial port. Decodes the caller ID data sent over the phone line and sends it to your PC/Mac, in a pre-formatted ASCII character string. Create your own program to log the name, number, date, and time of all incoming calls. Block out unwanted callers to your BBS/modem. \$34.50

Telephone Call Restrictor

Connects to telephone wall jack. Disables all phones on the line if attempting to either: dial a number that has been stored In memory "Block" mode or, dial a number that has not been stored in memory "Allow" mode. Use touch-tone phone to enter telephone numbers into memory, and choose mode. Program from any phone on the line using your password. \$35.00

50 MHz Frequency Counter

Reads frequency from 1Hz to 50MHz and displays up to 7 digits on a 16x1 character LCD display. Auto-range feature provides floating decimal point and automatic placement of suffix (Hz, KHz, or MHz). Microcontroller based provides for very small parts count, only 2* x3* blg. \$48.50

Telephone Scrambler

Scrambles your voice before sending it over the telephone line. Prevent eavesdropping from an extension or tap. Connects between your telephone and wall lack. No modifications are required to your telephone. Full duplex operation. \$43.00

IR Remote Control Receiver

Learns and records the data patterns emitted by standard infrared remote controls used by TVs, VCRs, Stereos, etc. Lets you control all your electronic projects with your TV remote. Seven Individual I/O pins can be assigned to any button on your remote, and can be configured for either "toggle" or "momentary" action. \$32.00

RS-232 Digital I/O

Give your home-brewed PC/Mac programs a link to the outside world! 12 John Strain of the outside world! 12 I/O pins can be configured individually for input or output. Turn on/off relays, triacs, etc. Respond to button presses, switch changes, 4x4 matrix decoding with auto-debounce. Stack up to 16 units on the same serial port for a total of 192 I/O points. \$32.00

DTMF Decoder/Logger

Keep track of all numbers dialed or entered from any phone on your line. Connects to your telephone wall jack. Decodes all 18 touchtones and displays them on an LCD display. Holds the last 240 digits in a non-volatile memory. Scroll through and view all telephone numbers dialed, credit card numbers entered, etc. \$54.50

STARTING AT

OBOUTE WALCHING

ROUTE, MILL, DRILL, CARVE, ENGRAVE, PAINT IN WOOD, PLASTIC, VINYL, PC BOARD, & LIGHT METALS!

- 4 & 5 MOTOR GANTRY MILL CONFIGURATIONS
- PC COMPUTER CONTROLLED CNC/DNC
- IMPORT/ EXPORT FILES TO OTHER CADS
- AUTO-BACKLASH COMPENSATION
- PRE-MACHINED HEAVY CASTINGS
- SIMULTANEOUS 4 AXIS MOTION
- FREE 3D CAD/CAM SOFTWARE
- AVAILABLE IN KITS OR ASSEMBLED
- EXPEDITE SERVICE ALSO AVAILABLE OPTIONAL ALUMINUM WAY COVERS
- .0005" RESOLUTION / AMERICAN MADE



U.S. CYBERLAB, INC. 14786 SLATE GAP RD., WEST FORK, AR 72774

CALL NOW FOR INSTANT SPECS 501-839-8293 24 HR

Smart **Battery** Charger



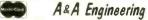
VISA

BY WARREN DION N1BBH

FOR GEL-CELLS or LEAD ACID BATTERIES. Features: Precision temperature tracking voltage reference & three mode charging sequence. Standard kit is for 12V @ 1/2 or 1 Amp, user selectable. Can be connected to the battery indefinately, will not overcharge. Weighs 2 pounds and measures 4"W x 5½"D x 2½"H. Finished enclosure included in kit.

Complete Kit Only \$59.95 Assembled & Tested\$79.95

CA Residents add 7.75% sales tax. S&H: \$5.00 (Insured). Foreign orders add 20%. For more if or price list; send legal size SASE (52¢) to: For more into



2521 W. La Palma #K · Anaheim, CA 92801 (714) 952-2114 · FAX: (714) 952-3280

CONVERTERS & DESCRAMBLERS



TARGET ELECTRONICS (800) 995-1749

We sell Test Chips! MC, VISA, AE, C.O.D.

DEALERS WELCOME!

BUY BONDS

SILICON-CONTROLLED **RECTIFIER PROJECTS**

1586T-From TAB Books. A treasure trove of exciting projects using SCR's and other low-cost thyristor devices for power-control applications. Includes a sophisticated burglaralarm system, an SCR-based smoke- alarm system, a remote-control garage-door opener, and a high-tech light dimmer



that uses the output from your stereo to modulate the intensity of your lights. And then there are 20 more. To order-ask for book 1586T, and include your check for \$12.95 (includes s&h) in US and Canada, and order from -Electronic Technology Today Inc., P.O. Box 240, Massapequa Park, NY 11762-0240. US funds only, use US bank check or International money order. Allow 6-8 weeks for delivery.

IF SO, WE HAVE JUST THE RIGHT PRODUCTS FOR YOU PRODUCTS FOR ALL AGES CAN BE FOUND IN OUR CATALOGS. THE BEST KNOWN BRANDS SUCH AS IBM, ACER, ARMNOTE, TOSHIBA, NUREALITY, QUORUM, FULT, FANASONICAND SO MUCH MORE! WE ALSO CARRY A WIDE. RANGE OF PRODUCTS LIKE CONJUTERS KEYBOARDS MODEMS MONITORS MOTHERBOARDS.

CHIPS

ELECTRONIC COMPONENTS.

ELECTRONIC COMPONENTS ADAPTERS PLUGS HARD DRIVES

CD ROMS
FAXES SCANNERS

FAXES

TOYS

BUSINESS OPPORTUNITIES

SECURITY ALARM \$1 STEMS

ALL YOU HAVE TO DO IS SEND \$2,00 U.S \$1,500 CND TO

BECOME A LIFETIME MEMBER OF THE GREAT SELECTION
OF PRODUCTS THAT MANA ELECTRONICS HAS TO OFFER!
INSTEAD OF SEARCHING, WE SEND IT RIGUIT TO YOUR HOME!
PRODUCTS ARE FACTORY FRESH, WARRANTIED AND REFUNDABLE.
WE OFFER DEALS, DISCOUNTS, PROMOTIONAL GIFT ITEMS TO OUR
MEMBERS WHILE YOU ARE CURRENTLY UPDATED WITH CATALOGS OF
THE NEWEST AND MOST INNOVATIVE ELECTRONIC PRODUCTS AVAILABLE TODAY!

only \$9.00u.s \$15.00cnd 30 DAY REFUND.

order now! AND GET A FREE PEN!



6 CARTWRIGHT RD



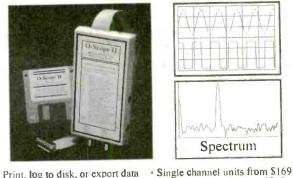
P.O. Box 67002 RPO Maples Winnipeg MB R2P 2T3 (204)-697-3488




OSCILLOSCOPES

from \$169!!!

ATC O-Scope uses printer port to turn PC-AT into Digital Storage Oscilloscope, Spectrum Analyzer, Freq. Counter, Logger, DVM. DC-500KHz





Spectrum

· Dual channel units from \$349

- · Print, log to disk, or export data
- · Accepts standard scope probes
- · Uses standard printer port
- · Small and portable
- · Works with laptops
- · Same day shipping
- · Made in U.S.A.
- Options:
- · Probe sets

- · Automotive probes
- · Battery packs

Order yours today.

800 980 9806

MC/Visa/Amex

Allison Technology Corporation

8343 Carvel, Houston, TX 77036 USA

PH: 713 777 0401, FAX: 713 777 4746, BBS: 713 777 4746

http://www.atcweb.com


CIRCLE 137 ON FREE INFORMATION CARD

TEST INSTRUMENT CATALOG !!!

Call, fax or email today for your free copy of our test instrument catalog, jam-packed with the **BEST VALUES**

in test and measurement instruments available today!!!











8931 Brookville Rd * Silver Spring, MD, 20910 * 800-638-2020 * Fx 800-545-0058 * Email: SMPRODINTL@aol.com

CIRCLE 46 ON FREE INFORMATION CARD



9300G Rugged High Quality DMM with Rubber Boot \$19.00

Measures transistor hFF

Switchable Scope Probe Sets

ohFE Test

(Selectable X1/Ret/X10) These high quality scope probe sets are for oscilloscopes up to 60MHz (model HP 9060) or 50MHz (model HP9150). Both sets include

a handy storage pouch and include an IC testhook adapter for the probe. The BNC connector rotates to avoid cable tangle or kink. Cable length is 1.4 meters.

DESCRIPTION

		. Р	RICE EACH	4
CAT NO	DESCRIPTION	1	10	100
HP-9060	Scope Probe Set DC~60MHz	\$16.49	\$14.49	\$11.58
HP-9150	Scope Probe SetDC~150MHz	24.95	21.95	18.62

Etching Chemicals/Ferric Chloride

A dry concentrate that mixes with water to make 1 pint of etchant, enough to etch 400 sq. inches of loz board. **PRICE EACH**

±(1.2%rdg+10dgts)

CATNO ER-3

100mV

Frequency Range: 45Hz-450Hz

brated in rms of a Sine Wave

Maximum Allowable Input: 750V rms

Response: Average Responding, Cali-

750V

CAT NO

DESCRIPTION Makes 1 pint \$3.50 \$2.75



PRICE

Positive Photo Resist Pre-Sensitized Printed Circuit Boards

These pre-sensitized printed circuit boards are ideal for small production runs. They provide high resolution and excellent line width control. High sensitive positive resist coated

PRICEEACH

on loz. copperfoil allows you to go direct from your computer plot or art work layout. No need to reverse art. Single-Sided, Toz. Copper Foil on Paper Phenolic Substrate

CATNIC	2500000000	PR	ICEEAC	H
CATNO	DECOR. II CIT	1	10	50
PP101	100mm x 150mm/3.91" x 5.91"	\$2.55	\$1.90	\$1.70
PP114	114mm x 165mm/4.6" x 6.6"	2.98	2.45	1.98
PP152	150mm x 250mm/5.91" x 9.84"	5.40	3.98	3.60
PP153	150mm x 300mm/5.91" x 11.81"	6.15	4.48	4.10
PP1212	305mm x 305mm/12" x 12" NEW	112.78	10.65	8.52
Single-	Sided, Toz. Copper Foll on Fiber	alass S	ubstrate	0.02

CATINO	DESCRIPTION	1	10	50
GS101	100mm x 150mm/3.91" x 5.91"	\$ 3.90	\$2.98	\$2.60
G\$114	114mm x 165mm/4.6" x 6.6"	4.80	3.49	3.20
GS152	150mm x 250mm/5.91" x 9.84"	8.69	5.98	5.78
GS153	150mm x 300mm/5,91" x 11.81"	10.20	7.20	6.80
GS1212	305mm x 305mm/12" x 12" NEV	VI 18.88	15.73	12.59
Double	-Sided, Toz. Copper Foll on Fib	eralass	Substra	te

		r r,	CEEMO	П
CATING		1	10	50
GD101		\$ 5.07	\$3.68	\$3.38
GD114	114mm x 165mm/4.6" x 6.6"	5.95	4.29	3.99
GD152	150mm x 250mm/5.91" x 9.84"	10.47	7.39	6.98
GD153	150mm x 300mm/5.91" x 11,81"	11.95	8.69	8.30
GD1212	305mm x 305mm/12" x 12" NEV	VI 22.09	18.35	14.68

veloper on our positive photo-resist printed circuit boards. Includes instructions. 50 gram package, mixes with water, makes 1 quart. **PRICE EACH**

CATNO DESCRIPTION 10 25 POSDEV Positive Developer \$.95 \$.80 \$.50

Etching Tank This handy etching system will handle PC boards up to 8" x 9", two at a time, Ideal for etching your PCB's! System includes an air pump for etchant agitation, a thermostatically controlled heater for keeping etchant at optimum temperature and a tank that holds 1.35

Developer This product is used as the de-

gallons of etchant. A tight fitting lid is also supplied to prevent evaporation when system is not being used. Typical etching time is reduced to 4 minutes on 1oz. copper board!

REDUCES ETCHING TIME!

CAT NO DESCRIPTION 12-700 Etch Tank System AC Power Cords Our power supply cords are economi-

cal and practical for OEM and re-

placement applications. We stock 6'

lengths, with the open end conve-

SPT-2

PRICE

\$37.95

niently strip			RATING @		75.2 ·	
CAT NO SPT-1BLACK	SIZE	TYPE	125V (A)	LENGTH (#)	COLOR	TEMP
SPT-1GRAY	18/2 18/2	SPT-1 SPT-1	10 10	6	Black Grav	60°
SPT-2BLACK	18/3	SPT-2	10	6	Black	60°
		PRIC	EEACH		SPT-1	
CATNO	1	10	100	TOO - DO		-


i			PRICE E	ACH		- 1	SPT-1
1	CATNO	1	10	100	500		
	SPT-1BLACK	\$.88	\$.57	\$.51	\$.46	- 19-	T NOW THE REAL
	SPT-1GRAY	.92	.61	.55	.49	三	
	SPT-2BLACK	1.97	1.21	1.07	.97	1 =	

SEE OUR ON-LINE CATALOG AT http://www.cir.com



Digital Panel Meters (LCD & LED)

Don't let the prices fool you. These digital panel meters are not surplus, so even if you design them into an ongoing manufactured product, you can be assured of continued availability. These high quality digital panel meters are decimal point selectable with guaranteed zero reading at zero volts input.



3-1/2 Digit LCD 3-1/2 Digit LED 4-1/2 Digit LCD M-328: 4-1/2D LCD Digital Panel Meter

Features

200.00mV Full Scale Input Sensitivity
Single 9V DC Operation
Decimal Point Selectable
11mm LCD Figure Height
Automatic Polarity Indication
Low Battery Detection and Indication

High Input Impedance (>100 Mohm) ecifications - PM-128/PM-129

pecifications - PM-328 Maximum Input 199.99mV DC 19999 counts (4-1/2 Digits) Maximum Display w/Automatic Polarity

Indication Indication Method · LCD Display Overrange Indication Input Impedance : "1" Shown In the Display >100 Mohm

+-0.05% (23+-5°C, <80% RH) Accuracy Power Dissipation 1mA DC Selectable w/Wire Jumper **Decimal Point** Supply Voltage 9V DC

: 67mm x 44mm AS LOW AS \$5.25 ea.

Applications Include:

- Voltmeter
- Thermometer
- pH Meter
- dB Meter
- Watt Meter Current Meter
- Capacitance Meter
- LUX Meter LCR Meter
- Other Industrial & Domestic Uses

stock items — they are not surplus.

RATED

VOLTAGE

(V)

12

12

12

START

VOITAGE

(V)

5

5

DLDER

OLDER

PRICE EACH

PM-128: 3-1/2D LCD Digital Panel Meter

M-129: 3-1/2D LED Digital Panel Meter **Features**

- 200mV Full Scale Input Sensitivity
- PM-128 Single 9VDC Operation PM-129 Single 9VDC Operation
- Decimal Point Selectable
- PM-128 13mm Figure Height Automatic Polarity Indication

DIMENSIONS

Guaranteed Zero Reading for 0 Volt Input PM-129 High Input Impedance (>100Mohm)

PM-128 - LCD Display indication Method PM-129 - LED Display Measuring Method **Dual-Slope Integration** A/D Converter System Overrange Indication "1" Shown in the Display Reading Rate Time 2-3 Readings per sec. Input Impedance >100 Mohm Accuracy Power Dissipation

Maximum Input

Maximum Display

+-0.5% (23+-5°C, <80% RH) PM-128 - 1mA DC PM-129 - 60mA DC Selectable w/Wire Jumper **Decimal Point** PM-128 - 9V DC Supply Voltage PM-129 - 9V DC Size

199.9mV DC

: 1999 counts (3-1/2 Digits)

w/Automatic Polarity Indication

67mm x 44mm DESCRIPTION **CAT NO** 3-1/2 Digit LCD Panel Meter \$ 9.90 PM-128 3-1/2 Digit LED Panel Meter PM-328 4-1/2 Digit LCD Panel Meter

PRICE EACH 25 100 250 10 \$ 6,40 \$ 5.86 \$ 5.25 \$ 7.09 9.54 7.95 6.95 11.49 8.67 11.93 14 90 13.66 19.88 16.40



Ball Bearing 12V DC Fans These High Quality Fans feature Ball Bearings and Brushless DC Motors. All of them are designed to meet UL, CSA & VDE Standards. Design these fans into power supplies, PRICE EACH

AIR FLOW

(CFM)

5.1

13.7

37.8 42

computers or other equipment requiring **CAT NO** additional air flows for heat removal. CSD 4010-12 These fans are regular Circuit Specialists CSD 6025-12 CSD 8025-12 IDUSTRY BEST PRICING!

IMPLIT

CURRENT

(A) 0.06

0.13

0.16

0.32

9.38 8.88 CSD 9225-12 8.95 CSD 1225-12 11.45

4.71 5.91 5.41 4.49 5.19 5.85 4.59 5.29 6.14 6.85 8.96 7.82 STATIC PRESSURE SPEED NOISE LEVEL (INCH-H₂O) WEIGHT (g)

(dB)

26

28

31

37

42

\$ 6.38

(RPM)

5,500

4.500

3,000

2,800

2.500

25

\$5.48

100

\$4.87

20

65

95

cifications

401050	40101
CSD 1225-12	120x120x25mm
CSD 9225-12	92x92x25mm
CSD 8025-12	80x80x25mm
CSD 6025-12	60x60x25mm
CSD 4010-12	40x40x10mm
CATNO	(MM)

SOLDER SOLDER SOLDER

We stock high quality 60/40(Sn%/Pb%), .031 and 63/37, 031" diameter. This is prime JIS certified solder that we maintain as a regular stock item (It is not "Left-overs, Rejects or Surplus") and you can buy it from us at a fraction of the price that you are used to

Tired of Paying Inflated Prices for Solder?

CATNO	DESCRIPTION	1	10	25
RH60-1	1-lb. Spool, .031", 60/40	\$ 6.90	\$ 5.96	\$ 5.30
RH63-1	1-lb, Spool, .031", 63/37	6.95	6.10	5.41
RH60-4	4.4-lb. Spool, .031", 60/40	24.00	21.90	17.92
RH60-TUBE	6-oz. Tube, .031", 60/40	.99	.89	.79

CAT NO CA-H34A **DESCRIPTION**

PCB Mounted IRCCD Camera Power Supply Regulating Kit

PRICE EACH \$99.00 \$85.00 \$6.95

0.18 As Low As \$85!! CCD Camera - IR Responsive

0.19

0.165

0.177

\$ 9.88

This black and white monochrome CCD Camera is totally contained on a PCB (70mm x 46mm). The lens is the tallest component on the board (27mm high from the back of the PCB) and it works with light as low as 0.1 lux. It is IR Responsive for use in total dark-

ness. It comes with six IR LED's on board. It connects to any standard monitor, AUX or video input on a VCR or through a video modulator to a TV. Works with a REGULATED 12V power supply (11V-13V). Hooks up by connectiong three wires: red to 12V, black to ground (power & video) and brown to video signal output.

Power Supply Regulating Kit for CA-H34 This simple kit is designed to fit onto the back of the CA-H34 CCD camera, It resolves the problem of hooking up the camera to an UNREGULATED supply (which damages the camera) by providing safe regulated power from any 12V-14V DC supply. It also provides regulated 12V DC from a 12V AC source



SEE OUR ON-LINE CATALOG AT http://www.cir.com

CIRCUIT SPECIALISTS, INC. 800-811-5203

602-464-2485 602-464-5824(FAX)

WE ACCEPT:



RECEIVE OUR LATEST 132 PAGE CATALOG! It's chock full of all types of electronic equipment

and supplies. We've got I.C.'s, capacitors, resistors, pots, inductors, test equipment, breadboarding supplies, PC supplies, industrial computers, data acquisition products, personal computers and computer parts, plus much, much more. FAX us your name and address or call 800-811-5203, ext. 5, to leave a message on our catalog request line.



HIGH POWER AUDIO **AMPLIFIER** CONSTRUCTION



BP277—Here's background and practical design information on high power audio amplifiers capable of 300±400 watts r.m.s. You'll find MOSFET and bipolar output transistors in inverting and non-inverting circuits. To order your copy send \$6.25 plus \$3.00 for shipping in the U.S. and Canada to Electronic Technology Today Inc., P.O. Box 240, Massapequa Park, NY 11762-0240. U.S. and Canada only. Payment in U.S. funds by US bank check or International Money Order. Please allow 6-8 weeks for delivery.



Radiotelephone - Radiotelegraph

Commercial License

Why Take Chances?

Discover how easy it is to pass the exams. Study with the most current materials available. Our Homestudy Guides, Audio, Video or PC "Q&A" pools make it so fast, easy and inexpensive. No college or experience needed. The new commercial FCC exams have been revised, covering updated Aviation. Marine, Radar, Microwave, New Rules & Regs, Digital Circuitry & more.We feature the Popular "Complete Electronic Career Guide" 1000's of satisfied customers

Guarantee to pass or money back. Send for FREE DETAILS or call 1-800-800-7588

WPT Publications 4701 N.E. 47th Street Vancouver, WA 98661

Name	 	
Address	 	

St. Zip 1-800-800-7588



If you are not getting this catalog you are missing out on some of the best deals in

electronics today! We have thousands of items ranging from unique, hard-to-find parts to standard production components. Call, write, or fax today to start your free subscription to the most unique catalog in the industry, filled with super values on surplus electronic and hobbyist type items. If you have a friend who would like to receive our catalog, send us their name and address and we will gladly forward them a complementary 100 page catalog.

Why pay more? Call today.





340 East First Street Fax Order Line Dayton, Ohio 45402 1-800-344-6324

Order Toll-Free 1-800-344-4465

CIRCLE 147 ON FREE INFORMATION CARD

PROTOTYPES

Or large runs. PCBs, wave soldering, cabinets and other metal parts, silk screen printing, plastic injection, xformer/coil winding, etc. Assembly, wiring. Very low prices! Twin plant in Mexico. We ship to your door. V&V. PH. (713) 537-7518 Fax. 011 (525) 361-5996.

START A CAREER IN ELECTRON

Accredited home study course. Train now for a great career or sideline

You'll understand how electronics devices work so you can repair, install, and service audio equipment, microwave ovens, small appliances, alarms, and more.

Earn good money as a technician in an electronics company-or open your own at-home business. For your free career literature, send or call 24 hours a day

CALL 800-223-4542

City/State The School of Electronics, Dept. ELE341 PCDI, 6065 Roswell Road, Atlanta, GA 30328





SUPER VHS MODEL AVAILABLE!

The clearest picture possible playing back movies. **GUARANTE** to eliminate copy protection.

- No Rolls/Jitters/Flickers/Fading
- Works on all TV's, VCR's Beta & Cable
- Gold Video Connectors & Cables Included
- 2 Year Warranty
- Money Back Guarantee



1-800-562

2125 S. 156TH CIRCLE • OMAHA, NE 68130

http://www.xtronics.com/kits.htm

Electronic Kits! As Seen on our WEB site!

Other Kits

\$9.50 ultrasonic-sound)

\$12.00 Deluxe IC Radio

\$8.50 Ultrasonic Translator (Hear

\$7,95 Glitter-Globe Buckminster Fuller

\$8.50 sphere 64 LEDs EN12/92\$45.00

\$7,95 Merchandise alarm \$14.95

Train Sound Module \$3.80

\$6.95

\$18.50

\$11.95

\$3.90

\$3.90

Solderless Kits Crystal radio \$5.75 FM Microphone

Metal Detector MW IC Radio Bend Wire Game Audio Amplifier Home Alarm

Rain-Flood Alarm Test Equipment Kits Function Gen w/FM \$28.00 Sound operated control\$3.90

Function Generator Pulse Generator

RF Sig Generator

Transtronics

\$28.00 IR Transmitter 3209 W. 9th Street Lawrence, KS 66049

\$14.95 Light Receiver module \$3.90

\$28.00 IR Receiver module



ph 913 841 3089 FAX 913 841 0434 See more kits at:

Minimum Order \$20.00 Shipping \$5.00 COD + \$2.00 Free shipping if over \$40.00

http://www.xtronics.com/kits.htm

CABLE TV CONVERTERS

Equipment & Accessories Wholesalers Welcome

Call C&D ELECTRONICS 1-800-310-1153 M-F 10a-6p

RA

PRICES SUBJECT TO CHANGE WITHOUT NOTICE!

ILECTRONIC

TOLL FREE ORDER LINE: 1-800-336-7389 FAX LINE: 1-602-731-4748

TECH SUPPORT NUMBER: 1-602-894-0992

XANDI ELECTRONICS, INC. MANUFACTURER OF HIGH QUALITY KITS

143.775 MHz CRYSTAL CONTROLLED TRANSMITTER KITS



\$79.95

XTR300





XTR300EZ XTL3000EZ XTL1000EZ \$99.95 \$69.95

XTL3000

LONG RANGE TRANSMITTER KIT Sensitive built in microphone Range up to 1 mile Custom frequencies available

XTL1000 TRANSMITTER KIT

CRYSTAL TRANSMITTER KITS

Ultra-miniature surface mount construction.

E-Z kit approach makes assembly a snap.

Miniature battery and holder mounted

Transmit to any scanner type receiver

directly to the circuit board.

Sensitive built in microphone Range up to 1/2 mile Custom frequencies available

XFM 100C

\$21.95

BUG DETECTOR

XBD500 \$149.95

- Professional quality
- Not a kit, ready to use.
- Covers 1 to 2,000MHz.
- Uses new Microwave Integrated Circuit amplifier.
- Adjustable sensitivity.
- Audio jack for privacy ear phone

Any intercepted signal causes an audio tone that increases from a low pitched growl to a high pitched squeal as the signal strength increases.

Range up to 1/2 mile

TRACKING TRANSMITTER KIT

Transmits continuous beep-beep-beep

Ideal for locating lost or stolen items

XMR2000 \$29.95

- Worlds smallest FM radio.
- As small as a hearing aid.
- Weighs less than 1/4 07
- Digital touch tuning.
- Ideal for use with our 88-108MHz FM transmitters

TRANSMITTER KITS 88-108 MHz FM



XST 500EZ XWB 1000EZ \$49.95 \$46.95



XSP 250EZ \$34.95

XTR 100C

XTT 100C \$29.95 \$19.95

XST 500 Voice transmitter. Range up to 1 mile. Supersensitive mic. Uses 9 volt battery. Uses surface mount components.

XWB 1000 Voice transmitter. Range up to 1/2 mile. Includes mic and battery on circuit board. Uses surface mount components.

XFM 100 Voice transmitter. Range up to 1 mile. 9 v battery and leaded components.

XSP 250 Super-miniature telephone transmitter. Range 1/4 mile. Powered by phone line. Uses surface mount component.

XTR 100 Tracking transmitter. Range up to 1 mile. Uses 9 volt battery. Transmits a BEEP BEEP - BEEF tone

XTT 100 Telephone transmitter. Range up to 1 mile. Uses 9 volt battery.



XPC 400 TV CAMERA

- 400 LINES OF RES Use any TV or VCR with
- a video input connector.

 Power cube included. Includes power cube.
- About half the size of a pack of cigarettes.
- See entire room through pin sized hole.
 Assembled \$269.95

XVS100 TV TRANSMITTER

- Use with XPC400, VCR
- Uses the UHF TV band

\$29,95

- Transmits video and audio.
- Up to 100 foot range.

E-Z Kit

PHONE VOICE CHANGER

16 levels of digital voice changing. Sound tougher, older or younger, female or male. Powered by 4 AA batteries. (Batteries not included).

Works with regular or multi-line phones. Connects between handset and phone. Note will not work with cordles: or handset type telephones.



T-2001 Assembled \$69,95



XLB-9 \$8.95 9V LITHIUM BATTERY

Worlds most powerful 9V battery! Twice the life of alkaline batteries.

3V CAMERA BATTERY Small 3V Lithium

XLB-3 \$3.95

battery. For use with XTL3000, XTL1000, XTR300, and XWB1000.



PROJECT BOX \$14.95

Ideal project box to give your kits that professional look. Available custom drilled for the following kits: XFS108, XPS1000, XLC900, and XVA250.

ADVANCED HOBBY



TELEPHONE SNOOP KIT

- Dial home from anywhere and hear inside your home
- Touch Tone coded for secure operation.
- Stop burglars and intruders.
- Reliable 24 hour protection

\$49.95

SCANNER CONVERTER KIT(800-950MHZ)

- Uninterrupted coverage of the 800 to 950 MHz band!
- Works with any 400-550MHz scanner.
- · Gain: 6 dB typical.

XLC 900C

Noise figure: 3 dB typical.





VOICE-STRESS ANALYZER KIT

- See at a glance if your being lied to!
- Subject need not be present. Works with voices from recordings, TV or
- Has built-in microphone.
- Easy to use LED display output



FM STEREO 88-108 MHz TRANSMITTER KIT

- Separate level control for both left and right channels.
- Output level circuit with test points for quick and easy tuning.
- Transmit from any stereo audio source to most any FM stereo receiver.

Serving the public since 1981

XANDI PLECTRONICS, INC. 1270 E Broadway Rd. # 113 Tempe AZ 85282

WE ACCEPT CHECK, VISA, MC, MO, COD SHIPPING & HANDLING EXTRA



REFUNDABLE ON SEND \$2.00 FOR COMPLETE CATALOG FIRST ORDER

SEND MAIL ORDERS TO: XANDI ELECTRONICS BOX 25647 TEMPE, AZ 85285-5647

CIRCLE 134 ON FREE INFORMATION CARD

CABLE T.V. EQUIPMENT

Friendly, Knowledgeable Service



ORDERS CALL: 1 - 8 0 0 - 3 6 1 - 4 5 8 6



- All Equipment New
- Convertors & Descramblers
- 30 Day Money Back Guarentee
 - 6 Month Warranty
 - · Visa, MC, C.O.D. Welcome

KDE ELECTRONICS, INC.

P.O. Box 1494

Addison, IL 60101

Info. 630-889-0281 HRS: Mon-Fri, 9-6 CST

Fax 630-889-0283

Sat. 9-3 CST

Electronic Training Videos



Learn electronics quickly and easily with UCANDO's computeranimated training videos. Students can learn at their own pace and professionals will find the UCANDO videos to be a valuable source of reference material. If these videos aren't the best learning tools you've ever seen, return them within 30 days for a

complete refund. These videos are being used by Tech-Schools, CET's, Military Branches, Ham Operators, Industries, and more, across the United States and around the world. Order today and see how UCANDO

"Changing The Way The World Learns Electronics."

VCR Maintenance & Repair ... \$29.95 All others ... \$44.95 each Intro to VCR Repair • Direct Current • Alternating Current • Semiconductors • Power Supplies • Amplifiers • Oscillators • Digital 1 • Digital 2 • Digital 3 • Digital 4 • Digital 5 • Digital 6 • AM Radio • FM Radio Part 1 • FM Radio Part 2 • TV Part 1 "Intro to TV" • TV Part 2

The Front End" • TV Part 3 "Audio" • Fiber Optics • Laser Technology • SAVE!!! 6 videos for only \$240 or 12 videos for only \$450



1-800-678-6113

or mail check or money order to: **UCANDO** Videos P.O. Box 928 Greenville, OH 45331




FREE Shipping ... FREE Catalog

CIRCLE 136 ON FREE INFORMATION CARD

New and e-Owned Equipment



G Goldstar



Model OS-9100P -- \$899.00

Full 100 MHz Bandwidth!

- · Dual-Channel, High Sensitivity
- TV Synchronization Trigger
- Calibrated Delayed Sweep

FREE SHIPPING! N GOLDSTAR EQUIPMENT ANYWHERE IN THE U.S.

• Includes Two Probes, 2 Year Warranty

BK PRECISION XTEC INTERNATIONAL CORP. Model 4040 \$499.00

20 MHz Sweep/Function Generator

- 0.2 Hz to 20 MHz, 5 digit LED Display
- AM & FM Internal or External Modulation
- Sine, Square, Triangle, TTL, CMOS Outputs
- Burst Operation
- External 30 MHz Frequency Counter

Pre-Owned Oscilloscope Specials

B+K Precision 1476 10 MHz \$229.00 Great Starter Scope!

Tektronix 465 100 MHz \$599.00 Tektronix 465B 100 MHz \$699.00 200 MHz Tektronix 475 \$799.00 Tektronix 475A 250 MHz \$899.00

- The Industry Standard of Oscilloscopes
- · Dual Channel, Calibrated Delayed Sweep
- · Professionally Refurbished
- Aligned & Calibrated to Original Specifications
- 6 Month Warranty The Longest Available!

LOWEST PRICES EVER!

NEW FLUKE MULTIMETERS & TEKTRONIX OSCILLOSCOPES

The Industry Standard in Multimeters Fluke Model 87 .. \$285.00

TEKTRONIX TDS SERIES ON SALE!

See us on the Web! www.fotronic.com

1-800-996-3837

Test Equipment

P.O. BOX 708 Medford, MA 02155 (617) 665-1400 · FAX (617) 665-0780 email: afoti@fotronic.com







AMEX C.O.D. TOLL FREE 1-800-99-MET

April 1997, Popular Electronics

"I earned \$1,000 on just 12 VCR repairs in one week"

A true statement by Paul B.* of San Pedro, California

How to cash in on skyrocketing field of VCR repair!

You too can earn up to \$85 an hour, pocket \$200 a day, double your income...in the high-profit field of VCR repair...part-time or full time. There are over 77 million VCR's currently in use in America today — a lot of business out there just waiting for you!

Here is a once-in-a-lifetime opportunity to go into a booming business of your own, make really big money starting right away, be your own boss and enjoy financial freedom and security.

It's easy to learn VCR cleaning, maintenance and repair at home in just a few short weeks through Foley-Belsaw's unique method which emphasizes the mechanics involved in 90% of all repairs, without dwelling on all the unnecessary basic electronics. This exclusive practical hands-on course was developed and proven over a long period of time in an actual VCR repair shop. It combines simple step-by-step lessons with easy-to-follow video cassette guidance. No special experience or electronics background is necessary. Just average mechanical aptitude and the ability to follow simple A-B-C repair procedures that are clearly outlined for you. And when you complete the course you will receive the School's official diploma affesting to your expertise.

Send coupon today for FREE Fact Kit. No obligation.

Don't miss out on this opportunity to give your income a tremendous boost. Send in the coupon NOW. Get all the facts and study them in the privacy of your own home. There's absolutely no obligation and no salesmen will call on you. So don't delay. Mail the coupon today!

"I started 3 months ago, now earn over \$900 a week."

D.K., New York, NY

"Took in over \$3,200 in the past 10 days!"
H.H., Denver, CO

"Doubled my income within 6 weeks."

R.B., Bakersfield, CA

*Last name withheld by request.



MAIL TODAY FOR FREE INFORMATION PACKAGE

Foley-Belsaw Institute, 6301 Equitable Road Kansas City, MO 64120-1395



CHECK ONE BOX ONLY FOR FREE INFORMATION KIT!

☐ YESI Without obligation send free information kit that tells me how I can learn at home to become a professional VCR technician, in order to earn high extra income. Dept. 62623

☐ Interested in a career In Computer Repair, Maintenance and Upgrade? Dept. 64520

□ NEW! Satellite Dish / Electronics Course. Dept. 31395

MEM: Salesine Distriction and a second a second and a second a second and a second

City State Zip _____







340 E. First St., Dayton, OH 45402-1257 Phone: 937-222-0173 ◆ Fax: 937-222-4644



17" tall, amplified FM antenna. Improves reception with weak FM signals. 18 dB of gain. Includes AC adaptor, gain control, and 75 ohm coaxial cable terminated with an "F" connector



#PO-219-055 \$12⁹⁰

Cable TV Stereo Decoder

When used in with a cable converter or cable ready VCR this handy device allows you to feed the cable TV stereo signal into your home sound system for superb audio reproduction of your favorite shows, movies, and sporting events.

#PO-189-110 \$19⁹⁰

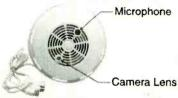
Digital Video Stabilizer

The digital video stabi-lizer will eliminate the constant picture distortion caused by the copyright protec-tion on movie videotapes. This unit is fully automatic and operates on one 9V battery which is included.

#PO-180-320\$17⁹⁵

Decoy Cameras

These 1/3° CCD cameras offer a clever means of disguise. Both feature a 3.6mm wide angle lens, built-in electronic shutter, and a 12 VDC power supply. Minimum illumination: 0.3 lux. 400 line resolution. Smoke detector decoy camera includes an audio output.



Description Price PO-335-535 PO-335-540 Smoke detector decoy Decoy clock camera \$249.50

AFFORDABLE HIGH TECH SURVEILLANCE!



"The Sound Bridge" **FM Stereo Wireless Transmitter**

The Sound Bridge is a mini FM wireless transmitter that can be used to broadcast stereo sound from any audio source like portable CD players, TVs, electronic games, CD-ROM, even computer soundcards to your home stereo receiver! Adjustable from 89 to 95.5 MHz



Portasol/Weller Butane Soldering Tool



This cordless, refillable, butane powered soldering tool Is ideal for any on-site soldering job. Provides up to 35 watts with a temperature range up to 700 degrees F. Includes flint ignitor in plastic case, safety cut off switch, and C-2 chisel tip.

#PO-372-150\$25⁹⁵

150 MHz Oscilloscope Probe

Deluxe probe kit features a modular design for longer life, switchable 10:1 probe with 150 MHz band-width, 2.8 ns rise time, and adjustable capacitance from 10-35 pF. 60' GREAT

#PO-390-100 VALUE! \$2995

Memorex CD Repair And Maintenance Kit

Don't throw away expensive CDs because of an-noying mistracking and skipping errors! The Memorex CD Repair kit solution and ma terials to clean and repair compact discs



#PO-249-032

5" Sealed Back Midrange

5* heavy duty sealed back midrange with deluxe mesh grill. 1* aluminum voice coil. Popular midrange for auto sound installations. ◆Power handling: 35 watts RMS/50 watts max ◆Voice coil diameter: 1 inch ◆Impedance: 8 ohms ◆Frequency response: 800-10,000 Hz.

#PO-280-030\$7⁵⁰



3 Channel Color Organ Kit

This sound to light unit features three separate outputs, which can be controlled independently. Each output separate output season of the musical spectrum: bass, midrange, and treble. Has built-in microphone, so no connection is required to music source, but a line invellemen-kil put is provided.

#PO-320-210



1", Titanium Dome Tweeter

Features a ferro fluid cooled Kapton voice coil and a rubber surround. Very natural sounding high frequency reproduction with extended response to 30KHz.

Power handling: 50 watts RMS/75 watts max

◆Voice coil diameter: 1*, ◆Impedance: 8 ohms

◆Frequency response: 2500-30,000 Hz.

RESPONSE #PO-275-050 TO 30KHz!



Dayton Loudspeaker Co.

\$1650

6-1/2" Woofer

Polymer resin treated paper cone with poly toam surround. Long throw voice coil design helps to deliver powerful bass output. Perfect for bookshelf type speakers. Mfg. #C16L020-51F. Power handling: 60 watts RMS/120 watts max. Pvoice coil diameter:

1-1/4 inches ◆Impedance: 8 ohms ◆Frequency response: 57-7000 Hz.



VISA





♦30 day money back guarantee ♦\$20.00 minimum order ♦We accept Mastercard, Visa, Discover, and company C.O.D. orders ♦24 hour shipping ♦Shipping charge = UPS chart rate + \$1.90 (\$5.00 minimum charge) ♦Hours 8:00 am - 8:00 pm ET, Monday - Friday ♦9:00 am - 5:00 pm Saturday. Mail order customers, please call for shipping estimate on orders exceeding 5 lbs. ♦Foreign destination customers please send \$5.00 U.S. funds for catalog. ♦Quantity pricing available.



ALL THE INSTRUCTIONS YOU NEED TO FIX TVs, VCRs, STEREOS, CAMCORDERS. PHONES, CD PLAYERS, FAXES, COMPUTERS, WALKMANS, AUTO RADIOS, VIDEO GAMES, & MORE!

YOURS FOR ONLY 2 EASY PAYMENTS OF \$2495

FILLED WITH

Troubleshooting
Diagnostic Tips...
Step-By-Step "Model
Specific" Instructions...
Charts, Photos & EasyTo-Follow Diagrams...
PLUS Directory Of
Parts Dealers!

Don't Waste Time & Money At Electronics Repair Shops!

NOW FIX IT YOURSELF FOR SAVINGS, PROFIT. . . AND SATISFACTION!

Now you don't have to be a professional technician to get PERFECT electronics repairs at home... at a fraction of repair shop costs! Whether you enjoy doing your own repairs or want an extra parttime income, this famous nationally advertised WEKA ELECTRONICS REPAIR MANUAL gives you easyto-follow instructions for fixing nearly every electronic device you can think of...from popular manufacturers like SONY, RCA, IBM, NINTENDO and more! Plus, you get more than just easy instructions, YOU GET A FULL ÉLECTRONICS BIBLE that teaches you everything from basic

electronics principles to advanced troubleshooting and repairs!

UPDATED SUPPLEMENTS!

About 4-5 times a year, we'll send you updated 140-page repair supplements for all the newest electronic products available. Examine these supplements at home FREE for a full 30-days. If you decide to add them to your Manual, they're yours for just \$35.00 each plus shipping and handing. There's NO RISK, NO OBLIGATION! ORDER YOUR 900-PAGE ELECTRONICS REPAIR MANUAL NOW!

Yes, 900 Instruction-Filled Pages In Wipe-Clean Vinyl Binder!



- LOOSE-LEAF
- PAGES LIE FLATI
- TABBED CHAPTER PAGES!
- PHOTOS, CHARTS,
 DIAGRAMS!
 - EXPLODED VIEWS!
- STEP-BY-STEP FIXES!
- TROUBLESHOOTING INSTRUCTIONS!
- TEST EQUIPMENT PRIMER!
- SAFETY PRECAUTION CHECKLIST!
- ELECTRONICS REFERENCE GUIDE!
- IXES! P
- PREVENTIVE
 MAINTENANCE TIPS!
 - HOW TO USE TOOLS OF THE TRADE!

City

- MANUFACTURERS'
 DIRECTORY!
 - . PARTS SUPPLIERS!

PLUS MUCH MORE!

CALL TOLL-FREE NOW FOR 30-DAY HOME TRIAL! 1-800-222-WEKA FAX: 1.800-256-5915 E-MAIL: 102132.1245@compuserve.com

WEKA PUBLISHING, INC., 1077 Bridgeport Ave., P.O. Box 886, Shelton, CT 06484

- YES! Please rush my ELECTRONICS REPAIR MANUAL. I'll pay now by check or credit card and save \$10 off the regular pricel if I'm not 100% satisfied, I may return the book within 30 days for a full refund of the purchase price.
- SAVE! Bill my credit card in 2 easy monthly payments of \$24.95

□ VISA® □ MASTERCARD®	Exp. Date
Account #	
Signature	
Phone (

- □ SAVE! My check is enclosed for \$49.90 plus \$6.50 s&h.
 □ Add \$10.00 for EXPRESS DELIVERY guaranteed within 5 business days from receipt of order. (Prepaid U.S.A. orders only, no P.O. Boxes.)
- Bill me later for the regular price of \$59.95 plus \$6.50 shipping & handling, subject to credit approval. Signature and phone number required to process your order. P.O. Box addresses must be prepaid.

Name	
Company	
Address	

In Canada, please add \$10. Overseas orders add \$15 (foreign orders must be prepaid). U.S. funds only. CT residents add 6% sales tax. Supplements are just \$35 each puts hipping 6 handling. They will be sent 4.5 times a year on a fully-guaranteed. 30-day trail basis. They may be cancelled at any time.

State

CIRCLE 321 ON FREE INFORMATION CARD

C&S SALES EXCELLENCE IN SERVICE

CALL OR WRITE FOR A FREE 60 PAGE **CATALOG!** (800) 445-3201

XK-550 Digital / Analog Trainer

Elenco's advanced designed Digital / Analog Trainer is specially designed for school projects. It is built on a single PC board for maximum reliability. It includes 5 built-in power supplies, a function generator with continuously sine, triangular and square wave forms.

1560 tle point breadboard area.

XK-550 **Assembled and Tested**

XK-550K - Kit

Tools and meter shown optional



TK-3000

Tools included:

- SR-2 Deluxe Soldering Iron
- SH-1 Soldering Iron Stand
- ST-1 Diagonal Pliers
- ST-2 Long Nose Pliers ST-30 - Deluxe Wire Stripper
- SE-1 Solder Ease Kit
- ND-3 3 pc. Nut Driver Set
- TL-8 Precision Screw Drivers
- ST-5 Screw Driver Slotted 3/16"
- ST-6 Screw Driver #1 Phillips
- ET-10 IC Puller
- SP-2 Solder Pump ST-20 - Safety Goggles
- ST-9 Pocket Screw Driver
- · ST-4 Solder Tube
- SW-3 Solder Wick

A professional technician service tool kit in a metal reinforced tool case with heavy-duty handle and locks. A removable pallet handles most of the tools listed with more room for tools and parts in the lower half.

GF-8026 w/ Frequency


- · Linear and Log Sweep
- 02Hz to 2MHz
- Counter Range 1Hz to 10MHz
- 4 Digit Display

\$225



MX-9300 Four Functions in One

One instrument with four test and measuring systems: 1.3GHz Frequency Counter • 2MHz Sweep Function Generator Digital Multimeter • Digital Triple Power Supply (0-30V @ 3A, 15V @ 1A, 5V @ 2A)



\$479.⁹⁵

Model XP-581

4 Fully Regulated DC Power Supplies in One Unit 4 DC voltages: 3 fixed - +5V @ 3A, +12V @ 1A, -12V @ 1A 1 Variable - 2.5 - 20V @ 2A





Auto Ranging Hand-Held DMM w/ Bar Graph Model EDM-163

7 Functions with data hold Compares to Fluke Model 771

Digital Multimeter Model M-1700

11 functions including freq to 20MHz, cap to 20µF. Meets UL-1244 safety specs.



Fluke Multimeters 70 Series 80 Series

Model 7011	\$69.95
Model 73II.	\$97.50
Model 75II.	\$135.00
Model 77II.	\$154.95
Model 79II,	\$175.00

Model 83 \$235.00 Model 85 \$269.00 Model 87 \$289.00

B&K Precision Multimeters

del 391	\$159.00	Model 388A	\$99.00
del 390	\$139.00	Model 2707 "	\$79.00
odel 389	\$109.00	Model 2860X	\$85.00

Kit Corner

over 100 kits available



Fiber Optics Technology with training course Model FO-30K

\$19_95



Model AM/FM-108K Transistor Radio Kit



with training course

M-1005K Compact Multimeter KIt

\$19.⁹⁵ 6 Functions & Transistor





Model M-6100

Programmable DMM Includes FREE Computer Interface and FREE Software

- · Analog Bar Graph
- . Large 3 3/4" LCD Display
- Menu Driven
- Triple Display
- · RS-232 Interface
- True RMS
- 9 Basic Functions including cap. & freq.
- Auto Power Off
- · Easy-to-use

WE WILL NOT BE UNDERSOLD

UPS SHIPPING: 48 STATES 5% OTHERS CALL FOR DETAILS IL Residents add 8% Sales Tax

150 W. CARPENTER AVENUE WHEELING, IL 60090 FAX: (847) 520-9904 (847) 541-0710 http://www.elenco.com/cs_sales/



15 DAY MONEY BACK **GUARANTEE**

FULL FACTORY WARRANTY PRICES SUBJECT TO CHANGE WITHOUT NOTICE

B&K Precision Scopes

60MHz ANALOG WITH DIGITAL STORAGE



- Cursors and readouts
 R\$-232 port
 20MS/a real time sampling
 1GHz equivalent time





- 20MHz ANALOG WITH DIGITAL STORAGE
- Model 2522A
- \$869.95
- 100MHz THREE-TRACE
- Model 2190A

- 1mV/division sensitivity Sweeps to 5ns/division Dual-time base Signal detay line 15KV accelerating vottage



60MHz DUAL-TRACE Model 2160A



- - - \$949.95

40MHz DUAL-TRACE

- Model 1541C
- mv/division sensitivit Video sync separators Z-axis input Single Sweep V mode displays two: lated in frequency

\$695

60MHz, CURSORS & READOUTS, DUAL TIME BASE

- Model 2260
- Cursors and reador
- 1mV/div sens/tivity 23 calibrated ranges main time basi 19 calibrated ranges delayed time basi Signal delay time V-mode displays 2 signals unre-lated in frequency. Component tester Z-axis Input
 - \$1225

20MHz DUAL-TRACE

Model 2120 - 2 Year Warranty Special \$389.95

Model 2125 with delayed sweep



- \$539.95
- magnifier
 Compact tow-profile design

\$1995 20MHz analog bandwidth 20MS/s sampling rate 2K memory per channel 300MHz equivalent time sampling



\$1350

5749

60MHz

Analog / Digital Storage

20MS/s Sampling Rate

Analog with Delayed Sweep

DS-603

S-1360

40MHz

S-1345

\$569

· Analog with Delayed Sweep · Analog / Digital Storage

Quality Scopes by Elenco

\$475 S-1340

Analog

25/30MHz

HIIIIIIIIIIIIIII

\$1095 DS-303

\$439 S-1330

- 25MHz Analog
- Delayed Sweep

\$325 S-1325

25MHz Analog



2 Year Warranty

OSCILLOSCOPE SELECTION CHART ANALOG Model Component Time Sweep Rate Max ns/dlv Delayed Sweep Vldeo Sensitivity Sync Tester Find (max) Yes S-1360 60 1mV/div 10ns/div Yes Yes 10ns/div Yes Ves Yes S-1345 40 1mV/div 1mV/div S-1340 10ns/div No Yes Ves Ves 10ns/div 1mV/div S-1330 25 1mV/div 10ns/div No S-1325 DIGITAL STORAGE Internally Pretrigger Output Bandwidth MHz Analog Sen (max) Sampling No. of Memory Model Rate 20MS/S Backed Up Channels Channel RS232 0, 25, 50, 75 DS-303 1mV/div 0, 25, 50, 75 RS232 20MS/S 2K DS-603

Affordable Spectrum Analyzers by B&K

500MHz Series

Model 2615 - \$1595 Model 2620 w/ tracking generator - \$1895

1.05GHz Series

Model 2625 - \$2395 Model 2630 w/ tracking generator - \$2995



HITACHI SCOPES

Inventory Reduction Sale

Lowest Prices of the Decade!

V-209 - 20MHz Battery Operated Was \$1505 NOW \$1095 Save \$410 Was \$1815, NOW \$1395 Save \$420

V-422 - 40MHz Was \$965,

NOW \$765 Save \$200 V-525 - 10MHz w/ Cursors

Was \$1355, NOW \$955 Save \$400 V-552 - 50MHz Was \$1195.

NOW \$850 Save \$345

v-353 - DUMHZ W/ CUISOIS Was \$1375, NOW \$975 Save \$400 V-252 - 20MHz **\$419**

V-695 - 60MHz w/ Cursors

V-1065A - 100MHz w/ Cursors Was \$2139, NOW \$1565 Save \$574

V-1560 - 100MHz Was \$1790. NOW \$1490 Save \$300

V-1565 - 100MHz w/ Cursors Was \$1960, NOW \$1595 Save \$365

Fluke Scopemeters



91 \$1225 92B \$1445 96B \$1695

97 **\$1795** 97A \$2945 99B \$2095

Call or write for complete specs.

WILL NOT BE UNDERSOLD

UPS SHIPPING: 48 STATES 5% OTHERS CALL FOR DETAILS IL Residents Add 8% Tax

150 W. CARPENTER AVENUE WHEELING, IL 60090 FAX: (847) 520-9904 (847) 541-0710 http://www.elenco.com/cs_sales/

15 DAY MONEY BACK GUARANTEE FULL FACTORY WARRANTY

PRICES SUBJECT TO CHANGE WITHOUT NOTICE

CIRCLE 32 ON FREE INFORMATION CARD

The ZEIT by ARCRON Radio-Controlled Clock

- -All World Time Zones with Precise Time
- -Tell Time by the Atomic Clock that governs time for radio stations and space flights
- -Sets Self By The NIST Radio Waves (WWVB 60KHZ)
- -Direct Link With World's Most Accurate Clock

Time, Hours, Minutes, Seconds Reception /Signal Strength Date or 2nd Time Zone Back Light Dial for Night US and World Time All World Time Zones ARC Program Symbol Dual Alarm Function



ONLY \$149.95

S&H \$4.95 M/C - VISA - DISCOVER - AMEX

NEVER SET YOUR TIME AGAIN !!! WITH HIGH-TECH RADIO CONTROLLED ATOMIC CLOCK!

Automatically sets accurate time, date and adjusts for the start and end of daylight sayings time

- Receives Radio signal from US Atomic Clock
- Superior Signal Reception Sensitivity (below 20y V/m)
- Continuous Oscillator Calibration
- Internal Quartz Oscillator
- Integrated Internal Ferrite Omnidirectional Antenna
- Battery Operated with Low Battery Indicator
- Warranteed
- 2.60" x 5.30" x 4.45"

ORDER YOURS DIRECT FROM ARCRON ZEIT

CALL TOLL FREE 24 HOURS 1-800-985-TIME (8463)

BE LESS PRODUCTIVE AT THE OFFICE.

The office has always been a place to get ahead. Unfortunately, it's also a place where a lot of natural resources start to fall behind. Take a look around the next time you're at work. See how many lights are left on when people leave. See how much paper is being wasted. How much

electricity is being used to run computers that are left on. Look

I le both sides being wasted in the of the paper à memo

at how much water is

being thrown out in the trash cans. We bet it's a lot.

how much solid waste is

Now, here are some simple ways you can produce less waste at work

When you're at the copier, only

make the copies you need. Use both

sides of the paper when writing a

memo. Turn off your light when you leave. Use a lower watt bulb in your

lamps. Drink your coffee or tea out

of mugs instead of throwaway cups

IT'S A CONNECTED WORLD. DO YOUR SHARE.



Set up a recycling bin for aluminum cans and one for bottles. And when you're in the bathroom brushing



instead of throwaway cups. use fewer resources

today, we'll save more for tomorrow. Which would truly be a job well done

FOR MORE INFORMATION AND TIPS

CALL 1-800-MY-SHARE





CONVERTERS AND DESCRAMBLERS

WE CARRY A FULL LINE OF CONVERTERS AND DESCRAMBLERS COMPATIBLE WITH MOST MAJOR BRANDS INCLUDING:

- Scientific Atlanta
 - Jerrold
 - Tocom"
 - Zenith™
 - Pioneer[™]

30 DAY MONEY BACK GUARANTEE BEST PRICES FREE CATALOG

ALLSTAR ELECTRONICS

HOURS: 9-6 M-F 10-3 Sat EST

It is not the intent of Allstar Electronics to deficated any pay T operator. Anyone implying theft of service will be denie assistance. All brand names are registered trademarks of the respective owners & are used for reference only. 110-5 Queens Blvd., 8455, Forest Hills, NY 11375. NO NYS SALES.

SURVEILLANCE

The Latest High Tech Professional Electronic Devices

Our latest catalog offers a HUGE selection of surveillance, countersurveillance/privacy devices: pinhole camera w/audio \$19900, hidden video, electronic kits, telephone recording systems: 7-Hour \$125⁰⁰ - 16-Hour \$199⁰⁰ touch tone decoders, scanners, bug/phone tap detectors, voice disguisers, telephone scramblers, locksmithing tools, and more.

Catalog \$5.00

SPY OUTLET PO Box 337, Buffalo NY 14226 (716) 691-3476/(716) 695-8660

\$139* Laser



Draw with a laser beam! Animation, text, music & more! Includes galvos. mirrors. servo amp, demo software disk, analog and digital computer interface. Use an inexpensive pen pointer or high power gas laser.



Computerized Motors \$39*

Includes: 2 Stepper motors.

2 DC motors, computer interface, training manual. & demo software disk. Expandable! Up to 12 motors, up to 3 amps per phase.

Now with 4 Axis Linear Interpolation

* Add \$6 for shipping. Computer with parallel printer port & cable, assembly, power supply, & laser are required

FREE FLYER

Voice 510-582-6602 Fax 510-582-6603



1273 Industrial Pky. West Bldg. 460 PO Box 55125 Hayward CA 94545-0125

Cable TV Descramblers

We'll beat Any Price!

- Same Day Shipping!
- •30 Day Money Back Guarantee
 - Credit Cards/C.O.D.

Have make and model number of equipment used in your area REPLACEMENTS FOR MOST SYSTEMS

CALL TOLL FREE

CABLE DISCOUNT

1-800-684-9135

NO NEW JERSEY SALES! Anyone implying theft of service will be denied assistance.

HOME AUTOMATION

World's Largest Selection!

Widest Selection of X-10 Devices Available

Hundreds of hard-to-find automation, X-10 and wireless control products. Computer interfaces, software, development tools, lighting control, telephone systems, security systems, surveillance cameras, infra-red audio/video control, HVAC, pet care automation, wiring supplies, books and videos and much more!



Packed with Pictures Diagrams

HOME AUTOMATION SYSTEMS, INC.

Questions: 714-708-0610 Fax: 714-708-0614 e-mail: catalog@smarthome.com http://www.smarthome.com/smarthome

Lowest Prices Guaranteed!

24 Hours Call 800-SMART-HOME 300-762-7846


BROADCAST TRANSMITTER

Remote Automotive Engine Starters

SmartStart MCS-100

your car in the winter. Cool it off in the summer. VCR. The engine starts at the times you set, up to 4 start times per day. Also set the run time, day and time.

the run time, day and time.
Start and stop the engline, and honk the
horn with a 2 channel key chain transmitter
up to 300 ft. away.
ang parts list only. \$14.00 cach • \$3.58.H.
and M O 7 to Modern Circuit Solutions Corporation
O. Box 212 Cedarburg, WI 53012-212



Prototype it FAST in the Prototype it FAST in the Prototype it FAST in the Prototype in the Ready to PM... 5 99.00

1888 561-2060

The FMS2 studio quality transmitter is FULLY crystal controlled and programmable to any FM broadcast. ires; ALC, 2:1 compressor, audio buffer / ampli

For Professionals Who **Know The Difference**

- Oscilloscopes
- ▼ Video Sync/Test Generators
- Waveform Monitors/Vectorscopes
- **▼ EFP/ENG Instruments**
- RF Signal Level Meters
- Audio Generators & Meters
- Frequency Counters
- Meters & Bridges
- Power Supplies
- Function Generators
- RF Generators





Call, fax or email for your free test and measurement instrument catalog today! 800-638-2020 * Fax 800-545-0058 Email: SMPRODINTL@aol.com

Test Instruments, Equipment, Tools & Supplies For Electronic Production, Maintenance & Service 8931 Brookville Road, Silver Spring, MD, 20910 * 800-638-2020 * Fax 800-545-0058

CIRCLE 144 ON FREE INFORMATION CARD

COUNTERSURVEILLANCE **MANUFACTURER**

AI-6600 PHONE TAP DETECTOR

DETECTS:

- Radio Frequency
- Series and Parallel Taps
- Line Impedance Taps
- Extension Phone Listeners

VIBRATING **TRANSMITTER DETECTOR**

DETECTS:

- Body Wires
- FM Wireless Mics
- **AM Transmitters**
- **UHF Transmitters**



AI-5500 COMPLETE SAFETY SYSTEM

DETECTS:

- All Phone Taps and Extension Phone Listeners
- · All Body Wires, Wireless Mics, AM/FM and UHF Transmitters DEFEATS:
- All Body Wires, Transmitters and Distance Microphones with its built-in white noise generator



\$18995



TRVD-900 TRANSMITTER / TAPE RECORDER VIDEO DETECTION SYSTEM

DETECTS:

- Body Wires
- FM Wireless Mics AM Transmitters UHF Transmitters
- · Tape Recorders · Video Equipment

Alerts User By Vibrating and/or Illuminated LEDs

\$49500

WSS-100 WIRELESS SURVEILLANCE SYSTEM SEES & HEARS EVERYTHING!

FEATURES:

- 2.4 GHz Video / Audio Transmitter
- 4 Channel Receiver 300' Transmission Range
- Black & White CCD w/ Auto-Iris Lens 410(H) TV Line Resolution
- FCC Approved Frequency



Send \$6.00 for 32-Page Catalog FREE w/ Purchase)

Items May Be Purchased by Certified Check, Money Order or C.O.D.

AMERICAN INNOVATIONS, INC.

119 ROCKLAND CENTER ~ SUITE 315 - NANUET, NY 10854

Voice: (914) 735-6127 • Fax: (914) 735-3560 HTTP://WWW.SPYSITE.COM · E-MAIL: AMERICAN@SPYSITE.COM **Discounts** Available

Quantity



THE 3rd HAND

EVER NEED A 3rd HAND WHILE TRYING TO SOLDER 2 PIECES TOGETHER? SO YOU LAY THE SOLDERING IRON ON THE TABLE AND PUT A WEIGHT ON IT. NOT ONLY DOESN'T IT WORK BUT ITS DANGEROUS. TRY OUR SOLUTION A WELL BUILT BASE THAT HOLDS THE IRON IN PLACE TO FREE YOUR HANDS FULLY A DJUSTABLE, WILL FIT \$49.95 MOST IRONS

KIT INCLUDES BASE AND SOLDERING IRON & COMPLETE INSTRUCTIONS

TO ORDER OR MORE INFORMATION MAIL TO R&S

2788 C.R. 135 **DOLA OHIO, 45835**

TEL.: 419/759-2558 FAX: 419/365-5112

MASTERCARD - VISA

\$5 S & H

SUGGESTED

RESALE

MACHINE SHOP

The Smithy 3-in-1 lathe-mill-drill gives you all

3 basic machine

tools in one easy-to-use benchtop machine. Save time & money. For home or business.

Call for your FREE Info Pak & instructional video.

1-800-345-6342 Ask for



Operator PE4

or write

Dept. PE4 **9** Smithy Ann Arbor, MI 48106-1517

Mini-Mods

Miniature Engineering Modules

Add real time to your design today!!!



with the Pocket Watch only \$19.

1"x1", keeps real time w/ alarm function. perfect for Basic Stamps and micro-controllers, simple serial communication




SOLUTIONS CUBED

www.solutiona-cubed com

Whaddya Say To A Guy Who's Had The Same Job For 50 Years. Has Never Called In Sick Or Showed Up Late. Never Taken A Vacation Or A Holiday, Never Asked For A Raise Or Griped **About His Bonus** And, Believe It Or Not. Has No Plans For Retirement?



Remember - only you can prevent forest fires.



NEW DX SERIES DMMs

RRANTY

COVERS FULL PERFORMANCE

Bel MERIT DX Series DMMs have best values for performance, features and dependability with 3 year warranty.

Each DX model has standard DMM measurements with a set of additional capabilities; diode, continuity, TRhFE, capacitance, inductance, frequency, logic and temperature.

Additional features include auto power-off, data hold, annunciator, and input warning beeper & peak hold (DX451/DX460L only)

Deluxe holster, safety test leads and thermocouple probe (DX360T) suppliec as standard accessories.

MODEL	DX350	DX360T	DX400	DX405	DX451	DX460L
AC/DC Voltage (750V/1000V)	•			•		
AC/DC Current (10A)	20µ.	•	•			
Resistance (20MΩ)	2012.	2000M	•		2000M	2000M
Continuity Beeper/Diode						
Temperature w/Probe, Type K						
TRIFE				•		
Capacitance (20µF)				•		2000µ
Frequency (20MHz)						
Logic (TTL & CMOS)						
Inductance (20H)						
Auto Power-Off						•
Input Warning Beeper						
Data Hold		•				
Peak Hold					•	
Protective Holster						•
Suggested Resale Price	49.95	54.95	64.95	69.95	89.95	109.95

Lots more High Standard Test Instruments available

All in One Instrument, Oscilloscope, Power Supply, Function Generator, Frequency Counter, Multimeter, Capacitance, Engine Analyzer, Clamp-On, Electrical Tester and More.

See your local distributors or Call for Catalog

1-800-532-3221

(714) 586-2310 • FAX (714) 586-3399 SOLUTIONS FOR THE TEST INSTRUMENT P.O. Box 744, Lake Forest, CA 92630

New Surveillance Devices! Smoke Alarm and Table Clock Video Camero Ultra Triiniature video cameras hidden in smoke alarm or alarm clock - your choice. Wide field of view and super .1 lux low light sensitivity! Undetectable SC-600

TC-70 High quality B/W with 420 lines of resolution for ultra sharp images. Direct output of sharp images and audio. \$189.95 ea. Best price on surveillance cameras anywherel

Telephone Transmitter Kit hidden in dual modular adaptor

Transmits both sides of conversation to any PM radio up to 1/4
mile. "Snapkil" technology, Uses phone line for power and
antennal Goes completely unnoticed. MA-100 \$25,95

High quality cassette deck plugs
directly into telephone lack! Records up to
12 hours of conversations on a single cassette.
Recording starts and stops automatically when


THR-12 phone is used Visa/MC (800)594-1047
Telephone \$99 95 Free shipping! Check/MO Question line: (972) 255-749
Recorder Seymor-Radix Inc. Box 166055-E Irving,TX 75016





Devices with emezing capabilities can be monitoring your telephone and room conversations RIGHT NOW! Are you telephone and room conversations RIGHT NOWI Are you sure you're sefs? FREE CATALOG tells you feet! Includes Free Bonus deteils on featestic opportunities now open in Counter-Surveillance field. Exciting, immensely interesting and EXTREMELY profitable (up to \$250 hr) full/part-time income. Call Naw!





CABLE T.V.
Buy Direct From the Wholesaler
We will match or beat any advertising

Save \$55

- Tocom - Pioneer - Jerrold
- Zenith - Century - Panasonic

and more 1 Year Warranty 30 days money back Visual Concepts 1-888-838-4444 CONTROL YOUR WORLD
32K HC11
Low Cost Microcontroller boards & kits + Applications

http://zorinco.com or call (206) 282-6061

CLASSIFIED

CABLE TV

ATTN. CABLE box owners! Order your ID signal stopper now. Send \$23.00 to R.R. ENTERPRISE, Box 3532, Easton, PA 18043.

CABLE descrambling, new secret manual. Build your own descramblers for cable and subscription TV. Instructions, schematics for SSAVI, gated sync, sinewave, some free methods (HBO, Cinemax, Showtime, UHF, Adult)\$12.95, \$2.00 postage. CABLETRONICS, Box 30502PE, Bethesda, MD 20824.

CABLE TV equipment & accessories. Wholesalers welcome! 30 day moneyback guarantee! Free catalog! PROFORMANCE ELECTRONICS, INC., 1 (800) 815-1512.

CABLE descrambler! Anyone can build in seven steps with Radio Shack parts. Plans/kit from \$5.00. plus free bonus. 1 (800) 818-9103.

DESCRAMBLE cable using simple circuit. E-Z to follow instructions. \$10.00. Complete kit with free "Bullet Stopper". \$20.00. 1 (800) 5:22-8053.

CABLE "Bullet Terminator and I.D. Blocker". Electronically shields yourself and your box. Free Hackers Guide included. Lifetime guarantee. Wholesale prices.1 (800) 820-9024.

BIG Sale!! Notch filters \$18.00. External Activators \$125.00. Descramblers from \$99.00. Test chips from \$5,00. Bullet/I.D. \$10.00. Name brand cable descramblers from \$135.00. Let us beat your best price. 1 (800) 449-9189 Anytime.

CABLE TV descramblers. One piece units. Pioneer 6310's, Scientific Atlanta 8580's, DPV7's and others. Lowest prices. Money back guarantee. Houston, TX (713) 691-4610.

CABLE - test chips; Jerrold; Pioneer; Tocom; Scientific Atlanta, Zenith, Jerrold cubes; Pioneer programmable cubes; **HUDSON**, 1 (800) 863-3237.

CABLE TV notch filters. Request our free brochure by calling our voicemail at 1 (800) 433-6319 or write to STAR CIRCUITS, PO Box 94917, Las Vegas, NV 89193.

DESCRAMBLE cable with simple circuit added to Radio Shack RF modulator and using VCR as tuner, instructions \$10.00. TELCOM, Box 832P04, Brusly, LA 70719.

ZENITH compatible test chips-activates full test mode. All except PZ1. \$24.95 REALVIEW (888) 732-5843 Visa/MC/Cod.

"UNIVERSAL" descrambler - Works with virtually any system. Fully assembled. \$129.95 + \$5.00 S&H. "Bullet" Buster, - Protect your cable box against the infamous "bullet", ID and "cuckoo" signals. \$19.95 + \$3.00 S&H. Cable-Safe. Guarantee cable privacy. The one-way valve for your cable TV signal. \$29.95 + \$3.00 S&H. "Cable Unscrambled" - Everything you want to know about cable, but are afraid to ask. \$10.00. "Descrambler Schematics Revealed" - A powerful guide to descrambling schemes. \$10.00. "Baseband Video Explained" - Discover what a baseband signal is and how it's constructed. \$10.00. Special offer - Get all three booklets for only \$25.00! VISA/MC/AMEX.ELECTROMAN, Box 24474, New Orleans, LA 70184. (504) 482-3017. Free Catalog.

CABLE TV, descramblers, converters. Quantity discounts. 30 day free trial. Competitive prices. Call now! 1 (800) 322-0921 REGAL SALES, INC.

FULL line of cable descramblers and accessories for all types of systems. Test kits. Auto multimode. Etc... Everything you need. Call (808) 735-9988. Best price guaranteed.

CABLE Descramblers - Why rent! Own your cable TV equipment. Access all premium and basic channels. Please have model number of cable box when calling. CABLE CONNECTION at 1-888-83-CABLE.

CABLE TV Mega Cube Sale!! New!! Jerrold Multi Mode Cube with Auto-Timer \$119.00 ea. Jerrold Standard Cube + Filter \$88.00 ea./Super Pio-Q + Filter \$130.00 ea. Quantity discounts and Kits Available!! 1 (800) 660-CUBE. Place your order or leave a message on our voice mail order line.

ATTENTION PZ-1-2 cable box owners. Schematic for simple turn-on circuit. Send \$24.95 + \$3.00 shipping to W.A.W.G.&L., 78 Satinwood, Cheaktowaga, NY 14225.

SATELLITE EQUIPMENT

VIDEOCYPHER II descrambling manual. Schematics, video and audio. Explains **DES**, **EPROM**, CloneMaster, Pay-per-view (HBO, Cinemax, Showtime, Adult, etc.) \$16.95, \$2.00 postage. Schematics for Videocypher Plus, \$20.00. Schematics for Videocypher Plus, \$20.00. Schematics for Videocypher 032, \$15.00. Collection of Software to copy and alter EPROM codes, \$25.00. **VCII** Plus **EPROM**, binary and source code, \$30.00. **CABLETRONICS**, Box 30502PE, Bethesda, MD 20824.

DSS Hacking: How to construct and program smart cards, w/pic16C84, software. Complete DSS system schematics. \$16.95. CABLETRONICS, Box 30502R, Bethesda, MD 20824.

OBTAINING Sound for your VCII and VCII Plus is easy. No codes needed. Also DSS Test Card information.Details: 1 (800) 211-5635.

IMPROVE your satellite picture. Focus Maximizer is a diagnostic tool that optimizes feedhorn spacings. \$26.50. Free brochure. WATERSHED ELECTRONIC DEVELOPMENT (800) 756-7854.

MINIDISH satellite systems, surround sound, big TVs, total home entertainment systems. Discount prices. Free information. STAR VISION DIRECT: (800) 899-9707, 8am-10pm Pacific.

ECHO Star Satellite Dish Networks for sale, so call about these state of the art systems at (812) 295-4240.

Trees Make a World of Difference

Find out how trees can make a world of difference for you, and your neighborhood. For your free brochure write: Trees For America, The National Arbor Day Foundation, Nebraska City, NE 68410.

The National Arbor Day Foundation THE Case Against Patents. Thoroughly tested and proven alternatives that work in the real world. \$28.50. SYNERGETICS PRESS, Box 809-C, Thatcher, AZ 85552. (520) 428-4073. Visa/MC.

POOR reception on your A.M. radio? Our signal booster will help. Guaranteed! Send \$2.00 for details (refundable with order). FALA ELECTRONICS, PO Box 1376, Dept. 4, Milwaukee, WI 53201.

FM Micro-Broadcasting 88-108MHz. Assembled PLL transmitters and rf amps mono/stereo 1/2-100 watts. Photo catalog/info call (250) 642-2859. R. SCOTT COMMUNICATIONS, LTD. We ship world wide from Canada.

PLANS-KITS-SCHEMATICS

TRANSISTOR Data Tables - Given are the basic electronic parameters for the worlds popular transistors in one volume. A must for servicemen, hobbyists and engineers. Order "Transistor Data Tables" (BP401) for only \$9.95 (price includes shipping) from **ELECTRONIC TECHNOLOGY** TODAY, INC., PO Box 240, Massapequa Park, NY 11762-0240. USA and Canda only. US funds.

CRYSTAL Set Handbook - Visit antiquity by building the radios your grandfather built. Assemble a "Quaker Oats" rig, wind coils that work and make it look like the 1920's! Only \$10.95 plus \$4.00 for shipping and handling. CLAGGK INC., PO Box 4099, Farmingdale, NY 11735. US funds only! USA and Canada — no foreign orders.

HEATH COMPANY is selling photocopies of most Heathkit manuals. Only authorized source for copyright manuals. Phone: (616) 925-5899, 8-4

HACKERS catalog.Hard-To-Find kits and assembled equipment (Red box, spy, cable etc.).Low prices. \$1.00.SMITH-05, Box 371. Cedar Grove, NJ 07009

ELECTRONIC Project Kits. www.qkits.com. 1 (888) GO-4-KITS, 292 Queen St., Kingston, ON., K7K 1B8. QUALITY KITS.

MONITORS made simple. Learn to repair computer monitors! Case studies, illustrations, parts sources, manufacturers included! 136 pages, softcover. \$19.95 + \$2.50 shipping. Order today! Send check or money order to PIKES PEAK PRESS, 321 W. Henrietta Ave., P.O. Box 1301, Woodland Park, CO 80866. (719) 687-1499.

TRANSFER paper for printed circuits with laser or copier, excellent quality. 30 sheets 8.5 X10 with instructions \$24.00, send check or money order to G. SANTA MARIA, 1602-A Washington Ave., Suite #915, Miami Beach, FL 33139.

ALL-in-one catalog, 60 mouth-watering pages. CB/HAM/audio/TV/spy/broadcast/science projects, micropower broadcasting, broadcast transmitters, amplifiers, antennas, "secret books" start your own radio station and more. Send \$1.00 to PAN-COM INTERNATIONAL, PO Box 130-P4, Paradise, CA 95967.

AWESOME Kits: Voice changers, levitators, lasers, gas sensors and more! Catalog \$1.00. LNS TECHNOLOGIES, 20993 Foothill Blvd., Suite 307P, Hayward, CA 94541. Suite 307P, Hayw www.ccnet.com/~Instech Hayward,

BUSINESS OPPORTUNITIES

START your own technical venture! Don Lancaster's newly updated Incredible Secret Money Machine II tells how. We now have autographed copies of the Guru's underground classic for \$18.50. SYNERGETICS PRESS, Box 809-C, Thatcher, AZ 85552. (520) 428-4073. Visa/MC.

TELEVISION pays! Market the fastest selling, most advanced digital minidish satellite home entertalnment system. Discount prices. Free information, STAR VISION DIRECT: (800) 899-9707, 8am-10pm Pacific.

EASY work! Excellent pay! Assemble products at home. Call toll free 1 (800) 467-5566 Ext. 5730.

HOME-Based Travel Agency \$495.00. Overview (800) \$42-9304 Ext. 21928. DR. MITTEN (847) 872-5737.

EDUCATION

FCC/CET software. General Radiotelephone, CET preparation. Five 3.5 inch diskettes. Q/A format: interactive, comprehensive. EGA/VGA Complete program, \$35.00. TUTOR-TECH, 170 Locksunart Way, #2, Sunnyvale, CA 94087. (408)

INVENTORS

PATENT, Trademark, Copyright, Searches/Applications. C.J. HUSAR & ASSOCIATES. Searches for as low as \$190.00. Visa/MC accepted. Miriutes from U.S. patent office. P.O. Box 219, Garrisonville, VA 22463. (703) 551-4050 M-F 8am 4:30cm Est.





CABLE CONVERTER DIAGNOSTIC TEST CHIP

LOAD FULL ACTIVATION OF CABLE CONVERTER WE STOCK A COMPLETE LINE OF CHIPS, TOOLS,

WIRELESS QUICK INSTALL TEST BOARDS AND DIAGNOSTIC CUBES FOR ALL CONVERTERS! * AFTYONE IMPLYING ILLEGAL USE WILL BE * DENED SALE.WE SELL PRODUCTS ONLY!! TO TECHNICIANS OR CABLE REPAIR FACILITIES! #I IM CUSTOMER SERVICE & TECH. SUPPORT! ALL ORDERS SHIP WITHIN 24HRS, UPS/ FED-X. PRIORITY NEXT DAY SHIPPING AVAILABLE! SALE BUY 5 TEST BOARDS AND GET I FREE. MON-FRI - BAM-7PM - SAT IOAM-2PM EST. WEB PAGE HTTP://WWW.800-GOCABLE.COM

VSA VISUAL

COMMUNICATIONS INC. FOR ORDERS 1-800-GO-CABLE CATALOG & TECH. SUPPORT 717-420-4363 EST. 1976

BE AN ELECTRICIAN! Home study. Maintain and install electrical FREE LITERATURE: 800-223-4542 City/State Zip The Electrician School, PCDI. DEPTTEE341 6065 Foswell Road. Atlanta, Georgia 30328



30 Day Money Back Guarantee



ALL MAJOR CREDIT CARDS ACCEPTED

WE HAVE IT ALL! Surveillance

Infinity Transmitters FM Wireless Transmitter Kits **Vehicle Tracking Systems** Bug Detectors · Caller I.D. Telephone Register with Printer Long-play Recorders Wired Mikes . Shotgun Mikes **Telephone Recording Adapters** Alcohol Testers • Drug Testers Telephone Scramblers **Hidden Video Cameras Telephone Tap Detectors** MUCH, MUCH, MUCH MORE.

Our 27th Year!

Small catalog FREE. Larger catalog send \$5. Mail Order only. Visa, MasterCard and C.O.D. accepted for equipment only. Inquire for dealers' prices.

A.M.C. SALES, INC.

193 Vaquero Dr. • Boulder, CO 80303 Mon.-Fri. 8 a.m.-5 p.m. Mtn. Time 800-926-2488

(303) 499-5405 • Fax (303) 494-4924 Internet: http://www.siteleader.com/ catalogdepot/AMCSC-home.html E-mail: amc-sales@siteleader.com

Debco is a Kit Builders Paradise

Call Debco today for your FREE copy of The Electronic Experimenter's Journal

800 423 - 4499

Debco Electronics 4025 Edwards Rd. Cincinnati, OH 45209

CABLE TV CONVERTERS

Equipment & Accessories Wholesalers Welcome

Call C&D ELECTRONICS 1-800-310-1153 M-F 10a-6p

Popular Electronics, April 1997

ADVERTISING INDEX

Popular Electronics does not assume any responsibility for errors that may appear in the index below.

Free	Information Number Page	Free	Information Number Page
_	A&A Engineering84	151	MCM Electronics7
25	Ace Communications76	_	Mega Electronics99
_	Aegis Research, Canada76	147	Mendelson's8
	AES75	174	Mental Automation
26	Alfa Electronics74	171	MicroCode Engineering
28	All Electronics81	157	MicroCode EngineeringCV4
137	Allison Technology85	_	Millennium Enterprises101
_	Allstar Electronics96	_	Modern Electronics99
_	AMC Sales101	_	Mondo-tronics100
_	American Innovations98	_	National Control Devices82
_	Andromeda Research75	_	NRI Schools53
_	Acron96	_	Oldaker Mfg. Corp98
_	Base 2 Computer 75	43	Optoelectronics11
_	Basic Electrical Supply78	_	Orion Electronics88
_	Bell Merit99	156	ParallaxCV3
32	C&S Sales, Inc94	146	Parts Express92
_	Cable Discount97	175	Pioneer Hill Software16
_	Circuit Specialists86	47	Prairie Digital Inc78
_	Cleveland Institute of Electronics .19	144	Print97
_	Command Productions80	46	Print85
_	Comtrad Industries9, 13, 21	_	Quality Electronics82
_	Consumertronics79		School of Electronics88
50	Dalbani77		School of PC Repair75
73	Digi-Key Corp5	_	Silicon Valley Surplus96
_	EDE Spy Outlet 96		Smithy Company98
48	Electronic Rainbow83		Solutions Cubed98
_	Electronic Technology Today71	_	Tab Books15, 37
_	EMAC82		T.C. Tronics80
_	Foley-Belsaw91	143	Telulex78
-	Forest Electronics80	_	Transtronics88
-	Fotronic Corporation90	136	UCANDO Videos90
_	General Device Instruments75		US Cyberlab84
-	Grantham College of Engineering.4	_	Vision Electronics88
-	Greenleaf Electronics Inc76	_	Visual Communications101
-	Home Automation Systems97		Weeder Technologies84
-	Information Unlimited72		Weka Publishing93
	Interactive Image Technologies CV2	172	Windjammer Barefoot Cruises70
	Intronics, Inc75	_	WPT Publications88
-	KDE Electronics90	134	Xandi Electronics
	Mana85	•	07

ADVERTISING SALES OFFICES

Gernsback Publications, Inc. 500 Bi-County Blvd. Farmingdale, NY 11735-3931 1-(516) 293-3000 Fax 1-(516) 293-3115

Larry Steckler, EHF/CET
President (ext. 201)
e-mail advertising@gernsback

Christina Estrada
Assistant to the President (ext. 209)

For Advertising ONLY 1-516-293-3000 Fax 1-516-293-3115

Larry Steckler publisher

Arline Fishman advertising director (ext. 206)

Michele Torrillo advertising assistant (ext. 211)

Adria Coren credit manager (ext. 208)

Subscription/ Customer Service/ Order Entry 1-800-827-0383 7:30 AM - 8:30 PM EST

ADVERTISING SALES OFFICES EAST/SOUTHEAST

Stanley Levitan
 Eastern Sales
1 Overlook Ave.
Great Neck, NY 11021-3750
1-516-487-9357, 1-516-293-3000
Fax 1-516-487-8402
slevitan26@aol.com

MIDWEST/Texas/Arkansas/ Oklahoma, Colorado, Arizona

Ralph Bergen
Midwest Sales
One Northfield Plaza, Suite 300
Northfield, IL 60093-1214
1-847-559-0555
Fax 1-847-559-0562
bergenrj@aol.com

PACIFIC COAST/Mountain States

Anita Bartman
Hutch Looney & Assoc., Inc.
6310 San Vicente Blvd.
Suite 360
Los Angeles, CA 90048-5426
1-213-931-3444 (ext. 227)
Fax 1-213-931-7309

BASIC STAMP COMPUTERS

Tiny computers run PBASIC programs

BASIC Stamps are component-sized computers that run PBASIC programs. They have 8 or 16 I/O lines, which can be used for a variety of digital and analog purposes. And their language is both familiar and extensive; the language includes FOR...NEXT, IF...THEN, and GOTO, as well as XOUT, SHIFTOUT, DTMFOUT, and other special commands.

If you've heard about BASIC Stamps, but never took the plunge, now you can do so for less. We now offer a "Starter Kit" for just \$79. The kit contains everything you need to get your feet wet.

\$34

BS1-IC Module

8 I/O lines 80 instructions max. 2000 instructions/sec. 2400 baud serial I/O 14-pin SIP module

I/O instructions for pushbuttons, potentiometers, pulse measurement, PWM, serial I/O, sound, etc.

Programming Package \$99

Contains programming materials needed to program BASIC Stamps; includes cables, PC software, manuals, and free technical support.

Carrier Boards \$15-\$20

Provide small prototyping area, 9-volt battery clips, and programming connector. Not absolutely necessary, but recommended to make programming and experimentation easy.

FaxBack #6004



BS2-IC Module \$
16 I/O lines
500 instructions max.
4000 instructions/sec.
50k baud serial I/O
24-pin DIP module

Same I/O instructions as BS1, plus touch-tones, frequency generation, pulse counting, serial shift registers, X-10 powerline control, etc. I/O functions common to both modules have a higher resolution on the BS2-IC, due to its faster clock speed.



New 4-line serial LCD display is fun and useful for projects that require interaction with people. The display only takes one I/O line to operate, and can be controlled using simple SEROUT instructions in your program.

New
BASIC Stamp
Starter Kit for \$79!
Contains our original
BASIC Stamp rev. D,
plus software, cable,
and manual.



John McLean uses BASIC Stamps to gather data in Lechuguilla Cave (America's deepest cave, located in Carlsbad Caverns National Park).



Charles Walsh and his students in Great Falls, Montana, use BASIC Stamps in robotics projects.



Although it may be difficult to see here, that's a BS1-IC next to the white wires.

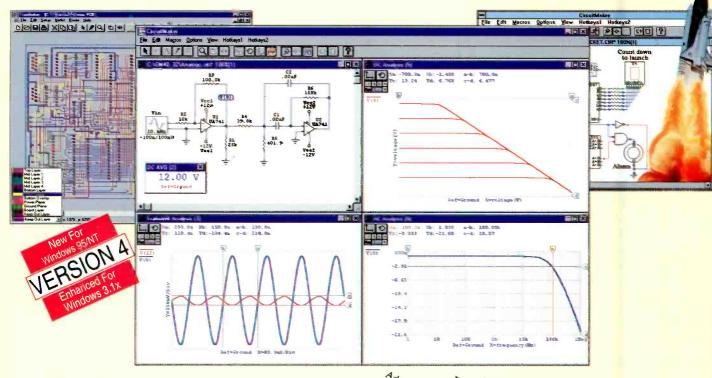
Issac Kurtz and John Bishop use BASIC Stamps in artificial hands at the Bloorview MacMillan Centre in Toronto, Canada.



3805 Atherton Road, #102 • Rocklin, CA 95765 • USA • Toll-Free Sales: (888) 512-1024 • Office/tech. support: (916) 624-8333 Fax: 624-8003 • FaxBack: 624-1869 • E-mail: info@parallaxinc.com • Ftp: ftp.parallaxinc.com • http://www.parallaxinc.com

CircuitMaker

The Virtual Electronics Lab



Professional Schematic Layout

CircuitMaker's schematic capabilities are unmatched and include many advanced editing features not found in similar programs. These powerful features minimize the time and task associated with drawing a schematic and insure a professional looking final product. Printout and export options are numerous and results are of the highest quality. But that's what people have come to expect from CircuitMaker.

Unlimited, Indestructible Devices

CircuitMaker ships with over 1500 devices. That's more (at no additional cost) than any competing product. If you need a device that is not included, CircuitMaker provides industry standard SPICE import and a powerful macro capability. These indestructible devices accurately emulate actual devices and enable the user to try all those "what if" scenarios with no risk and at no additional cost.

Accurate Simulation & Advanced Analysis

CircuitMaker features analog, digital and mixed-mode simulation. Obviously, simulation is of no value if the results are not accurate. CircuitMaker's simulation engine is based on Berkeley SPICE3, which is renowned for it's accuracy. That's why we can factually state that CircuitMaker provides it's user with the most accurate simulation available. Furthermore, CircuitMaker provides a wealth of analysis capabilities not found in other products in it's class. No other product offers this much simulation muscle at such a reasonable price.

Printed Circuit Board Output

CircuitMaker's PCB output capability helps you complete your design cycle, by generating a netlist that can be imported into any compatible PCB program. This is not a costly "add-on module", it comes standard with every copy of CircuitMaker. MicroCode Engineering also offers TraxMaker, a professional level, PCB layout and autorouting program for just \$299. Used in conjunction with CircuitMaker, TraxMaker completes a powerful end-to-end circuit design system.

Schematic Capture Simulation PCB Export Import Export Price							
CircuitMaker	YES	YES	YES	YES	YES	YES	\$299
Electronics Workbench version 4	YES	NO	YES	NO	NO	NO.	\$299
Electronics Workbench Engineer's Pack	YES	NO	YES	NO	YES	YES	§599

"CircuitMaker Shocks The Competition, With An Unbeatable Bottom-line"

Total Customer Satisfaction

At MicroCode Engineering we are committed to total customer satisfaction. When you purchase CircuitMaker you have the confidence of knowing that a trained staff of professionals is available to serve you after the sale. Our free unlimited custome service is second to none! Whether you have general or technical questions they will be answered promptly by a knowledgeable representative.

FREE Functional Demo

A free functional demo is available on the Internet at http://www.microcode.com on CompuServe (GO MICROCODE) and on America Online by doing a file search for CircuitMaker.

Call now to order or request additional information

800-419-4242





