ASTRONOMY ON THE WEB Popular Electronics Build a Multimedia

Add deep, rumbling bass to your favorite games and audio CDs at an affordable price

Monitoring Military Aircraft

Listen to real-life drama from the skies with an ordinary scanner

Build a Multi-Chrome Projector

Let its changing color patterns relieve everyday stress

A GERNSBACK

\$3.99 U.S. \$4.50 CAN.



NEW VERSION!

Electronics Workbench Version 5 with analog, digital and mixed A/D SPICE simulation, a full suite of analyses and over 4,000 devices. Still the standard for power and ease of use. Now ten times faster. Still the same low price.

Join over 75,000 customers and find out why more engineers and hobbyists buy Electronics Workbench than any other SPICE simulator. You'll be working productively in 20 minutes, and creating better designs faster. We guarantee it!

030

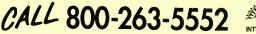
High-End Features

TRUE MIXED ANALOG/DIGITAL YES FULLY INTERACTIVE SIMULATION YES ANALOG ENGINE SPICE 3F5, 32-BIT DIGITAL ENGINE NATIVE, 32-BIT GMIN STEPPING YES TEMPERATURE CONTROL EACH DEVICE PRO SCHEMATIC EDITOR YES HIERARCHICAL CIRCUITS YES VIRTUAL INSTRUMENTS YES ON-SCREEN GRAPHS YES ANALOG COMPONENTS OVER 100 DIGITAL COMPONENTS OVER 200 DEVICE MODELS OVER 4,000 MONEY-BACK GUARANTEE 30-DAY TECHNICAL SUPPORT FREE

Powerful Analyses

DC OPERATING POINT	YES
AC FREQUENCY	YES
TRANSIENT	YES
FOURIER	YES
NOISE	YES
DISTORTION	YES

30-DAY MONEY-BACK GUARANTEE VERSION 5.0 FOR WINDOWS 95/NT/3.1.





FEATURES OF ELECTRONICS WORKBENCH VERSION 5 WHAT'S NEW

GENERAL

- SPICE simulation and wavelorm generation

- SAME GREAT PRICE

ANALYSES

- X Operating Point Calculates DC reports voltage at each node
- lumber of nodes. Specify starr and stop time odes Specify runge type litecade
- ier Magnitude and phase of DC and Flure
- lundomental frequency and an u
- reported as RMS sum. Specify device of interes nd reference nodes and range type and

circuit with up to 32K 11 bit word. Display

our es DC Valiage DC Current AC Voltage Current Voltage-Controlled Voltage Voltage Hed C rrent Cutrent Controlled W

COMPONENTS

- Polynomia Piece W vo Linea, Con
- Variable Resistor Resistor Pack Pola
- Dins SCR Trac and Full-Wave Bridge Rectifier sistors NPN and PNP Bits N and PChannel JFE 31 and 4 Terminal Enhancement and Depletion N
- ed IC A to D Converter Dito A Voltage and Converters 555 Timer and Monostable
- Gates AND OR NOT NOR NAND YOR NOR T state Buffer Buffer and Schmitt Trigge al RS IK IK C and D Flip Flops Hall a
- Full Adde s. Multiplexer: Demultiplexer: En. ode ators Bulb Voltmeter Ar
- Decoded / Segment Display Buzzer and Raw and Decoded Bargraph trols Differentiator Inte

- Crystal DC note: Mickern Tube and Back and Board Cinneen: 74 or C: 7400 7400 r 404, 7405 7406 7407 7408 7406 7410 7410 7412 7415 7400 7411 742 7415 7417 7487 7441 7442 7430 7432 7433 7417 7487 7441 7442 7445 7447 7411 7451 7455 7450 7460 7470 7447 7411 7451 7455 7450 7460 7470 7447 7411 7451 7457 7418 7466 7400 7491 7402 7430 74116 74107 74100 74110 74113 74114 74116 7415 7419 74117 74113 74114
- 74116 74125 74126 74133 74134 74138 74130 4141 74128 74188 74157 74158 74144 4115 74151 74157 74158 74159 74160 74162 74163 74164 74152 74165 74166 74160 74162 74163 74164 74165 74166 74169 4171 4174 74175 74181 74190 74191 74192 74194 74195 74198 74198

- FET MOSFET SCR. Triacs and IGBTs fro Reciber Joshiba Harr and Phillin



INTERACTIVE IMAGE TECHNOLOGIES LTD., 908 Niagara Falls Boulevard, #068, North Tonawanda, New York 14120-2060/Telephone 416-977-5550 TRADEMARKS ARE PROPERTY OF THEIR RESPECTIVE HOLDERS. OFFER IS IN U.S. BOLLARS AND VALID ONLY IN THE UNITED STATES AND CANADA. ALL ORDERS SUBJECT TO \$15 SHIPPING AND HANDLING CHARGE.

Fax: 416-977-1818- Internet: http://www.interactiv.com CompuServe:71333,3435/BBS:416-977-3540/E-mail:ewb@interactiv.com CIRCLE 13 ON FREE INFORMATION CARD



COVER STORY

37 Build a Multimedia Subwoofer

If you're tired of the tinny audio coming from your computer's speakers, and are not at all impressed with the weak and lifeless sound effects those speakers produce, this project is for you. For under \$80, you can add powerful bass to all of your favorite multimedia games and audio CDs with this easy-to-build subwoofer— *Rodrick Seely*

C O N S T R U C T I O N

41 Build a Multi-Chrome Projector

Sit and watch this unit's changing color patterns for just a few minutes and it will provide you with some biofeedback-type stress relief. Or just use it any time you need a light source of various colors. Either way you apply it, it's hard to look away from this device once it's on—*Skip Campisi*

48 Build a Temperature Adapter

Just how cold is it around your workbench this winter? How hot is that IC really getting? Now you can find the answers to all of your temperature questions by connecting this simple circuit to your DMM—Marc Spiwak

FEATURES

45 Monitoring Military Aircraft

Every day there are several real-life dramas unfolding over the skies of the United States. If you'd like to listen in on the exciting transmissions of our nation's military pilots, you're in luck. With an ordinary scanner and the listening tips given in this article, you'll feel as if you're part of the action in no time *—Laura Quarantiello*



Page 37



Page 41



Page 45

POPULAR ELECTRONICS (ISSN 1042-176-X) Published monthly by Gernsbock Publications. Inc. 500 Bi-County Boulevara, Farmingdale, NY 11735 Second-Class postage paid at Farmingdale. NY and at additional mailing offices. One-year, twelve issues, subscription rate U.S. and possessions \$2195. Canada \$28:84 (includes G.S.T. Canadian Goods and Services Tax Registration No. R125166280), all other countries \$29.45. Subscription arders payable in U.S. funds only. International Postal Money Order or check drawn on a U.S. bank U.S. single copy price \$3.50. Copyright 1996 by Gernsback Publications. Inc. All rights reserved. Hands on Electronics and Gizmo trademarks are registered in U.S. and Canada by Gernsback Publications. Inc. Popular Electronics trademark is registered in U.S. and Canada by Electronics Technology Today. Inc. and is licensed to Gernsback Publications. Inc. Printed in U.S.A.

Postmaster: Please send address changes to Popular Electronics, Subscription Dept., P.O. Box 338, Mount Marris, IL 61054-9932

A stamped self-addressed envelope must accompany all submitted manuscripts and/or artwark or photographs if their return is desired should they be rejected. We disclaim any responsibility for the loss or damage of manuscripts and/or artwark or photographs while in our possession or otherwise.

As a service to readers. Popular Electronics publishes available plans or information relating to newsworthy products, techniques, and scientific and technological developments. Because of possible variances in the quality and condition of materials and workmanship used by readers. Popular Electronics disclaims any responsibility for the safe and proper functioning of reader-built projects based upon or from plans or information published in this magazine.

ANUARY 19 0 - 7

PRODUCT REVIEWS

23 Gizmo

RadioShack DX-394 Receiver, Goldstar Model F-191 Wall-Hanging Audio System, Cobra Model RDL/712SW Radar Detector, MindDrive Thought-Driven Software, and much more

COLUMNS

12 **Multimedia Watch**

Speakers that Roar, and More—Marc Spiwak

16 Net Watch

Astronomy on the Web-Dan Karagiannis

20 **DX** Listening

Winter DXing—Don Jensen

58 Think Tank

Semiconductors and a Look Back—John Yacono

61 Ham Radio High-Band Antennas—Joseph J. Carr

64 Antique Radio Antique Radio on the Web—Marc Ellis

66 **Computer Bits** Coming Trends—Jeff Holtzman

68 **Circuit Circus**

Electronic Sensors—Charles D. Rakes

75 Scanner Scene

Area 51 Listening—Marc Saxon

DEPARTMENTS

- Editorial Δ
- 6 Letters
- 10 **New Products**
- 54 Annual Index
- 76 **Electronics Library**
- 77 **Popular Electronics Market Center**
- 110 Advertiser's Index
- **110A** Free Information Card

Popular Electronics

Larry Steckler, EHF. CET. editor-in-chief and publisher

EDITORIAL DEPARTMENT

Dan Karagiannis, editor Teri Scaduto, assistant editor Evelyn Rose, aditorial assistant Joseph J. Carr, K4IPV, contributing editor

Marc Ellis, contributing editor Jeffrey K. Holtzman, contributing editor

Don Jensen, contributing editor Charles D. Rakes, contributing editor

Marc Saxon, contributing editor Marc Spiwak, contributing editor John Yacono, contributing editor

PRODUCTION DEPARTMENT

Ruby M. Yee, production director Ken Coren, desktop production director Lise Baynon, desktop production Kathy Campbell, production assistant

ART DEPARTMENT

Andre Duzant, art director **Russell C. Truelson**, illustrator

CIRCULATION DEPARTMENT Jacqueline P. Cheeseboro, circulation director Theresa Lombardo, circulation assistant

Michele Torrillo, POPULAR ELECTRONICS bookstore

BUSINESS AND EDITORIAL OFFICES

Gernsback Publications, Inc. 500 Bi-County Blvd. Farmingdale. NY 11735 1-516-293-3000 FAX: 1-516-293-3115 Web: http://www.gernsback.com President: Larry Steckler

SUBSCRIPTION CUSTOMER SERVICE/ ORDER ENTRY 1800-827-0383 7:30 AM - 8:30 PM EST

Advertising Sales Offices listed on page 110

Composition by Mates Graphics

Cover by Loewy Design Cover Illustration by Chris Gould




Since some of the equipment and circuit-ry described in POPULAR ELECTRONICS may relate to or be covered by U.S. patents. POPULAR ELECTRONICS discloims any liability for the infringement of such patents by the making, using, or selling of such equipment or circuitry, and suggests that anyone interested in such projects consult a patent attorney.

Traxbaker A Virtual Environment For Growing Printed Circuit Boards

"Finally, a low cost, easy to use, professional quality, PCB design tool"

TraxMaker is a Printed Circuit Board (PCB) layout program that supports multiple layers along with full auto placement of components and autorouting of tracks. TraxMaker makes good design practice easy, according to user definable "Design Rules". It has a familiar, easy to learn Windows interface. TraxMaker is a truly cost effective package which is sure to handle your most demanding PCB design tasks. TraxMaker can be used as a standalone product or with compatible schematic capture products. When used in conjunction with CircuitMaker, TraxMaker completes a powerful beginning to end circuit design system.



TraxMaker Features

- Exceptionally easy to learn and operate
- 6 signal layers plus power and ground planes, top and bottom overlays, and solder and paste masks
- Built-in autorouter which provides routing of entire board, individual nets, pad to pad (without net), or interactive (using ratsnest)
- Automatic component placement with user definable placement grid and keep-out areas
- Full support for both through-hole and surface mount components
- Output to any Windows compatible printing device, Gerber files, and Excellon N/C drill file
- Import CircuitMaker, Protel, and Tango netlists
- Orthogonal, curved, and any angle tracks
- Design objects include tracks, pads, vias, arcs, free text, rectangular and polygon fills
- Includes a wide selection of component patterns and new patterns can be quickly and easily created
- Choose either Metric or English units
- Maximum resolution of .001 inches (1 mil)
- Maximum board size of 32 x 32 inches

Call Now to Order or Request Additional Information 800-419-4242

FREE Functional Demo

Product literature and a free functional TraxMaker demo are available on the Internet at http://www.microcode.com, on CompuServe (GO MICROCODE) and on America Online by doing a file search for TraxMaker

MicroCode Engineering Inc. • 573 West 1830 North Suite 4 Orem UT 84057-2030 USA + Phone 801-226-4470 Fax 801-226-6532 • Internet http://www.microcode.com

EARN YOUR B.S. DEGREE IN COMPUTERS OR ELECTRONICS



By Studying at Home

Grantham College of Engineering, now in our 46th year, is highly experienced in "distance education"—teaching by correspondence—through printed materials, computer materials, fax, modem, and phone.

No commuting to class. Study at your own pace, while continuing on your present job. Learn from easy-tounderstand but complete and thorough lesson materials, with additional help from our instructors.

Grantham offers three separate distanceeducation programs, leading to the following accredited degrees;

(1) The B.S.E.T. with Major Emphasis in Electronics.

(2) The B.S.E.T. with Major Emphasis in Computers.

(3) The B.S.C.S. — the Bachelor of Science in Computer Science.

An important part of being prepared to *move up* is holding the right college degree, and the absolutely necessary part is knowing your field. Grantham can help you both ways—to learn more and to earn your degree in the process.

Write or phone for our free catalog. Toll free, 1-800-955-2527, or see mailing address below.

> Accredited by the Accrediting Commission of the Distance Education and Training Council

GRANTHAM College of Engineering Grantham College Road Slidell, LA 70460



Bass Notes

Ask just about any audiophile and he or she will tell you what's most often missing from a poor-quality audio system—bass. When that booming quality is there, it only enhances a listening experience. But when there's very little bottom end to be heard, any serious listener will have a problem.

Now if you've ever used a standard, multimedia computer you should be able to appreciate that not only is there very little bass present, there's often *no* bottom end to the sound at all! Try playing a jet-fighter simulation game using standard multimedia speakers and you'll see what I mean. Often the explosions in such a game sound like little more than the white noise found on the dial between radio stations, and do not at all increase a player's "adrenaline rush."

Even worse is the sound you'll hear if you try to play an audio CD on your computer's CD-ROM. You'd never know just how rich the digital audio contained on that little disc is, because most multimedia speakers would make it sound like something played out of a pocket-sized transistor radio.

What can a computer-user do?

Well, the easiest thing to do would be to go out and buy a multimedia subwoofer. But unless you're prepared to spend at least a couple-hundred dollars, don't expect to be happy with the results you get.

That's why this month, **Popular Electronics** presents a more affordable, do-it-yourself approach to solving the computeraudio problem. For under \$80 you can build the Multimedia Subwoofer—a unit that will really increase your appreciation of just how much bass does to enhance an audio system.

With the Subwoofer, sound effects will roar to life in your room, and music will sound so good you'd think you were listening to a high-quality, independent audio system. I know this from experience—I have the Subwoofer connected to my computer and I'm listening to a favorite CD of mine as I write this! The story begins on page 37.

Caragiannis

AmericanRadioHistory.Com

Dan Karagiannis Editor

How to make your car invisible to radar and laser...legally!

Rocky Mountain Radar introduces a device guaranteed to make your car electronically "invisible" to speed traps-if you get a ticket while using the product, the manufacturer will pay your fine!

bother reading this. I

can't tell you how



pened to me. Driving down The Phazer will the interstate with my "jam" both radar and laser guns, pre- cruise control set at eight venting police from miles over the limit, I catch a glimpse of a police car measuring your parked on the side of the sneed.

road. My heart skips a beat and for some reason I look at my speedometer. After I've passed the trap, my eyes stay glued to my rear view mirror, praying the officer will pass me up for a "bigger fish."

It seems that as speed-detection technology has gotten more and more advanced, speeding tickets have become virtually unavoidable. And although devices exist that enable motorists to detect these speed traps, they are outlawed in many states including mine

The solution. Today, Rocky Mountain Radar offers drivers like me a perfect solution-the Phazer. Combining a passive radar scrambler with an active laser scrambler, the Phazer makes your automobile electronically "invisible" to police speed-detecting equipment.

The radar component works by mixing an X, K or Ka radar signal with an FM "chirp" and bouncing it back at the squad car by way of a

RADAR Reflected radar with an FM "chirp" Police radar LASER Special infrared heam with "noise" Police laser

waveguide antenna, effectively confusing the computer inside the radar gun. The laser component transmits an infrared beam that has the same effect on laser Lidar units.

PHATER

Shown actual size, the Phazer is only 3"W x 4"L x 1.5"H!

Perfectly

legal. Some radar devices have been outlawed because they transmit scrambling radar beams back to the waiting law enforcement vehicle. The Phazer, however, reflects a portion of the signal plus an added FM signal back to the police car. This, in effect, gives the waiting radar unit an electronic "lobotomy."

Best of all, unless you are a resident of Minnesota, Oklahoma or Washington, D.C., using the Phazer is completely within your legal rights.

HOW TO MAKE YOUR CAR DISAPPEAR

Radar and laser scramblers are devices that foil speed traps by making vehicles electronically "invisible" to police radar. Radar scramblers mix a portion of the radar signal with background clutter and reflect it back to the squad car. This technique, pioneered by Rocky Mountain Radar, creates an unreadable signal that confuses the computer inside the radar gun.

The laser scrambler in the Phazer works in a similar manner. It transmits a special infrared beam with information designed to scramble the laser signal. The result? Readouts on police radar and laser guns remain blank. As far as the police officer is concerned, your vehicle is not even on the road.

The Phazer makes your car invisible to police radar and lasers or the manufacturer will pay your speeding ticket!

How it scrambles radar.

Police radar takes five to 10 measurements of a vehicle's speed in about one second. The Phazer sends one signal that tells the radar the car is going 15 m.p.h. and another signal that the car is going 312 m.p.h. Because police radar can't verify the speed, it displays no speed at all. To the radar gun, your car isn't even on the road.

Works with laser, too! The Phazer also protects your vehicle from Lidar guns that use the change in distance over time to detect a vehicle's. speed. The Phazer uses light-emitting diodes (LEDs) to fire invisible infrared pulses through the windshield. Laser guns interpret those pulses as a false indication of the car's distance, blocking measurement of your speed. Again, it's as if your car isn't even on the road.

Range up to three miles. The

Phazer begins to scramble both radar and laser signals as far as three miles away from the speed trap. Its range of effectiveness extends to almost 100 feet away from the police car, at which point you should be able to make visual contact and reduce your speed accordingly.

Ticket rebate program. Rocky Mountain Radar is so confident that the Phazer will protect you from both radar and laser speed-detection devices that if you do get a speeding ticket within the first year while using your Phazer, they will pay your fine!

Encourage responsible driving. While the Phazer is designed to help you (and me) avoid speed traps, it is not intended to condone excessive speeding. For that reason, the manufacturer will only pay tickets where the speed limit was not exceeded by more than 30%, or 15 miles per hour, whichever is less.

Risk-free. Thanks to the ticket rebate program, speed traps don't make my heart skip a beat anymore.

Try it. Your car will be invisible to police radar and laser, or the manufacturer will pay your fine! It's backed by our risk-free trial and three-year manufacturer's warranty. If you're not satisfied, return it within 90 days for a full "No Questions Asked" refund.

The Phazer is a completely legal way to protect yourself from speed traps (except

in OK, MN and Washington DC).

\$199 \$14 S&H The Phazer

Please mention promotional code 1901-PL-6678.



comtradindustries 2820 Waterford Lake Drive, Suite 102 Midlothian. VA 23113

Letters

Metered Words

DIGITAL PANEL METER CORRECTION

I'd like to point out some minor additions and corrections to my article, "Using Digital Panel Meters," which appeared in the October 1996 issue of **Popular Electronics**.

The article states, "One-half- and one-tenth-percent resistors are manufactured, but are very expensive and difficult to find in small quantities." They are still expensive, but Mouser Electronics now sells one-tenth-percent resistors in single quantities. Holsworthy 0.1% resistors are listed in its current catalog at \$1.08 each, in the same standard sizes as one-percent resistors.

When the article was written, I had never used the prototype Automobile Voltage Monitor in hot weather. I have found that if the DPM module used in the prototype is exposed to the summer sun in a closed car, the entire LCD readout turns dark. It returns to normal when the heat is reduced. I do not know if this would occur with other DPM models. It has happened several times, and there is no apparent damage.

There are two minor corrections. In the first, on page 39, the description of the 6929-ME DPM module says, "the input impedance is less than 100 megohms." That should be "greater than 100 megohms." This is important when a high-resistance voltage divider is used, as in Fig. 7.

For the second correction, on page 79 the stock numbers for low-current LEDs from Digi-Key Corp. should be HLMP-4700QT-ND for red and HLMP-471QT-ND for yellow.

Sorry about any inconvenience these errors might have caused. —Bill Stiles

THINK TANK ADDITION

I just received in the mail today my November 1996 issue of **Popular Electronics**. It looks great.

However, I'd like to add something to my "Remote Tel-Bell Ringer" circuit,6 which is Fig. 5 in the *Think Tank* column of that issue (see pages 66 to 67 of the November issue for the circuit's description). Finding parts for a project isn't always the easiest thing in the world, so I thought I'd add some RadioShack part numbers for the components in the circuit.

For MOV1, you can use a RadioShack #276-568 varistor. The MOC3010 optoisolator (IC2) is available as part number 276-134. For neon lamps NE1 and NE2 you can use NE-2-type units.

Also, bridge rectifier BR1 can be obtained from RadioShack as number 276-1161. Finally, capacitor C1, the 1- μ F, 200-volt unpolarized unit is available as part number 272-1055.

Of course equivalent parts are available from other sources, but these just happen to be the parts I used. I hope this helps.

Thanks for publishing my work in *Think Tank*.

-Craig Kendrick Sellen

Thanks for contributing, Craig. We always appreciate it when circuit designers offer advice on locating the parts used in their circuits.

I should also add, to all our readers out there, that if we ever run a project with a hard-to-find part, and you happen to come across another source for it besides the ones we list, feel free to send it in to Letters. —Editor

KEEP IN TOUCH

Now there are more ways than ever to contact us at Popular Electronics.

You can write to: Letters Popular Electronics 500 Bi-County Bivd. Farmingdale, NY 11735

Or you can send e-mail to: peeditor@gernsback.com

And don't forget to visit to our Web site at: http://www.gernsback.com

HAVES & NEEDS

I need a circuit for Control-L or LANC. Do you know where or how I can obtain a circuit for the LANC Control-L for computer control of a camcorder or VCR. In particular, I need the VCR circuit, showing the schematic and connections, as well as an explanation of how it works. I would greatly appreciate any help.

WILLIAM CONLON P. O. Box 364 Litchfield, IL 62056

I have a Hickok CRO 5000A oscilloscope and am looking for a replacement for its CRT. The CRT is a four-inch Brimar SE4D with the following specifications: an approximate length of 13.25 inches; unblanking DC; accelerating potential, 3.8 kilovolts; usable viewing area of 4.8 \times 8 cm; phosphor, P.31. Some of the CRTs were manufactured in England by Thorn Radio Valves and Tube Ltd. in 1972. I wrote to the company twice, and did not receive a reply. IVAN ZACHEV

4859 Elmwood Street Muskegon, MI 49441


I have a question about a plug-in cartridge for a Commodore computer. I found a bunch of cartridges at a local hamfest, and one of them appears to be incorrectly marked. I opened it up and found inside a chip marked: "Ham tex C-64, board markings, assembly 325181-01, Fab 326182; a/w 326177 rev A."

Also printed on the case cover is "SYS 32768." When entered, the program seems to run, but I have no idea where to hook up inputs or outputs or what might be needed to isolate it from the transceiver. Any help with this, or any documentation that might be related, would be much appreciated.

By the way, I'm running this on a Commodore SX-64, and it would be great for using when I'm camping or any-where outdoors.

DANNY J. GADUT 8943 Cypress Avenue Fontana, CA 92335

AmericanRadioHistory.Com



MeterBOSS Test & Measurement Software for your PC

Build test and measurement systems from conventional off-the-shelf instruments quickly and inexpensively.

Only \$249

The MeterBOSS PC software combines conventional measuring devices and power supplies into a versatile, expandable test and measurement system. The readings from serial port-equipped multimeters, signal conditioners, panel meters and scales can be recorded and/or used as controls for the self-contained logic sequencer. The sequencer can operate low-cost serial port equipped power supplies, relays and l/ O modules to perform user designed application specific tests. MeterBOSS can automatically run test sequences, log data, monitor processes, linearize data, and create new meters from other meters. It is truly a low-cost alternative to IEE 488 systems and it does not require programming.

Typical Applications:

- Product Performance Tests
- Statistical Quality Control
- Durability Testing
- Prototype Evaluation
- Incoming Inspection
- Quality Assurance
- Spurious Event Capture
- Process Monitoring
- Power Consumption Analysis
- ISO 9000 Testing
- Lab Data Collection



VISA

YOUR FIRST MeterBOSS PERIPHERAL FREE!

Start your own expandable, low-cost test and measurement system today! One that is powerful, versatile and can use most measuring devices.

For a limited time, buy MeterBOSS software at the regular price of \$249, and receive *ABSOLUTELY FREE* a Metex True RMS handheld multimeter with PC serial communications interface (a \$149.00 value). Includes case, test leads, thermocouple and RS-232 cable.

It's all you need to get an application running with MeterBOSS!

Order Toll Free: 1-888-METER-SW

Teramar Group, Inc. 211 Teramar Way, El Paso, TX 79922 • (915) 833-0300 • Fax: (915) 833-0571 e-mail: 75777.3347@compuserve.com

Visit our home page at http://www.meterboss.com and download demo software

New Products

MULTIMEDIA DSVD FAX/MODEM

For economical desktop video conferencing or telecommuting, *Archtek America's SmartLink Mwave DocuPal* V.34 multimedia DSVD (Digital Simultaneous Voice Data) fax/modem allows two or more users to view and revise the same document on screen from various workstations at the same time. Revisions to the document can also be verbalized through the hands-free microphone. Designed to meet the growing needs of today's complex online communications and multimedia capabilities, the DocuPal also includes telephony and MIDI features.



At the heart of the fax/modem is DSVD technology, which multiplexes voice and data for simultaneous transmission over a single phone line. The DocuPal automatically regulates the stream so that data transmitting at 28.8 kbps drops to 14.4 kbps when voice is added. The auto-mode and dynamic rate renegotiation ensure the fastest available speeds, even when connecting with slower modems.

The DocuPal fax/modem also offers a full-featured phone and digital answering machine with remote message retrieval. A full-duplex microphone, which can be attached to the monitor, placed on a desk, or clipped to a lapel, assures the user of hands-free communication. The fax/modem automatically routes incoming calls to the proper function.

 DocuPal comes with ArchShare proprietary software, which provides support for simultaneous communication between up to eight worksta tions, including full-featured whiteboard editing. Sound Blaster-compatible audio/MIDI functions support music, voice-over, and 3D effects. With CDquality audio. DocuPal can transform a PC into a full-scale mixing board with simultaneous playback of multiple WAV files.

The DocuPal DSVD fax/modem has a suggested retail price of \$439; an optional headset, with volume control, costs \$25. For more information, contact Archtek America Corporation, 18549 Gale Avenue, City of Industry, CA 91748; Tel. 888-272-4835; Fax: 818-912-9700; Web: http://www.archtek.com.tw.

CIRCLE 80 ON FREE INFORMATION CARD

FIELD-SERVICE KIT

Fieldpiece Instruments' HS26K15 Fieldpack is a multifunctional, heavyduty instrument kit designed to meet the needs of field-service technicians. It features the HS26 top-of-the-line "stick"-style digital multimeter, which offers the 12 most popular ranges for use in the field. In addition to volts, ohms, and continuity, it performs capacitance tests and has a "hold" button. For measuring motor start current, it also has a max-hold function, which holds the highest reading.



The briefcase-style kit comes equipped with an array of test accessories, including a complete set of test leads, short and long probe tips, an alligator clip, and a full line of accessory heads; a clamp for measuring AC current, and dual-temperature, relativehumidity, and micro-amp heads. The accessory heads slip easily onto the top of the DMM to expand its test capability to meet almost any test condition. For remote access or hard-to-reach

AmericanRadioHistory.Com

spots, an accessory head can be placed where it needs to be, attached by test leads to the meter in the technician's hand.

The AC current clamp converts AC current to AC millivolts, allows the meter to display readings to 0.1-amp resolution, and reads up to 300 amps AC. It also features built-in capacitance testing. The dual-temperature accessory head, which is accurate enough for HVACR applications, converts temperature to DC millivolts. It measures two temperature sources simultaneously for comparison and features calibration pots for ice-bucket calibration in the field for accuracy up to $\pm 1^{\circ}$ F. The relative-humidity head converts relative humidity percentage (RH%) to DC millivolts and displays RH% at 0.1% RH resolution. The micro-amp accessory head converts µA DC to DC millivolts. It measures current in a heater's flame safety diode circuit to determine if gas is lit, providing HVACR technicians with an added margin of safety.

The rugged case features clearview pockets that hold and protect the instruments while allowing easy access, even when the case is hanging from the user's shoulder. Zippered back pockets and kangaroo pockets can be used to carry paperwork and other miscellaneous tools.

The HS26K15 Fieldpack costs \$449. For more information, contact Fieldpiece Instruments, 231 East Imperial Highway, Suite 250, Fullerton, CA 92635; Tel. 714-992-1239; Fax: 714-992-6541.

> CIRCLE 81 ON FREE INFORMATION CARD

ADJUSTABLE-DISPLAY MULTIMETER

Extech's Model 380206 multimeter features a display that tilts up to provide a wide viewing angle. The multimeter measures DC voltage up to 1000 volts with an accuracy of $\pm 0.5\%$; AC voltage up to 750 volts; AC and DC current, resistance, capacitance; and temperature in Fahrenheit or Celsius. It can be used to perform diode and transistor tests, and audible continuity is also featured. Readings appear in

Does your scale measure your weight and body fat accurately?

Tanita develops world's first integrated medical scale and body-fat analyzer.

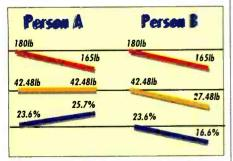
by J. Emerson Brown

at! Everyone hates it. Everyone has it, but some people have more than others. Fat cells, which burn very slowly, are nature's way of sustaining us during periods when food is scarce. But times have change—we're pretty well fed these days. It shows around my waist, and it probably shows around yours, too. No wonder health professionals recommend that men maintain an ideal level of no more than 23% body fat and women a level of 27%.

What is body fat? Regardless of where fat is on your body or what it feels like, it's unhealthy. It should be kept in check. Now I can check both my weight and body fat in the privacy of my own bathroom with Tanita's Body Fat Analyzer/Scale.


The invisible enemy! Unlike weight, body fat can't always be detected by the naked eye, and it certainly can't be measured on an ordinary scale. A person may have a slender appearance and relatively low weight, yet believe it or not, still have an unsafe percentage of fat. Unfortunately, with age, this situation often grows worse. There's a lot you can learn from knowing body fat. In fact, it's one

of the best ways to monitor a person's health at any age. Carrying too much fat makes people prime candidates for fat-triggered condi-



Body Weight Sody Fat Weight Body Fat %

Person A and B were the same height and weight and had the same percentage of body fat when they started to diet. Each lost a total of 15 pounds over the same period of time. Person A's diet consisted of simply cutting calories. He lost weight, but his percentage of body fat increased he is actually "fatter." Person B's diet combined cutting calories with a program of exercise. In addition to the 15 pound weight loss, his body fat has dropped to 16.6%.



What's your body fat percentage?

Monitoring body fat should be a regular routine for anyone who is dieting or trying to reach goals in fitness programs.

> tions such as heart disease, high cholesterol, high blood pressure, diabetes mellitus, digestive diseases and even some forms of cancer.

> **Simple to use.** Weight and body fat readings are simultaneous and immediate, and the body fat correlation with the results of underwater weighing. To use the TBF-511, simply enter your sex, age and height into the monitor, step on the platform, and results appear in about 30 seconds. And, by storing your personal data, you can make future readings even easier.

How the TBF-511 works. Tanita has re-invented BIA (bioelectrical impedance analysis). Long recognized as one of the most accurate methods of analyzing lean and fat body mass, BIA is based on height, weight and the speed at which an electrical current passes through the body. Tanita's BIA method is a process that guarantees accuracy, convenience and speed. A patented "foot-pad" electrode sends a low, safe current through your body and your weight plus body fat are calculated automatically.

The TBF-511 gives you control. This dual purpose device gives you a more complete picture of the shape you're in by accurately measuring your body's fat and lean mass. Your The patented "footpad"design sends a low, safe electrical current through the body to measure its composition. HEALTHY BODY FAT RANGE

	Under 30 yrs. old	Over 30 yrs. old
Males	14%-20%	17%-23%
Females -	17%-24%	20%-27%

weight-loss program becomes more effective when you know if you're losing pounds from fat or muscle. As for me, monitoring my body-fat percentage with the TBF-511 is now my regular routine (as it should be for anyone who is health-conscious or dieting) to make sure I'm losing, not gaining, fat. It gives me the facts I need to make the right decisions about diet and exercise.

Expert Evaluation. "We have thoroughly evaluated Tanita's new BIA method and find the diagnostics of the analyzers strongly correlate with estimates made with both the DEXA and underwater testing methods. Our results suggest that it is a unique and valid method for measur-

ing total body fat by weight and percentage and offers the advantage of increased speed and ease of measurement." Dr. Steven B. Heymsfield, Associate Director, Obesity Research Center, St. Luke's-Roosevelt Hospital, New York.

Risk-free. The TBF-511 Fat Analyzer/Scale comes with our 90-day risk-free trial and a oneyear manufacturer's limited warranty. Try it, and if you're not completely satisfied, return it for a full "No Questions Asked" refund.

* Do not use if you have a pacemaker. TBF-511 Fat Analyzer/Scale\$199 \$16 S&H

[BF-511 Fat Analyzer/Scale \$199 \$16 S&P

Please mention promotional code 1841-PL-6679.

For fastest service, call toll-free 24 hours day 800-236-7859



To order by mail, send check or money order for the total amount including S&H. To charge it to your credit card, enclose your account number and expiration date.

Virginia residents only-please include 4.5% sales tax.

comtradindustries 2820 Waterford Lake Drive, Suite 102 Midlothian, VA 23113

the 0.98-inch, 3-1/2-digit adjustable display. Accessories include test leads, a 9-volt battery, and a rugged, drop-proof case.



The Model 380206 adjustable-display multimeter costs \$99. For additional information, contact Extech Instruments Corporation, 335 Bear Hill Road, Waltham, MA 02154; Tel. 617-890-7440; Fax: 617-898-7864.

CIRCLE 82 ON FREE INFORMATION CARD

ROBOT KIT

OWI's Hyper Peppy robot kit is aimed at young hobbyists. It is easy for children to assemble, either alone or with their parents' help. Once assembled, the robot reacts to touch and loud sounds by changing direction. It is powered by two "AA" batteries.




Last year, the Hyper Peppy kit was selected by the Institute for Childhood Resources as one of their Top Ten Creative Products and 100 Best Children's Products. Among the criteria used in the selection process were safety, age appropriateness, lasting play value, durability, good transition from home to school, educational value, and "just plain fun."

The Hyper Peppy robot kit (Model 10 MV-969) costs \$24.95. For additional information, contact OWI Inc., 1160 Mahalo Place, Compton, CA 90220-5443; Tel. 310-638-4732; Fax: 310-638-8347.

CIRCLE 83 ON FREE INFORMATION CARD

SCOPE CALIBRATION SOURCE

Novatech's Model MTS529 scope calibration source generates a crystalcontrolled, 25-kHz square wave that has a fast rise time and calibrated amplitude. The front-panel decal contains all the information most users will need to check their oscilloscopes easily and effectively.



The palm-sized, battery-operated device can be used to test the horizontal timebase, the vertical amplifier, and the bandwidth of oscilloscopes. The period of the generated square wave has a time accuracy of 0.05% and is used to test the horizontal time base. The square wave rise time is less than 500 picoseconds, which allows the MTS529 to be used to test oscilloscope bandwidths beyond 500 MHz. The MTS529's amplitude accuracy is 5%, and can be used to verify the vertical amplifier of the oscillo-scope.

The MTS529 scope calibration source costs \$169 in single-unit quantities and \$85 each in 1000-piece quantities. For additional information, contact Novatech Instruments, Inc., 1530 Eastlake Avenue East, Suite 303, Seattle, WA 98102; Tel. 206-322-1562; Fax: 206-328-6904; Web: http://www.eskimo.com/~ntsales.


> CIRCLE 84 ON FREE INFORMATION CARD

PC FM-RADIO CARD

If you like to listen to music while you work, but routinely tie up your CD-ROM drive with business applications, check out one of three *FM Radio Cards* for IBM-compatible PCs from *Paradise Multimedia Products*, a product group of Philips Electronics. They allow you to listen to your favorite tunes—or ball games, news programs, or talk radio—while you work at your computer.

At the heart of each card is the Philips-designed FM tuner module, which supports the Radio Broadcast Data System, or RBDS. The RBDS module allows your PC to receive FM radio programs, along with any channel, station, or programming information that is sent out along with the radio signal. The FM radio cards automatically scan and store FM radio station information so that you can select stations based on frequency, music type, or programming style.

The entry-level card features the easy-to-use Smart Radio[™] interface, which looks like a radio console and stores up to 100 stations in memory. The software includes a built-in alarm that can be used to turn on the radio at a preset time.



The Sound and Radio Card adds SoundBlaster Pro capability. The 16bit sound card is Windows 3.1 and Windows 95 compatible, supports General MIDI and the Windows Sound System, and meets MPC 3 requirements. Digital recording and playback is supported in 8- and 16-bit resolutions in either stereo or mono at up to 44.1-kHz sampling rates.

To that list of features, the top-ofthe-line Wavetable, Sound & Radio Card also adds wavetable synthesis with 1-MB ROM of sound samples, 128 voices, and a drum kit.

Prices for the RBDS-compatible FM radio cards range from \$59 to \$139. continued on page 72

The Four-Year Electronics Degree Program That Really Hits Home!

Bring The Technology Home With A Bachelor Of Electronics Engineering Degree. No Hassles. No High Cost!



Now's the time to prepare for a profitable career.

We've lowered the cost of higher education.

It's true! You can earn a four-year Bachelor of Electronics Engineering Technology degree today ... and prepare yourself for a high-paying electronics career ... without quitting your job or ever leaving your home. Because World College, an affiliate of the Cleveland Institute of Electronics, offers you the total flexibility of independent study programs proven effective for people like you who truly want to succeed! World College independent study lessons help you build valuable skills



step-by-step, and expert instructors are personally available to you with a toll-free call. What a way to earn an education!

A world of opportunity.

Where is your career headed? With a four-year bachelor's degree from World College, you call the shots, choosing from incredible, high-paying opportunities in electronics, telecommunications, computer, electrical power, and many other growing fields. World College gives you the skills, the knowledge, the power to take advantage of your best opportunity in electronics. And you can do it all at your own pace!

Without leaving home.

World College continually works to provide its students with the most advanced education tools. From the latest equipment and reference books to breakthrough computer-simulated experiments, students are exposed to the latest technological advancements.

All the equipment, parts, and software you need are included in your affordable tuition, including more than 300 hands-on lab experiments you can complete in your home.

Choose your own pace.

Earn your bachelor's degree on your time — and at your pace because you pay tuition to World College only as you complete the upper-level semesters close to graduation. The faster you make it through, the less you pay. So you have an incentive to make your future happen quickly — yet the freedom to choose your own pace!

Send today for your FREE course catalog — and give yourself that future you've always wanted with an electronics degree education from World College.



Take charge of your future in electronics.

Four Powerful Reasons To Connect With World College Today:	
Earn your four-year degree!	
2. Self-paced training!	
3 Independent study in your home!	
4 Expert instruction!	
GiveMeThe	
Send me a FREE World College course catalog today!	
(Please Print Neatly)	
Name	
Address	
City	
State, Zip	
Phone ()	
Age	
For faster service, call 1-800-696-7532, or call	
1-804-464-4600.	
Or fax this coupon to 1-804-464-3687.	
WORLD	i
COLLEGE Lake Shores Plaza 5193 Drive, Suite 113 Virginia Beach, VA 23455-2500	
/// \\$ TE	
Affiliated with Cleveland Institute of Electronics WAH35	

Multimedia Watch


Speakers that Roar, and More

recently hooked up one of the best pair of multimedia speakers I've ever heard for a home computer or home entertainment system. The *ACS500*, from Altec Lansing, is one of the most adaptable multimedia speaker systems around. The system consists of two satellite speakers and a subwoofer. Each of the two satellites puts out 22.5 watts, and the subwoofer can belt out 40 watts of low-frequency energy, for sound you can really feel.

Within each satellite speaker, which towers nearly as high as a 20-inch monitor, are four drivers: two 3-inch midrange, one 2.5-inch full range, and one 1_{2} -inch dome tweeter. The satellites respond to frequencies from 32 Hz to 20 kHz. The subwoofer contains a 6.5-inch long-throw woofer that grunts at signals from 35 to 250 Hz.

What's really neat, though, is how the satellite drivers are used. In addition to all the fancy drivers, the system includes Dolby Pro-Logic circuitry that can really enhance any sound output. but most effectively sound that's been Dolby encoded for surround sound. That's why the ACS500 is also the perfect set of speakers for a home entertainment system. And two separate inputs allow you to connect the system to both your computer and something else-more than likely your VCR right now. But with computers now being able to play Video CD movies using software MPEG decoding, who knows how long it will be before we all want surround sound on our computers. (Actually DVD will deliver all that, but it's hard to say exactly when.) The Dolby system even has a built-in signal generator so that you can properly adjust the volume of the audio channels.

The bottom half of each satellite speaker forms the traditional pair of multimedia speakers, with a 3-inch midrange and tweeter in each. The top half of each satellite houses two drivers. The 3-inch midrange driver on top is aimed outward providing surroundsound output, while the 2.5-inch fullrange driver is aimed inward providing center-channel sound. In addition to



Altec Lansing's ACS500 multimedia speaker system consists of two 22.5-watt satellite speakers and a 40-watt subwoofer. Dolby Pro-Logic circuitry is built in.

the two separate inputs, line-level outputs for all signals are available on the rear panel of one of the speakers. That way you can use the Dolby decoding that the system provides for external BY MARC SPIWAK TECHNICAL EDITOR WINDOWS MAGAZINE

speakers you want to position away from your computer.

The guys at Altec Lansing have definitely done their homework on the ACS500, because the system really sounds great. I have no trouble recommending it to anyone wanting a highend multimedia speaker system. You, however, might have trouble parting with the money for these speakers the system has a \$450 list price. But, hey, top-of-the-line stuff always costs more. And it's usually worth it.

A NEW MOUSE

Microsoft has combined a wheel and a mouse in a new kind of pointing device, the Microsoft IntelliMouse. The IntelliMouse looks and feels just like the Microsoft Mouse 2.0, except that there's a wheel positioned between the two familiar buttons. Depending on the application, the wheel will let you scroll and zoom. Of course, the only applications right now are for Microsoft's software. The IntelliMouse provides support for Windows 95 Explorer, Office 97, and Internet Explorer 3.0.

Rotating the wheel scrolls up or down. You can also press down on the wheel like a third button to activate var-



Down in the Dumps features the Blubs, thumb-sized extraterrestrials who crash land in a smelly dump on planet Earth.

Fifteen years of microelectronic research makes conventional antennas a thing of the past!

This little box uses your home's electrical wiring to give non-subscribers, cable subscribers and satellite users better TV reception!

by David Evans

Technology corner

1. Why don't conventional antennas work as well as the Spectrum? Band\width of TV Signal 2 3 4 5 6 When TV sicnals Megahertz are tuned at the TV channel's center frequency, optimum RECEPTIO tuning has seen achieved. Other ant€nnas BEST can't offer center frequency tuning like the snowy snowy Spectrum Ancenna can. They only offer Spectrum system such tuning up to the Precision tuning edge of the center frequency. As a pesult your TV picture Other systems Non-precision tuning remains snowy_ 2. How does Spectrum use a home's electrical wiring as an antenna?



elleve it or not, the Spectrum Antenna smply Believe it or not, the operation "activates" the giant antenna that alleady exists in your home. Essentially, it uses all of the wiring throughout your home's walls and celings to make an antenna as large as your house for unbelievably clear reception of local broadcasting.

Spectrum antenna features

Parallel 75 ohm resistance or minimum loss of sign Signal search control

For selecting multiple antenna contigurations

Polarized three-prong plug for grounding For optimum signal grounding to eliminate noise and static

Resonant fine tuner control For dialing in crisp, clear TV stereo reception, eliminates ghosting

Dual AC outlets with built-in surge protection For plugging in additional TV/stereo equipment guarding against damage and electrical surges

ntil recently, the only convenient way to guarantee great TV reception was to have cable installed or place an antenna on top of your TV. But who wants to pay a monthly cable fee just to get clear reception, or have rabbit-ear antennas that just don't work on all stations? Some people just aren't interested in subscribing to cable. Or they may live in an area where they can't get cable and TV-top antennas aren't powerful enough. And what about those people who have cable or satellite systems but still can't get certain local stations in clearly?

Now, thanks to fifteen years of microelectronics research, a new device has been developed that is so advanced, it actually makes conventional antennas a thing of the past. It's called the Spectrum Universal

Antenna/Tuner. Advanced technology.

Just imagine watching TV and seeing a picture so clear that you'd almost swear you were there live. Just plug the Spectrum Antenna into a standard AC outlet and plug your TV into the Spectrum. You can remove the unsightly clutter of traditional TV-top devices gathering more dust than television signals. Get ready for great reception. Your TV will suddenly display a sharp, focused picture thanks to its advanced design "Signal Search" and "Fine Tuner" controls.

Uses your home's electrical wiring. The Spectrum Antenna is a highly sophisticated electronic device that connects into a standard wall outlet. The outlet interfaces the Spectrum Antenna with the huge antenna that is your home wiring network. It takes the electrical wiring in your house or apartment and turns it into a multi-tunable, giant TV reception station which will improve your TV's overall tuning capability. The results are incredible. Just think how much power runs through your home's AC wiring system-all that power will be used to receive your local broadcasting signals.

How it works. Broadcast TV signals are sent out from the local broadcast station (ABC, CBS, NBC, etc.). They interface with your home's AC power line system, a huge aerial antenna network of wiring as large as your home itself. When the Spectrum Antenna interfaces with the AC line, the signal is sent to its signal



processing circuit. It then processes and separates the signal into 12 of the best antenna configurations. These specially processed signals route themselves into 12 separate circuits. The Spectrum Antenna includes a 12-position rotary

Who can use Spectrum?

 Cable users-You have cable but you can't get certain local stations in clearly.

 Non-cable users-You don't have cable and want the stations to come in more clearly

• Satellite users-You have a digital satellite system but can't get local stations in clearly tapping switch, the "Signal Switch" control, which gathers twelve of the best antenna configurations.

The "Signal Search" offers varying antenna configurations for the user to select from the best signals of all those being sent. The signal then passes through the Spectrum Antenna's special "Fine Tuner" circuit for producing crisp, clear reception.

Risk-free offer. The Spectrum Universal Antenna/ Tuner comes with our exclusive 90-day risk-free home trial and a 90-day manufacturer's warranty. Try it, and if you're

not satisfied, return it for a full "No Questions Asked" refund.

Limited time offer! We realize that most people have more than one TV In their home. We are offering a special discount on additional Spectrum Antennas so you get great reception on all your TVs!

Spectrum Antenna™	\$39 \$4 S&H
Additional antennas just	\$34 S&H free
Please mention promotional cod	e 1492-PL-6680.
For fastest service, call toll-f	ree 24 hours day



WHERE TO GET IT

Access Software 4750 Wiley Post Way Building 1, Suite 200 Salt Lake City, UT 84116 801-359-2900 CIRCLE 60 ON FREE INFORMATION CARD

Altec Lansing Technologies, Inc. P.O. Box 277 Milford, PA 18337-0277 800-648-6663 CIRCLE 61 ON FREE INFORMATION CARD

eMedia 2403 Aloha Street Seattle, WA 98112 206-329-5657 CIRCLE 62 ON FREE INFORMATION CARD

LucasArts Entertainment Company P.O. Box 10307 San Rafael, CA 94912 415-472-3400 CIRCLE 63 ON FREE INFORMATION CARD

ious functions. For example, AutoScroll automatically scrolls through a document at whatever speed you set. Bundled IntelliPoint software lets you customize the mouse functions. I'm comfortable with my old Microsoft mouse, and I usually stick with things that I'm comfortable with. However, people who are always looking for a new pointing device that will let them work faster will want to check out this unusual new mouse. IntelliMouse sells for about \$85.

NEW STUFF

If you fantasize about being an investigator, you might be interested in Activision's new game, The Pandora Directive. You get to be Tex Murphy. searching for a missing person in April, 2043. That person happens to be an ex-military individual, and he knows exactly what happened with the rumored UFO crash at Roswell, New Mexico, back in 1947. But it's easy to get yourself in trouble when the government's biggest secret is loose. All live characters, famous actors, different levels, multiple endings, and more, turn your computer into a Hollywood novel.

I'm not much of a hockey fan, or a sports fan in general, for that matter. However, from what I can tell from a beta version of Virgin Interactive's new

14 NHL Powerplay '96, hockey fans will

Microsoft Corporation One Redmond Way Redmond, WA 98052 206-882-8080 CIRCLE 64 ON FREE INFORMATION CARD

Philips Media 10960 Wilshire Blvd. 7th Floor Los Angeles, CA 90024 800-883-3767 CIRCLE 65 ON FREE INFORMATION CARD

Psygnosis, Inc. 919 East Hillsdale Blvd. Foster City, CA 94404 800-438-7794 CIRCLE 66 ON FREE INFORMATION CARD

Virgin Interactive Entertainment 18061 Fitch Avenue Irvine, CA 92714 714-833-8710 CIRCLE 67 ON FREE INFORMATION CARD

really like this game. The graphics are fairly realistic, and the fluid action is fantastic. Once you you get used to the animated graphics you'll feel like you're participating in live hockey on TV rather than playing a game. All the realism of professional hockey is here, including the choice to play in season games, playoffs, and so on.

I received a pre-alpha release of *Down in the Dumps* from Philips Media, and it looks interesting—the final version should be on sale by the time you read this for \$59.95. The Blubs are thumb-sized extraterrestrials who crash into a bunch of thugs in outer space. Both ships then crash land in a smelly dump on planet Earth. The Blubs have to find missing parts of their ship and repair the damage, but the thugs will do anything to prevent that. Your job is to help the Blubs out in any way you can. Really cool graphics bring this unusual game to life.

Three new games from LucasArts this month, Mortimer and the Riddles of the Medallion, Afterlife, and Indiana Jones and his Desktop Adventures. Combining action, discovery, and one of LucasArts' best gaming engines, Mortimer is an action game designed for kids ages 5 to 11. The game is based on the Rebel Assault engine, so the action is similar although it takes you to very different worlds.

Afterlife is the ultimate simulation

American Radio History Corr

game where players build and maintain heaven and hell. Souls must be kept happy in order for development to proceed without complications. Definitely an unusual game.

Indiana Jones and his Desktop Adventures lets you join Indy in literally billions of unique and varied mini adventure games. The games are highly suited for people who don't have the time required to play some of today's involved computer games. But each new Indy adventure, loaded with new characters, puzzles, and treasures, can be solved in about an hour. Set in Mexico in the 1930s, each game is rich with ancient Indian treasures that you and Indy must save for the world to enjoy.

Chronicles of the Sword from Psygnosis is set in the year 420 AD, the era of Arthur, Merlin, Lancelot, and Morgana. You play Gawain, who is called upon to help defeat Morgana's lust for power and her attempt to overthrow Arthur's reign. There are hundreds of locations to explore and plenty of puzzles to solve along your journey from Camelot to the evil Morgana's Lyonesse castle. Magic and mortality surround you throughout the game.

If you're interested in learning how to play the guitar, then you might be interested in the eMedia Guitar Method CD-ROM, from eMedia. The title makes good use of a computer's multimedia capabilities. There are 60 lessons to teach you everything, starting with the basics like stringing a guitar. There are over 30 videos and more than 3 hours of audio, with an option for male or female vocals. A built-in recorder lets you record your own playing and compare it to the instructor's. An automatic tuning feature helps you tune your guitar visually by playing into your PC's microphone, and an electronic metronome helps keep tempo. This one will cost you around \$59.95.



"I don't know about algorithms, but I dig Reggae and Jazz."

CATALOG SUPERMARKET



American Eagle Publications

American Eagle Publications offers a unique catalog of educational information about computer viruses, computer hacking, security and cryptography that you just won't find anywhere else. The information offered here goes far beyond the vague descriptions offered by most publications, giving you the solid how-to information you need if you want to explore these little-discussed subjects from a technical point of view. *\$2.00*

number 500 in coupon



Antique Radio Classified

Antique Radio Classified is antique radio's largest-circulation monthly magazine. A typical 10Cpage monthly issue contains articles and hurdreds of classifieds for old radios, TVs, ham equipment, hi-fi, art deco and transistor radios, telegraph, books & more. We also offer price guides and books on repair and restoration and guides for the novice collector. Antique Radio Classified is your link to the world of collecting old radios. Sample: **\$4.00**

number 502 in coupon



Top Secret Consumertronics

Top Secret Consumertronics features 200+ exciting and controversial Hi-Tech Survival Offers. Includes Computers, Phones, Crime, Security, Survival, Vehicles, Energy, Mind Control, Strange Phenomena, Medical, Financial, much more! Discover how people are making \$\$\$\$ hacking just about everything! How to protect yourself from hi-tech crimes. Since 1971. Shocking! Order today! \$5.00

number 504 in coupon

AMERICAN INNOVATIONS

SURVEILLANCE COUNTERSURVEILLANCE PROTECTION SECURITY EQUIPMENT FOR BUSINESSES, INDIVIDUALS & LAW ENFORCEMENT AGENCIES

American Innovations Catalog

Featuring: Micro Cameras, Hidden Cameras, Board Cameras, Voice Changers, Scrambling Systems, Tracking Devices, Transmitters, Bomb & Weapons Detection, Drug Detection, Telephone Analyzers, Tape Recorder Detection, Video Detection, Recording Devices, Telephone Recorders, PBX Security, Wireless Video Systems, Night Vision, Bionic Ears, Body Armor, Air Tasers, And Much More...

\$6.00 (Includes \$10 discount off 1st order.) number 501 in coupon



Electronics Purchasing Manual

For same day shipping, helpful technical assistance, no minimum orders and broad inventory selection, send for Mouser's newest catalog featuring 68,000+ components from 125+ leading manufacturers including 3M, Amp, NEC, SGS Thomson, Rohm and more. Mouser also provides many specialized services including crossreferencing, same day credit, drop shipments, scheduled orders and guaranteed pricing. **Mouser Electronics**, 958 N. Main St., Mansfield, TX, 76063. Sales (800) 346-6873; Fax (817) 483-0931; http://www.mouser.com; E-mail catalog@mouser.com.

number 506 in coupon



Giant Investigator, Police & Spy Catalog

Are you a secret agent or private investigator? Exotic electronics. nightvision, fiberoptics, ultrasonic and infrared devices, ultraviolet powders, miniature TV cameras and pocket size VCR's, telephone transmitter, lasrer listeners, SWAT radios, Spy tools, DTMF decoders, Voice Stress Analyzers, body heat detectors, plus books and videos. Hundreds of items! Subscription *\$5.00*. spyinfo@gnbc.com

number 503 in coupon



Information Unlimited

The catalog of amazing and fascinatng electronic and scientific products. Learn how to build a burning, cutting laser, an electronic gun capable of ballistic velocities, particle beams, surveillance devices, force fields, anti-gravity, mind control and hypnotism, ultrasonic, infrasonic shockwaves, telsa coils, lightning generators, free energy, telekinetic enhancers, time quenchers, plasma guns, high power pulsers for rail guns and exploding water, security, personal protection, electronic, magic devices plus etc., etc. *\$2.00 refundable on first order.*

number 505 in coupon

ORDER YOUR CATALOG TODAY!

Circle the numbers of the items you are ordering. Completely fill out the coupon. Enclose your payment, add \$1.50 for service and handling.

500 – American Eagle Catalog	- \$2.00	504 – Consumertronics Catalog – \$5.00
501 – American Innovations Catal	og- \$6.00	505-Information Unlimited Catalog - \$2.00
502 – Antique Radio Classified	- \$4.00	506 - Mouser Electronics Catalog - Free
503-CIAssociates Catalog	- \$5.00	
Payment, please check one	Check	Money Order
Total for items selected \$	Service an	d Handling \$1.50Total Enclosed
Name		

Street

City/State/Zip

Mail to: CATALOG DEPARTMENT, P.O. Box 5110, Pittsfield, MA 01203-5110

anRadioHistory Co

NET WATCH

Astronomy on the Web

Winter brings with it the crispest night-time skies. Step outside on any clear evening, look up, and you'll notice that, as your foggy breath disappears in the increasing darkness, you'll become aware of an increasing number of stars.

Some of you who read this have access to a telescope, which means those stellar objects in the heavens will look even better. Of course, a telecyberspace. As its name implies, the site contains a new deep-space photograph each day. You'll find views of star clusters, nebulae, planets, etc. Best of all, they were not all taken in similar fashion. Some of the shots contain views of the universe from an Xray point of view, etc. But no matter how they were taken or processed, the resulting images are all extremely crisp.

ocahoii http://entwrp.galc.nese	gov/epod/ap961005.html	CONTRACTOR OF THE OWNER OWN	A CONTRACTOR OF CONTRACTOR
Ast	ronomy Pictu	re of the Day	9 _{,5} ,
ucover the cosmool Each day a	different image or photograph explanation written by a prof		
自己的 建苯基 化二	October 5, 1	996	
百日日日日日		·	TUMINEL HE
	The same		
同時間間間			
		Contraction of	
电道思想增量		and the second s	

This view of the Horsehead Nebula is only one of the many stellar delights available at the Astronomy Picture of the Day site.

scope capable of gathering a lot of light, and as a result capable of resolving faint objects, can be quite expensive. So how do you see what treasures the night-time sky really has to offer?

Well, for starters, get in out of the cold. Make some hot chocolate, have a seat, and dial into your Internet account. Because, as you'll see, there's plenty of stargazing to be done on the World-Wide Web.

PICTURE OF THE DAY

The Astronomy Picture of the Day site is probably the best place to begin 16 if you're looking for stellar objects in Each image is accompanied by a detailed description from a professional astronomer. That way you'll know more than just the name of the object you're looking at, but also its distance from Earth, how it was probably formed, its location in the sky, and so on.

Another useful feature of the site is its extensive archive. Pictures from days past are available, making a wealth of the night sky's most important and fascinating objects easily accessible on any day. Each photo's description is also automatically loaded with the image.

Just one note before we move on.

AmericanRadi

BY DAN KARAGIANNIS

This is an obvious site to bookmark, considering it's updated daily.

A ROBOTIC TELESCOPE

Looking at images stored in servers in cyberspace can be really interesting. However, sometimes you might want to experience the thrill of choosing an object, and pointing a telescope its way. If you feel that way, this next site is for you.

The University of Bradford Robuic Telescope is a totally autonomous, 46cm telescope located high on the moors in West Yorkshire, England. This amazing observation device "decides" on its own when the conditions are clear enough to photograph the sky. But guess what? *You* get to decide what it photographs!

The University is kind enough to let anyone on the Internet register for viewing rights. You'll then be notified by e-mail that your password and registration went through. In that same message you'll also receive detailed instructions for how to place your observation request.

Basically, you'll be allowed to "ask" the telescope to look at any object in the northern night-time sky. Your request will be automatically scheduled and carried out by the telescope as time allows. When the object has been viewed, you'll be notified that it's ready to download.

Of course, just about any request you make will be of an object that is available somewhere on the Net. However, it's more fun to have your own personal view of the heavens.

And don't forget: things are always happening in the universe. This spring, for example, Comet Hale-Bopp is supposed to make an impressive appearance in the northern skies. It's safe to expect that this robotic telescope will be working overtime around then!

OUR OWN BACKYARD

So far, we've been talking a lot about distant, stellar objects. But don't forget that there are a lot of neat things to see right in the vicinity of this planet.

Give a Friend a Year of Electronics Fun this Christmas.

Does fighting the crowds at Christmas short-circuit your holiday fun? Don't blow a fuse this year...for the friend who shares your love of project-oriented electronics — or a youngster who may need only a spark to ignite a life-long interest — give a gift subscription to Popular Electronics.

Popular Electronics readers get the know how they need to build exciting, educational, and useful projects like these...a professional-quality home-security system...an autoranging frequency counter...a nine-band shortwave receiver...a radio-controlled car...a telephone scrambler...an aviation receiver...and even a robot!

PLUS...Gizmo, our honest and straight-shooting review of the latest consumer-electronics gear...Market Center, featuring mail-order merchants that are ready to help you in all your hobby activities...articles and columns covering every aspect of the electronics hobby including antique radio, shortwave listening, ham radio, computers, scanners, circuit design, and more! SAVE MONEY...A great gift to receive, Popular Electronics is also a great gift for *you* to give! The Special Holiday Rate saves you \$25.05* off the newsstand price on each gift. You can save another \$25.05* when you start or extend your own subscription at the same time. It's our "thank-you" for sharing Popular Electronics with a friend at Christmas.

Send no money, unless you prefer. We'll be glad to bill you in January, 1997. Just take a brief moment to go over your gift list and make sure you haven't forgotten anyone who might appreciate the many benefits of Popular Electronics. Then write the names on the attached Gift Certificate and mail it back in the postagepaid reply envelope . . . we'll take it from there!

Your friends will receive a handsome gift announcement card signed with your name just before Christmas. And all through the new year they'll remember and appreciate your thoughtful gift! So don't blow a fuse...take it easy and enjoy the holidays. Give Christmas gifts of Popular Electronics!


Popular Electronics *Basic sub rate-1 vr/\$21.95



This image of Comet Hyakutake was taken by the Bradford Robotic Telescope, April 4, 1996, during the dark hour of the Lunar Eclipse. Comet Hale-Bopp this spring should be a popular target for the telescope.

In other words, within our solar system. The Views of the Solar System site quite nicely fills the need for an organized collection of images and information about the Sun, planets, moons, asteroids, comets, and meteoroids found within our own cosmic backyard.

If I had to choose one word to describe this site it would be: "immense." This hot spot contains over 220 HTML pages of information, 950 high-resolution images and animations, and 880 megabytes of data! If you can't find it here, it's probably not relevant to what circles our Sun.



Here's a view of Saturn and two of its moons, Tethys (above) and Dione, that was photographed by Voyager 1 in 1980. This and other planetary images are available from the Views of the Solar 18 System site.

The site is designed like a tour. You can "travel" through space by simply clicking on a planet, or other object. Choose from the following links: Sun. Mercury, Venus, Earth, Mars, Jupiter, Saturn, Uranus, Neptune, Pluto, Asteroids, Comets, and Meteoroids & Meteorites

Clicking on an object takes you to a page containing information and images. While on each object's page, you can link to pages about its moons (if it's a planet) and other resources. Every bit of information is clearly explained on the pages (there are even links to a Glossary page that explains any unusual terms that are used in the text).

The History of Space Exploration contains information about rocket history, early astronauts, space missions, spacecraft and detailed chronology tables of space exploration. Check that link out if you would like to know more about what our predecessors have done to get closer to our planetary neighbors.

HOT SITES Astronomy Picture of the Day http://antwrp.gsfc.nasa.gov/apod/astropix.html

Bradford Robotic Telescope http://www.telescope.org/rti

Views of the Solar System http://128.165.1.1/solarsys

There's also a Table of Contents page with links to all of the various pages within Views Of The Solar System. That's useful if you'd like to jump straight to a topic of interest without following a series of links to get there

Finally, a People link takes you to a fully indexed list of famous individuals in astronomy. I thought it was a nice touch to give an insight to those responsible for our knowledge of the solar system and the universe.

Well, that's it for this month. Until next time, I hope you enjoy the views of space on cyberspace. And while you're online, don't forget to visit our Web site at http://www.gernsback.com. Feel free to e-mail me at peeditor@gernsback.com or send snail-mail to Net Watch, Popular Electronics, 500 Bi-County Blvd., Farmingdale, NY 11735.

What's better than speed reading? Speed Learning.

Speed Learning has replaced speed reading. It's a whole new way to read and learn. It's easy to learn...lasts a lifetime... applies to everything you read. It may be the most productive course you've ever taken.

Do you have too much to read and too little time to read it? Do you mentally pronounce each word as you read? Do you frequently have to go back and reread words, or whole paragraphs, you just finished reading? Do you have trouble concentrating? Do you quickly forget most of what you read?

If you answer "Yes" to any of these questions — then here at last is the practical help you've been waiting for. Whether you read for business or pleasure, school or college, you will build exceptional skills from this major breakthrough in effective reading, created by Dr. Russell Stauffer at the University of Delaware.

Not just "speed reading" — but speed reading — thinking understanding — remembering and — learning

The new Speed Learning Program shows you, step-by-proven step, how to increase your reading skill and speed, so you understand more, remember more and use more of everything you read. The typical remark from over one million people taking the Speed Learning program is, "Why didn't someone teach me this a long time ago." They were no longer held back by their lack of skills and poor reading habits. They could read almost as fast as they could think.

What makes Speed Learning so successful?

The new Speed Learning Program does not offer you a rehash of the usual eye-exercises, timing devices, and costly gadgets you've probably heard about in connection with speed reading courses, or even tried and found ineffective.

In just a few spare minutes a day of easy reading and exciting listening, you discover an entirely new way to read and think - a radical departure from anything you have ever seen or heard about. Speed Learning is the largest selling self-study reading program in the world. Successful with Fortune 500 corporations, colleges, government agencies and accredited by 18 professional societies. Research shows that reading is 95% thinking and only 5% eve movement. Yet most of today's speed reading programs spend their time teaching you rapid eye movement (5% of the problem), and ignore the most important part, (95%) thinking. In brief, Speed Learning gives you what speed reading can't.

Imagine the new freedom you'll have when you learn how to dash through all types of reading material at least twice as fast as you do now, and with greater comprehension. Think of being able to get on top of the avalanche of newspapers, magazines and correspondence you have to read...finishing a stimulating book and retaining facts and details



FOR FASTER SHIPMENT CALL 1-800-729-7323 OR FAX 1-609-273-7766

more clearly, and with greater accuracy, than ever before.

Listen — and learn at your own pace

This is a practical, easy-to-learn program that will work for you — no matter how slow a reader you think you are now. The *Speed Learning Program* is scientifically planned to get you started quickly...to help you in spare minutes a day. It brings you a "teacheron-cassettes" who guides you, instructs, and encourages, explaining material as you read. Interesting items taken from *Time* Magazine, *Business Week, Wall Street Journal, Money, Reader's Digest, N.Y. Times* and many others, make the program stimulating, easy and fun...and so much more effective.

Executives, students, professional people, men and women in all walks of life from 15 to 70 have benefitted from this program. Speed Learning is a fully accredited course...costing only 1/4 the price of less effective speed reading classroom courses. Now you can examine the same easy, practical and proven methods at home...in your spare time...without risking a penny.

Examine Speed Learning RISK FREE for 15 days

You will be thrilled at how quickly this program will begin to develop new thinking and reading skills. After listening to just one cassette and reading the preface, you will quickly see how you can achieve increases in both the speed at which you read, and in the amount you understand and remember.

You must be delighted with what you see, or you pay nothing. Examine this remark-

RadioHistory

able program for 15 days. If, at the end of that time you are not convinced that you would like to master Speed Learning, simply return the program for a prompt refund. (See the coupon for low price and convenient credit terms.)

RISK-FREE ORDER FORM

☐ YES! I want to try Speed Learning for 15 days without risk. Enclosed is the first of 4 monthly payments of \$32.25*. If I'm not completely satisfied, I may return it for a prompt refund.

□ SAVE 8.00! I prefer to pay the \$129.00 now, and save the \$8.00 shipping & handling charge. I may still return the program for a full refund.

Method of payment: (Federal Tax Deductible) Check or money order payable to Learn Incorporated

□ Charge to: L' Visa □ MC □ Am Ex □ Discover

 Card # ______
 Exp. ______

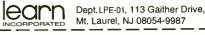
 Signature ______
 Phone (______) _____

 Phone (______) _____
 Name ________

 Name _______
 Address _______

 City ______State ____ Zip ______
 Zip __________

*Plus \$8.00 shipping and handling. U.S. funds only. For New Jersey residents, sales tax will be added.



DX Listening

Winter DXing

This is the time of year when shortwave DX is at its best. The static levels are low, and the long hours of winter darkness mean improved signals on the lower SW frequencies.

But for those of us living in the northern tier of states, winter means frigid temperatures, blustery snow storms, and icy roads. It's a time when social contacts with our friends seem all the more important.

That's why, ten years ago, a couple of veteran shortwave enthusiasts launched *Winterfest*, a mid-season weekend get-together for radio listeners. Bob Brown, a Pennsylvanian who then headed one of the major SW listener clubs, and Harold Cones, a college professor and longtime DXer, first kicked around the idea. They were joined by a third listener, Kris Field, to form what they laughingly call, "The Gang of Three."


Plans for that first gathering advanced smoothly. Others heard about the winter retreat and announced their intention to attend as well. There were 40 radio-listener hobbyists who turned up at the Fiesta Motor Inn in Willow Grove, PA, that snowy weekend a decade ago.

They had so much fun that they vowed to do it again. And they did, leaving behind the Fiesta's infamous "beautiful pink and purple Pancho Villa Room," recalls Cones, for a more comfortable Holiday Inn at Kulpsville, PA, not far from Philadelphia. The DXer event has continued there every winter for 10 years.

This year, Winterfest is scheduled for March 14-16, 1997. Cones says that any and all listeners out there are invited to join the several hundred already expected to attend the tenthanniversary gathering.

Last year, more than 250 attendedlisteners of all stripes, shortwave fans,

 CREDITS: Brian Alexander, PA; Richard Hankison, KS; Bob Hill, MA; Dan McCarthy, GA; David Sharp, FL; North American SW Association, 45 Wildflower Road, Levittown, PA 19057; World DX Club, c/o Richard D'Angelo, 2216 Burkey Drive, Wyomiss-20 ing, PA 19610. AM medium-wave listeners, scanner enthusiasts, beginners in the hobby, and longtime veteran tuners. Usually at least a few well known names in the SW broadcasting arena turn up. Jonathan Marks of Radio Netherlands and former Radio Canada International



The Knights of Daventry, the transmitters at the BBC's longtime broadcasting center, aired London's SW programming to the world for many decades.

host Ian MacFarland are semi-regulars.

At first, Winterfest was just a place where a handful of SW types could relax and talk DXing for a couple of cold winter days and nights, sharing pizza and beer. Over the years, though, it took on a more organized character. Now there are programs, seminars, and forums on a wide range of topics of interest to listening hobbyists. The chipin-and-buy pizza of the past has been replaced by a Saturday night banquet.

There are prizes to win, including shortwave receivers. Cones says there's something for everyone to enjoy, regardless of his or her experience in the hobby or particular listening interest. A special tenth-anniversary yearbook is planned. There are always receivers to tune and new equipment to view. Regulars say that Father John's

AmericanRadioHistory.Com

BY DON JENSEN

DXers' prayer guarantees a good weekend of tuning.

Though Winterfest formally runs from Friday to Sunday, some early arrivals show up on Thursday, while others who can't arrange the time off limit themselves to Saturday and Sunday. For full details, send a stamped, self-addressed envelope to Winterfest, P.O. Box 591, Colmar, PA 18915. But time is short, so if you're interested, write soon!

"The 'Fest has grown to become a major international radio event," Cones commented. "But in spite of its growth, it still retains the atmosphere of a family reunion...and the original intent, to get together to `just talk radio' has not changed over the past decade."

It should be fun!

KNIGHTS OF DAVENTRY

I recall a phrase from a bit of verse I ran across in an old radio magazine from the 1930s. It was "The Knights of Daventry," a poetic allusion to the British Broadcasting Corporation's shortwave transmitters in the early days when Great Britain had an Empire and the BBC had its Empire Service (a forerunner to the familiar World Service).

The pioneer broadcaster's transmitters and antennas were located in the little Northamptonshire town of Daventry. Then, after 69 years of broadcasting to the world, the Daventry facility was closed down in 1992, its duties assumed by newer BBC transmitting sites elsewhere in England, at Skelton in Cumbria, Wooferton in Shropshire, and Rampersham in Dorset.

Only the huge concrete blocks that had anchored some of the 31 transmitting antennas (which once stood on Daventry's Borough Hill) remain. They're now protected by the British heritage organization as part of a historical site.

According to Dan L. Smith, writing in the Radio Topics column of *Contact*, the monthly publication of the World DX Club, part of the site later was taken over by the local authorities as a recre-

Rugged.

Reliable.

High-performance

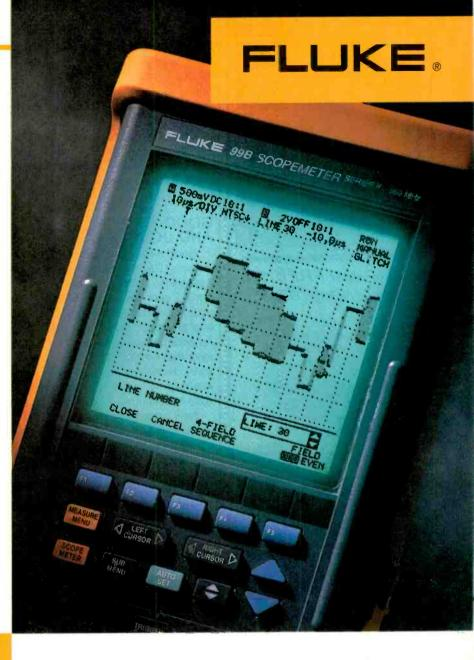
scope.

But one

feature really

stands out.





Special Offer.



1-800-92-FLUKE

The ScopeMeter[®] 90 Series test tools—with a 10X brighter screen.

Daylight or darkness. Indoors or out. No matter where you're troubleshooting, it's easier with our ScopeMeter 90B Series. They're the same rugged, dependable, hand-held scopes you know, only much easier to read thanks to a cold cathode fluorescent screen that's literally 10 times brighter.


They're also much more accurate, with a choice of 100 MHz or 60 MHz bandwidth and up to 5 Gigasamples/ second repetitive sampling rate. There's even video triggering, four hours of battery life and a new time and date clock feature.

And for a limited time, Fluke is offering its 92B, 60 MHz unit for only \$945. That's a savings of \$550 off the regular price of \$1,495. It's time you saw the light yourself.

To get your hands on a powerful ScopeMeter test tool, call Fluke today at 1-800-92-FLUKE.

© 1996 Fluke Corporation. P.O. Box 9090, M/S 250E, Everett, WA, USA 98206-9090, U.S. (800) 44-FLUKE pr (206) 356-5400. Canada (905) 890-7600. Europe (3) 40) 2 678 200. Other Countries (206) 356-5500. All rights reserved. FLU-281-104 CIRCLE 158 ON FREE INFORMATION CARD

ELECTRONIC COMPONENTS



Call for your **FREE** 332 page catalog TODAY!

- 68,138 Products
- 126 Manufacturers
- All Orders Ship Same Day
- No Minimum Order

800-992-9943 FAX: 817-483-0931 http://www.mouser.com sales@mouser.com

958 North Main St., Mansfield, TX 76063 CIRCLE 164 ON FREE INFORMATION CARD

ENTRO EARN YOU B.S.E.E DEGRE THROUGH HOME STUDY Our Highly Effective Advanced-Placement Program for experienced Electronic Technicians grants credit for previous Schooling and Professional Experience, and can greatly reduce the time required to complete the program and reach graduation. No residence schooling required for qualified Electronic Technicians. Through our Special Program you can pull all of the loose ends of your electronics background together and earn your B.S.E.E. Degree. Upgrade your status and pay to the engineering level. Advance rapidly! Many finish in 12 months or less! Students and graduates in all 50 states and throughout the world! Established Over 50 Years! Write or call for free Descriptive Literature. (601) 371-1351

OF ELECTRONICS ENGINEERING WIE 4251 CYPRESS DRIVE JACKSON, MISSISSIPPI 39212 ational area. Daventry's one-time BBC Club, a centuries-old, three-story building that served as a recreation center for Auntie Beeb's broadcasting engineers, is about to be converted into tourist-information and governmental offices.

Still in the planning stage, though, is a proposed \$53 million theme park and interactive science center on some 67 acres of the old broadcasting site. Could this be a Daventry Disneyland?

GOOD, BAD, AND UGLY NEWS

Good news! From several sources, including David Clark of the Ontario DX Association, I've heard that the call to arms I sounded last month about a possibly endangered Radio Australia was premature and unnecessary. The Australian Broadcasting Commission says that it has not lost faith in shortwave broadcasting and that Radio Australia will continue operations in spite of continuing funding pressures.

Now some bad news, as reported by Hans Johnson's Cumbre DX and others. Despite indications to the contrary by station staffers, CKFX, Vancouver, B.C., Canada, reputedly the world's lowest powered SW station at a puny 10-watt output, is off the air for good. The difficult-to-hear station on 6,080 kHz was a terrific bit of DX for those listeners who, over the years, were lucky enough to catch its signals.

An investment of \$1000 for a replacement transmitter was turned down by station management. The station, which went on the air decades ago, originally was intended to reach listeners in the more remote parts of British Colombia. Increasingly, AM and FM signals are reaching this audience.

And finally, some ugly news. The world of SWLing has always had a few hoaxers who concoct stories of rare and fabulous DX shortwave stations supposedly on the air. Decades ago, reports circulated among SW listeners about a Radio Nibi Nibi, said to be a rare Pacific outlet on a remote island of the same name. Its tuning signal, someone claimed, was the "sound of (falling) coconuts!"

Of course, some took these claims seriously and were furious when the hoax was finally exposed. Nibi Nibi has remained a legend among old-timer SWLs.

Now we have a neo-Nibi Nibi report

circulating via some Internet postings. Supposedly, Radio Kiribati, the shortwave outlet of the tiny Pacific island nation of the same name, had set up a SW relay transmitter in Macedonia, formerly part of the now-fragmented Yugoslavia. These programs, it was claimed, were directed to the Kiribati troops in the UN peacekeeping force in the Balkan country.

Suspicious SWLs soon confirmed that there were no such programs and no such relay station. In fact, not only are there no Kiribati troops with UN forces in Macedonia, there isn't even a Kiribati army.

"A good joke, though," comments Al Quaglieri in his Listener's Notebook column in *The Journal* of the North American Shortwave Association.

DOWN THE DIAL

Looking for some SW targets to tune? Try these:

DOMINICAN REPUBLIC—6,235 kHz. Radio Quisqueya in Puerto Plata can be heard afternoons and evenings until signoff about 0420 UTC. Programming features mostly Latin popular music and ballads, with periodic Spanish and English identifications.

GUYANA—5,950 kHz. Guyana Broadcasting Corporation is back on shortwave with new 5-kilowatt transmitters and refurbished antennas. Programming from this station on the northeastern coast of South America is mostly in English. It is scheduled on this frequency from 0900 to 2100 UTC, and on 3,290 kHz from 2200 to 0900 UTC.

IVORY COAST—7,215 kHz. Radio Cote d'Ivoire is a French-speaking West African shortwave station that also returned to the air after a long period of silence. This was logged during the afternoon hours until sign off about 2400 UTC. Also look for it after 0600 UTC.

MOLDOVA—7,520 kHz. Radio Moldova International, which broadcasts from a corner of what was once the USSR, is heard signing on in English at 0330 UTC with a newscast and commentary. **SUDAN**—7,200 kHz. Republic of Sudan Radio has been heard with Arabic programming, signing on at 0251 UTC with a xylophone interval signal and anthem. After a brief Islamic religious segment, the program continued with a news broadcast. It also operates on a parallel frequency of 9,024 kHz.

GIZMO

Desktop World Traveler

DX-394 COMMUNICATIONS RE-CEIVER. From: RadioShack, 700 One Tandy Center, Fort Worth, TX 76102; Tel. 800-THE SHACK. Price: \$299.95.

As the world changes, so does worldband or shortwave radio. Gone are the days when Radio Habana Cuba would broadcast a program called the *Voice of Viet Nam*. Gone are the propaganda broadcasts of the Cold War. Gone, for the most part, is the intentional jamming of foreign broadcasts.


Shortwave broadcasting remains an efficient way of reaching a mass audience, and most countries remain intent on promoting their culture through the broadcasts. That's not universally true, of course. Radio Canada International has seen its funding shrink continuously, reducing the capabilities and the stature of one of the best programmers present on the shortwave dial.

That's not to say that shortwave radio has lost its edge. In fact, it occurred to us recently while listening to an essay on international treaties and Islamic nations followed by a rendition of the 1970's hit "Hotel California"—on Radio Kuwait, that if you're not familiar with shortwave listening, you're missing out on some pretty interesting stuff.

So how do you get into the action? There are many receivers available for both beginners and experienced shortwave listeners, and many decisions to be made before buying. One of the first decisions to be made is whether you want a portable unit or a desktop receiver.

In many respects—especially with midpriced receivers—the issue is not one of quality, but one of user preference. We've used miniature receivers in the past that had excellent performance, and were ideal for traveling, but were not a pleasure to operate at home.

When we're sitting at home, looking forward to a lengthy session of listening or



DXing, we prefer a tabletop receiver like RadioShack's DX-394.

The DX-394 is a general-coverage communications receiver with a frequency coverage from 150 kHz to 30 MHz. It measures about $3\frac{1}{2} \times 9 \times 8$ inches and weighs in under $4\frac{1}{2}$ pounds. Two flipdown feet raise the front of the receiver up to a comfortable reading angle. As its name implies, the unit is perfect for a desktop.

The receiver is powered from the AC line through a fixed power cord, but a rearpanel jack allows it to be powered by 13.8volts at 450 milliamperes for mobile operation via a car's power system. Other rearpanel features are a phone plug for an external speaker, an RCA phono jack for audio line-level output, an SO-239 jack for 50-ohm antennas, and an RCA phono jack for high-impedance antennas. A 20-dB attenuator for the 50-ohm antenna input can be called on with a rear-panel slide switch mounted on the rear panel.

For our tests, we found that the included

2-foot telescoping whip antenna—which mounts to the receiver through a hole in the top panel—was sufficient for most general listening to international shortwave broadcasts. And that's exactly what the DX-394 is designed for, at least if its front-panel features can be taken as any indication.

The front-panel controls are separated into three main groupings. The POWER button is located in the top right corner, in a grouping with nine other buttons for dimming the display, setting the clock and timers, changing the tuner step size, storing frequencies in memory, turning the noise blanker on, and locking (disabling) the tuning knob and other buttons so they can't be accidentally operated.

Below that grouping is a 20-button tuning keypad, right next to the large, central tuning knob.

To the left of the tuning knob are four other rotary controls and switches for setting the volume, the RF gain, receiving mode (AM, LSB, USB, CW1, CW2), and fine tuning.

The top left of the receiver holds the lighted LCD readout. Its main function is as a tuning display, but it also indicates a host of other settings, signal strength (by a LCD S meter), clock, and more.

Tuning can be accomplished in several ways. The BAND button switches between long-wave (150-510 kHz), medium-wave (510-1730 kHz) and shortwave (1.73-30 MHz) coverage. When tuning shortwave frequencies, the METER button makes it easy to select one of the international shortwave bands. When pressed, the band indicator flashes on the display. While it is flashing, a press of one of the keys on the numeric pad will bring you immediately to either the 120-, 90-, 75-, 60-, 49-, 41-, 31-, 25-, 21-, 19-, 16-, 13-, or 11-meter band. (The band indicators are on the front panel above the numeric keys). When this method is used to tune to a band, the main rotary tuning control can be used to tune only throughout the band-when you tune above the top band edge, the receiver beeps, and the tuner wraps around to the bottom edge. It is also possible to set any two frequencies in memory to limit your tuning range. When either limit is passed, the tuning frequency wraps around to the other limit.

The FREQUENCY button allows you to directly enter a frequency of your choice, say, 11,730 kHz. If you tune that way, and then use the rotary tuning control, you can tune without regard to band edges. So when you get to the top of the 25-meter band, you can just keep on going to try to find out-of-band broadcasters.

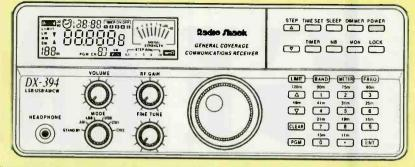
To make that tuning method faster, the tuning control is speed sensitive—the faster you turn it, the larger the tuning steps. The tuning step can also be chosen manually with the two STEP buttons. Possible step sizes are 0.1, 1, 5, and 10 kHz. A FINE TUNE rotary control always tunes in 0.1kHz steps.

The receiver recognizes the ham (amateur-radio) bands, also—at least in regard to tuning steps. If you set the tuning step to, for example, 0.1 kHz inside of a ham band, the tuning step will automatically be set to 0.1 within each and every one of the ham bands.

The tuning step in the medium-wave (AM broadcast) band is 10 kHz by default. It can be set to 9 kHz for use outside North America.

The DX-394 also features 160 memories—in 16 banks of 10 memories apiece to facilitate easy tuning. There is also a

Gizmo is published by Gernsback Publications, Inc., 500 Bi-County Blvd., Farmingdale, NY 11735. Senior Writers: Christopher Scott and Teri Scaduto. Copyright 1996 by Gernsback Publications, Inc. Gizmo is a registered trademark. All rights reserved.



The front panel of the DX-394 is uncluttered and easy to use, thanks to controls that are grouped logically for operation.



The front-panel LCD provides a very readable display of receiver functions, and includes a liquid-crystal S meter.

search tuning capability, but no memory scanning.

Available modes are AM, single sideband (lower sideband, or LSB, and upper sideband, or USB), and CW (continuous wave) for Morse code reception. Reception filters are not user-selectable, but are fixed to the mode. Two CW modes or filters are available.

The 160 memories retain only the frequency, not the mode. The memories are segmented into 16 ranges. Ten frequencies can be stored in each of the 13 broadcast bands (120–11 meters), plus 10 each in the long-wave, medium-wave, and shortwave bands. Storing memories is quick and easy—just press the METER button and the selected band. Then just dial the frequency, press the program (PGM) button, a memory-channel button, and the enter (ENT) key.

Recalling a memory is a simple matter of pressing the BAND (toggling to LW, MW or SW) or METER button, then a button 1 through 0 (corresponding to memories 1 through 10).

Five timers are available, as is a 30- or 60-minute sleep timer. Unfortunately, there is no way to control an external tape recorder. It seems a little strange to include five timers—a healthy number that would provide a convenient way to record multiple programs—without including a control output. We suppose that a voiceoperated (VOX) recorder could be used with the timer outputs, but that wouldn't be our preferred method.

The DX-394 is a very sensitive receiver and performs well when compared to other receivers in its price class—and even some more expensive ones. In strong signal

mericanRadioHistory Com

areas—such as our location in metropolitan New York, a long wire antenna seemed to be a little bit of overkill. Although the receiver wasn't prone to overload, we noticed more adjacent-channel interference with strong shortwave signals when a long-wire antenna was used, unless we switched the rear-panel attenuator on.

While the DX-394 is a fine shortwave receiver, it isn't cut out for other radio hobby uses. For example, it has no digital RTTY (radio teletype) or fax modes. Of course, external decoders can still be used to receive and decode RTTY and fax, but the filter bandwidths are, in most cases, too wide for good results.

The DX-394 also lacks features that can be found on more expensive receivers: passband tuning, AM synchronous modes, tone control, bandwidth and AGC (automatic gain control) selections, and computer control.

RadioShack's DX-394 provides good performance and is a reasonably good value for the shortwave listener who is looking for an entry-level tabletop receiver. However, experienced listeners and DXers who are continually searching for the difficult, hard-to-hear stations won't be happy with it. Radio amateurs, and those seeking utility signals, will also be disappointed with the unit.

No receiver can be everything to everyone, of course, and it's probably good that the DX-394 doesn't try to be. The features that we'd like to see in a tabletop receiver would probably boost the cost of the DX-394 out of the range of many of the entry-level listeners who the radio is designed to attract.

Just Hangin' Around

GOLDSTAR MODEL F-191 WALL-HANGING AUDIO SYSTEM. From LG Electronics U.S.A., Inc., 1000 Sylvan Avenue, Englewood Cliffs, NJ 07632; Tel. 201-816-2000; Manufacturers suggested retail price: \$599.

For the past couple of decades, home audio systems have been shrinking. Gone are the '70s, when we all had at least one wall devoted to components, tower speakers, and milk crates full of albums. Today—unless you're an avowed audiophile—it's quite unlikely that your stereo is actually the focal point of your living room.

In these days of microelectronics, mini systems have become increasingly popular. They're small, yet many of them sound big—and they take up less shelf space than your old LP collection once did.

But what do you do when all your shelf space is spoken for? After all, your CD collection demands some space, as do your books and magazines, videotapes, software, and perhaps some photographs or knick-knacks. What if you're in a dormitory room or studio apartment where you have precious little shelf space to begin with.

Perhaps your minimalist decorating scheme simply doesn't call for any sort of shelving. What about music then? You could put the stereo in another room and install remote in-wall speakers in the living room. A simpler solution would be to mount the Goldstar Model F-191 Wall-Hanging Audio System on any wall in the room.

The F-191 comes with a bracket and all of the necessary hardware for affixing the stereo system to any wall in your home. Of course, if space allows, the audio system can be more traditionally placed on a shelf or table.

The F-191's crisp, modern European styling is at home in any contemporary setting. Its look is unique. The one-piece unit measures just under 31 inches wide, 13 inches high, and less than 5 inches deep. The AM/FM radio, CD player, and cassette deck are located in the lower center. They are flanked by two-way speakers covered in the user's choice of grille cloths-black ("dark gray"), bright red, and fashionable hunter green panels are included. Hidden behind a matching grille cloth, the system's electronics are housed above the radio, CD player, and cassette deck, forming a visual "bridge" between the speakers.

The control panel has a clean, spare look. The silver-toned cover of the CD



compartment accounts for half of it; the black cassette deck covers another third. A slim panel that stretches above those is home to, from left to right, the standby indicator, the function display, the remote sensor, and a smaller display that indicates tape or cassette mode. All controls are located in the bottom right sector of the front panel.

In all, there are 23 buttons squeezed into a $2\frac{1}{3} \times 6\frac{1}{4}$ -inch control panel. We could discern no particular logic to their placement. They weren't grouped by component; frequently used buttons were placed along side those that we rarely touched; and the PLAY, PAUSE, STOP, FAST-FORWARD, and REWIND buttons were scattered among two rows.

The controls were particularly difficult to use in low-light situations. Although the power button is located somewhat apart from the others, in the lower left corner, when we tried to use the system in a darkened room before we were familiar with it, we kept trying to use the lighted standby indicator to turn it on. We also kept hitting the MEMORY SCAN buttons instead of the TUNE UP/DOWN buttons. When we wanted to play a CD, we had to turn on the lights.

Fortunately, the remote control is quite a bit better designed. The round POWER button sits alone above the others, which are separated into distinct groupings for selecting the function and controlling the tuner, CD player, and tape deck. Ovalshaped VOLUME CONTROL, MUTE, and EQ buttons form another set.

The remote control also offers automatic function selection. If you're listening to a CD, for instance, and want to switch quickly to the radio to catch the weather report, you can just hit one of the radio memory preset keys, and the system goes into tuner mode. The same automatic switching principle applies when you press either of the cassette PLAYBACK buttons, or the PLAY/PAUSE or RANDOM CD-control buttons.

Up to 30 station presets can be stored into the AM/FM tuner's memory. AM and FM stations are not separated into different banks.

FM reception was good. Even with the supplied "T" pole antenna, we were able to capture all of our favorites—even the out-of-area low-power college and community stations. Weak FM signals can be improved by pressing the STEREO/RIF (radio interference filter) button, which simply switches the receiver to mono mode.

AM reception was quite a bit better than what we usually find in consumer-grade receivers. We applaud Goldstar for taking the broadcast band seriously. We were using the F-191 during the last few weeks of the 1996 baseball season. Our favorites, the Yankees, were just a few games ahead of the Orioles in the race for the Eastern Division title, and every game counted. ESPN wasn't carrying the White Sox-Orioles game. Rather than watch the sports ticker on CNN Headline News or wait for the half-hourly updates on an all-news station, we tuned in WMVP from Chicago, and listened to the whole game. A couple of nights later, we listened to a game being played in Detroit. Talk about hearing "away" games!

Impressed by the ease with which we tuned in out-of-town sports, we tried some informal DXing—something that normally frustrates us with most consumer gear. However, we picked up AM stations from as far away as Des Moines, Iowa, using only the loop antenna provided with the F-191. You should be pleased with how easily you'll pick up "exotic catches" from the airwaves.

Moving from the tuner to the CD player is just a matter of pressing the CD OPEN/ CLOSE button, which causes the CD compartment lid to swing up like a garage door. Discs are placed on a spindle, labelside out. The door shuts automatically when you press PLAY, or you can close it deliberately using the CD OPEN/CLOSE button.

CD play options include repeat playback of a track, random playback of all (Continued on page 28)

Street Smarts

MODEL RDL/712SW SUPERWIDE 4 RADAR/LASER COMPLETE DETEC-TION SYSTEM WITH DIGITAL DATA DISPLAY. From Cobra Electronics Corporation, 6500 West Cortland Street, Chicago, IL 60635; Tel. 312-889-8870; Fax: 312-794-1930. Price: \$199.95.

"Never has there been a product with more potential to save lives and avoid accidents with less cost and trouble," says Bill Lewis, Chief of Police of Cape Charles, Virginia. "[It's] the best highway safety improvement I've seen in years."

Care to guess what product he thinks so highly of? A louder siren? Brighter warning lights? A much more powerful radar gun?

If you went with the radar gun, you'd be close. Chief Lewis was, in fact, talking about a "smart" radar detection system called Safety Alert, that uses radar detectors to warn drivers of road hazards. Developed by Cobra Electronics Corporation, the Safety Alert system uses special transmitters, mounted in police cars and emergency vehicles, to warn drivers of potentially dangerous fast-moving vehicles or stationary problems such as construction sites. Smart radar detectors use LEDs, LCD readouts, and audio signals to alert drivers to the type of hazard to expect.

Chief Lewis was speaking from personal experience. A few hours before dawn one rainy summer morning, he responded to a report of an accident. Due to highway flooding and poor visibility, two cars had skidded off the highway and were blocking the passing lane. Lewis positioned his cruiser, lights flashing, in front of the cars, and lit flares to warn on-coming traffic. Despite those precautions, several passing cars came close to hitting the police car. After about a half hour, a tractor trailer approached, creeping along at about 5 miles per hour. When the driver reached Chief Lewis, he told the officer that he was driving so cautiously because his radar detector had warned him of trouble ahead. and he offered his help at the accident site. Lewis had the truck driver block traffic until the accident could be cleared safely from the road.

Chief Lewis could have given that truck driver a ticket—radar detectors are illegal in Virginia. That doesn't stop drivers traveling through the state—and some Virginians, from using them, however. In the interest of public safety, Lewis felt that the Safety Alert system deserved a test. And, from his point of view, it passed with flying colors.

Lewis didn't even have to turn on the transmitter on that stormy night. The Safe-



ty Alert device was connected to his lightbar; when the lights were flashing, the transmitter powered up automatically, and made contact with the trucker's radar detector. "By alerting just one driver, it made my job safer and it helped the people behind the truck avoid accidents ... maybe even saved some lives. In my opinion, the risk of additional accidents on that rainy morning was great, and the signal transmitter reduced that risk."

HOW SAFETY ALERT WORKS

The Safety Alert is a two-part system, consisting of a transmitter and a receiver. Developed by Cobra, and built by Alpha Industries, Inc. (a commercial wirelesssemiconductor, integrated-circuit, and ceramic-component manufacturer in radio. microwave, and millimeter-wave frequencies), the transmitter is intended primarily for installation in police cars and emergency vehicles. Connected to the vehicle's lightbar, it begins transmitting as soon as the lights are turned on. The transmitter stops sending its signal when the emergency lights are turned off. It can also be used in public-utility and road-construction vehicles-or even on stationary construction barriers-all of which usually rely on their flashing yellow lights to warn drivers of construction sites.

The FCC-approved Safety Alert transmitter sends out K-band signals that can be picked up by any radar detector within a ^{3/4}-mile range. If the signal is intercepted by one of the approximately 20,000,000 radar detectors currently in use, the detector will respond as it would to any K-band radar gun, in most instances, by sounding a warning beep and flashing an LED. The driver won't know whatever he's about to encounter a high-speed police chase, an ambulance making haste toward the hospital, or road construction around the next bend. But, to avoid getting a speeding ticket, he will most likely respond by moving out of the left-hand lane and slowing to within a few miles of the speed limit. Driving slower, and being on the lookout for a speed trap, gives him a double advantage. First, driving at a slower speed gives him a longer response time when the hazard comes into his field of vision. Second, he is more alert to what is happening around him. As an added bonus, other nearby drivers are likely to slow down when they see one car doing so, figuring that the driver might have a radar detector and be aware of a police car up ahead.

If the radar detector on the receiving end is Cobra's Model RDL-712SW, however, the driver will know in advance just what to expect. The radar detector is equipped with an LCD readout on which two different types of Safety Alert messages might be displayed. When the police car or emergency vehicle is hurtling down the road, it sends an "Emergency Vehicle" warning. When it reaches its destination-the accident that Chief Lewis responded to, for instance---it transmits a "Road Hazard" message. A third signal will be used to warn drivers of approaching trains; the RDL-712SW is already programmed for the train signal.

Of course, the radar detector can warn drivers of road hazards only when Safety Alert signals are being transmitted. As we go to press, Safety Alert transmitters are in use in various locales in more than 30 states. That's not to say that entire states,

or even cities, are covered. For instance, there are 50 transmitters currently in use in Portland, Oregon; Indianapolis, Indiana; and Columbus, Ohio. That's not enough to blanket the metropolitan areas with Safety Alert signals; local police departments and emergency agencies will determine the areas most in need of such a warning system.

USING THE RDL-712SW

Why buy a Safety Alert radar detector if the system isn't in use in your area? First, more and more localities are adopting the system all the time. Second, the RDL-712SW offers everything else you'd ever want in a radar detector. It detects all speed-monitoring devices now being used-X, K, Ka Superwide, and Laser guns-and adds a few features not found on the standard radar detector. The alphanumeric display that shows Safety Alert messages also keeps you posted as to what type of monitoring device is being used, and provides other status reports. And special circuitry reduces false alarms and reduces the chance of the unit being located by a radar-detector detector.

Let's take it for a test drive.

The radar detector can be mounted on the windshield using the included suctioncup bracket. A bracket-release button makes it easy to remove the detector if you want to use it in another vehicle, or drive through a state where detectors are illegal. For dashboard mounting, self-stick Velcro-type material is also included. It's important to make sure that the lens located on the rear panel has a clear "view" of the road to sense laser guns.

The RDL-712SW is a bit larger than most, but at approximately $3 \times 5 \times 1$ inches, it's still quite compact. Its most distinguishing feature is its $2 - \times \frac{1}{2}$ -inch, two-line $\times 16$ -character, backlit display, which dominates the front panel. Next to it are MUTE and DIM buttons. Along the left side are jacks for a cigarette-lighter plug and an external speaker, the POWER/VOL-UME thumb-wheel control, and HIGHWAY/ CITY slide switch.


As soon as the RDL-712-SW is powered up, it performs a "power-up self test," or POST, of its internal laser optics and signal-scanning computer. As part of the POST, a test pattern sequence—laser, Kband, Ka-band, and X-band, is displayed as audio tones sound, to let the user know which tones are associated with each band. After a successful test, the detector goes into standby mode, and the LCD is blank unless you have selected city mode, in which case it reads "city."

When a signal is detected, the display will let you know if it is K-band, X-band, Ka-band, or Laser. If two sources on two different bands are detected simultaneously, the one with the highest priority will be displayed. The order of priority is: Laser, Ka-band, K-band, and X-band. Accompanying the text warning is a tone that gradually increases in volume.

The MUTE button can be used to silence the detector as soon as the warning tones start. "Mute" will appear on the display. The audio resets four seconds after the signal disappears, so that it is ready to warn you the next time a signal is detected. By pressing and holding the MUTE button for two seconds, automute mode is activated, and the volume of the alert is automatically reduced to its minimal level after four seconds. "Automute" appears on the display. To disable the feature, the MUTE button is pressed and held again.

The RDL-712SW also provides "Instant-on" warnings. When a police officer isn't just monitoring the traffic flow, but turns on his radar gun when he spots your car, the detector sounds a full-strength audible warning, rather than the gradual build-up of sound. It lets you know that immediate action is required.

Finally, the radar detector provides



The Safety Alert Transmitter (inset) is shown installed in an emergency vehicle's lightbar.

Safety Alert warnings on its LCD: "Emergency Vehicle" or "Road Hazard" is displayed, depending on the situation.

Radar detector false alerts can be extremely annoying when you're driving. To filter them out, the RDL-712SW uses, according to Cobra, "the same advanced technology that the military uses to distinguish enemy aircraft from friendly aircraft. The Digital Signal Processing circuitry continuously samples radar signals 50,000 times each second, looking for only true radar signals."

Two (out of three) types of false alerts are filtered out by special circuitry. When the RDL-712SW picks up a signal produced by either an out-of-band signal or a "noisy" radar detector, the LCD displays the following message: "Rejecting false signal."

First, "lockout" circuitry rejects out-ofband signals—harmonics of signals that are broadcast at frequencies outside the radar bands, yet create signals within the X, K, or Ka bandwidth. Second, Cobra's Stealth V-C-O technology rejects false alerts caused by "dirty" radar detectors. Every radar detector—like any radio receiver—has an internal oscillator, which is used for detection. It also leaks out of the detector, in effect, turning the radar detector into a radar transmitter. That's why the police's VG2 guns are able to detect radar detectors.

Stealth V-C-O technology not only reduces the number of false alerts caused by other drivers' radar detectors. It also reduces by 80%–90% the chance of your RDL-712SW being detected by a VG2 gun, commonly called a radar-detector detector.

The radar detector cannot reliably discern and reject in-band signals, however. In-band signals use the same frequency band (the X band) as some police radar guns. They are most often transmitted by the proximity detectors commonly used in shopping malls for automatic door openers, as well as some security systems and vehicle-avoidance systems.

When you're driving in heavily populated and commercial areas, in-band false alarms happen quite frequently. Switching the detector to the city mode helps a bit by reducing its X-band sensitivity. The sensitivity of the other three bands is not affected at all.

The RDL-712SW's LCD readout can also help you distinguish false alerts from the real thing. While the display's top line tells you what type of signal is being detected and whether the mute or automute modes are in effect, the bottom line depicts additional information, gleaned by the radar detector's Hypersweep Frequency Scanner, or HFS.

A "bar-graph" symbol appears in a different place on the display's bottom line,

THE SAFETY WARNING SYSTEM

Cobra's Safety Alert was the first "intelligent" radar system to be approved by the FCC and to hit the marketplace. But it isn't the only one available today.

In fact, Safety Alert faces some stiff competition from the Safety Warning System, or SWS. Although it is still awaiting final FCC approval as we go to press, it has the backing of some heavy hitters. Safety Warning System supporters include several radar-detector manufacturers (Bel-Tronics Ltd., Sanyo Tecnica USA Inc., Uniden America Corp., and Whistler Corp.) and the Radio Association Defending Airwave Rights, or RADAR, a group representing the interests of radar-detector owners and manufacturers. In addition, the U.S. government is funding research by the Georgia Tech Research Institute (GTRI), which developed the SWS transmitter.

Like the Safety Alert system, SWS transmitters send preprogrammed warning messages to specially equipped radar detectors, and send Kband alert signals to standard detectors. The Safety Warning System, however, sends more detailed messages than the three transmitted by Safety Alert.

There are 64 standard, preprogrammed SWS messages, in five categories. Fast/Slow-Moving Vehicles includes such messages "police in pursuit" and "oversize vehicle in transit." Under Travel Information/Convenience, drivers are told of upcoming rest areas, traffic jams, tolls, and inspection stations. Weather-Related Hazards include blowing dust or sand, high winds, heavy fog, and snow white out. Highway Construction or Maintenance advise of upcoming work zones, lane closings, and detours. Besides warning drivers of accidents, train crossings, and dangerous intersections, Highway Hazard Zone Advisories include everything from "deer/ moose crossing" to "drawbridge up."

Two SWS messages can be combined to further clarify the situation. For instance, "pay toll ahead" might be followed by "expect 20 minute delay."

depending on which band (X, K, photo radar Ka or Stalker KA) is being used by the police. The symbol changes according to the strength of the signal being detected. The stronger the signals, the higher the peak; the weaker the signals, the lower the peak. Those extra visual clues can help you determine if there really is a police gun triggering the alert. Who knows? The feature could save you some wear and tear on your brakes!

Cobra gives the following example: When you drive to and from work each day, X-band signals are always picked up



The Model 1490 radar detector from Whistler is compatible with the Safety Warning System.

A transmitter left unattended, at a construction site, for example, can have its message changed remotely. The programmer could dial in a different warning during the hours when laborers were working at the site than at night, when only their equipment was at the scene. By adding weather sensors, transmitters could be programmed to send signals only when conditions such as heavy fog or high winds were detected. A transmitter that is equipped with speed-radar circuitry could send a message to any vehicle traveling above a pre-determined speed, and warn drivers that they are traveling too fast. That might be especially effective if another option is in place: a voice synthesizer to announce the message.

The Safety Warning System proponents are already actively demonstrating the system not to individual municipal police stations and emergency services, but directly to the people in charge at the state and federal levels. They have met with the Pennsylvania Turnpike Commission; The New York Thruway Commission; the Department of Transportation of Ohio, Massachusetts, Illinois, and Oklahoma; the Federal Highway Administration; and the National Highway Traffic Safety Administration. And two models of "smart" detectors, equipped with the Safety Warning System, are currently available under the Whistler brand.

It remains to be seen which smart radar system catches on in a big way. If either of them do, however, the biggest winners will be America's motorists.

near a local shopping center. After a while, you recognize the pattern (the bargraph appears to the left of center on the bottom line) and the strength of the signal generated by the non-speed-monitoring devices. One day, the bar graph symbol looks different—its peak is much higher. The probable cause? The police are "hiding" a speed trap among known sources of X-band signals. When you become familiar with the normal signals, you can be on the alert for such tricks.

Now, that's what we'd call a smart radar detector.

JUST HANGIN' AROUND

(Continued from page 25)

songs without repeating the same track, repeat play of the entire disc in random mode, and programmed play. Up to 20 CD tracks can be programmed in any order.

The F-191 also provides CD synchro recording to tape, allowing you to record automatically the entire disc, or programmed selections, to tape. To make those dubs sound better, the auto-reverse cassette deck is equipped with Dolby Btype noise reduction.

We tried programming a CD before using synchro recording to tape selected tracks. The process was simple-except that the disc had no track times printed on it or the liner notes (an unfortunate, but not uncommon, occurrence). While the F-191 ordinarily displays the remaining time on a disc, when in program mode, it shows the remaining track time. It's possible to program a disc, advance to each selected track in turn, and jot down on paper the remaining time before the song starts. Then you can add up all the times, determine how many songs will fit on each side of the tape, and, if necessary, rearrange the order of the programmed tracks-not the most convenient method of recording. If you don't mind a bit of blank time at the end of a tape, or a song ending in the middle (the F-191 will automatically record the song in its entirety on the other side when that happens), you can just wing it.

The Wall-Hanging System offers a 20watt, multi-driving, four-channel amplifier. A press of the UBB ("Ultra Bass Booster") button maximizes the bass. A built-in equalizer provides four preset listening modes; flat, pop, rock, and classic. Repeatedly pressing the EQ button scrolls through the four equalizer options. The manual suggests that you choose flat to hear the recording as is, pop for less bass and less treble, rock for less bass and more treble, and classic for listening to orchestral music.

The manual is adequate, though obviously written by someone whose first language is not English ("If you wish to install on a wooden wall, unscrew only on it.") Perhaps it is fortunate that the F-191 doesn't offer any potentially confusing, super-advanced functions that would require extensive written backup.

It does, however, offer just about all you'd need from a basic stereo system, including an input jack for an auxiliary component. Its sleek, unusual design will make the F-191 a conversation piece. Mount it on the wall behind your sofa, and you can leisurely reach up and press the controls without even sitting up. How much more convenient than that can you get?

Mind Over Matter

MINDDRIVE THOUGHT-DRIVEN SOFTWARE. From The Other 90% Technologies, Inc., 2505 Kerner Blvd., San Rafael, CA 94901; Tel. 415-460-1010; Fax: 415-460-1919; e-mail: info@other90.com. Price: Hardware, \$139; Application titles, \$24.95 to \$39.95.

You're playing a simulated skiing game on your PC. As you maneuver your way down a tricky slalom course, you make your turns not with your joystick or mouse—but simply by *thinking* which way you want to go. Science fiction, right? Not anymore, thanks to the *MindDrive* from The Other 90%.

Actually, the concept of manipulating inanimate objects with your thoughts or emotions is nothing new. Beside those countless science fiction tales, remember mood rings? On the more practical side, how about lie detectors?

The concept behind polygraph tests is that telling a lie is stressful, and stress stimulates certain detectable biological changes. A polygraph works by charting such parameters as a subject's normal heart and respiration rates during a series of innocuous, non-threatening questions. Then, when the tougher questions are asked, an answer that is accompanied by any anomalies in the established patterns is considered to be a false statement.

Lie-detecting is viewed as an inexact science. That's why polygraph results are not accepted as evidence in a court of law.

That our thoughts and emotions produce measurable bio-electric signals is, however, an indisputable fact. Different bio-electric patterns are generated by various mental activities, such as analyzing, remembering, and relaxing. Creative brain functions cause different physical reactions than do analytic functions; positive and negative thoughts also register differently.

Traditional bio-feedback techniques measure the conductivity and electrical activity of the skin in an attempt to determine what is going on in a subject's brain. Biofeedback measurements are known as galvanic skin response (GSR) and electrodermal reflex (EDR).

Those techniques work, but two problems keep them from being put to practical use, at least in terms of translating thoughts into signals that can be used to control devices or computers. First, there is a delay of $2\frac{1}{2}-3\frac{1}{2}$ seconds between the time a thought occurs and the traditional measurement of the skin's reaction. Second, the human body does a good job of Fue for the weeke family keeping physiological parameters in balance. When thoughts or emotions trigger changes in heart rate, blood pulse volume, and temperature, the autonomic nervous system leaps into action, trying to pull

them back to normal. According to The Other 90%, its patented MindDrive technology overcomes those obstacles. It provides almost instantaneous measurements. And it is able to decipher the difference between physiological signal generated by a volitional thought (transmitted through the central nervous system) and a physiological signal that has been changed by the autonomic nervous system. The MindDrive supposedly filters out those changes triggered by the autonomic nervous system, leaving only those signals generated by cognitive/volitional thoughts.

The company says that the MindDrive sensor measures not just heart, temperature, and blood pressure, but also something called composite neuro activity, or CNA—a complex of intricate electrical signals. The MindDrive automatically and continuously analyzes five CNA signal components: Amplitude (the output and strength of signals); velocity (the speed at which the signals change); attenuation (the size of the changes); the "delta" or asymmetry of the CNA signals as compared to each other; and a combination of the phasic (rate of change) and tonic (absolute measurement) signals.

By studying the CNA signals in greater detail than has been possible previously, and combining the translated CNA signals with information from the heart and other biological indicators, the MindDrive can chart a variety of mental and emotional states. For example, anger causes the heart beat and blood pulse volume to rise, reduces temperature, and creates a distinct CNA pattern. The MindDrive uses its catalog of charted states and a proprietary artificial-intelligence program not only to "read" a subject's thoughts and emotions, but also to help the subject create and replicate a variety of desired mental skills and emotional states.


It all sounds good on paper, doesn't it? But does it work? We were highly skeptical, even after a demonstration by a representative of The Other 90%. He asked us to jot down a number from one to ten on a piece of paper. While wearing the Mind-Drive sensor, we answered a series of questions he posed: "Is the number one? Two? Three? Four?" By reading the Mind-Drive's interpretations of our bio-electric signals, he properly guessed the right number each time.

Okay, that was sort of neat. But we remained dubious about how the device would function as a software interface, and even more so of the company's claims that "the MindDrive is able to help users develop and replicate optimal learning, thinking, and emotional skills and states." But, hey, we're always willing to give a new Gizmo a try.

The MindDrive consists of a small sensor sleeve that fits onto any of the user's fingers, and an interface that plugs into a PC-compatible computer. Minimum system requirements are a 486 CPU, DOS 5.0, a double-speed CD-ROM drive, one available 9-pin serial port, and a Sound-Blaster or compatible sound card.

The manual suggests wearing the sensor on any of the three middle fingers of your left hand (unless you're a southpaw), leaving your right hand free to use a mouse or arrow keys, if necessary. A Velcro strap is used to prevent the MindDrive from slipping off, and to keep the center of your fingertip resting lightly on the sensor. It





takes just a few seconds for the sensor to "read" you, and then you're ready to go.

We started with MindSkier, a CD-ROM game that allows you to shuss down the slopes using your mind to make you control your skis. You have a choice of four different courses, slalom, grand slalom, downhill, and a combination that includes one run on each of the courses. There are beginner and advanced levels of play.

In MindSkier as well as the other betaversion MindDrive games we sampled, the overall quality is adequate, but certainly nothing to write home about. Installation is pokey; graphics and sound are basic. The games work only with the MindDrive interface—you can't fall back on your trusty joystick. But, we reasoned, the technology itself is so new and exciting, why quibble over the small stuff?

We strapped on our sensor (it was much easier than gearing up for the real thing), and hit the slopes-and also hit the course markers, every patch of ice, the side of a ski jump, exposed rocks, and an innocent group of spectators at the bottom of the hill. No matter how hard we concentrated, the game proceeded as if we weren't there. In fact, when we closed our eyes, said a prayer, and just went for it (sort of like our first real-life ski experience) we actually logged one of our all-time high scores.

Switching to beginner mode, we gave it another shot. Our performance improved, but not significantly. After a few hours of skiing every run available, changing our speed, and adjusting the sensitivity level, we were left wondering why the ski patrol hadn't arrived to pick up the pieces.

Next, we decided to go with a slower. safer sport-MindBowling. It wasn't quite as exciting as the downhill action, but we did manage to consistently improve our game with practice. Not only did we steadily raise our score (from 72 on our first try to 205 after an hour's play), but we also made sure that our imaginary opponent didn't break a 10.

Unfortunately, it wasn't our minds that were being honed with practice. We



learned, quite accidentally, that applying pressure to the sensor made the ball move to the left; reducing pressure moved it to the right. As directed, we'd strapped the sensor onto a finger on our left hand. It was just natural to lean right-and reduce pressure-when we wanted the ball to move that way, and lean left-and press downwhen we wanted it to go left.

When we purposely put on the pressure. the results were pretty impressive. A heavy hand put our opponent's ball in the left gutter on almost every throw. And a bit of fingertip maneuvering gave us a strike or a spare in almost every frame. But we were using our hands to do it, not our minds.

Perhaps, we postulated, every game depends on the same (presumably) inadvertent pressure on the hand-like using a Ouija board and unwittingly moving the pointer to the letters that spell the answer you want to hear.

We decided to give skiing another try, to see if the technique could improve our times. It didn't.

When we practiced at the top of the course, the game seemed to respond to hand pressure in much the same way that MindBowling did. Once we started moving downhill, however, the results became exaggerated, sending us careening from one edge of the course to the next, but never where we wanted to go. Our scores actually got worse!

We were tempted to go back to Mind-Bowling to try for a perfect game (and a perfect 0 score for our imaginary opponent). Instead, we moved on to FIB, a liedetecting game with several variations.

FIB requires two players, the Examiner and the Responder. The Examiner asks a series of questions, called the "Comparative Question Technique." As in a standard polygraph test, the Responder's answers are judged true or false based on bio-electric readings. In this case, when the Responder tells a fib, the reading should shoot into the "red" zone.

Four FIB games are provided. "Mind-Reader" is a guessing game in which the Responder selects one of five items shown on screen. The examiner must then guess the secret item. In "Ouiz Me," one question is repeated five times, with a fill-inthe-blank difference-for instance, "Your favorite pizza topping is -The Examiner asks the question five times, filling in "pepperoni," "anchovies," "peppers," "sausage," and "onions." The Responder answers yes or no to each; again, the Examiner must determine which responses are true. In "Cross Examination," the Examiner gets to ask ten questions to determine what item the Responder is thinking of, knowing beforehand the item's general category. Finally, there's "Free Form Fib," in which

(Continued on page 32)

Now Hear This

TOTAL RECALL DIGITAL VOICE RE-**CORDER.** From Sycom Technologies, P.O. Box 2600, Bala Cynwyd, PA 19004; Tel. 610-660-5770. Price: \$199.

We love electronic gizmos-obviously. We wouldn't be writing this if we didn't have a special place in our hearts for them. But some electronic products-we hate to admit-have always struck us as being, well, a little silly.

Electronic memo recorders were one of those devices that we didn't quite get. We know that some people find them to be lifesavers, but most people-us included-could probably get by with just a pen and scrap of paper, or even tying a string around a finger as a reminder.

Recently, however, we had the opportunity to try out the Total Recall digital recorder from Sycom Technologies, and it changed our minds.

Everyone, of course, is different, and everyone has different needs. As writers and reporters, we can't work in a vacuum. We need to talk to a lot of people, and to remember what they say.

One of our main tools has been a small microcassette recorder, which travels with us in our briefcase as we head out to press conferences, product announcements, and interviews. It's been invaluable. We like to be accurate, but we can't write fast enough-or neatly enough-to quote speakers verbatim. The recorder lets us go back over a discussion at our leisure, and transcribe accurately.

Microcassette recorders aren't perfect. (Show us any product and we'll find something to complain about!) We seem to end up with lots of tiny cassettes strewn around the office with only cryptic notes indicating what they are. Just trying to find a tenminute conversation that we had last week with a product manager for a new camcorder line could take three times longer than the actual conversation!

Sycom's Total Recall digital voice recorder isn't perfect, either. But it has proven itself to be far more useful than we expected it to be. We didn't use it to record such inane messages as "Don't forget to pick up milk on the way home." Instead, we used it as we would normally use our microcassette recorder, to record conversations and speeches.

The Total Recall is small, with its face measuring just $2\frac{1}{4} \times 4\frac{1}{2}$ inches. The unit is, for the most part, about 3/4-inch thick, but it bulges to about an inch at the battery compartment.

At the top of the unit is a small but readable LCD. Below that are three buttons that select message "folders." Eight other buttons round out the unit's frontpanel controls. Four buttons, arranged in a square, are used to play and pause message replay, and to move back and forth between messages. Four other buttons are used to start recording, erase messages, select options, and turn the power on.


Recording a short message is simple: Just press and hold the RECORD button, and speak. A red LED lights to indicate that recording is in progress. Release the button, and recording stops. By defauit, the message is stored in folder 1 unless a different folder was selected before the recording is begun.


Longer messages can be stored by tapping the RECORD key. Tapping it a second time stops the recording.

Messages are time and date stamped when they're made-that's the only way that they're identified. So if you had a lunchtime conversation with a client on Tuesday, you'd be able to find it easily by time and date. Other messages might be more difficult to locate if they were recorded at random times.

The total message time available on our recorder model, which was equipped with two megabytes of RAM, was 23 minutes. Sycom makes three other models, with recording capacities of 11, 35, and 47 minutes. For recording memos and conversations, the quality of the recordings were more than adequate. However, quality can be improved-at the expense of capacity-through the options menu. Three higher quality recording modes would reduce the overall capacity of our 23-minute model to 17, 14, or 12 minutes.

Twenty-three minutes was not quite long enough for us-we would prefer at least a half hour-like we can get on one side of a microcassette. But we managed by being a little more selective and by judicious use of the pause control.





One of the most important attributes of our microcassette recorder is the ability to create archives just by throwing the tape into a drawer. It's not always easy to find a specific recording, but we know that it's in there somewhere. What can you do with messages that are digitally recorded? Store them on your PC, of course, with Sycom's PC Audio Link.

The PC Audio Link, which costs \$59.95, is a reasonably simple application that runs under Microsoft Windows. Interestingly, the messages aren't transferred digitally. Instead, they're fed out to the PC's audio card through the earphone jack. The PC then re-digitizes the messages and stores them on its hard disk.

For all practical purposes, it would be possible to record messages onto a PC with any audio-recording software. The Total Recall software, however, has the advantage of making it easy to group messages in "folders."

One of the handy features provided by Total Recall for reviewing messages is a audio scan. In that mode, the recorder plays the first few seconds of each note in the selected folder. It's a convenient way to find a message when you can't remember the time or date it was recorded. It's even more convenient if you identify each message when you begin to record it—then the feature becomes a kind of subject scan.

Even better, messages can be edited you can insert comments into recordings, and partially delete sections of messages. (A counter on the display helps when partially deleting messages.) This makes it especially convenient for dictating messages.

The recorder can be password-protected to safeguard the privacy of your messages. Another convenient feature that conserves recording time is a voice-activated recording (VOX) mode.

The recorder features wake-up and voice alarms. Any message can be selected for either alarm. Conversely, every message can be used as a voice alarm, so you can program dozens or even hundreds of reminders to bug you throughout the day.

The Total Recall digital voice recorder is a sensible product that we've begun to carry with us at all times. Even though it'll never completely replace the microcassette recorder in our work, it sure gives it a run for the money.

MIND OVER MATTER

(Continued from page 30)

the Examiner uses the comparative questioning technique to ask the Responder anything. Recommended as a party game, it could be the computer version of "Truth or Dare"—supposedly with the added bonus of knowing what the truth was.

Once again, however, we didn't do very well. Our true and false responses were difficult to tell apart—some of each went into the red zone, others didn't.

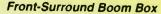
Finally, we sampled *PinballMind*, another MindDrive game in which we should have been able to control the movements of the ball and activate the flippers using our brain power. The game seemed to have a mind of its own, however, and it was definitely overpowering ours.

After performing so poorly in all those games, we were quite glad to note that manual definitively states: "Thought signal strengths and intelligence are in no way connected." Phew! We were beginning to get concerned. We'd like to think that the problem lies not in our heads, but in the MindDrive and its software.

ELECTRONICS WISH LIST



Aiwa Front-Surround CD Boom Box




Aiwa America Inc.'s (800 Corporate Drive, Mahwah, NJ 07430) Model CSD-ES60 CD boom box features a front-surround system that delivers full, roomfilling sound. The front speakers are supplemented by a top-mounted pair, which, by virtue of their placement, provide a slightly delayed signal in a typical listening situation. The result is the open, spacious sound associated with true surround sound. A switch allows the surround speakers to be turned on and off. The boom box features a three-position preset equalizer, 20-track random programming, bass boost, an auto-reverse cassette deck, and a remote control. Price: \$170.



Panasonic AM/FM Headphones

"Shock Wave" AM/FM Headphones

AM/FM headphones are a popular musical source for fitness buffs. The Model RF-SW150 "Shock Wave" headphones from Panasonic (Matsushita Consumer Electronic Company, One Panasonic Way, Secaucus, NJ 07094) are built to stand up to jogging, roller-blading, biking, or rock-climbing. The water-resistant, bright yellow and black headphones are made of durable ABS plastic. To make sure they stay comfortably in place during any activity, the two-piece headband is adjustable. The AM/FM tuner has a built-in antenna. The tuner dial and volume and tuning controls are located on the right earpiece. Price: \$59.95.



can return it at our expense. Your only obligation is to purchase 3 more books during the next 12 months, after which you may cance you membership at any time. And you'll be eligible for FREE BOOKS through our Bonus Book Program. A shipping/handling charge and sales tax will be added to all orders. All books are softcover unless otherwise noted. If you select a book that counts as 2 choices, write the book number in one box and XX in the next. (Publishers' Prices Showr)91996 EBC

35

January 1997, Popular Electronics

If card is missing, write to: Electronics Book Club®, A Division of the McGraw-Hill Companies, P.O. Box 549, Blacklick, OH 43004-9918

RETAILERS THAT SELL OUR MAGAZINE MONTHLY

Alaska

Frigid North Co. 1207 W. 36th Avenue Anchorage, AK 99503

Arizona

Dalis Electronics 2829 E. McDowell Road Phoenix, AZ 85008

<u>California</u>

California Electronics 221 N. Johnson Ave. El Cajon, CA 90202

Ford Electronics 8431 Commonwealth Avenue Buena Park, CA 90621

All Electronics 14928 Oxnard Street Van Nuys, CA 91411

Gateway Electronics of CA 9222 Chesapeake Drive San Diego, CA 92123

Mac's Electronics 191 South "E" Street San Bernardino, CA 92401

Electronics Warehouse 2691 Main Street Riverside, CA 92501

Orvac Electronics 1645 E Orangethorpe Ave. Fullerton, CA 92631

Sav-On Electronics 13225 Harbor Blvd. Garden Grove, CA 92643

Marvac Dow Electronics 980 S. A Street Oxnard, CA 93030

Kandarian Electronics 1101 19th Street Bakersfield, CA 93301 Whitcomm Electronics 105 W. Dakota #106 Clovia, CA 93612

Marvac Dow Electronics 265-B Reservation Road Marina, CA 93933

Minuteman Electronics 37111 Post St., Suite 1 Fremont, CA 94536

HCS Electronics 6819 S. Redwood Drive Cotati, CA 94931

Halted Specialties Co. 3500 Ryder Street Santa Clara, CA 95051

Metro Electronics 1831 J Street Sacramento, CA 95814

The Radio Place, Inc. 5675-A Power Inn Road Sacramento, CA 95824

HSC Electronics 4837 Amber Lane Sacramento, CA 95841

<u>Colorado</u>

Gateway Electronics of CO 2525 Federal Blvd. Denver, CO 80211

Connecticut

Signal Electronics Supply 589 New Park Avenue W. Hartford, CT 06110

Cables & Connectors 2198 Berlin Turnpike Newington, CT 06111

Electronic Service Prod. 437 Washington Avenue North Haven, CT 06473

Georgia

Norman's Electronics, Inc. 3653 Clairmont Road Chamblee, GA 30341

Illinois

Tri State Elex 200 W. Northwest Hwy. Mt. Prospect, IL 60056

Maryland

Mark Elec. Supply Inc. 5015 Herzel Place Beltsville, MD 20705

Amateur Radio Center 1117 West 36th Street Baltimore, MD 21211

Massachusetts

U-Do-It Electronics 40 Franklin Street Needham, MA 02194

Michigan

Purchase Radio Supply 327 East Hoover Avenue Ann Arbor, MI 48104

The Elec. Connection 37387 Ford Road Westland, MI 48185

Minnesota

Acme Electronics 224 Washington Avenue N. Minneapolis, MN 55401

Missouri

Gateway Electronics Of MO 8123-25 Page Blvd. St. Louis, MO 63130

William Elec & Ind Supply 803 Davis Blvd. Sikeston, MO 63801

New Jersey

Lashen Electronics Inc. 21 Broadway Denville, NJ 07834

New York

Sylvan Wellington Co. 269 Canal Street New York, NY 10013

R&E Electronics 4991 Rt. 209 Accord, NY 12404

Unicorn Electronics Valley Plaza Johnson City, NY 13790

<u>Ohio</u>

Philcap Electronic Suppliers 275 E. Market Street Akron, OH 44308

Oregon

Norvac Electronics 7940 SW Nimbus Avenue Beaverton, OR 97005

Pennsylvania

Business & Computer Bookstore 213 N. Easton Road Willow Grove, PA 19090

Texas

Mouser Electronics 2401 Hwy. 287 N Mansfield, TX 76063

Tanner Electronics 1301 W Beltine Carrollton. TX 75006

Electronic Parts Outlet 17318 Highway 3 Webster, TX 77598

Washington

Amateur Radio Supply Co. 5963 Corson Ave., Ste 140 Seattle, WA 98108

If you'd like to sell our magazine in your store, please circle 180 on Free Information Card.



BUILD A Multimedia SUBWOOFER

Add deep rumbling bass and excitement to your favorite computer games and music CDs.

BY RODRICK SEELY

s you probably know, faster computers and CD-ROM drives have paved the way for a huge selection of impressive multimedia software. Video games and interactive-audio and music-studio programs are incorporating more impressive music and sound effects than ever before.

As a result, better audio systems for computers are rapidly gaining popularity. Unfortunately, even moderateto high-priced computer speakers cannot reproduce the deep bass or volume necessary to make audio music CDs and computer games sound really areat. Although some computer-speaker manufacturers are now offering small subwoofer speakers, it can be difficult to find a good subwoofer without buying a whole set of speakers and software titles packaged together. Worst of all, good quality subwoofers can be very expensive.

The Multimedia Subwoofer described in this article provides deep, solid bass for your computer, and costs less than \$80 to build! The unit features a built-in, 12-dB-per-octave, active bandpass crossover, as well as a 20-watt power amplifier and 6-inch speaker. Two 3.5-mm phone jacks allow easy connection to virtually any sound card and multimedia speakers.

When the Subwoofer is installed with multimedia speakers, its volume relative to the satellite speakers is controlled by a volume adjustment on the Subwoofer, while the volume of all the speakers together is controlled by the adjustment on the multimedia speaker. This allows the Subwoofer to be concealed under a computer table or desk and controlled remotely.

Circuit Description. Figure 1 shows a schematic diagram of the Subwoofer circuit. At the heart of the circuit is IC1, a TL072 dual JFET op-amp. Op-amp IC1-a forms a high-pass filter with capacitors C2 and C3 and resistors R2 and R3, while IC1-b forms a low-pass filter with C4, C5, R6, and R7. The cutoff frequency for this type of filter is calculated using the formula:

$f = 1/(2\pi RC)$

With the values shown, the high-pass filter cuts off at about 34 Hz, and the low-pass filter cuts off at about 150 Hz. The gain of the filter stages is set by resistors R4 and R5 for the high-pass, and R8 and R9 for the low-pass.

Jacks J1 and J2 are connected in parallel to allow the Subwoofer to be installed between the right and left satellite speakers. As mentioned, this installation lets you control the Subwoofer volume by the powered speaker. Resistor R15 and potentiometer R16 form an adjustable voltage divider to set the Subwoofer volume. This adjustment is provided to balance the system when it is initially installed. The amplification for the Subwoofer is made simple by IC2, a 20-watt power-amplifier integrated circuit. Capacitors C6 and C7 provide input coupling. Two electrolytic capacitors are used in this configuration to save the cost of a single non-polar electrolytic capacitor. Gain is set by resistors R11 and R12.

This amplifier can draw idle current of up to 100 mA. As a result it gets **hot** even with no load, so it is very important to use a heatsink—the bigger the better (more on that later). Using a heatsink and silicone grease will be necessary even though the circuit does use internal thermal protection.

The power supply consists of a 36volt, center-tapped transformer (T1), a bridge rectifier (BR1), and two filter capacitors (C10 and C11). The transformer and bridge should be rated for at least 1 ampere. The rectified and filtered output is about ± 25 volts. Note that the power supply for the opamp is regulated to ± 15 volts by Zener-diodes D1 and D2, and resistors R13 and R14.

The Cabinet and Speaker. The cabinet for the Subwoofer is a bandpassstyle speaker enclosure designed with the aid of computer software. This enclosure consists of a $10 - \times 10 - \times$ 5.75-inch (0.33 cubic feet) sealed compartment behind the speaker cone, and a smaller, 0.1-cubic-foot ported enclosure in front of the

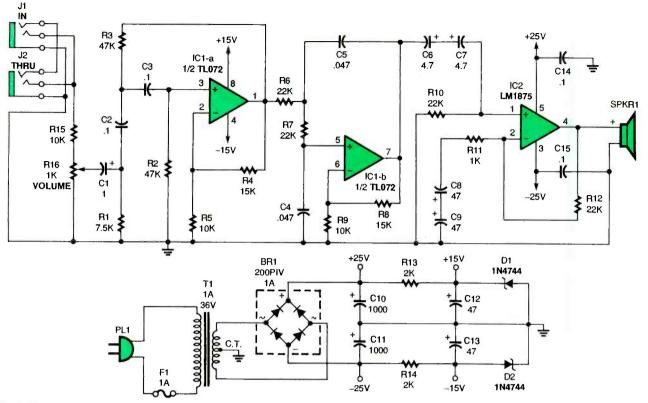


Fig. 1. Here's the schematic for the Multimedia Subwoofer. The circuit is greatly simplified by the use of an integrated 20-watt amplifier, IC2.

PARTS LIST FOR THE MULTIMEDIA SUBWOOFER

SEMICONDUCTORS

IC1—TL072 dual JFET operational amplifier, integrated circuit
IC2—LM1875T 20-watt power amplifier, integrated circuit
BR1—Full-wave bridge rectifier, 200-PIV, 1-ampere (DB103 or equivalent)
D1, D2—IN4744 Zener diode, 15volt, 1-watt

RESISTORS

(All fixed resistors are ¼-watt, 5% units.)
R1---7500-ohm
R2, R3--47,000-ohm
R4, R8--15,000-ohm
R5, R9, R15--10,000-ohm
R6, R7, R10, R12--22,000-ohm
R11--1000-ohm
R13, R14--2000-ohm
R16--1000-ohm miniature potentiometer, horizontal PC-mount

speaker cone. The ported-front enclosure is achieved by facing the speaker downward, and holding it about two inches above the floor with rails on two sides. This technique simplifies assembly of the cabinet, and installation of the speaker cone.

CAPACITORS

C1-1-µF, 50-WVDC, electrolytic
C2, C3, C14, C15-0.1-µF, Mylar or metalized polyester
C4, C5-0.047-µF, Mylar or metalized polyester
C6, C7-4.7-µF, 35-WVDC, electrolytic
C8, C9, C12, C13-47-µF, 35-WVDC, electrolytic
C10, C11-1000-µF, 35-WVDC, electrolytic

ADDITIONAL PARTS AND MATERIALS

- SPKR1—6-inch woofer (MCM Electronics Model 55-170 or equivalent)
- J1, J2-3.5-mm stereo phone jack, PC-mount
- T1-36-volt transformer, 1-ampere, center-tapped
- Fl-l-ampere fuse, 250-volt
- PL1-AC plug, 2-terminal

The speaker used in the Subwoofer is a 6-inch MCM Electronics Model 55-1170. Of course, a similar woofer can be used.

Construction. For best results, the Subwoofer power supply, crossover,

- Printed-circuit materials, AC line cord, strain-relief bushing, assembled speaker enclosure, aluminum chassis and heatsink, fuse holder, nylon spacers, wire, solder, hardware, etc.
- Note: The following items are available from Lynn-Eren Electronics (17093 SW Lynnly Way, Sherwood, OR 97140; Tel. 503-625-2205; http:// www.teleport.com/~lynneren): complete kit of parts including etched and drilled PC-board, aluminum chassis and heatsink, speaker, and assembled cabinet (unpainted)-\$79; assembled and tested Subwoofer unit-\$99; PC board only-\$20. Check, money order, VISA, and MasterCard are accepted. Add \$10 shipping and handling to orders that include cabinets or speakers. Assembled units are black.

and amplifier should be built on a double-sided, printed-circuit board. You can either etch your own from the templates provided in Figs. 2 (solder side) and 3 (component side), or order a board from the source mentioned in the Parts List.

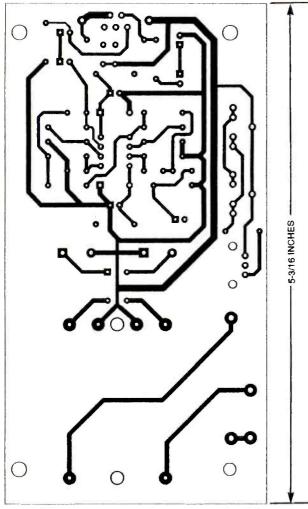


Fig. 2. This is a template of the component side of the Subwoofer PC board, shown full size.

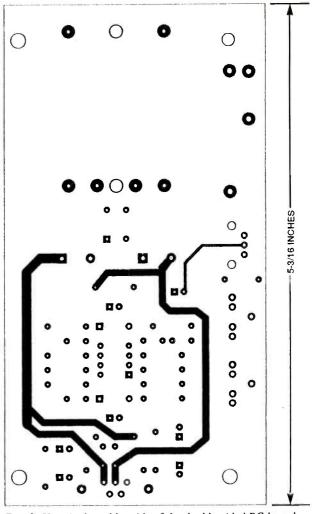


Fig. 3. Here is the solder side of the double-sided PC board.

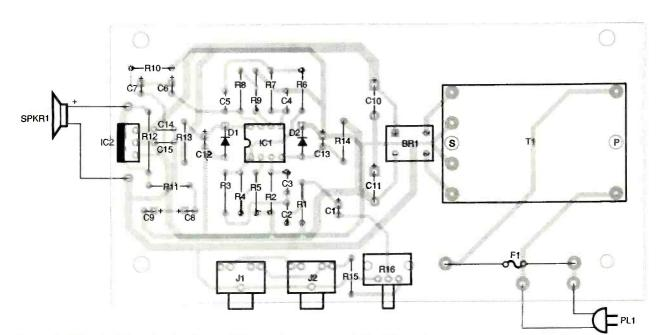


Fig. 4. Building the Subwoofer circuit on a PC board is recommended. Use this partsplacement diagram as a guide when doing so.

There are a couple of reasons why a PC board is recommended for the project. One reason is to prevent the noise and self-oscillation problems that can occur in audio projects using other building techniques. Also, using a PC board simplifies assembly, and usually gives you a better chance of having your project work on the first try!

Use the parts-placement diagram shown in Fig. 4 as a guide when assembling the circuit on the Subwoofer PC board. Begin by installing a socket for IC1. Mount all fixed resistors and capacitors, noting proper polarity for the electrolytics. Install the PC-mount jacks, potentiometer, and transformer next.

As you go along, be sure to solder on both sides of the circuit board wherever necessary. Install a fuse holder for F1. Then solder D1, D2, BR1, and IC2 to the board, making sure they are oriented properly. Attach speaker wires to the circuit board and speaker as shown in the parts-placement diagram. Then double-check component placement and soldering before connecting the AC line cord.

Note: If your line cord is already connected to an AC plug (PL1), do not connect it to the board at this time! You will instead need to pass it through the chassis first (more on that in a moment). To complete the assembly, insert IC1 into its socket.

The prototype circuit board was mounted in a three-sided aluminum chassis, measuring 5.5 \times 3 \times 1.5 inches. This chassis serves as a front panel and part of a heatsink. You can make a similar chassis from a 0.0625inch-thick aluminum sheet. If you do so, you will need to drill holes that accommodate the PC-mount jacks and potentiometer, IC2's heatsink tab, the line cord, screws for mounting the chassis to the Subwoofer cabinet, and screws for mounting the board to the chassis (we'll cover, in turn, where each of those holes are). Of course, you can also order the chassis as part of the complete kit that is available from the source that's mentioned in the Parts List.

Once you have the aluminum chassis, mount the circuit board using spacers and screws to the 3- \times 5.5-inch side of the chassis. The jacks, potentiometer, and line cord should

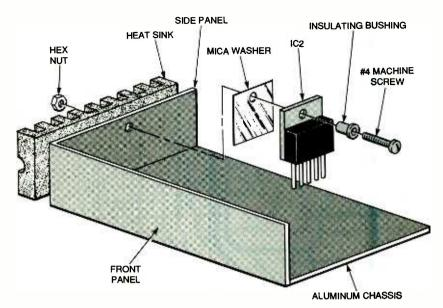


Fig. 5. It is important to electrically insulate IC2 from the chassis and heatsink.

then come out of openings in the 1.5- \times 5.5-inch side. As noted earlier, you might need to pass the line cord through the chassis and connect it to the circuit board at this point.

Make sure that IC2's heatsink tab is flush with the remaining side of the chassis (the side measuring 1.5×3 inches). Mount the heatsink tab to the chassis and a separate heatsink as shown in Fig. 5. It is very important to electrically insulate IC2 from the metal heatsink using a mica washer and insulating bushing. To ensure good heat transfer, it is also a good idea to use silicone grease between IC2 and the heatsink.

Preliminary Testing. Before installing the circuit in the Subwoofer cabinet, it is a good idea to perform a few simple tests. Make sure that the line cord is installed properly, and component leads on the circuit board are trimmed so they do not touch the metal chassis.

The first step is to check the power supply. Verify that +25 and -25 volts are supplied to IC2 pins 5 and 3, respectively, and that IC1 has +15 and -15 volts on pins 8 and 4, respectively. Also make sure the DC voltage across the speaker is less than 0.1 volt. If there is too much DC voltage on the speaker, or if other voltages are not correct, disconnect the power and doublecheck the component placement.

Cabinet Assembly. If you are going to build your own Subwoofer cabinet,

instead of ordering one, make sure its inside dimensions are close to $10 \times 10 \times 5.75$ inches. The prototype cabinet was built from ½-inch particle board, but any sturdy sheet stock such as plywood or even Plexiglas will work. The bottom panel should have a 5¾inch hole for mounting the 6½-inch speaker, and a 3¾- × 1-inch rectangular cutout for the chassis. You can make rails to hold the Subwoofer above the floor out of particle board or 1- × 2-inch furring strips.

To ensure that your cabinet does not rattle and buzz while operating, every seam should be glued, nailed, and sealed with silicone caulking. Assemble the sides and bottom panel first, so that the seams can be easily sealed. The top panel should be fitted last; that way it can be accessed through the speaker cutout for sealing. Finally, the rails can be added to the bottom panel. After the glue and caulking have dried completely, you can then proceed to sand and paint the cabinet.

Mount the chassis assembly in the cabinet using the speaker cutout for access. The front panel (the one with access to the jacks and potentiometer, and with the line cord coming out of it) should be fastened tightly against the cutout in the box to prevent any unwanted rattling or buzzing noise. Use screws that go through the cabinet and the chassis front. Finally, mount the speaker using short wood screws.

BUILD A MULTI-CHROME PROJECTOR

Use it as a biofeedback stress reliever, or any time you need a light source of various colors.

BY SKIP CAMPISI

ou see the illusion every time that you watch your color TV set: The mixing of the three primary colors (red, green, and blue) in the proper combinations can produce any color in the visible spectrum. Of course, mixing red light with green light, for example, does not actually produce light with a wavelength typical of yellow light; however, your eyes will interpret the result as yellow.

This effect occurs because we have three types of color sensitive "cones" in our eyes. One type is sensitive to low frequencies (red light), one type is sensitive to middle frequencies (green light), and one type is sensitive to high frequencies (blue light). By stimulating the three types of cones with these "additive" primary colors, we can also view the "subtractive" primary colors of yellow (red + green), magenta (red + blue), and cyan (green + blue). Also, by varying the intensities of each additive primary color, any color in the spectrum can be seen as long as they are "mixed" before the light enters the eye. White light results when all three additive primary colors are mixed in equal intensities.

Whether you have a technical application for multi-colored light, or would just like to enjoy the soothing effects that such light can have, the aforementioned characteristics of the human eye make it possible to build a multi-chromatic device using light sources of only three colors. The *Multi-Chrome Projector* described in this article is just such a device. It utilizes a technique called rear projection to produce a continuously variable color display.

The Projector. Two assemblies make up the Multi-Chrome Projector. We'll call them the MCP tube and the MCP generator.

The MCP tube includes four LEDs (one red, one green, and two blue units) that are clustered together in a "diamond," or square pattern, at one end of the tube. These LEDs are aligned to illuminate a rear-projection screen located at the opposite end of the tube. The screen mixes the colors so a uniform light enters your eyes.

The LEDs in the Projector were selected for maximum screen intensity. All have a standard T-13⁴ case size, and water-clear lenses. They have viewing angles of about 15° to 25° for proper coverage of the screen area.

The MCP generator includes digitally controlled LED current sources. Those sources are sequentially strobed to light the proper LED combinations to produce a full spectrum of color change in a repeating cycle of about 20 to 30 seconds. Properly adjusted, the unit will display color that continuously changes from red, to yellow, to green, to turquoise (cyan), to blue, to purple (magenta), and back to red again, with every in-between shade appearing. The MCP tube is mounted on a gimbal on the generator for easy alignment with your angle of vision.

Circuit Description. The schematic for the Projector circuit is shown in Fig. 1. It's a hybrid analog/digital design that utilizes components selected for minimum current drain. A TLC555 CMOS timer, IC1, is configured as a ULF squarewave generator that has an adjustable time period of about 2 to 7 seconds. That output drives IC2, a CD4017 CMOS Johnson counter, which provides the six decoded output steps necessary to trigger the three additive and three subtractive primary color combinations.

A CD4025 CMOS triple 3-input Nor gate, IC3, gates the six outputs to the proper LED current sources, thereby maintaining the correct color-mixing sequence. Four MPSA64 PNP Darlington transistors (Q1–Q4) are configured as gated current sources, with capacitors C4–C7 providing long time constants that allow LED1–LED4 to ramp up and down in intensity. This allows the color changes to be continuous, rather than in six abrupt steps.

January 1997, Popular Electronics

Power for the circuit is provided by a 4

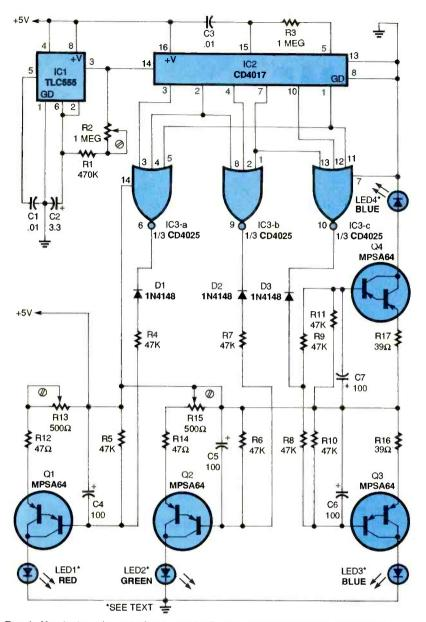


Fig. 1. Here's the schematic for the Multi-Chrome Projector. All the colors of the rainbow are created using combinations of LED1–LED4.

5-volt supply (see Fig. 2). Transformer T1 steps down the voltage from a wall outlet to 6.3-volts AC. That voltage is then rectified by BR1 and regulated by IC1, a 78L05. This circuit is optional, however, as any 5-volt, 100-mA supply will work.

Construction. Because the Projector is a very low frequency device, layout is not critical. Any project-building method that you prefer can be used with equally good results, as long as the circuit-board layout is neat.

Although the author's prototype consists of a separate optics tube and generator enclosure, you have the option of assembling the entire unit in one cabinet. Simply follow similar dimensions for the spacing of the optical components as used in the prototype MCP tube (we'll get to that in a moment).

Before you begin, make sure you have the correct type of LEDs specified in the Parts List. You can get the four LEDs from Mouser Electronics (Tel. 800-346-6873), DC Electronics (Tel. 800-467-7736), JDR Microdevices (Tel. 800-538-5000), and Alltronics (Tel. 408-943-9773).

All of the components (except LED1–LED4) are mounted on a piece of perforated board, using point-topoint wiring. Keep the components shown in Fig. 1 on one side of the

PARTS LIST FOR THE MULTI-CHROME PROJECTOR

SEMICONDUCTORS

ICI-TLC555 CMOS timer. integrated circuit IC2-CD4017 CMOS Johnson counter, integrated circuit IC3-CD4025 triple 3-input NOR gate, integrated circuit QI-Q4-MPSA64 PNP Darlington transistor DI-D3-IN4148 switching diode LED1-Super-bright light-emitting diode, red. 100-mcd, water-clear lens, T-1¼ case (Mouser 509-EBR5304S, or equivalent) LED2-Super-bright light-emitting diode, green, 100-mcd, water-clear lens, T-13/4 case (Mouser 509-EPG5304S, or equivalent) LED3, LED4-Silicon-carbide lightemitting diode, blue. 16-mcd. water-clear lens, T-13/4 case (Mouser 5879-5318, or equivalent) RESISTORS (All fixed resistors are 1/4-watt, 5% units.) R1-470,000-ohm R2—1-megohm trimmer potentiometer, single-turn R3—1-megohm R4-R11-47,000-ohm R12, R14-47-ohm R13, R15-500-ohm trimmer potentiometer, single-turn R16, R17-39-ohm

CAPACITORS

C1, C3—0.01-μF, monolithic ceramic
C2—3.3-μF, 35-WVDC, solid tantalum electrolytic
C4–C7—100-μF, 16-WVDC, aluminum electrolytic

ADDITIONAL PARTS AND MATERIALS

Perforated board, plastic enclosure, penny coin tubes (2), automotivetype hose clamp, microphone flange adapter, microphone holder, plastic enclosure, IC sockets, microscope slide or ground glass, emery paper, plastic cement, wire, solder, hardware, etc.

board, so that you can mount the power-supply components at a little distance. Begin by installing DIP sockets for IC1-IC3 of Fig. 1. Then wire the rest of the circuit from those points. Install the resistors and trimmer potentiometers first, then go on to add the capacitors, noting the polarity of the electrolytics. Solder the transistors and diodes to the board next, making sure they are oriented properly as well.

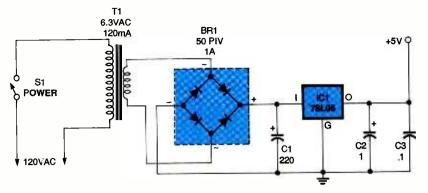


Fig. 2. This circuit will provide a 5-volt, 100-mA supply for the Projector circuit.

Mount the power transformer and other power-supply components at the other end of the board. Make sure the polarized components are also wired correctly. Solder an AC line cord and switch S1 to transformer T1. Note that this on-board power supply is only an option. However, if an external supply is used, capacitors C2 and C3 (shown in Fig. 2) will have to be included right on the Projector circuit board.

The author's prototype for the Projector was housed in a $1\frac{1}{2} \times 2\frac{1}{2} \times 4\frac{3}{4}$ -inch plastic cabinet, with the power cord and power switch mounted at one end. The top cover was ventilated by punching ten, $\frac{1}{8}$ -inch-diameter holes in two columns. You can do the same, depending on the type of enclosure you use. You will have to run leads from the MCP tube into the case as well. Let's now get to building the tube.

Obviously, the "heart" of the Multi-Chrome Projector is the MCP tube. In the author's prototype, the tube was made from two penny coin tubes, which are available from your local coin dealer. These tubes are about 3inches long and 3/a-inch wide, and are used to hold a roll of pennies. They are made of transparent styrene and have a nylon, screw-on cap.

Attach a standard, automotivetype hose clamp about ¹/₁₆ inch from the closed end of one of the tubes. Make sure that the clamp is square with the end, then use a "razor" saw to cut off the end, using the clamp as a guide. File the end of the tube flush with the clamp. Remove the cap and relocate the clamp to the threaded end of the tube, and cut off ¹/₁₆ inch from that end, also. You will end up with an open tube with threads on one end. The next step is to cut off some of the threaded end of the other tube. Place the clamp on the threaded end of that tube so that after you cut, about 1/16 inch of the threaded section will remain on the tube. Then discard the second tube and sand the cut end of the threads square. Using plastic cement, glue that threaded section to the open end of the first tube. You will then end up with an open tube having equal-length threaded sections on each end. Set it aside to dry completely.

Cut a scrap piece of 0.1-inch-grid perforated board (the type with copper foil pads) to a size of 5%-inch square. You will now have a board containing six rows of six holes each. Lightly sand the four corners of the board so that it just lies flat when dropped into one of the nylon screw caps. Don't remove too much off the corners, as the board must be "captured" between the cap and the threaded end of the tube when as-

PARTS LIST FOR THE 5-VOLT POWER SUPPLY

CAPACITORS

- C1-220-µF, 16-WVDC, aluminum electrolytic
- C2-1-µF, 35-WVDC, solid tantalum electrolytic (see text)
- C3-0.1-µF, monolithic ceramic (see text)

ADDITIONAL PARTS AND MATERIALS

ICI—78L05 5-volt regulator, integrated circuit

- BR1—Full-wave bridge rectifier, 1ampere, 50-PIV
- T1-6.3-VAC, 120-mA transformer
- SI-SPST toggle switch, 1-ampere
- AC line cord with plug, grommet,
- wire, solder, hardware, etc.

sembled. Drill a 1/8-inch hole dead center in the board, and install a 11/2inch-long #4-40 machine screw in this hole. Fasten the screw with a #4-40 nut. The screw will aid in aligning the LEDs.

Install LED1–LED4 as follows: Slip a ³/₄-inch length of spaghetti tubing onto the cathode lead of one of the blue LEDs. Then install its anode lead into one of the outside corner holes, with the cathode lead in the next inside hole on the diagonal towards the screw. Lean the LED against the screw; the spaghetti tubing will set the correct angle, and a small rubber band will clamp the LED in place. Solder both leads to the foil pads and remove the rubber band. Similarly, solcler the second blue LED in the opposite corner.

In the same fashion, solder the red and green LEDs in the remaining adjacent corners of the board and remove the #4-40 screw and nut from the assembly. Connect all four of the LED cathodes together with a piece of bus wire. Using 26- or 28-gauge insulated hookup wire, cut 12-inchlong pieces of the each of the following colors: black, red, and green. Then cut two 12-inch-long pieces of blue wire. Solder one end of the black wire to the common-cathode bus connection, and route the other end out through the 1/8-inch center hole through the back of the perforated board.

Solder the red wire to the anode lead of the red LED, and in a similar way, solder the remaining green wire and blue wires to their appropriate anode leads, routing them through the same hole as the black wire. Drill a γ_8 -inch hole through the center of one of the nylon screw caps; route the five wires through this hole allowing the board to nest in the cap.

Slip the already prepared tube over the LED assembly. Screw on the cap, capturing the board at the threaded end of the tube. You can now look down the center of the open end of the tube to check the alignment of the four LEDs. They should all be pointing towards the center of the open tube end. If necessary, gently bend the LED leads to achieve alignment. When satisfied, secure the cap in place with small screws or glue.

Cut a piece of black construction paper to $1\frac{1}{2} \times 2\frac{1}{2}$ inches and roll it

into a 1½-inch-long tube. Insert this paper into the open end of the MCP tube for a glare stop, letting it snap open to hug the plastic walls. Secure it with a small piece of tape. Punch a ½inch-diameter hole, or using a hobby knife, cut a ½-inch square hole in the center of the remaining screw cap. Paint this cap flat black and set it aside to dry.


The "key" element of the MCP tube is the rear-projection screen. Many materials can be used, such as frosted glass or plastic, textured plastic, and even tracing paper! However, the brightest image is obtained using "ground" glass, which was used in the author's prototype. If you don't have access to any ground glass, you can make your own by following the directions in the following paragraphs. If you do have ground glass, do all the mentioned scribing on the smooth surface, only.

Obtain a piece of thin alass such as a standard 1- \times 3- \times 0.040-inch microscope slide. Using a metal straight edge as a guide, scribe a line parallel to the edge across the 1-inch width, exactly 5% inch from the edge, using a standard carbide-tipped scriber. (Note: Unless you are an expert, a standard glass cutter is useless on a small piece like this!) With the scribed line on top, lay the slide on top of a toothpick (or similar object) aligning the toothpick with the line. Place your thumbs on the slide, on each side of the line, and push down. The glass will snap and leave a neat, clean edge. Repeat this process to obtain a 5/8inch square piece of glass.

Using a piece of 600-grit or finer emery paper laid on a flat surface, or a fine-grit whetstone, bevel the edges of the glass slightly to remove sharp edges. In a similar manner, round the corners slightly (as was done with the LED assembly) so that the glass will be able to fit within the remaining screw cap.

Now moisten the paper or stone with water or saliva and place the glass flat on the surface. Using your finger, push the glass around on the grit in a circular motion, adding water as needed for lubrication. Continue until you get an even, frosted-looking surface on the glass. Only one side needs to be ground. Wash off the glass and "tack" it in place in the black cap, using small dabs of silicone sealant to align it with the ½-inch hole, if necessary. The smooth side of the glass should be facing outwards. Screw the assembly onto the other end of the MCP tube, and fix it in place with small screws or cement. The MCP tube is now ready for mounting.

An excellent mount can be assembled from standard microphone components. Install a 5%-inch microphone flange adapter on the Projector cabinet. On that flange, install a



Here's a view of the tube assembly, showing how the four LEDs are mounted.

standard microphone holder, whose female threads will match the adapter. The MCP tube will then "snap" nicely into the holder, allowing you to pivot the tube up or down. Bring the leads into the cabinet through a grommet, and connect them to the circuit board, leaving some slack for tilt adjustment of the tube.

Setup. Adjust trimmer potentiometers R2, R13, and R15 to their mid positions, and apply power to the circuit. Looking at the screen, you'll see the red LED rise in intensity as the colormixing' process begins. Observe two or three complete cycles and then begin adjusting R13 and R15 to match the intensities of the red and green LEDs with that of the blue LEDs. The settings vary for different individuals and ambient-light conditions. Once you are satisfied with the colors, begin adjusting R2, which controls the cycle time of the mixing. That setting should be made so that just as one LED fades out, the next should begin intensifying. Thus, there is no pause at any one color, or any overlap of colors. The prototype runs at about a 20-second cycle time. Close up the enclosure when you're satisfied with the settings.

Using the Projector. As you may have already surmised while setting up the unit, the display screen has a rather "hypnotic" effect on your eyes! This is caused by your brain's natural tendency to sense the repeating pattern of color change, and anticipate those changes. However, when properly adjusted, the unit's color change is continuous and never really pauses at one particular color, thus your brain never quite catches up with the sequence!

This can best be demonstrated in subdued lighting. Be seated in a relaxed position with the MCP tube angled towards you so that you are looking squarely at the screen and down the axis of the tube. This will provide the highest intensity image. You are now ready to turn on the power and concentrate your attention on the projector screen.

Let your mind follow the everchanging color sequence. Shortly, your brain will begin anticipating these changes automatically. Relax and let it happen—you will be entering the alpha-wave state of meditation! This effect can actually provide some stress relief, just as when you pet your dog or cat, or other favorite companion. Your eyes may tend to go out of focus, and you may also find yourself becoming quite drowsy while concentrating your attention on the display screen.

Most people viewing the prototype in action simply could not take their eyes off of the display! It sort of "pulls" at your attention area, directing you to concentrate only on the display colors.

Of course, if you are not interested in biofeedback techniques, the Multi-Chrome Projector can still be used just as an extremely interesting and unique display device. Be the first on your block to own a multi-color, singlesource light display!

MONITORING MILITARY ARCRAFT

Use an ordinary scanner and these listening tips to follow the exciting transmissions of our nation's military pilots.

is voice is strained, guttural, and groaning. He sounds like he's bench-pressing 400 pounds and his arms are about to give out. Only its not 400 pounds, it's more like 1440. A force eight times that of gravity is crushing this naval aviator into his cockpit seat, flattening his eyeballs, and breaking blood vessels across his nose and cheeks as he pulls hard into a left break turn. His vision dims and he's on the ragged edge, trying to put his airplane's nose on a target that is four miles away--an F-16 adversary painted Saudiblue.

Your scanner radio screams out his words: "Fox Two on the left hand F-16!" Siuddenly, halfway through the sentencie, all the strain leaves his voice in a rush. Though you can't see him, can't see his airplane, can only hear his voice over a speaker, you know he's unloaded the airplane, released the crushing g forces, and rolled back to straight and level flight.

"You're a kill. That left hand F-16 is a kill!" he exults, but the jubilation is over

BY LAURA QUARANTIELLO

as quickly as it began.

"Hawk, break right, break right!" It's his wingman's over-stressed voice, waking his partner up to the fact that the fight isn't finished. In fact, the fight isn't even real, but from the sounds and the wound-up taut voices, you'd never know it.

Call to Glory. Every working day in America, over every state, military aircraft take to the skies. Their missions are to train for war, and they do it from the cool of the early pre-dawn hours far into the drawing blackness of night. They work way beyond the usual nine-to-five day, and they can often be found trading simulated shots on a Sunday afternoon when the rest of us are enjoying a day off. From sod level to the high skies, our military aviators are active at the controls of everything from helicopters to fighter jets to air refueling tankers. They train and they wait for the call to duty.

Each year it seems that call comes, from places with names like Kuwait, Bosnia, and Iraq. Lonely outposts where men and women are summoned to serve their country's interests. But the official missions we see these professionals fly overseas are backed by hundreds of hours spent in friendlier skies, learning tactics and rules designed to keep them alive when their real call to glory comes, and the ground under them suddenly isn't Kansas or California anymore.

A United States military aviator isn't born,;he or she is made. They are taught, shaped, and honed in a peculiar kind of purgatory the military calls *training sorties*. Best of all, they have all those experiences close to home. That's where scanner enthusiasts come in.

A listener who knows where to tune can find a little bit of heaven from a scanner speaker. In fact, monitoring military aircraft can result in an experience more supercharged than a medic ambulance on a Code Three run.

Scanning for Aircraft. Military pilots practice their art in the secure en-



Two sure winners for scanner fans who want to monitor military aircraft are the Uniden Bearcat BC-200XLT (left) and Radio Shack PRO-43 (right).

virons of Military Operating Areas (MOAs), Warning Areas (Whiskeys), and Restricted Areas. You won't see these places by looking up into the sky, but you will see their outlines traced on aviation charts. These areas with invisible geographic boundaries keep high-speed, maneuvering military aircraft safely away from translting civilian air traffic. Chances are better than good that you have a military operating area within fifty miles of your location. Here are some tips for finding military aircraft on the airwaves:

Your first target when searching for milair (military aircraft) communications should be *Air Route Traffic Control Centers* (ARTCCs). There are twenty Centers located throughout the United States, each divided into sectors for the positive control of aircraft, and overseen by military airtraffic controllers. Military aircraft moving to and from special-use airspace (such as military operating areas and warning areas) that serve as their private playgrounds keep in contact with Center controllers.

Each VHF Center frequency in the 118–137 MHz band is paired with a UHF frequency. The controller simulcasts

on both frequencies, but the pilots in

military aircraft usually are only heard on the UHF side. Check a frequency book for a listing of Center sector frequencies near you, then tune in and listen. Follow the hand-offs from one frequency to another until you either lose reception of the aircraft because of distance, or it arrives at this operating area.

The second place to check for milair are the ground-control, tower, and approach/departure frequencies of military air bases or airports with Air National Guard units aboard. Here again you can follow the aircraft as it is handed off from frequency to frequency en route to its destination.

Another good bet for milair communications are warning, restrictedarea, military-operating-area, or range-control frequencies. A good

MILITARY-AIR FREQUENCIES (kHz)

40.500—Army Search and Rescue/FM Emergency, 41.500—Army Control Towers. 126.200-Military Control Towers VHF. 130.650-Air Mobility Command (AMC) Primary. 134.100-Military GCA Radar. 140.100-FM Tactical. 236.600-Military Control Towers UHF. 239.800-PMSV Metro Weather. 241.000-Army National Guard. 242.200-US Air Force Air Combat Command (ACC). 243.000-Guard Emergency. 252.100-Air Force Air Refueling. 255.400-FAA Flight Service Stations. 255.400-USSTRATCOM Air to Air. 257.800-Military/Civilian Control Towers. 270.800-USSTRATCOM Air to Ground 282.500-ACC. 283.700-ACC 297.000-AMC 304.800-USAF Hurricane Hunters. 305.600-ACC. 311.000-USSTRATCOM Primary. 340.200-USN Control Towers. 341.200-USSTRATCOM Air to Air. 342.500-PMSV Metro Weather. 343.000-ACC. 344.600-PMSV Metro Weather. 349.400-USAF Control Towers. 360.200-USN Control Towers. 372.200-Military Dispatchers. 375.200-PMSV Metro Weather. 375.700—USSTRATCOM Air Refueling Anchor. 376.200-ACC. 381.300-USSTRATCOM Command Post. 381.400—USSTRATCOM Air to Air. 387.900—ACC. 390.900-AMC.

ricanRadioHistory Com

frequency book will guide you to the proper frequencies, but as a general rule, look for Army and Marine Corps air units in the 30- to 50-, 136- to 144-, and 148- to 150.8-MHz ranges, and Marine Corps, Navy, and Air Force units in the 225- to 400-MHz range.

Finally, if you're near a base or other military operating area with no book to guide you, try searching through the above bands. Yes, it's a large chunk of frequency space to check, but systematic listening of a small portion at a time should help. In fact, the only true way to find those unpublished air-to-air frequencies is by listening for them. Good areas of the spectrum to check for hot activity are 136–137, 138–144, 233–236, 300–308, and 310–312 MHz.

Military aircraft chat with air-traffic controllers while approaching and departing airports, and flying to and from operating areas. However, they also use tactical and air-to-air frequencies. These discrete channels are where the bulk of the interesting communications take place. Finding them is often a job, but once you do, you'll open a treasure trove of fascinating transmissions.

Generally, tactical frequencies are used to coordinate different flights of aircraft engaged in common maneuvers, or to connect aircraft working with ground or afloat units. Air-toair frequencies connect pilots in the same flight of aircraft, and pilots from different flights working in tandem. Again, you never know what you'll find, you'll just have to go searching.

What You'll Hear. If a military service flies it, you can hear it. A scan through the band (see the "Military-Air Frequencies" box) might reveal a Marine Corps AV-8B Harrier working close air support for troops in contact on the ground. You'll hear the soldiers shouting for help so loudly over the radio that you would actually think they were in harm's way, and the only saving grace was on the stubby wings of a Harrier jump jet.

A little farther down the band you may find a gaggle of Navy jets dogfighting, with pilots screaming "Fox Two" to indicate a heat-seeking, sidewinder missile launch. Keep searching and you can come across Air Force F-15's and F-16's turning and burning, A-10 Warthog tank killers

MILAIR GLOSSARY

ACM-Air Combat Maneuvering AIC-Air Intercept Control. ARTCC-Air Route Traffic Control Center ATC-Air Traffic Control. BANDIT-Enemy aircraft. BREAK-A hard turn left or right to disengage a pursuing enemy or missile. BOGIE-Unidentified aircraft. BOGIE DOPE-Request for position, altitude and speed of bogie. BUG OUT-Leave the fight. BUTTON #-Indicates preset radio frequency. CIC-Combat Information Center (ship based). DISCRETE-Private frequency for-airto-air communications not monitored by ATC FLIGHT JOINED-Indicates that wingmen have formed up with leader. FOX 1-Voice call indicating launch of radar-quided missile. FOX 2-Voice call indicating launch of heat-seeking missile. FOX 3-Voice call indicating use of aircraft-mounted guns. G-An expression of the force of gravity (i.e., "4 g's") GREEN 'EM UP-Arm weapons. HOT_Active INTERROGATIVE—Question follows. IP-Initial point. IR-Instrument route. JOKER-Minimum fuel. MERGE PLOT-Radar data plots have merged on controller's radar screen; usually indicates two aircraft in close proximity to each other (within visual range). MILAIR-Military Aircraft. MOA-Military Operating Area. MODE 3-Radar transponder mode. MOTHER-Aircraft carrier; also base ship for helicopters. NOSES COLD-Radar off. POSIT-Position. PUSH-Proceed RTB-Return to Base. SAY STATE-Request for an aircraft's fuel situation SHOOTER-Attacking aircraft. SPLASH-Voice call indicating an enemy aircraft shot down. SPLIT-Separation SQUAWK-Refers to radar transponder code that identifies aircraft on controller's radar display. START YOUR MUSIC-Activate radarjamming pods. SWITCHES SAFE-Weapons secured. TALLYHO-Target in sight. TONE-Audio warning indicating missile lock ("good tone") UNIFORM—UHF frequency. VICTOR-VHF frequency. WEAPONS FREE-Aircraft has been cleared to use weapons WEAPONS TIGHT-Aircraft has not been cleared to use weapons. WINCHESTER-Out of ammunition.



With your scanner radio, you can hear helicopters like this AH-1 Cobra in training. Just tune in between 138–144 MHz.



Always up, always working! The only time you get to see an E-2 Hawkeye is at air shows; otherwise they are up as the eyes of a fleet, and home for AIC fighter controllers.

searching for prey down close to the hills and valleys, F-14's trapping aboard aircraft carriers, fighters calling refueling tankers on tactical frequencies and being vectored in by the tanker pilot for a drink, and around the corner, Just a megahertz away, maybe helicopters removing "wounded" soldiers or transferring cargo to and from a ship located offshore.

In addition, you'll also be privy to military pilots chatting with each other on air-to-air frequencies. You may be treated to a running commentary on the scenery, the latest ready-room gossip, or an in-depth discussion of how to fly and fight a Harrier. Without a doubt, what you'll hear will entertain you, maybe give you a laugh, and possibly provide a heartstopping moment when you wonder if what you're hearing could be real. Firom one minute to the next, one frequency to another, you never know what you will come across.

Bugging Out. It's true that military pilots speak in a language all their own. As a result, listeners often tune in air-to-air transmissions that are, for the most part, cryptic and hard to follow. More than any other factor, this failure to understand what's being said drives scanner listeners away from a fas-

(Continued on page 50)

BUILD A TEMPERATURE ADAPTER FOR YOUR DMM

Use this circuit and an ordinary DMM to measure temperature.

BY MARC SPIWAK

Il bet there are plenty of times when you are working at your test bench and wish you knew what the temperature was. Whether it's the temperature inside an amplifier chassis, of a component, or in a room, you need something to measure how hot or cold it is. Of course a thermometer is always useful, but you don't always have one with you. Besides, glass thermometers are quite fragile, and they don't give you a digital readout like the multimeter you always have with you.

Some of today's multimeters can measure a lot more than just voltage and resistance. Fancy ones can measure capacitance, inductance, frequency, and so on. However, it is rare that a DMM can measure temperature. If it can, it probably requires a temperature probe of some sort. So if you are already able to measure temperature with your multimeter, chances are you have a rather highend DMM. However, we're going to show you how to build a circuit that lets you measure temperature with any digital multimeter.

The Temperature Adapter described in this article is a simple addon circuit that will show right on the display of your DMM how hot or cold something is. All you have to do is plug the unit into your meter's inputs. The only catch is that you must have a digital multimeter (DMM) with a fixed input impedance of at least 1 megohm. Analog meters will load down the circuit and give inaccurate results.

The Adapter can be built practically for free if you have all the parts in your junk box. And that's quite possible considering that the most exotic component in the circuit is an LM1458 dual general-purpose op-amp. Or, if you prefer, the circuit can be purchased as a kit from the source mentioned in the Parts List.

The Basics. The Adapter add-on circuit allows your DMM to measure from -40 to +300 degrees Fahrenheit. It provides you with a digital readout, and its range is a lot greater than that of most glass thermometers. Because the temperature sensor (a modified transistor) can be located remotely and wired to the rest of the circuit, neither you nor your multimeter have to be exposed to the temperature extremes you're measuring. How hot is it under the hood of your car while the engine is running? It's easy enough to find out. And all you have to do is sit back in your air-conditioned car while monitoring the under-hood temperature on your DMM.

With a bit of thermal grease applied to it, the small body of the temperature-sensor transistor can be used to pinpoint temperature along a surface, from component to component, and so on. Just try doing that with a thermometer!

A transistor modified to behave as a single diode is used as the temperature sensor. The voltage drop across a diode junction is inversely proportional to the temperature of the junction. Basically the Adapter circuit just amplifies and scales up that junction voltage to a DC voltage that your DMM can display, and one that directly corresponds to temperature, with an accuracy of 0.1 degree.

Concession and the second s

Glass thermometers can be very accurate, but everyone knows how fragile they are. However, the biggest disadvantage to a glass thermometer is that you must observe the thermometer's reading and then record it somewhere. This can lead to human errors in observation and recording that later get into calculations, thus throwing them off slightly. Spring-activated mechanical thermometers have analog needle displays, but accurate models are expensive and the moving parts can be quite delicate.

An electronic thermometer, on the other hand, usually has an indisputable digital temperature readout that can be misinterpreted only by recording the display readout improperly or by poor eyesight. Another advantage with an electronic thermometer is that detecting small temperature variations is easier than with most glass thermometers. A digital display, depending on accuracy, can indicate temperature to the nearest degree, or tenth of a degree in the Adapter circuit. Of course there are thermometers that are much more sensitive, depending on your budget. Also, because an electronic thermometer has no moving parts, it's better suited for harsh environments

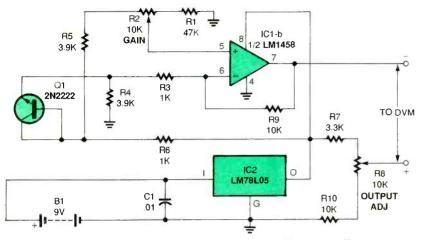


Fig. 1. Here's the schematic for the Temperature Adapter. The circuit allows your DMM to measure from -40 to +300 degrees Fahrenheit.

PARTS LIST FOR THE TEMPERATURE ADAPTER

SEMICONDUCTORS

- IC1—LM1458 dual general-purpose op-amp, integrated circuit IC2—LM78L05 (or LM7805) positive 5-volt regulator, integrated circuit OI—2N2222 or similar NPN
- transistor

RESISTORS

(All fixed resistors are ¼-watt, 5% units.)
R1--47.000-ohm
R2, R8--10,000-ohm, trimmer potentiometer
R3, R6--1000-ohm
R4, R5--3900-ohm
R7--3300-ohm
R9, R10--10,000-ohm
ADDITIONAL PARTS AND

ADDITIONAL PARTS AND MATERIALS

C1-0.01-µF, ceramic-disc capacitor B1-9-volt alkaline battery

Printed-circuit materials, enclosure, 9-volt battery connector, banana plugs, thermometer (for calibration purposes), wire, solder, hardware, etc.

Note:

The following is available from Marlin P. Jones & Associates, Inc. (P.O. Box 12685, Lake Park, FL 33403-0685; Tel. 800-652-6733): kit for the Adapter, including everything except a battery, case, and connectors for your DMM— \$8.95 plus \$4.50 shipping and handling. Florida residents please add appropriate sales tax.

where moving parts might get gummed up or corroded.

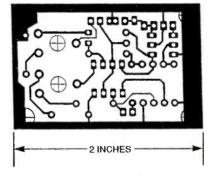
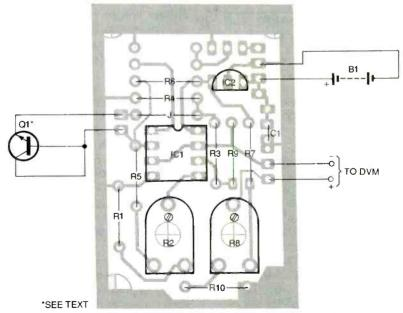


Fig. 2. You can use this foil pattern to etch your own PC board for the Adapter.

voltage that's displayed on your DMM, within the aforementioned range of -40 to +300 degrees Fahrenheit. To determine temperature you ignore the decimal point in the display, and the temperature readout is to the tenth of a degree. For example, if the temperature in a room is 75.5 degrees, your DMM would read +0.755 volt.

The voltage input for op-amp IC1 is obtained from a transisor Q1 used as a diode in this application. The voltage drop across a silicon diode, while generally about 0.7 volt, depends more precisely on the temperature of the diode junction and the current that flows through it. A silicon diode has a negative temperature coefficient, meaning that as the temperature rises, the voltage drop falls, and vice-versa. The linear voltage drop is measured and used to indicate temperature. The reason the circuit uses an NPN transistor with its base shorted to its collector is because it will provide a more linear response over a wider temperature range than will a single diode.

The circuit is powered from a 9-volt battery, B1. LM78L05 (IC2) low-power regulator provides a fixed 5-volt



Circuit Description. A schematic for the Temperature Adapter is shown in Fig. 1. The circuit outputs 0.01 volt per degree Fahrenheit. That's the actual source for the circuit. That regulated supply is applied via R6 to the joined terminals of temperature-sensor transistor Q1. The voltage drop across Q1 is detected and amplified by IC1, an LM1458 op-amp. The output of IC1 is then fed to the input terminals of a DMM. Potentiometer R2 controls the gain of the circuit, while potentiometer R8 adjusts the output reading.

Construction. The Adapter circuit is simple enough that you can use point-to-point wiring to build it. If you prefer, you can also make a PC board from the foil pattern shown in Fig. 2, or you can buy the kit that comes with one (see the Parts List for more information).

If you're building the circuit on a PC board, you can use the parts-placement diagram shown in Fig. 3 as a guide. Begin assembly by installing a socket for IC1; make sure it is oriented properly. Then go on to solder the resistors and capacitor to the board, followed by the wire jumper (J). Mount the two potentiometers next.

Solder a 9-volt battery connector to the board, paying attention to its polarity. The DVM connectors you attach should match whatever jacks are on your multimeter. We used banana jacks that plug right into a multimeter's sockets.

As mentioned before, the tempera-

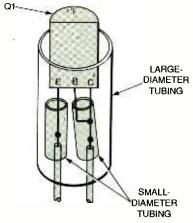


Fig. 4. Use heat-shrink tubing to make the temperature probe water-proof, and to keep shorts from occurring.

ture probe is simply a modified transistor. As shown in Fig. 4, short the base of Q1 to the collector with a drop of solder. Do that right near the transistor body. You will then have a two-lead transistor. Slip some thin heat-shrink tubing over those two leads, and solder each lead to an insulated wire. Then shrink the tubing; that will make sure the leads do not short together or to anything else. Place larger-diameter tubing over the entire assembly (as shown) to strengthen, protect, and water-proof it. Connect the two wires to the board as shown in Fig. 3.

To complete assembly of the board, solder IC2 to the board, observing correct polarity, and insert IC1 into its socket. You can install the board in whatever case you like, or use it without one.

Calibration and Use. After carefully checking your work for bad solder shorts, connect a 9-volt battery to the connector. Put the positive lead of a voltmeter on pin 7 of IC1, and the negative lead on ground. Adjust R2 for a reading of 2.5 to 3 volts. Now connect the output of the Adapter circuit to a voltmeter set to the 2-volt DC scale. Adjust R8 so that the multimeter reads the same as a stabilized thermometer in the same vicinity as the temperature probe (ignore the decimal point).

With that done, your electronic thermometer setup should now be as precise as the calibration thermometer you used at the given temperature, and pretty accurate over its entire range. Now you'll always know the temperature at your test bench, or wherever else you decide to place the probe.

MONITORING AIRCRAFT

(Continued from page 47)

cinating and highly exciting facet of monitoring.

If you're feeling dazed and confused, don't tune out, try checking out our list of terminology in the "Milair Glossary" box. My book *AirWaves* (Tiare Publications), available from most radio-book dealers, will also help you sort out what's being talked about on air-traffic-control frequencies. Realize that most transmissions are, by necessity, quick and to the point. Things happen much too fast in the air for pilots to waste precious seconds by talking. Nearly everything is abbreviated, but as you'll find out, each word serves a distinct purpose.

How do you know when you've caught a military aircraft transmitting? Your first clue is the call sign. Delta, American, and United are as common as Cessna, Piper, and Learjet on the airwaves, but military call signs are a breed apart. Lion, Black Sheep, Knight, Irish Mist, Starfire, Shooter—these names are the nomenclature of military air, and they serve to alert listeners to a good catch.

The call sign is more than just a name, however. With a little practice, you'll discover that the same name is often used to describe particular squadron aircraft. For instance, VMGR-352—an air refueling squadron flying KC-130's from MCAS El Toro, California—has the squadron name "Raider." This is also the squadron's over-the-air call sign. Anytime I hear an aircraft identifying itself as Raider followed by two or three numbers, | know I'm hearing a Marine Corps KC-130. Find out the squadron names of the units in your area and you'll have a jump on covering who's transmitting.

Understanding what you're hearing takes time. Don't become discouraged. Instead try taping a few minutes of communications so that you can play it back later and study what's being said. Write down words or phrases that you don't understand and listen for other occasions in which they're used. If you're having trouble, drop me a letter care of this magazine, or e-mail me at 73733.1653@compuserve.com and I'll try to steer you right. Keep in mind that only time and patience will make seemingly cryptic communications become clear.

Remember that military air listening is nothing like police and fire chatter. The communications aren't non-stop and they don't clutter the band. This type of listening is a hunt, and the prize is an inside look at our finest airborne warriors at work. Each catch is like a nugget of gold gleaned from a hill of sand, a peek into a world where the smallest mistake can mean disaster, where living on the edge at Mach One is common. If you're looking for a challenge, a facet of listening barely touched by the common scanner listener, then look no further-this is it. Just one warning, however: monitoring military aircraft isn't only wild, it's downright addictive.

It's Not Just Training

"I needed a refresher in fundamentais and a piece of paper that said I had a degree. CIE gave me both." Louis P. Briant Senior Engineer Sentel Corp.

"CIE allowed me to use my G.I. Bill benefits and independent-study allowed me to continue my studies while deployed."

Charles Hopper **Electronics Senior** Chief U.S. Navy

"The fact that I intended to continue purseing my Associate Degree with OIE was a key factor in being considered for my current position."

Annamarie Webster Project Engineer -Instrumentation Ketchikan Pulp

M associates at wor' recomtructured so they were easy to once hend.

Vincent R. Buescher cinquinications Technician

Treamplied and received my A.A.S: legree from CIE because of the obd expediences I had in one of SIE's career courses." Maurice M. Henthorn, Jr. Electronic Technician

(216) 781-9400 • 1-800-243-6446

1776 East 17th Street Cleveland, OH 44114

The Denver Post

Independent study from CIE will give you the skills you need to win your own independence in a successful career.

At CIE, we pride ourselves in keeping pace with the latest developing technologies. In turn, this assures our students that upon graduation they can mesh seamlessly into a variety of exciting and rewarding technologybased careers.

Back in the 1930's, we specialized in teaching radio and television sciences. Today, it's computer technology, programming, robotics, broadcast engineering, information systems management, and the electronics behind it all. But some things

have not changed, like the desire of CIE's faculty and staff to see their graduates succeed.

That is why at CIE we teach not only the hands-on, practical aspects of electronics technology, but also delve into the "why" behind today's technology. Why does it work the way it does?

The insights to be gained from such a broad, rich and comprehensive

....It's an Education.

education at CIE matches or exceeds those gained through

traditional commuter institutes while providing an education schedule to match your commitments and lifestyle.

Our patented learning program is specifically tailored for independent study and backed up by a caring team of professional educators who are at your call whenever you need their help.

At CIE, we'll match our training with your background and career goals and help you decide which of the many career courses that we offer suits you best. We offer an Associate Degree Program and through our affiliation with World College a Bachelor Degree

Program. If you have the sincerity, the



Computer Programming



Electronics Technician

smarts and the desire, CIE can make it happen. CIE is already the institute of choice for many Fortune 1000 companies. Why shouldn't you be next?

VESS Please send CIE's Associate Degree Pr CIE's Career Courses World College's Bachelor	ogram		n on:
Name			
Address			
City	State	Zip	
Phone:			
Check for G.I. Bill Active Duty	Veteran		AH 85

lanuary 1997, Popular Electronics



ANNUAL INDEX 1996

Abbreviations: (AR)Antique Radio, (C)Construction, (CB)Computer Bits, (CC)Circuit Circus, (D)Department, (DX)DX Listening, (ED)Editorial, (G)Gizmo, (HOR)Hands-on Report, (HR)Ham Radio, (LET)Letters, (MW)Multimedia Watch, (NW)Net Watch, (PTR)Product Test Report, (SS)Scanner Scene, (TT)Think Tank

3-D Video (Malion)	Jul 37
50 Years of Belgian Shortwave (Jensen)(DX)	Apr 68
1930's Ham Radio Revisited (Ellis)(AR)	Jul 60
1930's Ham Receiver, The:	
Construction Continues (Ellis)(AR)	Feb 63
1995 Annual Index	Feb 58
1996 Winter Consumer Electronics Show (Scaduto & O'Brian)(G)	May 25
Α	
A + Certification Program Trainer,	
Heathkit (HOR)	Mar 32
Amplifier (Rakes)(CC)	Oct 68
Power Controller for VCR (Yacono)(TT)	May 72 Jul 69
Valve Control (Rakes)(CC)	JULOS
Active High-Impedance Probe, Build An (Campisi)(C)	Nov 41
ACUPUNCTURE, ELECTRONIC	
Build A	
Bio-Stimulator (Heil)(C) Jun 31,(LET)Aug	6,NOV 6
Add Daytime Running Lights to Your Car (Caristi)(C) Jul 42.(L	
Adjustable Comparator (Rakes)(CC)	Oct 68
Advanced Water Detector (Yacono)(TT)	Feb 67
Affordable Test Gear (Karagiannis)(ED)	Nov 4
Aiwa AD-S950U Audio	
Cassette Deck (Booth)(PTR)	Jun 10
Alarm Makeover (Yacono)(TT) Sep 66,(L	ET)Dec 6
All About Logic Families (Bigelow)	Jan 43
Reflector Antennas (Carr)	Sep 41
Toroidal Transformers (Hansen)	May 53
Alternate Touch Switches (Yacono)(TT)	Oct 64
Alternating-Color Light String (Rakes)(CC)	Jan 65
Alternating Output Circuit (Yacono)(TT)	Dec 54
Amazing Micro-Car, The (Siuru)	May 60
Amplified Noise Generator (Rakes)(CC)	Jun 66
AMPLIFIER Build A Single-Ended	
Build A Single-Ended Hi-Fi Amplifier (Lisle)(C)	Feb 38
Build A Switching	
Amplifier (Burbon)(C) Apr 30,(LET)Ju	
And Another Winner (Yacono)	Jul 64
Anemometer (Yacono)(TT) And Another Winner (Yacono)	Feb 67 Jul 64
ANTENNAS	JUI 04
All About Deflector Antennas (Carr)	Sep 41
Antenna Pole Base Paulin Cilk-Base (Scaduto & O'Bran)(G) Antenna Topics (Carr)(HR) Antenna Topics, More on (Carr)(HR) Antenna Switcher (Bakes)(CC)	Jul 32
Antenna Topics (Carr)(HR)	Sep 63
Antenna Topics, More on (Carr)(HR)	Sep 63 Jun 72
rancon a cantoner (riancon co)	Jun 66
Build An Undercover Scanner Antenna (Somers)(C)	Aug 34
Folded Dipole, The (Carr)(HR)	Aug 34 Oct 74 Jan 72
Installation in the Sky (Carr) Twin-Lead Antennas (Carr)(HR)	Aug 56
Annual Index 1995	Feb 58
Another Winner! (Yacono)(TT)	Apr 62
Anti-Carjack Module, Build An (Caristi)(C)	Aug 29
Antique Radio (See also ANTIQUE RADIO) Restoring a Vintage Radio (Robertson) Feb 56,(Ll	
Radio (Robertson) Feb 56,(Ll	
ANTIQUE RADIO (Ellis)(D) Jan 59,Feb 6 Apr 25,May 61,Jun 25,Jul 6	0,Aug 61

#

Sep /2.Uct 59.Nov /8	.Dec 31
1930's Ham Radio Revisited 1930's Ham Receiver, The:	Jul 60
Construction Continues	Feb63
Antique Radio on the Internet	Dec 51
Back to the Star Roamer	Nov 78
History of Radio Detectors	Aug 61
Looks Like It's Mailbag Time!	Oct 59
More on the 1930's Harn Receiver	Jan 59
New Restoration, A	Sep 72
Remember the NBS Set?	Mar 63
Rescued by Radio!	Jun 26
Trying Out the 1930's Ham Receiver	Apr 26
We Hear from the Readers	May 61
APC Back-UPS PRO 650 Uninterruptible	
Power Supply (Booth)(PTR)	Oct 24
April Online Hours (Karagiannis)(NW)	Apr 20
AUDIO	
Aiwa AD-S950U Cassette Deck (Booth)(PTR)	Jun 10
Audio Mixer (Yacono)(TT)	Dec 54
Build A	
Reverb and Surround-Effects	
Generator (Spiwak)(C)	Apr 38
Single-Ended Hi-Fi Amplifier (Lisle)(C)	Feb 38
Surround-Sound Switchbox (Rowen)(C)	Nov 52
Switching Amplifier	
(Burbon)(C) Apr 30,(LET)Jun	6,Sep 6
Build The Guitar Track	
Jammer (Singmin)(C) Jul 56,(LE	
Building a Loudspeaker Kit (Spiwak)(C)	Mar 46
Choosing the Right	
Scanner (Thurber)	Jun 42
Shortwave Receiver (Thurber)	Apr 48
Design Your Own	
Bass-Reflex Speakers (Hoffman)(C)	Apr 57
Subwooters (Hoffman)(C)	Jun 35
Marantz CC45U Five-CD Carousel	
Changer (Booth)(PTR)	Jan 30
Web Broadcasting (Karagiannis)(NW)	Jan 24
Automatic Headlight Dimmer (Yacono)(TT)	Jan 62
Auto-Ranging Capacitance Meter,	
Build An (Gotchail)(C) Jan 54,(LET)Mar 1	6 Jun 6
	0,00110
AUTOMOTIVE	
Add Daytime Running Lights	
to Your Car (Caristi)(C) Jul 42,(LE Automatic Headlight Dimmer (Yacono)(TT)	Jan 62
Automatic Headight Dinner (Tacoho)(TT)	Jan 62
Build An Anti-Carjack Module (Caristi)(C)	Aug 29
Build The Unlock-Too (Friedman)(C)	Sep 39
Smarter Keys for Smarter Cars (Siuru)	Apr 42
Traffic-Information Systems (Siuru)	Jan 49
Axion CF-1754 Computer Monitor (Booth)(PTR)	

В

Back to the Star Roamer (Ellis)(AR)	Nov 78
Baluns and Other Broadband	
Transformers (Carr)(HR)	Nov 75
Battery Tester (Rakes)(CC)	Apr 65
Battery Voltage Meter (Yacono)(TT)	Jan 62
Becoming an Electronics Engineer (Williams)	Nov 44
Bio-Stimulator,	
Build A (Heil)(C) Jun 31,(LET)Aug	6,Nov 6
Block Diagrams and Readers'	
Requests (Yacono)(TT)	Dec 54
Bridge Rectifier (Rakes)(CC)	May 64
Bridge-Fed Light String (Rakes)(CC)	Jan 65
Broadband RF Tester (Rakes)(CC)	Nov 73
Brother International MFC-4500	
Multi-Function Center (Scaduto & O'Brian)(G)	Sep 25
BUILD A/AN/THE (SEE CONSTRUCTION)	

Building a	Loudspeaker	Kit	(Sniwak)(C)	
Junuary a	Louospeaker	1. IL	(Opman)(O)	1

C

Mar 46

C/Ku Tri-Pak Feedhorn/LNB,	
California Amplifier (Scaduto & O'B	
Cable Tester, and More (Rakes)(CC)	Apr 65
Cable Tester System (Rakes)(CC)	Apr 65
California Amplifier C/Ku Tri-Pak Feedhorn/LNB (Scaduto & O'Brian)	(G) Jul 23
Caller-ID Computer Interface (Weede	
CAMCORDER	
Canon	
ES2000 Hi8 (Scaduto & O'Brian) ES5000 Eye-Control (Scaduto &	(G) Mar 8
IVC GP-SV7 (Booth)(PTP)	Aug A
Sanyo VM-PS12 8mm (Scaduto &	O'Brian)(G) Mar 7
Canon	
ES2000 Hi8 Camcorder (Scaduto & ES5000 Eye-Control Hi8	O Brian)(G) Mar 8
Carncorder (Scaduto & O'Brian)(G) Nov 23
Capacitance Meter Adapter, Build A (Spiwak)(C) Nov 47
Capacitance Meter,	A ETMAN 46 INP P
Auto-Ranging (Gotchall)(C) Jan 54	
Capacitor Comparator (Rakes)(CC)	Aug 12
Cartridgemate Inkjet Refill System (H	
Cassette Deck, Aiwa AD-S950U (Boo	
CD Changer, Marantz CC45U (Booth)(PTR) Jan 30 Aug 20
CD-R Drives (Spiwak)(MW) Changes (Laron)	Aug 4
	Hug 4
Changes, Changes, and More Changes (Spiwak)(MW)	Jan 22
Cheap High Voltage (Yacono)(TT)	Aug 64
Cheapie Timer (Rakes)(CC)	Sep 57
Check Out These New Channels (Sa	xon)(SS) Nov 70
Checking Your Blood Pressure Via PC (Spiwak)(MW)	Dec 8
Choosing the Right	5600
Scanner (Thurber)	Jun 42
Shortwave Receiver (Thurber)	Apr 48
CIRCUIT CIRCUS (Rakes)(D) Jar Apr 65 Ma	n 65,Feb 27,Mar 69 ny 64,Jun 66,Jul 69
Aug 12,5ep 57,0ct	68,NOV 73,DBC 62
Cable Tester, and More Circuits for Gardeners	Apr 65 Jul 69
Crystal Sets	Nov 73
LED Light Strings	Jan 65
LED Sequencers, and More Let's Make Some Noisel	Aug 12 Feb 27
More Crystal Sets	Dec 62
More Diode Circuits	Jun 66,(LET)Dec 6 Oct 68
Op-Amp Applications Rocket-Launcher Circuits	Mar 69
Simple Diode Circuits	May 64
Timing is Everything	Sep 57
Circuits for Gardeners (Rakes)(CC) Circuits Revisited (Yacono)(TT)	Jul 59 May 72
	Jun 66,(LET)Dec 6
Cleaning Up (Holtzman)(CB)	Jan 61
Cleaning Up: Part Two (Holtzman)(Cl	
CMOS	
Cascade Timer (Rakes)(CC) Interface Driver (Rakes)(CC)	Sep 57
	Oct 58)(C) Dec 43
Color-Blind Illusion, Build The (Duker	10) 000 43
Comfy Activity Center Keyboard (Scaduto & O'Brian)(G)	Nov 25
Commercial Advance VCR RCA VR	678HF
(Booth)(PTR) (Scaduto & O'Brian)(G)	Mar 34 Mar 5
Compag Presario 9240 (Scaduto &	
and a second of the second of a	

January 1997, Popular Electronics

COMPUTER (See also COMPUTER BITS) Axion CF-1754 Computer Monitor (Booth)(PTR) Apr 24 Brother International MFC-4500 Multi-Function Center (Scadulo & O'Brian)(G) Sep 25 Build A Caller-ID Build A Caller-ID Computer Interface (Weeder)(C) Computer Interface (Weeder)(C) Compater Interface (Scaduto & O'Brian)(G) Nov 27 Packard Beil Platinum Pro Multimedia PC (Scaduto & O'Brian)(G) Personal Computer, The: Yesterday, Today, and Tomorow (Scaduto & O'Brian)(G) Psion Series 3A Pocket Computer (Scaduto & O'Brian)(G) Sep 19 Psion Series 3A Pocket Computer (Scaduto & O'Brian)(G) Socket Communications GPS Card (HOR) Aug 24 SyQuest E2135 Removable Hard Drive (HOR) Apr 22 Dishiba Integrated Multimedia Build A Caller-ID Toshiba Integrated Multimedia Monitor (Scaduto & O'Brian)(G) Sep 27 COMPUTER BITS (Holtzman)(D) Jan 61,Feb 65,Mar 65 Apr 10,May 70,Jun 60,Jul 67 Aug 59,Sep 70,Oct 72,Nov 68,Dec 48 Dec 48 Jan 61 Feb 65 Jun 60 Aug 59 Oct 72 Cleaning Up Cleaning Up: Part Two Disk Partitions and Win95 Gems H is for Hypertext H is for Hypertext Help Tools Help1 Hypertext Wrap-Up Long Live the CMI PC Cards SCSI Switch, The Sharing Win95 Web Authoring Tools Sep 70 Dec 48 Dec 48 Apr 10 Jul 67 Mar 65 May 70 Nov 68 CONSTRUCTION Add Daytime Running Lights to Your Car (Caristi) Jul 42,(LET)Nov 6 to Your Car (Caristi) Jul 42,(LET)Nov 6 3uild A Bio-Stimulator (Heil) Jun 31,(LET)Aug 6,Nov 6 Caller-ID Computer Interface (Weeder) Aug 45 Capacitance Meter Adapter (Spiwak) Nov 47 Delayed Sweep Adapter (Campisi) Oct 56 Four-Mode Counter (Pepper) Mar 56 Four-Mode Counter (Repper) Mar 56 High-Voltage Power Suppi (Voliono) Jul 47 Magnetic Bail Levitator (Cicon) May 48,(LET)Jul 6 Mobile Robot (O'Connor) Sep 29 Refrigerator-Door Alarm (Andrews) Jun 57 Reverb and Surround-Effects Generator (Spiwak) Apr 38 Single-Ended H-Fi Amplifier (Lisle) Feb 38 Solid-State Penight (Poeth) Apr 44 Solid-State Stroboscope (Campisi) Sep 51,(LET)Nov 6 Surround-Sound Switchbox (Rowen) Nov 52 Switching Amplifier (Burbon) Apr 30,(LET)Jun 6,Sep 6 Telephone Transmitter (Spiwak) Jan 37 Vacuum-Tube Transmitter (Spiwak) May 57 Voice-Activated Tape Recorder Switch (Spiwak) Jan 37 Voice-Activated Tape Recorder Switch (Spiwak) Jan 34 Voice-Stress Analyzer (Panosh) Mar 41 Wireless D Voit Probe (Campisi) Feb 33 Sulful An Active High-Impedance Peppe (Campisi) Nov 41 Build A Build An uild An Active High-Impedance Probe (Campisi) Anti-Carjack Module (Caristi) Auto-Ranging Capacitance Meter (Gotchall) Jan 54,(LET)Mar Inductance Meter Adapter (Spiwak) LED Thermometer (Sheets & Graf) Ultrasonic Motion Detector (Reis) Undercover Scanner Antenna (Somers) Nov 41 Aug 29 16.Jun 6 Nov 50 Jul 45 Mar 52 Aug 34 Build The Color-Blind Illusion (Duker) Color-Bilnd Illusion (Duker) Dec 43 Easyscope (Brown) Nov 33 Gobin Greeter (Verner) Oct 31 Guitar Track Jammer (Singmin) Jul 56,LET/Oct 6 Light Animator (Seely) PC Poler (Barbarello) May 38 Smart Strip (Seely) Mar 59 Unlock-Too (Friedman) Sep 39 Building a Loudspeaker Kit (Spiwak) Mar 46 Design Your Own Bass-Reflex Speakers (Hoffman) Subwoofers (Hoffman) Apr 57 Jun 35 Electro-Optical Shaft Encoder (Cope) Mar 61 Contestant Lock-Out Improvements (Yacono)(TT) Sep 66 Continuity Checker (Yacono)(TT) Oct 64 Countdown Launcher (Rakes)(CC) Mar 69 Counter, Four-Mode (Pepper)(C) Mar 56 Crystal Sets (Rakes)(CC) Nov 73 Current Difference Amplifier, Using the (Carr) Jul 49

D

DBS: The Changing Face	
DBS: The Changing Face of TV (Scaduto & O'Brian)(G)	Jan 9
DC/AC Indicator (Rakes)(CC)	May 64
DC Volt Probe, Wireless (Campisi)(C)	Feb 33
Delayed Sweep Adapter (Yacono)(TT)	Jun 62
Delayed Sweep Adapter, Build A (Campisi)(C)	Oct 56
BUILD A LCampisul(C)	UCI 30

t 56

Design Your Own	
Bass-Reflex Speakers (Hoffman)(C)	Apr 57
Subwoofers (Hoffman)(C)	Jun 35
Digital	1 00
Multimeter, Wavetek DM78A (HOR) Music Express DBS	Jan 28
Service (Scaduto & O'Brian)(G) Jan 17,(LET	May 6
Panel Meters, Using (Stilles)	Oct 39
Storage Scope, PC-Based (Brown)(C)	Nov 33
Digital Video	
Report From Las Vegas (Scaduto & O'Brian)(G)	May 25
Diode-Matching Circuit (Rakes)(CC)	May 64
DirecTv DSS Programming	
Package (Scaduto & O'Brian)(G)	Jan 12
Disaster Scanning (Saxon)(SS)	Feb 74
Dishing Up a Video Feast (Scaduto & O'Brian)(G) Jan 12
Disk Partitions and Win95 Gems (Holtzman)(CB)	Jun 60
DMX Satellite	
Radio (Scaduto & O'Brian)(G) Jan 17,(LE'	T)May 6
DSS: One Year Later (Laron)(ED)	Jan 3
DSS Installation (Scaduto & O'Brian)(G)	Jan 15
DTMF Tone Pad, Bulld A Versatile (Pliler)(C)	Jun 54
Dual	
-Color Light String (Rakes)(CC)	Jan 65
-Light LED String (Rakes)(CC) -Polarity Power Supply (Rakes)(CC)	Jan 65
-Polarity Power Supply (Rakes)(CC)	Apr 65
Timer (Rakes)(CC) -Voltage Comparator (Rakes)(CC)	Sep 57 Oct 68
-Voltage Comparator (Rakes)(CC)	Oct 68
DX LISTENING (Jensen)(D) Jan 68, Feb 70	
Apr 68.May 32.Jun 5	9.Jul 58
Aug 68, Sep 61, Oct 61, Nov 81	Dec 58
50 Years of Belgian Shortwave	Apr 68
Exploring the Information Highway	Sep 61
Far East Broadcasting Company	Dec 58 May 32
Goodbye to the Happy Station	Jul 58
"Other" Time Standard, TheWWVH	Nov 81
Radio Habana Cuba	Aug 68
Radio Happy Isles	Jun 59
Radio Korea International	Jan 68
Radio Top of the World	Mar 72
Slovak Radio on the Air Watch Your Intervals	Oct 61 Feb 70
watch tour intervals	10070

E

Earth-Pruf II Satellite Combination Cable (Scaduto & O'Brlan)(G)	Jul 34
Easy Installation (Scaduto & O'Brian)(G)	Jan 15
Easyscope, Build The (Brown)(C)	Nov 33
Eavesdropper's Delight (Saxon)(SS)	Dec 66
	3,Feb 3
Mar 3,Apr 3,May	4, Jun 4
Jul 4, Aug 4, Sep	4, Dec 4
Affordable Test Gear	Nov 4
Changes	Aug 4
DSS: One Year Later	Jan 3
For Audio Enthusiasts, And Everyone Else! Halloween Treat, A	Apr 3 Oct 4
Here Come the Holidays	Dec 4
More Changes?	Sep 4
Signals from the Sky	May 4
That's Entertainment	Jul 4
Time of Change, A	Feb 3
True or False Updating an Ancient Technique	Mar 3 Jun 4
Electro-Optical Shatt Encoder (Cope)(C)	Mar 61
Electronic	
Building Security, High-Tech (Siuru)	Dec 39
Noise Maker (Rakes)(CC)	Feb 27
Search and Rescue (Siuru)	Aug 50
Stethoscope (Yacono)(TT)	Apr 62
Trombone (Rakes)(CC) Weather Vane (Yacono)(TT)	Feb 27 Feb 67
Electronics Engineer, Becoming An (Williams)	Nov 44
ELECTRONICS LIBRARY(D) Jan 76 Mar 78, May 7	Feb 79
Jul 20, Aug 74	Sep 75
Oct 76,Nov 61	Dec 68
Entering the Computer Age (Saxon)(SS)	Oct 63
ES2000 Hi8 Camcorder.	
Canon (Scaduto & O'Brian)(G)	MarB
ES5000 Eye-Control Hi8 Camcorder,	
Canon (Scaduto & O'Brian)(G)	Nov 23 Sep 57
Expanded Timer (Rakes)(CC)	Seh 21
Experimenter's Lab, Fun With Electronics CD-ROM, Philips (HOR)	Feb 22
Experimenter's Valve (Rakes)(CC)	Jul 69
Exploring Outer Space (Spiwak)(MW)	Oct 12
Exploring the Information Highway (Jensen)(DX) Sep 61
F	

Fake Car Alarm (Yacono)(TT)	Jan 62
Far East Broadcasting Company (Jensen)	(DX) Dec 58
Finding Electronics on the Web (Karaglanni	s)(NW) Sep 8
Fine Tuner (Rakes)(CC)	Nov 73
Fire Bell Phone Ringer (Yacono)(TT)	Nov 64

Flasher Start System (Yacono)(TT)	May 72
Folded Dipole, The (Carr)(HR)	Oct 74
For Audio Enthuslasts, And Everyone Else! (Laron)(ED)	Apr 3
Four-Level Voltage Detector (Rakes)(CC)	Oct 68
Four-Mode Counter, Build A (Pepper)(C)	Mar 56
Frequency Probe (Yacono)(TT)	Mar 66
Full-Length PC Movies (Spiwak)	Jul 10
Fun With Electronics CD-ROM, Philips (HOR)	Feb 22
Function Generators, Simple, Learning About (Johnson)	Nov 57

G

Jan 9, Mar 5, May 19

GIZMO (Scaduto & O'Brian)

Jul 23,5	Sep 19, Nov 23
Brother International MFC-4500	
Multi-Function Center	Sep 25
California Amplifier	1.1.00
C/Ku Tri-Pak Feedhorn LNB Canon	Jul 28
ES2000 Hi8 Camcorder	Mar 8
ES5000 Eye-Control Camcorder	Nov 23
Comfy Activity Center Keyboard	Nov 25
Compag Presario 9240	Sep 21
DBS: The Changing Face of TV	Jan 9
Dishing Up a Video Feast	Jan 12
Earth-Pruf II Satellite Combination Cable	
Easy Installation	Jan 15
Gold Disk Video Director Suite V2.5	Mar 10
Microsoft Easyball Computer Mouse	Mar. 07
for Children Orbitron SX6 Satellite TV Antenna	Nov 27 Jul 29
Oregon Scientific Personal Weather Stat	
Alarm Clock	Nov 30
Packard Bell Platinum Pro Multimedia Po	
Paulin Industries Qik-Base Antenna-Pole	
Personal Computer, The:	
Yesterday, Today, and Tornorrow	Sep 19
Psion Series 3A Pocket Computer	Nov 28
RCA Commercial Advance VCR	Mar 5
Report From Las Vegas	May 25
Sanyo Model VM-PS12 8mm Camcorde	
Signals from the Sky Skylighter Dish Actuator,	May 19
Venture Manufacturing	Jul 34
Spaced-Out Music	Jan 17
Toshiba Integrated Multimedia Monitor	Sep 27
Uniden SQ590 Satellite IRD	Jul 23
Goblin Greeter, Build The (Verner)(C)	Oct 31
Gold Disk Video Director	00101
Home V1.0 (Scaduto & O'Brian)(G)	Mar 10
Suite V2.5 (Scaduto & O'Brian)(G)	Mar 10
Goodbye to the Happy Station (Jensen)(D	
GPS Card, Socket Communications (HOR) Aug 24
Great Software for Kids	
and WinHEC '96 (Splwak)(MW)	Sep 14
Guitar Track Jammer,	
Build The (Singmin)(C) Jul	56,(LET)Oct 6

H

H is for Hypertext (Holtzman)(CB)	Aug 59
Halloween on the Web (Karagiannis)(NW)	Oct 16
Halloween Treat, A (Karaglannis)(ED)	Oct 4
HAM RADIO (Carr)(D) Jan 72, Feb 7	2.Mar 74
Apr 70, May 68, Jun 72, Jul 62	2, Aug 56
Sep 63,Oct 74,Nov 7	5,Dec 60
Antenna Installation in the Sky	Jan 72
Antenna Topics	Sep 63
Baluns and Other Broadband Transformers Folded Dipole, The	Nov 75 Oct 74
Making Noise About Noise	May 68
More On Antenna Topics	Jun 72
Old Friend Revisited, An	Dec 60
Radio Potpourri	Jul 62
Some Ham-Radio Accessories	Feb 72
Television and Radio Interference	Mar 74
Twin-Lead Antennas Variable Capacitors	Aug 56 Apr 70
HANDS-ON REPORT(D) Jan 28, Feb 2 Apr 22, Jun 14, Aug	
Cartridgemate Inkjet Refill System	Jun 14
Heathkit Individual Learning System	
for the A + Certification Program	Mar 32
Philips Fun With Electronics CD-ROM	Feb 22
Socket Communications GPS Card	Aug 24
SysQuest EZ135 Removable Hard Drive Total Recall Voice Recorder	Apr 22 Oct 8
Wavetek DM78A DMM	Jan 28
Hard Drive, Syquest EZ135 Removable (HOR)	Apr 22
	May 72
Headlight Switcher (Yacono)(TT)	Dec 62
Headphone Amplifier (Rakes)(CC)	Dec 62
Heathkit Individual Learning System for the A+ Certification Program (HOR)	Mar 32
Heavy-Metal Detector (Yacono)(TT)	Jan 62
Help Tools (Holtzman)(CB)	Oct 72
Help! (Holtzman)(CB)	Sep 70
Here Come the Holidays (Karagiannis)(ED)	Dec 4
High-Tech Electronic Building Security (Sluru)	Dec 39
High-Voltage Power Supply, Build A (Vollono)(C) Jul 47

HISTORY	
History of Radio Detectors (Ellis)(AR)	Aug 6
(Thurber) Jan 39,(Ll	ET May 1
Hitachi VT-FX613A Hi-Fi VCR (Booth)(PTR)	Dec 16
Holiday Gift Guide (Scaduto & Scott)	Dec 2
Holiday Shopping Spots (Karagiannis)(NW)	Dec 12
Hypertext Wrap-Up (Holtzman)(CB)	Dec 4
ICOM ICR8500 Scanner/Communications	
Receiver (Saxon)(SS)	Dec 60
Impedance Matcher (Rakes)(CC)	Nov 7: Aug 64
Improved Ion Monitor (Yacono)(TT) Improved RF Amplifier Receiver (Rakes)(CC)	Dec 62
Inductance Meter Adapter,	
Build An (Spiwak)(C)	Nov 50
Infrared Switch (Yacono)(TT)	Sep 6
Inkjet Refill System, Cartridgemate (HOR) Internet Phone (Karagiannis)(NW)	Jun 14 Feb 20
It's Time Time! (Jensen)(DX)	Jul 56
J	
Jose Wins Again (Yacono)(TT)	Oct 64
Junkbox Transistor Checker (Yacono)	Jul 64
JVC GR-SV7 Camcorder (Booth)(PTR)	Aug 8
K	
Keyboard Comty Activity	
Keyboard, Comfy Activity Center (Scaduto & O'Brian)(G)	Nov 25
Kick-Back Voltage Limiter (Rakes)(CC)	May 64
Large Coil (Rakes)(CC)	Nov 73
L/C Oscillator (Yacono)(TT)	Jun 62
Learning About Simple Function Generators (Johnson)	Nov 57
LED	
Countdown Launcher (Rakes)(CC)	Mar 69 Jul 64
Flasher (Yacono) Light Sequencer (Rakes)(CC)	Aug 12
Light Strings (Rakes)(CC) Sequencers, and More (Rakes)(CC) Thermometer, Build An (Sheets & Graf)(C)	Aug 12 Jan 65
Thermometer, Build An (Sheets & Graf)(C)	Aug 12 Jul 45
Let's Make Some Noise! (Rakes)(CC)	Feb 27
LETTERS (D) Jan 4,Feb 4,Mar May 6,Jun 6,Ju	16,Apr
Sep 6,Oct 6,Nor	6,Dec 6
Lie Detector	
Build A Voice-Stress Analyzer (Panosh)(C) Light-Activated Switch (Yacono)(TT)	Mar 41 Oct 64
Light Animator, Build The (Seely)(C)	Dec 32
Light Flasher (Yacono)(TT)	Oct 64
Lightning Indicator (Yacono)(TT)	Apr 62
	Aug 64
Lightning RF Receivers (Yacono)(TT)	Huy o
Logic Families, All About (Bigelow)	Jan 43
Logic Families, All About (Bigelow) Long Live the CMI (Holtzman)(CB)	
LogIc Families, All About (Bigelow) Long Live the CMI (Holtzman)(CB) Looking Back (Yacono)(TT)	Jan 43 Apr 10 Sep 66
Logic Families, All About (Bigelow) Long Live the CMI (Holtzman)(CB) Looking Back (Yacono)(TT) Looks Like It's Mailbag Time! (Ellis)(AR)	Jan 43 Apr 10 Sep 68 Oct 59
Logic Families, All About (Bigelow) Long Live the CMI (Holtzman)(CB) Looking Back (Yacono)(TT) Looks Like It's Mailbag Timel (Ellis)(AR) Loudspeaker Kit. Building A (Spiwak)(C)	Jan 43 Apr 10 Sep 66
Logic Families, All About (Bigelow) Long Live the CMI (Holtzman)(CB) Looking Back (Yacono)(TT) Looks Like It's Mailbag Time! (Ellis)(AR)	Jan 43 Apr 10 Sep 68 Oct 59
Logic Families, All About (Bigelow) Long Live the CMI (Holtzman)(CB) Looking Back (Yacono)(TT) Looks Like It's Mailbag Timel (Ellis)(AR) Loudspeaker Kit. Building A (Spiwak)(C)	Jan 43 Apr 10 Sep 66 Oct 55 Mar 46
Logic Families, All About (Bigelow) Long Live the CMI (Holtzman)(CB) Looking Back (Yacono)(TT) Looks Like It's Mailbag Time! (Ellis)(AR) Loudspeaker Kit. Building A (Spiwak)(C) M Magic Wand (Rakes)(CC)	Jan 43 Apr 10 Sep 68 Oct 59
Logic Families, All About (Bigelow) Long Live the CMI (Holtzman)(CB) Looking Back (Yacono)(TT) Looks Like It's Mailbag Timel (Ellis)(AR) Loudspeaker Kit. Building A (Spiwak)(C)	Jan 43 Apr 10 Sep 66 Oct 59 Mar 40
Logic Families, All About (Bigelow) Long Live the CMI (Holtzman)(CB) Looking Back (Yacono)(TT) Looks Live Its Mailbag Timel (Ellis)(AR) Loudspeaker Kit. Building A (Spiwek)(C) Magic Wand (Rakes)(CC) Magnetic Bail Levitator, Build A (Cicon)(C) May 48,(L Making Noise About Noise (Carr)(HR)	Jan 43 Apr 10 Sep 66 Oct 59 Mar 40 Feb 27 ET)Jul 6 May 66
Logic Families, All About (Bigelow) Long Live the CMI (Holtzman)(CB) Looking Back (Yacono)(TT) Looks Like it's Mailbag Time! (Ellis)(AR) Loudspeaker Kit. Building A (Spiwak)(C) Magic Wand (Rakes)(CC) Magic Wand (Rakes)(CC) Magnetic Bail Levitator, Build A (Cicon)(C) Making Noise About Noise (Carr)(HR) Mapping the U.S. (Karagiannis)(NW)	Jan 43 Apr 10 Sep 66 Oct 59 Mar 46 Feb 27
Logic Families, All About (Bigelow) Long Live the CMI (Holtzman)(CB) Looking Back (Yacono)(TT) Looks Like It's Mailbag Time! (Ellis)(AR) Loudspeaker Kit. Building A (Spiwak)(C) Magic Wand (Rakes)(CC) Magnetic Bail Levitator, Build A (Cicon)(C) May 48,(L Making Noise About Noise (Carr)(HR) Mapping the U.S. (Karagiannis)(NW) Marantz CC45U Five-CD Carousel	Jan 43 Apr 10 Sep 66 Oct 59 Mar 40 Feb 27 ET)Jul 6 May 66
Logic Families, All About (Bigelow) Long Live the CMI (Holtzman)(CB) Looking Back (Yacono)(TT) Looks Like it's Mailbag Time! (Ellis)(AR) Loudspeaker Kit. Building A (Spiwak)(C) Magic Wand (Rakes)(CC) Magic Wand (Rakes)(CC) Magnetic Bail Levitator, Build A (Cicon)(C) Making Noise About Noise (Carr)(HR) Mapping the U.S. (Karagiannis)(NW)	Jan 43 Apr 10 Sep 66 Oct 59 Mar 40 Feb 27 ET)Jul 6 May 66 Aug 16
Logic Families, All About (Bigelow) Long Live the CMI (Holtzman)(CB) Looking Back (Yacono)(TT) Looks Like it's Mailbag Time! (Ellis)(AR) Loudspeaker Kit. Building A (Spiwak)(C) Magic Wand (Rakes)(CC) Magic Wand (Rakes)(CC) Magnetic Bail Levitator, Build A (Cicon)(C) Making Noise About Noise (Carr)(HR) Mapping the U.S. (Karagiannis)(NW) Marantz CC45U Five-CD Carousel Changer (Booth)(PTR) Megohm Adapter (Yacono)(TT) Meter Guard (Rakes)(CC)	Jan 43 Apr 10 Sep 66 Oct 58 Mar 48 Feb 27 ET)Jul 6 May 68 Aug 16 Jan 30 Mar 66 Jun 66
Logic Families, All About (Bigelow) Long Live the CMI (Holtzman)(CB) Looking Back (Yacono)(TT) Looks Like It's Mailbag Time! (Ellis)(AR) Loudspeaker Kit. Building A (Spiwak)(C) Magic Wand (Rakes)(CC) Magnetic Ball Levitator, Build A (Cicon)(C) Making Noise About Noise (Carr)(HR) Making Noise About Noise (Carr)(HR) Mapping the U.S. (Karagiannis)(NW) Marantz CC45U Five-CD Carousel Changer (Booth)(PTR) Megohm Adapter (Yacono)(TT) Meter Guard (Rakes)(CC) Micro-Car, The Amazing (Siuru)	Jan 43 Apr 10 Sep 66 Oct 55 Mar 40 Feb 27 ET)Jul 6 May 68 Aug 16 Jan 30 Mar 66
Logic Families, All About (Bigelow) Long Live the CMI (Holtzman)(CB) Looking Back (Yacono)(TT) Looks Live Its Mailbag Timel (Ellis)(AR) Loudspeaker Kit. Building A (Spiwek)(C) Magic Wand (Rakes)(CC) Magnetic Bail Levitator, Build A (Cicon)(C) May 48,(L Making Noise About Noise (Carr)(HR) Mapping the U.S. (Karagiannis)(NW) Marantz CC45U Five-CD Carousel Changer (Booth)(PTR) Megohm Adapter (Yacono)(TT) Meter Guard (Rakes)(CC) Microsoft Easyball Computer Mouse	Jan 43 Apr 10 Sep 66 Oct 55 Mar 46 Feb 27 ET)Jul 6 Aug 16 Jan 30 Mar 66 Jun 66 May 60
Logic Families, All About (Bigelow) Logic Families, All About (Bigelow) Looking Back (Yacono)(TT) Looks Like Its Mailbag Timel (Ellis)(AR) Loudspeaker Kit. Building A (Spiwak)(C) Magic Wand (Rakes)(CC) Magnetic Bail Levitator, Build A (Cicon)(C) Making Noise About Noise (Carr)(HR) Making Noise About Noise (Carr)(HR) Mapping the U.S. (Karagiannis)(NW) Marantz CC4SU Five-CD Carousel Changer (Booth)(PTR) Megohm Adapter (Yacono)(TT) Meter Guard (Rakes)(CC) Microsoft Easyball Computer Mouse for Children (Scaduto & O'Brian)(G)	Jan 43 Apr 10 Sep 66 Oct 58 Mar 48 Feb 27 ET)Jul 6 May 68 Aug 16 Jan 30 Mar 66 Jun 66
Logic Families, All About (Bigelow) Long Live the CMI (Holtzman)(CB) Looking Back (Yacono)(TT) Looks Live Its Mailbag Timel (Ellis)(AR) Loudspeaker Kit. Building A (Spiwek)(C) Magic Wand (Rakes)(CC) Magnetic Bail Levitator, Build A (Cicon)(C) May 48,(L Making Noise About Noise (Carr)(HR) Mapping the U.S. (Karagiannis)(NW) Marantz CC45U Five-CD Carousel Changer (Booth)(PTR) Megohm Adapter (Yacono)(TT) Meter Guard (Rakes)(CC) Microsoft Easyball Computer Mouse	Jan 43 Apr 10 Sep 66 Oct 59 Mar 40 Feb 27 ET)Jul 6 May 66 Jun 66 Jun 66 May 60 Nov 27
Logic Families, All About (Bigelow) Long Live the CMI (Holtzman)(CB) Looksing Back (Yacono)(TT) Looks Live Its Mailbag Timel (Ellis)(AR) Loudspeaker Kit. Building A (Spiwek)(C) Magic Wand (Rakes)(CC) Magnetic Bail Levitator, Build A (Cicon)(C) May 48,(L Making Noise About Noise (Carr)(HR) Mapping the U.S. (Karagiannis)(NW) Marantz CC45U Five-CD Carousel Changer (Booth)(PTR) Megohm Adapter (Yacono)(TT) Meter Guard (Rakes)(CC) Micros-Car, The Amazing (Siuru) Microsoft Easyball Computer Mouse for Children (Scaduto & O'Brian)(G) Millohm Adapter (Yacono)(TT) Mobile Robot, Build A (O'Connor)(C) Moisture Monitor (Rakes)(CC)	Jan 43 Apr 10 Sep 66 Oct 55 Mar 46 Feb 27 ET)Jul 6 May 66 Jun 66 May 60 Nor 27 Mar 66 Sep 25 Jul 65
Logic Families, All About (Bigelow) Long Live the CMI (Holtzman)(CB) Looking Back (Yacono)(TT) Looks Like Its Mailbag Timel (Ellis)(AR) Loudspeaker Kit. Building A (Spiwek)(C) Magic Wand (Rakes)(CC) Magnetic Bail Levitator, Build A (Cicon)(C) Mating Noise About Noise (Carr)(HR) Mating Noise About Noise (Carr)(HR) Mapping the U.S. (Karagiannis)(NW) Marantz CC4SU Five-CD Carousel Changer (Booth)(PTR) Megohm Adapter (Yacono)(TT) Meter Guard (Rakes)(CC) Micro-Car, The Amazing (Siuru) Microsoft Easybail Computer Mouse for Children (Scaduto & O'Brian)(G) Milliohm Adapter (Yacono)(TT) Moisture Monitor (Rakes)(CC) Moisture Monitor (Rakes)(CC) Monitoring Mickey Mouse (Saxon)(SS)	Jan 43 Apr 10 Sep 66 Oct 55 Mar 46 Feb 27 ET)Jul 6 May 66 Aug 16 Jan 30 Mar 66 Jun 66 May 60 Nov 27 Mar 66 Sep 59
Logic Families, All About (Bigelow) Long Live the CMI (Holtzman)(CB) Looking Back (Yacono)(TT) Looks Like Its Mailbag Timel (Ellis)(AR) Loudspeaker Kit. Building A (Spiwak)(C) Magic Wand (Rakes)(CC) Magnetic Bail Levitator, Build A (Cicon)(C) Making Noise About Noise (Carr)(HR) Making Noise About Noise (Carr)(HR) Mapping the U.S. (Karagiannis)(NW) Marantz CC4SU Five-CD Carousel Changer (Booth)(PTR) Megohm Adapter (Yacono)(TT) Meter Guard (Rakes)(CC) Microsoft Easyball Computer Mouse for Children (Scaduto & O'Brian)(G) Milliohm Adapter (Yacono)(TT) Mobile Robct, Build A (O'Connor)(C) Moisture Monitor (Rakes)(CC) Monitoring Mickey Mouse (Saxon)(SS) Monitoring the U.S. Mail (Saxon)(SS)	Jan 43 Apr 10 Sep 66 Oct 55 Mar 44 Feb 27 ET)Jul 6 May 66 Aug 16 Jun 66 Jun 66 May 60 Nov 27 Mar 66 Sep 59 Jul 65 Sep 59 Apr 72
Logic Families, All About (Bigelow) Long Live the CMI (Holtzman)(CB) Looking Back (Yacono)(TT) Looks Like Its Mailbag Timel (Ellis)(AR) Loudspeaker Kit. Building A (Spiwek)(C) Magic Wand (Rakes)(CC) Magnetic Bail Levitator, Build A (Cicon)(C) Mating Noise About Noise (Carr)(HR) Mating Noise About Noise (Carr)(HR) Mapping the U.S. (Karagiannis)(NW) Marantz CC4SU Five-CD Carousel Changer (Booth)(PTR) Megohm Adapter (Yacono)(TT) Meter Guard (Rakes)(CC) Micro-Car, The Amazing (Siuru) Microsoft Easybail Computer Mouse for Children (Scaduto & O'Brian)(G) Milliohm Adapter (Yacono)(TT) Moisture Monitor (Rakes)(CC) Moisture Monitor (Rakes)(CC) Monitoring Mickey Mouse (Saxon)(SS)	Jan 43 Apr 10 Sep 66 Oct 55 Mar 46 Feb 27 ET)Jul 6 May 66 Aug 16 Jan 30 Mar 66 Jun 66 May 60 Nov 27 Mar 66 Sep 59

Changes? (Karagiannis)(ED)
Crystal Sets (Rakes)(CC)
Diode Circuits (Rakes)(CC)
from Nick (Yacono)(TT)
On Antenna Topics (Carr)(HR)
on the 1930's Ham Receiver (Ellis)(AR)
Morse-Code Oscillator (Yacono)(TT)

Aug 64 Jun 72

MFC-4500 (Scaduto & C	Brian)(G)	Sep 25
MULTIMEDIA WATCH (Sp	lwak)(D) Jan 22	2,Feb 12
	Mar 24, Apr 12, May 8 Jul 10 Aug 20	Jun 20
	Oct 12,Nov 1	2, Dec 8
CD-HCDrives		AUG 20
Changes, Changes, and Checking Your Blood Pre Exploring Outer Space Full-Length PC Movies	More Changes	Jan 22 Dec 8
Exploring Outer Space		Oct 12 Jul 10
Full-Length PC Movies		Jul 10
Monitors, Cameras, and MPC3 Specification, The New Multimedia Software Software for Windows 95	Mone	Jun 20 Apr 12
New Multimedia Software	•	Apr 12 May 8
Software for Windows 95 Spring COMDEX and PC		Mar 24 Nov 12
Upgrading to Windows 9 WinHEC '96 and Great S	5	Feb 12
		Sep 14
Multi-String Light Circuit (R	akes)(CC)	Jan 65
	N	
National Semiconductor (K	aragiannis)(NW)	Nov 20
NET WATCH (Karagiannis	(D) Jan 24	Feb 20
NET WATCH (Karagiannia	Aar 28, Apr 20, May 12 Jul 14, Aug 1 Oct 16 Nov 20	,Jun 23 6,Sep 8
ADRI Unline Hours		Apr 20
Finding Electronics on the	e Web	Sep 8 Oct 16
Halloween on the Web Holiday Shopping Spots		Dec 12 Feb 20
Holiday Shopping Spots Internet Phone		Feb 20
Mapping the U.S. National Semiconductor		Aug 16 Nov 20
Shooping for Electronics		Mar 28
Two Large Sites Virtual Reality on the We	b	Jul 14 May 12
VOICE E-Mail		May 12 Jun 23
Web Broadcasting	0-1	Jan 24
New Multimedia Software (NEW PRODUCTS (D)	Spiwak)(MW)	May 8
NEW PRODUCTS (D)	Jan 6,Feb 8,Mar 2 May 15,Jun 74,Jul 8 Sep 12,Oct 28,Nov 8	8,Aug 71 8,Dec 21
New Restoration, A (Ellis)(Sep 72
Noise Generator (Rakes)((CC)	Jun 66
Not-So-Private Security Fo	rces (Saxon)(SS)	May 66
	0	
Old Friend Revisited, An	(Carr)(HR)	Dec 60
On the Campaign Trail (S		Aug 60
Op-Amp Applications (Ra	kes)(CC)	Oct 68
Orbitron SX6 Satellite TV Antenna (Scaduto & O	Brian)(G)	Jui 29
Oregon Scientific Persona Alarm Clock (Scaduto a		
Alarm Clock (Scaduto &	& O'Brian)(G)	Nov 30
"Other" Time Standard, T (Jensen)(DX)	he-WWVH	Nov 8
(125133	
	Ρ	
Packard Bell Platinum Pro		
Multimedia PC (Scadute	o & O'Brian)(G)	Sep 23
Panasonic CT-27SF31S 2 Color TV (Booth)(PTR)	7-Inch	Feb 24
Parts Sources (Yacono)(T		Dec 54
Passive Cut-Off Switch (Y		Jan 62
Paulin Industries Qik-Base	e	
Antenna-Pole Base (Sc	aduto & O'Brian)(G)	Jul 32
PC Cards (Holtzman)(CB)		Jul 67
PC Poller, Build the (Barba		May 38
Penlight, Build A Solid-Sta	ne (Poeth)(C)	Apr 44

Motion Detector, Ultrasonic (Reis)(C)

MPC3 Specification, The (Spiwak)(MW)

Multi-Function Center, Brother International MFC-4500 (Scaduto & O'Brian)(G)

Mar 52

Apr 12

ational Semiconductor (Karagia	nnis)(NW) Nov 20
ET WATCH (Karagiannis)(D) Mar 28	Jan 24,Feb 20 Apr 20,May 12,Jun 23 Jul 14,Aug 16,Sep 8 Oct 16,Nov 20,Dec 12
April Online Hours	Apr 20
Finding Electronics on the Web	
Halloween on the Web	Oct 16
Holiday Shopping Spots	Dec 12
Internet Phone	Feb 20
Mapping the U.S.	Aug 16
National Semiconductor	Nov 20 Mar 28
Shopping for Electronics Two Large Sites	Jul 14
Virtual Reality on the Web	May 12
Voice E-Mail	Jun 23
Web Broadcasting	Jan 24
w Multimedia Software (Spiwa	k)(MW) May 8
May	n 6,Feb 8,Mar 20,Apr 6 15,Jun 74,Jul 8,Aug 71 12,Oct 28,Nov 8,Dec 21
w Restoration, A (Ellis)(AR)	Sep 72
bise Generator (Rakes)(CC)	Jun 66
ot-So-Private Security Forces (
0	

Packard Bell Platinum Pro Multimedia PC (Scaduto & O'Brian)(G)	Sep 23
Panasonic CT-27SF31S 27-Inch	000 40
Color TV (Booth)(PTR)	Feb 24
Parts Sources (Yacono)(TT)	Dec 54
Passive Cut-Off Switch (Yacono)(TT)	Jan 62
Paulin Industries Qik-Base	
Antenna-Pole Base (Scaduto & O'Brian)(G)	Jul 32
PC Cards (Holtzman)(CB)	Jul 67
PC Poller, Build the (Barbarello)(C)	May 38
Penlight, Build A Solid-State (Poeth)(C)	Apr 44
Personal Computer, The: Yesterday, Today, and Tomorrow (Scaduto & O'Brian)(G)	Sep 19
Personal Weather Station Alarm Clock,	
Oregon Scientific (Scaduto & O'Brian)(G)	Nov 30
Philips Fun With Electronics CD-ROM (HOR)	Feb 22
Platinum Pro Multimedia PC, Packard Bell (Scaduto & O'Brian)(G)	Sep 23
Pocket Computer, Psion Series 3A (Scaduto & O'Brian)(G)	Nov 28
Portable for Newcomers, A (Saxon)(SS)	Jan 74
Power Supply	
High-Voltage (Vollono)(C)	Jul 47
Versatile, Build A (Spiwak)(C)	May 57
Probe, Active High-Impedance (Campisi)(C)	Nov 41
PRODUCT TEST REPORT (Booth)(D)	Jan 30
Feb 24, Mar 3	
Jun 10,Aug 8,Oct 2 Aiwa AD-S950U Audio Cassette Deck	Jun 10
APC Back-UPS PRO 650 Uninterruptible	Junio
Power Supply	Oct 24
Axion CF-1754 Computer Monitor	Apr 24
Hitachi VT-FX613A Hi-Fi VCR JVC GR-SV7 Camcorder	Dec 16 Aug 8
Marantz CC45U Five-CD Carousel Changer	Jan 30
Panasonic CT-27SF31S 27-Inch Color TV	Feb 24
RCA VR678HF HI-FI VCR	Mar 34

anRadioHisto

Protective Circuits (Rakes)(CC)	Jun 66
Psion Series 3A Pocket	
Computer (Scaduto & O'Brian)(G)	Nov 28
Pyrometers for the Test Bench (Siuru)	Feb 41
B	
The second second second second second	
RADIO (See also ANTIQUE RADIO, DX L HAM RADIO, SCANNER SCENE)	ISTENING,
Build A	
Vacuum-Tube Transmitter (Lisle)(C) Versatile DTMF Tone Pad (Pliler)(C)	Feb 31 Jun 54
Digital Music Express DBS Service	
(Scaduto & O'Brian)(G) Jan 17,(LET)May 6
Radio Amateurs (Thurber) Radio Row, Remembering	Oct 45
(Thurber) Jan 39,(i	LET)May 6
Restoring a Vintage Radio	
(Robertson) Feb 56, Super Surplus Sources (Thurber) Feb 44,(LET)Jun 6
Radio Habana Cuba (Jensen)(DX)	Aug 68
Radio Happy Isles (Jensen)(DX)	Jun 59
Radio Korea International (Jensen)(DX)	Jan 68
Radio Potpourri (Carr)(HR)	Jul 62
Radio Top of the World (Jensen)(DX)	Mar 72
RadioShack	
PRO-27 Handheld Scanner (Saxon)(SS)	Jan 74
PRO-50 Handheld Scanner (Saxon)(SS) PRO-60 Desktop Scanner (Saxon)(SS)	Nov 70
PRO-2037 Desktop Scanner (Saxon)(SS)	Apr 72 May 66
PRO-2039 Desktop Scanner (Saxon)(SS)	Sep 59
PRO-2040 Desktop Scanner (Saxon)(SS) PRO-2042 Desktop Scanner (Saxon)(SS)	Feb 74 Mar 76
Rain Detector (Yacono)(TT)	Feb 67
RCA	red or
Commercial Advance VCR	
(Scaduto & O'Brian)(G)	Mar 5
(Booth)(PTR) Digital Satellite System	Mar 34
(Scaduto & O'Brian)(G)	Jan 12
Red Light, Green Light (Yacono)(TT)	Dec 54
Ballactor Antennes All About (Card)	Can At

Reflector Antennas, All About (Carr) Sep 41 Refrigerator-Door Alarm (Andrews)(C) **Jun 57** Remember the NBS Set? (Ellis)(AR) Mar 63 Remembering Radio Row (Thurber) Jan 39,(LET)May 6 Remote Tel-Bell Ringer (Yacono)(TT) Nov 64 Report From Las Vegas (Scaduto & O'Brian)(G) May 25 Rescued by Radio! (Ellis)(AR) Jun 26 Restoring a Vintage Radio (Robertson) Feb 56,(LET)Jun 6 Reverb and Surround-Effects Generator, Build A (Spiwak)(C) Apr 38 RF F Amplifier Receiver (Rakes)(CC) Filter (Rakes)(CC) Switcher (Rakes)(CC) Dec 62 Dec 62 Jun 66 Robot, Mobile, Build A (O'Connor)(C) Sep 29 Rocket Engine Igniter (Yacono)(TT) Apr 62 Rocket-Launcher Circuits (Rakes)(CC) Mar 69 S Sanyo Model VM-PS12 8mm Camcorder (Scaduto & O'Brian)(G) Sanyo Model (M-PS12 bitm Camcorder (Scaduto & O'Brian)(G) Mar 7 SATELLITE TV California Amplifier C/Ku Tri-Pak Feedhorm/LNB (Scaduto & O'Brian)(G) Jul 28 DBS: The Changing Face of TV (Scaduto & O'Brian)(G) Jan 9 Dishing Up a Video Feast (Scaduto & O'Brian)(G) Jan 12 DSS: One Year Later (Laron)(ED) Jan 3 Easy Installation (Scaduto & O'Brian)(G) Jan 15 Paulin Industries Oik-Base Antenna-Pole Base (Scaduto & O'Brian)(G) Jul 32 Satellite Combination Cable, Earth-Pruf II (Scaduto & O'Brian)(G) Jul 32 Satellite Combination Cable, Earth-Pruf II (Scaduto & O'Brian)(G) Jul 23 TV Antenna, Orbitron SX6 (Scaduto & O'Brian)(G) Jul 29 Signals from the Sky (Scaduto & O'Brian)(G) Jul 29 Signals from the Sky (Scaduto & O'Brian)(G) Jul 34 Scancat-Gold Software, Mar 7

Scancat-Gold Software, Computer Aided Technologies (Saxon)(SS) Oct 63 Scanner, Choosing the Right (Thurber) Jun 42
 Scanner, Choosing the Right (Thurber)
 Jun 42

 SCANNER SCENE (Saxon)(D)
 Jan 74,Feb 74

 Mar76,Apr 72,May 66,Jun 25
 Jul 72,Aug 60,Sep 59

 Oct 63,Nov 70,Dec 66
 Check Out These New Channels

 Nov 70
 Disaster Scanning

 Eavesdroppers Delight
 Dec 66

 Eavesdroppers Delight
 Dec 66

 Monitoring the Computer Age
 Oct 63

 Monitoring Mickey Mouse
 Sep 59

 Monitoring the U.S. Mail
 Apr 72

 Not-So-Phrate Security Forces
 May 60

 Portable for Newcomers, A
 Jan 74

 Scanning the Weather Bands
 Mar 76
 Check Out These New Channels Disaster Scanning Eavesdropper's Delight Entering the Computer Age Monitoring Mickey Mouse Monitoring the U.S. Mail Not-So-Private Security Forces On the Campaign Trail Portable for Newcomers, A Scanning the Weather Bands Mar 76

Solving Some Problems Jun 25 U.S. Coast Guard Communications Jun 25 Scanning the Weather Bands (Saxon)(SS) Mar 765 Search and Rescue, Electronic (Siuru) Aug 50 SECURITY Build An Anti-Carjack Module (Caristi)(C) Aug 29 Ultrasonic Motion Detector (Reis)(C) Mer 76 Security (Siuru) Dec 39 Smarter Keys for Smarter Cars (Siuru) Apr 42 Shatt Encoder, Electro-Optical (Cope)(C) Mar 66 Shopping for Electronics (Karaglannis)(NW) Mer 28 Shontware Receiver, Choosing the Right (Thurber) Apr 48 Signals from the Sky (Laron)(ED) May 4 (Scadulo & O'Brian)(G) May 4 Single-Ended Hi-Fi Amplifier, Build A (Lisle)(C) Single-Ended Hi-Fi Amplifier, Build A (Lisle)(C) Swylighter Dish Actuator, Venture Manufacturing (Scaduto & O'Brian)(G) Jul 34 Slovak Radio on the Air (Jensen)(DX) Oct 61 Smart Stip, Build The (Seely)(C) Mer 28 Smart Keys for Smarter Cars (Siuru) Apr 42 Solvak Radio on the Air (Jensen)(DX) Oct 61 Smart Stip, Build The (Seely)(C) Mer 33 <		
Scanning the Weather Bands (Saxon)(SS) Mar 76 SCSI Switch, The (Holtzman)(CB) Mar 65 Search and Rescue, Electronic (Siuru) Aug 50 SECURITY Bulld An Anti-Carjack Module (Caristi)(C) Aug 29 Ultrasonic Motion Detector (Reis)(C) Mar 52 High-Tech Electronic Building Security (Siuru) Dec 39 Smarter Keys for Smarter Cars (Siuru) Apr 42 Shatt Encoder, Electro-Optical (Cope)(C) Mar 61 Sharing Win95 (Holtzman)(CB) May 70 Shop Equipment (Yacono)(TT) Mar 66 Shopping for Electronics (Karaglannis)(NW) Mer 28 Signals from the Sky May 4 (Laron)(ED) May 4 (Scadulo & OBrian)(G) May 49 Single-Ended Hi-Fi Amplifier, Jun 62 Single-Ended Hi-Fi Amplifier, Jun 62 Sky Cops (Thurber) Aug 38 Skylighter Dish Actuator, Yonture and actuator, Yenture Manufacturing (Scaduto & OBrian)(G) Jul 34 Slovak Radio on the Air (Jensen)(DX) Oct 61 Smart Keys for Smarter Cars (Siuru) Apr 42 Socket Communications GPS Card (HOR) Aug 24	Solving Some Problems	Jun 25 Jul 72
Search and Rescue, Electronic (Siuru) Aug 50 SECURITY Build An Anti-Carjack Module (Caristi)(C) Aug 29 Ultrasonic Motion Detector (Reis)(C) Mar 52 High-Tech Electronic BuildIng Security (Siuru) Dec 39 Smarter Keys for Smarter Cars (Siuru) Apr 42 Shati Encoder, Electro-Optical (Cope)(C) Mar 61 Sharing Win55 (Holtzman)(CB) May 70 Shop Equipment (Yacono)(TT) Mar 66 Shopping for Electronics (Karagiannis)(NW) Mar 28 Shortwave Receiver, Choosing the Right (Thurber) Apr 48 Signals from the Sky (Laron)(ED) May 19 Simple 555 Timer (Rakes)(CC) Sep 57 Diode Circuits (Rakes)(CC) May 64 Voltage References (Yacono)(TT) Jun 62 Single-Ended Hi-F1 Amplifier, Build A (Lisle)(C) Feb 38 Skylighter Dish Actuator, Venture Manufacturing (Scaduto & O'Brian)(G) Jul 34 Slovak Radio on the Air (Jensen)(DX) Oct 61 Smart Keys for Smarter Cars (Siuru) Apr 42 Socket Communications GPS Card (HOR) Aug 24 Sotware for Windows 95 (Spiwak)(MW) Mar 24 Solid-State Regenerative Receiver (Rakes)(CC) Dec 62 Stroboscope, Build A (Esely)(C) Mar 59 Somarter Keys for Smarter Cars (Siuru) Apr 42 Socket Communications GPS Card (HOR) Aug 24 Sotware for Windows 95 (Spiwak)(MW) Mar 24 Solid-State Regenerative Receiver (Rakes)(CC) Dec 62 Stroboscope, Build A (Campisi)(C) Sep 51,(LET)Nov 6 Tesla Coi (Yacono)(TT) Aug 54 Sound-Level Limiter (Rakes)(CC) Mar 59 Some Ham-Radio Accessories (Carr)(HR) Feb 72 Sound-Level Limiter (Rakes)(CC) May 64 Spaed-Out Music (Scaduto & O'Brian)(G) Jun 35 Sound-Level Limiter (Rakes)(CC) May 64 Spaed-Out Music (Scaduto & O'Brian)(G) Jun 25 Some Ham-Radio Accessories (Carr)(HR) Feb 72 Sound-Level Limiter (Rakes)(CC) May 64 Spaed-Out Music (Scaduto & O'Brian)(G) Jun 35 Surge Protector (Yacono)(TT) Jul 64 Stroboscope, Solid-State (Campisi)(C) Sep 51,(LET)Nov 6 Surboolers, Design Your Own (Hoffman)(C) Jun 35 Surge Protector (Yacono)(TT) Jul 64 Stroboscope, Solid-State (Campisi)(C) Sep 51,(LET)Nov 6 Surboolers, Design Your Own (Hoffman)(C) Jun 35 Surge Protector (Yacono)(TT) Jul 64 Str		
SECURITY Build An Anti-Carjack Module (Caristi)(C) Aug 29 Ultrasonic Motion Detector (Reis)(C) Mer 52 High-Tech Electronic BuildIng Security (Siuru) Dec 39 Smarter Keys for Smarter Cars (Siuru) Apr 42 Shati Encoder, Electro-Optical (Cope)(C) Mer 61 Sharing Win35 (Holtzman)(CB) Mey 70 Shop Equipment (Yacono)(TT) Mar 66 Shopping for Electronics (Karaglannis)(NW) Mer 28 Sharing Win35 (Holtzman)(CB) Mey 4 Signals from the Sky Mey 44 (Scadulo & OBrian)(G) Mey 4 Signals from the Sky Mey 64 (Scadulo & OBrian)(G) Mey 44 (Scadulo & OBrian)(G) Mey 4 Signals from the Sky Mey 64 (Scadulo & OBrian)(G) Mey 64 Voltage References (Yacono)(TT) Jun 62 Single-Ended Hi-Fi Amplifier, Build A (Lisle)(C) Build A (Lisle)(C) Feb 38 Sky Cops (Thurber) Aug 38 Skylighter Dish Actuator, Yenture Manufacturing (Scaduto & O'Brian)(G) Jul 34 Slovak Radio on the Air (Jensen)(DX) Oct 61		
Build An Anti-Carjack Module (Caristi)(C) Aug 29 Ultrasonic Motion Detector (Reis)(C) Mar 52 High-Tech Electronic Building Security (Suru) Dec 39 Smarter Keys for Smarter Cars (Siuru) Apr 42 Shatt Encoder, Electro-Optical (Cope)(C) Mar 61 Shorping for Electronics (Karaglannis)(NW) Mar 28 Shopting for Electronics (Karaglannis)(NW) Mar 28 Shortwave Receiver, Choosing the Right (Thurber) Apr 48 Signals from the Sky May 4 (Laron)(ED) May 4 Stodulo & O'Brian)(G) May 4 Single-Ended Hi-Fi Amplifier, Build A (Lisle)(C) Single-Ended Hi-Fi Amplifier, Build A (Lisle)(C) Skylighter Dish Actuator, Youture Manufacturing (Scaduto & O'Brian)(G) Jul 34 Slovak Radio on the Air (Jensen)(DX) Oct 61 Smart Strip, Build The (Seely)(C) Mar 59 Smarter Keys for Smarter Cars (Siuru) Apr 42 Sottware for Windows 95 (Spiwak)(MW) Mar 24 Sothware for Windows		Aug 50
Anti-Canack Module (Caristi)(C) Mug 29 Ultrasonic Motion Detector (Reis)(C) Mus 52 High-Tech Electronic BuildIng Security (Sluru) Dec 39 Smarter Keys for Smarter Cars (Sluru) Apr 42 Shaft Encoder, Electro-Optical (Cope)(C) Mar 61 Sharing Win95 (Holtzman)(CB) Mey 70 Shop Equipment (Yacono)(TT) Mar 66 Shopping for Electronics (Karaglannis)(NW) Mer 28 Shortwave Receiver, Choosing the Right (Thurber) Apr 48 Signals from the Sky (Laron)(ED) Mey 70 Shop Equipment (Yacono)(TT) Mar 66 Shopping for Electronics (Karaglannis)(NW) Mer 28 Shortwave Receiver, Choosing the Right (Thurber) Apr 48 Signals from the Sky (Laron)(ED) May 19 Simple S55 Timer (Rakes)(CC) Sep 57 Diode Circuits (Rakes)(CC) May 64 Voltage References (Yacono)(TT) Jun 62 Sinewave Converter (Yacono)(TT) Jun 62 Sinewave Converter (Yacono)(TT) Jun 62 Single-Ended Hi-Fi Amplifier, Build A (Lisle)(C) Feb 38 Sky Cops (Thurber) Aug 38 Sky Cops (Thurber) Aug 38 Skyloghter Dish Actuator, Venture Manufacturing (Scaduto & O'Brian)(G) Jul 34 Slovak Radio on the Air (Jensen)(DX) Oct 61 Smart Stip. Build The (Seely)(C) Mar 59 Smarter Keys for Smarter Cars (Siuru) Apr 42 Socket Communications GPS Card (HOR) Aug 24 Sottware tor Windows 95 (Spiwak)(MW) Mar 24 Sottware tor Windows 95 (Spiwak)(MW) Mar 24 Sottware tor Windows 95 (Spiwak)(MW) Mar 24 Sotware tor Windows 95 (Spiwak)(MW) Mar 24 Sotwing Some Problems (Saxon)(SS) Jun 25 Some Ham-Radio Accessories (Carr)(HR) Feb 72 Sound-Effects and Reverb Generator, Build A (Spiwak)(C) Apr 38 Sound-Level Limiter (Rakes)(CC) May 64 Spaced-Out Music (Scaduto & O'Brian)(G) an 17 Speaker Amplifier (Rakes)(CC) May 64 Spaced-Out Music (Scaduto & O'Brian)(G) Apr 38 Sound-Level Limiter (Rakes)(CC) May 64 Spaced-Out Music (Scaduto & O'Brian)(G) Apr 57 Spectrum Management (Thurber) Aug 38 Surge Protector (Yacono)(TT) Jul 64 Stroboscope, Solid-State (Campisi)(C) Sep 51,(LET)Nov 6 Subvoolers, Design Your Own (Hoffman)(C) Jun 35 Surge Protector (Yacono)(TT) May 72 Surge Protector (Yacono)(TT) May 72 Surge Sources, Suber (Thurber) Feb 44,(LET)M		
Ultrasonic Motion Detector (Reis)(C) Mar 52 High-Tech Electronic BuildIng Security (Siuru) Dec 39 Smarter Keys for Smarter Cars (Siuru) Apr 42 Shati Encoder, Electro-Optical (Cope)(C) Mar 61 Sharing Win95 (Holtzman)(CB) Mey 70 Shop Equipment (Yacono)(TT) Mar 66 Shopping for Electronics (Karaglannis)(NW) Mer 28 Shortwave Receiver, Choosing the Right (Thurber) Apr 48 Signals from the Sky (Laron)(ED) Mey 4 (Scadula & O'Brian)(G) Mey 19 Simple 555 Timer (Rakes)(CC) Sep 57 Diode Circuits (Rakes)(CC) Sep 57 Diode Circuits (Rakes)(CC) Sep 57 Diode Circuits (Rakes)(CC) Feb 38 Sky Cops (Thurber) Aug 49 Skylighter Dish Actuator, Venture Manufacturing (Scaduto & O'Brian)(G) Jul 34 Slovak Radio on the Air (Jensen)(DX) Oct 61 Small Coil (Rakes)(CC) Nov 73 Smart Strip. Build The (Seely)(C) Mar 59 Smarter Keys for Smarter Cars (Siuru) Apr 42 Socket Communications GPS Card (HOR) Aug 24 Sotware for Windows 95 (Spiwak)(MW) Mar 24 Solid-State Regenerative Receiver (Rakes)(CC) Dec 62 Stroboscope, Build A (Campisi)(C) Sep 51,(LET)Nov 6 Tesla Coi (Yacono)(TT) Aug 54 Sound-Level Limiter (Rakes)(CC) Apr 38 Sound-Level Limiter (Rakes)(CC) Apr 37 Spectrum Management (Thurber) Aug 34 Stroboscope, Solid-State (Campisi)(C) Sep 51,(LET)Nov 6 Suboolers, Design Your Own (Hoffman)(C) Apr 57 Spectrum Management (Thurber) Aug 36 Spring COMDEX and PC Expo (Splwak)(MW) Nov 2 Steering Circuit (Rakes)(CC) May 64 Stroboscope, Solid-State (Campisi)(C) Sep 51,(LET)Nov 6 Surboolers, Design Your Own (Hoffman)(C) Jun 35 Surge Protector (Yacono)(TT) Jul 64 Stroboscope, Solid-State Surge Protector (Yacono)(TT) Jul 64 Str	Anti-Cariack Module (Caristi)(C)	Aug 29
Security (Siuru) Dec 39 Smarter Keys for Smarter Cars (Siuru) Apr 42 Shaft Encoder, Electro-Optical (Cope)(C) Mar 61 Sharing Win95 (Holtzman)(CB) Mey 70 Shop Equipment (Yacono)(TT) Mar 66 Shopping for Electronics (Karaglannis)(NW) Mer 28 Shortwave Receiver, Choosing the Right (Thurber) Apr 48 Signals from the Sky May 4 (Scaduto & O'Brian)(G) Mey 19 Simple 555 Timer (Rakes)(CC) Sep 57 Diode Circuits (Rakes)(CC) May 64 Voltage References (Yacono)(TT) Jun 62 Single-Ended Hi-Fi Amplifier, Build A (Lisle)(C) Feb 38 Sky Cops (Thurber) Aug 38 Sotak Radio on the Air (Jensen)(DX) Oct 61 Smart Stip. Build The (Seely)(C) Mer 59 Smarter Keys for Smarter Cars (Siuru) Apr 42 Sotker Communications GPS Card (HOR) Aug 24 Sothware tor Windows 95 (Spiwak)(MW) Mar 25 Some Ham-Radio-Accessories (Carr)(HR) Feb 72 Sound-Effects and Reverb Generator, Build A (Spiwak)(C) Apr 38 Sound-Level Limiter (Rakes)(CC) May 64 Spaced-Out Music (Scaduto & O'Brian)(G) Jun 35 Sone Ham-Radio-Accessories (Carr)(HR) Feb 72 Sound-Effects and Reverb Generator, Build A (Spiwak)(C) Apr 37 Speaker Amplifier (Rakes)(CC) Dec 62 Speakers, Bass-Reflex. Design Your Own (Hoffman)(C) Apr 37 Speaker Amplifier (Rakes)(CC) May 64 Spaced-Out Music (Scaduto & O'Brian)(G) Jun 15 Speaker Amplifier (Rakes)(CC) May 64 Speakers, Bass-Reflex. Design Your Own (Hoffman)(C) Apr 57 Spectrum Management (Thurber) Aug 38 Surbooscope, Solid-State (Campisi)(C) Sep 51,(LET)Nov 6 Subvoolers, Design Your Own (Hoffman)(C) Jun 35 Surge Protector (Yacono)(TT) Jul 64 Stroboscope, Solid-State (Campisi)(C) Nov 52 Switching Amplifier, Build A (Burbon)(C) Apr 30,(LET)Jun 6,Sep 6 Symmetry Monitor (Rakes)(CC) Jun 65	Ultrasonic Motion Detector (Reis)(C)	Mar 52
Smarter Keys for Smarter Cars (Siuru) Apr 42 Shatt Encoder, Electro-Optical (Cope)(C) Mar 61 Sharing Win95 (Holtzman)(CB) May 70 Shop Equipment (Yacono)(TT) Mar 66 Shopping for Electronics (Karaglannis)(NW) Mer 28 Shortwave Receiver, Choosing the Right (Thurber) Apr 48 Signals from the Sky May 4 (Laron)(ED) May 4 (Scadulo & OBrian)(G) May 4 Signals from the Sky May 4 (Scadulo & OBrian)(G) May 4 Signals from the Sky May 4 (Scadulo & OBrian)(G) May 4 Signale Courter (Rakes)(CC) Sep 57 Diode Circuits (Rakes)(CC) Mey 64 Voltage References (Yacono)(TT) Jun 62 Single-Ended Hi-Fi Amplifier, Jun 62 Build A (Lisle)(C) Feb 38 Sky Cops (Thurber) Aug 38 Skylighter Dish Actuator, Yonture Manufacturing (Scaduto & O'Brian)(G) Jul 34 Slovak Radio on the Air (Jensen)(DX) Oct 61 Smart Kreys for Smarter Cars (Siuru) Apr 42 Socket Communications GPS Card (HOR) Aug 24 Solid-State Regenerative Receiver (Rakes)(CC) Dec 62 Stroboscope, Build A (Campisi)(C) Sep 51,(LET)Nov 6 Solving Some Problems (Saxon)(SS)	High-Tech Electronic Building	Dec 20
Shaft Encoder, Electro-Optical (Cope)(C) Mar 61 Sharing Win95 (Holtzman)(CB) May 70 Shop Equipment (Yacono)(TT) Mar 66 Shopping for Electronics (Karaglannis)(NW) Mar 28 Shortwave Receiver, Choosing the Right (Thurber) Apr 48 Signals from the Sky (Laron)(ED) May 4 (Scadulo & O'Brian)(G) May 4 Signals from the Sky May 19 Signals from the Sky May 64 (Laron)(ED) May 64 Voltage References (Yacono)(TT) Jun 62 Single-Ended Hi-Fi Amplifier, Feb 38 Sky Cops (Thurber) Aug 38 Skylighter Dish Actuator, Yonture Manufacturing (Scaduto & O'Brian)(G) Jul 34 Slovak Radio on the Air (Jensen)(DX) Oct 61 Smart Strip. Build The (Seely)(C) Mar 59 Smarter Keys for Smarter Cars (Siuru) Apr 42 Sottware for Windows 95 (Spiwak)(MW) Mar 24 Solid-State Regenerative Receiver (Rakes)(CC) Dec 62 Stroboscope, Build A (Campisi)(C) Sep 51,(LET)Nov 6 Tesla Coil (Yacono)(TT) Aug 64 Sound-Effects and Reverb Generator, Build A (Spiwak)(C) Apr 38 Sound-Effects and Re	Smarter Keys for Smarter Cars (Siuru)	Apr 42
Sharing Win95 (Holtzman)(CB) May 70 Shop Equipment (Yacono)(TT) Mar 66 Shopping for Electronics (Karaglannis)(NW) Mar 28 Shortwave Receiver, Choosing the Right (Thurber) Apr 48 Signals from the Sky (Laron)(ED) May 4 (Scaduto & O'Brian)(G) May 4 Simple Sep 57 Diode Circuits (Rakes)(CC) Sep 57 Diode Circuits (Rakes)(CC) May 54 Voltage References (Yacono)(TT) Jun 62 Single-Ended Hi-F; Amplifier, Build A (Lisle)(C) Feb 38 Sky Cops (Thurber) Aug 38 Skylighter Dish Actuator, Venture Manufacturing (Scaduto & O'Brian)(G) Jul 34 Slovak Radio on the Air (Jensen)(DX) Oct 61 Smart Strip, Build The (Seely)(C) Mar 59 Smart Strip, Build The (Seely)(C) Mar 24 Socket Communications GPS Card (HOR) Aug 24 Sothdare for Windows 95 (Spiwak)(MW) Mar 24 Sold State Regenerative Receiver (Rakes)(CC) Dec 62 Stroboscope, Build A (Campisi)(C) Sep 51,(LET)Nov 6 Solving Some Problems (Saxon)(SS) Jun 25 Sound-Effects and Reverb Generator, Build A (Spiwak)(C) Apr 38 <td></td> <td></td>		
Shopping for Electronics (Karaglannis)(NW) Mer 28 Shoptwave Receiver, Choosing the Right (Thurber) Apr 48 Signals from the Sky (Laron)(ED) May 4 (Scadulo & O'Brian)(G) May 19 Simple 555 Single Ederences (Yacono)(TT) Jun 62 Single-Ended Hi-Fi Amplifier, Build A (Lisle)(C) Feb 38 Skylighter Dish Actuator, Venture Manufacturing (Scaduto & O'Brian)(G) Jul 34 Slovak Radio on the Air (Jensen)(DX) Oct 61 Smart Strip. Build The (Seely)(C) Mar 59 Smart Strip. Build The (Seely)(C) Mar 24 Soldid-State Regenerative Rakes)(CC) Dec 62 Strobscope, Build A (Campisi)(C) Sep 51,(LET)Nov 6 Tesla Coil (Yacono)(TT) Aug 34 Solid-State Regenerative Receiver (Rakes)(CC) Dec 62 Strobscope, Build A (Campisi)(C) Sep 51,(LET)Nov 6 Sound-Effects and Reverb Generator, Build A (Spiwak)(C) Apr 38 Sound-Level Limiter (Rakes)(CC) May 64 Spaced-Out Music (Scaduto & O'Brian)(G) Jan 17 Spake 4 Spaced-Out Music (Scaduto & O'Brian)(G) Jan 17 Spake 4 Speaker, Amplifier (Rakes)(CC) May 64 Spaced-Out Music (Scaduto & O'Brian)(G) Jan 17 Spake 4 Soling Some Problems (Saxon)(SS)		May 70
Shortwave Receiver, Choosing the Right (Thurber) Apr 48 Signals from the Sky May 4 (Scadulo & O'Brian)(G) May 19 Simple 555 Timer (Rakes)(CC) Sep 57 Diode Circuits (Rakes)(CC) May 64 Voltage References (Yacono)(TT) Jun 62 Single-Ended Hi-Fi Amplifier, Build A (Lisle)(C) Feb 38 Sky Cops (Thurber) Aug 34 Slovak Radio on the Air (Jensen)(DX) Oct 61 Smart Stip. Build The (Seely)(C) Mar 59 Smarter Keys for Smarter Cars (Siuru) Apr 42 Socket Communications GPS Card (HOR) Aug 24 Sottware for Windows 95 (Spiwak)(MW) Mar 24 Soltd-State Regenerative Receiver (Rakes)(CC) Dec 62 Stroboscope, Build A (Campisi)(C) Sep 51, (LET)Nov 6 Tesia Coil (Yacono)(TT) Aug 64 Solund Scheres and Reverb Generator, Build A (Spiwak)(C) Apr 38 Sound-Level Limiter (Rakes)(CC) May 64 Spaced-Out Music (Scaduto & O'Brian)(G) Jun 17 Speaker Amplifier (Rakes)(CC) Dec 62 Speakers, Bass-Reflex. Design Your Own (Hoffman)(C) Apr 57 Spectrum Management (Thurber) Aug 38 Surboboscope, Solid-State (Campisi)(C) Sep 51, (LET)Nov 6 Suboolers, Design Your Own (Hoffman)(C) Jun 35 Surge Protector (Yacono)(TT) Jul 64 Stroboscope, Solid-State (Campisi)(C) Sep 51, (LET)Nov 6 Subvoolers, Design Your Own (Hoffman)(C) Jun 35 Surge Protector (Yacono)(TT) May 72 Surge Sourdes, Super (Thurber) Feb 44, (LET)May 6 Surround-Sound Switchbox, Build A (Rowen)(C) Nov 52 Switching Amplifier, Build A (Burbon)(C)	Shop Equipment (Yacono)(TT)	Mar 66
Signals from the Sky (Laron)(ED) May 4 (Scadulo & O'Brian)(G) May 19 Simple 555 Timer (Rakes)(CC) Sep 57 Dicde Circuits (Rakes)(CC) May 64 Voltage References (Yacono)(TT) Jun 62 Single-Ended Hi-Fi Amplifier, Build A (Lisle)(C) Feb 38 Sky Cops (Thurber) Aug 38 Skylighter Dish Actuator, Venture Manufacturing (Scaduto & O'Brian)(G) Jul 34 Slovak Radio on the Air (Jensen)(DX) Oct 61 Smart Stip. Build The (Seely)(C) Mar 59 Smart Keys for Smarter Cars (Siuru) Apr 42 Socket Communications GPS Card (HOR) Aug 24 Sold-State Regenerative Receiver (Rakes)(CC) Dec 62 Stroboscope, Build A (Campisi)(C) Sep 51,(LET)Nov 6 Tesia Coil (Yacono)(TT) Aug 64 Soling Some Problems (Saxon)(SS) Jun 25 Some Ham-Radio Accessories (Carr)(HR) Feb 72 Sound-Effects and Reverb Generator, Build A (Spiwak)(C) Apr 38 Sound-Level Limiter (Rakes)(CC) May 64 Speaker, Bass-Reflex. Design Your Own (Hoffman)(C) Apr 57 Speaker, Bass-Reflex. Design Your Own (Hoffman)(C) Apr 57 Speaker, Bass-Reflex. Design Your Own (Hoffman)(C) Apr 57 Speaker, Bass-Reflex. Design Your Own (Hoffman)(C) Jun 35 Surobooles, Design Your Own (Hoffman)(
(Laron)(ED) May 4 (Scadulo & O'Brian)(G) May 19 Simple 555 Timer (Rakes)(CC) Sep 57 Diode Circuits (Rakes)(CC) May 64 Voltage References (Yacono)(TT) Jun 62 Single-Ended Hi-Fi Amplifier, Build A (Lisle)(C) Build A (Lisle)(C) Feb 38 Sky Cops (Thurber) Aug 38 Skylighter Dish Actuator, Venture Manufacturing (Scaduto & O'Brian)(G) Jul 34 Slovak Radio on the Air (Jensen)(DX) Oct 61 Smart Strip. Build The (Seely)(C) Mar 42 Socket Communications GPS Card (HOR) Aug 24 Sotide-State Regenerative Receiver (Rakes)(CC) Dec 62 Stroboscope, Build A (Campisi)(C) Sep 51,(LET)Nov 6 Tesla Coil (Yacono)(TT) Aug 44 Solving Some Problems (Saxon)(SS) Jun 25 Some Ham-Radio Accessories (Carr)(HR) Feb 72 Sound-Level Limiter (Rakes)(CC) May 64 Spaed-Out Music (Scaduto & O'Brian)(G) Jan 17 Speakers, Bass-Reflex. Design Your Own (Hoffman)(C) Apr 57 Spectrum Management (Thurber) Aug 38 Spring COMDEX and PC Expo (Splwak)(MW) Nov 2 Steering Circuit (Rakes)(CC) May 64 Stroboscope, Solid-Sta	Shortwave Receiver, Choosing the Right (Thurber	r) Apr 48
(Scadulto & O'Brian)(G) May 19 Simple S55 Timer (Rakes)(CC) May 64 555 Timer (Rakes)(CC) May 64 Voltage References (Yacono)(TT) Jun 62 Single-Ended Hi-Fi Amplifier, Build A (Lisle)(C) Feb 38 Sky Cops (Thurber) Aug 38 Skylighter Dish Actuator, Venture Manufacturing (Scaduto & O'Brian)(G) Jul 34 Slovak Radio on the Air (Jensen)(DX) Oct 61 Small Coil (Rakes)(CC) Nov 73 Smart Strip. Build The (Seely)(C) Mar 59 Smarter Keys for Smarter Cars (Siuru) Apr 42 Sotker Communications GPS Card (HOR) Aug 24 Sottware for Windows 95 (Spiwak)(MW) Mar 24 Solid-State Regenerative Receiver (Rakes)(CC) Dec 62 Stroboscope, Build A (Campisi)(C) Sep 51,(LET)Nov 6 Tesia Coil (Yacono)(TT) Aug 64 Sound-Effects and Reverb Generator, Build A (Spiwak)(C) Apr 38 Sound-Level Limiter (Rakes)(CC) May 64 Spaced-Out Music (Scaduto & O'Brian)(G) Jan 17 Speaker Amplifier (Rakes)(CC) May 64 Spaced-Out Music (Scaduto & O'Brian)(C) Jen 57 Speaker Amplifier (Rakes)(CC) May 64 Speaker Amplifier (Rakes)(CC) May 64 <	Signals from the Sky	May A
Simple Sep 57 555 Timer (Rakes)(CC) May 64 Voltage References (Yacono)(TT) Jun 62 Single-Ended Hi-F; Amplifier, Build A (Lisle)(C) Build A (Lisle)(C) Feb 38 Sky Cops (Thurber) Aug 38 Skylighter Dish Actuator, Venture Manufacturing (Scaduto & O'Brian)(G) Jul 34 Slovak Radio on the Air (Jensen)(DX) Oct 61 Smart Stip, Build The (Seely)(C) Mar 52 Soft (Rakes)(CC) Nov 73 Smart Stip, Build The (Seely)(C) Mar 42 Socket Communications GPS Card (HOR) Aug 24 Sothder Communications GPS Card (HOR) Aug 24 Soldd-State Regenerative Reseiver (Rakes)(CC) Dec 62 Straboscope, Build A (Campisi)(C) Sep 51,(LET)Nov 6 Tesia Coi (Yacono)(TT) Aug 44 Solving Some Problems (Saxon)(SS) Jun 25 Some Ham-Radio Accessories (Carr)(HR) Feb 72 Sound-Level Limiter (Rakes)(CC) May 64 Spaced-Out Music (Scaduto & O'Brian)(G) Jan 17 Speakers, Bass-Reflex. Design Your Own (Hoffman)(C) Apr 37 Speakers, Bass-Reflex. Des 51,(LET)Nov 6 Straboscope, Solid-State	(Laron)(ED) (Scaduto & O'Brian)(G)	May 19
555 Timer (Rakes)(CC) Sep 57 Diode Circuits (Rakes)(CC) May 64 Voltage References (Yacono)(TT) Jun 62 Single-Ended Hi-Fi Amplifier, Build A (Lisle)(C) Build A (Lisle)(C) Feb 38 Sky Cops (Thurber) Aug 38 Skylighter Dish Actuator, Venture Manufacturing (Scaduto & O'Brian)(G) Jul 34 Slovak Radio on the Air (Jensen)(DX) Oct 61 Smant Strip. Build The (Seely)(C) Mar 92 Soktet Communications GPS Card (HOR) Aug 24 Socket Communications GPS Card (HOR) Aug 24 Solid-State Regenerative Receiver (Rakes)(CC) Dec 62 Stroboscope, Build A (Campisi)(C) Sep 51,(LET)Nov 6 Tesla Coi (Yacono)(TT) Sound-Level Limiter (Rakes)(CC) May 64 Spaced-Out Music (Scaduto & O'Brian)(G) Jan 17 Speakers, Bass-Reflex. Design Your Own (Hoffman)(C) Apr 57 Speater Amplifier (Rakes)(CC) May 64 Spring COMDEX and PC Expo (Splwak)(MW) Nov 2 Stroboscope, Solid-State (Campisi)(C) Apr 57 Speater Amplifier (Rakes)(CC) May 64 Spring COMDEX and PC Expo (Splwak)(MW) Nov 2 Stroboscope, Solid-S		11.01
Sinewave Converter (Yacono)(TT) Jun 62 Single-Ended Hi-Fi Amplifier, Build A (Lisle)(C) Feb 38 Sky Cops (Thurber) Aug 38 Skylighter Dish Actuator, Venture Manufacturing (Scaduto & O'Brian)(G) Jul 34 Slovak Radio on the Air (Jensen)(DX) Oct 61 Small Coil (Rakes)(CC) Nov 73 Smart Strip. Build The (Seely)(C) Mar 59 Smarter Keys for Smarter Cars (Siuru) Apr 42 Socket Communications GPS Card (HOR) Aug 24 Soltde-State Regenerative Receiver (Rakes)(CC) Dec 62 Strobscope, Build A (Campisi)(C) Sep 51,(LET)Nov 6 Tesla Coil (Yacono)(TT) Aug 64 Soling Some Problems (Saxon)(SS) Jun 25 Somed Fam-Radio-Accessories (Carr)(HR) Feb 72 Sound-Effects and Reverb Generator, Build A (Spiwak)(C) May 64 Spaced-Out Music (Scaduto & O'Brian)(G) Jan 17 Speakers, Bass-Reftex. Dec 62 Speakers, Bass-Reftex. Dec 62 Speakers, Bass-Reftex. Dec 62 Speater Amplifier (Rakes)(CC) Mey 64 Stroboscope, Solid-State (Campisi)(C) Sep 51,(LET)Nov 6 Sprotrum Management (Thurber) Aug 38 Spring COMDEX and PC Expo (Spiwak)(MW) Nov 2 Stering Circuit (Rakes)(CC) May 64	555 Timer (Rakes)(CC)	Sep 57
Sinewave Converter (Yacono)(TT) Jun 62 Single-Ended Hi-Fi Amplifier, Build A (Lisle)(C) Feb 38 Sky Cops (Thurber) Aug 38 Skylighter Dish Actuator, Venture Manufacturing (Scaduto & O'Brian)(G) Jul 34 Slovak Radio on the Air (Jensen)(DX) Oct 61 Small Coil (Rakes)(CC) Nov 73 Smart Strip. Build The (Seely)(C) Mar 59 Smarter Keys for Smarter Cars (Siuru) Apr 42 Socket Communications GPS Card (HOR) Aug 24 Soltde-State Regenerative Receiver (Rakes)(CC) Dec 62 Strobscope, Build A (Campisi)(C) Sep 51,(LET)Nov 6 Tesla Coil (Yacono)(TT) Aug 64 Soling Some Problems (Saxon)(SS) Jun 25 Somed Fam-Radio-Accessories (Carr)(HR) Feb 72 Sound-Effects and Reverb Generator, Build A (Spiwak)(C) May 64 Spaced-Out Music (Scaduto & O'Brian)(G) Jan 17 Speakers, Bass-Reftex. Dec 62 Speakers, Bass-Reftex. Dec 62 Speakers, Bass-Reftex. Dec 62 Speater Amplifier (Rakes)(CC) Mey 64 Stroboscope, Solid-State (Campisi)(C) Sep 51,(LET)Nov 6 Sprotrum Management (Thurber) Aug 38 Spring COMDEX and PC Expo (Spiwak)(MW) Nov 2 Stering Circuit (Rakes)(CC) May 64	Diode Circuits (Hakes)(CC) Voltage References (Vacono)(TT)	Jun 62
Single-Ended Hi-Fi Amplifier, Build A (Lisle)(C) Feb 38 Sky Cops (Thurber) Aug 38 Skylighter Dish Actuator, Venture Manufacturing (Scaduto & O'Brian)(G) Jul 34 Slovak Radio on the Air (Jensen)(DX) Oct 61 Small Coil (Rakes)(CC) Nov 73 Smart Stip. Build The (Seely)(C) Mar 59 Smarter Keys for Smarter Cars (Siuru) Apr 42 Socket Communications GPS Card (HOR) Aug 24 Sottware for Windows 95 (Spiwak)(MW) Mar 24 Sottware for Windows 95 (Spiwak)(MW) Mar 24 Sottware tor Windows 95 (Spiwak)(MW) Mar 24 Sotid State Regenerative Receiver (Rakes)(CC) Dec 62 Stroboscope, Build A (Campisi)(C) Sep 51,(LET)Nov 6 Tesia Coil (Yacono)(TT) Aug 64 Solving Some Problems (Saxon)(SS) Jun 25 Some Ham-Radio Accessories (Carr)(HR) Feb 72 Sound-Effects and Reverb Generator, Build A (Spiwak)(C) Apr 38 Sound-Level Limiter (Rakes)(CC) May 64 Spaced-Out Music (Scaduto & O'Brian)(G) Jen 17 Speaker Amplifier (Rakes)(CC) Dec 62 Speakers, Bass-Reflex. Design Your Own (Hoffman)(C) Apr 57 Spectrum Management (Thurber) Aug 38 Spring COMDEX and PC Expo (Splwak)(MW) Nov 2 Steering Circuit (Rakes)(CC) May 64 Stroboscope, Solid-State (Campisi)(C) Sep 51,(LET)Nov 6 Suboolers, Design Your Own (Hoffman)(C) Jun 35 Surge Protector (Yacono)(TT) Jul 64 Stroboscope, Solid-State (Campisi)(C) Sep 51,(LET)Nov 6 Subvoolers, Design Your Own (Hoffman)(C) Jun 35 Surge Protector (Yacono)(TT) May 72 Surge Protector (Yacono)(TT) May 72 Surge Sources, Super (Thurber) Feb 44,(LET)May 6 Surround-Sound Switchbox, Build A (Rowen)(C) Nov 52 Switching Amplifier, Build A (Burbon)(C) Apr 30,(LET)Jun 6, Sep 6 Symmetry Monitor (Rakes)(CC) Jun 65		
Build A (Lisle)(C) Feb 38 Sky Cops (Thurber) Aug 38 Skylighter Dish Actuator, Venture Manufacturing (Scaduto & O'Brian)(G) Jul 34 Slovak Radio on the Air (Jensen)(DX) Oct 61 Small Coil (Rakes)(CC) Nov 73 Smart Strip. Build The (Seely)(C) Mar 59 Smarter Keys for Smarter Cars (Siuru) Apr 42 Socket Communications GPS Card (HOR) Aug 24 Sotid-State Regenerative Receiver (Rakes)(CC) Dec 62 Straboscope, Build A (Campisi)(C) Sep 51,(LET)Nov 6 Tesia Coil (Yacono)(TT) Aug 64 Solund-Ette and Reverb Generator, Build A (Spiwak)(C) Apr 38 Sound-Level Limiter (Rakes)(CC) Dec 62 Spaced-Out Music (Scaduto & O'Brian)(G) Ant 73 Sound-Level Limiter (Rakes)(CC) May 64 Spaced-Out Music (Scaduto & O'Brian)(G) Apr 57 Speakers, Bass-Reflex. Design Your Own (Hoffman)(C) Apr 57 Spectrum Management (Thurber) Aug 38 Stroboscope, Solid-State (Campisi)(C) Sep 51,(LET)Nov 6 Subvolers, Design Your Own (Hoffman)(C) Jun 35 Surge Protector (Yacono)(TT) Jul 54 Stroboscope, Solid-State (Campisi)(C) Sep 51,(LET)Nov 6 </td <td></td> <td></td>		
Skylighter Dish Actuator, Venture Manufacturing (Scaduto & O'Brian)(G) Jul 34 Slovak Radio on the Air (Jensen)(DX) Oct 61 Small Coil (Rakes)(CC) Nov 73 Smart Strip. Build The (Seely)(C) Mar 59 Smarter Keys for Smarter Cars (Siuru) Apr 42 Socket Communications GPS Card (HOR) Aug 24 Sottware for Windows 95 (Spiwak)(MW) Mar 24 Solid-State Regenerative Receiver (Rakes)(CC) Dec 62 Strobscope, Build A (Campisi)(C) Sep 51,(LET)Nov 6 Tesla Coil (Yacono)(TT) Aug 64 Solind-State Regenerative Receiver (Rakes)(CC) Dec 62 Strobscope, Build A (Campisi)(C) Sep 51,(LET)Nov 6 Tesla Coil (Yacono)(TT) Aug 64 Solund-Effects and Reverb Generator, Build A (Spiwak)(C) Apr 38 Sound-Level Limiter (Rakes)(CC) May 64 Spaced-Out Music (Scaduto & O'Brian)(G) Jan 17 Speaker Amplifier (Rakes)(CC) Dec 62 Speakers, Bass-Reflex, Design Your Own (Hoffman)(C) Apr 37 Speater Amplifier (Rakes)(CC) May 64 Strobscope, Solid-State (Campisi)(C) Sep 51,(LET)Nov 6 Suboolers, Design Your Own (Hoffman)(C) Jun 35 Surge Protector (Yacono)(TT) Jul 64 Stroboscope, Solid-State Sep 51,(LET)May 6		
Venture Manufacturing (Scaduto & O'Brian)(G) Jul 34 Slovak Radio on the Air (Jensen)(DX) Oct 61 Small Coil (Rakes)(CC) Nov 73 Smart Strip. Build The (Seely)(C) Mar 59 Smarter Keys for Smarter Cars (Siuru) Apr 42 Socket Communications GPS Card (HOR) Aug 24 Sottware for Windows 95 (Spiwak)(MW) Mar 24 Soldd-State Regenerative Receiver (Rakes)(CC) Dec 62 Stroboscope, Build A (Campisi)(C) Sep 51,(LET)Nov 6 Tesia Coil (Yacono)(TT) Aug 64 Solund-Etects and Reverb Generator, Build A (Spiwak)(C) Apr 38 Sound-Effects and Reverb Generator, Build A (Spiwak)(C) Apr 38 Spaced-Out Music (Scaduto & O'Brian)(G) Jan 17 Speaker Amplifier (Rakes)(CC) Dec 62 Speakers, Bass-Reflex. Design Your Own (Hoffman)(C) Apr 37 Speaker Management (Thurber) Aug 38 Spring COMDEX and PC Expo (Splwak)(MW) Nov 2 Stebering Circuit (Rakes)(CC) May 64 Stroboscope, Solid-State (Campisi)(C) Sep 51,(LET)Nov 6 Surge Protector (Yacono)(TT) Jul 64 Stroboscope, Solid-State (Campisi)(C) Sep 51,(LET)Nov 6 Surge Protector (Yacono)(TT) Jun 3	Sky Cops (Thurber)	Aug 38
Slovak Radio on the Air (Jensen)(DX) Oct 61 Small Coil (Rakes)(CC) Nov 73 Smart Strip. Build The (Seely)(C) Mar 59 Smart Strip. Build The (Seely)(C) Mar 59 Smarter Keys for Smarter Cars (Siuru) Apr 42 Socket Communications GPS Card (HOR) Aug 24 Sother Keys for Smarter Cars (Siuru) Apr 42 Sold-State Regenerative Receiver (Rakes)(CC) Dec 62 Stroboscope, Build A (Campisi)(C) Sp 51,(LET)Nov 6 Tesla Coil (Yacono)(TT) Aug 64 Solund Some Problems (Saxon)(SS) Jun 25 Some Ham-Radio-Accessories (Carr)(HR) Feb 72 Sound-Level Limiter (Rakes)(CC) May 64 Spaced-Out Music (Scaduto & O'Brian)(G) Jan 17 Speaker Amplifier (Rakes)(CC) May 64 Spaced-Out Music (Scaduto & O'Brian)(G) Jan 17 Speakers, Bass-Reflex. Design Your Own (Hoffman)(C) Apr 57 Spectrum Management (Thurber) Aug 38 Spring COMDEX and PC Expo (Splwak)(MW) Nov 2 Stereo Amp (Yacono)(TT) Jul 64 Stroboscope, Solid-State (Campis)(C) Sep 51,(LET)Nov 6 Surge Protector (Yacono)(TT) Jul 54 Stroboscope, Solid-State Gaurol, Cancon)(TT) Jul 54 St	Skylighter Dish Actuator,	24
Small Coil (Rakes)(CC) Nov 73 Smart Strip. Build The (Seely)(C) Mar 59 Smart Strip. Build The (Seely)(C) Mar 59 Smarter Keys for Smarter Cars (Siuru) Apr 42 Socket Communications GPS Card (HOR) Aug 24 Sottware for Windows 95 (Spiwak)(MW) Mar 24 Sold-State Regenerative Receiver (Rakes)(CC) Dec 62 Stroboscope, Build A (Campisi)(C) Sep 51,(LET)Nov 6 Tesla Coil (Yacono)(TT) Aug 64 Soine Problems (Saxon)(SS) Jun 25 Some Ham-Radio-Accessories (Carr)(HR) Feb 72 Sound-Effects and Reverb Generator, Build A (Spiwak)(C) Apr 38 Sound-Level Limiter (Rakes)(CC) May 64 Spaced-Out Music (Scaduto & O'Brian)(G) Jan 17 Speakers, Bass-Reftex. Dec 62 Speakers, Bass-Reftex. Jul 64 Stroboscope, Solid-State (Campisi)(C) Stroboscope, Solid-State Sep 51,(LET)Nov 6 Suruboolers, Design Your Own (Hoffman)(C) Jul 6	Since Redia on the Air (lensen)(DX)	Oct 61
Smart Strip. Build The (Seely)(C) Mar 59 Smarter Keys for Smarter Cars (Siuru) Apr 42 Socket Communications GPS Card (HOR) Aug 24 Sottware for Windows 95 (Spiwak)(MW) Mar 24 Soldd-State Regenerative Receiver (Rakes)(CC) Dec 62 Stroboscope, Build A (Campisi)(C) Sep 51,(LET)Nov 6 Tesia Coil (Yacono)(TT) Aug 64 Solving Some Problems (Saxon)(SS) Jun 25 Some Ham-Radio Accessories (Carr)(HR) Feb 72 Sound-Effects and Reverb Generator, Build A (Spiwak)(C) Apr 38 Sound-Level Limiter (Rakes)(CC) May 64 Spaced-Out Music (Scaduto & O'Brian)(G) Jen 75 Speaker Amplifier (Rakes)(CC) Dec 62 Speaker, Bass-Reflex. Design Your Own (Hoffman)(C) Apr 37 Speaker Amplifier (Rakes)(CC) May 64 Stroboscope, Solid-State (Campis)(C) Sep 51,(LET)Nov 6 Surge Protector (Yacono)(TT) Jul 64 Sturge Protector (Yacono)(TT) Jul 54 Surge Protector (Yacono)(TT) Jul 54 Surge Protector (Yacono)(TT) May 72 Surge Protector (Yacono)(TT) May 72 Surge Protector (Yacono)(TT) May 72 Surge Protector (Yacono)(C) Apr 30,(LET)May 6 Surge Mouton Gender (Thurber) Feb 44,(LET)May 6 Surge Sources, Surger (Thurber		
Smarter Keys for Smarter Cars (Siuru) Apr 42 Socket Communications GPS Card (HOR) Aug 24 Sottware for Windows 95 (Spiwak)(MW) Mar 24 Solid-State Regenerative Receiver (Rakes)(CC) Dec 62 Stroboscope, Build A (Campisi)(C) Sep 51,(LET)Nov 6 Tesia Coil (Yacono)(TT) Aug 64 Solund State Solud A (Campisi)(C) Sep 51,(LET)Nov 6 Soluring Some Problems (Saxon)(SS) Jun 25 Some Ham-Radio Accessories (Carr)(HR) Feb 72 Sound-Leffects and Reverb Generator, Build A (Spiwak)(C) Apr 38 Sound-Level Limiter (Rakes)(CC) May 64 Spaced-Out Music (Scaduto & O'Brian)(G) an 17 Speakers, Bass-Reflex. Design Your Own (Hoffman)(C) Apr 57 Spectrum Management (Thurber) Aug 38 Spring COMDEX and PC Expo (Splwak)(MW) Nov 2 Stereo Amp (Yacono)(TT) Jul 64 Stroboscope, Solid-State (Campisi)(C) Sep 51,(LET)Nov 6 Surge Protector (Yacono)(TT) Jul 35 Surge Protector (Yacono)(TT) Jul 35 Surge Protector (Yacono)(TT) Jul 35 Surge Protector (Yacono)(TT) May 72 Surge Protector (Yacono)(CT) Sep 51,(LET)Nov 6 Surger 10, Sound Switchbox, Build A (Rowen)(C) Nov 52 Surge Protector (Yacono)(CT)<		
Socket Communications GPS Card (HOR) Aug 24 Sottware tor Windows 95 (Spiwak)(MW) Mar 24 Solid-State Regenerative Receiver (Rakes)(CC) Dec 62 Stroboscope, Build A (Campisi)(C) Sep 51,(LET)Nov 6 Tesia Coil (Yacono)(TT) Aug 64 Solving Some Problems (Saxon)(SS) Jun 25 Some Ham-Radio Accessories (Carr)(HR) Feb 72 Sound-Effects and Reverb Generator, Build A (Spiwak)(C) May 64 Sound-Level Limiter (Rakes)(CC) May 64 Sound-Level Limiter (Rakes)(CC) May 64 Spaced-Out Music (Scaduto & O'Brian)(G) Jan 17 Speakers, Bass-Reflex. Dec 62 Speakers, Bass-Reflex. Dec 62 Design Your Own (Hoffman)(C) Apr 57 Spectrum Management (Thurber) Aug 38 Spring COMDEX and PC Expo (Splwak)(MW) Nov 2 Stereo Amp (Yacono)(TT) Jul 64 Stroboscope, Solid-State (Campisi)(C) Sep 51,(LET)Nov 6 Surgue Protector (Yacono)(TT) May 74 Surge Protector (Yacono)(TT) Way 54 Surge Protector (Yacono)(TT) Jul 64 Surge Protector (Yacono)(TT) Way 75 Surge Protector (Yacono)(TT) May 75 Surge Protector (Yacono)(TT) May		
Software for Windows 95 (Spiwak)(MW) Mar 24 Solid-State Regenerative Receiver (Rakes)(CC) Dec 62 Stroboscope, Build A (Campisi)(C) Sep 51,(LET)Nov 6 Tesla Coil (Yacono)(TT) Aug 64 Solidow Problems (Saxon)(SS) Jun 25 Some Ham-Radio-Accessories (Carr)(HR) Feb 72 Sound-Effects and Reverb Generator, Build A (Spiwak)(C) Apr 38 Sound-Level Limiter (Rakes)(CC) May 64 Spaced-Out Music (Scaduto & O'Brian)(G) Jan 17 Speakers, Bass-Reflex. Dec 62 Speakers, Bass-Reflex. Dec 62 Speakers, Bass-Reflex. Dec 62 Speater Amplifier (Rakes)(CC) May 64 Spring COMDEX and PC Expo (Splwak)(MW) Nov 2 Stering Circuit (Rakes)(CC) May 64 Stroboscope, Solid-State (Campisi)(C) Sep 51,(LET)Nov 6 Subwoolers, Design Your Own (Hoffman)(C) May 64 Surge Protector (Yacono)(TT) Jul 64 Surge Protector (Yacono)(TT) May 72 Surge Protector (Yacono)(TT) May 72 Surge Protector (Yacono)(TT) May 72 Surge Sources, Super (Thurber) Feb 44,(LET)May 6 <t< td=""><td></td><td></td></t<>		
Solid-State Regenerative Receiver (Rakes)(CC) Dec 62 Regenerative Receiver (Rakes)(CC) Dec 62 Stroboscope, Build A (Campisi)(C) Sep 51,(LET)Nov 6 Tesla Coil (Yacono)(TT) Aug 64 Solving Some Problems (Saxon)(SS) Jun 25 Some Ham-Radio-Accessories (Carr)(HR) Feb 72 Sound-Effects and Reverb Generator, Build A (Spiwak)(C) Apr 38 Sound-Level Limiter (Rakes)(CC) Mey 64 Spaced-Out Music (Scaduto & O'Brian)(G) Jan 17 Speakers, Bass-Reflex. Dec 62 Design Your Own (Hoffman)(C) Apr 57 Spedrum Management (Thurber) Aug 38 Spring COMDEX and PC Expo (Splwak)(MW) Nov 2 Stereo Amp (Yacono)(TT) Jul 64 Stroboscope, Solid-State (Campisi)(C) Sep 51,(LET)Nov 6 Surge Protector (Yacono)(TT) May 72 Surge Protector (Yacono)(TT) May 72 Surgus Sources, Super (Thurber) Feb 44,(LET)May 6 Surgundu-Sound Switchbox, Build A (Rowen)(C) Nov 52 Switching Amplifier, Build A (Burbon)(C) Apr 30,(LET)Jun 6,Sep 6		
Solving Some Problems (Saxon)(SS) Jun 25 Some Ham-Radio Accessories (Carr)(HR) Feb 72 Sound-Effects and Reverb Generator, Build A (Spiwak)(C) Apr 38 Sound-Level Limiter (Rakes)(CC) May 64 Spaced-Out Music (Scaduto & O'Brian)(G) Jan 17 Speaker Amplifier (Rakes)(CC) Dec 62 Speaker Amplifier (Rakes)(CC) Dec 62 Speakers, Bass-Reflex. Design Your Own (Hoffman)(C) Apr 57 Spectrum Management (Thurber) Aug 38 StroboScope, Solid-State (Campis)(C) Sep 51,(LET)Nov 6 Surge Protector (Yacono)(TT) Jul 54 Surge Protector (Yacono)(TT) May 72 Surgu Sources, Super (Thurber) Feb 44,(LET)May 6 Surround-Sound Switchbox, Build A (Rowen)(C) Nov 52 Switching Amplifier, Build A (Burbon)(C) Apr 30,(LET)Jun 6, Sep 6	Solid-State	
Solving Some Problems (Saxon)(SS) Jun 25 Some Ham-Radio Accessories (Carr)(HR) Feb 72 Sound-Effects and Reverb Generator, Build A (Spiwak)(C) Apr 38 Sound-Level Limiter (Rakes)(CC) May 64 Spaced-Out Music (Scaduto & O'Brian)(G) Jan 17 Speaker Amplifier (Rakes)(CC) Dec 62 Speaker Amplifier (Rakes)(CC) Dec 62 Speakers, Bass-Reflex. Design Your Own (Hoffman)(C) Apr 57 Spectrum Management (Thurber) Aug 38 StroboScope, Solid-State (Campis)(C) Sep 51,(LET)Nov 6 Surge Protector (Yacono)(TT) Jul 54 Surge Protector (Yacono)(TT) May 72 Surgu Sources, Super (Thurber) Feb 44,(LET)May 6 Surround-Sound Switchbox, Build A (Rowen)(C) Nov 52 Switching Amplifier, Build A (Burbon)(C) Apr 30,(LET)Jun 6, Sep 6	Regenerative Receiver (Rakes)(CC)	Dec 62
Solving Some Problems (Saxon)(SS) Jun 25 Some Ham-Radio Accessories (Carr)(HR) Feb 72 Sound-Effects and Reverb Generator, Build A (Spiwak)(C) Apr 38 Sound-Level Limiter (Rakes)(CC) May 64 Spaced-Out Music (Scaduto & O'Brian)(G) Jan 17 Speaker Amplifier (Rakes)(CC) Dec 62 Speaker Amplifier (Rakes)(CC) Dec 62 Speakers, Bass-Reflex. Design Your Own (Hoffman)(C) Apr 57 Spectrum Management (Thurber) Aug 38 StroboScope, Solid-State (Campis)(C) Sep 51,(LET)Nov 6 Surge Protector (Yacono)(TT) Jul 54 Surge Protector (Yacono)(TT) May 72 Surgu Sources, Super (Thurber) Feb 44,(LET)May 6 Surround-Sound Switchbox, Build A (Rowen)(C) Nov 52 Switching Amplifier, Build A (Burbon)(C) Apr 30,(LET)Jun 6, Sep 6	Tesla Coil (Yacono)(TT)	Aug 64
Some Ham-Radio Accessories (Carr)(HR) Feb 72 Sound-Effects and Reverb Generator, Build A (Spiwak)(C) Apr 38 Sound-Level Limiter (Rakes)(CC) May 64 Spaced-Out Music (Scaduto & O'Brian)(G) Jan 17 Speaker Amplifier (Rakes)(CC) Dec 62 Speakers, Bass-Reflex. Dec 62 Design Your Own (Hoffman)(C) Apr 57 Spectrum Management (Thurber) Aug 38 Spring COMDEX and PC Expo (Splwak)(MW) Nov 2 Stereo Amp (Yacono)(TT) Jul 64 Stroboscope, Solid-State (Campisi)(C) Sep 51,(LET)Nov 6 Surge Protector (Yacono)(TT) May 72 Surge Protector (Yacono)(TT) May 74 Surge Sources, Super (Thurber) Feb 44,(LET)May 6 Surround-Sound Switchbox, Build A (Rowen)(C) Nov 52 Switching Amplifier, Build A (Burbon)(C) Apr 30,(LET)Jun 6,Sep 6		
Build A (Spiwak)(C) Apr 38 Sound-Level Limiter (Rakes)(CC) May 64 Spaced-Out Music (Scaduto & O'Brian)(G) Jan 17 Speakers, Bass-Reflex. Dec 62 Design Your Own (Hoffman)(C) Apr 57 Speakers, Bass-Reflex. Dec 62 Speakers, Management (Thurber) Aug 38 Spring COMDEX and PC Expo (Splwak)(MW) Nov 2 Stering Circuit (Rakes)(CC) May 64 Stroboscope, Solid-State (Campisi)(C) Sep 51,(LET)Nov 6 Surge Protector (Yacono)(TT) Jul 54 Surround-Sound Switchbox, Build A (Rowen)(C) Nov 52 Switching Amplifier, Build A (Burbon)(C) Apr 30,(LET)Jun 6,Sep 6 Symmetry Monitor (Rakes)(CC) Jun 66		Feb 72
Sound-Level Limiter (Rakes)(CC) May 64 Spaced-Out Music (Scaduto & O'Brian)(G) Jan 17 Speaker Amplifier (Rakes)(CC) Dec 62 Speakers, Bass-Reflex, Design Your Own (Hoffman)(C) Apr 57 Spectrum Management (Thurber) Aug 38 Spring COMDEX and PC Expo (Splwak)(MW) Nov 2 Steering Circuit (Rakes)(CC) May 64 Sterob Amp (Yacono)(TT) Jul 64 Stroboscope, Solid-State (Campisi)(C) Sep 51,(LET)Nov 6 Surge Protector (Yacono)(TT) May 72 Surge Protector (Yacono)(TT) May 72 Surge Protector (Yacono)(TT) May 72 Surgo Intervences, Super (Thurber) Feb 44,(LET)May 6 Surround-Sound Switchbox, Build A (Rowen)(C) Nov 52 Switching Amplifier, Build A (Burbon)(C) Apr 30,(LET)Jun 6,Sep 6 Symmetry Monitor (Rakes)(CC) Jun 66	Sound-Effects and Reverb Generator,	
Spaced-Out Music (Scaduto & O'Brian)(G) Jan 17 Speaker Amplifier (Rakes)(CC) Dec 62 Speakers, Bass-Reftex. Design Your Own (Hoffman)(C) Apr 57 Spectrum Management (Thurber) Aug 38 Spring COMDEX and PC Expo (Splwak)(MW) Nov 2 Stering Circuit (Rakes)(CC) May 64 Stroboscope, Solid-State (Campisi)(C) Sep 51,(LET)Nov 6 Surge Protector (Yacono)(TT) Jul 35 Surge Protector (Yacono)(TT) May 72 Surgus Sources, Super (Thurber) Feb 44,(LET)May 6 Surround-Sound Switchbox, Build A (Rowen)(C) Nov 52 Switching Amplifier, Build A (Burbon)(C) Apr 30,(LET)Jun 6,Sep 6	Build A (Spiwak)(C)	
Speaker Amplifier (Rakes)(CC) Dec 62 Speakers, Bass-Reflex, Design Your Own (Hoffman)(C) Apr 57 Spectrum Management (Thurber) Aug 38 Spring COMDEX and PC Expo (Splwak)(MW) Nov 2 Steering Circuit (Rakes)(CC) May 64 Stroboscope, Solid-State (Campisi)(C) Sep 51,(LET)Nov 6 Surge Protector (Yacono)(TT) May 72 Surge Protector (Yacono)(TT) May 72 Surgus Sources, Super (Thurber) Feb 44,(LET)May 6 Surround-Sound Switchbox, Build A (Rowen)(C) Nov 52 Switching Amplifier, Build A (Burbon)(C) Apr 30,(LET)Jun 6, Sep 6		-
Speakers, Bass-Reflex. Apr 57 Design Your Own (Hoffman)(C) Apr 57 Spectrum Management (Thurber) Aug 38 Spring COMDEX and PC Expo (Splwak)(MW) Nov 2 Steering Circuit (Rakes)(CC) May 64 Stroboscope, Solid-State (Campis)(C) Sep 51,(LET)Nov 6 Surge Protector (Yacono)(TT) Jul 35 Surge Protector (Yacono)(TT) May 72 Surgus Sources, Super (Thurber) Feb 44,(LET)May 6 Surround-Sound Switchbox, Build A (Rowen)(C) Nov 52 Switching Amplifier, Build A (Burbon)(C) Apr 30,(LET)Jun 6, Sep 6 Symmetry Monitor (Rakes)(CC) Jun 66		
Spectrum Management (Thurber) Aug 38 Spring COMDEX and PC Expo (Splwak)(MW) Nov 2 Steering Circuit (Rakes)(CC) May 64 Stereo Amp (Yacono)(TT) Jul 64 Stroboscope, Solid-State (Campisi)(C) Sep 51,(LET)Nov 6 Subwooters, Design Your Own (Hoffman)(C) Jun 35 Surge Protector (Yacono)(TT) May 72 Surplus Sources, Super (Thurber) Feb 44,(LET)May 6 Surround-Sound Switchbox, Build A (Rowen)(C) Nov 52 Switching Amplifier, Build A (Burbon)(C) Apr 30,(LET)Jun 6,Sep 6 Symmetry Monitor (Rakes)(CC) Jun 66		DOC UZ
Spectrum Management (Thurber) Aug 38 Spring COMDEX and PC Expo (Splwak)(MW) Nov 2 Steering Circuit (Rakes)(CC) May 64 Stereo Amp (Yacono)(TT) Jul 64 Stroboscope, Solid-State (Campisi)(C) Sep 51,(LET)Nov 6 Subwooters, Design Your Own (Hoffman)(C) Jun 35 Surge Protector (Yacono)(TT) May 72 Surplus Sources, Super (Thurber) Feb 44,(LET)May 6 Surround-Sound Switchbox, Build A (Rowen)(C) Nov 52 Switching Amplifier, Build A (Burbon)(C) Apr 30,(LET)Jun 6,Sep 6 Symmetry Monitor (Rakes)(CC) Jun 66	Design Your Own (Hoffman)(C)	Apr 57
Spring COMDEX and PC Expo (Splwak)(MW) Nov 2 Steering Circuit (Rakes)(CC) May 64 Stroboscope, Solid-State (Campisi)(C) Sep 51,(LET)Nov 6 Subwoolers, Design Your Own (Hoffman)(C) Jul 35 Surge Protector (Yacono)(TT) May 76 Surround-Sound Switchbox, Build A (Rowen)(C) Nov 52 Switching Amplifier, Build A (Burbon)(C) Apr 30,(LET)Jun 6, Sep 6 Symmetry Monitor (Rakes)(CC) Jun 66	Spectrum Management (Thurber)	Aug 38
Stereo Amp (Yacono)(TT) Jul 64 Stroboscope, Solid-State (Campisi)(C) Sep 51,(LET)Nov 6 Subwooters, Design Your Own (Hoffman)(C) Jun 35 Surge Protector (Yacono)(TT) May 72 Surplus Sources, Super (Thurber) Feb 44,(LET)May 6 Surround-Sound Switchbox, Build A (Rowen)(C) Nov 52 Switching Amplifier, Build A (Burbon)(C) Apr 30,(LET)Jun 6,Sep 6 Symmetry Monitor (Rakes)(CC) Jun 66	Spring COMDEX and PC Expo (Splwak)(MW)	Nov 2
Stroboscope, Solid-State (CampisI)(C) Sep 51,(LET)Nov 6 Subwooters, Design Your Own (Hoffman)(C) Jun 35 Surge Protector (Yacono)(TT) May 72 Surplus Sources, Super (Thurber) Feb 44,(LET)May 6 Surround-Sound Switchbox, Build A (Rowen)(C) Nov 52 Switching Amplifier, Build A (Burbon)(C) Apr 30,(LET)Jun 6,Sep 6 Symmetry Monitor (Rakes)(CC) Jun 66		
Subwooters, Design Your Own (Hoffman)(C) Jun 35 Surge Protector (Yacono)(TT) May 72 Surplus Sources, Super (Thurber) Feb 44,(LET)May 6 Surround-Sound Switchbox, Build A (Rowen)(C) Nov 52 Switching Amplifier, Build A (Burbon)(C) Apr 30,(LET)Jun 6,Sep 6 Symmetry Monitor (Rakes)(CC) Jun 66	Stereo Amp (Yacono)(TT)	Jul 64
Subwooters, Design Your Own (Hoffman)(C) Jun 35 Surge Protector (Yacono)(TT) May 72 Surplus Sources, Super (Thurber) Feb 44,(LET)May 6 Surround-Sound Switchbox, Build A (Rowen)(C) Nov 52 Switching Amplifier, Build A (Burbon)(C) Apr 30,(LET)Jun 6,Sep 6 Symmetry Monitor (Rakes)(CC) Jun 66	Stroboscope, Solid-State	TINOV 6
Surge Protector (Yacono)(TT) May 72 Surplus Sources, Super (Thurber) Feb 44,(LET)May 6 Surround-Sound Switchbox, Build A (Rowen)(C) Nov 52 Switching Amplifier, Build A (Burbon)(C) Apr 30,(LET)Jun 6,Sep 6 Symmetry Monitor (Rakes)(CC) Jun 66	Subwooters Design Your Own (Hottman)(C)	
Surplus Sources, Super (Thurber) Feb 44,(LET)May 6 Surround-Sound Switchbox, Build A (Rowen)(C) Nov 52 Switching Amplifier, Build A (Burbon)(C) Apr 30,(LET)Jun 6,Sep 6 Symmetry Monitor (Rakes)(CC) Jun 66		
Surround-Sound Switchbox, Build A (Rowen)(C) Nov 52 Switching Amplifier, Build A (Burbon)(C) Apr 30,(LET)Jun 6,Sep 6 Symmetry Monitor (Rakes)(CC) Jun 66		
Switching Amplifier, Build A (Burbon)(C) Apr 30,(LET)Jun 6,Sep 6 Symmetry Monitor (Rakes)(CC) Jun 66		
Symmetry Monitor (Rakes)(CC) Jun 66		
Syduest E2135 Hemovable Hard Unive (HUH) Apr 22		
	Syduest E2135 Hemovable Hard Drive (HOR)	Apr 22

Т

Tape Recorder Switch,		25
Voice-Activated (Spiwak)(C)	Jan	
Tapped Coil (Rakes)(CC)	Dec	62
TELEPHONE Build A		
Caller-ID Computer Interface (Weeder)(C) Telephone Transmitter (Spiwak)(C)	Aug Jan	
Internet Phone (Karagiannis)(NW) Telephone	Feb	20
Circuits (Yacono)(TT)	Nov	64
In-Use Indicator (Yacono)(TT)	Nov	
-in-Use Indicator (Rakes)(CC)	May	
Ring Flasher (Yacono)(TT)	Nov	64
TELEVISION (See also SATELLITE TV, VIDEO Panasonic CT-27SF31S 27-Inch))	
Color TV (Booth)(PTR)	Feb	
Television and Radio Interference (Carr)(HR)	Mar	74
TEST EQUIPMENT		
Build A		
Capacitance Meter Adapter (Spiwak)(C)	Nov	
Delayed Sweep Adapter (Campisi)(C)	Oct	
Four-Mode Counter (Pepper)(C)	Mar	56
Solid-State Stroboscope		
(Campisi)(C) Sep 51,(LI	Feb	20
Wireless DC Volt Probe (Campisi)(C)	Peo	33
Build An Active High-Impedance Probe (Campisi)(C) Nov	41
Auto-Ranging Capacitance		
Meter (Gotchall)(C) Jan 54,(LET)Mar Inductance Meter Adapter (Spiwak)(C)	16,Ju Nov	n 6 50

Build The Easyscope (Brown)(C) Learning About Simple	Nov 33
Function Generators (Johnson)	Nov 57
Pyrometers for the Test Bench (Siuru	
Shop Equipment (Yacono)(TT)	Mar 66
Wavetek DM78A DMM (HOH)	Jan 28
Temperature Sensor (Rakes)(CC)	May 64
That's Entertainment (Laron)(ED)	Jul 4
Theremin-on-a-Chip (Yacono)(TT)	Aug 64
Thermometer, LED (Sheets & Graf)(C)	Jul 45
Apr 6 Jul 6 Oct 6	52,Feb 67,Mar 66 52,May 72,Jun 62 4,Aug 64,Sep 66 54,Nov 64,Dec 54 Jul 64
And Another Winner Another Winner!	pr 62,(LET)Jul 6
Automotive Fun	Jan 62
Block Diagrams and Readers' Reque	sts Dec 54
Circuits Revisited	May 72
Jose Wins Again	Oct 64 p 66.(LET)Dec 6
Looking Back Se More from Nick	Aug 64
Shop Equipment	Mar 66
Telephone Circuits	Nov 64
Weather Circuits	Feb 67 Jun 62
Workbench Circuits	
Three-Tone Generator (Yacono)(TT)	Jul 64
Time of Change, A (Laron)(ED)	Feb 3
Timing is Everything (Rakes)(CC)	Sep 57
Toroidal Transformers, All About (Hansen)	May 53
Toshiba Integrated Multimedia Monitor (Scaduto & O'Brian)(G)	Sep 27
Total Recall Voice Recorder (HOR)	Oct 8
Touch-Operated Switch (Rakes)(CC)	Apr 65
Touch/Infrared Switches (Yacono)(TT)	Oct 64
Toy Trains (Eichenberg)	Sep 45
Traffic-Information Systems (Siuru)	Jan 49
Trains, Toy (Eichenberg)	Sep 45
Transceiver Switch (Rakes)(CC)	Jun 66
Transmitter, Vacuum-Tube (Lisle)(C)	Feb 31
Treble-Boost Circuit (Yacono)(TT)	Apr 62
True or False (Laron)(ED)	Mar 3
Trying Out the 1930's Ham Receiver (Ellis)(AR)	Apr 26
Tunable Dual Coil (Rakes)(CC)	Nov 73
Tunable Single Coil (Rakes)(CC)	Nov 73
Turbidimeter (Yacono)(TT)	Apr 62
TV. Panasonic CT-27SF32S	
27-Inch (Booth)(PTR)	Feb 24
Twin-Lead Antennas (Carr)(HR)	Aug 56
Two Large Sites (Karagiannis)(NW)	Jul 14

U

U.S. Coast Guard Communications (Saxon)(SS	5) Jul 72
Ultrasonic Motion Detector, Build A (Reis)(C)	Mar 52
Undercover Scanner Antenna, Build An (Somers)(C)	Aug 34
Uniden	
BC-9000XLT Scanner (Saxon)(SS)	Jul 72
BC60XLT Handheid Scanner (Saxon)(SS) BCT-10 Integrated Scanner/Highway	Aug 60
Information System (Saxon)(SS)	Jun 25
SQ590 Satellite IRD (Scaduto & O'Brian)(G)	Jui 23
Uninterruptible Power Supply,	
APC Back-UPS PRO 650 (Booth)(PTR)	Oct 24
Unlock-Too, Build The (Friedman)(C)	Sep 39
Up/Down Light Sequencer (Rakes)(CC)	Aug 12
Updating an Ancient Technique (Laron)(ED)	Jun 4
Upgrading to Windows 95 (Spiwak)(MW)	Feb 12
Using Digital Panel Meters (Stiles)	Oct 39
Using the Current Difference Amplifier (Carr)	Jui 49
USSB DSS Programming (Scaduto & O'Brian)(G) Jan 12

V

Vacuum-Tube Transmitter, Build A (Lisle)(C)	Feb 31
Valve Control (Rakes)(CC)	Jui 69
Variable Capacitors (Carr)(HR)	Apr 70
VCR Hitachi VT-FX613A (Booth)(PTR)	Dec 16
RCA VR678HF Commercial Advance (Booth)(PTR) (Scaduto & O'Brian)(G)	Mar 34 Mar 5
Venture Manufacturing Skylighter Dish Actuator (Scaduto & O'Brian)(G)	Jul 34
Versatile DTMF Tone Pad (LET)	Aug 6
Versatile Power Supply (May)(LET)	Jul 6
VIDEO (See also CAMCORDER, SATELLI	TE TV,
TELEVISION, VCR) 3-D Video (Mallon)	Jul 37

Gold Disk Video Director Home V1.0 (Scaduto & O'Brian)(G) Suite V2.5 (Scaduto & O'Brian)(G)	Mar 10 Mar 10
Voice-Chip Encoder (Rakes)(CC)	Mar 69
Vintage Radio, Restoring A (Robertson) Feb 56,(I	LET)Jun 6
Virtual Reality on the Web (Karaglannis)(NW)	May 12
Voice -Activated Tape Recorder Switch (Spiwak)(E-Mail (Karagiannis)(NW) Recorder: Total Recall (HOR) -Stress Analyzer, Build A (Panosh)(C)	C) Jan 35 Jun 23 Oct 8 Mar 41
Voltage Window (Rakes)(CC)	Oct 68

W

Wailing Witch (Rakes)(CC)	Feb 27
Watch Your Intervals (Jensen)(DX)	Feb 70
Wavetek DM78A DMM (HOR)	Jan 28
We Hear from the Readers (Ellis)(AR)	May 61
WEATHER Oregon Scientific Personal Weather Station Alarm Clock (Scaduto & O'Brian)(G) Weather Circuits (Yacono)(TT)	Nov 30 Feb 67
Web Authoring Tools (Holtzman)(CB)	Nov 68
Web Broadcasting (Karagiannis)(NW)	Jan 24
Wind Vane (Yacono)(TT)	Feb 67
Windows 95, Upgrading to (Spiwak)(MW)	Feb 12
WinHEC '96 and Great Software for Kids (Spiwak)(MW)	Sep 14
Wireless DC Volt Probe, Build A (Campisi)(C)	Feb 33
Workbench Circuits (Yacono)(TT)	Jun 62
WWVHThe "Other" Time Standard (Jensen)(DX)	Nov 81
Z	

Zener-Diode Simulator (Yacono)(TT)

```
Mar 66
```

MULTIMEDIA on the PC

MULTIMEDIA on the PC!

What is Multimedia? What can it do for you? It can do lots of nice things! This 184-page book helps you create your own multimedia presentation.

Multimedia applications by people like you can revolutionize educational and business applications as well as bring more FUN, FUN, FUN into your leisure computer activities.

Mail coupon to:

Electronics Technology Today, Inc. P.O. Box 240 Massapegua Park, NY 11762-0240

Please send me my copy of *Multiomedia on the PC* (PCP120). I enclose a check or money order for **\$18.95** to cover the book's cost and shipping-and-handling expenses. NY state resident must add local sales tax.

Name

ľ

I

Address____

City _____ State ____ Zip_

All orders must be paid in U.S. funds only. Sorry, no orders accepted outside of USA and Canada. Please allow 6-8 weeks for delivery. MA02

Think TANK

Semiconductors and a Look Back

This month I'd like to start discussing components that boosted the electronics revolution like no other: semiconductors. Semiconductors have provided a light-weight, low-power, lowheat, small-scale, inexpensive solution to building circuits that have replaced tube technology in all but a few very specialized applications.

As their name implies, semiconductors aren't quite insulators of conductors. They can be made to conduct very well, but only under the right conditions. get them flowing. When current does flow through such a material, it typically damages it.

Man-made semiconductors are based mainly on two materials: silicon and germanium. However, silicon is more popular because it's stable over a wider temperature range. They both have four outer electrons, which makes them "tetravalent" materials, and they're poor as either insulators or conductors. But these materials only form the base or substrate used in a semi-

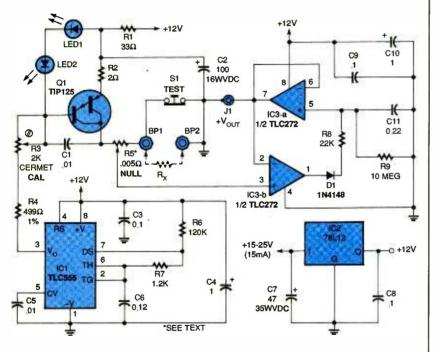


Fig. 1. Add this to your DMM to measure ultra-low resistance. But don't use it on reactive circuits.

What distinguishes them from insulators and conductors is their atomic structure.

A conductor typically has close to eight electrons in its outer or "valence" shell. Eight being the maximum number of electrons an atom can have in a shell, the electrons are only loosely held in place, so it takes only a little nudge to make them migrate through the material.

Insulators classically have less than four outer electrons. The atoms are covetous of their few outer elec-58 trons and it would take guite a jolt to conductor material. Impurities called "dopants" are added to a substrate to alter its characteristics, transforming it into a semiconductor.

Common dopants have either five outer electrons (making it a "pentavalent" material) or three outer electrons (making it a "trivalent" material). When a substrate and dopant combine, they share their outer electrons. When a tetravalent substrate is doped with a pentavalent dopant, each pair of atoms has one more electron than it needs. A semiconductor with extra electrons is called an n-type ("n" for "negative")

AmericanRadioHistory Com

BY JOHN J. YACONO TECHNICAL EDITOR WINDOWS MAGAZINE

material. The dopant is called a "charge donor" because it donates the characteristic charge to the material. The substrate is called the "charge acceptor."

The extra electrons in an n-type material are more easily coaxed to roam around than they would be in the unmodified substrate. Until next time, I'll leave you with a couple of intriguing questions: What materials would comprise a "p-type" semicondutor? If it doesn't have extra electrons, what would it have a surplus of? If a current flows through a p-type material, what would actually move? Now, let's turn to the letters.

MILLIOHM ADAPTER REVISITED

I have to comment on the "Milliohm Adapter" project shown in *Think Tank* in the March 1996 issue of **Popular Electronics**. Mr. Yacono neglected to mention a major source of error: inductance.

The 100-Hz chopper circuit shown to help measure low resistance (see Fig. 1) will yield inaccurate readings if there is any inductance in the circuit. You might even get a surprising shock if you tried to measure the primary winding resistance of an automotive ignition coil and got too close to the output wire.

The Milliohm Adapter should not be used on inductors, transformer windings, solenoids, electric motor windings, or even long pieces of wire over 15 feet. Usefulness of the circuit is restricted to measuring low-inductance items such as non-inductive resistors, heating elements (cold resistance), and contact resistance.

Chopper circuits were used for measuring resistance in some of the early digital multimeters in the '70s. They quickly gained a bad reputation because users could not trust the readings. To measure DC resistance and ignore any inductance or capacitance in a circuit, a DC current must be used and a DC voltage measured (or vice versa).

I have been reading your magazine

for 30 years and I look forward to 30 more (at least).

-Ernie Worley, San Jose, CA

Absolutely right. High-frequency signals cannot be used to measure resistance in circuits containing reactive components. I took it for granted when presenting the circuit, but really should have pointed it out for our beginning experimenters.

Thanks for being such an avid **PE** reader.

SURGE OF INTEREST

Regarding "Surging Ahead," on page 73 of the May 1996 issue, you say that a failure of MOV2 (shown here in Fig. 2) would compromise the grounding system of the house wiring. I presume you refer to the MOV shorting on account of a surge.

I would like to say that in the unlikely event that a sufficient surge across the ground wire and neutral wire would, perhaps, cause a short, it would merely result in an additional path to ground and in no way be dangerous. The ground circuit, completed by conduit or a grounding conductor, is connected to the neutral in the distribution panel (breaker box) and therefore would merely provide two paths for any fault current.

The purpose for the grounding wire is to prevent a short in the device that is plugged in from causing the metal enclosure of that device, such as a drill, skill saw, router or whatever, from raising its voltage level above ground. That could cause a shock to the user.

This has been largely changed in recent years by making the tools double insulated and then using a two conductor cord.

-Dwight Eggleston, Hendersonville, NC

I half agree. Having the MOV short is not a danger by itself, but it does compromise the grounding system. According to the National Electrical Code, ground and neutral should only be connected together at the junction box. That way there's no return current flowing through the uninsulated ground wires, which is somewhat unsafe.

Also, the return current would raise the voltage of the ground points slightly. (If you check the outlets in your home, you'll probably be surprised to find there's a potential difference between the neutral and ground circuits caused by the return current and the resistance

along the neutral path.) Pulling up the ground circuit this way would also pull up grounded device cabinets, also unsafe.

Also, when a house is wired correctly, if a device shorts to ground the current must flow all the way back to the junction box before proceeding along the neutral lines through a building. That setup increases the likelihood of tripping a breaker before much damage is done.

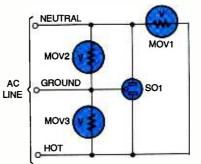


Fig. 2. If MOV2 shorts to ground, it could tie the neutral and ground lines, violating the National Electrical Code.

CORRECTED CORRECTIONS

I just read the Think Tank corrections (for April 1996), printed in the Letters section of the July 1996 Popular Electronics. While making these corrections to my copy of the April issue, I noticed another error in Fig. 2 of that month. Pin 7 of U7 (an LM384) is shown connected to ground through C5 (4.7 µF). I don't have a data sheet for the LM384 but I looked up the replacement for it in the ECG. NTE, and SK Semiconductor Replacement Guides, and all three show pin 7 as ground. As printed there is no DC current path from U7 to ground. I wonder if C5 should be connected to pin 1, which is marked in the Replacement Guides as "bypass". Also, pins 3, 4, 5, 10, 11, and 12 are shown as "ground (for heatsink)."

I also have a suggestion, which applies to both Figs. 2 and 3 from April. The parts count could reduced by using 1458 dual op-amp ICs instead of the 741 single op-amp. Perhaps even better than the 1458 would be a low-noise dual op-amp such as the 4558 or NE5532. Both have the same pin connections as the 1458. The 4558 has probably been used more than any other IC by manufacturers of guitar amplifiers.

-Bill Stiles, Hillsboro, MO

I don't have the original art for the circuit, but I'll bet you're right on the money. Thanks for the correction and good tips on the ICs.

MORE POWER, SCOTTIE

It was interesting to see Mr. Billy R. Pogue's circuit for powering batterytype tubes such as the 01A (see Fig. 2, page 74, March 1993). I have found that the inrush current into a cold tube filament is so high (because the cold resistance is only one-tenth of the hot resistance) that voltage regulators such as he used conveniently self-protect and shut down! You can't get there from here.

What I finally ended up doing to power the six type-01A tubes in a gift Atwater-Kent Model 35 was to use a Zener diode to set the base potential of a hefty (2N5302) series-pass transistor to deliver a regulated 5.5-volts DC at 1.5 amps (see Fig. 3). There is no overload protection for the transistor, as the 2N5302 can handle it for the short warm-up period. Make sure to heatsink Q1.

I decided to also use more filtering than Mr. Pogue. I kept improving my filter until it was just as clean as storage-battery operation, and I ended up with almost 22,000- μ F ahead of the regulator and 42,500- μ F behind it. The critical element in getting rid of the last bit of hum was to split the filter after the bridge rectifier in half, and use a series 0.33-ohm resistor for RC filtering. Luckily, at the low voltages involved, the capacitors are not too big to chassis-mount!

One note of warning to the neophyte: Because these old sets used a rheostat in the filament circuit to control the gain of the set, the current drawn by the filaments is not constant. If you burn out a tube while using an unregulated power source for filament voltage, you will probably burn out additional tubes as the voltage soars. Some sets had either multiple rheostats, or ran some tubes at full voltage. What you have to look out for there is that as you turn down one tube filament (decreasing the current drawn by the set) the voltage on the other tubes will go up! -Bill Thomas, Warner Robins, GA

I've shorted out supplies based on the 78xx family, and while they do shut down, they come back again immediately. So Mr. Pogue's circuit will probably work just fine.

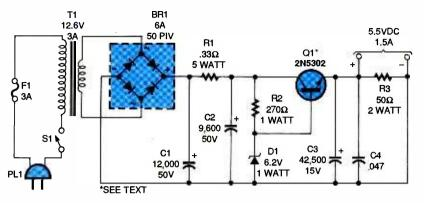


Fig. 3. This antique-radio power supply has filtering sufficent enough to make it as stable as a car battery.

That aside, your circuit is very nice and should work quite well. Thanks for the submission.

FET PROJECT

The JFET tester in the February 1993 issue (see Fig. 5, page 90 of that month) by C. Daykin will work, if you reverse diode D2 for P-channel FETs. although it appears to be designed as a go/no-go gauge for JFETs! A good tester every experimenter should have.

I enjoy experimenting with FETs, particularly power FETs, and needed a more comprehensive tester. I built one (see Fig. 4) primarily to select FETs for a motor-control circuit that must handle many amperes. The simple tester will test any FET, whether it is a JFET, CMOS, or enhanced-CMOS component. It requires only one power supply and a DPDT slide switch to test for either P-channel or N-channel. By measuring input voltages versus output voltages, graphs can be generated to check against a manufacturer's spec sheets.

The source diode in the schematic by C. Daykin will not provide enough reverse voltage to turn off most FETs. A check with spec sheets will show pinch-off voltages as high as 4 volts. I used 5.1 volt-Zeners in the source because this exceeds any pinch-off voltage, and, connected as shown, two Zeners provide bias for either N-channel or P-channel without operator selection.

In operation, either a P-channel or N-channel FET can be plugged in and tested by selecting the proper polarity with the power switch. With the control potentiometer (R2) at ground potential, the FET under test will conduct until

LED will not turn on at this point because of the low current. This pinchoff voltage can be read at the top of resistor R4 with a high-impedance voltmeter. Increasing the potentiometer will decrease the pinch-off voltage until the FET conducts and an LED turns on. The LEDs give a rough indication of conduction. A more accurate reading is obtained by monitoring the voltage drop across the drain resistor.

For a quick go/no-go FET check, the switch (S2) across the Zeners can be closed. The associated LED should light, and go out when the switch is opened. If not, the FET is bad or connected wrong, or the selector switch is set for the wrong-polarity FET.

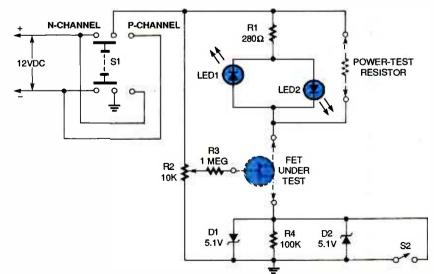
Enhanced FETs do not conduct until there is a positive voltage on the gate for N-channel, or negative for P-channel, and the reverse bias provided by the Zeners is not desirable. The Zeners are effectively removed from the circuit by a switch to provide proper voltages

for enhancement tests. Some enhancement FETs, particularly power types, will start to turn on (reach threshold) at approximately 4 volts at the gate, but are not on completely until about 8 or 9 volts

Power FETs of the enhancement type can conduct a lot of current and neither the Zeners or the LEDs will provide enough current-carrying capacity for power test. To determine if the FET is good or bad, a power test may not be necessary. However, to test for power ratings, a power resistor of the proper capacity must be connected between the drain and the power source where indicated, and an adequate heat sink provided for the FET. The LEDs must be switched out of the circuit. It is important to remember the FET will be in the linear mode during most of the test potentiometer's range, so a power test should be done as quickly as possible.

The 1-megohm resistor (R3) at the gate connection is protection for the potentiometer, should a unit under test short, and provides current limiting for the protection diodes in the gate of CMOS FETs. Resistor R4 (across the Zeners) provides just enough resistance to enable measuring pinch-off voltage and does not significantly affect the test. It also provides some static protection when testing CMOS transistors.

A 9-volt battery could be used to power the circuit, except in the case of power FETs. Twelve volts was chosen for the tester to compensate for the continued on page 63



60 the pinch-off voltage is reached. The | Fig. 4. This Tester is good for all kinds of FETs and even tests power output.

HAM RAdio

High-Band Antennas

he VHF/UHF ham bands are under "attack and snatch," and they will be for quite some time in the future. Various commercial and personal radio services are expanding at an exponential rate, and that imposes tremendous pressure on the limited radio-spectrum space that is currently available to hams. There are only so many frequencies. Some modern communications modes are able to make more efficient use of the spectrum, but even they have a limit. And when the bands are filled to over capacity, someone has to lose. Guess who that might be: Hams.




Fig. 1. These "rubber ducky" portable antennas are snappy add-ons to hand-held rigs.

The issue of spectrum-space assignment is determined by partly political and partly economic reasons. When a large company wants space, it may only have to "grease" the right political palms (make contributions to the right political campaigns), and they own a bevy of congressional representatives and senators. Some bands are protected for use by international treaty, but those are under review in 1997.




Fig. 2. Magnet-mount mobile antennas like this one grab the metal surface of your car's roof or trunk. Interconnecting coax-cable is usually long enough for most sedan models.

Several things can be done to offset the big bucks. First, monitor the situation and make sure that any political problems are answered with letters to congressional representatives (not all of them are bought), and to the Federal Communications Commission (1919 M Street NW, Washington, DC, 20036). One letter is one vote, so get all your buddies to write.

Another action you can take is to join and support the American Radio Relay League (225 Main Street, Newington, CT, 06111, or via e-mail at hq@arrl.org). You will hear a lot of grumbling about ARRL, but guess what? They are the only game in town that protects your valuable frequencies. If you don't like the way ARRL does some things, then join them and make your views known (after all, it's a membership organization and nonmembers have no standing to effect change).

The other thing you can do is to encourage the use of the VHF/UHF bands and use them yourself. After all, one of the principal arguments used in BY JOSEPH J. CARR, K4IPV

favor of reassigning spectrum space is the lack-of-use argument. If a ham band is not being used to a high percentage of its capacity, then it's a likely target of commercial interests who want to take it, or part of it, for their own use. At one time, many (if not most) executives and engineers in commercial communications organizations were amateur-radio operators themselves, but that is no longer true. Today's big-buck bigwigs are super salesmen, not engineers and scientists. Dollars, not amateur radio, come first.

Keep in mind the no-code technician license. School children and senior groups are fertile ground for new hams and they will help get some increased activity on VHF/UHF bands.

So now, in order to do my part for VHF/UHF bands, I am going to discuss antennas for those bands in this month's and future columns.




Fig. 3. A hand-made. ground-plane antenno costs only pennies to build.

6-METERS AND UP

Some antennas for VHF/UHF are special designs, but most are little more than adaptations of lower-band 61

TABLE 1

Frequency	Radiator	Radial	L (Regular	Coax) L (Foam Coax)
(MHz)	(Inches)			
50	147.6	59	40	47
144	51	20.5	13.5	16
220	33.5	13.4	9	10.4

antennas. Indeed, some are the same antennas. Many years ago, a friend, now-deceased, and I went to the Red Cross Chapter House in Fairfax, VA to operate our radio club station (W4PAY). The station had several operating positions on HF and 2meters. I accidentally connected the 80-10 meter trap dipole to the 2-meter Gonset Communicator III used for 2meters. We received outstanding signal reports, while operating for a couple hours. VSWR was "within normal limits" (*i.e.* under 2:1) at every frequency we selected.

Okay, so how does such a thing happen? Well, it seems that an 80- to 10-meter trap dipole is on the order of 120-feet long, making each half of the dipole about 60-feet long. Half wavelength on 2-meters is around 3.4 feet. That means that 17- to 18-half-wavelength, 2-meter dipoles can be fit into the length occupied by each half of the HF dipole. Sound familiar? The 80- to 10-meter trap dipole was acting as a pair of back-to-back longwire antennas, each with a length of 17 to 18 half wavelengths! If you check some of the standard antenna references, you will discover that such an antenna has more gain than a moderate size beam antenna. A gain of 10-12 dB was deduced off-the-chart from Bill Orr's Radio Handbook.

If you operate on the HF bands, and use a wire antenna or vertical, then you might want to check the VSWR on the VHF/UHF band of your choice. Using a device such as a MFJ SWR Analyzer is a better check than you rig's VSWR meter and, ultimately, the MFJ unit will eliminate more QRM to the rest of us.

Figure 1 shows a small collection of VHF/UHF antennas for portable rigs. Handheld units were once quite rare and quite expensive, but today they are very common and reduced in price. The antennas shown here are variations on the "rubber ducky" theme. They are flexible, so they should be able to survive the rigors of portable operation.

The antenna shown in Fig. 2 is a

magnetic-mount VHF/UHF antenna that is not dissimilar to cellular-telephone antennas. It is not permanently affixed to the car, but rather sits on the roof or trunk lid with a strong-grabbing magnet in its base. This antenna can be used for several different reasons. One is to make temporary use of the vehicle. A couple times in my life I've rented cars for a trip, and used a handheld 2meter rig and a mag-mount antenna to temporarily make the rental car into a mobile rig. Apartment dwellers can affix a mag-mount antenna to the top of a window air conditioner for clandestine transmissions where antennas are not allowed.

The base station antenna shown in Fig. 3 is a variation on the "ground plane" antenna. It uses quarter-wave-

length radials, and a longer radiator. Depending on the particular design, the radiator can be half wavelength ($\lambda/2$), five-eighths wavelength ($5\lambda/8$) or threequarter wavelength ($3\lambda/4$). Each of these antennas has its own impedancematching system, so they are not universally interchangeable. However, if you buy a commercial product instead of building an antenna like the one shown in Fig. 3, then the impedance matching issue is a moot point.

ANTENNA PROJECT

The ${}^{5/_8}$ -wavelength, ground-plane antenna is a relatively easy way to obtain a dB or two of gain, and omnidirectional coverage at a cheap price. The antenna also has the easiest impedance-matching requirements. Figure 4 illustrates the basic design. The ${}^{5/_8}$ -wavelength radiator element can be made of aluminum tubing, wire, brazing rod, or the type of cylindrical brass stock sold in hobbyist stores. If you use a small-diameter brass rod, then select one that will fit over the cen-

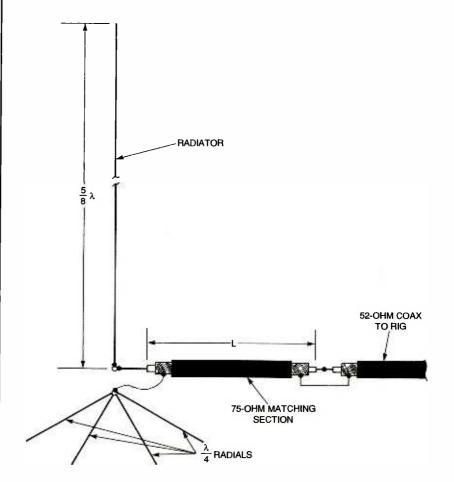
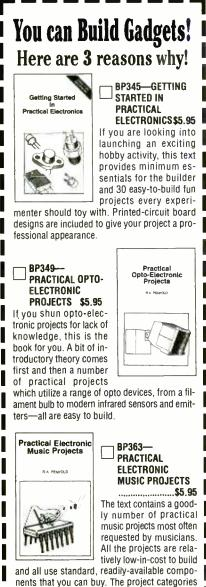


Fig. 4. You can build a 5_{18} -wavelength vertical antenna like this one tonight. See text for all the details.



If you are looking into launching an exciting hobby activity, this text provides minimum essentials for the builder and 30 easy-to-build fun

designs are included to give your project a pro-



which utilize a range of opto devices, from a filament bulb to modern infrared sensors and emit-

> MUSIC PROJECTS\$5.95 The text contains a goodly number of practical

and all use standard, readily-available components that you can buy. The project categories are guitar, general music and MIDI.

Mail to: Electronic Technology Today, Inc. P.O. Box 240 Massapequa Park, NY 11762-0240

Shipping Charges in USA & Canada

omphing onargos in ook a canada
\$0.01 to \$5.00\$2.00 \$30.01 to \$40.00\$6.00
\$5.01 to \$10.00\$3.00 \$40.01 to \$50.00\$7.00
\$10.01 to \$20.00\$4.00 \$50.01 and above\$8.50
\$20.01 to \$30.00\$5.00
Sorry, no orders accepted outside of USA and
Canada. All payments must be in U.S. funds Only.
Number of books ordered.
Total price of books \$
Shipping (see chart) \$
Subtotal\$
Sales Tax (NYS only) \$
Total enclosed\$
Name
Address
CityStateZIP
,
Please allow 6-8 weeks for delivery.

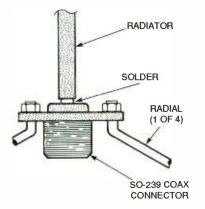


Fig. 5. Here are the base-connector details for the vertical antenna shown in Fig. 4. Only one of the four radials is detailed.

ter conductor pin on an SO-239 chassis-mount coaxial connector. It is an easy way to build that type of antenna (see Fig. 5). Make sure that the four radials are each one-quarter wavelength long.

The lengths for the radiator element, the radials, and the quarter-wavelength impedance-matching section are shown in Table 1. These antennas are relatively easy to build and adjust. Both initial adjustment and experimenting are made easier, if you have a VSWR analyzer.

That's all for now. Feel free to keep in touch. I can be reached by snail mail at P.O. Box 1099, Falls Church, VA 22041. Or, if you prefer, you can send me email at carrij@aol.com.

THINK TANK


(continued from page 60)

5.1-volt drop in the Zeners, and because I have a reliable 0- to 12-volt, 1-ampere supply at the bench. Above 1-ampere, the tester connects to a 12volt car battery.

-Thornton E. Benson, Benson, AZ

That's a pretty thorough test fixture. A switch to break the circuit through the LEDs for power tests would be a good addition.

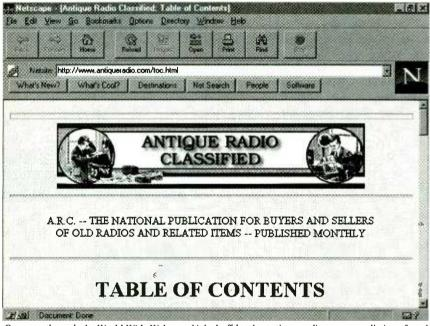
Well, this month's column has come to an end. If you'd like to participate in an upcoming issue, send your schematics and explanations to: Think Tank, Popular Electronics, 500 Bi-County Blvd., Farmingdale, NY 11735. For each circuit that appears, you'll receive a book from our library. Send in enough circuits to fill a column, and you'll receive a kit and MCLC1010, too.



Antique Radio

Antique Radio on the Web

ast month we spent some time talking about antique-radio-oriented newsgroups and mailing lists on the Internet. But we ran out of space before we could even touch on the amazing array of information awaiting the antique-radio hobbyist on the World-Wide Web. profit organizations; and individuals like you and me. They are being used to communicate every conceivable kind of information. TV networks promote new shows, manufacturers promote new products, and hardware and software manufacturers provide customer service and make available



Our tour through the World-Wide Web was kicked off by the antique-radio resources listings found on Antique Radio Classified's Web page.

WWW BASICS

What is the World-Wide Web? Well, loosely speaking, it is a facility for delivering multimedia information (text, pictures, video, and sounds) to your computer. That information is handled by specialized computers, called web servers, which are located all over the world and linked via the Internet. It is delivered to you via documents, known as web pages, which are found at locations called web sites. The pictures, sounds, and text on those "pages" are stored as digital files that you can, if you wish, download to your computer and store on a hard or floppy disk.

Web sites are being put up by corporations and businesses of all sizes; 64 museums, schools, and other nonupdated drivers and patches. I've even come across an international "marriage bureau" with thumbnail photos and bios of women from every part of the world seeking American husbands.

And here's the interesting thing: As of now, at least, access to the Web is so inexpensive and easy that individuals are on practically the same par as large corporations. All you need are some moderate programming skills, access to a scanner to digitize photographs, and a little good taste, and you can put up a page of your own that rivals that of a major corporation like General Motors.

What kinds of things do individuals put on the Web? Well, everything and anything. But hobby interests are very big, especially the sharing of informaBY MARC ELLIS

tion and the posting of "brag" photos. But we'll get to that!


Another important feature of a Web document is the fact that it can incorporate *hypertext*. Words or phrases in hypertext are linked, by the author, to related parts of the document or even to other related Web sites. The hypertext word or phrase might be underlined and/or appear in a different color from the rest of the text. The reader just clicks on the hypertext with a mouse to jump to the linked material.

For example, on your Web site, you might have some text comparing two Philco receiver models. Elsewhere on your site, you have an illustrated catalog of holdings that includes pictures of both models. You link each of the Philco model numbers in your text to the appropriate picture. The person reading the text will then be able to click on either of the model numbers to see a picture of the set. If you don't have an appropriate picture on your site, you can put in a link to another site where the set is illustrated, perhaps that of another collector or a museum.

Access to the sites on the World-Wide Web is via a piece of software called a *Web browser*. One of the most well-known of those is *Netscape*, although there are others in common use, such as Microsoft's *Explorer*. A browser gives you the means to connect with a Web site of interest, which you accomplish by keying in the URL (Uniform Resource Locator) address that uniquely identifies the site.

Browsers also contain software elements that allow you to view the photographs and videos, and/or listen to sounds that might be included with the text you are reading.

You might be wondering how you can identify Web sites of interest without knowing their URLs. Most Web browsers incorporate access to one or more *search engines* that allow you to find sites by entering key words or phrases (for example: "antique radio," "radio parts," "broadcasting," etc.) The browsers will then



The Phil's old Radios Web site has a sophisticated and attractive design.

scan all Web sites in their databases to find the ones that contain your key words. The results will be presented to you as a list of sites, each with a brief description. Just click on the one you want to visit!

WEB ANTIQUE-RADIO RESOURCES

Someone once compared the World-Wide Web to a lake 1000 miles across and $1_{/a}$ -inch deep. In a way, that's a pretty apt comparison. There is a truly amazing amount of information out there-and quite a lot of it could be characterized as unreliable or shallow.

It is so easy and inexpensive to "publish" something on the Web that quite a bit of information is presented without benefit of thorough research or editorial filter. Beware, especially, of private Web pages authored by people whom you don't know-especially if you are a new hobbyist. A lot of misinformation and personal bias is being published in the name of truth!

Yet, at the same time, there is so much good and useful stuff out there that one would have to say that the Web is an indispensable tool for today's active hobbyist. Browse and enjoy, but keep your guard up!

Over the past couple of days, I've "surfed" many of the antique-radio pages on the Web, trying to come up with a structure for introducing the available resource to readers of this column. Time after time, I found myself | The Antique Radio Collector is a unique online magazine.

returning to the Web site of Antique Radio Classified (ARC) magazine. As most of you know, that well-known publication is a major marketplace for the buying and selling of antique-radio items. If you are new to the Web, I would recommend the site as a very good place to get started. The URL for connecting to ARC is http://www.antigueradio.com/.


At that site, you'll find articles from current and past issues, a picture gallery of antique radios, and much material of interest. But I want to call

your attention to the extensive compilation of links to other antique-radio Web sites. To see them, just click on Radio on the Web on the Table of Contents page.

As this is being written, the compilation contains almost 75 hypertext site listings; you can visit any site by clicking on its name. The sites are divided into the following categories: Clubs/Museums, Collections and Individuals. Resources, Publications, For Sale/Services/Etc., and Other Sites.

Browsing through the Clubs/Museums category, I noted that The Antique Radio Wireless Association, in addition to basic information on the club, was offering complete information on its big annual conference in Rochester, New York, The Bellingham Antique Radio Museum caught my interest with its chronologies of the development of radio and radio broadcasting. The California Historical Radio Society was presenting a very useful array of restoration tips.

Moving down to Collections and Individuals. I browsed through the Classic Radio Gallery, which showcases the extensive collection of Merrill Mabbs. Then I looked at a couple of special-interest sites: Eric Braun's Wireless Postcard Page and Mr. Transistor (of London, England). On both of those pages, the proprietors show interesting examples from their collections, share their expertise, and continued on page 67



Computer Bits

Coming Trends

BY JEFF HOLTZMAN

This is the first issue of the year. In honor thereof, I want to discuss some of the biggest issues confronting the computer industry, and give my totally personally biased prognostications about what's coming up. The issues fall into four categories: hardware, networking and Internetworking, applications and utilities, and business.

HARDWARE

The biggest hardware *thing* to happen to the computer industry in a decade was not the advent of the Pentium, nor CD-ROM discs, nor cheap GB-size hard drives. The biggest thing was the availability in 1996 of cheap, abundant semiconductor memory. Prices are currently hovering around \$120 for 16 MB. That means you can put 64 MB of RAM in a PC for about \$500; and there's no reason not to. Pricing is still dropping, so when you read this column you should be able to do much better.

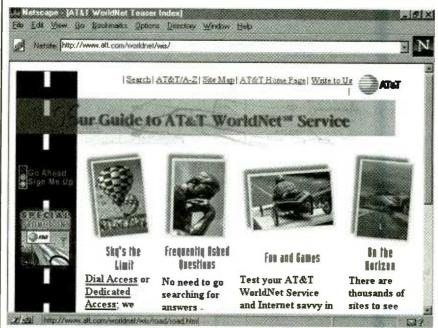
That in turn means there's a whole new set of rules, as far as the kinds of operating systems we can run, the applications we can use, and the data we can manipulate. If we had memory this cheap back in 1987, when IBM and Microsoft introduced OS/2, we might all be running OS/2 today. Running several huge applications on a 64-MB-equipped machine is not only possible, but painless. Doing multimedia kinds of things (audio and video) is infinitely more pleasurable.

One upcoming hardware trend to look forward to is USB (Universal Serial Bus). USB is a standard that promises to make installing computer peripherals literally as easy as snapping in a telephone extension. USB provides a high-speed bus that current peripherals (mouse, keyboard, CD) can use, as well as a newly emerging category of what we traditionally think of as consumer-electronics devices, including things like audio systems, video systems, and digital snapshot cameras.

The biggest question is digital video disc (DVD) technology—will it or won't it
 succeed? CD-ROM technology is basi-

cally maxed out; we're already seeing multi-CD applications and databases. The computer industry already needs something like DVD, and if the entertainment industry doesn't take its foot off the brake, the computer industry will do something on its own.

What the entertainment industry doesn't realize is that no matter what copyright and encryption schemes it comes up with, hackers will inevitably find ways to crack them. If the entertainment industry was *smart*, it would tiresome. Interrupted file transfers and servers that suddenly drop off-line are even more so. Home users may or may not find that acceptable, but business users absolutely will not. What will happen then is that the industry will segment into layers providing various tradeoffs among reliability of service, cost, and some kinds of value-adding features such as tech support. There is little doubt that the big telecom companies (AT&T, MCI, and Sprint) are going to eat the vast majority of the small



Will large Telcom companies like AT&T dominate the ranks of Internet providers in the coming days? It looks possible.

find ways to add value to the non-copyable portions of these products, such as the packaging. For example, most people I talk with who are old enough to have any sizable investment in vinyl LPs have little love for audio-CD packaging. We wouldn't want to give up the totally superior signal quality of CDs, but we nonetheless miss album-cover art and liner notes.

NETWORKING

Internet this, Internet that. What a bore. Delayed and failed log-ins are becoming more and more frequent and ISPs (Internet Service Providers) for lunch. Whatever else you do, don't sign any long-term agreements for Internet services.

Then there's electronic commerce, that is, buying and selling products and services via the Internet. Already you can buy everything from music to software to stocks and bonds, and the trend is only going to increase. Perhaps we can look forward to the day when all purchases are made this way, totally eliminating the need for cost-inflating middle-men. In the process, we may create yet another dependent segment of society. I wonder, how would we deal with that?

SOFTWARE

The major issue here is that of monolithic applications (and suites of applications) versus smaller, more modular, distributed chunks of software, downloaded and updated on an as-needed basis.

The distributed architecture makes sense technically, and is in a sense a continuation of trends most evident in the transition from mainframes to minis to PCs. But it doesn't fit the model that has been driving the PC portion of the computer industry for a decade and a half. Microsoft, for all intents and purposes having won the application suite wars, now by default owns that monolithic vision, hence it will be up to the company to defend it-or to change it. Again I think we'll see a tiered approach, ranging from everything-including-the-kitchen-sink CD-based application suites to miniapps based on Microsoft's ActiveX (formerly OLE Controls) technology. The question is what, if anything, will occupy the middle tier.

Then there's the issue of Java vs. ActiveX, and Java vs. the monolithic suites. According to proponents, Java can be used to build everything across all tiers. However, we've seen no significant large-scale Java-based software to date. Java also has significant technical lapses, such as an incomplete range of application programming interfaces (APIs), and only moderate support from third-party tool vendors.

Java's biggest strength is not technical, but market-related: Java is not a Microsoft technology. Regardless of its technical merits or lack thereof, there may just be enough anti-Microsoft sentiment in the industry to find ways of working around, surmounting, evolving, or overcoming Java's relative immaturity, and thereby pushing development of compelling new applications.

BUSINESS

I guess the key point to be made in the context of a technical magazine like this one is that the battle is not *technical*. It is not about superior technology. It is about dollars. It is about power. It is about control. Anybody who tells you otherwise is naïve.

Another extremely important point is that computer-industry innovation used

to be measured internally, according to internal standards. Now the focus is outward and based on interfacing interfacing with Hollywood and Nashville, with AT&T and MCI, with VISA and MasterCard.

To the extent that these outside influences are helping the PC industry mature, they are good. Solutions to the problems facing the industry may not be any closer, but the change to a more global context for developing solutions will benefit everyone.

ANTIQUE RADIO

(continued from page 65)

extend invitations to trade. I was also charmed by Phil's old Radios, a very sophisticated and graphically beautiful site. Those interested in construction Web sites will find it to be an excellent model. In addition to displaying Phil's collection, the site contains a very complete list of antique-radio resources.

What first caught my eye in ARC's Resources category was the Broadcast Pioneers Library of the University of Maryland Library system. In addition to cataloging the museum's holdings or recordings and scripts, the site also offers soundbites of several early commercials that can be downloaded to your computer. More soundbites are available at Radio Days: A Soundbite History, James Widner's page.

Moving along to Jim Hawkins Radio Room, I was treated to a photo tour of the Voice of America Relay site at Greenville, North Carolina. Padgett's Trans-Oceanic Page contains model identification information and restoration lore invaluable to any collector of these sets. Finally, Rich Samuel's Broadcasting in Chicago, 1921—1989 featured a virtual tour of the NBC Merchandise Mart studios as they appeared in the early 1930s.

In the Publications section, I took a look at Horn Speaker, which featured excerpts from current and past issues of *Antique Radio Classified* as well as reprints of vintage articles on radio repair. Xtal Set Society also presented interesting excerpts, including complete plans on how to build a Quaker Oats canister crystal set.

Looking through For Sale/Services/Etc., I stopped first at Antique Radio Grille Cloth (John and Mary Okolowicz), where I was able to view an online catalog of reproduction grille

cloth, complete with photographs of all styles. The Antique Radio Restoration and Repair site offered a nationwide radio restoration service covering every detail, down to ultrasonic cleaning of the knobs. Marty's Home Page (Marty Bunis) offered several items for sale and showcased a test version of the CD-ROM version of his *Collector's Guide to Antique Radio*.


Finally, under Other Sites, I viewed an edition of Antique Radio Collector---a very interesting electronic magazine. I also took a look at Chuck Schwark's Home Page, showing his extensive collection of wood-cabinet table models and offering schematics and advice on Philco restoration. The Transistor Radio Page, another site with beautifully designed graphics, treats us to excellent photos of classic transistor sets and includes a "wanted/for sale" classified section.

Well, readers, that completes our brief tour through the antique-radio resources of the Web. We've hardly scratched the surface, but I hope your appetite is whetted. And one thing is for sure—once you start looking, there's no end to what you'll find!



INSIDE CRYSTAL SETS

An easy-to-read book on crystal set theory and construction opens vistas for novices and pros alike. Build radios like Grandpa did, do it better, and know what you are doing. The Crystal Set Handbook, published by The



Crystal Set Society, is an authentic guide on the topic.

To order *The Crystal Set Handbook*, send \$10.95 plus \$4.00 for shipping in the U.S. and Canada only to **Electronics Technology Today Inc.**, P.O. Box 240, Massapequa Park, NY 11762-0240. Payment in U.S. funds by U.S. bank check or International Money Order. Please allow 6-8 weeks for delivery.

Circuit Circus

Electronic Sensors

This visit we're going to explore the world of electronic sensors. In today's electronic age there are very few things that move or operate without the aid and guidance of some type of sensor. The modern automobile is a prime example. Just see how far you can travel when one of the sensors feeding the car's "brain" (microprocessor) goes off to never-never land. Unlike the model "T", duct tape and baling wire won't get you down the road. It's toe time.

Sensors don't have to be complicated or complex in nature. The simple on/off switch is probably the most often-used sensor. In a typical manufacturing operation the automated equipment uses numerous mechanically operated on/off switches to feed data to the controller. These switches tell the controller the location of various moving parts, such as starting position, end of travel, and other locations in between.

Anytime a mechanically operated sensor can be replaced with a nonmoving electronic sensor the rate of failure will be greatly reduced. In fact most failures in our electronically controlled world are actually mechanical in one form or another. Basically, if it moves, it will eventually wear out and fail.

Our first group of non-moving, nonmechanical replacement sensors are light operated. That is perhaps one of the most popular types of sensor in use today.

SEE-THROUGH SENSOR

In our first circuit (see Fig. 1) an

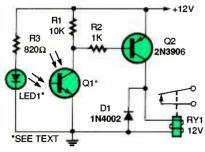
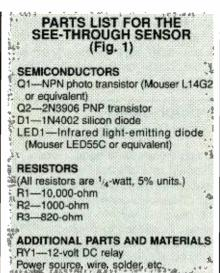


Fig. 1. Any opaque object blocking the light path between LED1 and Q1 will cause RY1 to 68 open.



infrared emitter LED (LED1) is aimed at an infrared photo transistor (Q1). As long as the IR light path remains uninterrupted between the two, transistor Q2 will keep relay RY1 closed. Any opaque object blocking the light path will cause RY1 to open.

This circuit is a see-through-type light sensor. Such units are often used as part-in-place detectors and parts-counter sensors.

LIGHT-BLOCK SENSOR

The IR sensor circuit shown in Fig. 2 reverses the output operation of the circuit in Fig. 1. In this new circuit, relay RY1 remains open until the light source is blocked. As long as the IR light source is uninterrupted, photo-transistor Q1's collector voltage is near zero. The voltage at Zener-diode D2's cathode is too low for conduction, keeping transistor Q2 off and the RY1 open.

These first two sensor circuits are useful as shown but each uses an electromechanical output relay that could fail long before the IR semiconductors cease to operate. One simple solution to the problem is to remove the relay and use the transistor's output as a source or sink input to an electronic controller.

An example is the PLC (Programmable Controller), which is used in BY CHARLES D. RAKES

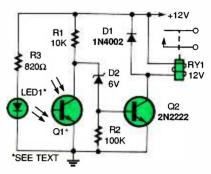


Fig. 2. In this circuit, RY1 remains open until the light path between LED1 and Q1 is blocked.

PARTS LIST FOR THE LIGHT-BLOCK SENSOR (Fig.	. 2)
SEMICONDUCTORS Q1—NPN photo transistor (Mouser L1- or equivalent) Q2—2N2222 NPN transistor D1—1N4002 silicon diode D2—6-volt Zener diode	4G2
LED1—Infrared light-emitting dio (Mouser LED55C or equivalent)	je [*]
RESISTORS (All resistors are 1/4-watt, 5% units.) R1	** ** ** **
ADDITIONAL PARTS AND MATERI/ RY1	ALS

manufacturing plants throughout the world. This electronic marvel started out many years ago as a replacement for large banks of relays, timers, and mechanical sequencers used to control manufacturing equipment.

PLC INTERFACE

Our next circuit, shown in Fig. 3, is an IR sensor with a timed positive output pulse that will operate with older and slower PLCs. Some of the early PLCs have scan times of 15 or more milliseconds. A part on a fast-moving manufacturing line could pass by and not be seen by the controller.

The sensor's extended output pulse may by set, by R3, to a time period longer than the controller's scan time. The sensor may also be used as a stand-alone circuit to operate a

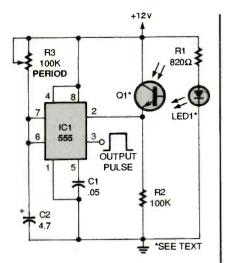


Fig. 3. This IR sensor, with a timed positive-output pulse, will operate with older and slower PLCs.

PARTS LIST FOR THE PLC INTERFACE (Fig. 3)

SEMICONDUCTORS

- IC1—555 timer, integrated circuit Q1—NPN photo transistor (Mouser L14G2 or equivalent)
- LED1—Infrared light-emitting diode (Mouser LED55C or equivalent)

RESISTORS

(All fixed resistors are ¹/₄-watt, 5% units.) R1---820-ohm R2---100,000-ohm R3---100,000-ohm potentiometer

ADDITIONAL PARTS AND MATERIALS

C1—0.05- μ F, ceramic-disc capacitor C2—4.7- μ F, 25-WVDC, electrolytic capacitor

Power source, wire, solder, etc.

counter, a valve, an indicator, or any other electrically controlled device.

As long as nothing is blocking the IR light source, the emitter of phototransistor Q1 is high and 555-timer IC1 is set in the ready state. When an object blocks the light source, Q1 turns off sending a negative pulse to the trigger input at pin 2 of IC1, producing a timed output pulse. The values of R3 and C2 determine the length of the output pulse. Larger values produce longer output pulses.

REVERSED PLC

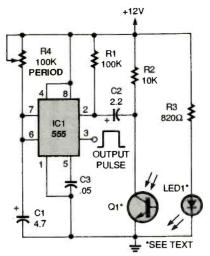


Fig. 4. The timed output pulse in this circuit will not occur until photo-transistor Q1 is unblocked.

PARTS LIST FOR THE REVERSED PLC INTERFACE (Fig. 4)

SEMICONDUCTORS

- IC1—555 timer, integrated circuit Q1—NPN photo transistor (Mouser L14G2
- or equivalent) LED1—Infrared light-emitting diode (Mouser LED55C or equivalent)
- (Mouser LED55C or equivalent)

RESISTORS

- (All fixed resistors are 1/4-watt, 5% units.)
- R1-100,000-ohm
- R2-10,000-ohm
- R3-820-ohm
- R4-100,000-ohm potentiometer

CAPACITORS

C1—4.7- μ F, 25-WVDC, electrolytic C2—2.2- μ F, 25-WVDC, electrolytic C3—0.05- μ F, ceramic-disc

ADDITIONAL PARTS AND MATERIALS Power source, wire, solder, etc.

As long as an object remains between LED1 and Q1, no output occurs. But as soon as the object moves out from between the LED and photo transistor, IC1 (again, a 555 timer) is triggered, producing a timed output pulse. This circuit may be used to indicate when a part has moved away from a location.

REFLECTIVE SENSOR

The IR sensor circuit shown in Fig. 5 produces an output when LED1's light is reflected from an object back to photo-transistor Q1. The LED and photo transistor should be mounted parallel to each other and aimed in the same direction.

Without a reflective object the voltage at the input of the LM339 com-


1. Publication 'Sile	2. Publication Hamber	3 Plang Galle
POPULAR FLECTRORICS	0 7 4 3 2 9 6 8	10/2/96
& Innah Probancy	5 Number of Issues Published Advailing	E Avvial Bubschilden Price \$71,95
T.CONTROL	HONTYRLT 12	
7 Complete Meding Address of Kesser Office of Publication (Net	Cortest Person Jacqueline Chasmelor	
500 BUICOUNTY NUND., PARHIMEDALE, NY 9 Consists Multing Assesses of Pandaustans or Derived Rusteen	\$16-293-3000	
500 B1-COUNTY RLVD., YARKIMALE, RT 7 You Mennes and Computer Kulling Addresses of Publicks Kull Tublicky, Alexan and computer Halling Addresses 1.Auxil: ETEX:XAUE: 500 B1-COUNTY N.VP	in, and bilanoping fidles (Co red Mater shire)	

MINGDALR, NY 11735 MINGDALR, NY 11755
HEIKABALK, NY 11733

The purpose is to converse if requests any experimental approach in real of special vessil (Check one). The purpose is sold and any experimental and the opportunity of an average atoms for severe if thereines for any opportunity of the average of the opportunity of the opportunit

3 Publication 11	POPISIAR PLEATEONICS	14. Same Digin for Chevalular Date Dater JUNE 1996	
L.	Estan ² and Hutpo of Chadation	Annuage Pro. Country Manth Income	Antoni He. Copies of Mitche has Published Heateries in 7 Marg Des
. Total Human	et Cogiline (^{Marl} proce surd	132,328	124,000
t. mail and/o Respective Occutation	11) Dates Through Lineters and Castless, Blood Verders, and County- Sales picturated	27,942	76,107
	(2) Publier Tergenered Mail Subscriptions (Sectors) option taxes a provid capitor and incomproy opplical	47,645	44.037
Bee Type mater Requiring Orcelation (Bern of (B(1) and (Math)		73.507	70,144
Service an	un by Mad patranting, and alter (see)	3,458	3, 284
fire Chapter	en Quiptes the Lage (Carried of Latur Headins)		
Teld Free Cha	dividios citizes of chicane shall	3,650	3.284
New Divertical	len (Zum ef He and 160	79.245	23,428
in Copies not Sheetsafe	Cifee Use Laterers, Bridlad	5,341	4,799
	(2) Natura hon Here Agenit	67,742	47,773
Total (Burn of	Mg. sthest, and sMeZy	132,370	126.000
Parcard Paki en (15c 7 15g = 660	d'n Negazotat Circulation		
D Netcelo	Stringenerit of December / ARLARY 1997	uses of the cubication	
	Tille of Edite. Saliday. Builtune Manager. of Oktob	ROLITOR	Dam 10/2/96
with that of m	template terrar and as this time is how any compiler. I show and a relevanders requested as the last mark to address the e demagne and shift percellars	mand that many size burnings little	or -sectorading interaction on Fin land implemented and/or the sectors

- per encience In calcular shape tha allocht value or encursty holder (a singless, holder in Serve 10 and 15 bit news of the person of composition for whom has impacted is adding. Also include the antenes and add ocease of infinitalists when are not bed to person it m ences of (in incluse interest of bonds), manytagees, or to be enculated of the inclusion is identify a most three that the out
- para departe increases de la columna de la columna de la columna de la columna de la como la terma 164, e, en 1 El terre a bande de la columna El columna de la columna de
- 9. In term 10, indexety the date of the lasue in entrich this Scenement of Dentership will be rublished.
 - une of the or publicly is subtament of ownershi



HIGH POWER AUDIO AMPLIFIER CONSTRUCTION

BP277—Here's background and practical design information on high power audio amplifiers capable of 300±400 watts r.m.s. You'll find MOSFET and bipolar output transistors in inverting and non-inverting circuits. To order your copy send **\$6.25 plus \$3.00** for shipping in the U.S. and Canada to **Electronic Technology Today Inc., P.O. Box 240, Massapequa Park, NY 11762-0240.** U.S. and Canada only. Payment in U.S. funds by US bank check or International Money Order. Please allow 6-8 weeks for delivery. Maos

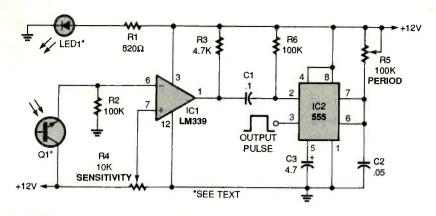


Fig. 5. Unlike the other sensors, this circuit produces an output when LED1's light is reflected from an object back to photo-transistor Q1.

PARTS LIST FOR THE REFLECTIVE SENSOR (Fig. 5)

SEMICONDUCTORS

IC1—LM339 comparator, integrated circuit IC2—555 timer, integrated circuit Q1—NPN photo transistor (Mouser L14G2 or equivalent) LED1—Infrared light-emitting diode (Mouser LED55C or equivalent)

RESISTORS

CAPACITORS

C1—0.1- μ F, ceramic-disc C2—0.05- μ F, ceramic-disc C3—4.7- μ F, 25-WVDC, electrolytic

ADDITIONAL PARTS AMD MATERIALS Power source, opaque tubing for Q1 and LED1, wire, solder, etc.

parator (IC1) is at or near ground level, and the output at pin 1 of IC1 is high. When the photo transistor detects a reflected light signal, the voltage at Q1's emitter goes high causing the comparator's output to go low. The 555 timer (IC2) is then triggered, and produces a timed output pulse at pin 3.

The circuit's sensitivity is set by R4 and its output time period by R5. You can alter the circuit's function to operate like the sensor in Fig. 4 by reversing the connections to input pins 6 and 7 of IC1. With this simple modification an object must move in front of the sensor and then move away for an output to occur.

Note that in this circuit, as well as in 72 the next one, all of the unused input and output pins of the LM339 must be tied to circuit ground.

TOUCH SENSOR

Our next sensor circuit (see Fig. 6) is a basic two-contact touch-switch sensor circuit. At its heart is an LM339 comparator (IC1). The negative input (pin 6) of IC1 is tied to the positive supply through R2 (which is actually two 22-megohm resistors connected in series), while the positive input (pin 7) is connected through R1 (made up of two 22-megohm and one 10-megohm resistor in series).

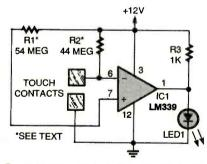


Fig. 6. The circuit shown here is a basic twocontact touch-switch sensor.

PARTS LIST FOR THE TOUCH SENSOR (Fig. 6)

RESISTORS

R1—54-megohm, 1_{4-} or 1_{2-} watt, 5% (see text) R2—44-megohm, 1_{4-} or 1_{2-} watt, 5% (see

text)

R3-1000-ohm, 1/4-watt, 5%

ADDITIONAL PARTS AND MATERIALS IC1—LM339 comparator, integrated circuit LED1—Light-emitting diode, any color Power source, touch contacts, wire, solder, etc.

The comparator's output is normally low, keeping LED1 from turning on. When contact is made between the two touch contacts the condition reverses, turning IC1 off and allowing LED1 to light.

Well, it looks like we've used up our allotted time this go-round, so tune in again next issue and we'll look over some more sensor circuits.

NEW PRODUCTS

(continued from page 10)

For more information, contact Paradise Multimedia Products, 811 East Arques Avenue, MS 80, P.O. Box 3409, Sunnyvale, CA 94088-3409; Web: http://www.paradisemmp.com.

CIRCLE 85 ON FREE

ANTENNA-TUNER TUNER

MFJ Enterprises' MFJ-212 Matchmaker lets you tune up your antenna tuner quickly, easily, and safely(without transmitting a single milliwatt! Because there's no radiated power, you can't cause QRM. You can also precisely tune your antenna tuner for a 1:1 SWR, with no additional tweaking required. The MFJ-212 protects your transceiver and antenna tuner by helping to avoid overheating and arcing caused by high SWR and long tune-ups.



The device is easy to use(simply plug it between your transceiver and your antenna tuner. Tuning noise is modulated so that it will be easy to recognize. If you accidentally transmit, MFJ's RF Guard automatically bypasses your unit to prevent damage.

The MFJ-212 Matchmaker works with all transceivers from 160 to 6 meters. It is powered by a 9-volt alkaline battery or the optional MFJ-1312B 12-volt DC, 300-mA power supply.

The MFJ-212 Matchmaker costs \$79.95; the optional power supply costs \$12.95. For additional information, contact MFJ Enterprises, Inc., P. O. Box 494, Mississippi State, MS 39762; Tel. 800-647-1800 or 601-323-5869; Fax: 601-323-6551.

CIRCLE 86 ON FREE INFORMATION CARD


Electronics Library

THE TELECOMMUNICATIONS **INFORMATION MILLENNIUM:** A Vision and Plan for the Global Information Society

by Robert K. Heldman

Grounded in solid fact and informed thinking, this forward-looking book thoroughly examines and analyzes all the obstacles, as well as the many potential benefits, of creating an interactive public information network. It postulates a feasible vision for the future in telecommunications and presents a plan of action for implementing it.

The book defines tomorrow's tele-



communications opportunities in terms of today's plans and strategies, the current approaches that successfully match the right network services to the right application. It covers narrowband, wideband, broadband, and wireless information, and discusses in detail the information highway and the information marketplace. The book examines the technical possibilities and the market opportunities that will become available with a new family of networks, products, and services. In addition, it explains the regulatory, financial, and technical hurdles that must be overcome to make a public data network a reality. The book presents a realistic

blueprint for the construction of a public data network that is fully interactive.

The Telecommunications Information Millennium: A Vision and Plan for the Global Information Society costs \$24.95 and is published by McGraw-Hill Book Company, 11 West 19th Street, New York, NY 10011: Tel. 800-2-MCGRAW.


CIRCLE 90 ON FREE INFORMATION CARD

FIBER OPTIC INSTALLATIONS: **A Practical Guide**

by Bob Chomycz

Conventional electrical wire techniques do not apply to fiber optics. If you're one of the many engineers or technicians now required to work with fiber optics, this book can fill a gap in your training with a wealth of practical information on fiber-optic systems. Using straightforward language and a non-mathematical approach, the book provides the principles for installing and operating safe, efficient fiber-optic systems.

The book offers reliable information to speed your projects along, including safety measures specific to fiber-optic



work, handling techniques, outdoor and indoor cable installation, splicing and termination methods, using patch


cords and connectors, power meter and OTDR test procedures, lightwave equipment, system integration, and maintenance procedures. It helps you understand commissioning, testing, troubleshooting, and repairing.

Fiber Optic Installations: A Practical Guide costs \$45 and is published by McGraw-Hill Book Company, 11 West 19th Street, New York, NY 10011; Tel. 800-2-MCGRAW.

CIRCLE 91 ON FREE INFORMATION CARD

MICROWAVE RING **CIRCUITS AND ANTENNAS** by Kaj Chang

Dedicated specifically to ring circuits and antennas, this guide to microwave circuit design and operation includes theoretical analyses and a wealth of practical applications. It covers most ring resonators and cavities as they are used in a variety of transmission



presents a general discussion of analysis, theory, modeling, modes, coupling methods, and perturbation methods of 73 ring resonators. Next, the book introduces electronically tunable and switchable ring resonators. Much of the book is devoted to the application of ring circuits to microwave measurements, filters, couplers, and magic-Ts, as well as their use in mixers, active antennas, oscillators, and optoelectronics.

Microwave Ring Circuits and Antennas costs \$98 and is published by John Wiley & Sons, Inc., 605 Third Avenue, New York, NY 10158-0012; Tel. 800-CALL-WILEY.


CIRCLE 92 ON FREE INFORMATION CARD

PRINTED CIRCUITS HANDBOOK: Fourth Edition

edited by Clyde F. Coombs, Jr.

For almost three decades, this definitive reference has provided comprehensive coverage of all aspects of the design, engineering, fabrication, and assembly of printed-circuit boards. The handbook will be useful to those just entering the printed-circuit field as well as experienced professionals seeking a singlevolume reference that will allow them to stay competitive into the 21st century.

The fourth edition provides the same type of practical problem-solving information as its predecessors, but has



 been fully revised for the 1990s and beyond. Written by a team of industry experts, the book contains information on such topics as designing and engineering for performance and manufacturability, developing an effective computer-aided design process; select-74 ing computer tools for PCB design and simulation, understanding and using SMT and MCM technologies, developing partnerships with the board and assembly suppliers, advanced materials and processes to take advantages of new components, and realistic acceptability standards for boards and assemblies. The book offers expanded sections on new component packages and design, and new chapters that provide industry-standard guidelines for inspecting boards and assemblies.


Printed Circuits Handbook: Fourth Edition costs \$89.50 and is published by McGraw-Hill, Inc., 1221 Avenue of the Americas, New York, NY 10020; Tel. 800-2-MCGRAW.

CIRCLE 93 ON FREE INFORMATION CARD

SOLUTIONS '96

from American Power Conversion

This 65-page, full-color catalog is filled with information and products to protect your company's computers and net-



works from power spikes and surges. It features tutorials explaining how power problems can cause catastrophic damage to electronic equipment and how to match power-protection products to your needs, and provides answers to the most commonly asked power-protection questions. Aimed at home offices and small businesses as well as large corporations, the catalog offers protection devices for workstations, PCs, peripherals, modems, LANs and WANs, servers, and datacenters. Other products include power conditioners and back up power systems.

Solutions '96 is free upon request

from American Power Conversion (APC), 132 Fairgrounds Road, P.O. Box 278, West Kingston, RI 02892-9920; Tel. 800-4APC or 401-7889-5735; Fax: 401-789-3180; Web: http://www.apcc.com.


CIRCLE 94 ON FREE INFORMATION CARD

WORD FOR WINDOWS FOR BUSY PEOPLE

by Christian Crumlish

How do you learn to use a new program when your schedule is already filled to overflowing? This book makes it possible to learn how to use Word for Windows 95 even when you think you don't have a minute to spare. It is aimed at people who need to know the essentials of Word, but need to learn them over lunch or in a few brief evening sessions.

The book cuts to the chase, giving you the precise steps you need to get your word processing or desktop publishing done quickly and accurately. It offers the right blend of shortcuts and vital skills to help you learn what you need, and then move on. Its step-by-



step instructions and imaginative illustrations reveal the program's new interactive features and impressive desktop-publishing capabilities.

The book uses several time-saving strategies. Quick reference sections at the beginning of each chapter demonstrate the essential tasks and features. It also presents tried-and-true short-cuts, advice on how to avoid time-consuming pitfalls, clever definitions to help you learn and remember the jargon, *continued on page 76*

SCANNER SCENE

Area 51 Listening

ife is always getting easier, as proven by the Optoelectronics Scout handheld frequency counter. This amazing device excels at locating and finding active frequencies between and 1400 MHz (1.4 GHz). 0 Automatically and unattended, the Scout will store 400 discrete frequencies. All stored frequencies can be easilv recalled for viewing or deletion. The Scout also records how many hits (up to 225) it records on each frequency stored in its memory.

There's a 10-digit LCD readout that's backlit for night operation. The display includes a 16-segment RF signal-strength bar graph. Distinctive audio beeps indicate frequency hits, and there's a pager-style vibrator for discrete recordina.

The Scout's sensitivity is better than 1.0 µV between 30 and 900 MHz.

When connected to an AOR AR8000/2000 receiver using the optional SAC8000, the Scout will automatically tune the receiver to its operating frequency. Using an Optoelectronics interface board, the Scout can also do this for the RadioShack PRO-2005, PRO-2006, PRO-2035, and PRO-2042.

The Scout can also be used with the ICOM R7000, R7100, and R9000 receivers. The Scout captures the frequency, then automatically tunes the receiver to that frequency simultaneously. No more programming or manual tuning to root out new frequencies. You'll discover new and unusual frequencies galore!

You can also download stored data from the Scout into a PC using an Optoelectronics Optolinx serial interface.

This is truly next-generation advanced scanning, and you'll certainly want to be in on the leading wave of this useful new technology. For more information, contact Optoelectronics, 5821 Northeast 14th Avenue, Fort Lauderdale, FL 33334. Their phone number is 954-771-2050, or you can reach them with e-mail sent to opto@igc.net.

CAUGHT IN THE WEB

Speaking of the Net, a number of readers have asked if we know of any World-Wide Web sites of interest to scanner users. Although there might be dozens, the ones that readers have told us about are listed in the "Scanner Web Sites" box



Move into the world of next-generation advanced scanning with the Optoelectronics Scout, a handheld frequency counter that locates active frequencies between 10 MHz and 1400 MHz.

However, when you point your Web browser to those Web sites, keep in mind that sites in general come and go. We hope all the information is good by the time you read it. But a trip down the information highway is relatively inexpensive, and while you're exploring the ones listed here you might even find some new ones.

In the meantime, readers who can add to our list are invited to send us their information for inclusion in future columns.

AREA 51

From classics like Close Encounters of the Third Kind and E.T.: the Extraterrestrial to modern blockbusters like Independence Day, we're all BY MARC SAXON

exposed to them. And the "them" refers, of course, to aliens.

It seems that all of the movies and TV programs (especially The X-Files) about space aliens have honed the public's interest in such matters. The recent discovery of fossilized Martian microbes has served to validate what some had previously merely suspected: that life forms do exist elsewhere.

Of course, there are those who have insisted that for decades our government has been storing, examining, testing, and attempting to duplicate captured UFOs at a secret Air Force test facility in the Nevada desert. And plenty of scanner enthusiasts out there seem to want to find out the truth.

That base, located at Groom Dry Lake, northwest of Las Vegas, lies within the extensive control zone of Nellis Air Force Base, Known as Area 51 (as well as Dreamland and Skunkworks), it's where the Stealth fighter and other high-tech secret aircraft are developed and tested.

Although Area 51 itself is heavily secured and off limits to the public, a good state highway and the tiny community of Rachel are nearby. Area 51 now attracts a huge number of inquisitive people hoping to catch sight of the strange aircraft being flown, including (perhaps) even a UFO! Most of those visitors do get to see interesting aircraft. Although many bring along scanners, not many appear to have done their homework, and they miss much of the action.

Because this is such a popular attraction, let's take a look. When I was there, half the scanner owners showed up with units that could not receive the 225- to 400-MHz military aeronautics band. That was their first mistake-it's an important band at Area 51. Some people didn't think to bring any way to power their handheld scanners from their vehicles' cigarette lighters, or at least to recharge their batteries. That's another big mistake-there are no RadioShack stores nearby and you can't buy replacement alkaline batter- 75

SCANNER WEB SITES

Central Massachusetts http://www.ultranet.com/~bellvill/radio.html

Northern Pennsylvania http://www.pitt.edu~ruhe

Long Island http://www.li.net/~j4dice/scanli.html

NYC Fire Department EMS http://www.gnn.com.emshighway

New York State http://www.frontiernet.net/~dstark

The Scanning Club http://www.enter.net/~jheller/index.html

Scanning Ref.

http://www.panix.com/clay/scanning/index/html

ies very easily once the ones in your radio go dead. "Power" is the key word at Area 51.

If you visit Area 51, bring along a clear, self-sealing, plastic food-storage bag for your scanner. Punch a hole for the antenna to poke through. Area 51 is real desert, and the plastic bag will keep grains of sand from getting into the unit and doing damage. You can still operate the scanner with the protective bag in place, reaching inside if necessary.

The roving military security patrols use (F-1) 142.20 MHz and (F-2) 141.50 MHz. The base station is on 167.70 and 409.025 MHz. These are heavy-duty dudes, so you don't want to wander into any "off limits" zones. Ground-intrusion sensors (496.25, 496.275, and 496.30 MHz) are in use, as well as video surveillance equipment.

Among the frequencies in use for various aeronautical purposes are "Dreamland Control" on 118.7, 125.15, 253.4, 255.8, 261.1, and 392.1 MHz. "Darkstar" (965th AACS) AWACS operations are on 376.2 and 391.8 MHz. The 554th Range Group is on 238.3, 259.4, 268.2, 293.5, and 389.1 MHz. The "Skunkworks" is on 264.1, 264.6, 275.2, 283.7, 289.4, 292.1, 345.4, 349.3, 379.9, 382.6, 407.40, and 407.50 MHz.

We're always looking for your input! Please pass along your frequencies, questions, ideas, and what-have-you to *Scanner Scene*, **Popular Electronics**, 500 Bi-County Blvd., Farmingdale, NY 11735. See you next 76 time!

ELECTRONICS LIBRARY

(continued from page 74)


and worthwhile Word habits to pick up. Word For Windows 95 for Busy People costs \$22.95 and is published by Osborne/McGraw-Hill, 2600 Tenth Street, Berkeley, CA 94710; Tel. 800-227-0900.

CIRCLE 95 ON FREE INFORMATION CARD

ELECTRONIC FILTER DESIGN HANDBOOK: Third Edition

by Arthur B. Williams & Fred J. Taylor

This classic guide to filter design has been completely updated, and now includes software with new computeraided design and analysis programs. The third edition provides complete coverage of the many recent advances in electronic filter design, while maintaining its emphasis on practicality.




The book offers everything you need to design an analog or digital filter. A new chapter on switched-capacitor filters presents the underlying theory behind the technology, together with design examples. Another added chapter focuses on the elimination of conducted and radiated interference, and describes the wide range of filters being used for EMI suppression. An expanded treatment of digital filters includes multi-rate filtering, guadrature mirror filters, filter banks, and other newly developed architectures. The book also provides new coverage of digital filter implementation using state-of-the-art digital signal processors from Texas Instruments, Motorola, Analog Devices, and AT&T.

Electronic Filter Design Handbook, Third Edition, costs \$79.50, including disk, and is published by McGraw-Hill, Inc., 1221 Avenue of the Americas, New York, NY 10020; Tel. 800-2-MCGRAW.

CIRCLE 96 ON FREE INFORMATION CARD

GO MOBILE AT 500 WATTS from SGC, Inc.

This pocket-sized book shows readers how to install a 500-watt mobile station in one of several automobiles. It has chapters on the basic layout of a HF mobile system, power for a 500-watt mobile system, antennas and grounds, noise and vibrations, and installation.



The book provides in-depth details of actual installations performed by SGC technicians in four different vehicles: a Jeep Cherokee, a Cadillac, a GEO Tracker, and a GEO Metro. The special installation variables of those four vehicles appears in Chapter 7. The book makes it clear that those tips apply to any manufacturer's gear.

Go Mobile at 500 Watts costs \$19.95 and is published by SGC, Inc., SGC Building, 13737 S.E. 26th Street, Bellevue, WA 98005; Tel. 800-259-7331; Fax: 206-746-6384 or 206-746-6384; e-mail: sgcmktg@aol.com; Web: http://sgcworld.com.

CIRCLE 97 ON FREE INFORMATION CARD




Paperback Books

GREAT BOOKS AT BUDGET PRICES

□ 100 RADIO HOOKUPS -#7-\$3.00

First published in May, 1923 this popular booklet went into reprint editions nine times. It is packed with circuits, theory, antenna installation and tips on consumer radio receivers that were popular in the early 1920's. Antique radio buffs and those inquisitive about the early days of radio will find this booklet an exciting, invaluable and excellent reference into the minds of earlyday radio listeners. Sorry, we cannot honor the original 25-cent cover price.



□ INTERNATIONAL RADIO STATIONS GUIDE—BP255 —\$9.95

Provides the casual listener, amateur radio DXer and the professional radio monitor with an essential reference work designed as a guide for listening tothe complex radio bands. Includes coverage on Listening to Shortwave Radio, ITU Country Codes, Worldwide Radio Stations, European Long Wave and Medium Wave Stations, Broadcasts in English and more.





The engineer's best friend is the op amp. This basic building block is found in many circuits, analog and digital alike. The op amp finds many useful purposes such as: oscillators, inverters, isolators, high- and low-filters, notch and band-pass filters, noise generator, power supplies, audio, MIDI, and much more. Prepared as a designer's guide, some limited math is used, however engineers and hobbyists alike find it a useful text for their design needs.



WIRELESS & ELECTRICAL CYCLOPEDIA ---ETT1---\$5.75

A slice of history. This early electronics catalog was issued in 1918. It consists of 176 pages that document the early history of electricity, radio and electronics. It was the "bible" of the electrical experimenter of the period. Take a look at history and see how far we have come. And by the way, don't try to order any of the radio parts and receivers shown, it's very unlikely that it will be available.

Number of books ordered

ELECTRONIC TECHNOLOGY TODAY INC.

P.O. BOX 240, Massapequa, NY 11762-0240

Name			
Address			
City	State	Zip	

SHIPPING CHARGES IN USA AND CANADA \$0.01 to \$5.00 \$2.00 \$5.01 to \$10.00 \$3.00 \$10.01 to \$20.00 \$4.00 \$20.01 to \$0.00 \$5.00 \$30.01 to \$0.00 \$5.00 \$30.01 to \$0.00 \$5.00 \$30.01 to \$0.00 \$5.00 \$30.01 to \$0.00 \$7.00

\$50.01 and above.

.\$8.50

SORRY No orders accepted outside of USA & Canada

Total price of merchandise\$	
Sales Tax (NYS only)\$	
All payments must be in U.S. funds!	ET01



LTERS

FOR CHANNELS

2 thru 22

DF-222

ONLY



MICROPHONE Small but mighty this little jewel will out perform most units many times its

price. It really stomps out a signal. The WM-2 kit is a buffered wireless mike that operates from 80MHz to 120MHz FM,

the frequency of any broadcast FM radio. Includes a mini-electret mike. 6 to 12v DC. SIZE: 1.25° x 1 WM₂ кіт \$14.95



MICRO-MINIATURE TRANSMITTER

We haven't seen a smaller phone transmitter than the MMPT2 kit. Powered by the phone, it requires no battery. Transmits both sides of a

phone conversation to an FM radio up to a 1/4 mile away. Tunable from 88 to 108MHz FM. Attach it to one phone or add it to the line to pick up all incoming calls. The MMPT2 is undetectable if properly installed. Unit has surface mounted parts, you install the leaded parts. Size .45 "x .6"

MMPT2

кіт \$29.95



MICRO-MINIATURE WIRELESS MIKE So small you could hide this one on some real bugs! It's the smallest we've ever seen. With it's super sensitive mike it transmits a whisper or a room of conversa-

tion to an FM radio, tunable from 88 to 108MHz FM. With a proper antenna it transmits about 1/2 mile. The kit is made with surface mounted parts, we have already mounted these parts. You install the leaded parts. Power requirement 6 to 12v DC. Size .35"x.9"

MMWM5

кіт \$34.95

DT-3

CA-1



STROBE LIGHT Do you need an attention getter, warning light,or flashing light for model air-planes? Then this kit is for you. Use it as an emergency light for your auto,

radio tower, even use it on your bicycle. Has a variable flash rate. Power requirement 6 or 12v DC .

кіт \$11.95 **FM STEREO TRANSMITTER**



Own your own FM radio station. Any stereo signal you plug into the FMST-100 will be transmitted to any FM radio

tuneable from 76 to 108MHz FM. Transmit a wireless link through an auditorium, from your car to your camper, listen to your CD's while mowing the lawn, Play music on one channel sing on the other. Clarity is excellent, aprox. 40dB stereo separation. Length of antenna determines the distance of transmission. Complete with stereo input level controls & crystal for stereo separation. 9v battery operation. SIZE: 1.5" x 2.5" x 3"

Cabinet \$8.95 KIT \$29.95 **FMST-100**

unwanted TV channels or interference that alters both sound and video with a beep beep beep. Works on cable channels (2 thru 22) only.

NOTE: All TV Filter Kits are sold for educational purposes only. You must obtain permission from your local cable company before using these filters on your cable system.

кіт \$14.95



KIT BOOK \$14.95 \$9.95 with the purchase of any kit. **INDUCTANCE METER**

This is the kit everyone has been asking for. Turn your digital volt ohm meter into an inductance meter. It will read inductors 3uH to 7MH. Power requirement 9v DC. SIZE: 1.75" x 2.5" кіт \$14.95

IA-1 CABINET

IA-1

DIGITAL THERMOMETER The DT-3 kit will turn your digital volt ohm meter into an accurate digital thermometer with .1 degree resolution. Measure

temperatures from -40° to 250F° The remote sensor is .25" sq. and can be mounted many feet from the meter. Power requirement 9V DC. SIZE: 2" x 1.35"

кіт \$8.95

\$8.95

CAPACITANCE METER This kit will turn your digital volt meter into a capacitance meter. Turn that junk box of unmarked capacitors into a fortune of usable parts. Measure capacitors from <2.2pF to 2.2uF.Power requirement 9v DC. SIZE: 1.80" x 2'

кіт \$12.95



CIRCLE 148 ON FREE INFORMATION CARD



TEMPERATURE GENIE

Ever lost frozen food because your freezer stopped? The TC-2 kit would have saved you money. An alarm activates when the temperature reaches

a critical point. Turn ceiling fans on automatically when it gets too hot. This kit gives you 100mA of output. SIZE: 2" x 1.4" Power requirement 6 to 15V DC.

If you want to switch more power see our Triac (TP-1) or Relay (RP-1)Power kit.

кіт \$7.95



TEL-B1

PHONE TRANSMITTER

Small but mighty, it fits anywhere. Phone line powered, never needs batteries. Transmits both sides of a phone conversation loud and clear, wireless, to any FM radio at

great distances. Variable tunes from 70MHz to 130MHz FM. You can also use it as a speaker phone. SIZE:1.25" x .6".

кіт \$12.95

SUPER SNOOPER

BIG EAR Listen through walls, hear conversations across the room. Add a parabolic reflector and hear blocks away. The

BIG EAR can be hidden about anywhere. Makes an ultra sensitive intercom. Can be used as a 1.5W AMP. We supply a mini-electret mike in the kit. Power requirement 6 to12v DC. SIZE:1.75"x 1"

> кіт \$10.95 BUILT \$29.95

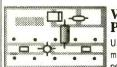


AA-1

RELAY POWER KIT Increase the output of any kit from 100mA to 3 Amps If you need to switch more power, up to 300 Watts, with the Light Genie,

Temperature Genie, Timer or Vox kits, use the Relay Kit. We supply a two pole relay 1.5 Amps ea., tie both poles together and get 3 Amps. Size .75" x 2' RP-1

KIT \$9.95



WIDE BAND PRE-AMP Uses PCB and surface

mount technology for better performance. Use for scan-

ners, HT's, Frequency counters, Satellite Receivers. It amplifies low-level (weak) signals. If the signal is extremely low, two amplifiers can be used in a series. 1MHz to 2.5 GHz 2.8dB NF

1dB compression=OdBm

WBA-6

- Gain: 1MHz- 20dB to 2.5GHz-6dB
- Power requirement: 12v @ 6Ma

кіт \$19.95

6N





AmericanRadioHistory.Com

DALBANI



\$20 MINIMUM ORDER CALL NOW FOR YOUR 232 PAGE FREE CATALOG 1 - 800 - 325 - 2264

HOT PRICES ON POPULAR SEMI'S

Order №	Brand	Min	Price	-
BU-208	TESLA	10	\$1.49	-
BU-208/O	TOSHIBA	A 1	4.50	
2N-3055	TESLA	10	0,60	111
2N-3773	TESLA	5	1.20	1-2
2SD-1398	SANYO	10	1.49	
2SD-1650	SANYO	5	1.69	
STRD-1005	SANKEN	1	4.15	10.12
STR-30130	SANKEN	1	2.66	1348-00 HS
STRS-6301	SANKEN	1	8.50	ALL AND STREET
TA-7777N	TOSHIBA	1	6.96	IIIIII market
TDA-2005	SGS	5	1.49	- Winner

2 82 COLOR CODED ~ LEADS HEAVY DUTY **ORDER Nº 56-500**

- 11" Long Wire Lead
- Insulated 1^{1/2} Alligator Clips
- 20 Gauge Wire Size = 10 Leads
- · BLACK, GREEN, RED, YELLOW, WHITE

SOLDER WICK

- · Solder Remover
- Length 5 Feet
- Min. 2 pcs. ORDER Nº 51-1050

TEMPERATURE CONTROLLED SOLDERING STATION

Adjustable Temp.: 300°F - 790°F - 150°C - 480°C

85¢

- · Grounded Tip for Soldering Static Sensitive Devices, Heater Aid
- · Led Power Temperature Indicator
- Overheat Protection W/ Temperature Control
- Auxiliary Grounded Terminal · Comes in digital LED display
- · 48 Watts soldering iron
- **ORDER Nº 51-1035**



ems are subject to availability Prices are subject to change without

FLYBACK TRANSFORMERS



Replaces GOLDSTAR 154-074R ORDER Nº 63-0189

TUN-O-WASH **ORDER Nº 30-0100**



Fast drving electronics grade cleaner for tuners, controls and PC boards.

TUN-O-WASH is excellent cleaner and degreaser for tuners, controllers and PC boards

· Designed for cleaning and degreasing consumer electronics . Cleans in one step, no rinsing required . Contains no ozone depleting compounds . CFC and HCFC free

- Not for use on energized equipment
- · 12.5 Oz aerosol (12 cans per case)

VCR ALIGNMENTTOOL KIT

ORDER # 50-888

The most popular VCR Head puller

- Retaining ring remover
- Spring hook
- Micro screwdriver

\$64.00

- · Hex key set · Fitted vinyl · Soft zippered case
- Dimensions: 91/2"(W) X 121/4"(L)
- 7 Assorted head & guide aligners · 3 Reverseable screwdrivers (Small-Flat-Philips)

AC coupled :(10Hz to 20MHz normal) • Deflection factor: 5mV/div to 5V/ div in 10 calibrated steps of 1-2-5 sequence • Rise time: 17.5nS or less HorIzantal deflection: • Time Base A: 0.2µs to 0.2S/div in 19 calibrated of at least 1: 2.5. Chemtronias

quency up to 1MHz Specifications:

DIGITAL MULTIMETERS Digital NEW!

· Overload protect 1000VDC or peak AC on all other ranges Input impedance 10M Ohm on all ranges . Base accuracy range ± 0.5 % to ± 1.0 % • Resistance 2000, 2K, 20K, 200K, 2M, 20M · Audible continuity response lower than 50Ω . DC Voltage 200mV, 2V, 20V, 200V, 1000V AC Voltage 200mV, 2V, 20V, 200V, 700V

DALCO

wave-



LOGIC Probe ORDER Nº 51-1015

- . Length: 8 inches
- Range: 4.5 To 15 VDC
- · Includes Test Leads · Compatible With TTL, DTL, RTL, HTL, CMOS, NMOS Logic

SOLDER ROLL

- · 1 LB Spool
- · 370 deg F melting point
- · Fastest solder
- · Alloy 60/40, tin lead, non
- corrosive flux, Diam. 1.2mm ORDER Nº 51-1005



Universal Audio/video Remote ORDER Nº. 82-1055

· Controls basic functions of TV, VCR, cable box, and CD or laser player • Ergonomic design! Main buttons are in line with natural thumb motion • Two-minute memory allows time to replasce batteries without reprogramming • Programming reminder sticker inside battery compartment • Sleep time for 60 30, or 15 minutes(according to your TV) • Set key recessed to prevent accidental deprogramming Spanish Instruction included. • Requires four AAA Batteries (not included)



Cable (11 brands) · VCR (68 brands) • TV (77 brands) · Compact disc and Laser Disc (94 brands)

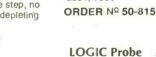
4


MAGNAVOX

Smart. Very smart

9.<u>95</u>

4225 N.W. 72nd AVE MIAMI, FLORIDA 33166 TEL : (305) 716-1016 FAX : (305) 594-6588









Manuf # OS-9020G UNIQUE REALTIME 20MHz 2-CH DUAL TRACE **OSCILLOSCOPE BUILT-IN FUNCTION** GENERATOR Order Nº 50-820

tor of 1mV/div.. Wide dynamic range up to 30MHz without

form distortion • Algebric sum of CH1 and CH2 • Low drift with com-

pensation circuit . Superb trigger sensitivity . Maximum sweep rate of

video signals with internal TV sync. separator • Jittless trigger circuitry · CH1 signal output terminal available · Variable trigger hold-off · High precision X-Y phase difference measurement up to 50kHz • Built-In function generator with BNC output of 50Ω and TTL • Three kinds of waveform are available with 50 output . Flat output waveform fre-

Vertical deflection: . Bandwidth :DC coupled (DC to 20MHz normal),



frequency response . High deflection fac-





New and Pre-Owned Test Equipment

Substantial **SAVINGS** on New & Pre-Owned B+K Precision, Fluke, Hewlett-Packard, Goldstar, Leader, Tektronix, and more ...



January 1997, Popular Electronics



January 1997. Popular Electronics





Multi Voltage Regulated Power Supply

Ideal for projects or any device drawing up to 2A. Fully regulated. Rotary selector switch selects 3, 4%, 6, 7%, 9 and 12V. Color coded binding posts make connection easy.

Sale \$16.95 Reg.\$20.50 #28-2200

Prices Effective November 19, 1996 through January 4, 1997

Hours: M ~F 7 a.m.~9 p.m., Sat. 9 a.m.~6 p.m.,EST.







#21-3210

Micro Vacuum Attachment Kit

VCRs, stereo equipment and more.

Eight piece kit turns any vacuum into a powerful precision mini-vac. Includes three foot hose and

five nozzle attachments. Great for computers,

Rea.\$1]

Authorized Panasonic Quasar/Technics Original Parts Distributor

CODE: POP36

Sale^{\$7.69}

Fast delivery from distribution centers near Reno, NV and Dayton, OH.

CIRCLE 151 ON FREE INFORMATION CARD



No costly school. No commuting to class. The Original Home-Study course prepares you for the "FCC Commercial Radiotelephone License." This valuable license is your professional "ticket" to thousands of exciting jobs in Communications, Radio-TV, Microwave, Maritime, Radar, Avionics and more...even start your own business! You don't need a college degree to qualify, but you do need an FCC License.

No Need to Quit Your Job or Go To School This proven course is easy, fast and low cost! GUARANTEED PASS—You get your FCC License or money refunded. Send for FREE facts now. MAIL COUPON TODAY! Or, Call 1-800-932-4268 Ext. 240

FCC LICENSE TRAINING, Dept. 240 P.O. Box 2824, San Francisco, CA 94126 Please rush FREE details immediately!

STATE _

ZIP



ADDRESS

CITY



January 1997, Popular Electronics 8







Orders: (505) 439-1776 Fax Orders: (505) 434-0234

WEB SITE users.aol.com/wizguru/hi-tech.html

Add \$5 total S/H (US, Canada). 10% Off orders \$100+ Postal M.O. is fastest. VISA, MC OK. COD (\$49-\$999), add \$8. Sold for educational purposes only.

OFIF-THIE-SHIELF HARDWARE Van Eck Systems * Data Card Reader/ Writers* Security/Surveillance *RF/EM/ µWave / Radar / Ultrasonic / IR / Light / Sound Detectors/ Receivers/Xmitters/Jam-mers/Blasters * Neurophone/Rife/Reso-nant Crystal Radionics* EM Lab/Weap-onry/Countermeasures * ESS Infinity De-vices * Voice Disguisers * Lineman's Hand-sets * Bug Detector/Blaster * Phone Color Boxes* DTMF Decoders * Carjack Foiler* Child Finder * Panic Button * Shriek Module * TENS * Subliminal Mixer/Amp (Ultrasound) & Infrasound) * DRIFE MOdule * TENS * Subliminal Mixer/Amp (Ultrasound & Infrasound) * Electronic Dowsers * Hidden Presence De-tectors * Hearing Assistor * Vortex Gen-erator * 6th Sense Communicator * More! Buy Catalog Today!

PECIAL ROJECTS We design/build/repair/modify/consult on any device/system/project - electronic/ computer/mechanical/optical (eg: phone/ auto/security/radionic/lab/energy/HV/ EM/RF/radar/ultrasonic/IR/UV/for business and personal invention needs. Describe & include nonrefundable \$30 pre-engineering fee. Time & cost estimates 7-10 days. Confidentiality guaranteed.

CE

CELLPHONE MODS See our Catalog for our infamous cellphone modification guide (\$59) - detailed, com-prehensive, covers all makes - 10 times more into than competitor's "guide"). Free Data Search: As a special service to our Cellphone Mods customers, we will perform one FREE search of our massive cellphone database. Request by mail (don't fax); include a #10 SASE.

Taky, include a #10 SKSE. PAGER (BEEPER) \$39 Describes in detail how Pagers work, different types and uses, frequencies, advantages over and uses with cellphones, and tips and tricks. And how Pagers are hacked and countermeasures. Includes the plans for your own precord Backut Baciplans for your own Personal Pocket Paging System (transmitter and receiver).



How VM Box systems are 1 used and ways they are hacked. Includes ASPEN, MESSAGE CENTER, BIX, GENESIS, EZ, SYDNEY, PHONE MAIL, CENTAGRAM, CINDY, AUDIX, SPERRY LINK, RSVP, etc. A must for sysops, security types! \$29.

ORDER **TO**DAY!!



loads into other outlets. Also describes meter creep, overload droop, etc. Plans.

AUTOMATIC TELLER MACHINES ---

ATM crimes, abuses, vul-nerabilities and defeats ex-posed1 100+ methods detailed, include: Physical, Reg. E, cipher, PIN compromise, card counterfeiling, magnetic stripe, false front, TEMPEST, Van Eck, tapping, spoof-ing, inside job, super-cool, vibration, pulse, high voltage - others. Case histories, law, countermeasures, detailed security checklist. labeled internal phono: checklist, labeled internal photos, figures. Recent \$350,000 ATM crime spree still unsolved!

COMPUTER Describes in detail how computers pen-etrate each other, and how VIRUSES, TRO-JAN HORSES, WORMS, etc. are implemented. Dozens of computer crime and abuse methods and countermeasures. In-cludes disk filled with hacker text files and utilities, and the legendary FLUSHOT+ protection system (Ed. Choice, PC Maga-zine). BBS advice, password defeats, glos-sary - much more! Manual + PC Disks.

PHREAKING CALLER ID diul/Sinite Although the second secon HACKING ANSWERING MACHINES answering machines are hacked to us ten to - even erase - messages, and to convert them into mini-VMBs, and countermeasurest CARD SCAMS EDIT

cribes every known means of credit card id and scams. Protect yourself! \$29. frau

The most comprehensive survival manual on cons & scams of all kinds - from the classic to hi-tech. Details 100s and many variations, and countermeasures. \$39



:29

Dozens PCB's described - many circuits. Plus Call Forwarding, Conferencing, Phreak History, Glossary, Diverters, Ex-tenders, Loops, REMOBS, Bridging Heads & Cans, Optocom, 3rd Party and many other non-box methods - more! \$29.

PRODUCTSI WILL

BLOW YOUR MINDI MAIL \$5

OR \$1 WITH ORDER!

CABLE BOXES & DESCRAMBLER

TAKE A BITE OUT OF

YOUR CABLE BILL !!!

1(800) 72-BOXES

Electronic **Training Videos**



Learn electronics quickly and easily with UCANDO's computeranimated training videos. Students can learn at their own pace and professionals will find the UCANDO videos to be a valuable source of reference material. If these videos aren't the best learning tools you've ever seen, return them within 30 days for a

complete refund. These videos are being used by Tech-Schools, CET's, Military Branches, Ham Operators, Industries, and more, across the United States and around the world. Order today and see how UCANDO is

"Changing The Way The World Learns Electronics."

VCR Maintenance & Repair ... \$29.95 All others ... \$44.95 each Intro to VCR Repair • Direct Current • Alternating Current • Semiconductors . Power Supplies . Amplifiers . Oscillators . Digital 1 . Digital 2 + Digital 3 + Digital 4 + Digital 5 + Digital 6 + AM Radio + FM Radio Part 1 • FM Radio Part 2 • TV Part 1 "Intro to TV" • TV Part 2 "The Front End" + TV Part 3 "Audio" + Fiber Optics + Laser Technology + SAVE !!! 6 videos for only \$240 or 12 videos for only \$450 1-800-678-6113 VISA



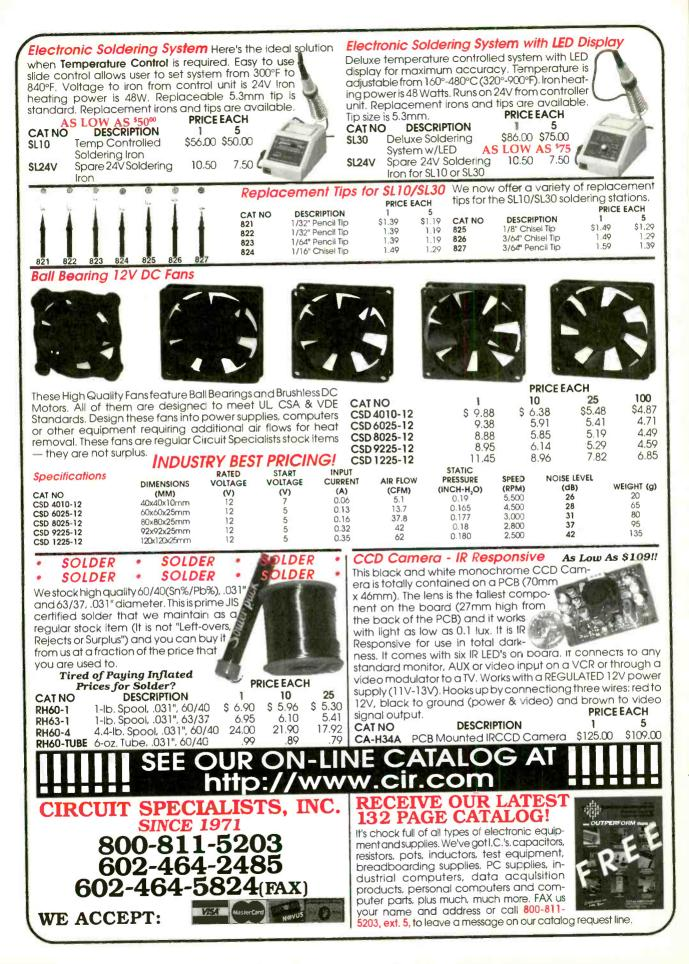
CIRCLE 136 ON FREE INFORMATION CARD

Electronics Popular 1997. January 88




January 1997, Popular Electronics





January 1997, Popular Electronics







Call 800-577-8775

For information regarding all of your BASIC cable needs.

- **5 GOOD REASONS TO BUY OUR FAR SUPERIOR PRODUCT** * PRICE
- *** EFFICIENT SALES AND SERVICE**

AmericanRadioHistory.Co

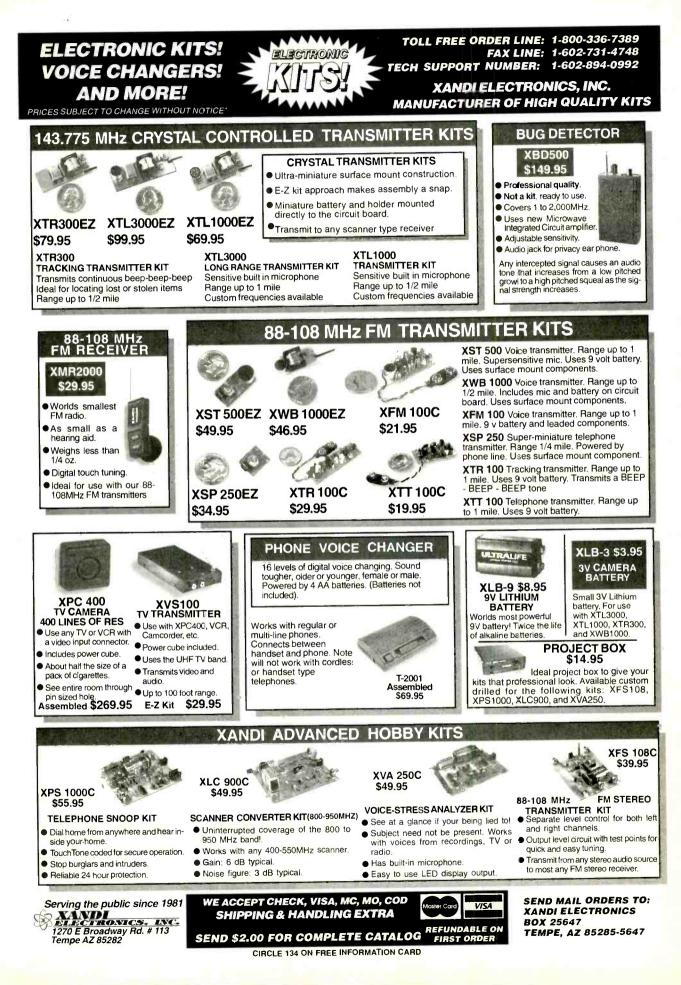
- *** WE SPECIALIZE IN 5, 10 LOT PRICING**
- * ALL FUNCTIONS (COMPATIBLE WITH ALL MAJOR BRANDS)
- * ANY SIZE ORDER FILLED WITH SAME DAY SHIPPING

We handle NEW equipment ONLY - Don't trust last year's OBSOLETE and UNSOLD stock! **COMPETITIVE PRICING—DEALERS WELCOME**

HOURS: Monday-Saturday 9-5 C.S.T.

It is not the intent of B.E.S.W. to defraud any pay television operator an we will not assist any company or individual in doring the same Refer to sales personnel for specifications

P.O. Box 8180 Bartlett, IL 60103 800-577-8775





S January 1997, Popular Electronics

PF5

\$8 50

All payments must be in U.S. funds!

\$50.01 and above

Allow 6-8 weeks for delivery



P.O. BOX 8089, Princeton, NJ 08543-8089

CIRCLE 26 ON FREE INFORMATION CARD

RadioHistory (

Visa, Master Card. American Express, COD, Purchase Order Welcome

95

January 1997, Popular Electronics



Popular 1997 Ianuary



1997, Popular Electronics

January



January 1997.



American Radio History Com



MULTIMEDIA SUBWOOFER **Cross Reference** NOW Find the right Part Checkout and Use. To install and use the Subwoofer, you will need to for vour VCR make or buy a cable with a 3.5-mm phono plug at each end. You are then VCR Cross Reference ready to connect the Subwoofer to Model Numbers & Parts First, connect the multimedia speaker with the built-in amplifier and volume control to your computer. Attach the cable (just described) to the output of that first speaker and to the Fifth Edition input of the Subwoofer (J1). Then plug the other multimedia speaker into the throughput jack of the Subwoofer (J2). The International Models of Certified Destenation Technician 2000 Week Berry Science + Part Workh, 1X, 24109 + (813) 321741 When the input connections are made, turn the volume knob of the Subwoofer down all the way and plug With the the unit into an AC outlet. Play some music or other audio through the mul-**ISCET VCR** timedia speakers, and slowly turn up **CROSS REFERENCE** the Subwoofer volume. If everything is assembled correctly, the Subwoofer This 119-page reference contains should produce deep bass. You'll esboth model and part-number crossreferences updated to include 1994 pecially notice it on games with units. crashes, explosions, and rumbling VCR's are made in a few factories With the Multimedia Subwoofer, from which hundreds of different you'll finally hear and feel all the exbrand names and model numbers identify cosmetically-changed idencitement and power you've been tical and near-identical manufactured missing. Music and your favorite multiunits. Interchangeable parts are very media applications will never be the common. An exact replacement part may be available only a few minutes away from you even though the Get your copy of the manufacturer supplier is out-of-stock. CRYSTAL SET HANDBOOK You may be able to cannibalize scrap Go back to antiquity and build the units at no cost! radios that your grandfather built. Build the "Quaker Oats" type rig, The ISCET VCR Cross Reference wind coils that work and make it look like the 1920's! Only \$10.95 is pre-punched for standard looseleaf binding. ...\$38.00 plus \$3.00 for plus \$4.00 for shipping and handling. Claggk Inc., P.O. Box 4099, shipping for each Reference. Farmingdale, NY 11735. USA Funds ONLY! USA and Canadano foreign orders. Allow 6-8 weeks Claggk Inc. MA01 VCR CROSS REFERENCE OFFER P.O. Box 4099 SILICON-CONTROLLED Farmingdale, New York 11735-0793 Name **RECTIFIER PROJECTS** Business Address 74 City jects using SCR's and other RECTIFIER PROJECTS State Zip Phone Enclose \$38.00 for the Fifth Edition of the ISCET VCR Cross Reference and \$3.00 for shipping for each Reference. The total amount of my order is \$ Check enclosed-do not send cash that uses the output from your stereo to moduor please charge my credit card. Visa MasterCard Exp. Date late the intensity of your lights. And then there Card No. are 20 more. To order-ask for book 1586T, H and include your check for \$12.95 (includes Signature s&h) in US and Canada, and order from -H New York State residents must add applicable local Electronic Technology Today Inc., P.O. Box sales tax to total. US funds only. Use US bank check Ŀ 240, Massapequa Park, NY 11762-0240. US or International Money Order. CB02 funds only, use US bank check or International money order. Allow 6-8 weeks for delivery. MA09

for delivery

1586T-From TAB Books. A

treasure trove of exciting pro-

low-cost thyristor devices for

power-control applications. In-

cludes a sophisticated burglar-

alarm system, an SCR-based

smoke- alarm system, a re-

mote-control garage-door open-

er, and a high-tech light dimmer

(Continued from page 40)

your multimedia speakers.

noises.

same again.

THE CRYSTAL SET HANDBOOK

January 1997, Popular Electronics

NOW MAKE AN EXTRA <u>\$600</u> PART TIME WEEKENDS --- UP TO <u>\$2,000</u> A WEEK FULL TIME IN *Explosive* SATELLITE DISH TV/ELECTRONICS FIELD!

Hottest Career Opportunity Since Invention of the VCR!

See How Fast The Money Rolls In!

Part time: Here's what you can earn over a typical weekend:	
Install 2 Satellite dish systems at \$200 Repair 4 TV's at \$50 each	= \$400 = \$200
Total Weekend Income	= \$600
Full time: Working just five days a week you could easily earn:	
Install 5 Satellite dish systems at \$200 Repair 10 TV's, average \$50 each Clean and adjust 10 CD players, average \$35 each Service 2 Home entertainment centers at \$75	= \$1,000 = \$500 = \$350 = \$150
Total Weekly Income	= \$2,000
In addition you can make big <u>extra</u> p on other supplies you furnish!	orofits

Get in THE FAST LANE on the NEW "INFORMATION SUPERHIGHWAY" Everyone's Talking About!

It's exciting! It's gigantic! The technology of tomorrow is here today! You've been reading and hearing about the amazing Information Superhighway. It's so new that few technicians are equipped to service

Be your own boss! It's quick and easy to become an expert at home in your spare time. Earn really BIG money adjusting, installing and repairing • Satellite dish systems • TVs • Amplifiers • CD players • AM/ FM tuners • Home entertainment centers. Every home, every business, every office in your area desperately needs your expertise!

Your timing just couldn't be better! Never before and probably never again will you have a groundfloor opportunity like this to get into a booming business of your own, make really big money starting right away, be your own boss and enjoy financial freedom and security. The fact you're reading this message shows you're smart enough to realize this!

Satellite dish/TV/Electronics is easy


this fast emerging field! Foley-Belsaw gives you Satellite dish technology (including new mini-dish) along with the electronic expertise you need to make big money servicing TVs and other electronic equipment.

to learn in your spare time at home. This modern, practical hands-on course combines simple step-bystep lessons with easy-to-follow video cassette guidance. No special experience or electronics background is necessary. Just average mechanical aptitude and the ability to follow simple A-B-C repair procedures that are clearly outlined for you.

And when you complete the course you will receive Foley-Belsaw's official diploma attesting to your expertise.



RadioHistory



Send coupon today for FREE Fact Kit. No obligation.

Don't miss out on this once-in-a-lifetime opportunity. Send in the coupon NOW. Get all the facts and study them in the privacy of your own home. There's absolutely no obligation and no salesman will call on you. So don't delay. Mail the coupon today!

5 301 Equi	aw Institute table Road ty, MO 64120-1395	FOLEY BELSRW Since 1926			
YES! With to become	out obligation send free information ki e a professional Satellite Dish/TV/Ele gh extra income. Dept. 31346				
VCR Rep	air-Unlimited profits in this growing	field. Dept. 62574			
	Interested in an exciting, money making career in Computer Repair, Maintenance and Upgrade? Dept. 64471				
	Personal Computer Programming-Learn fast at low cost for big earnings Dept. 35294				
Name					
Address					
City	State	Zip			


SCRAMBI WE CARRY A FULL LINE OF PREMIUM CONVERTERS AND DESCRAMBLERS Scientific Atlanta Compatible Jerrold[™] Compatible Tocom[™] Compatible Zenith[™] Compatible

- Pioneer[™] Compatible
- Oak[™] Compatible

SATISFACTION GUARANTEED OR YOUR MONEY BACK! BEST PRICES FREE CATALOG Please have the MAKE & MODEL # of your full premium service cable box ready when you call

ALLSTAR ELECTRONICS 800-782-7214 HOURS: 9-6 M-F 10-3 Sat EST It is not the intent of Allstar Electronics to defraud an operator. Anyone implying theft of service will be assistance. All brand names are registered trademark ctive owners & are used for reference only, ns Blvd., \$465, Forest Hills, NY 11375, NO NYS S.

THE GREATEST **BOOK EVER!!** SPY



How to Locate and: Bug Anyone — Tap Any Phone — Conduct Video Surveiliance — Instali Latest Counter Measures — Research Anyone — Track Anyone's Assets --- Hire Ex-CIA/XGB Agents. Real Inside Secrets.

Plus, latest in night vision, order satellite photographs of anywhere on earth, best book sources for CIA publications, ID changing, private detective schools, newsletters, courses, and associations, latest B & E tricks, "Recommended (or hated) by CIA directors, the world's most famous private detective, KGB officers... Lee Lapin does it again! THE WHOLE SPY CATALOG (440 pages) \$49.95. PP, orders 1-4115-513-5549, or Intelligence Inc., Dept K, 2228 S. El Camino Real, San Mateo, CA 94403.

Top 50 surveillance product catalog FREE w/order.



Many kits use Surface Mount Technology. Among the kits are an ultra small wireless FM mic, and our new phone transmitter SLeach™ PIC kits include security products such as secure remote keyless entry. SMT kits include our exclusive surface mount soldering guide. Many kits under \$20. Call for a catalog of available kits. All kits are designed and manufactured by IEC.

Pager Decoder Interface kit for PC Only \$19.95 + S&H

uses the popular PD shareware software available on our BBS.

Order 1-800-417-6689

Mon. - Fri. 9AM-5PM ET. Visa, MC, Money Orders IEC, P O Box 52347, Knoxville, TN 37950-2347 Sorry, no refund for used kits. Do not use these devices without authorization from your local officials. Prices subject to change Returns are subject to a restocking fee. ©1997 IEC



If you are not getting this catalog you are missing out on some of the best deals in

electronics today! We have thousands of items ranging from unique, hard-to-find parts to standard production components. Call, write, or fax today to start your free subscription to the most unique catalog in the industry, filled with super values on surplus electronic and hobbyist type items. If you have a friend who would like to receive our catalog, send us their name and address and we will gladly forward them a complementary 100 page catalog.

Why pay more? Call today.





340 East First Street Fax Order Line Dayton, Ohio 45402 1-800-344-6324



WINDOWS 95 -One Step at a Time

Don't know what to do when confronted with Microsoft's Windows 95 screen? Then you need a copy of Windows 95-One Step at a Time. Develop your expertise with the straight-forward presentation of the fre-



quently-used features that make Windows 95 so valuable to the PC user.

To order Book BP399 send \$6.95 plus \$3.00 for shipping in the U.S. and Canada only to Electronics Technology Today Inc., P.O. Box 240, Massapequa Park, NY 11762-0240. Payment in U.S. funds by U.S. bank check or International Money Order. Please allow 6-8 weeks for delivery.

Timid about getting on the... World Wide Web?

You've heard about the Information Superhighway and all the hype that goes with it! Sort of makes you feel timid about getting on the Web. Put your fears aside! A new book, The Internet and World Wide Web Explained, eliminates all the mystery and presents clear, concise information to build your confidence. The jargon used is explained in simple English. Once the techtalk is understood, and with an hour or two of Web time under your belt, your friends will believe you are an Internet ouru!

To order Book #403 send \$6.95 plus \$3.00 for shipping in the U.S. and Canada only to Electronics Technology Today Inc., P.O. Box 240, Massapequa Park, NY 11762-0240. Payment in U.S. funds by U.S. bank check or International Money Order. Please allow 6-8 weeks for delivery.



1-800-344-4465 CIRCLE 149 ON FREE INFORMATION CARE

Order Toll-Free



Inquire for dealers' prices. A.M.C. SALES, INC. 193 Vaquero Dr. • Boulder, CO 80303 Mon.-Fri. 8 a.m.-5 p.m. Mtn. Time 800-926-2488 (303) 499-5405 · Fax (303) 494-4924 Internet: http://www.siteleader.com/ catalogdepot/AMCSC-home.html E-mail: amc-sales@siteleader.com

WNN

800-500-9264

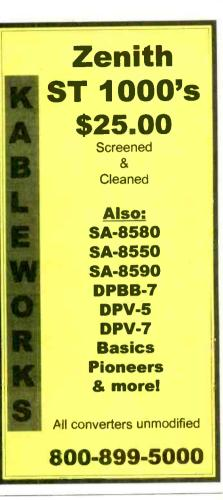
ED DE FERMUS FALLS MAN SEST

See full page ad in The Market Center

Skyvision, Inc:

18" DISH SYSTEM

Nothing Else Compares



BE AN ELECTRICIAN!

Home study. Maintain and install electrical

FREE LITERATURE: 800-223-4542

City/State ______Zip_______ The Electrician School, PCDI, DEPT TEA341 6065 Roswell Road, Atlanta, Georgia 30328

Phone

I

Address

City/Sta



by step plans complete with part source \$14 PLUS \$2.5&h matlon and antenna designs . . . ONLY \$14 NO C.O.D \$

VISA

del 220 is a 80-110MHz RF amplifier that cor FM transmitters and produces a *powerful* 2-15 stereo FM transmitters and produces a powerful 2-15 watt signal could broadcast up to S miles or morel Requires 50-150 mW

tep by step plans complete with part source

Progressive Concepts 0x 586 STREAMWOOD, IL 60107 '36-9822 FAX:(630)736;0353



Fix It Yourself!



It's easy, fast, and rewarding to repair it yourself with the **Electronics Repair Manual!**

Dozens of Fix-It-Yourself Projects for...

- **CD** Players
- **Televisions**
- **Camcorders**
- **Computer Equipment**
- □ Fax Machines
- **Telephones**

- □ Amplifiers
- Car Radios
- Home Appliances
- □ AM/FM Tuners
- ☐ Thermostats
-and more!

Keep Your Skills Up-to-Date!

The Electronics Repair Manual and the Modern Manual Electronics Manual will be a valuable reference for years to come. Supplements, each containing over 125 pages, add new repair projects, valuable insights into new technologies, diagnostic and repair techniques, electronics projects, and more schematic diagrams into your manual. Just \$35 each for Electronics Repair and \$49.50 each for Modern Electronics plus shipping and handling. Supplements are sent 4-5 times a year and are fully quaranteed. Return any supplements you don't want within 30-days and owe nothing. Cancel anytime.

- Hands-on, detailed, troubleshooting instructions
- "How to" primer for test equipment: oscilloscopes, frequency counters, video analyzers, etc.
- Schematic diagrams

NEC


- Trouble analysis flowcharts
- Preventive maintenance techniques
- Safety precaution checklists
- Comprehensive replacement parts list
- Directory of manufacturers

Leading Manufacturers Represented... Emerson • Nintendo • RCA Technics Hitachi Panasonic • Sanyo Toshiba • IBM

- **Pioneer** Sharp Zenith Quasar
 - Sonv and others!



Build It Yourself!







January 1997, Popular Electronics

Converters & Descramblers Call 1-800-715-6789

30 Day Money Back Guarantee



13492 Research Blvd • Suite 120-113 • Austin, TX 7875

SURVEILLANCE

The Latest High Tech Professional Electronic Devices Our latest catalog offers a HUGE selection of surveillance, privacy devices including: hidden video equipment, electronic kits, telephone recording systems, touch tone

decoders, scanners, telephone tap detectors, bug detectors, voice disguisers, telephone scramblers,locksmithing tools,

and more. Catalog \$5.00. SDY OUTLET P.O. Box 337, Buffalo, NY 14226 (716) 691-3476/(716) 695-8660



CLASSIFIED

MISCELLANEOUS ELECTRONICS FOR SALE

THE Case Against Patents. Thoroughly tested and proven alternatives that work in the real world. \$28.50. SYNERGETICS PRESS, Box 809-C, Thatcher, AZ 85552. (520) 428-4073. Visa/MC.

57 Electronic Journals. How to get free subscriptions. \$5.00. CABLETRONICS, Box 30502PE, Bethesda, MD 20824.

POOR reception on your A.M. radio? Our signal booster will help. Guaranteed! Send \$2.00 for details (refundable with order). FALA ELÉC-TRONICS, PO Box 1376, Dept. 4, Milwaukee, WI 53201.

DATA Acquisition/Control. For non-computerexperts. Do-It-yourself! Powerful! Versatile! Low cost! CYBER BOX. Recording: 800-299-6971.

SILENT sam, patented turn signal reminder for all vehicles. Doesn't bug you. Beeps only if you forget to cancel. \$22.00. Free flyer. Toll free 1 (800) 398-5605.

DO-It-Yourself Remote car starter. Save\$\$\$. 800# support. Manufacturer's lifetime warranty. Free bonus if you order today. Only \$109.99. Free shipping. Send chk/moneyorder to, M. AL, Dept-PEN, 20815 Brooklawn, Dearborn Hts., MI 48127-2614.

RC ELECTRONICS. Low cost ways to have your TV repaired. Info: \$10.00. P.O. Box 123, Barberton, Ohio 44203.

PLANS-KITS-SCHEMATICS

TRANSISTOR Data Tables — Given are the basic electronic parameters for the worlds popular transistors in one volume. A must for servicemen, hobbyists and engineers. Order "Transistor Data Tables" (BP401) for only \$9.95 (price includes shipping) from ELECTRONIC TECHNOLOGY TODAY, INC., PO Box 240, Massapequa Park, NY 11762-0240. USA and Canda only. US funds.

CRYSTAL Set Handbook — Visit antiquity by building the radios your grandfather built. Assemble a "Quaker Oats" rig, wind coils that work and make it look like the 1920's! Only \$10.95 plus \$4.00 for shipping and handling. CLAGGK INC., PO Box 4099, Farmingdale, NY 11735. US funds only! USA and Canada — no foreign orders.

HEATH COMPANY is selling photocopies of most Heathkit manuals. Only authorized source for copyright manuals. Phone: (616) 925-5899, 8-4 ET.

AWESOME Kits: Voice changer, levitator, laser, gas sensor and morel Catalog \$1.00. LNS TECH-NOLOGIES, 20993 Foothill Blvd., Suite 307P, Hayward, CA 94541.

HOME automation via phone. No expensive computers. Furnace, air conditioner, on remotely. Plans, \$10.95. AMR CTR., PO Box 1176, Waltham, MA 02254-1176.

NEURAL Network. Study and build this fascinating learning synthetic brain. Details: THINK-2 2-89 Emma, Guelph, ON, N1E 1V1.

HACKERS catalog.Hard-To-Find kits and assembled equipment (Red box, spy, cable etc.).Low prices. \$1.00.SMITH-05, Box 371, Cedar Grove, NJ 07009.

ELECTRONIC Project Kits. www.qkits.com. 1 (888) GO-4-KITS, 292 Queen St., Kingston, ON., K7K 1B8. QUALITY KITS.

MONITORS made simple. Learn to repair computer monitors! Case studies, illustrations, parts sources, manufacturers included! 136 pages, softcover. \$19.95 + \$2.50 shipping. Order today! Send check or money order to PIKES PEAK PRESS, 321 W. Henrietta Ave., P.O. Box 1801, Woodland Park, CO 80866. (719) 687-1499.

AmericanRadioH

SCHEMATICS, info for antique, later, recent radio, hi-fi. From Riders & OEM. \$10.00 research not refundable but applicable (\$10.00 page) if available. PO money order only. RADIOSOUND, 13436 Cedar, Cleveland, OH 44118.

ELECTRONIC Kits: Big selection for hobby/ home/car/garden/pets/family security. Save money by assembling eventhing yourself. Free catalog! TECHNO LAB, 1035 S. Hayworth Ave., Los Angeles, CA 90035. Phone: (213) 931 8084, Fax: (213) 931-8614.

MEASURE DC, ELF magnetic fields 10,000X weaker than Earth's. Fluxgate magnetometer sensor element plans \$12.00. Kit \$39.00 includes parts for two sensors, gradiometer schematic. **RHR LABORATORIES**, 207 Harding, Richmond Hill, ON, L4C 8X6, Canada (905) 884-2392.

DESCRAMBLERS! Build your own with seven Radio Shack parts! 7 Easy Steps!! Plans, + Bonus. Info-package, send \$7.50 + \$2.50 (p&h) PAUL & CO., P.O. Box 100, Desplaines, IL 60016,

TESLA coil parts. Prewound secondarys, new transformers, and high voltage capacitors. Send \$1.00 for catalog. ADC, 4576 La Mesa Rd., Phelan, CA 92371.

COMPUTER SOFTWARE

ZSORT. Sort huge files fast. Disk \$5.00. Manual \$10.00. Box 12238, Lexington, KY 40581-2238.

COMPONENTS

RESISTORS 20 for \$1.00. LEDS 4 for \$1.00. Catalog \$1.00. ZIPFAST, Box 12238, Lexington, KY 40581-2238.

CRYSTALS: 2Way/pager/scanner/microprocessor, delivery/performance guaranteed. Prototype/productions runs welcome. VELCO ELECTRONICS, (716) 924-2073.

SECURITY

ELECTRONIC sales of security systems for home, apartment, or business, will send information, call (812) 295-4240.

REPAIRS-SERVICES

COMPUTER repairs only \$59.95!! Parts extra! Sales, service, upgrades and more. BEACH RA-DIO, Quincy, MA. (617) 823-2985 or (617) 928-0626.

RADIO and TV technicians wanted world wide. Send SASE for free details. J. MUNETT, 132-33PE 75th Street, Jamaica, NY 11414.

TEST EQUIPMENT

TECHNICIANS: Electronic component tester for use with oscilloscope. Satisfaction guaranteed. \$29.95 plus S&H. Info: ELECTROHM, 529 Brentwood, Lawrence, KS, 66049. Fax: (913) 832-2481.

BUSINESS OPPORTUNITIES

START your own technical venture! Don Lancaster's newly updated Incredible Secret Money Machine II tells how. We now have autographed copies of the Guru's underground classic for \$18.50. SYNERGETICS PRESS, Box 809-C, Thatcher, AZ 85552. (520) 428-4073. Visa/MC.

January 1997,

Popular Electronics

CLASSIFIED

INVENTIONS, ideas, new products! Presentation to industry/exhibition at national innovation exposition. Patent services. 1 (800)-288-IDEA.

TELEVISION pays! Join us marketing the fastest selling, most advanced digital minidish satellite home entertainment system. Discount prices. You profit! Call STAR VISION DIRECT for free information: (800) 899-9707, 8am-10pm Pacific.

EDUCATION

LEARN IBM PC Assembly Language. Disk \$5.00, Book \$18.00. ZIPFAST, Box 12238, Lexington, KY 40581-2238.

WINDOWS 95 Kickoff — Staring at Windows 95 and not knowing what to do? Then get your per-sonal copy of "Windows 95-One Step at a Time" (BP399). Only \$9.95 (price includes shipping) from ELECTRONIC TECHNOLOGY TODA', INC., PO Box 240, Massapequa Park, NY 11762-0240. USA and Canada only. US funds.

FCC/CET software. General Radiotelephone, CET preparation. Five 3.5 inch diskettes. Q/A for-mat: interactive, comprehensive. EGA/VGA. Complete program, \$35.00. TUTOR-TECH, 170 Locksunart Way, #2, Sunnyvale, CA 94087. (408) 481.9542 481-9543

CELLULAR TELEPHONES

No second line charge! Enjoy convenience of multiple phones on one number. 1 (800) 227-8290. ohtind@aol.com

CABLE TV

ATTN. CABLE box owners! Order your ID signal stopper now. Send \$23.00 to R.R. ENTERPRISE, Box 3532, Easton, PA 18043.

CABLE descrambling, new secret manual. Build your own descramblers for cable and subscrip-tion TV. Instructions, schematics for SSAVI, gated sync, sinewave, some free methods (HBO, Cin-emax, Showtime, UHF, Adult)\$12.95, \$2.00 postage.CABLETRONICS, Box 30502PE, Bethesda, MD 20824

CABLE TV equipment & accessories. Whole-salers welcome! 30 day moneyback guarantee! Free catalog! PROFORMANCE ELECTRONICS, INC., 1 (800) 815-1512.

CABLE descrambler! Anyone can build in seven steps with Radio Shack parts. Plans/kit from \$5.00. plus free bonus. 1 (800) 818-9103.

DESCRAMBLE cable using simple circuit. E-Z to follow instructions \$10.00. Complete kit with free "Bullet Stopper". \$20.00.1 (800) 522-8053.

CABLE "Bullet Terminator/I.D. Blocker". Electronically shields yourself and your box. Factory direct. Lifetime guarantee. \$14.95. 1 (800) 820-9024.

CABLE TV notch filters. Request our free broor write to STAR CIRCUITS, PO Box 94917, Las Vegas, NV 89193. Visit our web site at http://ourworld.compuserve.com/homepages/starcircuits

CABLE converters and test modules. Money back guarantee. Extremely competitive. Whole-sale pricing. Catalog. Credit cards. 1 (888) 443-9185.

CABLE box discount, original equipment, descramblers, converters, Super-Q, quantity dis-count, call now. We'll meet or beat the competition. TC TRONICS, 1 (718) 349-6506.

CABLE TV, descramblers, converters. Quantity discounts. 30 day free trial. Competitive prices. Call now! 1 (800) 322-0921 REGAL SALES, INC.

DESCRAMBLE cable with simple circuit added to Radio Shack RF modulator and using VCR as tuner, instructions \$10.00. TELCOM, PO Box 832P01, Brusty, LA 70719.

"BULLET Zapper" and "I.D. Killer" Modules In-cludes free descrambler plans! VISA/MC/AMEX/ COD: \$10.00. (3/\$22.00). (912) 937-5485 ext. 5. BEL-LABS.

CABLE box, master files & test modules for all types of CATV converter units. (909) 986-0971.

SATELLITE EQUIPMENT

VIDEOCYPHER II descrambling manual. Sche-matics, video and audio. ExplainsDES, EPROM, CloneMaster, Pay-per-view (HBO, Cinemax, Showtime, Adult, etc.) \$16.95, \$2.00 postage. Schematics for Videocypher Plus, \$20.00. Sche-matics for Videocypher 032, \$15.00. Collection of Software to copy and alter EPROM codes, \$25.00. VCII Plus EPROM, binary and source code, \$30.00. CABLETRONICS, Box 30502PE, Bethesda, MD 20824.

OBTAINING Sound for yourVCII and VCII Plus is easy. No codes needed. Also DSS Test Card information. Details: 1 (800) 211-5635.

IMPROVE your satellite picture. Focus Max-imizer is a diagnostic tool that optimizes feedhorn spacings. \$26.50. Free brochure. WATERSHED ELECTRONIC DEVELOPMENT (800) 756-7854.

SOUND for Videocypher-II and plus without codes. Free details. SASE. NASSIRIAN, Box 382-P, Rio Linda, CA 95673.

KU Satellite systems from \$349.50 complete. Unique manual tracking system computer de-signed for your latitude and longitude. Free brochure. (520) 624-3907.


MINIDISH satellite systems, surround sound, big TVs, total home entertainment systems. Call STAR VISION DIRECT for free information and our discount prices: (800) 899-9707, 8am - 10pm Pacific

STAY informed on the satellite TV underground. Subscribe to the North Star Gazer! Published monthly. \$48.00 year. NORTH STAR, P.O. Box 1023, Lapeer, MI 48446. (810) 664-4022.

AUDIO-VIDEO-LASERS

VIDEO stabilizer: Video Megic II. Eliminates all the latest copyguards on rented videotapes. Copy all videotapes without any distortion. 30 day moneyback. AC powered. \$45.95 w/ship-ping. STAR DEVELOPMENT, Box 92457, Mil-weukee, WI. 53202 (414) 850-1471.

LASER projectors - complete professional sys-tems starting at \$695.00. BeamScan by RED LINE LASER PRODUCTS. (314) 831-3014.



Create Your Own Virtual Worlds and Share Them with **10 Million People!**

- Learn How to Build Your Own Virtual Reality "Virtual Worlds" Quickly and Easily!
- Section 2014 Secti them on the Internet for Others to Explore!
- Explore your Worlds with your PC monitor and keyboard, or with Greater Immersion using Lowcost Homebrew Virtual Reality Equipment!

Convert this \$69 Mattel Powergloven into a VR Glove! Save \$Thousands! We show you how, and where you can buy Powergloves!



VR Goggles with head acking cost over \$4,000 only a few years ago. Now they're under \$500! And 3-D VR Shutter Glasses are under \$100! Now Immersive VR is affordable!

"A Smorgas porg of info on VR!" -Sid Mirzad "I love it! At under \$5 per book, don't miss out on this Incredible Value!" -Pam Eifert

Desktop VR contains a complete primer on using VR on your PC, plus:

Whereto get low cost HMDs (head mounted displays) & other equip

The famous Mattel Powerglove hack (converting a \$89 Powerglove for use with VR) . Powerglove sources Listings of virtual world building software Comprehensive listings of HMD competition, with popular games & software + Plus much more! + 36 pp.

VRML Primer explains VRML (Internet's "VR Modeling Language"), plus: • Building virtual worlds on the Internet + Virtual world authoring software & where to get it . Great VR worlds to visit on the Internet . Putting vour virtual world on the Internet + More! + 32 pp.

Special Report: Virtual Reality an Exploding Technology Exclusive report on the explosion of VR in medical, amusement, consumer & other arenas . News blurbs on market entry by heavyweights & Fortune 500's . The VR marketplace . 28 pp.

VR InfoMania Time saving valuable resources Including Listings of Internet websites devoted to VR

Listings of VR books

Listings of VR magazine articles & research papers + Listings of Internet FTP download sites & VR-related newsgroups . Article listings from back issues of VR magazines . Where to go to experience real VR . Reviews of popular VR books . Glossary of VR terms . Great VR applications The future of virtual sex . Plus Much More! . 88 pp.

BOUBLE BONUN

VR Resource Directory is your guide to over 600 companies involved with VR products, software, R&D & consulting, plus professional trade organizations, clubs, more / 80 pp. Yours absolutely FREE

VR Cartoons featuring dozens of funny carbons about VR / Yours absolutely FR Limited printing, don't miss out / Order today /



ADVERTISING INDEX

Popular Electronics does not assume any responsibility for errors that may appear in the index below.

Free	Information Number	Page
—	Aegis Research, Canada	
_	AES	99
26	Alfa Electronics	
28	All Electronics	
137	Allison Technology	85
_	Allstar Electronics	102
	AMC Sales	103
-	American Innovations	84
-	Andromeda Research	9 <mark>9</mark>
-	Basic Electrical Supply	92
32	C&S Sales, Inc.	96
_	Cable Discount	
	Circuit Specialists	
	CLAGGK Inc	100
	Cleveland Institute of Electro	onics .53
-	Command Productions	<mark>8</mark> 4
-	Comtrad <mark>Indu</mark> stries	.5, 9 , 13
-	Consumertronics	
170	Cook's Institute	22
150	Dalbani	79
148	Electronic Rainbow	
-	Electronic Technology Today	.77, 94
158	Fluke	<mark>2</mark> 1
-	Foley-Belsaw	1 <mark>0</mark> 1
	Forest Electronics	84
—	Fotronic Corporation	<mark>8</mark> 1
	General Device Instruments	100
<u> </u>	Grantham College of Engine	ering.4
-	Greenleaf Electronics Inc	<mark>.8</mark> 6
-	Home Automation Systems	<mark>10</mark> 7
-	I.E.C.	
-	Information Unlimited	80
-	Intelligence I.	102
13	Interactive Image Technolog	ies CV2
-	Intronics, Inc.	100
-	Kableworks	<mark>103</mark>
- 1	KDE Electronics	85
-	Learn Inc.	19
151	MCM	83

Free	Information Number	Page
—	Mega Electronics	106
149	Mendelson's	102
—	Mental Automation	92
171	MicroCode Engineering	
157	MicroCode Engineering	CV3
<u> </u>	Millennium Enterprises	108
	Modern Electronics	106
16 4	Mouser Electronics	22
-	NRI Schools	69
	Ohio Automation	
43	Optoelectronics	CV4
_	Orion Electronics	
-	O <mark>WI</mark>	
147	Parts Express	
47	Prairie Digital Inc.	
46	Print	
45	Print	
	Professional Book Group	63
_	Quality Entertainment	
-	Silicon Valley Surplus	106
-	Skyvision Inc	
-	Smithy Company	<u>10</u> 7
_	Synergex Scientific	<mark>.</mark> 89
	Tab Books	<mark>35</mark>
_	T.C. Tronics	89
_	Tecma Maquila Services	7
_	Tech Serv	99
146	Telulex	92
136	UCANDO Videos	
_	US Cyberlab	103
_	Virtual Reality Publishing	
_	Visual Communications	
	Weeder Technologies	
	Weka Publishing	104
172	Windjammer Barefoot Crui	ses63
-	World College (Div. of C.I.E	.)11
	WPT Publications	106
1 <mark>34</mark>	Xandi Electronics	93

ADVERTISING SALES OFFICES

Gernsback Publications, Inc. 500 Bi-County Blvd. Farmingdale, NY 11735-3931 1-(516) 293-3000 Fax 1-(516) 293-3115

Larry Steckler, EHF/CET President (ext. 201)

Christina Estrada Assistant to the President (ext. 209)

For Advertising ONLY 1-516-293-3000 Fax 1-516-293-3115

Larry Steckler publisher

Arline Fishman advertising director (ext. 206)

Michele Torrillo advertising assistant (ext. 211)

Adria Coren credit manager (ext. 208)

Subscription/ Customer Service/ **Order Entry** 1-800-827-0383 7:30 AM - 8:30 PM EST

ADVERTISING SALES OFFICES EAST/SOUTHEAST

Stanley Levitan Eastern Sales 1 Overlook Ave. Great Neck, NY 11021-3750 1-516-487-9357, 1-516-293-3000 Fax 1-516-487-8402

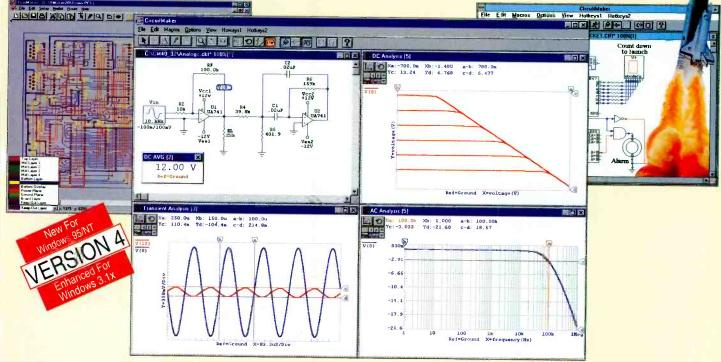
MIDWEST/Texas/Arkansas/ Oklahoma, Colorado, Arizona

Ralph Bergen Midwest Sales One Northfield Plaza, Suite 300 Northfield, IL 60093-1214 1-847-559-0555 Fax 1-847-559-0562 bergenrj@aol.com

PACIFIC COAST/Mountain States

Anita Bartman Hutch Looney & Assoc., Inc. 6310 San Vicente Blvd. Suite 360 Los Angeles, CA 90048-5426 1-213-931-3444 (ext. 227) Fax 1-213-931-7309

CircuitMaker® The Virtual Electronics Lab®



Professional Schematic Layout

CircuitMaker's schematic capabilities are unmatched and include many advanced editing features not found in similar programs. These powerful features minimize the time and task associated with drawing a schematic and insure a professional looking final product. Printout and export options are numerous and results are of the highest quality. But that's what people have come to expect from CircuitMaker.

Unlimited, Indestructible Devices

CircuitMaker ships with over 1500 devices. That's more (at no additional cost) than any competing product. If you need a device that is not included, CircuitMaker provides industry standard SPICE import and a powerful macro capability. These indestructible devices accurately emulate actual devices and enable the user to try all those "what if" scenarios with no risk and at no additional cost.

Accurate Simulation & Advanced Analysis

CircuitMaker features analog, digital and mixed-mode simulation. Obviously, simulation is of no value if the results are not accurate. CircuitMaker's simulation engine is based on Berkeley SPICE3, which is renowned for it's accuracy. That's why we can factually state that CircuitMaker provides it's user with the most accurate simulation available. Furthermore, CircuitMaker provides a wealth of analysis capabilities not found in other products in it's class. No other product offers this much simulation muscle at such a reasonable price.

Printed Circuit Board Output

CircuitMaker's PCB output capability helps you complete your design cycle, by generating a netlist that can be imported into any compatible PCB program. This is not a costly "add-on module", it comes standard with every copy of CircuitMaker. MicroCode Engineering also offers TraxMaker, a professional level, PCB layout and autorouting program for just ^{\$}299. Used in conjunction with CircuitMaker, TraxMaker completes a powerful end-to-end circuit design system.

Advanced Mi. Schematic Cap	Digital Xed-Mode alic Feature	Analog, an Simulation	SPICE Companie	Exportin	PCB E	Retail	Price
CircuitMaker	YES	YES	YES	YES	YES	YES	\$299
Electronics Workbench	YES	NO	YES	NO	NO	NO	\$299
Electronics Workbench Engineer's Pack	YES	NO	YES	NO	YES	YES	\$599

"CircuitMaker Shocks The Competition, With An Unbeatable Bottom-line"

Total Customer Satisfaction

At MicroCode Engineering we are committed to total customer satisfaction. When you purchase CircuitMaker you have the confidence of knowing that a trained staff of professionals is available to serve you after the sale. Our free unlimited customer service is second to none! Whether you have general or technical questions they will be answered promptly by a knowledgeable representative.

FREE Functional Demo

A free functional demo is available on the Internet at http://www.microcode.com, on CompuServe (GO MICROCODE) and on America Online by doing a file search for CircuitMaker.

Call now to order or request additional information 800-419-4242

MicroCode Engineering Inc. • 573 W 1830 N Suite 4 Orem UT 84057-2030 USA • Phone 801-226-4470 Fax 801-226-6532 • Internet http://www.microcode.com CIRCLE 157 ON FREE INFORMATION CARD

a counter, a recorder, a decoder.

switches

Deviation.

Strength,

- Elizabeti

•Two-Line LCD display first 4m

CTCSS, DCS. DTMF. Sign

or

between

Numerical

displays frequency. Seco



U.S. Patent No. 5,471,402

NMEA-0183 GPS Interface,-Connect your GPS to the Xplorer for Mapping applications. (GPS and Mapping

The New Xplorer Test Receiver. Ideal for any two-way communications testing or monitoring. The Xplorer is a value packed performer integrating the functions of a CTCSS, DCS, and DTMF Decoder, Frequency Recorder, Nearfield Receiver and more into one hand-held unit. No more guessing when programming a frequency for monitoring-the Xplorer captures nearfield frequencies off the air from 30MHz - 2GHz in less than 1 second. The New Xplorer; providing the power of handheld portability with state of the art functionality and performance.

•Built-in Speaker. All frequencies received are demodulated for instant monitoring.

•Easy touch control pad. F1 & F2

keys control all Xplorer functions. Hold, Skip, Store

through the keypad.

and Lockout all enabled

and the last instrument you will ever <u>NEED</u>.

Features & Specifications

TOELECTRONIC

•Frequency Lock Out, Manual Skip, and Auto or Manual Hold

- •Internal Speaker, Audio Earphone/Headphone Jack
- •Built-in PC Interface, PC Connection Cable and Download Software included
- •Relative ten segment Signal Strength Bargraph
- •Optimum Maximized Sensitivity for increased nearfield distance reception
- •Tape Control Output with Tape Recorder Pause control relay and DTMF Encoder for audio data recording
- •High speed FM Communications Nearfield Receiver, sweeps 30MHz 2GHz in less than 1 second •Two line LCD displays Frequency and either CTCSS, DCS, DTMF, Deviation or Signal Strength
- •Two line LCD displays Frequency and either CTCSS, DCS, DTMF, Deviation of Signal Strengt •NMEA-0183 GPS Interface provides tagging data with location for mapping applications
- •NMEA-0183 GPS interface provides tagging data with rocation for inapping approximate provides tagging data with rocation for inapping approximate approximate of the second state of the
- •Built-in Rapid Charge NiCad Batteries with 5 hour discharge time and Power Supply included •Numerical Deviation Display with 1-10kHz and 10-100kHz ranges
- Telescoping Whip full range Antenna included ACTORY DIRECT ORDER LINE 800 • 327 • 5

5821 NE 14th Avenue • Ft Lauderdale, FL • 33334 • Tel: 954-771-2050 • Fax: 954-771-2052 Visa • MasterCard • C.O.D. Prices and Specifications are subject to change without notice or obligation *Contact Optoelectronics for mapping software available* CIRCLE 43 ON FREE INFORMATION CARD

Check Out Out Web Site: opwelectronics.com