


NRI "hands-on" training in Television, Communications, Electronics and Computers can give you as much as 2 years of on-the-job experience.





EARN YOUR FCC LICENSE - OR YOUR MONEY BACK

NRI Communications training programs will qualify you for a First Class Commercial Radiotelephone License issued by the Γ CC. If you fail to pass the FCC examinations for this license after successfully completing an NRI Communications course we will, on request, refund in full the tuition you have paid. This agreement is valid for the period of your active student membership and for six months after completion of your training. No school offers a more libera FCC License agreement.

Experience is still your best teacher



NRI Achievement Kit is educator-acclaimed and the original "starter" kit in home study training. Imitated but never duplicated, this kit is designed and personalized for you and your training objective. It has one purpose — to get you started quickly and easily.



"Bite-Size" Texts average an easily-digested 40 pages of well-illustrated, scientifically prepared subject matter in the course of your choice. Questions in each book are carefully hand-graded and returned to you with helpful instructional notes. You get unlimited personal help from the day you enroll.



Designed-For-Learning Equipment Like this phone-cw transmitter (Kit #7 in the Communi-

Like this phone-cw transmitter (Kit #7 in the Communications course) is engineered from chassis up to demonstrate principles you must know. NRI does not use modified hobby kits for training, but the finest parts money can buy, professionally and educationally applied.

... here's how you get it with unique NRI training at home

Ask any teacher, job counselor, engineer, technician or prospective employer about the need for practical application of theory in Electronics. He'll tell you Electronics is as much a "hands-on" profession as dentistry or chemistry. That's how you learn at home with NRI. You prove the theory you read in "bitesize" texts, by actual experimentation with the type of solid-state, transistor and tube circuits you'll find on the job today — not hardware or hobby kits. You introduce circuit defects, analyze results, discover quickly the kind of trouble-shooting and design techniques that will make you employable in Electronics.

Train with the leader - NRI

NRI lab equipment is designed from chassis up for effective, fascinating training - not for entertainment. The fact that end results are usable, quality products is a bonus. In Communications, for example, you build and analyze, stage by stage, your own 25watt phone/cw transmitter. It's suitable for use on the 80-meter amateur band, if you have an interest in ham radio. In TV-Radio Servicing your practical training gives you your choice of monochrome or color TV sets. All training equipment is included in the low tuition - you pay nothing extra. Discover for yourself the ease, excitement and value of NRI training. Mail postage-free card today for new NRI Catalog ... or use the coupon below. No obligation. No salesman will call on you. NATIONAL RADIO INSTITUTE, Washington, D.C. 20016.

If you h	PROVED UNDER NE ave served since January 31, 19 eck GI line on postage-free	55, or are in service
	MAIL THIS COUPON IF CARE	D IS GONE
nri	NATIONAL RADIO INS Washington, D.C. 20016 Please send me your new NRI C no salesman will call and the	1-123 Catalog. I understand
Name		Age
Address	<u></u>	
City	State	Zip
ACCR	Check for facts on new	

DECEMBER 1973

Popular Electronics LARGEST-SELLING ELECTRONICS MAGAZINE

INCLUDING Electronics World

FEATURE ARTICLES

- 27 ELECTRONICS IN CAMERAS David F. Plant & Lewis Eigen Making picture taking easier.
- 31 EXPERIMENTS WITH A SHORTWAVE RECEIVER C. M. Stanbury II Five ways to increase your enjoyment of this hobby.
- 40 SPECIAL REPORT ON HI-FI A roundup of developments in four important areas.

FOUR-CHANNEL FIRMS UP Leonard Feldman TRENDS IN TAPE MACHINES Herman Burstein TRENDS IN RECORD PLAYING EQUIPMENT Julian D. Hirsch TRENDS IN SPEAKERS Victor Brociner

CONSTRUCTION STORIES

- **34 BUILD A LOW-COST OP-AMP TESTER** Harry Garland & Roger Melen Op-amp IC's check other op-amp IC's.
- 58 AN ELECTRONIC SIREN Paul Eisenbrandt New approach for an auto burglar alarm.
- 59 HOW TO ADD LUXURY FEATURES TO ELECTRONIC DIGITAL CLOCKS Improvements you might want to add.

MAKE YOUR DIGITAL CLOCK "FAIL SAFE" Calvin Diller UNIVERSAL DIGITAL CLOCK ALARM FUNCTION Edward Friedman ALARM SYSTEM FOR THE POPULAR ELECTRONICS "LOW-COST DIGITAL CLOCK" David Reese

78 FOUR-WAY FLASHER M. D. Hilker

ZIFF-DAVIS PUBLISHING COMPANY Popular Electronics Including Electronics World Editorial and Executive Offices One Park Avenue, New York, New York 10016 212 679-7200 William Ziff, President W. Bradford Briggs, Executive Vice President Hershel B. Sarbin, Senior Vice President, Secretary, and Treasurer Philip Sine, Senior Vice President, Marketing Frank Pomerontz, Vice President, Marketing Frank Pomerontz, Vice President, Production Edward D. Muhlfeld, Vice President, Avaition Division Irwin Robinson, Vice President, Travel Division George Morrissey, Vice President Sidney Holtz, Vice President Sidney Holtz, Vice President Lawrence Sp-rn, Vice President, Circulation

POPULAR ELECTRONICS Including ELECTRONICS WORLD, December, 1973, Volume 4, Number 6. Published monthly at One Park Ave., New York, NY 10016. One year subscription rate for U.S., U.S. Possessions and Canada, S6.00; all other countries, S7.00. Second class postage paid at New York, N.Y. and at additional mailing offices. Authorized as second class mail by the Post Office Department, Ottawa, Canada and for payment of postage in cash. Subscription service and Forms 3579: P.O. Box 2774 Boulder, CO 80302. Editorial offices for manuscript contributions, reader inquiries, etc.: One Park Ave., New York, NY 10016.

POPULAR ELECTRONICS Including ELECTRONICS WORLD is indexed in the Reoder's Guide to Periodical Literature.

Copyright © 1973 by ZIFF-DAVIS PUBLISHING COMPANY. All rights reserved.

POPULAR ELECTRONICS Including Electronics World

EDGAR W. HOPPER Publisher ARTHUR P. SALSBERG Editorial Director MILTON S. SNITZER Editor LESLIE SOLOMON Technical Editor JOHN R. RIGGS Managing Editor EDWARD 1. BUXBAUM Art Director ALEXANDER W. BURAWA Associate Editor ANDRE DUZANT Technical Illustrator ELLEN S. FINKELSTEIN Editorial Assistant JOHN T. FRYE LOU GARNER

J. GORDON HOLT WALTER G. JUNG MATT P. SPINELLO Contributing Editors JOSEPH E. HALLORAN Advertising Director JOHN J. CORTON Advertising Soles MADELEINE LITTMAN Advertising Service Manager PEGI MCENEANEY Executive Assistant STANLEY NEUFELD Associate Publisher FURAN H. HEBB Group VP, Electromes & Photo

THE SCENES

- 12 STEREO SCENE J. Gordon Holt
- 22 HOBBY SCENE
- 76 CB SCENE Matt P. Spinello
- 79 SOLID-STATE Lou Garner
- 83 TEST EQUIPMENT SCENE Leslie Solomon

PRODUCT TEST REPORTS

- **63** TEAC MODEL 450 CASSETTE TAPE DECK
- 65 TECHNICS BY PANASONIC MODEL SA-6000X RECEIVER
- 68 HEATH MODEL GR-110 VHF SCANNING MONITOR RECEIVER
- 69 MITS MODEL 1440 DIGITAL ELECTRONIC CALCULATOR
- 70 B&K MODEL 281 DIGITAL MULTIMETER

DEPARTMENTS

- 6 EDITORIAL Milton S. Snitzer The Electronics Seer
- 8 LETTERS
- 24 TIPS & TECHNIQUES
- 25 NEWS HIGHLIGHTS
- 86 NEW PRODUCTS
- 90 NEW LITERATURE
- 92 ELECTRONICS LIBRARY
- 94 EDITORIAL INDEX TO VOLS. 3 AND 4

150

Aß

COMING NEXT MONTH

Build an Electronic Digital Wristwatch Design Yaur Own Hi-Fi Bass Reflex Speaker System

Microphones for CB'ers and Hams Electronic Music Pitch Standards

Midwestern Office The Pattis Group, 4761 West Touhy Ave., Lincalnwaad, Illinais 60644, 312 679-1100 GERALD E. WOLFE, DICK POWELL DICK GOVATSKI, MANLEY LUDWIG

Western Office 9025 Wilshire Boulevard, Beverly Hills, California 90211 213 273-8050; BRadshaw 2-1161 Western Advertising Manager, BUD DEAN

> Japan: James Yagi Oji Palace Aoyama; 6-25, Minami Aoyama 6 Chome, Minato-Ku, Tokyo 407-1930/6821



MPA Member Audit Bureau of Circulations



Ziff-Davis also publishes Boating, Car and Driver, Cycle, Flying, Modern Bride, Popular Photography, Skiing, and Stereo Review.

Forms 3579 and all subscription correspondence should be addressed to POPULAR ELECTRONICS Including ELEC-TRONICS WORLD, Circulation Department, P.O. Box 2774, Boulder, CO 80302, Please allow at least eight weeks for change of address. Include your old address, as well as new-enclosing, if possible, an address label from a recent issue.

Editorial contributions must be accompanied by return postage and will be handled with reasonable care; however, publisher assumes no responsibility for return or safety of art work, photographs or manuscripts.

DECEMBER 1973



By Milton S. Snitzer, Editor

THE ELECTRONICS SEER

As 1973 closes, we look ahead to the new year. What will it bring in consumer electronic products and devices? How will it affect the editorial content of POPULAR ELECTRONICS?

With a report in our hands predicting that 4.78 million solid-state *digital* watches will be sold in 1980, you can be sure that PE will cover this exciting new product. In our next issue, in fact, we will feature a do-it-yourself electronic digital wristwatch!

The "mini" electronic calculator market, which took the U.S. public by storm in 1973, will doubtlessly follow its upward thrust in '74. Thanks to MOS chips and high production, prices will be driven lower than ever. More and more companies will enter the field. For example, National Semiconductor is marketing its own \$39.95 six-digit calculator; others are shooting for 8-digit, four-function "teaching machine" calculators at under \$30 by next fall. With MOS metric conversion chips already on the market, metrication calculators will surely exhibit substantial growth in '74.

Slow-scan TV now has a foothold with radio amateurs (August 1973, POPULAR ELECTRONICS). Sight with sound promises to grow as additional manufacturers enter the field. Watch PE in '74 for an exciting SSTV "first."

Automotive electronics will display a sharp increase in '74 A potpourri of automotive electronics applications you can try out for yourself will be presented shortly in PE so that your older car can be modernized.

Integrated circuits in the four-channel hi-fi field will be very much in evidence in '74 for SQ, CD-4 and QS. One-chip decoders are not yet in the cards, though. Seems that manufacturers are opting for three-chip designs which are, at this time, more economical than the single-chip approach. More on this in later issues.

Test instruments, too, will be the beneficiary of new devices, as illustrated by our "Super Audio Sweeper" published last October. Price barriers are being broken by instrument manufacturers who were formerly targeting only the professional market. Witness Hewlett Packard's jazzy digital VOM in last month's PE test report; Ballantine and Weston have also broken the price curtain for the nonprofessional electronic test instrument user. And wait 'til you see what we have for you in the 1974 construction project hopper!

Electronic music is gathering a large following. The growing field will expand in '74 and PE will be right on top of it with Don Lancaster's articles, as well as others.

As a final sign of the times and the future, consider this: a shortage of the lowly 0.1- μ F capacitor is holding up present production of calculators.

Best Wishes for a Joyobs Holiday Season and a Happy New Year



INTRODUCING THE NEW ...

BOSE 901 SERIES II

_BOSE 501 SERIES II

The original BOSE 901 was the product of a twelve year research program on acoustics.* The large sales that have grown from the worldwide acceptance of the 901 now support what we believe is the industry's most sophisticated team of researchers, dedicated to improving home music systems. All forms of loudspeakers, new and old, are studied.

The concepts of direct and reflected sound, acoustically-coupled full-range speakers, active equalization, and flat power radiation have emerged from the research as fundamental for optimum music reproduction. We doubt that these will change.

However, what is changing is the accuracy with which we can realize these concepts in a producible speaker design and the adaptability of the design to a wider range of home environments. The 901 SERIES II represents the combination of all the technological advances that have emerged from our research department over the past five years.

The 901 SERIES II features a completely new equalizer design. It provides a type of equalization for program source variations not available on other speakers. The new equalizer also enables the 901 SERIES II to adapt to a much wider range of room environments. The 901 SERIES II can even be played in front of drapes and still reproduce music with the proper frequency balance.

The new cone formulation in the 901 drivers provides an unprecedented uniformity of response. BOSE now employs a blue coloring and the BOSE logo to distinguish the basic cone material for special quality control measures, starting right with the manufacture of the cone material.

The 901 SERIES II carries a FIVE-YEAR warranty covering parts and labor on both the electronic active equalizer and on the speakers.



The Design Goals of the new 501 SERIES II: •To duplicate as many of the sonic characteristics of the 901 SERIES II as possible, within the cost constraint that dictates the use of a woofer-tweeter approach. •To match the frequency balance of the 901 SERIES II as closely as possible, so that the 501 and 901 can be used together to produce a Direct/Reflecting OUADRAPHONIC system that represents a large advance over conventional.

direct-radiating QUAD systems. To increase the high-frequency power handling capability beyond that of the original BOSE 501.

How the goals were achieved: ■By designing a new tweeter that has double the magnet size of the original design. ■By using four additional circuit components in the crossover network. By 100% selection and matching of the woofers and tweeters with the SYNCOM[™] II computer -- 'the unique computer designed and constructed by BOSE Corporation and put into service in August, 1973, to achieve a new level of speaker performance.

<u>The Performance</u>: You must be the judge. If our efforts have succeeded, you will know immediately when you A-B the 501 SERIES II with any other speaker up to the price of the 901 SERIES II.

*If you would like to know about the research that developed the 901, and about the state-of-theart of sound recording and reproduction, you will want to read Dr. Bose's articles in the June and July '73 issues of TECHNOLOGY REVIEW. A 20 page combined reprint of these articles is available from BOSE for \$.50. Also we'll send you a complimentary copy of the 16 page, full-color 1801 amplifier brochure and information on the new BOSE 901 and 501 SERIES II speakers. Write Dept. EP, and request the "complete literature package."

The Mountain, Framingham, Mass. 01701 CIRCLE NO. 4 ON READER SERVICE CARD

DECEMBER 1973



A superstore of electronics at your fingertips • Stereo/4-Channel Sound Systems • Tape Recorders and Accessories • Radios • Phonos • Kits • Amateur and Shortwave Gear • Citizens Band • Antennas • Police/Fire VHF-UHF Radios • Electronic Calculators and Timepieces • Security • Test Equipment • 1000's of Parts, Tubes, Batteries, Wire, Hardware

Exclusive TELEDYNE and OLSON Audio Products

mail this coupo	n today	- free
Olson .Electronics 260 S. Forge St., Akron. Send me my FREE	, Ohio 44327	V
Name		Apt
city Send a Catalog to		Zip
Name Street		Apt
City	State	Zip

CIRCLE NO. 25 ON READER SERVICE CARD



ELECTRONIC MUSIC IC

The article on electronic music in your October issue was just fine. I hope there will be more on this same topic in later issues. I am having some trouble with the construction of one of the pitch generators shown on page 37 however. I simply cannot locate a source for the Intersil 8038 IC that is specified. Any ideas? STEPHEN MILLS Brooklyn, N.Y.

The 8038 shouldn't be all that hard to find. For example, you might try Photolume, 118 East 28th St., New York, N.Y. 10016. Price of the IC is \$5.75 postpaid in U.S. only. N.Y. residents add 7% sales tax.

MONUMENTAL GOOF

In the August 1973 Stereo Scene, Mr. Holt has pulled off what is probably the most monumental goof in history. In answering a question about bias compensation, he states . . . "more distortion in the right channel indicates excessive bias compensation, which is what you will always get if you try to adjust it using one of those ungrooved 'test' bands." Everything in this sentence is a falsehood. The truth is that more distortion in the *left* channel indicates excessive compensation. Furthermore, if you adjust the compensation using an ungrooved test band, you will get *inadequate* compensation.

Mr. Holt continues to make a fool of himself by stating that the forces acting on a stylus riding on an un-cut disc will cause considerably more skating force than when it is tracing a normal groove. Just the opposite is true.

ROBERT V. HOOKER Los Angeles, Calif.

Mr. Holt replies: I apologize for writing "right" when I should have written "left". (My adjustment suggestions later in that column were correct.) Mr. Hooker seems to agree with me (and everyone else in the pickup business) that the ungrooved disc will yield a false bias indication. The error, it seems, can go either way for several reasons. Some pickup styli are polished only at the contact points—not at the tip —so their friction on a flat surface can be several times greater than when riding groove walls. The cartridge mounting angle and position in different tonearms can tend to offset this condition. It appears that there is also a relationship between tracking force and the resulting differences in stylus friction against a flat oingl surface versus a groove. My observations were stacked by variables of which I was unaware and, in the majority of cases, were found to yield bias figures in excess of that actually needed.

A NEW ALIGNMENT TAPE

In Mr. Holt's "from-the-mail-bag" section of the August 1973 Stereo Scene an answer was given with reference to the availability and sources of magnetic alignment tapes. I would like to inform readers of POPULAR ELECTRONICS that a new source is in the offing. The Magnetic Division of National Intertel has started producing tapes with frequency response tones out to 20,000 Hz on all tapes down to 3% ips speed. With this tape, the speed of a tape deck can be determined to 0.50 percent accuracy by one of two systems designed into each tape.

DUANE S. MCQUEEN Chief Engineer, Magnetic Div. National Intertel 3225 Interchange St. Riverside, CA 92501

Interested readers can write directly to National Intertel at the address given above.

WANTS TO START A REACT PROGRAM

Several CB'ers in this area have expressed interest in starting up a REACT program. We have been unsuccessful in finding an address for REACT. Can you help us?

GRETCHEN M. RICE Petrolia, Pa.

Write to Mr. Peter Kreer, REACT, 111 E. Wacker Drive, Chicago, 1L 60601.

ANOTHER ELECTRONIC MUSIC MANUFACTURER

We were very interested in Don Lancaster's October 1973 article on electronic music. It is our belief that modern-day electronics experimenters are into electronic music in a manner similar to that of creative experimenters years ago in radio.

The list of electronic music manufacturers that accompanied Mr. Lancaster's article was incomplete in that it did not mention Electronic Music Associates. We are making a new ring modulator module and custom sequencers, the latter designed to complement large music synthesizers.

Howard Moskovitz Director Electronic Music Associates 3400 Wyman St. Oakland, CA 94619



want to leave behind. Call on Channel 9 for highway assistance anywhere in the U.S.A. Add other channels to communicate for fun and convenience after receiving your FCC license.

WRITE PACE FOR FREE CITIZEN TWO-WAY RADIO GUIDE OR STOP BY YOUR LOCAL...

... SIGN OF QUALITY



PACE COMMUNICATIONS DIVISION OF PATHCOM INC. 24049 S. FRAMPTON AVE., HARBOR CITY, CA 90710

CIRCLE	NO. 26 OF	READER	SERVICE	CARD	
City	A			_	_
Street	-			_	
Name		-			
Name					

DECEMBER 1973



you give a lot more

Eight exciting new HEATHKIT products to help you build new meaning into Christmas

A) Heathkit AR-2020 4-Channel Receiver ... 249.95*

A highly sophisticated 4-channel receiver at an incredibly low kit-form price. The new AR-2020 offers 25 watts music power per channel, a built-in decoder for reproducing matrixed 4-channel material, and an AM/FM tuner that boasts 2µV sensitivity, 2dB capture ratio. For custom-tailored sound there are individual front panel controls for all four speakers plus a "master" control, pushbuttons for all modes of operation and inputs to accommodate phono, tape and auxiliary source in stereo or 4-channel combinitions. The solid-state circuitry mounts on modular plug-in boards for easy assembly and self-service. And the low kit price includes the cabinet, too! Mailing weight, 31 lbs.

B) Heathkit AA-2005 4-Channel Amplifier... 179.95*

For the 4-channel purist, the 100-watt amplifier section from the AR-2020 with integrated pre-amp and complete control package. The AA-2005 also gives you built-in encoder circuitry to handle all the matrixed 4-channel material currently available. The sophisticated front-panel control section provides access to 25 watts of music power per channel in just about any combination you can imagine, including stereo and mono modes. Individual level controls, plus a master volume, further enhance the flexibility of the AA-2005. Modular solid-state design with plug-in circuit boards simplifies assembly and makes trouble-shooting a breeze. And the slim-line cabinet is part of the bargain. Mailing weight, 28 lbs.

C) Heathkit GR-104C 12V black & white TV...129.95*

One of the most popular kit-form TVs ever – now with total detent tuning on all UHF and VHF channels so you lock-in on each station the first time, every time. Plus the 104C retains all the great features that make it the number-one kit-builder's portable. All solid-state circuitry with "up-front" speaker and secondary controls. Go-anywhere capability lets you use it in the home, on the road with the 12-volt adapter supplied, or outdoors with optional rechargeable battery pack. The high-impact beige and black cabinet has built-in carrying handle, UHF and VHF antennas. But best of all it's a TV you can build—in six enjoyable evenings — so you know how it works and how to keep it working for years. Mailing weight, 35 lbs. Optional battery pack and sun shield, Kit GRA-104-3, 9 lbs., 42.95.*

D) Heathkit GD-1150 Ultrasonic Cleaner...54.95*

This newest idea in labor-saving electronics makes quick work of items you hate to clean. Art and decorator paint brushes, intricate jewelry, watches, glasses and contact lenses, dentures – just about anything except pearls and plastic. Just fill the tank with a safe detergent or solvent, set the 0-5-min. timer and switch the unit on. Ultrasonic waves generate millions of tiny cleansing bubbles in the solution and force them into every little corner... Uniquely gentle, you can use it for all those delicate valuables. And in Heathkit-form, Ultrasonic cleaning is a great buy, too. Build your GD-1150 in one or two easy evenings. All components mount on just one board. Mailing weight, 5 lbs.

E) Heathkit/Thomas Organs... 995 and 1045*

The most beautiful organ kits we have ever offered. And they sound as magnificent as they look. The TO-1260 series takes the successful Heathkit/Thomas collaboration to a new musical high. Features include two 44-note over hanging keyboards, and a 13-note Radial Arc pedal board. Behind the soaring stereo sound are two powerful 35-watt rms solid-state amplifiers and two specially designed wide-range 12-inch heavy duty speakers. Also, there is a convenient accessory panel for quick installation of cassette recorder, earphones and external tone cabinet. Cabinets come preassembled and finished. Contemporary model, TO-1260W, (not shown) \$995. Mediterranean, TO-1260M, (shown) \$1045. Express freight, 203 lbs. Optional Rhythm Section, TOA-60-1, 5 lbs., 249.95*.

F) Heathkit ID-1390 Digital Thermometer ... 59.95*

Now digital electronics can tell you the temperature indoors and out-accurately, unmistakably. The new ID-1390 continuously monitors two different temperatures at sensors placed inside and outside your home. A rear-panel switch lets you set the bright digital readout to alternately display indoor and outdoor temperatures at four second intervals, or to continuously show just one temperature. A second switch sets your electronic thermometer for Fahrenheit or Centigrade readings. Display includes plus and minus and Indoor/outdoor indicators. Includes 85 feet of cable and two sensors. (Styled to match Heathkit Digital Clock \$54.95). Mailing weight, 5 lbs.

G) Heathkit ID-1290 Home Weather Station 89.95*

Now you can build your own professional-type home weather station — at kit-form savings! The new ID-1290 features 5 functions, solid-state circuitry, plus weatherized wind-cup & wind wane that mount In minutes to your TV mast or anywhere handy. Barometer has special movement with 2½ times greater pointer deflection — shows as little as .02 in. of change without squinting. 8 compass points light up on the wind direction indicator to give you 16-point resolution. Wind speed indicator has switch-selected 0-30 and 0-90 mph ranges for more accurate readings. And the thermometer gives you the temperature indoors or outdoors at the flip of a switch. Handsome simulated walnut housing with black & gold instrument cluster mounts either vertically or horizontally on wall, or sits on desk with end panels provided. Kit includes informative weather book — goes together in just a few evenings. Mailing wt., 9 lbs. 50 ft. cable, 5.95°, 2 lbs.; 100′, 9.95°, 4 lbs.; 150′, 14.95°, 6 lbs.

H) Heathkit IC-2006 Pocket Calculator ... 69.95*

This battery-powered beauty is less than one inch thick yet performs all mathematical functions with results up to eight digits. A constant (K) switch permits fast repetitive work when multiplying or dividing. V# LED display reads-through bright and clear with no distorting magnifier. Uses readily available 9-volt battery or optional AC converter for desk-top operation. It's a rewarding stocking stuffer for businessman, housewife or student. Mailing weight, 2 lbs. GRA-43-1, AC converter, 1 lb., 3.95*.

Visit your nearest Heathkit Electronic Center ... or send for FREE catalog

HEATHKIT ELECTRONIC CENTERS – ARIZ.: Phoenix; CALIF: Anaheim, El Cerrito, Los Angeles, Pomona, Redwood City, San Diago (La Mesa), Woodland Hills: COLO: Denver; CONN.: Hartford (Avon); FLA: Milnai (Haleah), Tampa; GA: Alanta; ILL: Chicago, Downers Grove; IND.: Indianapolis; KANSAS: Kansas City (Mission); KY: Louisville; LA: New Orleans (Kanner); MD.: Baltimore, Rockville; MASS.: Boaton (Wellesley); MICH.: Baltimore, Rockville; MASS.: Boaton (Wellesley); MICH.: Detroit; MINN.: Minneapolis (Hopkins); MO: St. Louis; NEB.: Omaha; M.J.: Fair Lawn; N.Y.: Buffaio (Amhersti), New York City, Jericho, L.I., Rocchester, White Pialans; O.: Cincinnati (Woodlawn), Cleveland, Columbus; PA.: Philadelpha, Pitsburgh; R.I.: Providence (Wawrick); TEXAS: Dallas, Houston; WASH.: Seattle; WIS.: Milwaukee.



largest selection of electronic kits	HEATH COMPANY, Dept. 10 Benton Harbor, Michigan 49 Please send FREE Heath	022	HEATH Schlumberger
	Enclosed is S Please send model(s)		olng.
	Name		
	Address		1011 C 40
	City	State	Zip.

CIRCLE NO. 19 ON READER SERVICE CARD



By J. Gordon Holt

T HE AVERAGE non-audiophile is often taken aback by the audiophile's constant state of frustration with his hi-fi system. "Why," the former asks, "would anyone pay \$800 or more for a music system and then moan about its imperfections?" Said non-audiophile doesn't know the rules of the game. High fidelity *is* frequently a state of dissatisfaction. It was (and is) a pursuit of reproduced perfection; and, with some people, it doesn't exist without dissatisfaction about the state of the art or the state of one's own hi-fi rig.

For example, state-of-the-art disc reproduction is extraordinarily good—the next best thing, according to some perfectionists, to hearing an original master tape. But most of us own phono units which display some shortcomings. This is often the result of fairly simple malfunctions which can be remedied at little or no cost. Here's a listing of some of the problems, and what you can do about them.

Wow. Wow is defined as "cyclical speed variation occurring at a slow repetition rate." One thing on a turntable that can cause slow-speed variations is the platter bearing. Wow is not, however, as widespread a problem as many think, for there is a common belief that you can *see* turntable wow as shifting bars on a strobe disc pattern. However, you frequently can't.

Record Player Trouble-Shooting

What *looks* like wow on a strobe pattern may be due, not to turntable irregularities, but to imperfections and imperfect centering of the strobe pattern itself. The illuminated strobe patterns on some turntables, and the strobe discs sold by accessory manufacturers, like Robins and Audiotex, are for determining whether the *average* platter speed is correct. They are not intended for any other purpose and should not be so used.

A strobe must, incidentally, be viewed under illumination that is flickering at the ac line frequency, which means daylight illumination is out. An incandescent lamp will suffice if the strobe is shielded from natural light, but the best viewing source is a fluorescent lamp or one of those little neon lamps sold specifically for the purpose, usually by the same firms that supply strobes.

Okay then, how *do* we test for wow? Since few of us own wow and flutter meters, our best approach is to play a disc with some sustained piano chords, and listen for once-per-revolution pitch changes. Or, we can use an even more critical listening test, a recording of a high-frequency tone. Whatever you use, the grooves *must* be precisely concentric or you'll have the same problem as with a strobe: an indication of wow where none exists.

If the pickup, viewed from directly above, shows any visible side-to-side swing, you'll hear wow from even the most constantspeed turntable. Warpage of the test disc can cause audible wow from some tonearm designs, although it generally takes much more warp than eccentricity to be audible. The listening test, in other words, is valid in one direction only. If you hear no wow from it, the turntable (and test disc) is perfect; if you do hear some wow,

This Christmas give your car a Mark Ten B Capacitive Discharge Ignition. You and your car will enjoy it all year.

TEN

The Mark Ten B keeps your car in tune. That means increased mileage, less maintenance and a better running car. A well-tuned car also decreases emission contaminants. All this adds up to more driving enjoyment for you. Mark Ten B, the perfect gift-for carsand their owners.

DE	LTA PRODU	CTS, INC	P.O. Box 1147, Dept. PE Grand Junction, Colo. 81501 (303) 242-9000	
Here's my Chris	stmas order. Please ru	ish!		
Please send	me free literature.			
Enclosed is \$	🗆 Ship pp	d. 🗆 Ship C.O.	D.	
ppd. 12 volt neg 6 Volt: N	ative ground only • _ leg. Ground Only	Standard M 12 Volt: Spe	opdMark Ten B Kil @ \$ fark Ten, assembled, @ \$44.95 cifyPos. Ground 15 ppd. (12 Volt Positive or Neg	ppd. Neg.
Car Year	Make			
Name				_
Address				
City/State			Zip	
				_

CIRCLE NO. 7 ON READER SERVICE CARD

it could be the fault of the table *or* of the test disc.

If you suspect a turntable-wow problem, remove the platter and clean the bearing and its well with a lintless cloth (push it into the well with the eraser end of a pencil), being careful not to lose the ball bearing that some models have at the bottom of the well. Then relubricate as recommended. If you still have wow, let the manufacturer or a service technician cope with it.

Flutter. This is "evelical pitch variation occurring at a rapid repetition rate." It is best detected by ear via the same signal sources used for checking for wow, but there's no need to worry about record concentricity when listening for flutter. As before, though, the test is valid in one direction only. If no flutter is audible, the turntable is perfect. If some is audible, it could be the furntable or it *could* be the disc, since some test discs are cut from a master tape which may introduce more flutter than vour turntable. So if your turntable flunks the flutter test, try a sampling of other discs with sustained piano tones on them. If they all flutter, and the flutter always has the same repetition rate, it's the fault of your turntable.

The probable site of the flutter is usually indicated by its repetition rate. Extremely high-speed flutter, with a rate equivalent to the vibrations of a bumblebee's "Zzzzz" sound, may be due to very severe platter spindle problems (in which case it is always accompanied by a bad case of rumble) or to a frayed or stretched drive belt. High-speed flutter, with a repetition rate of a rolled-on-the-tongue "Brrrr," generally indicates dirt or wear on the drive-motor pulley, dry or worn motor bearings, or a bent pulley shaft. Dirt can be seen as black patches, bearing problems can usually be felt as vibration of the motor, and a fingernail placed against the pulley surface (with motor running) will reveal any eccentricity.

Rumble. Most good turntables are so designed that the majority of their rumble occurs at a subsonic frequency, which is a mixed blessing. The good news is that it is rarely audible as rumble. The bad news is that, although generally inaudible, it can cause other system problems which *are* audible but which don't sound like rumble and are thus harder to diagnose. True rumble is more often seen than heard, as fluttery

pumping motions of a woofer speaker cone.

If the speaker has pronounced low-frequency distortion, the rumble may be audible as a breathy fluttering sound. More often, though, the only audible effect is a subtle muddying of bass reproduction, plus a failure of the amplifier to put out as much signal power as it should be able to (because of the power wasted in driving the woofer at subsonic frequencies). Usually, it takes a spectacularly poor turntable to produce this much rumble, although one thing that can help to magnify the problem is the (mis) mating of an arm and pickup which happen to resonate at the same frequency at which the turntable's rumble occurs. Changing either the arm or the cartridge will usually kill that proclivity.

A pulsating, booming rumble, usually recurring once or twice per platter revolution, is often due to a bad platter bearing or a slipping or rubbing drive belt. In most belt-driven turntables, proper centering of the belt in the motor pulley depends on the alignment of the motor as well as on the correct positioning of one or more beltguide vokes. If the motor is crookedly mounted or a guide is misplaced, the belt will rub on the guide, causing rumble. Fortunately, many belt-driven turntables have an outer platter which can be turned over and placed upside-down on their inner platter, thus allowing you to observe the alignment of the belt while the turntable is running. If the drive belt is not centered on the motor pulley when the table is running, the motor is probably crookedly mounted, and you should check for a loose mounting screw or for tension on one of the wires going to the motor. If the belt is centered on the pulley but rubbing on the guide yoke, bend the guide until it just clears the belt. Don't try to center the belt in the guide, as some clearance at the other edge may be necessary to accommodate position changes for speed switching.

In the vast majority of cases, rumble problems are not the fault of the turntable, but are the result of incipient acoustic feedback, which has several identifying characteristics. First, it seems to appear suddenly when the listening volume is advanced to a certain point, and then increases in volume more rapidly than the music when the volume is advanced further. Second, it tends to make the bass in the program material sound boomy, and the higher the listening level, the boomier the bass. And third, the

A SPECIAL OFFER FROM MITS Purchase a MITS 941M or a MITS 908M – and for an additional \$20, receive a 605M.

Soon the world will be calculated by the metric system.

The MITS 908M handheld The MITS 941M handheld calculator offers 8 functions (addition, subtraction, calculator converts to metric multiplication, division, square root, square, perinstantly-accuratelycentage, and reciprocal) and a handful of features. 41 FUNCTIONS: electronically. ■ ARITHMETIC + - x ÷ % MEMORY can be METRIC used as: MITS 908M MITS **8** LENGTH 941M a constant 8 VOLUME a temporary storage 8 AREA 54062712 20563748 2 TEMPERATURE register an accumulator 4 MASS **Fixed and floating** FULL OPERATION VX decimal (operators METRIC CONVERTER MEMORY. choice) 8 9 + % 8 9 Chain calculation · Chain and mixed 5 Full floating decimal 6 operations · Leading and trailing · 8 digit readout -zero suppression bright LED display True credit balance C 0 100% American Algebraic entry system made 8 digit read out Algebraic entry INDICATORS Sign system · Low battery · Overflow Special Readouts Math error Negative result • Entry overflow • result overflow 941M PRICES* Assembled\$149.95 · low battery · Math error SIZE 5-3/4" x 3-1/4" x 1-1/2" SIZE 146.05mm x 82.55mm x 38.10mm (5-3/4" x 3-1/4" x 1-1/2") 908M PRICES* Assembled\$129.95 The MITS 605M handheld calculator / 6-digit Kit\$99.95 readout / 5 functions (addition, subtraction, multi-*Prices subject to change without notice. plication, division, and percentages). MEMORY: • Stores intermediate results ACCESSORIES Stores a constant Accumulates results AC adapter for 117 VAC operation\$6.95 Fixed or Floating Decimal...and much more Carrying case (leatherette) \$5.95 The MITS 905M handheld calculator WARRANTY (same features as 605M, plus an 8-digit readout). Full two-year warranty on assembled models. Size of Both: 5-3/4" x 31/4" x 11/2" including parts and labor: on kit models: ninetyday warranty on parts. Kit Assembled : Prices: 605M \$49.95 \$59.95 905M \$59.95 \$69.95 Available from your local **Olson Electronics Dealer.** *Prices subject to change without notice -----------Enclosed is a Check for \$____ . E. or BankAmericard # _____ **MITS**[®] II. 2∎ Accessories 8 or 🔲 Master Charge # _____ 2 AC Adapter Credit Card Expiration Date ____ Carrying Case R Include \$5.00 for Postage and Handling 🗆 Kit Assembled **Micro Instrumentation 8** Model # ____ _____ Model # ___ Telemetry Systems, Inc. Please Send Information on Entire MITS Line. NAME _ 6328 Linn, N.E., Albuquerque, New Mexico 87108 ADDRESS __ ٠ 505/265-7553 Telex Number 660401 CITY_ II. STATE & ZIP_ MITS/ 6328 Linn, N.E., Albuquerque, New Mexico 87108 505/265-7553 Telex # 660401 R

CIRCLE NO. 22 ON READER SERVICE CARD

dead giveaway is that, when the volume is advanced to a certain point, feedback rumble will start to become self-sustaining, sometimes continuing to build in intensity until the entire program is submerged in a room-shaking boom or shudder.


It should be noted that virtually *all* phono systems can be persuaded to produce acoustic feedback if there is enough available reserve range on the volume control, just as you can get audible hum, hiss or burbling noises from most phono preamps by turning the gain up way past the normal listening range. For practical purposes, your concern is whether or not there is audible indication of incipient feedback at the volumecontrol settings at which you normally listen. If there is, don't blame rumble on the turntable drive; it is due to feedback.

There are two paths by which acoustic feedback from a loudspeaker can reach the phono pickup. One, against which most turntables are adequately protected, is by way of the room's floor and thus up into the cabinet or the shelf housing the phono unit. The other, which few turntables are designed to resist, is vibration of the entire "floating" platter-and-motor-board assembly by airborne sound waves. A clue to which path is causing a feedback problem is provided by the frequency at which the feedback occurs. Very low-frequency feedback, characterized by fluttering or shuddering rumbles, is generally floor-borne. Higherpitched booming or grumbling noises are generally the result of airborne feedback. Another check on the source of feedback involves pressing down on the suspended system until it bottoms on the turntable base. If the problem is floorborne, this will make the feedback worse. If it is airborne, this will *reduce* the feedback. And that suggests the solution to either one.

If the feedback is floorborne, it can be reduced or eliminated by providing additional vibration-isolation for the phono unit, via one or two layers of foam rubber between it and the surface it is mounted on. (If you're raising an entire phono player with base, put a sheet of masonite or plywood between it and the underlying isolation layers to avoid closing off the ventilating holes in its bottom panel.) If the problem is airborne, you may be in trouble. Sometimes, screwing down the isolating springs until the floating suspension is bottomed on the base will alleviate the problem, as the mass of the base is then added to that of the suspended system, changing the resonance of the vibrating system. Sometimes, moving the phono unit to another part of the room (for instance, a part where the bass sounds weakest) will do the trick. Occasionally, it may be necessary to replace either the phono pickup or the tone arm, in order to change the system resonance to a frequency where "reception" of the loudspeaker output is less efficient.

A viscous-damped tonearm may be the best solution to a knotty airborne-feedback problem, for it prevents the resonance between the stylus compliance and the tone-arm mass from developing the sharp peak which invites feedback problems. And if you must listen to a phono system at very high levels, it may even be necessary to remove the entire phono unit (and the preamp, because you can't run long cables between them) to another room of the house.

annannannannannan



"Get out the wild rice, Mary! Another one just came in on the beam."

POPULAR ELECTRONICS Including Electronics World

The best of both worlds-PICKERING'S STATE-OF-THE-ART CARTRIDGES...

Pickering has done it again! In 1957-the first American-made magnetic stereo cartridge that helped build the industry was a Pickering. Now-in 1973 -the first American-made discrete, 4-channel cartridge that will change the world's listening is a Pickering. Today, Pickering invites you to enjoy the best of the world of your choice.

For the world of **STEREO** XV-15/1200E

Designed for use with all stereo and four-channel derived compatible systems.

"PRECISION" is the one word that best characterizes the extraordinary quality of the new Pickering XV-15/1200E cartridge, the culmination of Pickering's 25 years in contributing important technological advances to the manufacture of, magnetic cartridges. We sincerely feel that the 1200E is the furthest advance achievable today - and perhaps in the foreseeable future - in stereo cartridge design and performance. Its exceptional ability to pick up all the material recorded at the lightest possible tracking forces make it totally unique and superior. This cartridge is for the sophisticate-one who possesses components of such superlative quality that the superiority of the XV-15/1200E is a requirement.

And all of Pickering's exhaustive testing shows that the 1200E is superior in the flatness of its frequency response and channel separation in comparison to competitive cartridges.

SPECIFICATIONS

Frequency Response:	10 Hz to 30 kHz
Channel Separation,	
Nominal:	35 dB
Tracking Force:	¾ gram, + ½ gram -¼ gram
Nominal Output:	4.4 mv
Stylus Tip:	0.0002" x 0.0007"



For the world of **DISCRETE 4-CHANNEL** UV-15/2400Q



Designed and engineered specifically for playback of discrete recordings.

The introduction of the discrete 4-channel system required a completely new

QUADRAHEDRAL cartridge that could not only faithfully reproduce the 20 Hz to 20 kHz AM signais, but also the 30 kHz FM modulated signals. The result is the Pickering UV-15/2400Q discrete 4channel cartridge, which represents a new level in the state of the art. It consists of a completely redesigned cartridge and a new high performance stylus assembly, the Quadrahedral™, which was specially developed for this application, and features a revolutionary new diamond stylus. The UV-15/ 2400Q performs in a superior manner by every measurable test, and is capable of satisfying all the technical and aesthetic requirements for playback of all the material recorded on both discrete and stereo disks. Moreover, its stylus is so designed that it not only perfectly reproduces the music recorded, but also reduces record wear.

SPECIFICATIONS

Frequency Response ² :	10-50,000 Hz
Channel Separation:	35 db
Tracking Force ¹ :	1-3 grams
Output ³ :	3.8 mv ±2 dB
Stylus:	Quadrahedral

1. Recommended by manufacturer for optimum per-

2 When the cartridge is terminated in the recom-mended load of 100K ohms and 100 PF. 3. Output with reference to 5.5 cm/sec record velocity.

The right Pickering cartridge for your equipment is the best cartridge money can buy.



For further information write Pickering & Co., Inc., Dept.E., 101 Sunnyside Boulevard, Plainview, New York 11803

CIRCLE NO. 27 ON READER SERVICE CARD

CREI—the <u>only</u> home-study college-level training





and now

program which gives you in electronic circuit design

only CREI offers you a complete college-level Electronic Design Laboratory to speed your learning

Electronic circuit design-source of all new development in the application of electronics to new products and services. Without this skill, we would be unable to monitor the heartbeat of men in space. Without it, the computer revolution would never have occurred. And we would have yet to see our first TV show. Yet, only CREI teaches electronic circuit design at home.

ELECTRONIC CIRCUIT DESIGN

A key skill which paces our nation's progress in countless fields-from pollution control to satellite tracking to modern medicine to exploring the ocean's depths. And beyond. A skill which you must have to move to the top in advanced electronics.

CREI programs open up new worlds of opportunity for you.

In addition to electronic circuit design, CREI provides you with a full advanced electronics education in any of nirteen fields of specialization you choose. Communicaions, computers, space operations, television, nuclear ower, industrial electronics—to mention just a few of te career fields for which CREI training is qualifying. ith such preparation, you will have the background for a reer which can take you to the frontiers of the nation's st exciting new developments. And around the world.

This free book can change your life. Send for it.

If you are a high-school graduate (or equivalent) and have previous training or experience in electronics, then you are qualified to enroll in a CREI program to move you ahead in advanced electronics.



Send now for our full-color, eighty page book on careers in advanced electronics. In it, you will find full facts on the exciting kinds of work which CREI programs open up to you. And full facts on the comprehensive courses of instruction, the strong personal help, and the professional laboratory equipment which CREI makes available to you. All at a surprisingly low tuition cost.


And when you have it, talk with your employer about it. Tell him you're considering enrolling with CREI. He'll undoubtedly be happy to know you are planning to increase your value to him. And he may offer to pay all or part of your tuition cost. Hundreds of employers and government agencies do. Large and small. Including some of the giants in electronics. If they are willing to pay for CREI training for their employees, you know it must be good.

Send for Advanced Electronics today. You'll be glad you did.

T	CREI Dept. E1212 3939 Wisconsin A Washington, D.C.	venue	
units.		REE book describ ed electronics. I a	
Contraction of	Name		Age
P. Mar	Address		
- Will	City	State	ZIP
Contraction of the second	Il you have previous	training in electronics,	check here 🗌
CKY	Employed by		
	Type of Present Work		
	Veterans and services	men, check here for G.	I. Bill information



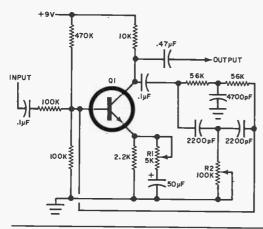
WASHINGTON, D.C. 20016



9-Volt Regulator

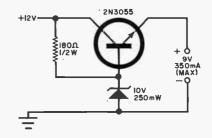
Q. What's a simple 9-volt regulator for use with a cassette recorder in a car?

A. Circuit at right will deliver 9 volts at a maximum cf 350 mA. For 6 volts, use 330 ohms and a 6.6-volt zener; for 7.5 V, use 270-ohms and 8.1-volt zener.



Spooky Effects

Q. Many horror movies use a scope-like device to produce "hypnotic" waveforms. Are these things real, and can I duplicate them?

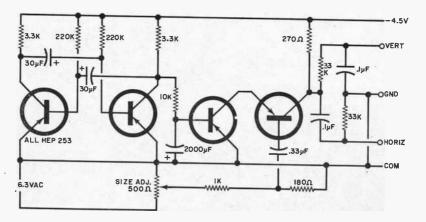


Waa-Waa Circuit

Q. Can you show me a simple circuit that produces the "waa-waa" effect heard with certain rock groups?

A. Though not the best of circuits, the one shown at left will work. Use a high-beta (150) transistor for Q1. The guitar input should be about 100 mV. With no signal input, set R1 for minimum resistance and rotate R2 until a howl is heard. Leave R2 in loudest howl position and back R1 down until howl stops. There should be no howl when R2 is moved over its complete range.

A. We can't divulge the origin of this circuit, but try it on your scope. You can use npn types by reversing voltage and capacitor polarities. Try it out in a dark room.



Ruggedinside and out

The new RCA WR-538A Super Chro-Bar is rugged inside because it has a high-quality glass epoxy PCB and the latest digital-IC circuits. Outside, its abuse-resistant die-cast aluminum case provides the kind of rugged protection you need for hard day-to-day field use.

Added features:

• 75 ohm/300 ohm output for MATV/ CATV/CCTV

• An RCA exclusive, "Superpulse" signal for troubleshooting, tracking tests

• An RCA exclusive, "Superpulse Sync"

control for weak signal test

• An RCA exclusive, color bar markers for positive bar identification

• Wide operating temperature range – 5° F to 145° F

• All this – plus one-year parts and labor warranty – for only \$129.95*

To buy: order from any one of the more than 1,000 Authorized RCA Distributors worldwide. For more information on RCA's full line of color bar generators, write RCA Electronic Instruments Headquarters, Harrison, N.J. 07029.






*Optional Price

CIRCLE NO. 29 ON READER SERVICE CARD

DECEMBER 1973

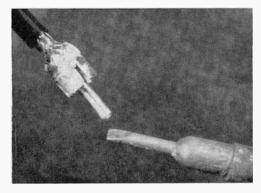


HOT-MELT GLUE GUN FIRMLY ANCHORS BULKY COMPONENTS TO CHASSIS

When it comes to mounting bulky components like can-type electrolytic capacitors, light-weight audio transformers, and the like in a chassis, you can avoid much of the mess and bother of drilling and cutting if you use a hotmelt glue gun. A thick bead of glue along the length or around the perimeter of the com-ponent, when pressed into the chassis, will form a heavy-duty bond. Do not, however, attempt to mount bulky heavyweights like power and output transformers in this manner; they will tear loose and inflict disastrous damage. Also, do not use this technique for mounting heat sinks that require chassis sinking. -Robert M. Perlman, WB2VRW

HOW TO PREVENT CAPILLARY SUCTION WHEN SOLDERING PHONO PLUGS

One of the more annoying problems hi-fi enthusiasts have to contend with is solder being sucked up the center contact of a phono plug



when assembling cables. The thing to remember is that capillary action-aided by gravity if the job is tackled in the usual manner-is responsible. So, the trick is to make gravity work for, not against, your efforts. Hence, when soldering the center conductor of a cable to the center contact of the plug, do the job as shown in the photo, holding the soldering iron below the plug. It helps if you pre-tin the conductor and the inside of the tip contact. Then apply only enough heat and solder to "wet" the connection. -Marshall Lincoln

TOOTHPICKS AND ERASER END PHONO CARTRIDGE BLUES

Soldering a cable conductor to the end of a push-on phono cartridge terminal is anything but an enjoyable task. The operation requires some fancy juggling of terminal, cable, solder, and iron. Worse still, almost as soon as the solder flows, it fills in the push-on end of the terminal, and getting it out again is a major operation. You can end these phono cartridge terminal blues with the aid of a toothpick and an eraser. Plug one end of the toothpick into the eraser, and onto its other end, slide the push-on end of the terminal. Now you have only the solder and iron to juggle, and the toothpick will prevent the solder from fouling up the crimped push-on end of the terminal. -Harry G. Barnett

SOLDERING GUN DOUBLES AS **RESISTANCE SOLDERING TOOL**

When it comes to heavy-duty soldering jobs, nothing can beat the resistance soldering method. Forget specialized resistance soldering equipment. If you already have a soldering gun, you can adapt it for resistance soldering without modifying the gun itself. Just remove the soldering tip and replace it with two lengths of the same gauge solid copper wire, gapping them to suit the job to be done. In use, the tip leads go on either side of the connection to be soldered. Then, when the trigger is pulled, current will flow through the joint to generate enough localized heat to permit the application of solder-faster than would be possible -Jeff Jourard with the ordinary tip.

PLASTIC PILL CONTAINERS MAKE HOUSINGS FOR HI-FI CABLE INTERCONNECTS

Empty plastic pill containers are well known as small parts storage bins and test probe housings. Now you can add another use to your list: hi-fi cable interconnect housings. To use the containers in this application, first drill a %" hole through their bottoms. Next, drill a hole through their caps, just large enough for a snug fit around the cable, pass the cable through and solder its conductors to the jack's lugs. If the interconnect is to be used in an input line, it is a good idea to line the container with aluminum foil, followed by heavy paper, to provide adequate shielding and insulation. -John G. Wiegand

TIPS WANTED Do you have a "tip" or "technique" that might help your fellow readers? It may be worth money to you. Send it in (about 100 words, with a rough drawing and/or clear photograph, if needed) and you'll receive payment if accepted. Amount depends on orig-inality and practicality. Material not accepted will be returned if accompanied by a stamped, selfaddressed envelope. Send material to: Tips and Techniques Editor, POPULAR ELECTRONICS Including Electronics World, 1 Park Ave., New York, NY 10016.

POPULAR ELECTRONICS Including Electronics World



News Highlights

CB Clubs Get Promotional Aid

CB clubs can receive free promotional material to spread the story of CB radio in their communities and promote membership in their organizations. The promotion kit includes an easel display card complete with a hundred explanatory pamphlets, along with a free rubber stamp made with the club name, address and telephone number. The kit also includes a publicity guide for obtaining local newspaper and radio coverage of the club's activities. CB clubs interested in obtaining this free material while it lasts should write their request on a club letterhead and send it with their club address and telephone number to: CB Club Kit, Room 700, 21 E. Hubbard St., Chicago, Illinois 60611. The kit is being made available by the Citizens Radio Section of the Electronic Industries Association.

NEA and NATESA Merger Attempt Fails

A merger or consolidation of the two national electronic service dealer associations was the number one priority item for a recent Kansas City convention. When the time came for a final vote, however, the NEA committee approved the articles of agreement, but were turned down at the NATESA annual meeting by a 3 to 2 majority. NEA went ahead to form a new association without NATESA, called NESDA (National Electronic Service Dealers Association). A few new groups coming into NESDA were formerly members of NATESA. According to NATESA, the total loss of membership due to the merger failure will at most be less than 200. NESDA starts out with 2500 dealer-members plus its technician subsidiary, ISCET, with membership of over 800 technicians.

New Shibata Stylus Production to be Doubled

A patent for the unique Shibata stylus developed by Victor Company of Japan has been applied for at the U.S. Patent Office. This specially shaped stylus was designed for use in the JVC CD-4 discrete fourchannel stereo system. Upon obtaining a patent, JVC will immediately begin licensing U.S. diamond stylus manufacturers for the production of the Shibata stylus. JVC also announced that Namiki Precision Jewel Co. Ltd., a Shibata licensee and sole but non-exclusive manufacturer in Japan, is now producing 100,000 Shibata tips each month, sufficient to meet the expanding world-wide demands.

Updated FM Atlas and Station Directory

For those of our readers who do FM broadcast DX'ing, there is a revised and updated second edition of the "FM Atlas and Station Directory." This 80-page atlas includes a listing of FM stations by frequency (with effective radiated powers and antenna heights), as well as geographically. Included in the new book are outline maps showing the FM cities and frequencies of North America along with the station directory giving call letters, comparative station coverage estimates, music formats, stereo and other data on over 3300 FM broadcast stations and translators of North America. Price is \$2.50 per copy from FM Atlas, Box 24, Adolph, MN 55701.

Here's proof from Radio Shack that Realistic[®] 4-channel is for you. The price is unexpectedly low!



6-Pc. System

4995

The heart of this system is our Realistic QA-621 amplifier. 25-watt power, SQ decoder for matrixed or discrete 4-channel sound, magnetic phono input, headphone jacks, more. Walnut finish case included.

Our Solo-5 bookshelf speakers each have a full-range 5" speaker in a walnut grain enclosure.

And our Realistic "48" changer includes a diamond-stylus ceramic cartridge, base, cueing lever & anti-skate adjustment. Ready to use.

Get 'em all together at 13.75 off our 'each'' prices. Or buy the amplifier alone--79.95, #31-4012. 4-channel puts you in the middle of the music for "you are there" realism—come in & hear it!

AT YOU 180 Pag	A TANDY CORPORATION COMPANY P. 0. Box 1052, Fort Worth, Texas 76107 FREE '74 CATALOG R NEARBY STORE OR MAIL COUPON esFull Color! Hi-Fi, Recorders, CB, Kits, Antennas, Parts, More!
Name	Apt. #
Street	
City	

Prices may vary at individual stores.

CIRCLE NO. 30 ON READER SERVICE CARD

BY DAVID F. PLANT AND LEWIS EIGEN

How latest electronics makes the new cameras easier to use.

"YES SIR, it's completely solid-state." The words were those of a salesman, not one selling a hi-fi system, a TV, or a radio, but selling a camera. And electronic cameras are sweeping the market. Just what kind of electronics are going into modern cameras? What do they do and how do they do it?

1 (02)

To begin with, the use of electronics in cameras is directed toward one single and essential purpose: to get the right exposure, or putting it another way, to allow the appropriate amount of light to strike the film for the appropriate amount of time. Involved with this are four variables as shown in Fig. 1:

(1) The amount of light on the subject.

(2) The amount of light which is allowed to pass through the camera lens. (Most cameras have some kind of a diaphragm mechanism which produces a larger or smaller hole in the center of the lens through which light can pass. This is the familiar f-stop number.)

(3) The amount of time that the film is exposed to the light (the shutter speed).

DECEMBER 1973

(4) The sensitivity of the film (the ASA or DIN numbers).

ELECTRONICS

IN

CAMERAS

Before electronic photography, the photographer had to use his experience, intuition and judgement to determine all the variables, and even with that he usually "bracketed" his shots with greater and lesser exposure shots just to make sure. Electronics, in a sense, brought single-shot photography.

Beginnings of Electronic Photography. In the development of the use of electronics in photography, one of the first steps was to measure the light on the subject (the first variable). The product that did this was a light meter, which usually used a cadmium sulfide (CdS) photocell hooked up to a meter in a bridge circuit. The amount of light on the subject was read and translated into the "appropriate" combinations of the other variables in order to get a proper exposure.

In the following years the light meter became standard equipment for most serious photographers, and electronics entered and became a permanent part of the state of the art.

Enter Automation. With electronics accepted as a means of taking better pictures, camera manufacturers then attempted to build the light meter into the camera housing and use its output to control the camera automatically.

The CdS cell was placed on the camera next to the lens so it would always point in the same direction as the lens. The light was "measured" and the bridge circuit was hooked up to an electromagnet. This would move the lens diaphragm blades to make a smaller or larger opening, thus changing the f-stop appropriately. The cameras had a fixed shutter speed and were designed for use with film that had only a narrow range of sensitivity. Unfortunately, in some cases the expense of the electronics put the cost of the camera beyond the budget of the casual user, yet it didn't give the performance required by the serious amateur or professional photographer.

With the evolution of the single lens reflex (SLR), manufacturers placed the CdS cell in the camera itself so it would more accurately indicate the light falling on the film plane. Also another cell was added so an average light level could be found between the two. This system became known as through-the-lens metering.

Ironically this was a step backwards because automation of the camera function was *decreased*. The operator would set his shutter speed, look in the view finder and adjust the lens opening (f-stop) until a built-in light meter needle was centered. At this point he would shoot his picture.

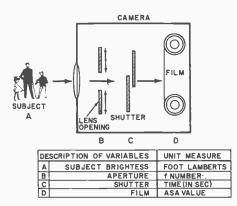


Fig. 1. Four variables in photography. Electronics can vary lens opening, shutter speed.

While automation was decreased, the elimination of lens aperture from the electronic circuitry together with other general improvements now made the cameras sufficiently accurate to be acceptable to advanced photographers.

The refinements of this semi-automatic type of SLR camera increased with every year and most of the major quality camera manufacturers introduced models using this feature.

Automation and Binary Logic. Using solid-state advances, several manufacturers automated their models by physically connecting an amplified light meter output to the lens aperture control, thus providing analog control of exposure. Although this system may have some shortcomings, there are several fine cameras on the market that use this technique.

The problem is that aperture control requires analog logic—continuous control from lens full open to closed. Not only is this difficult to do accurately, it is also mechanically very sensitive. This system of automatic exposure control is called "shutter priority" because the user manually selects a shutter speed as priority, and the camera selects the correct aperture.

Then a new principle was utilized—work backward! Instead of first selecting the shutter speed and then electronically attempting to match the lens aperture to the lighting conditions, the "new" cameras would require the user to manually select the f-stop (aperture)—or use a fixed f-stop—and the electronics would control the shutter speed.

The shutter is essentially a digital device in that it wants to be either open or closed. Because of electromechanical requirements, it is much easier to control. Simple, but still quite a breakthrough because now there is the possibility that automation can equal or better the accuracy of the old reliable mechanical controls that were considered the peak of perfection by the old pros.

Called "aperture priority" because the user selects the aperture (or uses a fixed preset aperture), this new system certainly has changed a lot of thinking. And, because there frequently is still over-ride provisions for those that want special effects, one now can buy a camera for all seasons.

The electronically governed shutter has

POPULAR ELECTRONICS Including Electronics World

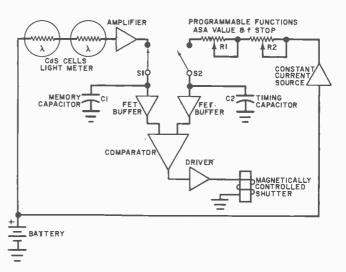


Fig. 2. The principal components that are employed in an electronic exposure system. Voltage on CI depends on the lighting that is on subject.

its problems, of course. The main and most obvious being that the photographer never knew at what speed he was shooting his picture. Previous cameras had discrete shutter speeds, like 1/60 of a second, 1/125, 1/500, etc. The electronic control might decide that an exposure of 1/173 of a second, or a 1/422 is proper. How does one know? The answer we kept getting was that it wasn't really necessary to know more than a ball park number (which the camera provides) because the camera is accurate and the exposure is repeatable.

By the way, aperture priority offers quite another advantage because additional lenses can be added to the camera and be automatically compensated. Because controlling the aperture electronically is mechanically more difficult—again, the analog problem—the shutter priority cameras can't usually offer as much flexibility.

Looking At the Electronics. With these new cameras a lot happens when you start to press the shutter release. Referring to Fig. 2, "memory" capacitor C1 is charged through the cadmium-sulfide cells to a precise voltage that depends on subject lighting. This level is then stored and fed to a comparator through a field-effect transistor buffer. As the picture is being taken, S1 opens and S2 closes, initiating the shutter opening.

The shutter timing capacitor C2 then begins its charging cycle, controlled by the externally chosen programmable resistive functions of film speed and an f-stop. When the voltage level of C2 equals C1, the

DECEMBER 1973

shutter is closed until the next picture is taken.

Simple, yes, but not a one evening project. Removing the bottom plate of our new Pentax ES (see lead photo and Fig. 3) revealed four custom IC's, six potentiometers, several capacitors, and a PC board that wasn't made in the basement. According to the manufacturer's manual, all this electronics will function from -4° to $+122^{\circ}F$.

Electronic exposure control has also entered the snapshot and casual user market with very sophisticated and complex electronics. Polaroid has recently introduced a major entry and from what we hear, it is a very sophisticated camera, offering both shutter and aperture control.

The new Kodak entry is a compact camera series called "pocket Instamatics". Some of these include a simple electronically governed shutter while the top-of-the-line models feature a very well designed automatic exposure system that includes both shutter and aperture control, and a host of other features in a camera housing that is one inch thick. And it works very well, too.

Kodak, in designing its pocket Instamatic series, had a much more stringent miniaturization requirement than most other camera manufacturers. As a result, they utilized "flex circuitry", a flexible circuit board composed of DuPont Kapton[™] plated with copper. This design was chosen so the circuit could go around the body of the camera and not interfere with the light plane. The flexible circuit is onlv 8 mils thick, double insulated, yet it provides the mounting for all the electronics.

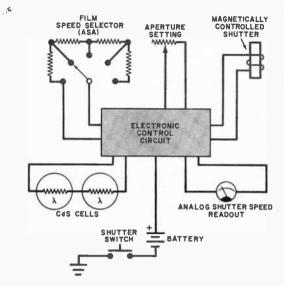


Fig. 3. The simplified electronic interconnections for aperture priority system such as that used in the Pentax ES. The ASA selector and aperture setting both program the camera. The electronics then takes that information plus the stored light meter reading from photocells and calculates the proper amount of time to keep the shutter open for correct exposure. The shutter speed is read out for various apertures (f-stops) on the meter which is seen through the view-finder.

To combat the problem of fading battery voltage (also, in cold climates those little batteries can drop 25% in voltage), Kodak used Schmitt triggers that were set up to respond to voltage ratios, rather than specific voltage levels. This technique works well and down to the very end of the battery. We know this because in lab testing the Instamatic 60 we ran down the battery by making a series of long exposure tests (far beyond typical usage situations) and then grabbed the same battery by mistake for a weekend sail. You can't buy batteries off-shore so we crossed our fingers. We got some great pictures. That voltage ratio technique will probably find additional applications, along with other improvements in the state of the art fostered by photography needs.

What's In The Future? In the next few years we'll probably see refinements and increased dynamic range capabilities with the electronic shutter cameras. In a hi-fi system, the speakers are usually the weakest

link in the chain. In the electronically governed shutter camera the weak link is the CdS photocell, because it is not sufficiently accurate at low light levels. In the past, that was less of a problem because low-level photography was mostly empirical. Now, with better film and automatic exposure control, this facet of the art is becoming more common—and the CdS may get lost in the shuffle. The other problem with the CdS cell is that it has an inherent inertia, meaning that at a given moment it is still responding to a previous reading. This can seriously affect very rapid picture taking.

The answer to this problem may be here, depending on the performance of the hardware involved. Fujica has converted to a silicon cell that generates a voltage and is filtered to react to visible light the same way the film does. The silicon cell approach is claimed to be much faster, yet competitive with CdS in price.

Another area in photography that may soon enjoy an advance is meter read-out. The familiar needle in the viewfinder window is somewhat susceptible to mechanical damage and is difficult to see at very low light levels. Conversion to a digital format using light-emitting diodes could possibly save on eye strain. A new Fujica camera uses no less than seven LED's that light up in the viewfinder as they respond to light variations or to changes made in f-stop or shutter speed settings. Each diode represents a difference of one f-stop, the center one indicating the proper exposure.

Rollei, makers of the famous Rolliflex camera, has announced a 2¼ by 2¼ SLR which should come on the market next year. In it, the lens aperture and shutter settings are part of the motor circuits that control them. This technique is called a linear motor (really a solenoid) and can provide accurate analog control.

Historically, camera components were designed as mechanical devices and then electromechanically operated. Rollei has gone back to base one and designed a camera that wants electronic control. The new Rollei is said to operate at twenty times a second, a speed which would seldom be needed.

What else is there? Safe bets are more compact size, lighter weight, improved battery sources, better motorized film transport, and the application of digital logic to metering. One thing is for sure—your next camera will have some electronics in it.

EXPERIMENTS WITH CONTACT SHORTWAYE RECEIVER

HERE ARE FIVE ACTION EXPERIMENTS YOU CAN PERFORM WITH YOUR SW SET

BY C.M. STANBURY II

1. The Changing Speed of Light. Most laymen are under the impression that electromagnetic radiation, which includes both light and radio waves (as well as X-rays, ultraviolet, and infrared) travel at a constant speed—a staggering 300,000 kilome-ters per second. Thus signals from two time stations such as WWV and WWVH should always be the same number of milliseconds out of sync (never more than about 60) at any given listening post on earth. Yet, if you listen to the second "ticks" (each of which is 5 milliseconds in length) on these two stations, you will note that sometimes they almost coincide, sometimes they only partly overlap (thus lengthening the sound) and occasionally two distinctly separate ticks can be heard.

These differences often fluctuate from second to second. A small factor producing these effects is changes in the height of the ionosphere at which the signals are being reflected (more accurately, refracted), thus slightly altering the distances that they must travel to reach your receiver. But most of the change is due to the fact that the speed of electromagnetic radiation is not constant. It varies with the density of the media through which it is passing; and the densities of the ionized layers of gasses in the ionosphere are in a constant state of flux.

To hear both WWV and WWVH at the same time, periodically check 10,000 and 15,000 kHz. On these frequencies, it can happen almost any time of the day or night. Add a tape recorder to document your observations, along with other illustrative props you can dream up (a map showing the locations of your receiver, WWV at Boulder, Col., and WWVH on Kauai, Hawaii, with appropriate distances). This could be the beginning of a good science fair project. Note that when one time signal is received by two drastically different ionospheric paths, similar observations can be made.

2. Set Up Your Own International Weather Office. How closely do weather patterns in Europe and Asia follow those in North America? Speculation on global weather interconnections, usually linked to the sunspot count, date back at least to the beginning of international communication by radio. In fact, an extensive article on the subject appeared as early as the July 1927 issue of "Science & Invention" magazine. Interestingly, the article dealt with both long-term and seasonal variations in temperatures and precipitation—the areas still worth exploring today.


For example, if there are long-term factors which affect the weather on a global basis, there should be about the same number and frequency of blizzards this winter in the U.S. Pacific Northwest and in western Europe (excluding the Iberian peninsula) because both areas have generally the same sort of climate and should therefore be affected similarly by global and solar cycles. Daily conditions in the Pacific Northwest can be determined from WWV at 12 minutes past each hour or from weather broadcasts of Oakland Aeradio at 5 and 35 minutes past the hour on 2980, 5519, 8905, and 13,344 kHz. Conditions at London and other western European cities can be obtained from Shannon

Aeradio on 5533; 8833, and 13,312 kHz on the hour and half hour.

3. Visual Shortwave Reception. Shortwave facsimile broadcasting has been around for quite a while. It has been used by the Navy and other government agencies to broadcast weather charts and similar graphic material, but only recently has equipment been available to the general public for its reception. Now the Xerox 400 Telecopier, intended for reception and transmission of visual material by conventional telephone, is on the scene. While this is the most expensive of the projects we are describing, it also has the most exciting potential. With direct broadcast TV satellites snarled in technical and legal hassles, some are looking at SW facsimile as a possible international visual alternative.

How well can you get your receiver to print those millibars and other weather patterns that are broadcast? And, compared to slow-scan TV, will the cost be reasonable?

Nationally, the Model 400 rents for \$59.50 a month with a minimum rental period of three months. Some Xerox of-



This QSL card was received by the author as verification of reception of a Radio Korea broadcast on 2510 kHz.

fices, however, seem to rent for less and sometimes a 9-day trial rental can be negotiated. (One SWL recently paid \$45 a month.) The ideal arrangement would be for three or four experimenters to pool their resources.

A facsimile signal sounds like a giant insect chirping (or maybe slightly lower in pitch). Feeding that signal from the re-ceiver into the Xerox 400 is not difficult. Headphones are best because the machine is designed to accommodate a telephone headset. But a speaker can be used and, in fact, we have achieved good results with a small tweeter. One of the headphones (or speaker) should be placed over the 400's earpiece receptacle. To prevent possible feedback, the mouthpiece receptacle should be covered. The receiver's audio level should not be too great as there is a ten-dency to overload. The 400's manual start procedure is utilized. After a couple of days of practice you should have these mechanics down pat.

A shortwave receiver with automatic volume control is best but a clear frequency is even more important. Unlike the human ear, the Xerox 400 does not distinguish between different audio pitches. Thus, for example, a heterodyne whistle will usually spoil any print you attempt to receive. Therefore, depending on where you live, the stations to start with are either NSS (U. S. Navy at Annapolis, Md) on 3357, 4975, and 8080 kHz (24 hours a day) or NMC (U. S. Coast Guard, San Francisco) on 4346, 8682, and 12,788 kHz at 0445 EST (0145 PST) and on 12,788 plus 17,151.2 kHz at 1645 EST. You might also watch for ITT's facsimile broadcast from Brentwood, Long Island, N. Y. at 1450 to 1650 EST on 17,436.5 kHz (WFK67). Brentwood was formerly the location of a Voice of America transmitter.

4. Charting the Time of the Quiet Sun. Whether or not the sunspot count has a practical effect on the weather, it definitely affects the ionosphere. Once every 11 years, solar activity and sunspots drop to an absolute minimum. Although the next low is not due until about 1976, the ionsphere is already doing strange things to international radio reception.

Between Dec. 1, 1972 and Jan. 31, 1973, the Korean Central Broadcast station at Pyongyang was audible in eastern Canada on 2850 kHz between 1630 and 1730 EST on at least 40% of the dates. Both the frequency and time are very unusual; in the

DECEMBER 1973

past medium-wave reception from the Far East was virtually unheard of at that time of day.

Does this mean that the effects of the sunspot low will be especially noticeable this time around? If so, as the count drops even lower, one would expect that, on some days this winter, Pyongyang's 2850 transmitter should be audible throughout eastern North America at some time during the 1630 to 1730 EST period. Another one to listen for is the lower-power Korean Broadcasting System ("Radio Korea") at Seoul on 2510 kHz (just above WWV). Scientifically minded SWL's should start keeping records around Dec. 1.

Similarly phenomenal reception in eastern North America was reported on the medium-wave broadcast band last winter. If the experimenter in western North America doesn't have a local station on 1520 or 1530 kHz, he should listen for Radio Peking's Urumchi relay on 1525 kHz (and the Soviet transmitters intended to interfere with it) between 1630 and 1730 PST or MST. If you want to limit yourself entirely to shortwave, reception of transmission from Urumchi during the appropriate time period on 4750 or 4400 kHz can be charted.

5. Monitor Rocket Blasts from Cape Kennedy. If a rocket trail passes across the ionospheric path of a signal to which you are tuned, reception will be affected. The signal will fade, jump or distort because of unusual phase/time-delay shifts. This is the most difficult of our five projects. From news accounts, you must learn the time of an expected launch then find a station whose signal passes near Cape Kennedy on its way to your location. From Boston, for example, a Managua transmitter would be ideal. At night, Union Radio on 675 kHz might do. From Cleveland, the famous missionary station HCIB (Quito, Ecuador) might come close enough.

For this project, a dedicated shortwave experimenter could spend time on maps (or, better still, a well-marked globe) and station lists, finding out which transmitters he can hear and when. Then make up a reference log of any station that falls on or very near the great circle that includes you, Cape Kennedy and the transmitter. Keep checking the frequencies on your list and, with considerable patience, you will gradually build up a workable list of rocket monitoring prospects.



TESTS GAIN, STABILITY, INPUT OFFSET AND BIAS CURRENT BY HARRY GARLAND AND ROGER MELEN

A S OP AMPS become increasingly popular and useful, there is a growing need for a good, low-cost op-amp tester. The universal op-amp tester described here can be used to test virtually all of the popular units. It automatically checks the important parameters and has a red light-emitting diode (LED) to indicate the condition of the op amp.

The parameters which are checked by the tester are gain, stability, input offset voltage, and input bias current. The tester, which itself uses two op amps, can test internally compensated op amps, such as the 741, as well as uncompensated op amps, such as the 709 and 748. Both 8-pin TO-5 and 14-pin DIP sockets are provided.

Circuit Design. Integrated circuit IC1 is used as a square-wave generator and the op amp being tested is used as an inverting amplifier with gain of 100. The output of IC1 is applied to both IC2 and (through voltage divider R4 and R5) to the unit being tested. The output of the latter is applied as a second input to IC2, which is used as a summing amplifier.

If the op amp being tested is good, its output will exactly cancel the square wave applied to IC2 through R11. When these two signals cancel, there is zero output from IC2 and LED1 will not light.

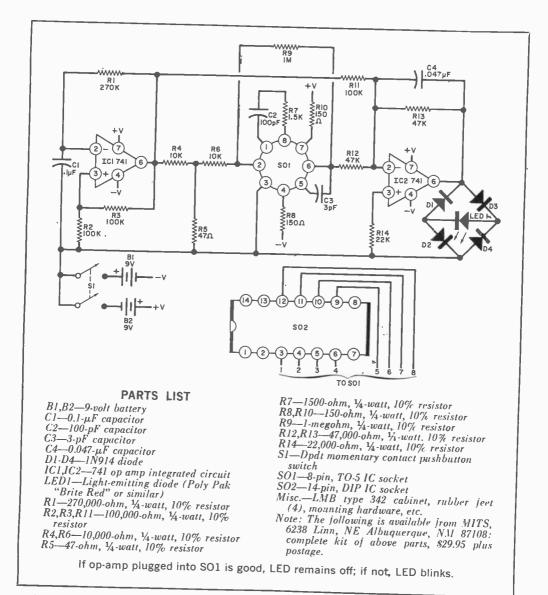
If the op amp being tested is bad, the two inputs to IC2 will not cancel and LED1 turns on. Before LED1 turns on, however, the ouput of IC2 must exceed the threshold determined by the forward voltage drops of two of the bridge diodes (D1 to D4) and LED1. Assuming a failure, this threshold will be exceeded if the op amp has a gain of less than 60, an input offset voltage greater than 30 mV or an input bias current greater than 3 microamperes. Any of the popular IC op amps should have parameter values better than these. Similarly, the LED will turn on if the op amp is unstable in the test circuit or has any "shorts" or "opens."

Construction. Most any type of assembly method can be used for the tester. For the prototype, the components were assembled on two perf boards mounted in a 2%" by 4%" by 3" metal cabinet. Printed circuit boards could also be used.

The two test sockets (S01 and S02) were mounted on one perf board with their associated components, and the board was fixed to the upper inside surface so that both sockets protruded through holes cut in the upper surface.

The second perf board (with *IC1* and *IC2* and their related components) was mounted on the bottom of the cabinet

POPULAR ELECTRONICS Including Electronics World



with the two batteries. The LED was glued (with epoxy) to protrude through a small hole in the front of the cabinet with SI mounted beside it. Four rubber feet on the bottom of the cabinet will keep the tester from slipping around when in use.

Operation. With no op amp in either test socket, depress SI. The LED should flash on and off, indicating that the circuit is working properly. To test an op amp, plug it into the appropriate test socket and operate SI. If the op amp is good, the LED will not flash.

Any of the popular IC op amps with the same pin configuration as the 709 can DECEMBER 1973 be checked. This includes the 101, 301, 740, 741, and 748. Units with other pin configurations, such as dual op amps, can also be tested if extra test sockets are wired in parallel with the existing sockets.

Since different op amps have different specifications, a "good" indication does not necessarily guarantee that the op amp meets all of the requirements. However, for nearly all practical applications, the tester will provide a valuable go/no-go decision. You will find the tester particularly useful for sorting through bargain, untested op amps and for quickly isolating the trouble in an op amp circuit that doesn't work.

35

IF YOU CAN USE ANY OF THESE TOOLS...

you can build your own Bell & Howell solid-state 25-inch diagonal color TV...it's just part of a new, first-of-a-kind program in *digital electronics*, the revolutionary new industry offering well-paying career opportunities...now!



The common household tools pictured at left are all you need to start building your own solid-state 25-inch diagonal color TV. But that's just part of the enjoyment and discovery you can look forward to in this complete learn-at-home program... because this is the world's first television course employing digital electronics technology – the remarkable new electronics development that's certain to change all our lives in the next few years!

Building your own color TV gives you valuable "hands on" experience with solid-state circuitry – the kind of practical experience you'll need to step right into a successful part-time or full-time career in home entertainment electronics.

What's more, by gaining knowledge of the new, more accurate digital system of electronics, you'll have the most up-todate electronics skills under your belt... ready to qualify you for choice career opportunities in the digital industry or enable you to earn extra income part-time working on digital equipment.

Fix stereo systems ... FM-AM radios ... phonographs ... tape recorders

With your new skills, you can build and service stereo-hi-fi systems – including FM-AM radios... phonographs... open reel tape recorders and cassette or cartridge player/recorders. You could even build yourself a complete "home enter-tainment communications center" – complete with the new gadgetry of cartridge television when it comes out. The skills you build by following this unique program are more than enough to service almost *any* type of home entertainment electronics device.

A complete at-home learning program in home entertainment electronics Your color TV project is probably the best way for you to learn the most advanced "state of the art" concepts of sophisticated electronics circuitry. It's part of a complete at-home learning program prepared by skilled instructors at Bell & Howell Schools. Mail the postage-free card today so that our representative can bring you all the facts at no obligation.

It doesn't matter if you've never had any training in electronics before. Nobody's going to start throwing ''diodes'' and ''capacitors'' at you right off. You start with the basics. You take it one step at a time. You walk before you run. And you'll be amazed at how quickly you start to feel comfortable with things that seemed complicated at the beginning.

Attend special "help sessions" ... talk to your instructors in person

A unique advantage of our learn-at-home program is the "help session." Scheduled regularly at Bell & Howell Schools and in cities around the country, these informal seminars give you face-to-face, personal assistance from our instructors. You'll also meet other students and enjoy talking shop.

Master the most up-to-date solid-state and digital technology

As color TV moves closer toward total solid-state, and as the more accurate and reliable *digital systems* appear in home entertainment electronics gear, you'll be thoroughly familiar with the most advanced troubleshooting techniques for the servicing and repair of this new equipment.

Digital electronics is changing our lives Computers. That's where this new digital language of electronics first began. If it weren't for *digital electronics*, the new pocket calculators and digital clocks would not have been born and on the market today. Soon, everything from speedometers to stereos to kitchen stoves will likely have digital measurement – direct numerical readouts in place of conventional dials and needles. Plainly, the demand for *digital systems* – and technicians who can design, build, service and repair them – is growing rapidly.

Why you should get your training from Bell & Howell Schools

Skilled instructors at Bell & Howell Schools-carefully selected for their knowledge, experience and teaching ability-plan each program with the utmost care and attention. Each year, they spend over \$200,000 improving programs to keep them up-to-date with the latest technology. Many Bell & Howell Schools graduates have used their home study training to get started in exciting new careers or businesses of their own in electronics. You could too!

With your first lesson you get...

... the Laboratory Starter Kit! A voltohm-meter (VOM) with design panels, modular connectors, experimental parts and battery power source. Gives you *immediate* "hands on" experience with your very first lesson.

You also build and keep the exclusive Bell & Howell Schools Electro-Lab[®] electronics training system

To make sure you get practical experience with instruments used daily by professionals, you build yourself a Design Console, an Oscilloscope and a Transistorized Meter (see details at right). These are the three instruments you'll work with constantly – both during your program and thereafter.

CONSIDER THESE ADVANTAGES:

Help Sessions We've scheduled special "help sessions" regularly at the Bell & Howell Schools and in many other cities throughout the U.S. and Canada. Top instructors give you expert advice and you meet other students, too.

National Career Placement Center When you complete your course, we will help you in your search for a job in a field of electronics that fils your background and interests. Although we cannot guarantee jobs to our graduates, this placement service is available at any time after you graduate.

Veterans' Benefits We are approved by the state approval agency for Veterans' Benefits. Check the box for details.

Student Financial Aid We are an eligible institution under the Guaranteed Student Loan Program. Check the box for details.

For Free Information, Mail Card Today!

If card has been removed, write: An Electronics Home Study School DEVRY INSTITUTE OF TECHNOLOGY



Detach postage-paid reply card and mail today for Free Information!

> 25-inch picture (measured diagonally)

■ Bell & Howell Solid-State 25-inch color TV. Ultra-rectangular tube...25inch picture measured diagonally... full 315 square inch viewing area. Solidstate modular circuitry...4 advanced IC's ...100 transistors...72 diodes...individual plug-in circuit boards. Special UHF/VHF kuning features...built-in selfservice components.

Design Console Use this to rapidly "breadboard" circuits without soldering. Equipped with built-in power supply... test light...speaker...patented plug-in modular connectors.

 Oscilloscope Portable 5-inch wideband oscilloscope offers bright, sharp screen images...calibrated for peak-topeak voltage and time measurements... 3-way jacks for leads, plugs, wires.

Transistorized Meter Combines most desired features of vacuum-tube voltmeter and quality multimeter. Registers current, voltage and resistance measurements on a large, easily-read dial. Features sensitive, 4-inch, jewel-bearing d'Arsonval meter movement.

527D1

FOUR-CHANNEL FIRMS UP

Here are the state-of-theart options available to go quadraphonic now

BY LEONARD FELDMAN

TO PARAPHRASE Charles Dickens, the year 1973 was the best of times, and it was the worst of times—at least as far as quadraphonic sound reproduction was concerned. After three years of flurried activity, partisan promotion of a variety of 4-channel formats, and sales of a variety of program-source material and component equipment, some measure of stability has come to this newest home entertainment sound medium. At the same time, some conflicts, ambiguities, and redundancies continue to exist in both the software and the hardware currently available to the consumer.

SPECIAL REPORT ON HI-FI

Four-Channel Firms Up40 LEONARD FELDMAN

Trends in Tape Machines 46 HERMAN BURSTEIN

POPULAR ELECTRONICS examines the state of high-fidelity components as we move into 1974. Where it has been, where it is at, and where it is going are explored by audio experts.

-6

Records. In the U.S., the number of available discs issued by Columbia and other companies utilizing the SQTM matrix encoding technique is greater than that of all other matrixed discs combined. The most recently issued of these display a growing understanding of the musically satisfying effects that can be engineered into such discs. Engineers have learned to take advantage of the desirable characteristics of SQ-full left-to-right separation, stereo compatibility, etc .--- and to steer clear of its inherent limitations such as disappearance of center-rear vocalists in mono playback and minimal front-torear separation. Second- and third-generation playback decoding equipment has also helped to overcome some of the limitations imposed by the SQ encoding technique.

There still exists a battle between SQ and other matrix techniques, such as Sansui's QS or RM (Regular Matrix). In Japan, the RM format appears on more discs than does any other system, and the QS variation is popular and dominant. Even in the U.S., many records are available using this matrix and more are released or imported each month.

The availability of more than one kind of matrix has complicated matters. Manufacturers of amplifiers and receivers have been forced to incorporate a selector switch and associated circuitry in their equipment to vary playback to suit individual disc requirements.

Though a late entry in the 4-channel disc race, the CD-4, or "Quadradisc," discrete record developed by JVC and RCA promises to constitute yet another major factor in disc competition. For all its faltering starts and problems, CD-4 discs currently being released seem to have substantially improved. There is little doubt that the "discrete" disc is here to stay because so long as matrix systems claim to provide virtually the same separation capability as discrete 4-channel program sources, there will be listeners and manufacturers who will not settle for "virtually" if the real thing can be obtained.

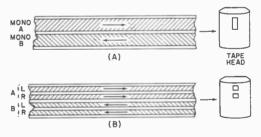
When RCA introduced the Quadradisc, later than they had hoped from a competitive viewpoint, matrixed discs were already widely accepted. Were it not for the desire to get into the marketplace before it was too late, more sober judg-

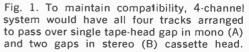
SPECIAL ON HI-FI

ment might have induced RCA to wait until all the technological problems were solved. But now the Quadradisc is a viable competitor.

Tapes. In spite of the fact that 4-channel sound can be recorded on open-reel machines with relative ease, the tape format has hardly taken the listening public by storm. The relative paucity of prerecorded open-reel 4-channel tapes has not helped much either. The rapid improvement in cassette deck performance has prompted open-reel machine producers to confine their products to the high-price category, where comparative audible superiority can still be achieved. Certainly, top-of-the-line Sony/Superscope and Teac 4-channel open-reel decks are nearly professional studio recorders, but how many audiophiles are ready to invest the kind of money these machines cost to get the very "purest" kind of 4-channel sound available?

The Q-8 cartridge, another RCA first, is in plentiful supply, but hardware manufacturers have not kept up with technological progress; the average 8-track tape player has just about the same poor signal-to-noise ratio and frequency response capability that have been its limitations from the beginning. That these machines rarely offer recording capability (there are only a few models that can be





used for both recording and playing back) has also limited their popularity.

Cassette decks should have been a "natural" for 4-channel use, but manufacturers have steered clear of the new sound for another reason. All cassette

x

41

SPECIAL ON HI-FI

recorder manufacturers are licensed by Philips Co. of Holland, the original developers. In an effort to popularize the cassette. Philips has always insisted that all cassettes and all cassette decks be compatible with each other. Thus, the mono machine head and tape have their tracks and gaps arranged as shown in Fig. 1(A), while stereo machines and tapes have the track arrangement shown in (B). A mono machine playing a stereo cassette will play the "sum" of both left and right stereo channels in each direction, while a stereo machine playing a mono-recorded cassette will simply reproduce the same program in each channel. In both cases, two-direction use of the cassette is possible.

If four quadraphonic channels were to be recorded in one direction using the presently available four tracks of a cassette, playing time would be halved, as is the case with open-reel 4-channel tapes. Worse, if such a cassette were played on a stereo machine, the listener would hear the two front channels only when playing side A. If he then attempted to play side B, he would hear only the rear channels playing *backwards*!

To retain the total compatibility insisted upon. Philips has suggested that the total number of tracks be increased to eight, with four being used in each direction. Manufacturers and tape duplicators, already plaqued with the extremely narrow tracks of a cassette, have until recently unanimously resisted this suggestion. Further reduction in track width, besides causing severe alignment problems. would again degrade the hard-fought-for signal-to-noise ratio of tapes and the reasonably good frequency response now available with the better cassette decks. Much of the noise reduction achieved by the Dolby noise reduction system used in many cassette recorders would be offset by such new standards for quadraphonic cassettes. Still, 4-channel sound must and will come to cassettes. Already, JVC has

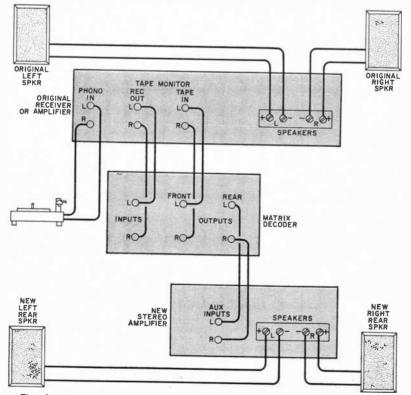


Fig. 2. First-generation quadraphonic hookups used separate decoder connected to the tape monitor jacks of the existing stereo system.

announced the production of a machine that follows the 8-track Philips suggestion. How soon tape duplicating companies will solve the problems implicit in reduced track width is anyone's guess.

FM Broadcasting. Since all matrixed records are basically "2-channel" discs, it has been possible from the outset to broadcast such recordings over the air via stereo FM. The same kind of decoder that extracts four program channels from matrix discs at home works for the decoding of quadraphonic broadcasts, and it works well. Some 200 stations around the country devote all or part of their broadcast days to quadraphonic programming, and more are joining the ranks weekly as the amount of available matrix-encoded music increases.

Because Quadradiscs employ a superaudible pair of carriers, at frequencies ranging from 20,000 Hz to 45,000 Hz, as part of their complex groove modulation, these records cannot be directly broadcast over FM at the present time. To

SPECIAL ON HI-FI

broadcast them, it would be necessary to first decode them through a CD-4 demodulator and then to send out the four decoded signals using an as yet unapproved transmission system. The Federal Communications Commission and an industry committee called NQRC are currently studying no less than 10 methods for doing just this. Among the proponents are RCA, GE, Zenith, and Motorola, all of whose "systems" are variations of a method first proposed by Louis Dorren whose company, Quadracast Systems, Inc., has been at the forefront of 4-channel research for more than three years.

Dorren's system is also one of those being considered by the FCC and NQRC. Judging by past performance (it took more than three years to approve the 2channel broadcast system), it is not likely that approval and standardization of a discrete 4-channel FM system will be

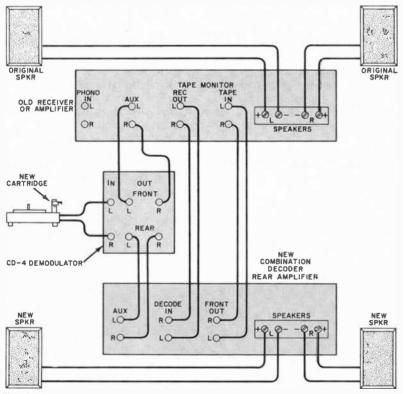


Fig. 3. A combination decoder/amplifier reduced the number of electronic components required—unless you want to add CD-4 disc playing capability.

SPECIAL ON HI-FI

forthcoming for some time to come. Experiments with Dorren's system conducted in 1971 on the West Coast proved that it worked well. All other systems will be field tested under controlled conditions (now slated for early 1974). Reams of data will have to be analyzed by the FCC and such problems as compatibility, further degrading signal-to-noise ratios, and possible adjacent-channel interference will have to be thoroughly explored. The continued use of FM by SCA services (background music and other private subscriber services) must also be considered since most of the proposed quadraphonic broadcast systems involve changes in those services as well.

Fortunately, all of the proposed systems will lend themselves to adaptation using present FM tuner designs, plus the inevitable "outboard" accessory decoder.

Equipment. In the four years since quadraphonic sound was introduced, four generations of equipment have come to pass. The earliest products were matrix decoders that easily connected to an existing stereo system as shown in Fig. 2. Early enthusiasts ended up with an extra pair of speakers, a second stereo amplifier, and the decoder of their choice. If there seemed to be too many knobs even for the inveterate twirler, it was small price to pay for the joys of "surround sound."

Such decoders were quickly followed by amplifier/decoder combinations. But that was before the introduction of CD-4 discrete 4-channel records; if you opted for that arrangement and now want discrete disc sound, you still need a separate demodulator "accessory" as shown in Fig. 3.

The first integrated receivers were merely tuners plus twin stereo amplifiers. Later, receivers sported switch positions for built-in SQ decoding and a variety of other matrix decoding schemes. In late 1972, Lafayette Radio Electronics introduced the Model LR-4000 receiver, the first high-powered unit of its type to include SQ decoding *plus* full dual-logic circuitry in an all-in-one receiver.

Logic circuitry simply senses channel dominance and enhances apparent audible separation of channels, when matrixed discs are played. While all current matrix systems provide four distinctly different program channels even in their simplest configurations, the ability of a matrix decoder to pinpoint sound sources is somewhat limited. This, in turn, makes the optimum "listening position" in the room more critical. The various "logic circuits" now available in third- and even fourth-generation quadraphonic equipment attempt to solve these problems with "gain-riding" circuits that emphasize the dominant channel and/or decrease the loudness of the other channels. (or increase instantaneous channel separation).

Good logic circuitry is often more complex and more expensive than the basic matrix decoding circuits themselves. As the time approached for the introduction of the 1973-1974 crop of quadraphonic receivers, manufacturers hoped that such circuitry would have been reduced to IC's at low cost and that they would offer matrix plus logic plus CD-4 in receivers

Teac's Model 2340 tape recorder both records and plays back in discrete 4-channel format. Pioneer's Model QX-747 receiver features RM and basic SQ decoders and CD-4 demodulator.



priced in a range consumers could afford. Unfortunately, the IC's were not ready on time. So, the latest receivers include CD-4 demodulation facilities and a variety of matrix-decoding options, but they do not include logic circuitry. Those receivers that have logic circuits generally do not have built-in CD-4 demodulators. The demodulator circuitry is also scheduled to be translated into inexpensive IC's, but their use is still about a year off. In summary, we know of no quadraphonic receiver that contains CD-4 facilities, matrix decoder, and full logic.

Many of the new receivers offer powerstrapping facilities, an idea designed to coax reluctant buyers into purchasing a 2/4-channel receiver that performs at full capacity whether operated in the 2- or the 4-channel mode. In the earlier quadraphonic receivers, if you wanted to revert to stereo listening, you simply turned down the volume to the rear speakersand cut the power capability of the receiver in half! In power-strapping amplifiers and receivers, a switch enables you to parallel connect the four amplifiers into two pairs, each of which produces more than double the power of a single quadraphonic channel.

In general, the new guadraphonic receivers offer considerably less power per channel (within a given price category) than did their stereo predecessors, which presents speaker selection problems. Most popular speaker systems are lowefficiency, air-suspension or acoustic suspension types that require fairly large amounts of driving power to produce reasonably loud sound levels. With lowerpowered receivers, the rule rather than the exception in 4-channel gear, speaker

Lafayette's LR-4000 has two synthesizers and full-logic SQ, but no CD-4 demodulator.



manufacturers are attempting to devise small, more efficient enclosures.


Phono Cartridges. Quadradiscs contain frequencies of up to 45,000 Hz, while nearly all stereo phono cartridges roll off at 20,000 Hz or less. So, if you are planning to listen to discrete 4-channel discs, you will need a specially designed cartridge (stereo compatible, of course). Because of their specially shaped stylus tips and other critical requirements, the 4-channel cartridges are more expensive than their stereo counterparts. Demodulators, on the other hand, are no more expensive than top-quality matrix decoders with built-in logic; prices are likely to come down as the complex circuitry required for CD-4 demodulation is reduced to IC form. The availability of such IC's from one domestic and one foreign source has already been announced.

Headphones. Before you conclude that 4-channel headphones can be used only by mutants with four ears, listen to them. Quadraphonic phones may not offer the same sonic perspective you would get from four corner-positioned loudspeakers, but they afford front and rear sensations that are beyond anything you have ever heard from stereo headphones. Variation from model to model is great, and one's ear shape, hearing, and a host of other unexplored factors will undoubtedly determine which kind of 4-channel phones are best for a given individualwhich is more or less the same sort of problem you would encounter when choosing a speaker system. ۲

"Vario matrix" in Sansui's ORX-3500 offers improved QS and SQ separation, but no CD-4.



DECEMBER 1973





BY HERMAN BURSTEIN

MORE than a quarter of a century has gone by since the first home tape recorder made its debut. Judging from the flurrv of current design activity, the tape recorder is a long way from becoming a "settled" device. Today, differences among tape recorders tend to rival their similarities. But one thing is an incontrovertible fact: today's machines are a distinct breed from those produced only a few years ago.

To help provide a perspective on what tends to be a bewildering situation, we will be commenting upon what appear to be the chief trends in features offered and the state of the art achieved in tape recorders. Our main concern will be with high-fidelity equipment.

Cassette Recorders. Six years ago, even the very best cassette recorders suffered from inordinate noise, appreciable wow and flutter, high distortion, and deficient treble response. Today's machines, by contrast, are true high-fidelity decks.

With the aid of noise reduction circuitry, a substantial number of cassette decks meet or exceed the minimum requirement for good S/N ratio performance, running as high as 60-63 dB. An important share of the credit belongs to improved recording tapes. But much of the credit for quiet performance must be given to improved tape recorder electronics, particularly to the various noise reduction systems now in popular use.

In the early days, tape recorders that

operated at 7½ ips were lucky to reach out to 8000 Hz on the high end. Considering that each halving of speed theoretically roughly halves the upper frequency limit, assuming constant S/N and distortion, it is little short of fantastic to find that today's better cassette decks maintain almost flat response out to 14,000 Hz (some to 16,000 Hz) at only 1% ips.

Treble response, particularly with chromium dioxide tape, can be extended well beyond 15,000 Hz, but at the cost of reduced signal-to-noise ratio. Manufacturers on the whole appear to be foregoing super-extended treble response in favor of giving the listener the satisfying quietness of 60 dB or more S/N.

With increasing frequency, cassette decks are offering features usually the hallmark of open-reel decks. New cassette deck features that were once the province of open-reel recorders include: hysteresis motors, separate capstan and reel-driving motors, reverse operation, separate record and playback heads for tape monitoring. Cassette decks have also led the way with such features as: noise-reduction circuits, switches for varying bias (and often record equalization and bias current to accommodate various tape formulations), memory index counters that permit the cassette to be automatically rewound to a desired place on the tape.

The 4-Channel View. Because of the undecided state of affairs existing in 4-

channel sound, not much has been done to promote this new medium for tape recorders. Many recorders offer only stereo facilities. A few open-reel decks are designed for full 2-channel flexibility and offer playback—but not record—fa-



Tandberg Series 3300X has crossfield heads.

cilities for 4-channel tapes. Some decks can both record and play 2- and 4channel material. But none of the openreel machines currently on the market offer a matrix facility which would permit 4-channel material to be conveyed on two tracks.

There are several matrix decoders which could apparently be used with either quadraphonic (SQTM or QS) discs or with two-track tapes made from such discs. Conceivably, encoders might eventually appear as auxiliary and built-in components.

At this point, it is clear that the eighttrack cartridge system has a natural advantage for 4-channel use. Four tracks could be used in *each* direction for discrete 4-channel sound. There are signs that eight-track machines might fulfill part of their destiny in 4-channel sound. A very few cartridge machines now permit 4-channel recording and playback in both directions, while a greater number operate conventionally in stereo and permit 4-channel playback. Most machines, however, still ignore 4-channel reproduction.

Considering that cartridges operate at twice the speed of cassettes, they should be able to offer high fidelity performance in terms of frequency response and S/N


SPECIAL ON HI-FI

ratio. True, a cartridge track is narrower than a cassette track, which reduces the S/N ratio somewhat, but the difference in track width is not all that great, and the faster speed should provide the necessary compensation.

Other Developments. In the tape recorder area, other developments, trends, or even lack of trends seem noteworthy:

Frequency Response. At $7\frac{1}{2}$ ips, a number of open-reel machines are excellent in this respect, many virtually flat to at least 20,000 Hz and a few going out past 25,000 Hz. At $3\frac{3}{4}$ ips, some of today's machines are flat out to 15,000 Hz or better. However, at $1\frac{7}{6}$ ips, none of the open-reel machines can vie with the cassette deck's performance. Typically, open-reel decks drop off beyond 8000 Hz or so at $1\frac{7}{6}$ ips.

Reverse Operation. A substantial number of open-reel decks operate in both directions, but there are a great many that do not. Apparently, this feature has



Advent 201 has Dolby, tape/bias switching.

become a popular option but is not on the way to becoming "standard." Most decks that offer this feature provide it only for playback. Even though more heads are needed, reverse operation is also desirable for recording. Perhaps manufacturers will hear our plea for reversing operation during recording.

Signal-To-Noise Ratio. At $7\frac{1}{2}$ ips, a goodly number of open-reel decks offer 55 dB or better S/N. Few decks provide figures as high as 70 dB; those that do are among the very best available.

SPECIAL ON HI-FI

Noise Reduction Systems. While Dolby and other noise reduction systems are strong in the cassette area, open-reel equipment is lagging behind. Obviously, owing to the lower speed and narrower track widths, the cassette deck is in most need of noise reduction circuitry. However, we forsee that noise reduction systems will eventually become as popular in open-reel equipment as they are in cassette decks.

Crossfield Heads. It has been some time since the introduction of the crossfield head that is placed opposite the record head, with the tape passing between the two. Audio current is supplied to the record head, and bias current is fed to the crossfield head. Thus, the tendency of bias current to erase the high frequencies is substantially reduced, permitting better treble response and higher S/N. If it proves to be more economical at the higher tape speeds than the Dolby noise reduction system in yielding superior S/N, more open-reel decks will likely contain the crossfield head.

Switchable Bias: The variety of tapes on the market calls for different bias currents, recording equalization, and audio drive current to achieve optimum performance. Many cassette decks provide switches for changing bias and often equalization and drive current. There is still a small but definite trend to provide switching in open-reel decks, but as yet, the going is slow.



Sony TC-228 cartridge record/playback deck.

Long-Life Heads: These generally have the term "ferrite" in their description. While conventional heads are supposed to yield about 2000 hours of good service, ferrite heads are claimed to last up to 200,000—if some claims are to be believed. An increasing number of tape machines boast these heads. However, considering the number of high-quality machines that do not use ferrite heads, it is possible that some of the non-ferrite heads have been improved in their life spans—at least one hopes so.

Peak-Indicating Meters: While VU meters appear to be professional looking devices, most do not indicate peak transient signal level. Most VU meters-assuming that they are VU meters-indicate average signal levels. Consequently, it takes some sixth sense to set up meterequipped decks for optimum record levels. To circumvent the disadvantage of the average-indicating VU meter, some manufacturers have introduced the peakindicating meter that allows the user to adjust recording levels so that peak signals will not overload the tape. Another approach is to provide a conventional averaging meter with a light that flashes whenever the peak signal level exceeds a preset acceptable distortion level. Hopefully, we will be seeing more decks with the peak-indication feature.

Wow and Flutter. As mentioned earlier, wow and flutter figures for good hi-fi cassette decks are generally much better than 0.25 percent. With respect to openreel machines, all high-quality decks now specify wow and flutter at below 0.1 percent; a number are specified at about 0.05 percent; and at least one specifies 0.01 percent:

Miscellaneous. In many tape recorders are found such features as sound-onsound, automatic shutoff, pause control, echo, and monitoring facilities. A fair number permit the mixing of one highlevel and one microphone input on each channel, and one provides mixing facilities for up to four microphones or highlevel inputs.

A few decks—but in increasing numbers now—permit true sound-with-sound recordings, providing facilities for using one channel of the record head as a playback head.

In connection with cassette decks, we note the appearance of the automatic changer, similar in function to the automatic record changer. Finally, there is a new breed of "combination" tape deck that attempts to be all things to a user: combination open-reel, cassette, and/or eight-track cartridge machine.



CHANGERS / TURNTABLES / TONEARMS / CARTRIDGES

BY JULIAN D. HIRSCH, Hirsch-Houck Laboratories

OVER the years, an interesting role change has taken place between record changers and manual players. With the adoption of balanced tonearms, heavy non-ferrous platters, and provisions for manual play of single discs, the "automatic turntable" has replaced the "record changer" in component hi-fi systems. But even modern single-play turntables are now equipped with integral tonearms that shut off the motors and return to their resting posts after playing a disc. Some will even index automatically to the record's lead-in groove when a lever or button is operated. Hence, today's singleplay turntables can perform any function of an automatic turntable-except sequentially play a stack of records. Indeed, some manufacturers call them "automatic turntables," too.

In modern record players, better isolation from motor-induced rumble and flutter is usually possible with the flexible belt type of drive system used in most single-play turntables. (The better automatic players achieve nearly the same degree of over-all record-player performance with the idler-wheel system, whose tighter coupling simplifies operation of the changing mechanism without slippage.)

The early single-play technique of using the inertia of a heavy platter to reduce motor-induced flutter and rumble is still used in many of the finest singleplay and automatic turntables. An equally effective approach uses a small lightweight synchronous motor to drive a very light platter. Operating at 300 to 600 rpm, the motor has very little rumble



BSR 810 automatic changer



Dual 701 automatic single-play

DECEMBER 1973

SPECIAL ON HI-FI

and concentrates its energy at subaudible frequencies.

Electronic drive systems are used in some of the finest single-play turntables, offering a convenient method of operating a low-speed motor that is immune to line voltage and frequency changes and provides a vernier control for adjusting speed. Perhaps the ultimate development is the direct-drive system used in a few of the most expensive turntables. A special motor operates at the desired 33 1/3 or 45 rpm speed. The platter is mounted directly on the shaft of the motor, and the rumble and flutter are reduced to almost unmeasurable levels.

Tonearms and Cartridges. Most tonearms are designed according to the same time-proven principles. At one end is the cartridge at an offset angle, while the other end is supported by low-friction pivots. A counterweight balances the arm to a level position, and the desired tracking force is set by a spring or sliding weight. Anti-skating compensation is applied by a spring, weight, or magnetic repulsion system. Most of the differences between tonearms are a result of the level of precision used in their manufacture.

Another important factor is tonearm mass. Low mass is essential with highcompliance cartridges to avoid audiofrequency resonances that could interfere with tracking warped discs or aggravate acoustic feedback from loudspeakers.

A few tonearms have been designed to carry the cartridge along the radial path

followed by the recording cutter instead of in an arc as is the case with the conventional pivoted arm. Absent with radial arms is even the negligible tracking error of well-designed pivoted arms, and no skating effect exists. These tonearms are relatively bulky and expensive, and they cannot be used with all turntables. Another tonearm is available with a pivoted offset that results in little or no tracking error.

The phono cartridge has been dramatically improved in recent years. The trend in modern cartridges is toward reducing moving mass in increasing compliance to obtain good performance at low tracking forces. As this process is carried to its limits, a cartridge becomes more fragile and expensive, and the tonearm's requirements become more critical. Low moving mass, in particular, is necessary for the extended high-frequency response needed to play CD-4 quadraphonic discs.

Looking Ahead. We can see clear trends in automatic and single-play turntables. Both will continue their overlapping processes. Electronic drive systems and direct-drive turntables will become more wide-spread in higher priced equipment. There will be more integrated record players in which the cartridge is included in the overall design for optimum performance.

Radial tonearms will continue to hold their place, but without significant expansion. New cartridge designs will emphasize CD-4 operation. In all, we are confident that 1974's record playing equipment will be even better than the standards set in 1973.



Technics by Panasonic SP-10 transcription turntable



Garrard Zero 100C automatic changer POPULAR ELECTRONICS Including Electronics World

TRENDS IN SPEAKERS

BY VICTOR BROCINER Vice President, Engineering, Stereo Products Avid Corporation

UNTIL recently, the success of the acoustic-suspension principle seems to have restricted speaker system designs to a more or less uniform format. Lately, however, a spate of new designs have appeared. Some are elaborations of old attempts at the unconventional, others are modern versions of systems used in the past, and a few appear to be truly novel. In all, an impressive improvement has taken place in the tone quality and accuracy of speaker systems during the past few years.

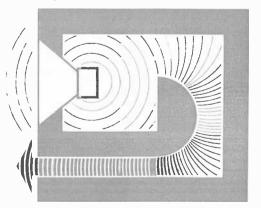
New Speaker Concepts. In a concert hall, most of the sound energy that reaches a listener's ears has been reflected by one or more walls. The ear accurately locates the sound source by distinguishing between the different arrival times of the direct and reflected sound waves.

When listening to reproduced sound in a home, most of the sound energy heard is also reflected. However, because of the room's smaller size, the reflected energy is not delayed nearly as much as it is in a concert hall. Proponents of the reflected sound principle claim that increasing the ratio of reflected to direct sound improves realism and reduces hardness during reproduction.

Several speaker system designs provide 360° horizontal sound distribution with multiple speakers aimed in different directions, reflectors, or specially designed enclosure/speaker setups. But truly omnidirectional sound requires full coverage in both the horizontal and vertical planes. This is accomplished in designs that approximate a radiating sphere where the speakers are mounted on the flat surfaces of the polyhedron that makes up the sphere.

Some designers feel that only a small fraction of the sound actually heard should be aimed directly at the listener. They state that the major portion of the sound would best be reflected from the wall behind the speaker system, originating from a number of loudspeakers mounted on the rear walls of the speaker cabinet. (This is the tack that Bose took in designing its speaker system in which a large number of identical speakers are used to cover the entire audio spectrum. The irregularities of each speaker are claimed to be cancelled out by the other speakers to produce a smooth, flat frequency response. The system also employs an electronic equalizer.)

Various means are used to obtain wideangle distribution with speaker systems that are essentially front-radiating and intended for use against a wall. The most obvious and simplest means to accomplish this is to use speakers that are inherently capable of uniform distribution within their frequency ranges. But this is not easy to achieve. So the trend is to-



Cavity behind BIC venturi's woofer tapers into duct that opens into listening room.

DECEMBER 1973

SPECIAL ON HI-FI

ward the use of multiple tweeters aimed in different directions.

A new design uses five dynamic speakers—each for a separate frequency range—on a flat baffle. A dividing network equalizes their on-axis responses with special compensation for on-axis time-delay distortion to keep all phase relationships coherent.

A variety of interesting innovations in speaker driver designs have appeared in recent years. For example, the Heil Air Motion Transducer uses a rectangular diaphragm which is a thin plastic film with "printed circuit" conductors, folded accordion fashion, and suspended in a magnetic field. Audio-frequency currents in the conductors cause alternate folds of the diaphragm to move closer while the other folds spread apart. This squeezes



Called "the last loudspeaker" by Ohm Acoustics, the Model F employs a Walsh driver.

air out of one side and sucks in air on the other side of the diaphragm as the signal varies. The diaphragm is exceedingly light, and efficiency is relatively high.

A Walsh-licensed reproducer is another unconventional design. The cone of this speaker has a very small included angle. At frequencies above the piston range, the motion of the voice coil produces a wave that travels outward toward the cone's rim where it is absorbed. Essentially, this happens with all cones, but in the Walsh design, the material and shape of the cone are so coordinated that the wave reaches the edge of the cone just as the horizontally spreading wave from the voice coil reaches a circle on an imaginary cylinder through the cone's rim.

The Magneplanar is an electrodynamic counterpart of the full-range electrostatic speaker; it measures 6 ft by 4 ft by 1 in. Woofers and tweeters both have stretched thin Mylar diaphragms that carry "voice coils" of closely spaced conductors positioned in a magnetic field. Like the diaphragm of the Heil reproducer, these diaphragms are driven over a large part of their surfaces and have less tendency to "break up" into vibrational modes than do cones driven at their apices.

In spite of the advent of the new dynamic drivers that are claimed to offer the virtues of the electrostatic driver, the latter is still solidly with us. It is usually assigned middle-register and high-frequency duty, in conjunction with a conventional woofer.

Ceramic tweeters (or "super tweeters") for reproducing the extreme highs are a recent novelty. One spherical-surface tweeter, claimed to provide uniform angular distribution, is used in a full-range electrostatic reproducer. Not to be overlooked are the tremendously improved woofers, midrange drivers, and tweeters of more conventional design. A great deal has been learned in recent years about design, materials, and quality control in large-quantity production.

Woofers and Their Enclosures. There has been a rebirth of "different" designs in woofer/enclosure combinations to challenge the supremacy of the acousticsuspension woofer. The "new" designs are almost without exception modern versions of devices originated many years ago. For one thing, bass reflex enclosures are back to provide greater efficiency, extended bass range (or both), lower distortion, and new woes. The basic principle is unquestionably valid—if very careful attention is given to enclosure design.

The passive-radiator design replaces the auxiliary opening of the vented enclosure with a second cone that is elastically suspended and mechanically *not* electrically—driven by the air pressure in the box.

Also available are enclosures that act

as tuned pipes (folded horns) to "load" the speaker over certain frequency ranges. The modern versions of this design (it goes back some 25 years) are smaller than their forebears. A physically similiar design is the transmission-line, or untuned pipe, system. With sufficient absorption in the pipe and suitable acoustic termination, this design is claimed to resistively load the woofer, absorbing the back wave without raising the basic resonant frequency of the loudspeaker.

A truly significant development has taken place in the design of closed-box and vented enclosures. With the aid of computers, enclosure dimensions can be optimized for any given speaker, particularly for low-frequency drivers whose enclosures must at all costs be optimized.

What To Expect In 1974. Predictions in speaker system trends over a one-year period of time are risky, but certain


SPECIAL ON HI-FI

which all of the parameters will contribute to performance, rather than to the fads and personal preferences and prejudices of the designer.

Automated testing procedures will permit a complete performance check of each speaker system manufactured—at less cost than the rather sketchy techniques heretofore employed. This will eliminate the human testing error and assure greater production uniformity in samemodel systems.

Still more attention will be paid to the speaker system/listening environment/ listener combination as a system, rather than the speaker system as a single unrelated element.

Quadraphonic reproduction poses the problem of locating four speaker systems in a room without detracting from the



The ESS amt1 (left) employs a Heil Air Motion transformer. Bose 901 with equalizer (rear) and lower-cost 501 (foreground) are shown at center. EPI Model 1000 "Tower" is at right.

trends are evident. For example, wood is fast disappearing as the principal cabinet material. It is rapidly being replaced by durable vinyl-covered particle board that has been so greatly improved that it can be indistinguishable from wood grain.

Semi-automated V grooving machines and other advanced production techniques afford economical cabinetry that is expected to dominate the field. "Value engineering" in computer-aided electrical and acoustic design should result in highly optimized systems designs in decor. This might put considerably more pressure on manufacturers to emphasize compact speaker systems in their lines. Column-type speaker systems offer an attractive alternative to the bookshelf system; some even look like lamp tables. Also, a decorator assist is offered in those "picture-frame" systems that require no floor space at all, looking like an ordinary painting or print when hung on the wall. However, these "flat" speaker systems do not provide the sound obtainable from traditional designs.

DECEMBER 1973



This important job (and its big income) is reserved for a qualified electronics technician. It can be you!

It's a fact. There are *thousands* of jobs like this one available *right now* for skilled electronics technicians. What's more, these men are going to be in even *greater* demand in the years ahead. But how about you? Where do you fit into the picture? Your opportunity will never be greater ... so act *now* to take advantage of it. The first step? Learn electronics fundamentals ... develop a practical understanding of transistors, trouble-shooting techniques, pulse circuitry, micro-electronics, computers and many other exciting new developments in this growth field. Prepare yourself now for a job with a

bright future ..., unlimited opportunity with lasting security ..., prestige and a steadily growing paycheck.

Cleveland Institute of Electronics courses have been stepping stones to good jobs in electronics for thousands of ambitious men. Why not join them? You can learn at home, in your spare time, and tuition is remarkably low. Read the important information on the facing page. Then fill out and mail the reply card or coupon today. We'll send you all the details and for your convenience, we will try to have a representative call. Act now ... and get your high-paying job just that much sooner.

How You Can Succeed In Electronics ... Select Your Future From Seven Career Programs

The "right" course for your career

Cleveland Institute offers not one, but seven different and up-to-date Electronics Home-Study Programs. Look them over. Pick the one that is "right" for you. Then mark your selection on the reply card or coupon and mail today. In a few days, you will have the complete details

1A. Electronics Technology

A comprehensive program covering Automation, Communications, Computers, Industrial Controls, Solid-State Devices, and preparation for a 1st Class FCC License.

1B. Electronics Technology with Laboratory

Includes all areas of Course 1A including 1st Class FCC License preparation. In addition, student receives 161-piece Electronics Laboratory and 17 "lab" lessons for "hands-on" experience.

2. Broadcast Engineering

Here's an excellent studio engineering program which will get you a 1st Class FCC License. Now includes Video Systems, Monitors, FM Stereo Multiplex, Color Transmitter Operation and Remote Control.

3. First Class FCC License

If a 1st Class FCC ticket is your goal, this streamlined program will do the trick and enable you to maintain and service all types of transmitting equipment.

4. Electronic Communications

Mobile Radio, Microwave and 2nd Class FCC preparation are just a few of the topics covered in this "compact" program. Highly recommended for jobs with telephone companies.

5. Industrial Electronics & Automation

This exciting program includes many important subjects such as Instrumentation. Solid - State Devices used in Pulse, Digital and power controls.

6. Electronics Engineering

A college-level course for men already working in Electronics... covers Steady-State and Transient Network Theory, Solid-State Physics and Circuitry, Pulse Techniques, Computer Logic and Mathematics through Calculus.















An FCC License... or your money back!

The CIE courses described here will prepare you for the FCC License specified. In fact, we are so certain of their effectiveness we offer this Money-Back Warranty: when you complete any CIE licensing course, you'll be able to pass your FCC exam or be entitled to a full refund of all tuition paid. This warranty is valid during the completion time allowed for your course. You get your FCC License — or your money back.

CIE's <u>AUTO-PROGRAMMED</u>^{*} Lessons help you learn faster and easier

Cleveland Institute uses the new programmed learning approach. Our Auto-Programmed Lessons present facts and concepts in small, easy-to-understand bits...reinforce them with clear explanations and examples. Students learn more thoroughly and faster through this modern, simplified method. You, too, will absorb...retain...advance at your own pace.

Employment Assistance available for all CIE students . . . at no extra cost

Once enrolled with CIE, you will get a bimonthly listing of high-paying, interesting jobs available with top companies throughout the country. Many CIE graduates hold such jobs with leading companies like American Airlines, AT&T, General Electric, General Telephone and Electronics, IBM, Motorola, Penn Central Railroad, Raytheon, RCA, Westing-house and Xerox... to name a few.

CIE Lessons are continually up-dated

All lesson books and materials from CIE are continually revised or replaced according to the current needs of industry and the rapidly advancing and changing state of the art.



CIRCLE NO. 5 ON READER SERVICE CARD

AN ELECTRONIC SIREN

BY PAUL EISENBRANDT

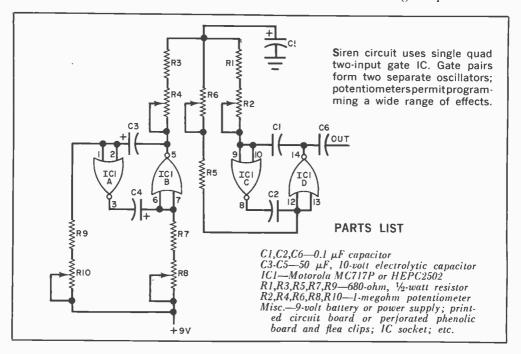
For entertainment or for auto burglar alarm

WHETHER for sound effects purposes or for use in a theft alarm system, a great many experimenters have tried to make the electronic equivalent of a police siren. Many designs have appeared in the past, but very few can match the range of adjustability provided by the one shown in the diagram.

The heart of the electronic siren is a quad two-input gate MC717 integrated circuit. The four gates are used in pairs

plan on using a socket with *IC1*; don't try to solder the interconnecting wiring directly to the IC's leads. Also, during assembly take care to properly index ICI and observe the polarity of C5.

After the circuit is assembled, connect its output to the input of an audio amplifier (your hi-fi system will do fine). Turn on the system and familiarize yourself with the effects each potentiometer has on the sound you hear. Setting all pots to mid-



to make two oscillators. One oscillator varies the frequency of the other.

Assembling the electronic siren is a straightforward procedure. You can use a printed circuit board of your own design, or you can go the perforated board-andflea clip route. If you choose the latter, 58

position should yield a sound much like that of an air raid siren. Experiment with the pots, and you will soon have the sound like that of a police siren. In fact, as you experiment with the pot settings, you will find that this circuit will do a lot more than give just siren sounds.

<complex-block>

MAKE YOUR DIGITAL CLOCK "FAIL-SAFE"

A MAJOR problem encountered with electronic digital clocks that operate from the ac power line is that they become useless if they are disconnected from the power line for any reason, even if the disconnect lasts for only a small portion of a second. Once this happens, and when the power is restored, the readouts will indicate the wrong time and the clock must be reset.

1

What is needed is a power source that will automatically take over if there is a power-line outage and some type of "clock" signal that closely approximates the 60-Hz timing signal normally derived from the power line. This should also come on automatically (preferably without losing a second) when the power goes off.

Automatic Power Supply. Two possible dc power supplies are shown in Fig. 1. In normal operation, the supply delivers operating power to the clock logic and readouts, while R1 supplies a small charging current to the rechargeable battery. Diode D1 is reverse biased in this mode so that it doesn't "see" the load. When the ac power fails, D1 conducts and permits the battery to carry the load. The battery selected should have the correct voltage

BY CALVIN DILLER

and capacity to drive the load for as long as desired. To determine the battery current required, operate the clock from the

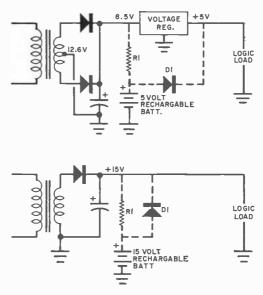


Fig. 1. Typical digital clock power supplies. Modifications are shown in the dotted lines.

DECEMBER 1973

ac power and insert a dc current meter between the regulator and the load and record the clock current requirements. Add a little to the value to be on the safe side. Diode D1 is any silicon rectifier, while the value of R1 is selected to provide the trickle-charge current required by the battery. This value should be listed in the battery specifications.

Automatic Timer. The circuit shown in Fig. 2 uses a 555 timer and is designed to oscillate at 60 Hz with the values shown.

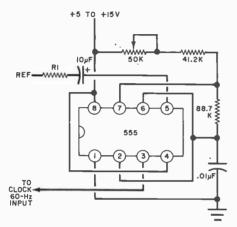


Fig. 2. This oscillator operates at 60 Hz when battery powered and it automatically synchronizes to the 60-Hz power line when on.

With the addition of the two components to pin 5, the circuit will automatically synchronize with the 60-Hz line frequency. If the power fails, the 555 will continue to oscillate at 60 Hz as long as it is supplied with dc from the rechargeable battery. The system can also be changed to operate at 50 Hz. As soon as the ac power is restored, the 555 immediately jumps into exact line synchronism.

The line reference signal required should be sinusoidal and is usually obtained from the clock's power transformer. It is referenced to ground. Measure the ac rms voltage available, and use Fig. 3 to determine the value of R1.

The auxiliary timer can be set to exactly 60 Hz by connecting a frequency counter to pin 3 and adjusting the potentiometer. If you do not have access to a frequency counter, try the phase detector scheme shown in Fig. 4, using silicon diodes for the bridge and any type of 15-volt dc meter as the indicator.

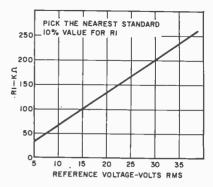


Fig. 3. Use this chart to deternine value of RI (Fig. 2) when 60-Hz reference voltage level in rms is known.

With the rechargeable battery and auxiliary timer connected to the digital clock, disconnect the clock from the ac line. The readouts should still indicate the time (showing that the rechargeable battery circuit is working), but the actual time may start running fast or slow (showing that the auxiliary timer is working but is not exact). With the phase detector circuit connected as shown in Fig. 4, note that the voltmeter needle has a quivering motion, indicating that there is a phase (frequency) difference between the auxiliary timer and the power line reference. Adjust the auxiliary timer potentiometer until the motion of the needle slows down and comes to a stop. The auxiliary timer is now oper-

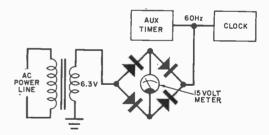


Fig. 4. Simple phase detector is used to set the auxiliary timer to exactly 60 Hz.

ating at the power-line frequency. The meter needle may drift about a little indicating a slow change in the free-running frequency.

Reconnect the digital clock to the ac power line and note that the meter needle deflects to some point on the scale and remains there indicating that the auxiliary timer has locked in phase with the power line.

2 UNIVERSAL DIGITAL CLOCK ALARM FUNCTION

BY EDWARD FRIEDMAN

The popularity and availability of electronic digital clocks suggests some interesting applications and modifications of these devices. The most obvious change is to add an alarm function, and this is the purpose of the circuit shown below. Although this circuit is general in nature, it will show you one approach to creating the alarm function.

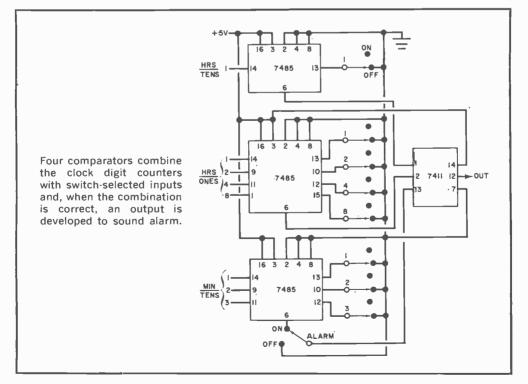
The BCD data (1,2,4,8) from the tens and unit hours and the tens of minutes are extracted from the appropriate digital counters. The data from each digit goes to a 4-bit comparator (7485) which is wired to produce a positive-going output (at pin 6) when the counter input data exactly matches the switch-selected values of the desired alarm time.

Let us assume you wish the alarm to sound at 07:30. The hours-tens switch is left closed (off); the hours-ones switches are all opened (on) except "8" (1+2+4=7); and the minute-tens switch 3 is opened.

It should be noted that with the exception of the minute-tens digit, the standard 1-2-4-8 code is used. The minute-tens digit must reset to 0 after a count of 5, and the output of this modulo-6 counter is coded 1-2-3.

If the switches are set as just described, at exactly 07:30, all three 7485's will have positive outputs. If the "alarm" switch is turned "on", this data will appear at the three-input AND gate (7411) which then produces an output signal for as long as the switch settings are appropriate. In this case, the alarm will remain on for 10 minutes, or until the "alarm" switch is turned off.

The output of the 7411 can be used to drive an upper transistor using a couple of



DECEMBER 1973

hundred ohms in series with the base. The load for this transistor can be a lamp, LED, buzzer, or other audible alarm device. A relay can be used as the collector load, with

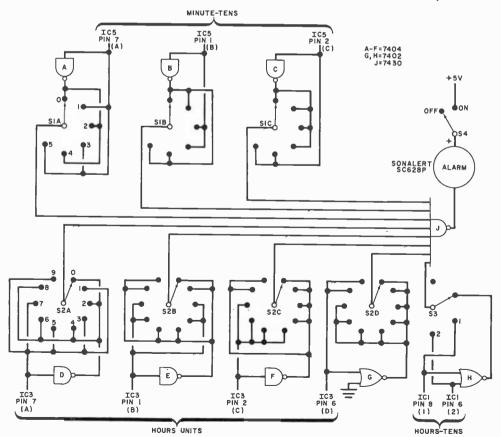
this relay driving almost any type of alarm. You can also use this output to drive an SCR or Triac if higher driving power is required.

ALARM SYSTEM FOR THE 3 POPULAR ELECTRONICS "LOW-COST DIGITAL CLOCK" BY DAVID G. REESE

ONE good addition to most electronic digital clocks is an alarm system. The alarm described here was specifically designed for use with the "Low-Cost Digital Clock" described in POPULAR ELECTRONICS Including ELECTRONICS WORLD in March 1973. The complete circuit is shown in the schematic. It uses three low-cost, readily available TTL logic IC's; a 6-position, 3pole rotary switch; a 10-position, 4-pole rotary switch; a spst switch; and a com-

mercial tone alarm. The power can be derived from the original clock. Switch S1 selects the tens of minutes, switch S2 selects the unit hours, and S3 selects the tens of hours.

For example, assume you want an 07:30 alarm. Set S3 to 0, S2 to 7, and S1 to 3. When the 7430 gate has the correct levels on its eight inputs, it will cause the alarm to sound for a ten-minute interval until 07:40, if it is not turned off by S4.





TEAC MODEL 450 CASSETTE TAPE DECK (A Hirsch-Houck Labs Report)

THE Teac Model 450 departs from the conventional format for cassette recorders in that its major operating controls are on the front panel where they are most likely viewed and operated from eve level. The tape cassette, however, loads from the top in the conventional manner. The transport's control levers, legended on both the top and front panels, can be operated from the front or above. If installed on the shelf, the recorder requires only 9½" of vertical space. The 17½ in. by 10% in. by 7 in. Model 450 weighs 21 pounds. It comes complete with wooden end plates and a smoky plastic dustcover at a retail price of \$400.

General Description. The recorder's outerrotor hysteresis synchronous motor and heavy flywheel provide unusually low flutter claimed by Teac to be less than 0.07 percent. The light-pressure transport keys control cassette ejection, recording interlock, rewind, play, fast forward, stop, and pause functions. Below the three-digit index counter is a row of red lights that glow sequentially to indicate both the direction and speed of tape movement.

The front panel of the deck is dominated by two large illuminated VU meters that are similar in size and performance to those used on Teac's open-reel machines. A lightemitting diode flashes when peak recording levels exceed +3 VU; another LED serves as a recording indicator.

Three pairs of slide-type potentiometers are used to control microphone and line input gains and playback output levels. Inputs from dynamic microphones (150-600 ohms impedance) can be mixed with the line inputs during recording. The two phone-jack mike inputs and a stereo headphone jack are located on the panel to the left of the VU meters. Above these controls are five



toggle-type switches and a pushbutton power switch. Two of the toggle switches are used to select bias and equalization, both recording and playback, for NORMAL and HIGH energy ferric-oxide and chromiumdioxide tape formulations. (The new 70 μ s playback equalization characteristic is used for chromium-dioxide tape to yield the best signal-to-noise ratio.)

One of the toggle switches controls the built-in Dolby Noise Reduction System. A DOLBY FM/COPY switch adds unique flexibility to the Model 450, allowing a Dolby-ized FM broadcast to be recorded "as received" while passing it through the recorder's noisereduction circuits on its way to the playback output jacks. The broadcast can thus be heard with its full dynamic range and correct frequency response, even if no recording is made. Later, when the tape is played back through the Dolby system, it will also be heard under optimum conditions.

When the DOLBY FM/COPY switch is on, the front panel recording level controls are replaced by two screwdriver-type adjustments located on the rear of the deck. Once these have been set for the correct meter indications, using the test tones that are periodically broadcasted by FM stations using the Dolby system, there is no need to repeat the process or to disturb the normal recording level control settings each time an off-the-air recording is made.

The remaining toggle switch, labeled TIMER, allows an off-the-air recording to be made in the absence of an operator. With an FM tuner plugged into the deck's switched ac accessory outlet, the recorder is connected to a clock timer. It is placed in the record mode, with the PAUSE control, TIMER, and POWER switches activated. When the timer applies power to the system, there is a short delay to allow the tuner to stabilize. Then the PAUSE control releases and the recording is made. When the tape runs out, the mechanism disengages automatically and switches off the power to the recorder.

In the rear of the recorder are the line inputs and two pairs of outputs, as well as a DIN connector and the DOLBY FM calibration pots. A well in the top of the deck holds up to six cassettes without their cases.

Laboratory Measurements. The playback frequency response with a Nortronics No. AT200 test tape was ± 1.5 dB from 55 Hz to the upper limit of 10,000 Hz. The output rose at lower frequencies—to +6.5 dB at 31 Hz. Using TDK SD tape with more bias and equalization, the measured record/playback frequency response was ± 2 dB from 22 Hz to 13,500 Hz. With TDK ED or Capitol 2 tape, the high end was slightly improved, with a ± 1.5 dB variation from 25 Hz to 14,000 Hz. Chromium-dioxide tape yielded the best results: ± 1.5 dB from 25 Hz to 16,000 Hz.

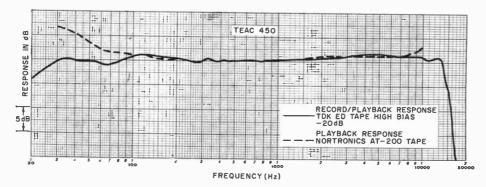
Although the NORMAL bias and equalization are presumably intended for "standard" tape formulations, the recorder seemed to be over-biased for a typical "standard" tape such as the Memorex. The response fell off above 7000 Hz to -5 dB at 11,500. The Dolby circuits tracked well, affecting the overall frequency response by less than 2 dB.

A line input of 73 mV (or microphone input of 0.16 mV) was needed for a 0-VU recording level. The corresponding playback output was 380 mV. The recording level indicator began to glow at +4 VU.

This tape recorder has considerable recording "headroom." The distortion at 0 VU was only 1.2-1.7 percent (depending on the tape used). To reach the standard 3-percent THD reference level, ferric-oxide and chromium-dioxide tapes had to be recorded at +7 VU and +5 VU, respectively. The unweighted S/N ratio, referred to 3-percent harmonic distortion, was between 55 and 56 dB with both ferric-oxide and chromiumdioxide type recording tapes. At maximum gain, the microphone preamplifiers increased the noise level by 27 dB, but at a more normal 3 mV (for 0 VU output), there was no increase in noise over the line inputs.

The tape speed was very accurate, within 0.1 percent of the correct value. In the fastforward and rewind functions, a C-60 cassette wound from end to end in 92 seconds. Using a Philips flutter test tape, the flutter measured out at 0.19 percent, but since the tape was rated with a residual flutter of 0.2 percent, this figure has little meaning. The combined record/playback flutter was 0.11 percent, which tends to confirm the machine's impressive 0.06-percent weighted flutter specification.

Headphone volume was good, appreciably higher than we have found is the case with most cassette decks. The ballistic characteristics of the VU meters were excellent. The meters indicated within 1 dB of the correct value on tone-burst test signals. This is considerably better than we have found with other meters in most home tape recorders, open-reel or cassette.



User Comments. The Teac Model 450 deck did a superior job of recording and playing back cassettes. Its bass response was audibly better than most cassette machines, which usually have a roll-off or irregular bass response. Unlike the typical cassette recorder that requires great care in setting level to avoid tape saturation and distortion, the Model 450 was almost as non-critical as the better open-reel machines. As long as the VU meters indicated on-scale, there was no problem with overloading.

We could never hear flutter, and recordings made from discs or FM broadcasts were indistinguishable from the original programs. The recorder was very easy to use, and we appreciated the bonus of being able to listen to Dolby-ized FM broadcasts as they were meant to be heard. (It is a pity, though, that no provision was made to shut off the recorder's motor when using the system as an FM Dolby playback processor.)

Although the Model 450 is considerably more expensive than most high-quality cassette decks, it delivers a correspondingly high level of performance and flexibility. As of now, we would rate it among the best recorders that we have tested.

Circle No. 65 on Reader Service Card

TECHNICS BY PANASONIC MODEL SA-6000X RECEIVER (A Hirsch-Houck Labs Report)

THE Technics by Panasonic Model SA-6000X is a highly versatile, competitively priced (\$360) 2/4-channel AM/stereo FM receiver. Its direct-coupled amplifiers are conservatively rated at 10 watts/channel into 8-ohm loads with all channels driven simultaneously and over a range of 20 Hz to 20,000 Hz. A switch on the rear of the receiver straps the front and rear channels on the left and right sides to provide at least 35 watts/channel in the 2-channel stereo mode. The FM tuner section has a rated IIIF sensitivity of 1.9 μ V and correspondingly good specifications throughout.

General Description. The upper half of the receiver's front panel is occupied by a "black-out" window, behind which are the AM and FM dial scales and a relative signal strength meter that light up when power is turned on. A large tuning knob is also located on this part of the panel.

Three pushbutton switches below the dial control power to the receiver and the tape monitoring facilities for two stereo tape decks or an external CD-4 demodulator and one tape deck. The lower half of the front panel is dominated by the large volume control located in the center. The volume control is flanked by four individual channel level control knobs, the positions on the panel representing the usual placement of speaker systems in a 4-channel installation.

Separate headphone jacks for the front and rear channels are located at the extreme left of the panel. Plugging phones into either jack automatically disables the corresponding speaker systems. The bass and treble controls affect all four channels

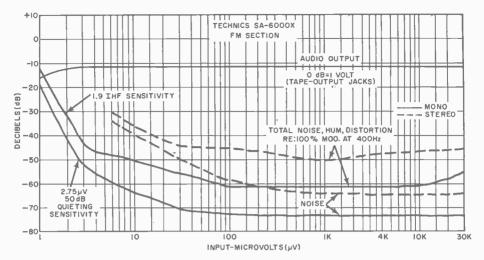


simultaneously. Two lever-type switches are assigned to FM interstation muting and loudness compensation duty.

On the right side of the control panel are the MODE and SOURCE SELECTOR switches. The latter has positions for AM, FM (with automatic stereo/mono switching), PHONO, AUX 1, AUX 2, and MIC. The nearby phonetype MIC jack accepts microphones in the medium-to-high-impedance range. The output of the microphone appears equally in all channels as well as at the tape outputs.

The MODE switch has positions for MONO, STEREO, and three 4-channel setups. A large illuminated numeral 2 appears to the left of the dial scales when this switch is set to the STEREO position. It changes to a numeral 4 when the switch is set to any of the 4-channel positions. There are two decoding matrices for discs, with a choice of 0° or 90° phase shifts, and a DISCRETE position for a 4-channel tape deck or an external CD-4 demodulator.

A unique feature of the receiver is two horizontal slide-type controls labeled AFD (Acoustic Field Dimension). When decoding a 4-channel matrixed recording, one control varies the apparent width of the sound pattern, while the other varies the front-to-rear

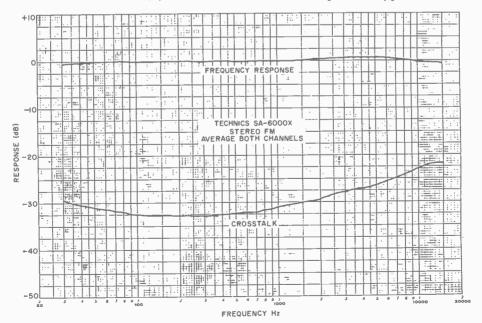


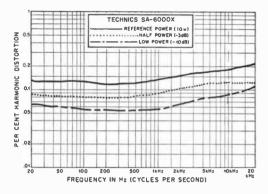
depth. The user is encouraged to experiment with the control settings to obtain the most satisfactory quadraphonic effect, but each control has optimum positions marked for the SQ and RM matrices.

On the rear of the receiver are the various input and output connectors, screwtype speaker outputs and output protection fuses, antenna terminals, and one switched and one always-live ac accessory outlets. A 4 CH MPX jack is provided for use with any discrete quadraphonic FM broadcasting system that might be developed (and approved by the FCC). Finally, there is a socket for plugging in an optional Model SH-1011 remote balance control, a "joystick" device that simplifies balancing the sound levels from the four speakers.

Laboratory Measurements. With all four channels driven simultaneously into 8-ohm loads, the output waveform from the SA-6000X receiver clipped at 15.6 watts/channel at 1000 Hz. This increased slightly to 16.2 watts when only two channels were driven simultaneously. Into 4 ohms, the output was 24 watts/channel, and into 16 ohms it was 11.3 watts. In the "strapped," or 2-channel mode, the output was 41.5 watts/channel.

The 1000-Hz harmonic distortion was less than 0.1 percent (typically about 0.06





percent) up to several watts output, attaining 0.15 percent as 15 watts/channel. The IM distortion increased smoothly from 0.1 percent at 0.1 watt to 0.75 percent at 15 watts. Using the manufacturer's 10-watt/channel rating as a full-power reference level, the THD was between 0.13 percent and 0.22 percent from 20 Hz to 20,000 Hz. At half power, it was between 0.08 percent and 0.13 percent, and at one-tenth power (1 watt), it was 0.055-0.11 percent from 20 Hz to 20,000 Hz.

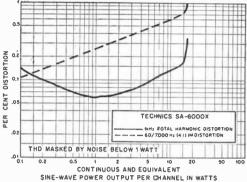
The AUX input sensitivity was 235 mV for 10 watts output, with a 77.5-dB S/N ratio. Through the PHONO inputs, sensitivity was 3.6 mV and S/N was a very good 70.4 dB. These measurements were made with the individual channel gains set as recommended—about 3 dB below their maximum values. The phono input circuits overloaded at a very safe 100 mV input.

The bass tone control characteristic had a variable turn-over frequency that ranged from about 1000 Hz to less than 200 Hz. The loudness compensation boosted only the low frequencies as the volume control setting was reduced. The RIAA equalization was within ± 0.5 dB from 30 to 15,000 Hz.

The measured FM tuner sensitivity was 1.9 μ V, exactly as rated, and 50 dB of noise quieting was reached at only 2.75 μ V. The ultimate S/N ratio was about 72.5 dB in mono and 64 dB in stereo. In mono, the FM distortion was a very low 0.1 percent; in stereo, it was typically 0.5 percent.

The capture ratio was a very good 1.1 dB. AM rejection was 52.5 dB, image rejection was 64.5 dB, alternate-channel selectivity was 60 dB, and 19-kHz leakage was -59 dB—all good. The muting and automatic stereo switching threshold was 6 μ V.

The stereo FM frequency response was ± 0.5 dB from 30 Hz to 15,000 Hz. Channel



separation was between 30 dB and 32 dB from 30 Hz to 1500 Hz and remained a strong 22 dB even at the upper limit of 15,000 Hz. The AM quality was average, with a limited frequency response that was down 6 dB at 100 and 3100 Hz.

User Comments. As a stereo receiver, the Technics by Panasonic Model SA-6000X acquitted itself admirably. Its ease of handling and general sound quality left nothing to be desired. The FM muting circuit operated with no clicks or thumps, and tuning was not critical, giving the impression of a small amount of afc action.

Although the phono sensitivity was somewhat less than that of many other receivers and amplifiers, we found it more than adequate even when using high-quality cartridges and low-efficiency speaker systems. In this regard, we noted that four relatively low-power channels can produce a surprisingly high overall volume level since all four speaker systems are normally driven even in the mono and stereo modes. Of course, if only two speaker systems are used, the 41.5 watts/channel available in the strapped mode places the receiver firmly in the "light-heavyweight" class. There is no provision for operating the receiver with two or three sets of speaker systems, but this should not inconvenience most users.

We judged the 4-channel performance of the receiver by listening to various SQ- and RM-encoded discs. Frankly, it was difficult to determine the optimum settings for the AFD controls and phase selector by ear; their effects were relatively slight with any type of program material. A pleasing 4-channel effect was obtained with all discs. However, we would guess that the decoding matrix does not employ any form of logic for directional enhancement.

Circle No. 66 on Reader Service Card

HEATH MODEL GR-110 VHF SCANNING MONITOR RECEIVER (A Hirsch-Houck Labs Report)

THE communications activities of police and fire departments, ambulance and marine services, MARS, CAP, and other public services are conducted in the 148-174-MHz band, using narrow-band FM. It is often necessary to monitor the channels used by several neighboring communities or services. Obviously, the use of several receivers to accomplish this is uneconomical.

A convenient solution to the problem is the automatic scanning monitor receiver, in which a crystal-controlled local oscillator is sequentially switched through a number of frequencies that correspond to the active channels being monitored. The r-f and mixer circuits, of course, must be "broadbanded" to provide coverage of the frequency band being scanned.

The usual practice is to mute the audio output and scan continuously until a signal appears in one of the channels. The receiver then pauses on that channel and comes out of mute for the duration of the transmission. When transmission ceases, the receiver again mutes and resumes scanning.

Vhf monitor receivers with the scan function have been available from several manufacturers, but it is now possible to build your own from a kit—at an appreciable saving in cost. The Heath Model GR-110 scanning monitor can receive up to eight channels in any 9-MHz segment of the 146-174-MHz band. The extension to 146 MHz makes the receiver useful for monitoring the amateur FM repeaters in the 2-meter band.

The Heath Model GR-110 vhf scanning monitor receiver is list priced at \$120. Crystals may be ordered from the company at \$4.95 each.

General Description. The receiver has two r-f amplifier stages and a mixer, all using dual-gate MOSFET transistors. Five coils between the antenna and mixer are easily aligned for proper sensitivity across the selected 9-MHz-wide band. A simple crystalcontrolled alignment generator is supplied with the kit. It heterodynes the local oscillator output to generate a signal at the receiver's input frequency.

After conversion to 10.7 MHz, the i-f signal passes through two crystal filters that supply a rated 40-dB selectivity against signals 30 kHz removed from the desired



channel. Two IC amplifiers provide gain, limiting, and quadrature FM detection. A five-transistor squelch circuit cuts off the first audio amplifier in the absence of a predetermined signal level. The audio amplifier supplies about 2 watts of power to a builtin loudspeaker or to an external 4-ohm speaker.

The heart of the receiver is its switchable crystal-controlled local oscillator. A digital control system that uses four IC's connects each of the eight crystals in sequence to the oscillator transistor (at a rate of about 17 channels/second). The oscillator frequency is tripled and amplified before being applied to the mixer.

A unique feature of this receiver is its "priority" channel on which any activity will be heard regardless of the usage of the other channels. Every four seconds, the local oscillator switches to the priority channel's frequency for about 20 ms, returning to the original frequency if no signal is present. If a signal is received, the scanner remains tuned to the priority channel during its transmission, after which it returns to the scanning mode or to any manually selected channel. Whenever a signal disappears from a channel, there is a delay of about four seconds before scanning resumes.

The front panel of the receiver contains eight pushbutton switches that correspond to the specific channels for which the receiver is set up. Any channel—or group of channels—can be disabled by pushing in the appropriate button or buttons. A switch is used to select between automatic and manual operation. In the latter mode, a second momentary-contact switch advances tuning by one channel each time it is pressed. The number of the channel being received is indicated by a seven-segment incandescent readout. An internal connection permits the readout to blank during scanning, illuminating only when the scanner stops on a channel.

A SQUELCH knob permits adjustment of the muting threshold, and an AUDIO volume control is combined with the power switch. Built into the receiver is a 117-volt ac power supply and facilities for operation on 13.8 volts dc for mobile use. The built-in speaker faces downward; a phono jack on the rear of the receiver disables this speaker when an external speaker is plugged into it. Another phono jack is used for the antenna input.

Laboratory Measurements. The GR-110 receiver met or surpassed all of its published performance specifications. The sensitivity for 20 dB of quieting (rated at 1 μ V or better) was 1 μ V on one channel and 0.6 μ V on another. The adjacent-channel selectivity (±30 kHz spacing) was 60 dB—considerably better than the 40-dB specification. The image response, which was difficult to measure repeatedly, was

-32 dB, compared to its rated -40 dB.

The modulation acceptance bandwidth of the receiver is rated at ± 7.5 kHz; we found that deviations of as much as ± 10 kHz could be accommodated without excessive compression. The audio output was 2.7 watts into 4 ohms and 1.25 watts into 16 ohms. The muting threshold could be adjusted from just above the noise level (0.7 μ V) to 12 μ V.

User Comments. The scanning and priority functions of the GR-110 receiver operated exactly as claimed. The periodic "quick-look" at the priority channel could be heard as a slick "tick" every few seconds.

The orange-filtered channel indicator was bright and easy to read. We preferred to leave it activated during scanning to use as an indication that the receiver was operating, since no "power-on" light is included on the front panel.



MITS MODEL 1440 DIGITAL ELECTRONIC CALCULATOR

T SEEMS like only yesterday that we built our first digital electronic calculator (see the November 1971 issue of POPULAR ELEC-TRONICS). That kit sold for a fat \$180 and provided us with little more than the capability of adding, subtracting, multiplying and dividing via its eight-digit entry/readout scheme. Although it was a major breakthrough at that time, it did not take us long to "use up" the calculator and come to the decision that we needed a more powerful calculator. That first model was retired to homework use for the kids as newer, more versatile calculators took its place.

Recently, we obtained a new MITS Model 1440 digital electronic calculator kit that retails for \$200. For that \$20 more, we obtained the usual four arithmetic functions, a 14-digit entry/readout display, a "scratch-pad" memory, a constant-data memory, a square-root function, a squaring function, and a very useful exchange function.

After unpacking the newly arrived kit, we were very much pleased with the high quality of both the materials supplied and the extremely well written and illustrated assembly/operating manual. Both were of the highest caliber—something we would



like to see more of in equipment from other manufacturers.

One interesting feature of the 1440 is that it contains provisions for later addition of a programmer and printer (both will be available in kit form in the near future). This means that when we get to the point where we feel that we need an even better calculator (you would be surprised at how quickly you can outgrow a calculator), or have a need for a hard-copy print-out, we can quickly and relatively inexpensively expand our 1440 to perform the functions needed. There is no need to "trade up" the 1440 for a "better" model. We will just get the modification kits as we need them.


Our kit went together very easily. Thanks to the excellent manual, we encountered neither electrical nor mechanical problems during assembly. The bulk of the electronics was mounted on a large "mother board." Two other boards were used: one was for the power supply, and the other was for the readout subassembly.

Using the Calculator. The assembled 1440 calculator is a cinch to use. The problem is entered just as it would be written on a piece of paper. If an entry error is made, depressing the CE (clear-entry) key can be depressed to permit reentry of the correct digits. Operating the CE key clears the last entry without wiping out the stored previous calculations and entries.

The decimal point can be positioned at any of the seven places provided. If an improper move is attempted, the calculator simply stops everything and displays an E (error) on the left-most display indicator. This same signal also occurs if an attempt is made to enter too many digits. (When the "constant" function is switched on, the left indicator displays a C.)

If it is desired to store a number for later use, operating the "M+" key does the job. This automatically enters the displayed readings in a memory until it is recalled by depressing the "MR" (memory recall) key. If desired, numbers can be added to the memory by depressing the "M+" key or subtracted by operating the "M-" key.

A very useful function is performed by operating the "EXC" (exchange) key. Depressing it permits the two numbers of an operation to be interchanged. This is particularly valuable when it is desired to use the digits stored in the memory.



Why We Assembled the Kit. You may be wondering why we chose to assemble a kit rather than buying an assembled calculator at almost the same price. Well, since almost all of the equipment we have came in kit form, we realized that we could obtain a better piece of equipment for the price if we assembled it ourselves. But there is another side to this approach. There was the thought that this calculator might someday require service. By assembling it ourselves, we became intimately familiar with the "innards" of the calculator. Should the time come when it might need it, replacing a component would be a lot easier -and a great deal less expensive-than it would be if someone else did it.

Circle Na. 68 an Reader Service Card



Many service technicians and experimenters have not had the experience of owning and operating a decent digital multimeter, Perhaps the main reason why this is so has heen the relatively high prices demanded in the past for these instruments. What with bottom-end prices starting in the \$200-\$250 range, many technicians and experimenters have stuck with their old analog-

General Description. The Model 281 DMM has five dc voltage ranges, going up to 100 mV, 1 V, 10 V, 100 V, and 1000 V

full-scale, with an overrange capability of 100 percent. Input resistance is 10 megohms, and accuracy is within 1 percent of full range ± 1 digit. The dc voltage circuit can accommodate both positive and negative inputs. If a dc voltage of the wrong polarity is applied to the input, the first digit stays on while the other two blank out.

The ac voltage circuit is calibrated to provide readings is rms. In this function, the ranges and overrange capability are the same as on dc volts. Accuracy is ± 1.5 percent (calibrated at 60 Hz). The input impedance is 10 megohms, and frequency response is 20-1000 Hz. If input voltage to the ac voltage circuit exceeds 200 percent of full scale, all digits blink on and off.

Both alternating and direct currents can be measured with the DMM in ranges that top off at 100 μ A, 1 mA, 100 mA, and 1 A full-scale. There is a 100 mV drop across the input terminals at full range. Overrange capability is 100 percent and accuracy is 1.5 percent of full range.

There are seven resistance ranges in decade steps that go from 10 ohms to 10 megohms full-scale, all with 100 percent overange capability. Accuracy is 2 percent to 1 megohm and 3 percent on the 10-megohm range. The test voltage is 0.1 V on the 10-ohm range and 1.0 volt on all other ranges. The maximum test currents are: 10 mA on the 10- and 100-ohm ranges, 1 mA on the 1000-ohm range, 100 μ A on the 10,000-ohm range, 10 μ A on the 10,000-ohm range, 10 μ A on the 10,000-ohm range, 10 μ A on the 10-megohm range.

The circuits are protected by diodes and series current-limiting resistance on the ac and dc voltage ranges and a fuse and diode on the resistance ranges.

Physically, the Model 281 is 9 in. by 7 in., by a slender 3½ in. high. It weighs only 5 pounds. A carrying handle attached to the instrument doubles as a tilt stand for easy viewing of the display system. Also furnished with the 117-volt ac operated DMM is a test probe into which is built a switch that permits selection of direct or 100,000-ohm isolation input.

How It Fared. We put the digital multimeter through its paces using our laboratory dc voltage standard and our selection of very close tolerance resistors. In all cases, we found the Model 281 came within its stated specifications.

Circle No. 69 on Reader Service Card



Our new FG-2 Function Generator kit gives you all five of the most useful waveforms for design and testing at one fourth the cost of previous similar instruments. Thanks to improved IC's the FG-2 now features amplitude stability of ± 1 db over any range, Sine wave distortion of less than 1% from 20 Hz. to 20,000 Hz. and an output of 4.0 Volts peak-to-peak with adjustable offset. The offset selector lets you put the positive peak, negative peak, or the center of the waveform on DC ground. The DC coupled circuit keeps the waveforms in exactly the same position no matter what the level control setting.

Gray impact plastic case $5\% \times 6\% \times 2\%$. 115 Volts 60 cycle power supply included.

FG-2 Function Generator Kit shipping weight 3.0 lbs. \$39.95 + postage.

GET OUR

NEW 1974 CATALOG

listing this and other unique kits

"FREE"

by simply circling our number on the reader service card.

FTTT SOUTHWEST TECHNICAL PRODUCTS CORPORATION

DEPT. PE 219 W. Rhapsody, San Antonio, Texas 78216

DECEMBER 1973

Great careers







Join the high-paid electronics technicians who got their start through NTS Home Training.

Your home can become your own private classroom-workshop. NTS sends you everything you need to learn valuable technical skills in electronics. You get easy-to-grasp lessons, comprehensive kit manuals, large fold-out charts, and more. Plus the finest professional equipment available today. It's all included in your tuition, yours to keep.

You'll work with commerciallydesigned equipment, and school training material. Cash in on the tremendous opportunities in the expanding, exciting world of electronics.

If your field is television, you might decide to join a first-class TV repair center. Or start a shop of your own. Or specialize in industrial applications of television. Once you master an area of electronics, the direction you take is really up to you. And you'll be able to use the test instruments you built yourself.

It all begins at home, with NTS Project Method Training. Check card or coupon today for free full-color NTS Catalog and complete details. No obligation. No salesman will call.


NTS COLOR AND B&W TV SERVICING

Build the largest most advanced color TV made! It's a Heath! Over-all solidstate design, 315 sq. in. ultra-rectangular screen, 24 channel detent UHF/VHF power tuning, matrix picture tube, builtin self-servicing features, "Instant On," A.F.T., solid-state VHF tuner, and much more! This is a commercial set. the kInd you'll encounter in the field – and not for training purposes only. Also build and keep AM-SW Radio, Solid-State Radio, FET Volt-Ohmmeter, and Electronic Tube Tester. Learn trouble-shooting, stereo multiplex systems, radio, color and B&W TV servicing.

Solid-state B&W TV 74 sq. in. picture (cabinet included)



Learn advanced solid-state circuitry as you build this B&W TV receiver. Course covers the full range of home entertainment electronics. NTS AUDIO ELECTRONICS SERVICING



Solid-state Heath Stereo Receiver and Speakers

Learn sound theory — how it works in home radio. 4-channel, and more! Set up a spectacular music system. Learn about sound distortion, amplification and control. loud-speaker baffles, problems of system installation, etc. Included is Volt-Ohmmeter. In-Circuit Transistor Tester and solid-state Radio. Prepare yourself for great opportunities in the Home Entertainment Industry! begin at home.



New solid-state 315 sa. in. color TV

NTS COMPUTER ELECTRONICS

Build and operate the exclusive NTS Compu-Trainer! Loaded with integrated circuits, it teaches you the how, what, and why ol computers - faster, more thoroughly. You perform all wiring and patch-cording. No shortcuts! No prewired circuit boards. Also receive an FET Volt-Ohmmeter and a 5" wide-band Solid State Oscilloscope.

NTS ELECTRONIC COMMUNICATIONS

Gain the prestige and earning power of owning an FCC First Class Radio Telephone Licensel Two exciting courses in the fields of transmitting and receiving. Experiment with an amateur phone 6meter VHF transceiver, NTS exclusive 6-transistor solid-state radio and a fully transistorized volt-ohmmeter.

5-watt AM transmitter/ receiver.



DECEMBER 1973

NTS AUTOMATION/ INDUSTRIAL **ELECTRONICS**

Systems automation is the future of the Industry — and you can play an important role! Enter the age of electronic controls by training on the NTS Electro-Lab complete workshop. Also

receive a Solid State 5" wide-band professionally rated Oscillo-scope. Build five industrial controls to regulate motor speed. temperatures, pressure, liquid level and much more.



The exclusive

5" Solid State Oscilloscope

CLASSROOM TRAINING AT LOS ANGELES

You can take classroom training at Los Angeles in sunny Southern California. NTS occupies a city block with over a million dollars in facilities devoted exclusively to technical training. Check box in coupon.

APPROVED FOR VETERANS

Accredited Member: National Associa-tion of Trade and Technical Schools; National Home Study Council.

N/	NATIONAL (TECHNICAL) SC Resident & Home Study Scl	HOOI
	World-Wide Training Since 4000 S. Figuerea S1., Los Angeles	1905
future of the y an important ronic controls ectro-Lab — a	Please rush Free Color Catalog and Sample Lesson, plus infor- mation on course	NTS GUID ELECTRONIC
	checked below. No obligation. No sales- man will call.	
	National Technical Schools Resident & Home Study Schools World-Wide Training Since 1905 4000 S. Figueroa St., Los Angeles, CA 90037	
	Master Course in Color TV S Color TV Servicing (For Adv. Technicians) Master Course in B&W TV & Servicing	anced
	Cemmunications Practical Radio Servicing FCC License Course Master Course in Electronics Technology Automation & Industrial Elect	
aining at Los	Computer Electronics Basic Electronics	
rn California. k with over a	Audio Electronics Servicing	Dept. 205-123
devoted ex- ig. Check box	Name	Age
-	Address	_
RANS onal Associa- ical Schools;	City State Check If Interested in Vetera under new G.I. bill. Check if Interested ONLY in Training at Los Angeles.	

75



By Matt P. Spinello, KHC2060

PWARDS of 50 ALERT and REACT teams, individual clubs and CB'ers honored CB Scene with personal invitations to visit on site with their memberships this past year. The requests grew out of Popu-LAR ELECTRONICS' Monitour conducted in 11 heavily CB-populated regions from as far West as Las Vegas, Nevada to as far East and South as Washington, D. C. Additional mail and telephone response to the Monitour concept has drawn positive reaction at a ratio of about 100:1. The one negative retort came out of New York State from a reader who felt that PE was wasting money shipping Matt Spinello around the country to listen in on CB radio transmissions. The assumption drawn by our reader may be that CB radio is the same, no matter where. But is it?

Monitour, POPULAR ELECTRONICS monitoring tour across country, was conducted during the second and third quarters of 1973. The tour drew more than the applause of readers. It zeroed in on conditions as they actually exist. Reading mail from an area is one thing; sitting across from CB'ers in that same area with a mug of whatever turns you on can produce something else! In person, veils are lifted, discussions become more frank and "live" exchanges generally bring out more truths. That is not to say that CB'ers reports to electronics journals are colored. Most individuals will, however let their verbal hair

Year-End Prose & Con's

down and speak more freely in person than on paper.

Monitour uncovered problems more common to specific parts of the country and prompted CB'ers to bring case histories to our attention. It also found them asking for advise on how to cope with situations such as the heavy use of linears by truckers through the state of Pennsylvania, flagrant misuse of CB channels by RV motorists throughout the country and the use of linears and directional beams in the Shenandoah mountain range that all but knock out communications on the upper part of the band for licensees in Maryland, Virginia and the District of Columbia.

If Monitour generates nothing more than the riling of the CB community on which it reports, it accomplishes a worthy mission. If you nodded in agreement at reports we made this year regarding code names, linear amplifiers and lengthy, unnecessary chitchat, do something about it! If illegal operations reported parallel conditions that surround you, make your move! Start with the district FCC field office nearest you (listed in the telephone directory under U.S. Government) with a *written* complaint specifying the condition, requesting action and a written response. To add strength to your request, include a petition signed by as many CB'ers as you can muster, being sure to include their callsigns and full addresses. Keep several copies of all correspondence you initiate. Follow up like clockwork by calling the district office once a week to see what action has been taken. Log your conversations by date, time and subject discussed.

If your efforts have not produced satisfactory results within a reasonable amount of time, write a formal complaint to the FCC in Washington, D. C. Send 12 copies of your letter, your telephone log with the district office, the petition and all other correspondence pertaining to the original subject matter. You have at least two more steps to take if all else fails: write to your Congressman and your state Senator. Be sure to include the hefty bundle of correspondence, petitions and replies you have accumulated. Don't write the White House. They have their own communications problem to deal with.

In essence, Monitour provides CB Scene with the shape of current trends and those to come; it calls to the attention of the FCC extreme trouble spots; it reminds local CB'ers that it's time they organize to work with (and prod if necessary) governmental agencies to make 27 MHz a better place to live. In the final analysis, readers have been more factual in their reporting since the publishing of Monitour and the tour has prompted many to fill us in on their club and team activities as well as conditions that plague their communities. It also weighs down the mail bag that arrives across this desk, and that's the heart of what enables us to report what's happening coast to coast.

If your CB organization is interested in having CB Scene make a "live" Monitour appearance in your area in 1974, have a club officer forward a request on your club letterhead, filling us in on your organization: officers, membership totals, activities and if available, glossy action photos. In addition, be sure to include some back issues of your newsletters and place us on your mailing list for future releases. Address all material to Matt P. Spinello, CB Editor, Popular Electronics, One Park Avenue, New York, N. Y. 10016.

SSB Tech Tip. It does not require a direct hit from a bolt of lightning to cause damage to your rig. Two recent mishaps occuring to SSB transceivers were created by a nearby strike which affected the antenna circuits in both rigs, destroying a rectifier in the SWR bridge and simultaneously destroying the bfo transistor in one. AM transmit and receive were not affected. Symptoms resulting from non-grounded systems that have been in thunderstorm areas may include one or several of the following: garbled SSB reception, loss of control of r f gain and limiter adjustments, loss of meter functions in the SWR, power and internal load positions. Although thunderstorms are seasonal, now is a good time to

get at all those things we promised would be done last summer. To protect your system and youself install a coax lightning arrestor. Radio Shack makes one available for under \$4 (catalog #21-1049). It attaches easily between the antenna input of the transceiver and the antenna coax. You need only attach to the set screw on its barrel a heavy duty wire not less than 12 gauge and run it to a water pipe, attaching it securely with a clamp. You should also consider grounding the antenna mast for the same protective reasons.

Scanner/Monitor Frequencies . . . Monitoring of the Public Service and emergency radio bands by CB'ers has become increasingly popular of late. Scanner monitors are especially useful to emergency monitoring teams for base and mobile station operation.

The CB monitor must be careful not to re-transmit the public service message he is receiving. Also, the Communications Act of 1934 does not allow the divulgence of information intercepted from the agency dispatcher.

Many CB Scene readers have requested information regarding the frequencies used in their areas by Public Service agencies. A complete directory of callsigns and frequencies for the area of your choice is available from CRB Research, Inc., P.O. Box 56, Commack, N.Y. 11725. Their directories cover every state, county, municipal, police, fire, sheriff and local governmental agency service in their respective areas. They include all base and mobile channels on the vhf low and high bands and the uhf band. If monitoring railroads, jet pilots and control towers interests you, these frequencies are also available from CRB. I'll CB'ing vou next year.



"Do you mean it will be Monday before you can buy more lead-in wire."



EICO TH-30 Find buried gold, silver, coins, etc. with this Solid State Metal Locator. Add fun, excitement and profit to weekends. Kit **\$29.95** Wired **\$37.50**


EICO TA-12 Two way Solid State Telephone Amplifier enables you to talk "Hands Free." Ideal for message taking or business conferences. Includes extension speaker and battery. \$17.95 music system to play 8-track stereo tape cartridges with this deluxe solid state tape deck. Easily connects to your stereo amplifier or receiver. AC synchronous motor. **\$49.95 Wired**

EICO WR-1 Unique solid state radio is preset to monitor the official U.S. weather station broadcasts. Listen to continuous 24 hour weathercasts by simply pushing a button. 3%" cube design. \$15.55 Wired

EICO TD-8 Update your home

For latest catalog on EICO Test Instruments, Stereo, EICOCRAFT Projects, Environmental Lighting, Burglar/Fire Alarm Systems, and name of nearest EICO Distributor, check Reader Service Card or send 25¢ for First Class mail service. EICO, 283 Malta Street, Brooklyn, N.Y. 11207

CIRCLE NO. 9 ON READER SERVICE CARD



FOUR-WAY FLASHER

Ideal for older cars and campers

BY M. D. HILKER

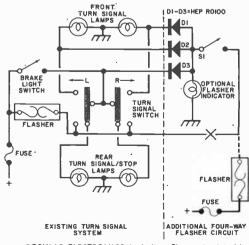
Four-way flashing lights are standard on most new cars. However, if you have an older car or a trailer that you want to equip with four-way flashers, use the circuit shown below.

The existing turn signal circuit is shown at the left and the additional circuit at the right shows how to install the new four-way system. The three silicon rectifier diodes effectively isolate their respective leads due to their high back resistance. However, they conduct quite readily in the forward mode. The flashing is turned on by closing S1. The other side of S1 can go to either the vehicle's normal flasher (ignore the break at "X" in this case) or through an extra flasher and fuse to the vehicle battery (break the lead at "X" in this case).

In some cases, the car's present flasher may not be able to handle four lamps. If this is so, use a heavy-duty flasher.

The silicon diodes called for can handle six amperes, so a camper with several lights can be flashed. The circuit will work on 6 or 12 volts, and if you have a positive ground, simply reverse each diode.

If you use the external flasher, install the fuse, heavy-duty flasher, switch, optional indicator, and silicon diodes in a separate small box near the dashboard. \circledast





By Lou Garner

N ADDITION to visions of sugar plums and glittering decorations, the Holiday Season generally entails the happy, though often puzzling, task of choosing gifts for one's family, friends, relatives, neighbors and business associates or school pals. The task can be a rewarding experience rather than a chore if you combine a dash of imagination with a modest budget. Chances are you can find just the right gift for virtually every one on your list from among the wide variety of solid-state products available in today's market. As in the past, we'd like to offer a few suggestions.

You'll find scores of exciting gift ideas in the annual and special catalogs published by the major distributors and kit manufacturers, such as Radio Shack (2617 West 7th St., Fort Worth, TX 76107), Lafayette Radio (111 Jericho Turnpike, Syosset, L.I., NY 11791), the Heath Co. (Benton Harbor, MI 49022), Eico (283 Malta St., Brooklyn, NY 11207), and GC Electronics' Calectro Division (Rockford, 1L 61101).

For that extra special someone, you can even put "something of yourself" in a gift by personally assembling a project, either from a kit or from scratch, following a construction article published in current or past issues of this magazine. The choice is wide, and the total cost can range from less than five dollars to as much as you wish (or can afford) to spend. An inexpensive gift for a wife or mother might be Health's photoelectric lamp switch, No. GD-600, priced at only \$5.00 in kit form.

Transistorized receivers make excellent gifts for everyone from sub-teens to retirees, and can be purchased at virtually every price level. Small AM pocket sets are available for under five dollars, while a generous giver with a pocketbook to match could spend well over a hundred dollars for girls (and ladies) would adore one of Radio Shack's cuddly plush animal radios; listed at \$9.95 each for poodles and terriers, prices range up to \$14.95 for a collie. And with bicycle travel increasingly popular at all age levels, you might consider a bike radio as a gift. These are available from both Radio Shack (Cat. No 12-1168, \$14.95) and Lafayette Radio (Cat. No. 17 E 86003, \$16.95), and the latter is even equipped with a built-in light. You may prefer to select a gift which

a multi-band AM/FM/SW receiver. Most

You may prefer to select a gift which complements your recipient's avocation. Here, the selection is so broad that the only limits on choice are your imagination and budget. Typically....

Audio buffs—amplifiers, preamps, audio test equipment, color organs, or even a sound level meter (Radio Shack, No. 33-1028, \$49.95).

Auto enthusiasts—burglar alarms, electronic tachometers, solid-state ignition systems, tune-up meters (Heath, No. ID-29, \$29.95), radar sentrics (Radio Shack, No. 28-4008, \$24.95), or perhaps an electronic speed control (Lafayette, No. 11 E 59011, \$22.50).

Boaters—gas fume detectors, multiband receivers, weather receivers, depth finders, dock strobe lights, power megaphones, or even a combination power hailer/foghorn.

Gifts for the Holidays

Campers—camper burglar alarms, CB walkie-talkies, cab-to-camper intercoms (Heath, No. GD-160, \$25.95), treasure finders (Radio Shack, No 60-3001, \$34.95), or maybe a dc/ac power inverter (Radio Shack, No. 22-130, \$49.95).

Fishermen—Mini weatheradios (Radio Shack, No. 12-162, \$14.95), CB walkietalkies, thermo fish spotters, (Heath, No. MI-104, \$24.95).

Home Handypersons—lamp dimmers (Heath, No. GD-1018, \$7.95), motor speed controls (Lafayette, No. 13 E27006, \$9.95), burglar alarms, door answering intercoms (GC/Calectro No. N4-101, \$14.95), flood alarms (Lafayette, No. 14 E20504, \$14.95), disaster alarms (Radio Shack, No. 28-4006, \$19.95), or flashlight/battery chargers (GC/Calectro No. N4-053, \$6.95).

Hunters—CB walkie-talkies, Mini weatheradios (Radio Shack).

v+

13

REGULATOR

REG

BYPASS

12

INPUT

11

LOOP

DECODER

B

OUTPUT

10

TIMING

ç

TIMING

FILTER CAPACITOR

FILTER RESISTOR

TIMING

TIMING

CAPACITOR FILTER

RESISTOR FILTER

16

LOOP

DECODER

OUTPUT OUTPUT

FCC approved

15

INPUT

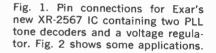
14

XR-2567

Musicians—amplifiers, preamps, "fuzz" sound adapters (Lafayette, No. 99 E 91993, \$14.95), FM wireless microphones (Radio Shack, No. 33-1048, \$17.95), reverberation units (Lafayette, No. 99 E 92025W,\$24.50) electronic metronomes (Radio Shack, No. 28-3392, \$12.95; Heath, No. TD-17, \$9.95).

Shutterbugs—electronic strobe flashers, automatic slave flashers, enlarger timers.

If you're choosing a gift for someone who, as yourself, is interested in electronics, you could select something as inexpensive as an interesting new IC device from Motorola's extensive HEP line or a project manual—perhaps even a subscription to PE/EW. A beginning ham might appreciate a code practice oscillator or inexpensive SW receiver kit. With more to spend, your gift might be a test instrument kit or one of Kurz-Kasch's new Powrboards.



New FM Wireless Microphone works at home...at the beach...anywhere Gives endless hours of pleasure in creative fun and games, drama, song, instruction, etc. • Cordless, no cables to plug-in, no wires to hook-up – uses standard 9 volt battery • Faithfully transmits voice and music through your FM tuner or radio, including portables • Drift-free frequency stability • Lavalier included • Lightweight, reliable, compact • Complete operating instructions • Fully warranteed

OUTPUT

Send just \$29.95 check or M.O. No COD's We pay shipping and handling. NY State res. add 7% s.t.

Roydon Enterprises Limited 1 Huntington Quadrangle, Huntington Station, N.Y. 11746



A technically inclined sub-teen might appreciate an inexpensive assembly kit from Radio Shack's Science Fair® "P-Box" line or an Eico Eicocraft kit. If your budget permits, a good choice might be one of the multi-project kits offered by Radio Shack and Lafayette. Available at prices ranging from less than ten to nearly thirty dollars, some of these may be used for assembling over a hundred different circuits.

Where your budget is unlimited, your possible choice of gifts multiplies considerably and the sky's the limit. Give a deluxe quadraphonic hi-fi system or a solid-state color TV. A pocket calculator makes a nice "stocking stuffer," while a cassette recorder would be appreciated by both students and business men (and women). An automatic telephone answering device is a gift that would be welcomed by nearly everyone from a housewife to a professional or business person. These range in price from less than a hundred dollars (Radio Shack's Duo-Fone[®], \$79.95) to several hundred dollars, depending on brand, model number, and included features. The less expensive models will answer the phone automatically, play a pre-recorded message, and record an incoming call, while the more expensive models may include facilities for two-way recording and remote playback. Finally, if you really want to splurge, you might consider a solid-state digital wristwatch for that super special someone . . . in a precious metal case, the watch could cost well over a thousand smackers!

A Dual Tone Decoder IC. Comprising two 567-type PLL (phase-locked loop) tone decoders and a voltage regulator in a single 16-pin DIP, the XR-2567, Fig. 1, can be used in a variety of hobbyist, commercial and industrial applications. Typically, it can be used for Touch-Tone[®] telephone decoding, in communications paging systems, for ultrasonic remote control and monitoring, in wireless intercoms, and as a precision oscillator in signal and function generators. With a center frequency range of 0.01 Hz to 500 kHz and an adjustable bandwidth from 0 to 14%, each decoder section consists of a phase-locked loop, a quadrature AM detector, a voltage comparator, and an output current driver capable of handling loads up to 100 mA. The device can be operated on supply voltages of 4.5 to 12 volts dc, with internal voltage regulation provided for sources of 7 to 12 volts. A mono-



... BUILD YOUR OWN CIRCUIT DESIGNER, WITH ALL THE OUTSTANDING FEATURES OF EXPENSIVE MODELS . . . AT A LOW BUDGET PRICE.

≝DIGI DESIGNER

Th s compact package contains a regulated 5VDC supply, selectable frequency clock, E&L-socket, dual bounce-free pushbuttons (pulsers), 4 slide switches for voltage/ground, plus 4 independent "logic lights" for on/off states of various logic circuitry. Exclusive Breadboarding ⊃ins offer input/ output connections tc socket, eliminating all soldering. All your circuit components are reuseable. Use any #22 gage solid wire. Send check or M.O today for your choice of two models.

DD1-K, Kit Form (incl. p.c. boards, all components, instruction manual) \$59.95

DD1-A, Assembled, ready for use \$95.00

- Add \$1 postage, handling
- 25% deposit on C.O.D.'s

Ask for FREE IDEA-PACKED, ILLUSTRATED CIRCUIT DESIGN CATALOG.



E&L INSTRUMENTS, INCORPORATED 61 First St., Derby, Conn. 06418 Telephone: 203/735-8774 lithic unit manufactured by Exar Integrated Systems, Inc. (750 Palomar Ave., Sunnyvale, CA 94086), the XR-2567 is available primarily through local franchised industrial distributors, but also is stocked by some mail order outlets.

In operation, each decoder's center frequency is set by external components which determine the free-running frequency of its PLL oscillator. When an input signal is applied within the circuit's passband, the PLL locks on this signal, and the output, normally *high*, switches to a *low* state. In addition, each decoder's oscillator output is available separately as square or triangular waveforms, permitting the device to be used in function and signal generators. Each decoder section is independent, and they may be used separately, simultaneously, or interlocked.

Typical XR-2567 circuit applications are illustrated in Fig. 2. These were abstracted from the 8-page specifications/applications bulletin published by Exar for the device. Both tone detection and tone generation functions are combined in the duplex tone transceiver circuit illustrated in Fig. 2(A). Unit A serves as a tone receiver, unit B as a tone transmitter. The transmitter section can be keyed by applying control pulses to pin 8 through an isolation diode. If desired, the transmitter also may be frequency modulated by applying a modulation signal to pin 10. This basic circuit may be used in a variety of interesting applications. Typically, it could be used for selective calling of wireless intercoms, for remote monitoring, for remote control, etc.

Suitable for use in such projects as signal generators, CPO's, musical instrument tone generators, function generators and similar applications, the precision oscillator circuit given in Fig. 2(B) uses only half of an XR-2567. Capable of switching loads of up to 100 mA, the oscillator's frequency can be modulated over +6% of its f_n by applying a control voltage to pin 15 (or pin 10 if the second unit is used).

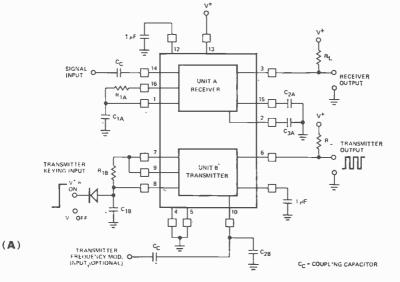
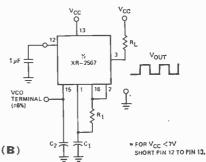


Fig. 2. Two applications for the XR-2567 dual tone decoder. In the duplex tone transceiver circuit shown at (A), unit A serves as a tone receiver and unit B as a tone transmitter. In (B), at right, only half of the IC is utilized to form a precision oscillator of ruse in circuits such as a musical instrument tone generator.



POPULAR ELECTRONICS Including Electronics World

1



By Leslie Solomon, Technical Editor

WE HAVE meters for measuring just about every electronic parameter-and when a meter won't do the job, we usually turn to other readout instruments, like scopes. However, there is one parameter that we always overlook, yet it plays a very important role in the servicing and operation of much of our equipment. At one time or another, we have all noticed the effects of this parameter, but we didn't realize what was causing the trouble. Many times, of course, we didn't even realize that something was wrong. One reason that we haven't given much consideration to this problem is that it is "hidden" from us when using everyday test equipment. There has really been no easy way to detect this parameter, let alone measure it.

We are speaking of magnetism. Probably the closest that most of us have ever come to this subject is to use some form of degaussing coil on a color TV receiver or a head demagnetizer on an audio tape set. In these cases, we do not really know if we are applying the demagnetizer in the right place, or whether or not we are doing a complete job.

It Starts With Steel. The problem of magnetism actually starts with the need for physical strength. When we purchase a piece of equipment—tape recorder, color TV, or whatever—we want it to stay all

A Magnetic Discussion

in one piece for a decent period of time, not falling apart with reasonable use. Although plastics seem to have taken over most of the world, there are still some places where steel (in various forms) has to be used.

Steel is strong, low in price, long-lasting and readily workable into many strange and different forms for electronic gear. Sometimes steel is employed because of its magnetic properties, so it is used in transformers, relays, electric motors, and tape recorder heads—to name a few applications. This type of steel is metallurgically designed for its high magnetic permeability and also for its very short magnetic memory (retentivity).

There are other types of steel that are alloyed, heat-treated, or work-hardened to be used where superior mechanical strength is required. Although this type of steel has less ability to conduct magnetism, it usually has a relatively good magnetic memory when exposed to a magnetic field. It is these latter steels that are used as capstans, guides, rollers, springs, mounting hardware, etc.

Two of our most common consumer devices work because of controlled magnetic fields. A tape recorder utilizes magnetically sensitive tape to operate properly, and a color TV receiver uses controlled magnetic fields to achieve color purity. Of course, there are other magnetically operated devices (meters and speakers, for example) but these are not as susceptible to stray magnetic fields as are recorders and TV receivers.

Unfortunately, there are many hard-steel elements in a recorder's tape path that can magnetically "bias" the tape as it passes through, thus producing all types of distortion in the reproduced audio. The previously mentioned capstans, guides, rollers, and springs are examples of these.

Planning to move?

Let us know 6 to 8 weeks in advance so that you won't miss a single issue of POPULAR ELECTRONICS INCLUDING ELECTRONICS WORLD

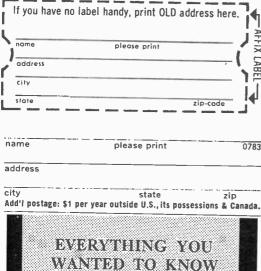
Attach old label where indicated and print new address in space provided. Also include your mailing label whenever you write concerning your subscription. It helps us serve you promptly.

Write to: P.O. Box 2774, Boulder, Colo., 80302, giving the following information.

🗆 🗆 Change address only.

 \Box Extend subscription. \Box Enter new subscription. ⁽¹⁾ \Box 5 yrs. \$21 ⁽²⁾ \Box 3 yrs. \$15 ⁽³⁾ \Box 1 year \$6

Payment enclosed (1 extra issue per yr. as a BONUS)
Bill me later.



KNOW WHOM TO ASK, Send for FREE Tiger booklet (20 pages) which answers all your

ABOILING OID I (CINIDICON

SYSTEMS BUILDIDN

questions.

Name_____

City_

State_____Zip____

CLIP OUT THIS AD AND SEND TO-

TRI-STAR CORP. P. O. Box 1727 Dept. E Grand Junction, Colo. 81501 CIRCLE NO. 34 ON READER SERVICE CARD In color TV, the use of the "wrong" mounting hardware, the close presence of speakers (especially outboard types), or various items containing steel that can be placed close to or on top of the cabinet can induce the stray magnetic fields where they are not wanted. That is why most CRT devices include a Mu-metal shield and automatic degaussing (in the case of color TV).

Other Types of Fields. There are other types of magnetic fields. Whenever a current flows in a circuit that is external to the recorder or TV set, a magnetic field is generated. Inductive spikes can cause some really large currents (and associated magnetic fields). True, most of these events are rare and may not affect the device in question; but what of inadvertently magnetized steel tools? There are many tools that come into contact with the steel parts of recorders and TV receivers.

Fairly long iron or steel construction members that may be oriented with the earth's magnetic field may be magnetized, with their magnetic field extending some distance from the end; and, even though the end may be within a wall, the wall may not shield the magnetic field.

The solution is not to place expensive, magnetically susceptible equipment too close to the ends of steel girders and pipes, if they are oriented either vertically or in a general north-south direction.

Also keep in mind that transistor radios have a powerful magnet (the speaker) enclosed in a plastic (hence non-magnetic shielding) case. Keep these away from magnetically sensitive devices. Don't forget that VOM meter movements or photometers also contain magnetic devices.

As a rule of thumb, anything that measures more than one gauss (the earth's field is about half a gauss) should be suspect. Great, you may say, but how can the electronics experimenter or service technician make these kinds of measurements?

Low-Cost Magnetometer. This problem confronted us too, until we ran into the low-cost, portable magnetometer made by the R. B. Annis Co. (Indianapolis, Ind.). It is 2 inches in diameter and is about \$7. It comes with scales indicating from 0.5 gauss to 20 gauss full scale. We used the one that indicates to 5 gauss.

We had a close look at the steel tape-

POPULAR ELECTRONICS Including Electronics World

path parts of several tape recorders and were surprised at the levels of some of the unwanted magnetic fields. It took many applications of our demagnetizer tool to reduce the unwanted effects. Before doing any mechanical work, we checked our tools; and lo and behold, if we had used that particular set of tools to replace anything, we would have re-magnetized everything the tool touched. Now we have a special set of demagnetized tools which are magnetically checked before use and kept exclusively for all our tape recorder work. We keep them in an old Mu-metal CRT shield which we have formed into a small box.

When using a demagnetizer, it is important to shift the physical relationship between the steel part and the demagnetizing field during the process. This will insure optimum demagnetization.

Another important point is that there must be no sudden interruption of the power to the demagnetizer when it is in close proximity to the part being demagnetized. If this does occur, the chances are that the steel part will be left in a highly magnetized state as a result of being magnetized by the last half cycle of the power line prior to the interruption.

Always move the still-powered demagnetizer with power on as far away as possible before turning the power off. This, of course, applies to both tape head demagnetization and to color-TV degaussing.

A look around some color-TV chassis and cabinets showed us why some sets could not be converged. In some cases, someone had installed extra speakers in the large wooden cabinets, and sometimes long steel mounting hardware had been used. In another case, a dc clock, converted from a vehicle type, had been installed on the front of the color TV. After checking them out with the magnetometer, we discovered some really strange magnetic fields that the receiver designer never imagined. After removing these unwanted fields, the owner discovered that his set could be converged and could produce a pretty good picture. We had only one case of a metal building member affecting a unit; and once the equipment was moved, the problem was cured.

The pocket magnetometer has now found a permanent place with our other test equipment, and has enabled us to defeat one more source of headaches.



Support Suppor


the antenna specialists co. Division of ORIDN INDUSTRIES, INC. 12435 Euclid Ave., Cleveland, Ohio 44106 Export: 2200 Shames Dr., Westbury, L.I., New York 11590 Canada: A. C. S mmonds & Sons, Ltd. CIRCLE NO. 1 ON READER SERVICE CARD

DECEMBER 1973



SUPERSCOPE QUADRAPHONIC AMPLIFIER

Superscope, Inc., has announced availability of their Model A-260 integrated amplifier with Quadraphase[®] circuitry. This new top-of-theline amplifier developes 45 watts of IHF power and features a high level of flexibility and per-



formance. It was designed to provide 2- and 4channel compatibility. The exclusive Quadraphase circuit, plus a pair of extra speaker systems, enables the amplifier to derive 4-channel effects from both ordinary stereo and matrixencoded sources. Features are a loudness contour switch, graphic balance control, bass and treble controls, mono selector switch, and stereo headphone jack, The preamplifier and power amplifier can be made to operate as independent units.

Circle No. 70 on Reader Service Card

MOODY TOOLS PHILLIPS/ALLEN TOOL KIT

Moody Tools Inc. is offering a six-piece Phillips-head driver and Allen-type wrench tool kit. Designated the Model PA-5, the kit contains Allen wrenches in #4, #6, and #8 sizes and Phillips drivers in sizes #0 and #1. All five tools fit interchangeably into a rugged chucktype handle. The handle has a swivel top for operating convenience. The kit comes in a handy two-piece molded plastic case.

Circle No. 71 on Reader Service Card

COURIER AM/SSB BASE STATION

The new Centurion AM/SSB base station for CB from Courier employs a crystal lattice filter on SSB to provide freedom from adjacent channel interference and better than 80 dB (at 20



kHz) selectivity. A mechanical filter is used in the AM receive mode. Two separate i-f strips, one each for AM and SSB, provide peak performance in each operating mode. Also featured are a ± 600 -Hz clarifier control, a separate microphone jack, and a digital (mechanical) alarm clock. The power, blanker, and PA/CB switches are rocker type. Illumination is provided for the "on-the-air" transmitter indicator, channel selector, receive mode indicator, and the calibrated S/r-f and power meter.

Circle No. 72 on Reader Service Card

SCOTT INSTRUMENT SOUND LEVEL METER

Scott Instrument Laboratories has announced availability of their new Model 451C professional sound level meter with "C" weighting. Designed for both professional and amateur use, the pocket-size instrument gives direct readings that meet or exceed existing ANSI type S3C accuracy. Its range of 45-130 dBC

ightarrow NEW SPACE SAVING FORMULA \langle

Save panel space on your next project. Mount the FCB in a $\frac{1}{2}$ " hole and you have a fuse holder, pilot light and power switch in one neat package. Connect 3 terminals and you're in business. Uses 3AG type fast or slow blow fuse. UL listed. Send check or money order for \$5.00 each plus 50c shipping and handling to:



ELECTRONIC MEASUREMENTS 405 Essex Road, Neptune, N. J. 07753

CIRCLE NO. 15 ON READER SERVICE CARD

sound pressure level permits measurements of ambient and background noise, as well as signals of interest. The 451C is housed in a rugged metal case. It uses a single 9-volt battery that gives more than 200 hours of operational life.

Circle No. 73 on Reader Service Card


ACE AUDIO BASIC STEREO PREAMPLIFIER

The Ace Audio basic preamplifier is said to be a perfectionist's control center where the audio signal is subjected to as few operations as possible. Because it contains no tone controls or complicated switching, the preamplifier reportedly delivers an inherently clean sound without compromise or subtle deteriorations. The preamp features only five controls: source switch, tape input switch, power switch, and left and right volume controls. Balancing the two channels is accomplished by adjusting the volume controls. The preamplifier can be used alone to provide true flat response without tone control error, or with a graphic equalizer for complete control over tone.

Circle No. 74 on Reader Service Card

CHRISTIANSEN RADIO ASSEMBLY STATION


With the Christiansen Radio electronic assembly station, you can quickly convert any office, classroom, or workshop area into an ideal place for drawing up designs and building electronic projects. The station consists of a 30 in. by 20



Here's the ideal solution to the problem of keeping all your records and tapes stored neatly, safely, conveniently and attractively. A complete set of matched storage cases, designed by the editors of STEREO REVIEW magazine, for your records and all your tapes: cassette, cartridge and 7" reel. Now you can keep them side-by-side on your bookshelf or cabinet, easy to identify and readily available.

These cases are sturdily constructed and covered in a handsome leatherette. The outer case is elegantly embossed in gold and comes in your choice of three popular decorator colors-black, brown and green-so that they lend themselves readily to the decor of any room.

STEREO REVIEW large capacity storage cases are just what you've been looking for-they're the ideal solution to keeping your records and tapes neatly stored for easy use.



in. work surface, topped with Formica; a circuit board vise; a lamp; a six-outlet switched and fused power distribution box; and an adjustable, temperature-controlled soldering iron with holder. Optional equipment for the electronic assembly station are a tool box with tools and a multimeter.

Circle No. 75 on Reader Service Card

RECTILINEAR BOOKSHELF SPEAKER SYSTEM

Rectilinear's Model XIa is designed to optimize all design elements in a simple, moderately priced two-way speaker system. A highefficiency 10" woofer crosses over at 1000 Hz to a 3½" closed-back cone-type tweeter. An unusual series-type crossover network manages to achieve steep attenuation slopes with only one choke and one capacitor, partly by

> (A) 60-unit cassette case. $13\frac{1}{2}$ " high x $12\frac{5}{8}$ " deep x $5\frac{1}{2}$ " wide. \$15.95 each; 3 for \$45.00. (B) 30-unit cassette case. $13\frac{1}{2}$ " high x $6\frac{1}{2}$ " deep x $5\frac{1}{2}$ " wide. \$11.95 each; 3 for \$33.00. (C) 12-unit 8-track cartridge case. $13\frac{1}{4}$ " high x $6\frac{1}{2}$ " deep x $4\frac{1}{4}$ " wide. \$7.95 each; 3 for \$22.00.

> Units A, B and C have titled compartments to prevent spillage and include pressure sensitive labels for titling.

(D) 6-unit 7" reel case. 8" high x $7\frac{1}{2}$ " deep x 5" wide. Holds reels in original boxes. \$5.25 each; 3 for \$15.00.

(E) 20-unit 12" record case. 1314" high x 121/2" deep x 31/2" wide. Holds records in original jackets. \$5.95 each; 3 for \$17.00.

HERE'S HOW TO ORDER

Send your order to Zlff-Davis Publishing Co., Dept 23, One Park Ave., N.Y., N.Y. 10016. Be sure you identify the type of case ordered and indicate your color choice for the back of the case—black, green or brown (sides in black only). Print your name and address clearly and enclose the amount indicated above for the units being ordered PLUS an additional 50c per unit for postage and handling. Outside U.S.A. add \$1.00 per unit ordered.



Mail your order, mame, address and credit card number. You will be billed for the amount indicated above.



You'll never reap greater reward, more fun and proud accomplishment, more benefit for the whole family than by assembling your own Schober Electronic Organ.



You need no knowledge of electronics, woodwork or music. Schober's complete kits and crystal-clear instructions show you – whoever you are, whatever your skill (or lack of it) – how to turn the hundreds of quality parts into one of the world's most beautiful, most musical organs, worth up to twice the cost of the kit.

Five superb models, with kit prices from \$500 to around \$2,000, each an authentic musical instrument actually superior to most you see in stores.

Get the full story FREE by mailing the coupon TODAY for the big Schober color catalog, with all the fascinating details!

43 West 61	ober Organ Corp., Dept. PE-53 st Street, New York, N. Y. 10023 send me Schober Organ Catalog ed please find \$1.00 for 12-inch L. of Schober Organ music.	P.
NAME		
ADDRESS,		
CITY	STATEZIP	
CIRCLE	NO. 31 ON READER SERVICE	CARD

using the natural roll-off of each driver. A tweeter level control is provided. The tubevented cabinet is tuned for optimum bass response to maintain efficiency down to the low bass frequencies without roll-off. The 8-ohm system can be driven by a 10-15-watt amplifier but will handle up to 50 watts rms. Frequency range is flat from below 60 Hz to almost 30,000 Hz.

Circle No. 76 on Reader Service Card

KURZ-KASCH STUDENT MODEL LOGIC PROBE

Kurz-Kasch, Inc., has announced availability of their Model LP-520-002 overload-protected logic probe. This special probe was designed to withstand the abusive treatment often encountered in technical school laboratories and by unskilled persons. The probe can test all 2.4-



5.5-volt de logic circuits. It indicates white for logic zero, red for logic 1, and blue for logic 1 for pulses faster than 35 ns. All indicators remain off to indicate an open circuit or unwired pin. An amber overvoltage lamp protects the probe input, and the probe is also protected against power lead reversal.

Circle No. 77 on Reader Service Card

NEW SQ 4-CHANNEL DECODER FROM SONY

A new 4-channel decoder, the Model SQD-2020, has been announced by Sony Corp. of



America. The decoder handles SQ and RM discs. Since SQ-encoded 4-channel records normally retain full left-to-right separation but exhibit reduced front-to-rear separation during playback, the SQD-2020 has a dual logic circuit that substantially increases front-to-rear

88 POPULAR ELECTRONICS Including Electronics World

separation. A special wave comparator circuit also eliminates possible crosstalk along the sides of the listening area. SQ separation is 20 dB across the front and rear and 15 dB between the front and rear. Included in the decoder are a master volume control, individualchannel level controls, bass and treble controls for the rear channels, and four VU meters for monitoring and balancing program material.

Circle No. 78 on Reader Service Card

SSI LOW-FREQUENCY EQUALIZER

Those bass notes that you hardly hear from many of today's bookshelf speaker systems can come alive with the Model BD-1000 low-



frequency equalizer introduced by Sound Systems International. This device boosts frequencies below 250 Hz without affecting the nuidrange or high frequencies. And it can be used with all types of speaker systems currently in use. For convenience and flexibility, the BD-1000 also has its own mode switch that allows the user to switch the equalizer in and out of a hi-fi system as desired.

Circle No. 79 on Reader Service Card

MITS CALCULATOR WITH METRIC CONVERTER

A new handheld calculator with built-in automatic (on command) metric converter is now available from MITS, Inc. The Model 941 calculator, available in both factory-wired and kit forms, features 36 metric conversions (length, area, volume, liquid, mass, and temperature), the usual four arithmetic functions, and a percent function—a total of 41 functions in all. Other features include an eight-digit LED display, chain calculation capability, memory, floating decimal system, sign indicator, true credit balance, overflow indication, low-battery indicator, display blanking to conserve battery power, etc.

Circle Na. 80 on Reader Service Card

HEATHKIT C/D IGNITION SYSTEM

Any car or truck with a conventional negativeground electrical system can get increased gas mileage and go longer between tuneups with the Model CP-1060 capacitive discharge igni-



tion system from the Heath Company. The CP-1060, available only in kit form, delivers a higher voltage to the spark plugs for more complete combustion. It automatically varies spark duration, yielding longer firing for coldmorning starts and shorter firing time for high rpm running. It also puts very little current through the points, substantially reducing the heat that causes pitting and burning. An external override switch is included, permitting switch-over to the conventional ignition system when desired.

Circle No. 81 on Reader Service Card

Extended Digital Concepts

BUILD Your Own Biofeedback Monitor



- 4-pole filter.
- Alpha, Beta, Theta Bandswitch.
- Direct or Integrated feedback mode.
- Permanent Ag-AgC1 electrodes as illustrated available \$14.95 pr.

EDC offers the Alpha Brain Wave kit as featured in Jan. '73 Pop. Elec. for the sophisticated amateur or experimenter. Your friends will enjoy hearing their brainwaves and trying to alter them. The IC technology of EDC-1 Biofeedback Monitor performance exceeds cost. Complete with disposable electrodes, contact cream and instructions; \$59.35.

Box 9161, Berkeley, Calif. 94709

\$59.35 enclosed; ship EDC-1 kit with
disposable and stainless steel electrades, cantact cream & instructions.
\$14.95 enclosed; ship Ag-AgC1 permonent electrodes.
Name
Street
City
State
Calif. Res. add Sales Tax.
Zip

CIRCLE NO. 17 ON READER SERVICE CARD



Your Complete Electronics Buying Guide

 Stereo/Hi-Fi Components
 CB Transceivers & Walkie-talkies
 PA Systems
 Tools & Test Equipment
 Police/Fire Monitor Receivers
 Antennas
 Photography Equipment
 Ham Gear
 Books, Parts, and More!


Send Today!	Lafayette Radio Electronics P.O. Box 10, Dept. 35123 Syosset, L.I., N.Y. 11791
	35123
ADDRESS	
STATE	<u>ZIP</u>
CIRCLE NO. 21	ON READER SERVICE CARD
AB	

SUBSCRIPTION

Your subscription to POPULAR ELECTRONICS is maintained on one of the world's most modern, efficient computer systems, and if you're like 99% of our subscribers, you'll never have any reason to complain about your subscription service. We have found that when complaints do arise,

We have found that when complaints do arise, the majority of them occur because people have written their names or addresses differently at different times. For example, if your subscription were listed under "William Jones, Cedar Lane, Middletown, Arizona," and you were to renew it as "Bill Jones, Cedar Lane, Middletown, Arizona," our computer would think that two separate subscriptions were involved, and it would start sending you two copies of POPULAR ELECTRONICS each month. Other examples of combinations of names that would confuse the computer would include: John Henry Smith and Henry Smith; and Mrs. Joseph Jones and Mary Jones. Minor differences in addresses can also lead to difficulties. For example, to the computer, 100 Second St. is not the same as 100 2nd St.

So, please, when you write us about your subscription, be sure to enclose the mailing label from the cover of the magazine—or else copy your name and address exactly as they appear on the mailing label. This will greatly reduce any chance of error, and we will be able to service your request much more quickly.



TRIPLETT TEST INSTRUMENT CATALOG

A comprehensive 16-page catalog featuring an easy-to-read tester selection guide that allows direct comparison of performance characteristics for each model listed is available from Triplett Corp. The No. 59-T catalog lists the full range of Triplett VOM's-both analog and digital-and accessories and a temperature tester. A photograph of each tester model and accessory is shown, accompanied by a list of technical specifications and retail price. Address Triplett Corp., Bluffton, OH 45817.

GC RELEASES NEW CALECTRO HANDBOOK

Filled with practical do-it-yourself information, charts, formulas, and tables, the new Calectro No. FR-73-C handbook published by GC Electronics features a free, easy-to-use Ohms Law calculator and giant wall chart of electronic symbols. The 72-page handbook illustrates and describes hundreds of basic Calectro parts and accessories available through distributors throughout the U.S. and Canada. Address: GC Electronics, Div. of Hydrometals, Inc., 400 S. Wyman St., Rockford, IL 61101.

AMPEX BLANK RECORDING TAPE BROCHURE

An eight-page brochure that details the features and specifications of Ampex's complete line of blank recording tape for consumer use is available for the asking. The full-color booklet ranges in description from the all-purpose and economy cassettes to the top-of-the-line studioquality cassettes and professional recording tapes. Copies of brochure No. T973 are available from: Ampex Corp., 401 Broadway, Redwood City, CA 94063.

TEAC HAS TAPE RECORDING BOOKLET

"Expanding the Art of Tape Recording" is the title of a new 24-page booklet available from Teac. It describes how various accessories or extensions to a tape recorder are engineered to increase their productivity and usefulness. Shown in the booklet are microphone and impedance converters, service accessories, special effects accessories, pause/repeat accessories, timer controls, remote controls, etc., as well as a troubleshooting chart and essentials to the care of a tape recorder. Address: Teac Corp. of America, 7733 Telegraph Rd., Montebello, CA 90640.

RADIO SHACK CATALOG FOR 1974

Radio Shack's new 1974 electronics catalog (No. 238) introduces the company's new line of stereo and 4-channel receivers, electronic calculators, automatic tape cartridge changer, and a complete telephone answering system. Also featured in the 180-page catalog are a complete line of home-entertainment products, audio equipment, CB radios, test instruments, antennas, Archerkits, automotive products, and much more. Thousands of hard-to-find items for the hobbyist/experimenter round out the listings. Address: Radio Shack, Dept. R-24, 2617 W. Seventh St., Fort Worth, TX 76107.

POMONA ELECTRONICS GENERAL CATALOG

Featuring more than 500 products in its 64 pages, the 1973 general catalog of electronic test accessories from Pomona Electronics highlights the company's latest version of their "Grabber" mini test clip. Other new products include two molded breakout test cables, a 0.04in. in tip patch cord, a twinax cable plug, an 11-pin relay test socket adapter, and a large cover plate for D-size shielded "black boxes." The catalog gives illustrations and complete engineering information on all products. Addresss: Pomona Electronics Co., Inc., Union Bank Plaza, 201 S. Lake Ave., Pasadena, CA 91101.

ANTENNA SPECIALISTS CB ANTENNA BOOKLET

Dozens of subjects related to CB antennas are covered in an interesting eight-page information booklet (titled "Why CB Antennas?") available from Antenna Specialists. Profusely illustrated with diagrams, patterns and sketches, the booklet explains the technical side of CB antennas. The brochure also includes a handy table of definitions used for CB antennas and a gain-toeffective-power chart. Address: Personal Products Dept., The Antenna Specialists Co., 12435 Euclid Ave., Cleveland, OH 44106.

RCA AUDIO POWER AMPLIFIER BROCHURE

A 20-page brochure that describes the basic concepts and techniques employed in the design of transistor power amplifiers is available from RCA. "Audio Power Amplifiers," Publication No. APA-550, describes significant design features, basic circuit configurations, rating methods, and stability requirements for solid-state power amplifiers. The classes of operation and selection of optimum class for a given power output are discussed, drive requirements are defined, and the effects of operating conditions on circuit design are analyzed. Address: RCA Solid State Division, Route 202, Somerville, NJ 08876.



MONEY • TIME • FREIGHT QUALITY STERED EQUIPMENT AT LOWEST PRICES. YOUR REQUEST FOR QUOTA-TION RETURNED SAME DAY. FACTORY SEALED CARTONS-CUARANTEED AND INSURED. SAVE ON NAME BRANDS LIKE: A.D.C. KOSS KLH. DYNACO FISHER SHURE SONY A.R. AND MORE THAN 50 OTHERS BUY THE MODERN WAY BY MAIL-FROM Department 873 12 East Delaware Chicago, Illinois 60611 312-664-0020

DECEMBER 1973

91

CIRCLE NO. 20 ON READER SERVICE CARD



NORTH AMERICAN RADIO-TV STATION GUIDE, Ninth Edition

by Vane A. Jones

This handy guide contains listings for all radio and television stations in the U.S., Canada, Mexico, and the West Indies, a total of more than 10,000 stations in all. The AM, FM, and TV stations presently in operation, scheduled to start operation soon, or temporarily off the air are each listed by geographical location, frequency or channel, and call letters. Important statistics such as day and night power, height of FM antennas, and sharing of time with other stations are given. Also listed is the network affiliation for each station. Educational stations are designated, as are FM stations broadcasting in stereo.

Published by Howard W. Sams & Co., Inc., 4300 West 62 St., Indianapolis, 1N 46268. Soft cover. 160 pages. \$4.50.

INTRODUCTION TO MEDICAL ELECTRONICS

by Burton Klein

This book ties together medicine and electronics in a manner that can be understood and digested by members of both professions. For nonmedical personnel, the human body is described as an anatomical and physiological system. There is continuing tie-in of physiological activities of the body with the equipment designed to detect, amplify, and present data signals concerning the body. As an aid to crossdiscipline understanding, one section of the book is devoted to electronics for nonelectronics personnel. The discussion covers basic principles of physics and electricity, giving only sufficient background so that medical personnel will be aware of the accurate and safe use of electromedical equipment.

Published by Tab Books, Blue Ridge Summit, PA 17214. 272 pages. \$9.95 hard cover; \$6.95 soft cover.

BASIC ELECTRICITY: THEORY AND PRACTICE

by Milton S. Kaufman

This is an introductory book, written especially for occupational and trade students with reading and comprehension difficulties. Wellillustrated and inherently self-instructional, the material is presented at a slow pace, then is reinforced in programmed reviews. The book covers ac-dc topics (magnetism, voltage, current, resistance, inductance, capacitance, and Ohm's Law). In addition, motors, generators, simple measuring instruments, transformers, house wiring, and other applications are examined. The math level never rises above simple arithmetic. The book is written for students with at least an eighth-grade reading level.

Published by McGraw-Hill Book Co., 1221 Avenue of the Americas, New York, NY 10020. Soft cover. 528 pages. \$9.95.

COLOR TELEVISION: Theory And Servicing by Clyde N. Herrick

Analyzing basic color fundamentals, this book surveys color TV technology as it is today. Covered are all types of operation—from systems, color CRT principles, and operations to r-f and i-f circuitry. Explained is troubleshooting based on picture analysis and instrument application. Carefully detailed is the R-Y and B-Y systems before the I/Q system is introduced. In addition, color TV accessories and optional features, test equipment, receiver installation, setup procedures, and CATV systems are discussed. The

FREE MUTIOSH CATALOG and FM DIRECTORY

McIntosh Laboratory, Inc. East Side Station P.O. Box 96 Binghamton, N.Y. 13904 Dept. 16-5 NAME	catalog. In addition you will receive an FM station directory that covers all of North America.		
CITYSTATEZIP	MX 113 AM FM/FM STEREO TUNER PREAMPLIFIER		
CIRCLE NO. 24 ON READER SERVICE CARD			

text is fully illustrated with line drawings and photos, 14 of which are in color.

Published by Reston Publishing Co., Inc., Box 547, Reston, VA 22090. Hard cover. 376 pages. \$13.95

BUCHSBAUM'S COMPLETE HANDBOOK OF PRACTICAL ELECTRONIC REFERENCE DATA

by Walter H. Buchsbaum

In this timely guide, you will find hundreds of formulas, graphs, charts, and tables to help you work more efficiently in every major area of electronics. The book covers all of the latest aspects of electronics. The text contains valuable definitions, standards, and basic reference information for the circuit designer, systems analyst, space scientist, medical technologist, and those people who teach courses in the various areas of electronics.

Published by Prentice-Hall, Inc., Englewood Cliffs, NJ 07632. Hard cover. 529 pages. \$15.

THE PRINCIPLES OF SWITCHING CIRCUITS

by Frederick H. Edwards

A unified treatment of switching theory, with particular emphasis on sequential circuit theory, is presented in this book. The first four chapters deal with basic principles and combinational circuit theory. They introduce number systems, binary codes, Boolean algebra, switching functions, analysis and synthesis of combinational gate circuits, and threshold logic, among other topics. The remainder of the book is devoted to sequential circuit theory. A general treatment is emphasized by classification of the sequential-circuit operation as either fundamental mode or pulse mode, and as either clocked or not clocked.

Published by The MIT Press, 28 Carleton St., Cambridge, MA 02142. Hard cover. 329 pages. \$15.50.

DIGITAL INTEGRATED CIRCUITS MANUAL, Second Edition

More than 1500 digital integrated circuits are listed by type number and case/pin configuration in this handy updated manual. This second edition contains three times as many listings as were included in the first edition. The scope has been expanded to include, in addition to TTL devices, many DTL, ECL, MOS, and special circuits. A listing in order of type numbers appears first, followed by a listing in order of case configuration numbers. Short function descriptions follow each IC listing.

Published by Electronetics Co., Inc., P.O. Box 278, Cranbury, NJ 08520. 41 pages. \$3.95.

DECEMBER 1973



CIRCLE NO. 8 ON READER SERVICE CARD

Popular Electronics

INCLUDING Electronics World

INDEX VOLUMES 3 AND 4 JANUARY-DECEMBER 1973

COMMUNICATIONS

	June Oct.
Amateur 2-Meter FM Repeaters (Moody) 84	May
	Jan.
	Sept.
Antennas for CB'ers and Hams, Part 2	
(Drumeller)	
	Aug.
	Sept.
Crystals for CB & Ham Communication	
(Freeland)	Mar.
Directory of Single-Sideband CB Transceivers	
(Houck) 43	
Effective Radiated Power (Houck) 34	May
Experiments with a Shortwave Receiver	
(Stanbury) 61	Dec.
"Free-Power" Radios, How to Build (Lyon) 62	Oct.
Getting the Most from Your Transmitter	
(Moody) 94	Aug.
How to Become a Radio Amateur 49	July
Milestone in Space Communications	
(Leinwoll)	Feb.
Move Up to Business Radio Band (Thomas) 31	June
NEA Plans Course for TV Technicans111	Feb.
Next Communications Satellite?, The 37	Mar.
Reducing TVI on 6-, 10-, and 11-Meter Bands	
(Winkelpleck) 62	Nov.
Short 80- Through 10-Meter Band Ham Antenna	
(Yammus) 56	Apr.
Squelch Circuit, Build a Low-Cost (Ramsey)110	
Those Wild Hams of the 1920's (Hay) 72	
Understanding Shortwave Receiver Specs	001.
(Feldman)	Feb
	Apr.
	Feb.
	Jan.
Which Antenna for OD: (Oraven) 04	Jan.

CONSTRUCTION

Add Luxury Features to Electronic Digital Clocks, How to (Diller, Reese, Friedman) Alpha Prain-Wave Feedback Monitor, Euild an	31	Dec.
(Waite)	40	Jan.
Audio-Visual CMOS Toy (Gaskill)	38	Oct.
Digital Clock-Calendar, Build a (Green)	29	Nov.
Cosmos Die, Build a (Robbins)	59	June
Color Organ, Design Your Own		May
Digital Clock, Low-Cost (Larsen)		Mar.
Early Warning Storm Forecaster (Fox)		Sept.
Easy Way to Make PC Boards, The (Roubal)		
Electronic Thermometer, Low-Cost (Squires) .		
Electronic Siren, An (Eisenbrandt)		
Electronic Wind Chimes (Simonton)		
Enlarger Exposure Calculator (Mangieri)		
Enlarger Timer, Bui'd an (Mangieri)		
Four-Way Flasher (Hilker)	78	Dec.
Headlight Operated Garage Door or Light		
Switch		
Headlight Reminder (Fahnestock)		Jan.
IC Light Modulator, Build an (Yandek)	88	Aug.
IC Photo Development Timer (Marchant)	70	Oct.

Light-Activated Slave Strobe Trigger (Mangieri) Light Probe, Build a (Mims) Logidex—An Electronic Game for All Seasons		June Mar.
(Nurse)	63	Nov.
Monodigichron, Build the (Robbins)	35	Sept.
Novel Temperature Control System (Green)	94	Jan.
Rechargeable Flashlight, Build a (McNarney)	62	Apr.
Simple Alarms, Build a Pair of (Caggiano)	32	Jan.
Simple Electronic Combination Lock (Rolf)	51	Nov.
Solder & Soldering (Barber)	47	Mar.
Special Tools for the Electronics Workbench		
(Tooker)	72	Feb.
Squawk Box Toy for \$3, Make a (Loftsgaard)	46	Mar.
Stopping Engine Run-On (Johnsson & Johnsson)	50	Mar.
Tailor-Made Zener Diode, A	56	Oct.
Unique Digital Clock (Young)	31	May
Welcome Beacon Prevents Stumbling in the Dark.	34	Sept.

DEPARTMENTS

Editorial (Snitzer)

Quadraphonics Now or Later	6	Jan.
A Look Into the Future	6	Feb.
Parts for Construction Projects	6	Mar.
The Future of the "Floppy Disc"	6	May
Electronics Helps Fight Crime	6	June
An Advance in Personal Communications	6	July
Trade Shows for the Industry	6	Aug.
IC's and the Hobbyist	6	Sept.
The Fork in the Road	6	Oct.
Skyrocketing Solid-State	6	Nov.
The Electronics Seer	6	Dec.
Out of Tune		
A 5-Watt Current-Carrier Transmitter		
(June 1973)	111	Oct.

Tips & Techniques

97 Aug., 74 Sept., 97 Oct., 97 Nov., 98 Dec.

ELECTRONIC MUSIC

Components for Electronics Music Systems		
(Lancaster)	47	Nov.
Electronic Music Synthesizers (Anderton)	40	May
Introduction to Electronic Music (Lancaster)	35	Oct.

GENERAL FEATURES

Anatomy of a Lightning Bolt (Heiserman) 60 Charles P. Steinmetz (Heiserman)	Oct.
(Garrison) 65	Sept.
Electric Power from the Earth (Lawrence) 32	Apr.
Electronic Pollution—An Impending Crisis	
(Garrison) 42	Apr.
Electronics and Insect Control (Lawrence) 30	Aug.
Electronics and Water Quality Control	
(Lawrence)	May
Electronics in Cameras (Plant and Eigen) 27	Dec.
Electronics in Habilitation and Rehabilitation	
(Yonovitz)110	May
Faraday and Electrostatic Lines of Force	

(Heiserman)
(Fisher) 68 Jan.
How to Avoid Workbench Hazards (Benson) 70 Sept.
How to Become a Radio Amateur 49 July
How to Select an Electronic Organ
(Lawrence) 45 June
Milestone in Space Communications
(Leinwoll) 35 Feb.
Model Rocketry for the Electronics
Experimenter (Mims) 26 June
Power from the Sun with Silicon
(Heiserman) 69 Feb.
Rock Music and Noise Pollution (Silver) 28 Mar.
Seeing Inside with Acoustical Holography
(Holder) 59 July
Silicon Solar Cells (Wujek) 98 Nov.
Stage Lighting for the Amateur (Margison) 35 Mar.
Volta and His "Electric Pile" (Heiserman)102 Jan.

HI-FI/STEREO

Advances in SQ Quadraphonic Matrix Decoder (Hirsch) Audio Power Amplifier (Robbins) Automatic Amplifier Switch (Tyler) Basic Hi-Fi Speaker System Design, Part 1 (Weems) Closed Box Speaker System Design, Part 2 (Weems) Closed Box Speaker System Design, Part 1 (Weems) Closed Box Speaker System Design, Part 2 (Weems) Closed Box Spea	35 44 52 46 41 02 45 40	Jan, Apr. June July May Dec.
Methods of Matrixing for 4-Channel Sound		
(Feldman)	26	Jan.
Mono/Stereo Headphones, Make Low-Cost		
(Lincoln)	38	Nov.
New 4-Channel Records, The (Maynard)	98	June
Noise Reducing Systems for Cassettes		
(Hirsch)	32	July
QS Drops the Gauntlet with its Vario-Matrix		
System (Hirsch)	44	Sept.
		Dec.
Simple Compressor-Expander (Anderton)		Apr.
Speakers, Trends in (Brociner)		Dec.
SQ Four-Channel Decoder (Esformes)		July
Status Report on Discrete 4-Channel Disc	20	July
Equipment (Hirsch)	26	Aug.
Super Audio Sweep Generator, Build the	20	Aug.
(Leon, Paul, Rico)	20	Oct.
Survey Analyzes Cartridge and Cassette Buver	29	001.
	52	A
Habits and Preferences		Aug.
Tape Machines, Trends in (Burstein)		Dec.
Tape Recorder Control of Slides (Sharp)	71	Nov.
Test Report on Chromium Dioxide VS Ferric		
Oxide Cassette Tapes (Hirsch)	50	June
Understanding Nab Tape Playback		
Equalization (Burstein)	48	Sept.
Understanding Updated FM Tuner Specs		
(Feldman)		Mar.
Versatile Tape Recorder Control (Lincoln)	44	Oct.
Which Reel-To-Reel Tape to Use?		
(Waverly)	28	Feb.

NEW DEVELOPMENTS

CDA—The New Current Differencing	
Amplifier (Jung) 61	June
Electronic Wristwatches 49	Feb.
Fastest Electronic Device 90	May
IC "Time Machine", The (Jung) 54	Nov.
Liquid Crystals for Electronics (Doering) 58	Jan.
New Fast-Charge Batteries, The (Mangieri) . 67	Nov.
Surface Charge Transistor, The (Heiserman) .102	June
Thin-Film Laser Switch 53	Jan.
Versatile IC Timer (Schopp) 98	July

PRODUCT TEST REPORTS

Activ	e BETA	-3 BCB	Auto	Antenna .		 88	Nov.
Akai	Model	4000DS	Таре	Recorder	• •	 83	Oct.

Archerkit Deluxe Electronic Ignition System . 83 May B&K Model 281 Digital Multimeter 70 Dec. B&K Model 501A Semiconductor Curve Tracer B&K Model 1440 Oscilloscope 81 Jan. BSR/McDonald Model 810/X Automatic Turntable 82 July California Instruments Model 8310 Courier Gladiator AM/SSB CB Transceiver 84 Mar. Crown Model DC-300A Power Amplifier .. 84 Nov. Dual Model 1229 Automatic Turntable 78 Aug. Dynaco FM-5 Stereo FM Tuner 78 Mar. E. F. Johnson Messenger 120 CB Transceiver 83 Sept. E. F. Johnson Messenger 323-M CB Electrosonics International EM-S Monitor Electro-Voice Models 1711 and 1751 Microphones 78 May Fanon/Courier Fanfare 200 CB Transceiver 88 Apr. Fanon/Courier Fanfare 700 CB Transceiver 84 July Fisher Model PL-6 Sound Panel Speaker .. 79 Aug. Harmon-Kardon Model HK-1000 Cassette 78 July Deck Heath Model AD-1530 Stereo Cassette Deck 76 June Heath Model IB-1100 Frequency Counter . 80 July Heath Model GC-1005 Digital Electronic .. 91 Apr. Receiver 68 Dec. Heath Model IC-2108 Desk Calculator and Model IC-2009 Pocket Calculator Kits 89 Nov. Heath Model IM-1202 Digital Multimeter Kit 80 May Hewlett-Packard Model 970A Digital Multimeter 80 Nov. James Model C-8600 Electronic Jensen Model 4 Speaker System 87 Feb. Jud Williams Model A Transistor Curve JVC America, Inc., Model VP-100 Stereo KLH Model Fifty-Two AM/Stereo FM Receiver 80 Oct. Lafayette LA-524 Decoder/Amplifier 78 Jan. Lafayette SQ-L Quadraphonic Decoder ... 82 Feb. Lafayette SQA-50 4-Channel Amplifier/ 77 May Decoder Lafavette Radio Telsat SSB-50 CB Marantz Model 2440 Quadradial 4 Adaptor-.... 78 June Amplifier MITS 4- and 6-Digit Electronic Clocks .. 82 Aug. MITS Model 1440 Digital Eelectronic Calculator 69 Dec. RCA WC-528 Transistor/Diode Checker 82 Jan. RCA Model WE-130A Sound Level Meter . 90 Apr. RCA WR-515A Color-Bar Generator 86 Feb. RCA Model WV-529A Multimeter 85 Oct. Realistic Model TRC-46 AM/SSB CB Regency Model TME-16HLU FM Monitor Receiver 81 July Sharpe Modals 7 and 770 Headphones 85 Apr. Sherwood Model S-2400 AM/Stereo FM 'uner 81 Sept. Shure M91ED Phono Cartridge 80 Feb. Shure V-15 Type III Stereo Phono Cartridge 76 July SSI Quadrasizer IV 4-Channel Adaptor .. 80 Mar. Teac AS-100 Integrated Stereo Amplifier . 76 Jan. Teac Model 450 Cassette Tape Deck 63 Dec. Technics by Panasonic Model SA-600X Receiver 65 Dec. Turner Super Sidekick Microphone 80 Sept.

Wayne	Electronics	Model	WT2 Transistor		
Wharfe	dale W60E	Speaker	System	82	Mar.

TELEVISION

Adjusting Your TV Set for Best Color (Waters) 33 Challenge of Slow-Scan TV, The (Humphrey) 49	Aug.
Choosing a TV Antenna (Swearer) 63	Apr.
New RCA In-Line Color Tube 58	July
Picture-Tube Tester and Rejuvenator	
(Shippee) 50	Oct.
Play Your Own Game on TV 64	Feb.
Reducing TVI on 6-, 10-, and 11-Meter Bands	
(Winklepleck) 62	Nov.
Thin TV Display Panel 30	Jan.
TV Commercial Killer 69	
Video Color Picture Player Uses Standard	
Audio Cassettes	June

TEST EQUIPMENT

Accurate Dwell/Tachometer Instrument, Build

an (Marguerit) 67	Apr.
Convergence Generator, Low-Cost (Ching) . 61	Aug.
Direct-Reading Capacitance Meter (Hileman) . 65	
High-Quality Bench Power Supply (Robbins) . 33	
IC Signal Generator, Low-Cost (Hoyt) 34	
Linear-Scale Ohmmeter for Accurate Reading	
(Hileman)	Sent
Little Giant Power Supply, Build the	oop
(Wicklund)	Eeb
Logic Probe, Assemble a Low-Cost	100.
	Foot
(Glissman)	Sept.
Low-Cost Op Amp Tester, Build a (Garland	D
and Melen)	
Millivolter (Tenny) 44	
Permanent 3.75-Volt Supply, A (Tooker)104	
Quickie Inductance Checker (Rolf) 98	Aug.
Simple Test Instruments for Digital Circuits	
(Tooker) 64	May
Thyristor Tester, Build a (Robbins) 45	July
Understanding Ungrounded Oscilloscope	
Measurements (Herzog) 67	May
Understanding Your Triggered Sweep Scope	
(Thomason)	Mav
Versatile, Inexpensive Semiconductor Junction	
Tester (Chayut)	Feb
Frequency Deviation Meter, Your Own 96	
riequency benation meter, rour own so	nug.

THE SCENES

CB Scene (Spinello)
Start of the Monitour
REACT Aids in High-Rise Disaster 96 June
CB Goes to Washington 92 July
CB Has a Birthday
Class E: Closer to Reality 99 Sept.
ALERT: National CB Association
Lawful CB Radio Nationwide
Year-End Prose & Con's
Hobby Scene
114 Mar., 100 Apr., 76 May, 94 June, 91 July,
100 Aug., 24 Sept., 26 Oct., 26 Nov., 22 Dec.
Mac's Service Shop (Frye)
Modules and the Technician
Electrostatics at Work
Zenith's 1973 Color Line 88 Mar.
Leakage Current Testing and Using Square
Waves 93 Apr.
Biological Effects of Flectricol Shock 86 May
An Electronic Counter for the Technician 84 June
Gas and Smoke Alarms
Being an Amateur Pays Off 84 Aug.
Electronics in Automobiles 86 Sept.
About the New RCA Color TV Receivers 89 Oct.
Motorola's 1974 Color TV Receivers 91 Nov.
Solid-State Scene (Jung)
New Devices and Applications 95 Jan.
Complementary MOS Logic 98 Feb.
More New Devices and Applications 96 Mar.
Devices for Communications

IC Comparators and Op Amps	July Aug. Sept.
Semiconductor Availability	Nov.
Stereo Scene (Ho")	Dec.
Gadgets for the Record Player 12 The Optimum Amplifier 12 Cassettes for Perfectionists 12 Choosing Your Tape Recorder 12	Jan. Feb. Mar. Apr. May
	June
	July
From the Mail Bag 10 /	Aug.
	Sept.
	Oct.
	Nov. Dec.
Surplus Scene (Burawa)	Dec.
Dealers in the Boston Area	lan
More Dealers to Add to your List	
The Solid-State Parts Market	
How the Market is Shaping Up Behind	
the Scenes	Apr.
Time to Add New Names to Your Dealer	
List	
Quick-Reference Dealer Guide-Pt. 1 113	
Continuing the List of Surplus Dealers115, How to Buy Surplus Computer Boards115,	July
Poly-Paks, Inc.—A Dealer Profile	
Test Equipment Scene (Solomon)	Sehr.
Using Audio Generators	Jan.
Are Tube Testers Dead?104	Feb.
Multipath & Crystals 70	Mar.
Audio Generators and Ceiling Ambience 72 /	
Testing Digital Circuits	
R-F Sweep Generators100	
Triangle Waves for Testing	
Untestable Factors	
Different Testers	
Scopes and Probes for Digital Testing102	Nov
A Magnetic Discussion	Dec.

TUTORIAL

Additional Functions for Your Pocket Calculator (Priest)		
Design Your Own Voltage Regulator (Schuettpelz) Do You Know Your Bipolar Transistors?		
Part 1 (Stern)	58	Aug.
Part 2 (Stern) Do You Know Your Bipolar Transistors?	91	Sept.
Part 3 (Stern) Do You Know Your DC Circuits? Part 1	92	Oct.
(Seidman) Do You Know Your DC Circuits? Part 2	58	May
(Seidman)	90	June
	88	July
Electronic Circuit Analogy Quiz (Balin)	118	Apr.
		Aug.
	65	July
	64	Mar.
How Do Series-Connected Constant Current		
	88	June
	47	Jan.
	51	May
Understanding the Junction Field Effect		
Transistor (Mangieri) What Are All Those Extra Components for?	28	Apr.
(Huffman)	40	Aug.
Zener Diode, Theory and Applications, The		
(Mangieri)	40	July

POPULAR ELECTRONICS Including Electronics World

ELECTRONICS MARKET PLACE

NON-DISPLAY CLASSIFIED: COMMERCIAL RATE: For firms or individuals offering commercial products or services, \$1.60 per word (including name and address). Minimum order \$16.00. Payment must accompany copy except when ads are placed by accredited advertising agencies. Frequency discount: 5% for 6 months; 10% for 12 months paid in advance. READER RATE: For individuals with a personal item to buy or sell, \$1.00 per word (including name and address.) No minimum! Payment must accompany copy. DISPLAY CLASSIFIED: 1" by 1 column (25% wide), \$200.00. 2" by 1 column, \$400.00. 3" by 1 column, \$600.00. Advertiser to Supply cuts. For frequency rates, please inquire.

FOR SALE

FREE! bargaln catalog. Fiber optics, LED's, transistors, dlodes, rectifiers. SCR's, triacs, parts. Poly Paks, Box 942, Lynnfield, Mass. 01940.

GOVERNMENT Surplus Receivers, Transmitters, Snooperscopes, Radios, Parts, Picture Catalog 25¢. Meshna, Nahant, Mass. 01908.

LOWEST Prices Electronic Parts, Confidential Catalog Free. KNAPP, 3174 8TH Ave. S.W., Largo, Fla. 33540.

ELECTRONIC PARTS, semiconductors, kits. FREE FLYER. Large catalog \$1.00 deposit. BIGELOW ELECTRONICS, Bluffton, Ohio 45817.

CONVERT any television to sensitive, big-screen oscilloscope. Only minor changes required. No electronic experience necessary. Illustrated plans. \$2.00. Relco-A33, Box 10563, Houston, Texas 77018.

AMATEUR SCIENTISTS, Electronics Experimenters, Science Fair Students . . . Construction Plans—Complete, including drawings, schematics, parts list with prices and sources . . . Robot Man — Psychedelic shows — Lasers — Emotion/Lie Detector — Touch Tone Dial—Quadrasonic Adapter—Transistorized Ignition —Burglar Alarm—Sound Meter . . . over 60 items. Send 25¢ coin (no stamps) for complete catalog. Technical Writers Group, Box 5994, University Station, Raleigh, N.C. 27607.

RADIO--T.V. Tubes---36¢ each. Send for free catalog. Cornell, 4213 University, San Diego, Calif. 92105.

METERS—Surplus, new, used, panel or portable. Send for list. Hanchett, Box 5577, Riverside, CA 92507.

PYROTECHNICAL chemicals, casings, tools, supplies, fuse, literature. Giant, illustrated catalogue/handbook includes formulas, instructions—50¢, with samples—\$1.00. Westech, Box 59℃, Logan, Utah 84321.

WE SELL CONSTRUCTION PLANS. TELEPHONE: Ancwering Machine, Speakerphone, Carphone, Phonevision. Auto Dialer, Touch Button Dialer, Central Dial System. TELEVISION: \$35.00 Color Converter, Video Tape Recorder. \$25.00 Camera. HOBBYIST: Electron Microscope, 96 Hour Tape Music System, Ultrasonic Dishwasher, Radar-Oven. Plans \$4.95 each. NEW ITEM: \$75. Electronic Pocket Calculator, \$7.50. COURSES: Telephone Engineering \$39.50. Detective Electronics \$22.50, Integrated Circuit Engineering, \$49.50. NEW SUPER HOBBY CATALOG plus year's subscription to Electronic New Letter AIRMAILED \$1.00. Don Britton Enterprises, 6200 Wilshire Blvd., Los Angeles, Calif. 90048.

JAPAN HONG KONG DIRECTORY. World products information. \$1.00 today. World Trade Inquiries, Hillyard, Washington 99207.

SCOPES, meters, test equipment, military and industrial surplus. Write for free "Bargain Bulletins". Lawrence Instruments, P.O. Box 744, Sunbury, Pa. 17801.

TEST EQUIPMENT, Aerospace-Laboratory Grade. Request your needs; will mail appropriate catalogs (we have 24 catalog categories). Only for Engineers, Businesses, Schools and advanced Technicians. Goodheart, Box 1220PE, Beveriy Hills, Calif. 90213.

DECEMBER 1973



GENERAL INFORMATION: First word in all ads set in bold caps at

no extra charge. All copy subject to publisher's approval. All

advertisers using Post Office Boxes in their addresses MUST

supply publisher with permanent address and telephone number

before ad can be run. Advertisements will not be published

which advertise or promote the use of devices for the surrepti-

tious interception of communications. Closing Date: 1st of the


2nd month preceding cover date (for example, March issue

closes January 1st. Send order and remittance to Hal Cymes.

MECHANICAL, ELECTRONIC devices catalog 10¢. Greatest Values —Lowest Prices. Fertik's, 5249 "D", Philadelphia, Pa. 19120.

SURPLUS electronics for everyone. Free catalog. U.S. inquiries. ETCO, 464 McGill, Montreal, Canada.

FREE Catalog lists resistors, tubes, transistors, rectifiers, condensers, tools, tuners, etc. Hytron Hudson, Dept. PE, 2818 Kennedy Blvd., Union City, N.J. 07087.



CIRCLE NO. 6 ON READER SERVICE CARD

DIGITAL ELECTRONICS: Complete schematics, parts lists, theories —Discrete Component Digital Clock, \$3.00—Sound Sensitive Switch, \$1.50. Increase technical completence, hobby skills— Complete Course in Digital Electronics is highly effective, \$10.00. Free literature. DYNASIGN, Box 60A7, Wayland, Mass. 01778.



IGNITION SYSTEMS: Capacitor, Transistor. Information 10¢. Anderson Engineering, Epsom, N.H. 03239.

AUTHENTIC, INSTRUMENTED, FLYING ROCKETS for casual or serious experimenters. Over 80 scale original, multi-stage or ready-to-fly models. Solid-propellant engines for safe, electric launch system liftoffs up to 2,500 feet. Measure altitude, temp. inversons, more. Real telemetry, electronic tracking, aerial still and movie photography with super-miniaturized equipment. New, detailed tech manual and full-color catalog. 25¢ from ESTES INDUSTRIES Dept. 18R, Penrose, Colo. 81240.

TTL IC, Semiconductors, parts discount. Price List, 10¢. Totelek, Box 222, Goodyear, Arizona 85338.

WE SELL CONSTRUCTION MANUALS—GOLD Recovery Unit— SILVER Recovery Unit—Alternator Adapter (provides 120 volts in your car!)—Infrared Scope—Inverter (12 volts DC to 120 volts AC)—Electronic Insect Trap—Burglar Alarm—X-Ray Fluoroscope —Chemical Formulary. Manuals \$5.00 each. HIGHLY PROFITABLE Business Courses!—"How To Start and Operate Your Own SILVER Recovery Business"—"The Manual of PRECIOUS Metals" courses \$9.95 each—illustrated color catalog, 25¢—Airmailed 50¢— Creative Products, 8415 Lofland, Dept. PE-1273, Houston, Texas 77055.

DIGITAL SPEEDOMETER with numeric readout. Plans \$4.50. KIMTRON, Box 80134, Chamblee, Georgia 30341.

FIREWORKS NEWS Magazine Covers Commercial-Display Fireworks, Sources, Construction, Literature, Pyrotechnical Supplies. Free Catalog! Pyro Press, Box 12010(N123), Lexington, Kentucky 40511.



WHOLESALE Scanners, CB., Crystals, Directories, SSB/AM, Catalog 25¢. G—ENTERPRISES, Box 461P, Clearfield, Ut. 84015.

LDGIC Probe \$9.95. Free bargain catalog. Electro, 4201 Irving Park, Chicago, Illinois 60641.

CD IGNITIONS, VHF/UHF monitors, crystals, CB radios. Wholesale. Southland, Box 3591-B, Baytown, Texas 77520.

BIOFEEDBACK. Professional Instruments: Electroencephalophone, Galvanic Skin Response. J&J, 8102-E, Bainbridge, WA 98110. BRAIN WAVE MONITOR Biosone BF-20 Alpha Biofeedback Instrument. \$34.95 complete. Not a kit, Fully Guaranteed. For information write. BIO-LOGIC DEVICES, INC., Dept. A, 888 Seventh Avenue, New York, New York 10019.



SOUND SYNTHESIZER KITS—Surf \$11.95, Wind \$11.95, Wind Chimes \$16.95, Electronic Songbird \$6.95, Musical Accessories, many more. Catalog free. PAIA Electronics, Box J14359, Oklahoma City, OK 73114.

WAVEFORM GENERATOR KIT 8038 Function Generator IC Producing Sine, Square, Triangular Waveforms, \$10.00. Write for catalog. Photolume Corporation, 118 East 28th Street, New York, N.Y. 10016.

NEW FM Deviation Meters \$75.00. Free Information. Write: ECM, 412A N. Winbach, Evansville, Indiana 47711.

FREE Color Codes, Digital Logic Charts. Send 8¢ stamp. Electronetics, Box 278, Cranbury, N.J. 08512.

SURPLUS electronic parts and pieces. Monthly picture flyer free. Startronics, Box 17127, Portland, Oregon 97217.

BURGLAR-FIRE alarm components, hardware. Free catalog-information. Silmar, 133 S.W. 57 Ave., Miami, Florida 33144.

CALCULATOR OWNERS: Use your $+ - \times$... calculator to compute SQUARE ROOTS, Trigonometric Functions, Logarithms, Exponentials, and more! Quickly, Accurately, Easily! Send today for the first and best calculator manual—sold throughout the world ... only \$2.00. Absolutely Unconditional Money-Back Guarantee—and FAST service! Mallman Optics and Electronics, Dept.-10A, 836 South 113, West Allis, Wisconsin 53214.

HEAR POLICE/FIRE Dispatchers! Catalog shows exclusive official directories of "confidential" channels, receivers. Send 8¢ stamp. Communications, Box 56-PE, Commack, N.Y. 11725.

DIGITAL and analog computer modules. LED numeric display kits. FREE LITERATURE. Scientific Measurements, 2945 Central, Wilmette, Illinois 60091.

BURGLAR-FIRE alarm supplies and information. Free catalog. Protecto Alarm Sales, Box 357-G, Birch Run, Michigan 48415.

FREE CATALOG. Parts, circuit boards for POPULAR ELECTRONICS projects. PAIA Electronics, Box C14359, Oklahoma City, OK 73114.

PRINTED circuit negatives and boards. Prices on request. Technical Services, Box 4027, Huntsville, Alabama 35802.

RESISTORS—Precision 1%, 1/8w 1/4w, 20/\$1.00, send for list. Resdev-P Box 12278, El Paso, Tex. 79912.


ELECTRONIC ORGAN KITS, KEYBOARDS and many components. Independent and divider tone generators. All diode keying. IC circuitry. Build any type or size organ desired. Supplement your Artisan Organ. 25¢ for catalog. DEVTRONIX ORGAN PRODUCTS, Dept. C, 5872 Amapola Dr., San Jose, Calif. 95129.



LOGIC PROBE—LEDS indicate logic state. \$10.00, kit \$6.00. Guaranteed. Solidtronics, Box 96, Union City, Conn. 06770.

BIOFEEDBACK—What is it? Discover the modern method of relaxation in this informative report; includes easy to follow directions. Assemble your own at a fraction of cost. \$2.00. Padula Electronics, Dept. 77N, Box 184, Marlboro, Mass. 01752.

		-		_	
LIGHT EMITTING DIODES	TRANSISTON 2N2222 NPN Si TO-92 30V				5311-Clock Chip, 6 Digit hold
MRD 14B Photo Darlington	2N3137 NPN Si TO-5 .6		250MHZ 80H	4/51.00	count and Output Strobe \$11.95 5314-Clock Chip, 6 Digit
MT2 Photo Transistor	2N1605 NPN GE TO-5 15W MPS3393 NPN Si TO-106 25	24V JA	14 125	5/\$1.00	readout hold count and Output Strobe
MCD-2 Opto. Isolator	2N404 PNP GE TO-5 25	.2 .15	.2 200 12 40	4/\$1.00	ASCII Encoded Terminal Keyboards \$60.00
MV5026 VIS LED 5 .59 ME4 18 LED's	2N3767 NPN Si TO-65 80 2N3772 NPN 51 TO-3 150W		10 80 A .2 30	.70	14 Pin IC Sockets
GREEN GAP OSL-16 LED \$.90	2N3866 NPN Si TO-5 5	30	RF Power	\$.75	Printed circuit board 41 a" x 61/4"
740028 7474	2N6109 PNP Si TO-220 36W 2N5296 NPN Si TO-220 36W		4.8 60 4.8 60	50c	double sided fiber glass board 1/16" thick, unetched.
7402 28 7476 75 7403 28 7480 70	2N4898 PNP 5i T0-66 25W MJ2251 NPN 5i T0-66 10W 3		40 46 10 40	\$.60 \$.70	S.60 ea. 5/S2.50 Miniature Trim Pots
7404	2N3055 NPN Si TO-3 115W			\$1.00	5K, 10K, 20K, 25K, SOK, 100K
7408 32 7491 1.25 7410 28 7492 1.30	SLA-3 7 Segment LED Readout 7	7" Num-	FULL WAVE	BRIDGES	PA234 1 Watt
741132 7493 1.30 741240 7494 1.30	bers 45 ma 1 Seg. \$7.95 INJECTION LASER-A SINGLE DI	ODE GW	200	.95 1.25	Audio Amps
7413	25A GaAs UNIT SIMILAR TO RC 510.95	A 40859		.15 1.50	741 OPER. AMP 5 .47 709
7420	MAN-4 LED READOUT \$3.50	Sil	con Power Rect	lifiers	723 Regulator
7426	MAN-3 LED READOUT \$2.95	PRV 1		A 50A	CA3065 FM TV Amp
7438	GV 30 UF TANT 5/\$1.00	200	.07 .16 .3	35 1.25	567 Tone Decoder
7441 1.50 74165 2.20 7442 1.25 74176 1.95 7446 1.50 74177 1.95	6V 30 UF TANT5/\$1.00 20V 4.7 UF TANT5/\$1.00 12V 10 UF ELECT5/\$1.00 50V 100 UF ELECT40	400		45 1.50	561 Phase Lock Loop 52.95 536 FET Input Oper Amp 52.95
7447	1103 1024 Bit RAM \$ 7.25	800		85 2.30	537 Precision 741 52.50 540 70W Power Driver 52.04 747 Dual 741 51.25
7460	NEC6003 2048 Bit RAM 14.50 1101 256 Bit RAM 3.25		.20 .55 1.1	2.75	LM308 Oper Amp
7465 75452 1.00 7472 .50 8211 1.50 7473 .60 8220 1.50	8225 64 BIT MEMORY 3.50	PRV 1.	SA 6A 10		741A Oper Amp \$.47 320-5V Reg
	TRIAC5 PRV 1A 10A 15A 20A*	100	40 .50 .6	0 3.50	748 Oper Amp 5 .90
VERIPAX PC BOARD This board is a 1/16" single	100 .40 .70 1.00 1.20 200 .70 1.10 1.50 1.60		60 .70 .80 .00 1.20 1.30		CONDUCTIVE ELASTOMETER LOW PROFILE CALCULATOR
sided paper epoxy board 41/2" x 61/2" (standard veripax) DRILLED	300 .90 1.35 1.90 2.00	eoo	1.7	0 11.00	LOW PROFILE CALCULATOR KEYBOARD. A 23/a"x33/a"x1/2" FLEX KEY. 19 SK-6 KEYBOARD HAVING 0-9, + + - X, + -
and etched, which will hold 21 single 14 pin 1C's, or 8,16 or	400 1.10 1.60 2.30 2.40 500 1.50 2.00 2.70 2.80	2N4891	N Channel FET	550	-K C BUTTONS WITH OFF, ON SWITCH. 56.50
LSI DIP IC's with busses for power supply connections. It is	Press Fit	ER900	Trigger Diode.	.4/51.00	Terms: FOB Cambridge, Mass.
also etched for a 22 pin connec- tor. \$5.25 3/\$14.50	RAYTHEON 8754 WITH SOCKET AND DATA SHEET \$2.25 3/56.00 R	Minimun ated comp	1 Order 53.00 anies 30 days	Send \$	Order, Include Postage, 20 for our latest catalog featuring Transistors and Rectifiers
	والمحم وحديد فكالم المحمد أحكان		N. N. Status		
in the second second second	OLID ST.		- 6		
		AI		A L L	
Post Office	Box 74A Somervill	le, Mass.	02143	Tel. (61	7) 547-4005
	Box 74A Somervill				.7) 547-4005
Post Office	CIRCLE NO. 32 ON RE	ADER S	ERVICE CA	RD	
Post Office ALPHA/THETA brainwave biofeet tems from \$125; digital pro	CIRCLE NO. 32 ON RE. dback instruments. Analog sys- cessing from \$225. BioScan.	ADER S CONSTR dynamic	ERVICE CA	NS-Autom ter \$1.00,	atic dialer telephone \$1.50, Electronic Mousetrap, \$1.50.
Post Office ALPHA/THETA brainwave biofee tems from \$125; digital pro Box 14168-E, Houston, Texas 770;	CIRCLE NO. 32 ON RE. dback instruments. Analog sys- cessing from \$225. BioScan, 21.	ADER S CONSTR dynamic Frost E	ERVICE CA UCTION PLAN battery tes lectronics, Bo	RD NS—Autom ter \$1.00, x 12932, F	atic dialer telephone \$1.50, Electronic Mousetrap, \$1.50. ort Worth, Texas 76116.
Post Office ALPHA/THETA brainwave biofeet tems from \$125; digital pro Box 14168-E, Houston, Texas 770; TRANSFORMERS Power 72 volts	CIRCLE NO. 32 ON RE, dback instruments. Analog sys- cessing from \$225. BioScan, 21. CT at 720 watts and 71 volts	ADER S CONSTR dynamic Frost E FREE B design	ERVICE CA UCTION PLAN battery tes lectronics, Bo DOK About Dig	NS—Autom ter \$1.00, x 12932, F ital Logic a	atic dialer telephone \$1.50, Electronic Mousetrap, \$1.50.
Post Office ALPHA/THETA brainwave biofee tems from \$125; digital pro Box 14168-E, Houston, Texas 770;	CIRCLE NO. 32 ON RE. dback instruments. Analog sys- occessing from \$225. BioScan, 21. CT at 720 watts and 71 volts 30 respectively, postage paid.	ADER S CONSTR dynamic Frost E FREE B design 15217.	ERVICE CA UCTION PLAN battery tes lectronics, Bo DOK About Dig and build you	NS Autom ter \$1.00, x 12932, F ital Logic a r own, EE	atic dialer telephone \$1.50, Electronic Mousetrap, \$1.50. ort Worth, Texas 76116. and Computers, and how you can W, Box 8204-BA, Pittsburgh, PA
Post Office ALPHA/THETA brainwave biofeet tems from \$125; digital pro Box 14168-E, Houston, Texas 770: TRANSFORMERS Power 72 volts CT at 1065 watts, \$25 and \$ Jim Salta, 70 Sheldrake PI., Ne TEC0: electronic test equipme	CIRCLE NO. 32 ON RE. dback instruments. Analog sys- occessing from \$225. BioScan, 21. CT at 720 watts and 71 volts 30 respectively, postage paid. ew Rochelle, N.Y. 10804. ent. truly surplus prices, free	ADER S CONSTR dynamic Frost E FREE B design 15217. ETCHEC	ERVICE CA UCTION PLAI battery tes lectronics, Bo DOK About Dig and build you	NS Autom ter \$1.00, x 12932, F ital Logic a r own. EE lies, chem	atic dialer telephone \$1.50, Electronic Mousetrap, \$1.50. ort Worth, Texas 76116. and Computers, and how you can W, Box 8204-BA, Pittsburgh, PA icals, solder, specialized prod-
Post Office ALPHA/THETA brainwave biofeet tems from \$125; digital pro Box 14168-E, Houston, Texas 770; TRANSFORMERS Power 72 volts CT at 1065 watts, \$25 and \$ Jim Salta, 70 Sheldrake Pl., Ne TEC0: electronic test equipme catalog, 15,000 items in stoc	CIRCLE NO. 32 ON RE. dback instruments. Analog sys- occessing from \$225. BioScan, 21. CT at 720 watts and 71 volts 30 respectively, postage paid. ew Rochelle, N.Y. 10804. ent. truly surplus prices, free	ADER S CONSTR dynamic Frost E FREE B design 15217. ETCHEC	ERVICE CA UCTION PLAY c battery tes lectronics, Boo 00K About Dig and build you circuit supp ree Catalog.	NS Autom ter \$1.00, x 12932, F ital Logic a r own. EE lies, chem	atic dialer telephone \$1.50, Electronic Mousetrap, \$1.50. ort Worth, Texas 76116. and Computers, and how you can W, Box 8204-BA, Pittsburgh, PA
Post Office ALPHA/THETA brainwave biofeet tems from \$125; digital pro Box 14168-E, Houston, Texas 7700; TRANSFORMERS Power 72 volts CT at 1065 watts, \$25 and \$ Jim Salta, 70 Sheldrake PI., Ne TEC0: electronic test equipme catalog, 15,000 items in stock 75040. 214-494-2326.	CIRCLE NO. 32 ON RE. dback instruments. Analog sys- bocessing from \$225. BioScan, 21. CT at 720 watts and 71 volts 30 respectively, postage paid. ew Rochelle, N.Y. 10804. ent, truly surplus prices, free k. Box 1050W, Garland, Texas	ADER S CONSTR dynamic Frost E FREE B design 15217. ETCHEC ucts. F MN 553 PLANS,	ERVICE CA UCTION PLAI battery tes lectronics, Bo OOK About Dig and build you circuit supp ree Catalog. 307. Kits, produc	NS Autom ter \$1.00, x 12932, F ital Logic a ir own. EE lies, chem Technical ts. Custor	atic dialer telephone \$1.50, Electronic Mousetrap, \$1.50, ort Worth, Texas 76116. and Computers, and how you can W, Box 8204-BA, Pittsburgh, PA icals, solder, specialized prod- Services, Box 687P, Arlington, n engineering. Free literature,
Post Office ALPHA/THETA brainwave biofeet tems from \$125; digital pro Box 14168-E, Houston, Texas 770; TRANSFORMERS Power 72 volts CT at 1065 watts, \$25 and \$ Jim Salta, 70 Sheldrake Pl., Ne TEC0: electronic test equipme catalog, 15,000 items in stoc 75040. 214-494-2326. 0ELTA Mark 10B CD Ignition Sys	CIRCLE NO. 32 ON RE. dback instruments. Analog sys- bocessing from \$225. BioScan, 21. CT at 720 watts and 71 volts 30 respectively, postage paid. ew Rochelle, N.Y. 10804. ent, truly surplus prices, free k. Box 1050W, Garland, Texas stem. Increase Mileage 10-20%.	ADER S CONSTR dynamic Frost E FREE B design 15217. ETCHEC ucts. F MN 553 PLANS, quotati	ERVICE CA UCTION PLAI battery tes lectronics, Bo OOK About Dig and build you circuit supp ree Catalog. 307. Kits, produc ons. GEL, 1004	NS Autom ter \$1.00, x 12932, F ital Logic ; ir own. EE lies, chem Technical ts. Custor 4 Clinton,	atic dialer telephone \$1.50, Electronic Mousetrap, \$1.50. ort Worth, Texas 76116. and Computers, and how you can W, Box 8204-BA, Pittsburgh, PA icals, solder, specialized prod- Services, Box 687P, Arlington, n engineering. Free literature, Redwood City, CA 94061.
Post Office ALPHA/THETA brainwave biofeet tems from \$125; digital pro Box 14168-E, Houston, Texas 770 TRANSFORMERS Power 72 volts CT at 1065 watts, \$25 and \$ Jim Salta, 70 Sheldrake PI., Ne TECO: electronic test equipme catalog, 15,000 items in stocl 75040. 214-494-2326. OELTA Mark 10B CD Ignition Sys 12 Volt Negative Ground; Fa	CIRCLE NO. 32 ON RE. dback instruments. Analog sys- ocessing from \$225. BioScan, 21. CT at 720 watts and 71 volts 30 respectively, postage paid. w Rochelle, N.Y. 10804. ent, truly surplus prices, free k. Box 1050W, Garland, Texas stem. Increase Mileage 10-20%.	ADER S CONSTF dynami Frost E FREE B design 15217. ETCHEC ucts. F MN 553 PLANS, quotatil CRYSTA	ERVICE CA UCTION PLAN battery tes lectronics, Boi 00K About Dig and build you circuit supp free Catalog. 807. Kits, produc ons. GEL, 1004 L Oscillators i	NS Autom ter \$1.00, x 12932, F ital Logic ; r own. EE lies, chem Technical ts. Custor 4 Clinton, 874.8800 F	atic dialer telephone \$1.50, Electronic Mousetrap, \$1.50 ort Worth, Texas 76116. and Computers, and how you can W, Box 8204-BA, Pittsburgh, PA icals, solder, specialized prod- Services, Box 687P, Arlington, n engineering. Free literature, Redwood City, CA 94061. (HZ, variable width, instructions
Post Office ALPHA/THETA brainwave biofeet tems from \$125; digital pro Box 14168-E, Houston, Texas 770; TRANSFORMERS Power 72 volts CT at 1065 watts, \$25 and \$ Jim Salta, 70 Sheldrake Pl., Ne TECO: electronic test equipme catalog, 15,000 items in stoc 75040. 214-494-2326. OELTA Mark 10B CD Ignition Sys 12 Volt Negative Ground; Fa \$41.95 Postpaid. B.D. Discounts	CIRCLE NO. 32 ON RE, dback instruments. Analog sys- ocessing from \$225. BioScan, 21. CT at 720 watts and 71 volts 30 respectively, postage paid. w Rochelle, N.Y. 10804. ent, truly surplus prices, free k. Box 1050W, Garland, Texas stem. Increase Mileage 10-20%. ictory Assembled, Warranteed. , POB 602, Glendale, AZ 85311.	ADER S CONSTR dynamic Frost E FREE B design 15217. ETCHEC ucts. F MN 555 PLANS, quotatii CRYSTA 	ERVICE CA UCTION PLAI battery tes lectronics, Bo 00K About Dig and build you circuit supp ree Catalog. 107. Kits, produc ons. GEL, 1004 L Oscillators i -Mark Schne	NS Autom ter \$1.00, x 12932, F ital Logic a r own. EE lies, chem Technical ts. Custor 4 Clinton, 874.8800 H ider, Box	atic dialer telephone \$1.50, Electronic Mousetrap, \$1.50 ort Worth, Texas 76116. and Computers, and how you can W, Box 8204-BA, Pittsburgh, PA icals, solder, specialized prod- Services, Box 687P, Arlington, n engineering. Free literature, Redwood City, CA 94061. (HZ, variable width, instructions L104, Clifton, N.J. 07014.
Post Office ALPHA/THETA brainwave biofeet tems from \$125; digital pro Box 14168-E, Houston, Texas 770; TRANSFORMERS Power 72 volts CT at 1065 watts, \$25 and \$ Jim Salta, 70 Sheldrake PI., Ne TEC0: electronic test equipme catalog, 15,000 items in stocl 75040. 214-494-2326. OELTA Mark 10B CD Ignition Sys 12 Volt Negative Ground; Fa \$41.95 Postpaid. B.D. Discounts FREE CATALOG—Tremendous effective	CIRCLE NO. 32 ON RE. dback instruments. Analog sys- ocessing from \$225. BioScan, 21. CT at 720 watts and 71 volts 30 respectively, postage paid. www. Rochelle, N.Y. 10804. ent, truly surplus prices, free k. Box 1050W, Garland, Texas stem. Increase Mileage 10-20%. actory Assembled, Warranteed. , POB 602, Glendale, AZ 85311. electronic bargains. American.	ADER S CONSTR dynamic Frost E FREE B design 15217. ETCHEC ucts. F MN 553 PLANS, quotatin CRYSTA \$5.00 COMPU' cithms	ERVICE CA UCTION PLAI bettery tes lectronics, Bo DOK About Dig and build you circuit supp ree Catalog. 307. Kits, produc ons. GEL, 1004 L Oscillators i — Mark Schne TE roots, trig and more with	NS Autom ter \$1.00, x 12932, F a ital Logic a r own. EE lies, chem Technical ts. Custor 4 Clinton, 874.8800 H ider, Box gonometric	atic dialer telephone \$1.50, Electronic Mousetrap, \$1.50. ort Worth, Texas 76116. and Computers, and how you can W, Box 8204-BA, Pittsburgh, PA icals, solder, specialized prod- Services, Box 687P, Arlington, n engineering. Free literature, Redwood City, CA 94061. (HZ, variable width, instructions 1104, Clifton, N.J. 07014. functions, exponentials, loga- recision on four function calcu-
Post Office ALPHA/THETA brainwave biofeet tems from \$125; digital pro Box 14168-E, Houston, Texas 7700: TRANSFORMERS Power 72 volts CT at 1065 watts, \$25 and \$ Jim Salta, 70 Sheldrake PI., Ne TECO: electronic test equipme catalog, 15,000 items in stock 75040. 214-494-2326. OELTA Mark 10B CD Ignition Sys 12 Volt Negative Ground; Fa \$41.95 Postpaid. B.D. Discounts FREE CATALOG—Tremendous e Box 4188L, Mountain View, Califo	CIRCLE NO. 32 ON RE. dback instruments. Analog sys- ocessing from \$225. BioScan, 21. CT at 720 watts and 71 volts 30 respectively, postage paid. ew Rochelle, N.Y. 10804. ent, truly surplus prices, free k. Box 1050W, Garland, Texas stem. Increase Mileage 10-20%. actory Assembled, Warranteed. , POB 602, Glendale, AZ 85311. electronic bargains. American, rrnia 94040.	ADER S CONSTR dynamic Frost E FREE B design 15217. ETCHEC ucts. F MN 553 PLANS, quotatin CRYSTA 	ERVICE CA UCTION PLAI battery tes lectronics, Bo 00K About Dig and build you circuit supp ree Catalog. 107. Kits, produc ons. GEL, 1004 L Oscillators i —Mark Schne TE roots, trij and more witt Manual \$1.85.	NS Autom ter \$1.00, x 12932, F a ital Logic a r own. EE lies, chem Technical ts. Custor 4 Clinton, 874.8800 H ider, Box gonometric	atic dialer telephone \$1.50, Electronic Mousetrap, \$1.50. ort Worth, Texas 76116. and Computers, and how you can W, Box 8204-BA, Pittsburgh, PA icals, solder, specialized prod- Services, Box 687P, Arlington, n engineering. Free literature, Redwood City, CA 94061. (HZ, variable width, instructions 104, Clifton, N.J. 07014. functions, exponentials, loga-
Post Office ALPHA/THETA brainwave biofee tems from \$125; digital proc Box 14168-E, Houston, Texas 7707 TRANSFORMERS Power 72 volts CT at 1065 watts, \$25 and \$ Jim Salta, 70 Sheldrake PI., Ne TECO: electronic test equipme catalog, 15,000 items in stoct 75040. 214-494-2326. OELTA Mark 10B CD Ignition Sys 12 Volt Negative Ground; Fa \$41.95 Postpaid. B.D. Discounts FREE CATALOG—Tremendous 6 Box 4188L, Mountain View, Califo TELEPHONE recording equipment Top quality. Absolutely lowest	CIRCLE NO. 32 ON RE. dback instruments. Analog sys- occessing from \$225. BioScan, 21. CT at 720 watts and 71 volts 30 respectively, postage paid. ew Rochelle, N.Y. 10804. ent, truly surplus prices, free k. Box 1050W, Garland, Texas stem. Increase Mileage 10-20%. actory Assembled, Warranteed. , POB 602, Glendale, AZ 85311. electronic bargains. American, prinia 94040. t. Starts recorder automatically. wholesale prices. Free details.	ADER S CONSTR dynami Frost E FREE B design 15217. ETCHEC ucts. F MN 553 PLANS, quotati CRYSTA 	ERVICE CA UCTION PLAI battery tes lectronics, Bo 00K About Dig and build you circuit supp ree Catalog. 107. Kits, produc ons. GEL, 1004 L Oscillators : 	NS Autom VS Autom ter \$1.00, x 12932, F ital Logic a r own. EE lies, chem Technical ts. Custor 4 Clinton, 874.8800 H ider, Box gonometric h highest p Transmiss	atic dialer telephone \$1.50, Electronic Mousetrap, \$1.50. ort Worth, Texas 76116. and Computers, and how you can W, Box 8204-BA, Pittsburgh, PA icals, solder, specialized prod- Services, Box 687P, Arlington, n engineering. Free literature, Redwood City, CA 94061. (HZ, variable width, instructions L104, Clifton, N.J. 07014. functions, exponentials, loga- orecision on four function calcu- ion Lines Inc., Box 292, Ipswich,
Post Office ALPHA/THETA brainwave biofeet tems from \$125; digital proc Box 14168-E, Houston, Texas 770; TRANSFORMERS Power 72 volts CT at 1065 watts, \$25 and \$ Jim Salta, 70 Sheldrake PI., Ne TEC0: electronic test equipmen catalog, 15,000 items in stoct 75040. 214-494-2326. OELTA Mark 10B CD Ignition Sys 12 Volt Negative Ground; Fa 41.95 Postpaid. B.D. Discounts FREE CATALOG—Tremendous e Box 4188L, Mountain View, Califo TELEPHONE recording equipment Top quality. Absolutely lowest	CIRCLE NO. 32 ON RE. dback instruments. Analog sys- occessing from \$225. BioScan, 21. CT at 720 watts and 71 volts 30 respectively, postage paid. ew Rochelle, N.Y. 10804. ent, truly surplus prices, free k. Box 1050W, Garland, Texas stem. Increase Mileage 10-20%. actory Assembled, Warranteed. , POB 602, Glendale, AZ 85311. electronic bargains. American, prinia 94040. t. Starts recorder automatically. wholesale prices. Free details.	ADER S CONSTR dynamic Frost E FREE B design 15217. ETCHEC ucts. F MN 553 PLANS, quotatii CRYSTA 	ERVICE CA UCTION PLAI obattery tes lectronics, Bo DOK About Dig and build you circuit supp ree Catalog. 307. Kits, produc ons. GEL, 1004 L Oscillators i —Mark Schne TE roots, trig and more with Manual \$1.85. 38. ITY Switch. E persons or th	NS Autom ter \$1.00, x 12932, F ital Logic s ital Logic s r own. EE lies, chem Technical ts. Custor 4 Clinton, 874.8800 H ider, Box gonometric n highest f Transmiss lectronic ings. Perfi	atic dialer telephone \$1.50, Electronic Mousetrap, \$1.50. ort Worth, Texas 76116. and Computers, and how you can W, Box 8204-BA, Pittsburgh, PA icals, solder, specialized prod- Services, Box 687P, Arlington, n engineering. Free literature, Redwood City, CA 94061. (HZ, variable width, instructions 1104, Clifton, N.J. 07014. functions, exponentials, loga- precision on four function calcu- ion Lines Inc., Box 292, Ipswich, switch activated by capacity of ct for burglar alarm. Multitude
Post Office ALPHA/THETA brainwave biofeet tems from \$125; digital proc Box 14168-E, Houston, Texas 770; TRANSFORMERS Power 72 volts CT at 1065 watts, \$25 and \$ Jim Salta, 70 Sheldrake PI., Ne TEC0: electronic test equipme catalog, 15,000 items in stoct 75040. 214-494-2326. OELTA Mark 10B CD Ignition Sys 12 Volt Negative Ground; Fa 41.95 Postpaid. B.D. Discounts FREE CATALOG—Tremendous 6 Box 4188L, Mountain View, Califo TELEPHONE recording equipment Top quality. Absolutely lowest Viking International, Box 632, N FREE Catalog. Reeds, Tantalums,	CIRCLE NO. 32 ON RE. dback instruments. Analog sys- ocessing from \$225. BioScan, 21. CT at 720 watts and 71 volts 30 respectively, postage paid. ew Rochelle, N.Y. 10804. ent, truly surplus prices, free k. Box 1050W, Garland, Texas stem. Increase Mileage 10-20%. actory Assembled, Warranteed. , POB 602, Glendale, AZ 85311. electronic bargains. American, pria 94040. t. Starts recorder automatically. wholesale prices. Free details. Newhall, California 91321. , Transistors, PUTS, LEDS, Parts.	ADER S CONSTR dynamin Frost E FREE B design 15217. ETCHEC ucts. F MN 553 PLANS, quotatin CRYSTA 	ERVICE CA UCTION PLAI battery tes lectronics, Bo 00K About Dig and build you circuit supp ree Catalog. 107. Kits, produc ons. GEL, 1004 L Oscillators : -Mark Schne TE roots, trii and more with Manual \$1.85. 38. ITY Switch. E persons or thr u ses. Write	NS Autom VS Autom ter \$1.00, x 12932, P ital Logic a r own. EE lies, chem Technical ts. Custor 4 Clinton, 874.8800 H ider, Box zonometric h highest p Transmiss Electronic : ings. Perfet for free	atic dialer telephone \$1.50, Electronic Mousetrap, \$1.50. ort Worth, Texas 76116. and Computers, and how you can W, Box 8204-BA, Pittsburgh, PA icals, solder, specialized prod- Services, Box 687P, Arlington, n engineering. Free literature, Redwood City, CA 94061. (HZ, variable width, instructions L104, Clifton, N.J. 07014. functions, exponentials, loga- orecision on four function calcu- ion Lines Inc., Box 292, Ipswich, switch activated by capacity of ect for burglar alarm. Multitude iterature. No obligation. Andy's
Post Office ALPHA/THETA brainwave biofeet tems from \$125; digital pro Box 14168-E, Houston, Texas 770 TRANSFORMERS Power 72 volts CT at 1065 watts, \$25 and \$ Jim Salta, 70 Sheldrake PI., Ne TEC0: electronic test equipme catalog, 15,000 items in stocl 75040. 214-494-2326. OELTA Mark 10B CD Ignition Sys 12 Volt Negative Ground; Fa \$41.95 Postpaid. B.D. Discounts FREE CATALOG—Tremendous of Box 4188L, Mountain View, Califo TELEPHONE recording equipment Top quality. Absolutely lowest Viking International, Box 632, N	CIRCLE NO. 32 ON RE. dback instruments. Analog sys- ocessing from \$225. BioScan, 21. CT at 720 watts and 71 volts 30 respectively, postage paid. ew Rochelle, N.Y. 10804. ent, truly surplus prices, free k. Box 1050W, Garland, Texas stem. Increase Mileage 10-20%. actory Assembled, Warranteed, POB 602, Glendale, AZ 85311. electronic bargains. American, ornia 94040. t. Starts recorder automatically. wholesale prices. Free details. Newhall, California 91321. Transistors, PUTS, LEDS, Parts.	ADER S CONSTR dynamin Frost E FREE B design 15217. ETCHEC ucts. F MN 553 PLANS, quotatin CRYSTA 	ERVICE CA UCTION PLAI o battery tes lectronics, Bo DOK About Dig and build you circuit supp ree Catalog. 307. Kits, produc ons. GEL, 1004 L Oscillators : Mark Schne TE roots, trig and more with Manual \$1.85. 38. ITY Switch. E persons or th r uses. Write	NS Autom VS Autom ter \$1.00, x 12932, P ital Logic a r own. EE lies, chem Technical ts. Custor 4 Clinton, 874.8800 H ider, Box zonometric h highest p Transmiss Electronic : ings. Perfet for free	atic dialer telephone \$1.50, Electronic Mousetrap, \$1.50. ort Worth, Texas 76116. and Computers, and how you can W, Box 8204-BA, Pittsburgh, PA icals, solder, specialized prod- Services, Box 687P, Arlington, n engineering. Free literature, Redwood City, CA 94061. (HZ, variable width, instructions 1104, Clifton, N.J. 07014. functions, exponentials, loga- precision on four function calcu- ion Lines Inc., Box 292, Ipswich, switch activated by capacity of ct for burglar alarm. Multitude
ALPHA/THETA brainwave biofeet tems from \$125; digital pro Box 14168-E, Houston, Texas 7700 TRANSFORMERS Power 72 volts CT at 1065 watts, \$25 and \$ Jim Salta, 70 Sheldrake PI., Ne TEC0: electronic test equipme catalog, 15,000 items in stoct 75040. 214-494-2326. OELTA Mark 10B CD Ignition Sys 12 Volt Negative Ground; Fa \$41.95 Postpaid. B.D. Discounts FREE CATALOG—Tremendous e Box 4188L, Mountain View, Califo TELEPHONE recording equipment Top quality. Absolutely lowest Viking International, Box 632, N FREE Catalog. Reeds, Tantalums, Chaney, Box 15431, Lakewood, C FIRE COST money and lives!! Wo	CIRCLE NO. 32 ON RE. dback instruments. Analog sys- cessing from \$225. BioScan, 21. CT at 720 watts and 71 volts 30 respectively, postage paid. ew Rochelle, N.Y. 10804. ent, truly surplus prices, free k. Box 1050W, Garland, Texas stem. Increase Mileage 10-20%. actory Assembled, Warranteed. , POB 602, Glendale, AZ 85311. electronic bargains. American, prina 94040. t. Starts recorder automatically. wholesale prices. Free details. Newhall, California 91321. , Transistors, PUTS, LEDS, Parts. bolo. 80215. rld's Smallest Fire Alarm sounds	ADER S CONSTR dynamic Frost E FREE B design 15217. ETCHEC ucts. F MN 553 PLANS, quotatii CRYSTA 	ERVICE CA UCTION PLAI obattery tes lectronics, Bo OOK About Dig and build you i circuit supp ree Catalog. 307. Kits, produc ons. GEL, 1004 L Oscillators —Mark Schne TE roots, trig and more with Manual \$1.85. 38. ITY Switch. E prsons or th r uses, Write op, Electronia 8840. TE alphabetic.	NS Autom ter \$1.00, x 12932, F ital Logic a r own, EE lies, chem Technical ts. Custor chider, Box gonometric highest p Transmiss lectronic cs Departi al index tu	atic dialer telephone \$1.50, Electronic Mousetrap, \$1.50. ort Worth, Texas 76116. and Computers, and how you can W, Box 8204-BA, Pittsburgh, PA icals, solder, specialized prod- Services, Box 687P, Arlington, n engineering. Free literature, Redwood City, CA 94061. (HZ, variable width, instructions 1104, Clifton, N.J. 07014. functions, exponentials, loga- orecision on four function calcu- ion Lines Inc., Box 292, Ipswich, switch activated by capacity of ect for burglar alarm. Multitude iterature. No obligation. Andy's ment, 113 Fintrock, Del Rlo,
ALPHA/THETA brainwave biofeet tems from \$125; digital pro- Box 14168-E, Houston, Texas 770; TRANSFORMERS Power 72 volts CT at 1065 watts, \$25 and \$ Jim Salta, 70 Sheldrake PI., Ne TECO: electronic test equipme catalog, 15,000 items in stocl 75040. 214-494-2326. OELTA Mark 10B CD Ignition Sys 12 Volt Negative Ground; Fa \$41.95 Postpaid. B.D. Discounts FREE CATALOG—Tremendous e Box 4188L, Mountain View, Califo TELEPHONE recording equipment poquality. Absolutely lowest Viking International, Box 632, N FREE Catalog. Reeds, Tantalums, Chaney, Box 15431, Lakewood, C FIRE COST money and lives!! Wo off at 135°. Uses 117V curre	CIRCLE NO. 32 ON RE, dback instruments. Analog sys- ocessing from \$225. BioScan, 21. CT at 720 watts and 71 volts 30 respectively, postage paid. w Rochelle, N.Y. 10804. ent, truly surplus prices, free k. Box 1050W, Garland, Texas stem. Increase Mileage 10-20%. actory Assembled, Warranteed. , POB 602, Glendale, AZ 85311. electronic bargains. American, ornia 94040. t. Starts recorder automatically. wholesale prices. Free details. Yewhall, California 91321. , Transistors, PUTS, LEDS, Parts. jolo. 80215. rld's Smallest Fire Alarm sounds int. Send \$10.95—Guaranteed!!	ADER S CONSTR dynamic Frost E FREE B design 15217. ETCHEC ucts. F MN 553 PLANS, quotatic CRYSTA 	ERVICE CA UCTION PLAI battery tes lectronics, Bo 00K About Dig and build you circuit supp ree Catalog. 107. Kits, produc ons. GEL, 1004 L Oscillators i -Mark Schne TE roots, trii and more with Manual \$1.85. 38. ITY Switch. E persons or thr r uses. Write op, Electronic 8840. ITE alphabetic;	NS Autom ter \$1.00, x 12932, F ital Logic a r own, EE lies, chem Technical ts. Custor chider, Box gonometric highest p Transmiss lectronic cs Departi al index tu	atic dialer telephone \$1.50, Electronic Mousetrap, \$1.50. ort Worth, Texas 76116. and Computers, and how you can W, Box 8204-BA, Pittsburgh, PA icals, solder, specialized prod- Services, Box 687P, Arlington, n engineering. Free literature, Redwood City, CA 94061. (HZ, variable width, instructions 104, Clifton, N.J. 07014. functions, exponentials, loga- precision on four function calcu- ion Lines Inc., Box 292, Ipswich, switch activated by capacity of ect for burglar alarm. Multitude iterature. No obligation. Andy's ment, 113 Flintrock, Del Rlo,
ALPHA/THETA brainwave biofeet tems from \$125; digital pro- Box 14168-E, Houston, Texas 770; TRANSFORMERS Power 72 volts CT at 1065 watts, \$25 and \$ Jim Salta, 70 Sheldrake PI., Ne TECO: electronic test equipme catalog, 15,000 items in stocl 75040. 214-494-2326. OELTA Mark 10B CD Ignition Sys 12 Volt Negative Ground; Fa \$41.95 Postpaid. B.D. Discounts FREE CATALOG—Tremendous e Box 4188L, Mountain View, Califo TELEPHONE recording equipment top quality. Absolutely lowest Viking International, Box 632, N FREE Catalog. Reeds, Tantalums, Chaney, Box 15431, Lakewood, C FIRE COST money and lives!! Wo off at 135°. Uses 117V curre	CIRCLE NO. 32 ON RE, dback instruments. Analog sys- ocessing from \$225. BioScan, 21. CT at 720 watts and 71 volts 30 respectively, postage paid. w Rochelle, N.Y. 10804. ent, truly surplus prices, free k. Box 1050W, Garland, Texas stem. Increase Mileage 10-20%. actory Assembled, Warranteed. , POB 602, Glendale, AZ 85311. electronic bargains. American, ornia 94040. t. Starts recorder automatically. wholesale prices. Free details. Yewhall, California 91321. , Transistors, PUTS, LEDS, Parts. jolo. 80215. rld's Smallest Fire Alarm sounds int. Send \$10.95—Guaranteed!!	ADER S CONSTR dynamin Frost E FREE B design 15217. ETCHEC ucts. F MN 553 PLANS, quotatin CRYSTA 	ERVICE CA UCTION PLAI battery tes lectronics, Bo DOK About Dig and build you circuit supp ree Catalog. 107. Kits, produc ons. GEL, 1004 L Oscillators : Mark Schne TE roots, trij and more with Manual \$1.85. 38. ITY Switch. E persons or thr r uses, Write op, Electronic 8840. TE alphabetic: becember, 197 3, N.Y. 11352.	NS Autom ter \$1.00, x 12932, F ital Logic a r own, EE lies, chem Technical ts. Custor 4 Clinton, 874.8800 H ider, Box gonometric h highest p Transmiss Electronic cs Departi al index tu 3, \$3.00	atic dialer telephone \$1.50, Electronic Mousetrap, \$1.50. ort Worth, Texas 76116. and Computers, and how you can W, Box 8204-BA, Pittsburgh, PA icals, solder, specialized prod- Services, Box 687P, Arlington, n engineering. Free literature, Redwood City, CA 94061. (HZ, variable width, instructions 1104, Clifton, N.J. 07014. functions, exponentials, loga- precision on four function calcu- ion Lines Inc., Box 292, Ipswich, switch activated by capacity of ect for burglar alarm. Multitude iterature. No obligation. Andy's ment, 113 Fintrock, Del Rlo, D Popular Electronics. Volume 1 ppd. Portable Power, Box 13,
Post Office ALPHA/THETA brainwave biofee tems from \$125; digital pro Box 14168-E, Houston, Texas 770 TRANSFORMERS Power 72 volts CT at 1065 watts, \$25 and \$ Jim Salta, 70 Sheldrake Pl., Ne TECO: electronic test equipment catalog, 15,000 items in stock 75040. 214-494-2326. OELTA Mark 10B CD Ignition Sys 12 Volt Negative Ground; Fa \$41.95 Postpaid. B.D. Discounts FREE CATALOG—Tremendous en Box 4188L, Mountain View, Califor TELEPHONE recording equipment Top quality. Absolutely lowest Viking International, Box 632, M FREE Catalog. Reeds, Tantalums, Chaney, Box 15431, Lakewood, CO FIRE COST money and lives!! Wo off at 135°. Uses 117V curre Alarms, Dept. 1P12, 6701 Huntsr	CIRCLE NO. 32 ON RE. dback instruments. Analog sys- cessing from \$225. BioScan, 21. CT at 720 watts and 71 volts 30 respectively, postage paid. W Rochelle, N.Y. 10804. ent, truly surplus prices, free k. Box 1050W, Garland, Texas stem. Increase Mileage 10-20%. actory Assembled, Warranteed. , POB 602, Glendale, AZ 85311. electronic bargains. American, ornia 94040. t. Starts recorder automatically. wholesale prices. Free details. Vewhall, California 91321. , Transistors, PUTS, LEDS, Parts. colo. 80215. rld's Smallest Fire Alarm sounds int. Send \$10.95—Guaranteed!! man, Springfield, Virginia 22150.	ADER S CONSTR dynamic Frost E FREE B design 15217. ETCHEC ucts. F MN 555 PLANS, quotatic CRYSTA RANS, quotatic CRYSTA S.OC COMPU rithms lators. MA 019 PROXIM moving of other States Texas 7 COMPLE (1954)-C Flushing FREE C	ERVICE CA UCTION PLAI battery tes lectronics, Bo DOK About Dig and build you circuit supp ree Catalog. 307. Kits, produc ons. GEL, 1004 L Oscillators : Mark Schne TE roots, trig and more with Manual \$1.85. 38. ITY Switch. E persons or the ruses. Write op, Electronii 8840. TE alphabetic: December, 197 5, N.Y. 11352. atalogs, kits	NRD NS Autom ter \$1.00, x 12932, F ital Logic a r own, EE lies, chem Technical ts. Custor 4 Clinton, 874.8800 ider, Box gonometric h highest p Transmiss Electronic ing, Free al index tr '3, \$3.00 and comp	atic dialer telephone \$1.50, Electronic Mousetrap, \$1.50. ort Worth, Texas 76116. and Computers, and how you can W, Box 8204-BA, Pittsburgh, PA icals, solder, specialized prod- Services, Box 687P, Arlington, n engineering. Free literature, Redwood City, CA 94061. (HZ, variable width, instructions 1104, Clifton, N.J. 07014. functions, exponentials, loga- orecision on four function calcu- ion Lines Inc., Box 292, Ipswich, switch activated by capacity of ect for burglar alarm. Multitude iterature. No obligation. Andy's ment, 113 Fintrock, Del Rlo,
Post Office ALPHA/THETA brainwave biofeet tems from \$125; digital proc Box 14168-E, Houston, Texas 7707 TRANSFORMERS Power 72 volts CT at 1065 watts, \$25 and \$ Jim Salta, 70 Sheldrake PI., Ne TECO: electronic test equipmen catalog, 15,000 items in stoct 75040. 214-494-2326. OELTA Mark 10B CD Ignition Sys 12 Volt Negative Ground; Fa \$41.95 Postpaid. B.D. Discounts, FREE CATALOG—Tremendous ef Box 4188L, Mountain View, Califo TELEPHONE recording equipment Top quality. Absolutely lowest Viking International, Box 632, N FREE Catalog. Reeds, Tantalums, Chaney, Box 15431, Lakewood, CD FIRE COST money and lives!! Wo off at 135°. Uses 117V curre Alarms, Dept. 1P12, 6701 Huntsr	CIRCLE NO. 32 ON RE, dback instruments. Analog sys- ocessing from \$225. BioScan, 21. CT at 720 watts and 71 volts 30 respectively, postage paid. w Rochelle, N.Y. 10804. ent, truly surplus prices, free k. Box 1050W, Garland, Texas stem. Increase Mileage 10-20%. actory Assembled, Warranteed. , POB 602, Glendale, AZ 85311. electronic bargains. American, ornia 94040. t. Starts recorder automatically. wholesale prices. Free details. Vewhall, California 91321. , Transistors, PUTS, LEDS, Parts. jolo. 80215. rtld's Smallest Fire Alarm sounds int. Send \$10.95—Guaranteed!! man, Springfield, Virginia 22150. VCIES FROM 100 MC O TUNING REQUIRED	ADER S CONSTR dynamic Frost E FREE B design 15217. ETCHEC ucts. F MN 553 PLANS, quotatii CRYSTA 	ERVICE CA UCTION PLAI obattery tes lectronics, Bo DOK About Dig and build you circuit supp ree Catalog. 307. Kits, produc ons. GEL, 1004 L Oscillators a Mark Schne TE roots, trig and more with Manual \$1.85. 38. ITY Switch. E persons or th r uses, Write op, Electronic 8840. TE alphabetic becember, 197 3, N.Y. 11352. atalogs, kits supply Pacs, B T, 220 Single I	NS Autom ter \$1.00, x 12932, F ital Logic a: r own, EE lies, chem Technical ts. Custor 4 Clinton, 874.8800 H ider, Box gonometric highest p Transmiss ilectronic : ings, Perfi for free cs Depart al index tt '3. \$3.00 and comp pox 675, Fa Phase to T	atic dialer telephone \$1.50, Electronic Mousetrap, \$1.50. ort Worth, Texas 76116. and Computers, and how you can W, Box 8204-BA, Pittsburgh, PA icals, solder, specialized prod- Services, Box 687P, Arlington, n engineering. Free literature, Redwood City, CA 94061. (HZ, variable width, instructions 104, Clifton, N.J. 07014. functions, exponentials, loga- orecision on four function calcu- ion Lines Inc., Box 292, Ipswich, switch activated by capacity of ect for burglar alarm. Multitude iterature. No obligation. Andy's ment, 113 Fintrock, Del Rlo, D Popular Electronics. Volume 1 ppd. Portable Power, Box 13, conents. Audio equipment. Elec- r Rockaway, N.Y. /11692. hree Phase simply and economi-
ALPHA/THETA brainwave biofeet tems from \$125; digital proc Box 14168-E, Houston, Texas 770; TRANSFORMERS Power 72 volts CT at 1065 watts, \$25 and \$ Jim Salta, 70 Sheldrake PI., Ne TECO: electronic test equipmen catalog, 15,000 items in stoct 75040. 214-494-2326. OELTA Mark 10B CD Ignition Sys 12 Volt Negative Ground; Fa \$41.95 Postpaid. B.D. Discounts, FREE CATALOG—Tremendous ef Box 4188L, Mountain View, Califo TELEPHONE recording equipment Top quality. Absolutely lowest Viking International, Box 632, N FREE Catalog. Reeds, Tantalums, Chaney, Box 15431, Lakewood, C FIRE COST money and lives!! Wo off at 135°. Uses 117V curre Alarms, Dept. 1P12, 6701 Huntsr	CIRCLE NO. 32 ON RE, dback instruments. Analog sys- ocessing from \$225. BioScan, 21. CT at 720 watts and 71 volts 30 respectively, postage paid. w Rochelle, N.Y. 10804. ent, truly surplus prices, free k. Box 1050W, Garland, Texas stem. Increase Mileage 10-20%. actory Assembled, Warranteed. , POB 602, Glendale, AZ 85311. electronic bargains. American, ornia 94040. t. Starts recorder automatically. wholesale prices. Free details. Vewhall, California 91321. , Transistors, PUTS, LEDS, Parts. jolo. 80215. rtld's Smallest Fire Alarm sounds int. Send \$10.95—Guaranteed!! man, Springfield, Virginia 22150. VCIES FROM 100 MC O TUNING REQUIRED	ADER S CONSTR dynamic Frost E FREE B design 15217. ETCHEC ucts. F MN 553 PLANS, quotatic CRYSTA 	ERVICE CA UCTION PLAI battery tes lectronics, Bo DOK About Dig and build you circuit supp ree Catalog. 107. Kits, produc ons. GEL, 1004 L Oscillators : Mark Schne TE roots, trij and more with Manual \$1.85. 38. ITY Switch. E persons or thr r uses. Write op, Electronic 7840. ITE alphabetic: becember, 197 3, N.Y. 11352. atalogs, kits Supply Pacs, B IT, 220 Single I Xun several ti	NRD NS Autom ter \$1.00, x 12932, F ital Logic a r own, EE lies, chem Technical ts. Custor ts. Custor td. Cinton, 874.8800 H ider, Box gonometric h highest p Transmiss Electronic cs. Departi al index tu 3. \$3.00 and comp ox 675, Fa Phase to T phase to T	atic dialer telephone \$1.50, Electronic Mousetrap, \$1.50. ort Worth, Texas 76116. and Computers, and how you can W, Box 8204-BA, Pittsburgh, PA icals, solder, specialized prod- Services, Box 687P, Arlington, n engineering. Free literature, Redwood City, CA 94061. (HZ, variable width, instructions 1104, Clifton, N.J. 07014. functions, exponentials, loga- orecision on four function calcu- ion Lines Inc., Box 292, Ipswich, switch activated by capacity of ect for burglar alarm. Multitude iterature. No obligation. Andy's ment, 113 Fintrock, Del Rlo, De Popular Electronics. Volume 1 ppd. Portable Power, Box 13, onents. Audio equipment. Elec- r Rockaway, N.Y. 11691. hree Phase simply and economi- e motors simultaneously. Illus-
ALPHA/THETA brainwave biofee tems from \$125; digital pro Box 14168-E, Houston, Texas 770 TRANSFORMERS Power 72 volts CT at 1065 watts, \$25 and \$ Jim Salta, 70 Sheldrake PI., Ne TECO: electronic test equipme catalog, 15,000 items in stock 75040. 214-494-2326. OELTA Mark 10B CD Ignition Sys 12 Volt Negative Ground; Fa \$41.95 Postpaid. B.D. Discounts FREE CATALOG—Tremendous en Box 4188L, Mountain View, Califor TELEPHONE recording equipment Top quality. Absolutely lowest Viking International, Box 632, N FREE Catalog. Reeds, Tantalums, Chaney, Box 15431, Lakelwood, Co FIRE COST money and lives!! Wo off at 135°. Uses 117V curre Alarms, Dept. 1P12, 6701 Huntsr DETECT R.F. FREQUEN USA	CIRCLE NO. 32 ON RE. dback instruments. Analog sys- cessing from \$225. BioScan, 21. CT at 720 watts and 71 volts 30 respectively, postage paid. W Rochelle, N.Y. 10804. ent, truly surplus prices, free k. Box 1050W, Garland, Texas stem. Increase Mileage 10-20%. actory Assembled, Warranteed. , POB 602, Glendale, AZ 85311. electronic bargains. American, prina 94040. t. Starts recorder automatically. wholesale prices. Free details. Vewhall, California 91321. Transistors, PUTS, LEDS, Parts. colo. 80215. rld's Smallest Fire Alarm sounds int. Send \$10.95—Guaranteed!! man, Springfield, Virginia 22150. ICIES FROM 100 MC O TUNING REQUIRED 108 Field Strength Meter has d successfully by operators of mainter equipment of all types	ADER S CONSTR dynamic Frost E FREE B design 15217. ETCHEC ucts. F MN 555 PLANS, quotatin CRYSTA COMPU rithms lators. COMPU rithms lators. COMPU ROXIM moving of othe Gift Sh Texas 7 COMPLE (1954)-C Flushinn FREE c tronic S CONVER cally. 1 trated	ERVICE CA UCTION PLAI battery tes lectronics, Bo DOK About Dig and build you circuit supp ree Catalog. 107. Kits, produc ons. GEL, 1004 L Oscillators : Mark Schne TE roots, trij and more with Manual \$1.85. 38. ITY Switch. E persons or thr r uses. Write op, Electronic 7840. ITE alphabetic: becember, 197 3, N.Y. 11352. atalogs, kits Supply Pacs, B IT, 220 Single I Xun several ti	NRD NS Autom ter \$1.00, x 12932, F ital Logic a r own. EE lies, chem Technical ts. Custor 4 Clinton, 874.8800 H ider, Box gonometric h highest p Transmiss Electronic ings. Perfi for free cs. Departi al index to and comp ox 675, Fa Phase to T Phase to T Phase to T Phase to T Phase to T Stores, Stores, Sto	atic dialer telephone \$1.50, Electronic Mousetrap, \$1.50. ort Worth, Texas 76116. and Computers, and how you can W, Box 8204-BA, Pittsburgh, PA icals, solder, specialized prod- Services, Box 687P, Arlington, n engineering. Free literature, Redwood City, CA 94061. (HZ, variable width, instructions 1104, Clifton, N.J. 07014. functions, exponentials, loga- precision on four function calcu- ion Lines Inc., Box 292, Ipswich, switch activated by capacity of cct for burglar alarm. Multitude iterature. No obligation. Andy's ment, 113 Flintrock, Del Rlo, D Popular Electronics. Volume 1 ppd. Portable Power, Box 13, conents. Audio equipment. Elec- r Rockaway, N.Y. 11691. hree Phase simply and economi- e motors simultaneously. Illus- .00. Norm Montgomery, 1826
ALPHA/THETA brainwave biofee tems from \$125; digital pro Box 14168-E, Houston, Texas 770 TRANSFORMERS Power 72 volts CT at 1065 watts, \$25 and \$ Jim Salta, 70 Sheldrake PI., Ne TECO: electronic test equipme catalog, 15,000 items in stock 75040. 214-494-2326. OELTA Mark 10B CD Ignition Sys 12 Volt Negative Ground; Fa \$41.95 Postpaid. B.D. Discounts FREE CATALOG—Tremendous en Box 4188L, Mountain View, Califo TELEPHONE recording equipment Top quality. Absolutely lowest Viking International, Box 632, N FREE Catalog. Reeds, Tantalums, Chaney, Box 15431, Lakelwood, Co FIRE COST money and lives!! Wo off at 135°. Uses 117V curre Alarms, Dept. 1P12, 6701 Huntsr DETECT R.F. FREQUEN Up-M	CIRCLE NO. 32 ON RE. dback instruments. Analog sys- cessing from \$225. BioScan, 21. CT at 720 watts and 71 volts 30 respectively, postage paid. W Rochelle, N.Y. 10804. ent, truly surplus prices, free k. Box 1050W, Garland, Texas stem. Increase Mileage 10-20%. actory Assembled, Warranteed. , POB 602, Glendale, AZ 85311. electronic bargains. American, prina 94040. t. Starts recorder automatically. wholesale prices. Free details. Vewhall, California 91321. Transistors, PUTS, LEDS, Parts. colo. 80215. rld's Smallest Fire Alarm sounds int. Send \$10.95—Guaranteed!! man, Springfield, Virginia 22150. ICIES FROM 100 MC O TUNING REQUIRED 108 Field Strength Meter has d successfully by operators of mainter equipment of all types	ADER S CONSTR dynamic Frost E FREE B design 15217. ETCHEC ucts. F MN 555 PLANS, quotatic CRYSTA COMPU rithms lators. COMPU rithms lators. COMPU rithms lators. COMPU rithms lators. COMPLE (1954)-C Flushinn FREE C conver cally. 1 trated Shephen	ERVICE CA UCTION PLAI obattery tes lectronics, Bo DOK About Dig and build you circuit supp ree Catalog. 307. Kits, produc ons. GEL, 1004 L Oscillators : O-Mark Schne TE roots, trig and more with Manual \$1.85. 38. ITY Switch. E persons or th rop, Electronii 8840. TE alphabetic: December, 197 5, N.Y. 11352. atalogs, kits supply Pacs, B T, 220 Single I Run several ti wiring instru d Road, Ander	NRD NS Autom ter \$1.00, x 12932, F ital Logic a r own. EE lies, chem Technical ts. Custor 4 Clinton, 874.8800 H ider, Box gonometric h highest p Transmiss Electronic ings. Perfi for free l cs. Departu al index tu '3. \$3.00 and comp ox 675, Fa Phase to T hree phass ctions, \$2; rson, India	atic dialer telephone \$1.50, Electronic Mousetrap, \$1.50. ort Worth, Texas 76116. and Computers, and how you can W, Box 8204-BA, Pittsburgh, PA icals, solder, specialized prod- Services, Box 687P, Arlington, n engineering. Free literature, Redwood City, CA 94061. (HZ, variable width, instructions 1104, Clifton, N.J. 07014. functions, exponentials, loga- precision on four function calcu- ion Lines Inc., Box 292, Ipswich, switch activated by capacity of cct for burglar alarm. Multitude iterature. No obligation. Andy's ment, 113 Flintrock, Del Rlo, D Popular Electronics. Volume 1 ppd. Portable Power, Box 13, conents. Audio equipment. Elec- r Rockaway, N.Y. 11691. hree Phase simply and economi- e motors simultaneously. Illus- .00. Norm Montgomery, 1826
ALPHA/THETA brainwave biofee tems from \$125; digital pro Box 14168-E, Houston, Texas 770 TRANSFORMERS Power 72 volts CT at 1065 watts, \$25 and \$ Jim Salta, 70 Sheldrake PI., Ne TECO: electronic test equipme catalog, 15,000 items in stock 75040. 214-494-2326. OELTA Mark 10B CD Ignition Sys 2 Volt Negative Ground; Fa \$41.95 Postpaid. B.D. Discounts FREE CATALOG—Tremendous e Box 4188L, Mountain View, Califo TELEPHONE recording equipment Top quality. Absolutely lowest Viking International, Box 632, N FREE Catalog. Reeds, Tantalums, Chaney, Box 15431, Lakewood, Co FIRE COST money and lives!! Wo off at 135°. Uses 117V curre Alarms, Dept. 1P12, 6701 Huntsr DETECT R.F. FREQUEN Up—N	CIRCLE NO. 32 ON RE. dback instruments. Analog sys- cessing from \$225. BioScan, 21. CT at 720 watts and 71 volts 30 respectively, postage paid. W Rochelle, N.Y. 10804. ent, truly surplus prices, free k. Box 1050W, Garland, Texas stem. Increase Mileage 10-20%. actory Assembled, Warranteed. , POB 602, Glendale, AZ 85311. electronic bargains. American, prina 94040. t. Starts recorder automatically. wholesale prices. Free details. Vewhall, California 91321. Transistors, PUTS, LEDS, Parts. colo. 80215. rld's Smallest Fire Alarm sounds int. Send \$10.95—Guaranteed!! man, Springfield, Virginia 22150. ICIES FROM 100 MC O TUNING REQUIRED 108 Field Strength Meter has d successfully by operators of mainter equipment of all types	ADER S CONSTR dynamic Frost E FREE B design 15217. ETCHEO ucts. F MN 553 PLANS, quotatin CRYSTA COMPUT rithms lators. MA 015 PROXIM moving of othe Gift ST Fueshing FREE C CONVER CANVER CONVE	ERVICE CA UCTION PLAI obattery tes lectronics, Bo DOK About Dig and build you circuit supp ree Catalog. 307. Kits, produc ons. GEL, 1004 L Oscillators (1) -Mark Schne TE roots, trig and more with Manual \$1.85. 38. ITY Switch. E persons or the r uses. Write op, Electronic 8840. TE alphabetic: becember, 197 3, N.Y. 11352. atalogs, kits Supply Pacs, B T,220 Single Run several t wiring instru d Road, Ander ALE catalog	NS Autom ter \$1.00, x 12932, F ital Logic a: r own, EE lies, chem Technical ts. Custor 4 Clinton, 874.8800 F ider, Box gonometric highest p Transmiss lectronic ings. Perfe for free cs Departi al index to 3, \$3.00 and comp ox 675, Fa Phase to T hree phase ctions, \$2 son, India electronic	atic dialer telephone \$1.50, Electronic Mousetrap, \$1.50. ort Worth, Texas 76116. and Computers, and how you can W, Box 8204-BA, Pittsburgh, PA icals, solder, specialized prod- Services, Box 687P, Arlington, n engineering. Free literature, Redwood City, CA 94061. (HZ, variable width, instructions 1104, Clifton, N.J. 07014. functions, exponentials, loga- precision on four function calcu- ion Lines Inc., Box 292, Ipswich, switch activated by capacity of cct for burglar alarm. Multitude iterature. No obligation. Andy's ment, 113 Flintrock, Del Rlo, D Popular Electronics. Volume 1 ppd. Portable Power, Box 13, conents. Audio equipment. Elec- r Rockaway, N.Y. 11691. hree Phase simultaneously. Illus- 00. Norm Montgomery, 1826 na 46011.
ALPHA/THETA brainwave biofeet tems from \$125; digital pro Box 14168-E, Houston, Texas 770 TRANSFORMERS Power 72 volts GT at 1065 watts, \$25 and \$ Jim Salta, 70 Sheldrake PI., Ne TEC0: electronic test equipme catalog, 15,000 items in stoct 75040. 214-494-2326. OELTA Mark 10B CD Ignition Sys 2 Volt Negative Ground; Fa \$41.95 Postpaid. B.D. Discounts FREE CATALOG—Tremendous en Box 4188L, Mountain View, Califo TELEPHONE recording equipment Top quality. Absolutely lowest Viking International, Box 632, N FREE Catalog. Reeds, Tantalums, Chaney, Box 15431, Lakewood, C FIRE COST money and lives!! Wo off at 135°. Uses 117V curre Alarms, Dept. 1P12, 6701 Huntsr DETECT R.F. FREQUEN Cor sever	CIRCLE NO. 32 ON RE. dback instruments. Analog sys- cessing from \$225. BioScan, 21. CT at 720 watts and 71 volts 30 respectively, postage paid. We Rochelle, N.Y. 10804. ent, truly surplus prices, free k. Box 1050W, Garland, Texas stem. Increase Mileage 10-20%. actory Assembled, Warranteed. , POB 602, Glendale, AZ 85311. electronic bargains. American, brnia 94040. t. Starts recorder automatically. wholesale prices. Free details. Vewhall, California 91321. Transistors, PUTS, LEDS, Parts. bolo. 80215. rld's Smallest Fire Alarm sounds nt. Send \$10.95—Guaranteed!! man, Springfield, Virginia 22150. ICLES FROM 100 MC O TUNING REQUIRED 108 Field Strength Meter has rd successfully by operators of mainter equipment of all types I years. and successfully by operators of mainter equipment of all types I years. I years. Homed FCC specs. for 'ra- red's including shipping. dents add 4% sales tax.	ADER S CONSTR dynamic Frost E FREE B design 15217. ETCHEC ucts. F MN 553 PLANS, quotatic CRYSTA \$5.00 COMPU' rithms lators. MA 019 PROXIM moving of othe Gift Sh Texas 7 COMPLE (1954)-L Flushinj FREE c clipsit trated Shephen WHOLES Electro ELECTR	ERVICE CA UCTION PLAI battery tes lectronics, Bo. 00K About Dig and build you circuit supp ree Catalog. 107. Kits, produc ons. GEL, 1004 L Oscillators : -Mark Schne TE roots, trij and more witt Manual \$1.85. 38. ITY Switch. E persons or thr r uses. Write op, Electronic 8840. ITE alphabetic: becember, 197 g, N.Y. 11352. atalogs, kits Supply Pacs, B IT, 220 Single I Run several ti wiring instru d Road, Anded ALE catalog bill Parts wite	NRD NS Autom ter \$1.00, x 12932, F ital Logic a r own, EE lies, chem Technical ts. Custor ts. Custor td. Cinton, 874.8800 H ider, Box gonometric h highest p Transmiss Electronic cs. Departi al index tu 3. \$3.00 and comp ox 675, Fa Phase to T Phase to T Phase to T Phase to T Phase to T Phase to T Phase to T holesale. F	atic dialer telephone \$1.50, Electronic Mousetrap, \$1.50. ort Worth, Texas 76116. and Computers, and how you can W, Box 8204-BA, Pittsburgh, PA icals, solder, specialized prod- Services, Box 687P, Arlington, n engineering. Free literature, Redwood City, CA 94061. (HZ, variable width, instructions 1104, Clifton, N.J. 07014. functions, exponentials, loga- orecision on four function calcu- ion Lines Inc., Box 292, Ipswich, switch activated by capacity of ect for burglar alarm. Multitude iterature. No obligation. Andy's ment, 113 Fintrock, Del Rlo, De Popular Electronics. Volume 1 ppd. Portable Power, Box 13, onents. Audio equipment. Elec- r Rockaway, N.Y. 11691. hree Phase simply and economi- e motors simultaneously. Illus- .00. Norm Montgomery, 1826 na 46011. c components-25¢. National ong Beach, Calif. 90815. ree catalog. Donlyn Electronics
ALPHA/THETA brainwave biofee tems from \$125; digital pro Box 14168-E, Houston, Texas 770 TRANSFORMERS Power 72 volts CT at 1065 watts, \$25 and \$ Jim Salta, 70 Sheldrake PI., Ne TEC0: electronic test equipme catalog, 15,000 items in stock 75040. 214-494-2326. OELTA Mark 10B CD Ignition Sys 12 Volt Negative Ground; Fa \$41.95 Postpaid. B.D. Discounts FREE CATALOG—Tremendous e Box 4188L, Mountain View, Califo TELEPHONE recording equipment Top quality. Absolutely lowest Viking International, Box 632, N FREE Catalog. Reeds, Tantalums, Chaney, Box 15431, Lakewood, C FIRE COST money and lives!! Wo off at 135°. Uses 117V curre Alarms, Dept. 1P12, 6701 Huntsr DETECT R.F. FREQUEN Up—N	CIRCLE NO. 32 ON RE. dback instruments. Analog sys- cessing from \$225. BioScan, 21. CT at 720 watts and 71 volts 30 respectively, postage paid. We Rochelle, N.Y. 10804. ent, truly surplus prices, free k. Box 1050W, Garland, Texas stem. Increase Mileage 10-20%. actory Assembled, Warranteed. , POB 602, Glendale, AZ 85311. electronic bargains. American, brnia 94040. t. Starts recorder automatically. wholesale prices. Free details. Vewhall, California 91321. Transistors, PUTS, LEDS, Parts. bolo. 80215. rld's Smallest Fire Alarm sounds nt. Send \$10.95—Guaranteed!! man, Springfield, Virginia 22150. ICLES FROM 100 MC O TUNING REQUIRED 108 Field Strength Meter has rd successfully by operators of mainter equipment of all types I years. and successfully by operators of mainter equipment of all types I years. I years. Homed FCC specs. for 'ra- red's including shipping. dents add 4% sales tax.	ADER S CONSTR dynamic Frost E FREE B design 15217. ETCHEC ucts. F MN 553 PLANS, quotatic CRYSTA \$5.00 COMPU' rithms lators. MA 019 PROXIM moving of othe Gift Sh Texas 7 COMPLE (1954)-L Flushinj FREE c clipsit trated Shephen WHOLES Electro ELECTR	ERVICE CA UCTION PLAI obattery tes lectronics, Boi OOK About Dig and build you in circuit supp ree Catalog. 307. Kits, produc ons. GEL, 1004 L Oscillators a —Mark Schne TE roots, trig and more with Manual \$1.85. 38. ITY Switch. E persons or the r uses. Write op, Electronic 8840. TE alphabetic: becember, 197 3, N.Y. 11352. atalogs, kits Supply Pacs, B T,220 Single Run several t wiring instru d Road, Ander ALE catalog nic Supply, Bo	NS Autom ter \$1.00, x 12932, F ital Logic a r own, EE lies, chem Technical ts. Custor ts. Custor t Clinton, 874.8800 H ider, Box gonometric h highest p Transmiss Electronic ings, Perfu for free cs Departu al index tu 3. \$3.00 and comp ox 675, Fa Phase to T hree phass ctions, \$2 rson, India electronic x 15015, L holesale. F	atic dialer telephone \$1.50, Electronic Mousetrap, \$1.50. ort Worth, Texas 76116. and Computers, and how you can W, Box 8204-BA, Pittsburgh, PA icals, solder, specialized prod- Services, Box 687P, Arlington, n engineering. Free literature, Redwood City, CA 94061. (HZ, variable width, instructions 1104, Clifton, N.J. 07014. functions, exponentials, loga- orecision on four function calcu- ion Lines Inc., Box 292, Ipswich, switch activated by capacity of ect for burglar alarm. Multitude iterature. No obligation. Andy's ment, 113 Fintrock, Del Rlo, De Popular Electronics. Volume 1 ppd. Portable Power, Box 13, onents. Audio equipment. Elec- r Rockaway, N.Y. 11691. hree Phase simply and economi- e motors simultaneously. Illus- .00. Norm Montgomery, 1826 na 46011. c components-25¢. National ong Beach, Calif. 90815. ree catalog. Donlyn Electronics
ALPHA/THETA brainwave biofeet tems from \$125; digital pro Box 14168-E, Houston, Texas 770 TRANSFORMERS Power 72 volts CT at 1065 watts, \$25 and \$ Jim Salta, 70 Sheldrake PI., Ne TEC0: electronic test equipme catalog, 15,000 items in stoct 75040. 214-494-2326. OELTA Mark 10B CD Ignition Sys 12 Volt Negative Ground; Fa \$41.95 Postpaid. B.D. Discounts FREE CATALOG—Tremendous en Box 4188L, Mountain View, Califo TELEPHONE recording equipment Top quality. Absolutely lowest Viking International, Box 632, N FREE Catalog. Reeds, Tantalums, Chaney, Box 15431, Lakewood, C FIRE COST money and lives!! Wo off at 135°. Uses 117V curre Alarms, Dept. 1P12, 6701 Huntsr DETECT R.F. FREQUEN USE 10 State 10	CIRCLE NO. 32 ON RE. dback instruments. Analog sys- cessing from \$225. BioScan, 21. CT at 720 watts and 71 volts 30 respectively, postage paid. We Rochelle, N.Y. 10804. ent, truly surplus prices, free k. Box 1050W, Garland, Texas stem. Increase Mileage 10-20%. actory Assembled, Warranteed. , POB 602, Glendale, AZ 85311. electronic bargains. American, brnia 94040. t. Starts recorder automatically. wholesale prices. Free details. Vewhall, California 91321. Transistors, PUTS, LEDS, Parts. bolo. 80215. rld's Smallest Fire Alarm sounds nt. Send \$10.95—Guaranteed!! man, Springfield, Virginia 22150. ICLES FROM 100 MC O TUNING REQUIRED 108 Field Strength Meter has rd successfully by operators of mainter equipment of all types I years. and successfully by operators of mainter equipment of all types I years. I years. Homed FCC specs. for 'ra- red's including shipping. dents add 4% sales tax.	ADER S CONSTR dynamic Frost E FREE B design 15217. ETCHEC ucts. F MN 553 PLANS, quotatic CRYSTA \$5.00 COMPU' rithms lators. MA 019 PROXIM moving of othe Gift Sh Texas 7 COMPLE (1954)-L Flushinj FREE c clipsit trated Shephen WHOLES Electro ELECTR	ERVICE CA UCTION PLAI battery tes lectronics, Bo. 00K About Dig and build you circuit supp ree Catalog. 107. Kits, produc ons. GEL, 1004 L Oscillators : -Mark Schne TE roots, trij and more with Manual \$1.85. 38. ITY Switch. E persons or thr r uses. Write op, Electronic 8840. ITE alphabetic: becember, 197 g, N.Y. 11352. atalogs, kits Supply Pacs, B IT, 220 Single I Run several ti wiring instru d Road, Anded ALE catalog bill Parts wi	NS Autom ter \$1.00, x 12932, F ital Logic a r own, EE lies, chem Technical ts. Custor ts. Custor t Clinton, 874.8800 H ider, Box gonometric h highest p Transmiss Electronic ings, Perfu for free cs Departu al index tu 3. \$3.00 and comp ox 675, Fa Phase to T hree phass ctions, \$2 rson, India electronic x 15015, L holesale. F	atic dialer telephone \$1.50, Electronic Mousetrap, \$1.50. ort Worth, Texas 76116. and Computers, and how you can W, Box 8204-BA, Pittsburgh, PA icals, solder, specialized prod- Services, Box 687P, Arlington, n engineering. Free literature, Redwood City, CA 94061. (HZ, variable width, instructions 1104, Clifton, N.J. 07014. functions, exponentials, loga- orecision on four function calcu- ion Lines Inc., Box 292, Ipswich, switch activated by capacity of ect for burglar alarm. Multitude iterature. No obligation. Andy's ment, 113 Fintrock, Del Rlo, De Popular Electronics. Volume 1 ppd. Portable Power, Box 13, onents. Audio equipment. Elec- r Rockaway, N.Y. 11691. hree Phase simply and economi- e motors simultaneously. Illus- .00. Norm Montgomery, 1826 na 46011. c components-25¢. National ong Beach, Calif. 90815. ree catalog. Donlyn Electronics



PLANS AND KITS

ANTIGRAVITY DEVICE. Brochure rushed free. AGD, Box 3062-ZD, Bartlesville, Oklahoma 74003.



Why does every major College, University, Technical School, Research & Development Center buy from us? Because we have the highest quality and lowest prices. Free Catalog. SWTPC, Box H32040, San Antonio, Tex. 78284.

ELECTRONIC KITS: A new free service is now being offered by "Land Kits." It consists of a comprehensive catalog of over two hundred kits and an updating service to bring new kits to its readers as they become available to the market. Each kit has been researched to bring the beginner or the engineer the best choice available. Send for your FREE catalog. Write to: Land Kits, 9R Franklin St., Lynn, Mass. 01902.

BUILD A "MINI-PUTER"—Smaller than a pack of cigarettes, perfect gift for the person that has everything! LED's flicker as they "compute" random yes or no answer. Kit includes: wire, solder—1 ea. G-10 fiberglass etched and drilled board, I.C., UJT, 9V battery, battery clip. CUSTOM MOLDED CASE—2 ea. LED's, capacitors, push button switches (enclosed)—5 ca. 5% resistors. EASY ILLUSTRATED INSTRUCTIONS. \$7.95 Postpaid. MONEY BACK GUARANTEE. The Electric Farm, R.F.D. 1, Anna, Illinois 62906.

AMAZINGLY handy PURSE-LITE. Fits (housands of purses, Plans \$1.00. Al, 18711 Saticoy, Reseda, California 91335.

FIBER optics, catalogue and sample kit, 50¢. Catalogue contains unusual kits, light sources, displays: Lux Line, P.O. Box 211, Melrose, Massachusetts 02176.

"20 DISTANCE Crystal Set Plans" Handbook—50¢. Catalog 25¢, refundable. Laboratories, 1477-L, Garden Grove, California 92642.

HI-FI Computer Control plans, Automatic shut off if unattended. Remote Control/Readout. Send \$2.00. N.O.V.A. Corporation, Box 2121, Canogs Park, Calif. 91306.



Convert your transistor portable TV to project a giant 5'x6' PICTURE onto wall, sheet. or serven for under \$10.00. • Use with any transistor portable, up to 15' picture tuile • Assemble in one evening, no experience necessary. • Removable in seconds for normal TV viewing. Kit contains detailed plans, complete inst, and precision Lens system ., You supply wood and common mirror. Guaranteed to work or money refunded.

Complete kit \$12.95 Postage including lens Paid THE MACROCOMA CO., Dept. PED-12 WASHINGTON CROSSING, PENNA. 18977 SIMPLE Instructions: Tool Speed Control—Drill reversing switch—Light Dimmer—\$1.50 each—12Vdc to 115Vac converter —\$3.00. DanRan, Box D, Reno, Nevada 89506.

ELECTRICAL SUPPLIES AND EQUIPMENT

PLATING Equipment. Portable Platers, Supplies and "Know-How." Build your own tanks for nickel, chrome, etc. Easy-toinstall PVC liners. Rectifier components—all sizes. Schematics, parts lists, formulas, operating instructions for all plating. Guaranteed to save you 25%-75%. Some good units for sale. Write for details. Platers Service Company, 1511-PE Esperanza, Los Angeles. Calif, 90023.

WANTED

QUICKSILVER, Platinum, Silver, Gold, Ores Analyzed. Free Circular. Mercury Terminal, Norwood, Mass. 02062.

HIGH FIDELITY

DIAMOND NEEDLES and Stereo Cartridges at Discount prices for Shure, Pickering, Stanton, Empire, Grado and ADC. Send for free catalog. All merchandise brond new and factory sealed. LYLE CARTRIDGES, Dept. P, Box 69, Kensington Station, Brooklyn, New York 11218.

STEREO SPECTRUM, the money saver for hifi buyers, write us, Box 1818, Miami Beach, Florida 33139.

SAVE 50%. Build your own speaker systems featuring Norelco, Eminence and CTS. Famous brands from world's largest speaker factories at lowest wholesale prices. Write for 176 page catalog for speakers and electronic accessories. McGee Radio Company, 1901 McGee Street, Kansas City, Missouri 64108.

SACRIFICE Prices for Electronic Component Systems. Send for catalog. 25¢ Postage. RLH Electronics, Box 8908, Shreveport, LA 71108.

TUBES

RADIO & T.V. Tubes—36¢ each. Send for free Catalog. Cornell, 4213 University, San Dicgo, Calif. 92105.

RECEIVING & INDUSTRIAL TUBES, TRANSISTORS. All Brands— Biggest Discounts, Technicians, Hobbyists, Experimenters—Request FREE Giant Catalog and SAVE! ZALYTRON, 469 Jericho Turnpike, Mineola, N.Y. 11501.

TUBES "Oldies", latest. Lists free. Steinmetz, 7519 Maplewood, Hammond, Indiana 46324.

SAVE money on parts and transmitting-receiving tubes, foreigndomostic. Send 25c for giant catalog. Refunded first order. United Radio Company, 56-P Perry Street, Newark, N.J. 07105.

TUBES receiving, factory boxed, low prices, free price list. Transleteronic, Inc., 1306 40th Streei, Brooklyn, N.Y. 11218A, Telephone: 212-633-2800.


TUBES, ANTIQUE-Send list. P.O. Box 5570, Compton, Calif. 90224.

BOOKS

FREE catalog aviation/electronic/space books. Aero Publishers, 329PE Aviation Road, Fallbrook, California 92028.

FREE book prophet Elijah coming before Christ, Wonderful bible evidence. Megiddo Mission, Dept. 64, 481 Thurston Rd., Rochester, N.Y. 14619.





GOVERNMENT SURPLUS

GOVERNMENT Surplus. How and Where to Buy in Your Area. Send \$2.00. Surplus Information, Headquarters Bidg., Box 30177-PE, Washington, D.C. 20014.

ELECTRONIC Equipment and Parts. Big 36 page Free Catalog. Send for your copy today! Fair Radio Sales, Box 1105-P, Lima, Ohio 45802.

JEEPS, TRUCKS, Cars From \$31.50 . . . Airplanes, Typewriters, Clothing, Multimeters, Transceivers, Oscilloscopes, Photographic Electronics Equipment . . 100,000 Surplus Bid Bargains Direct From Government Nationwide Typically Low as 2¢ on Dollar! Complete Sales Directory and Surplus Catalog \$1.00 (Deductible First \$10 Order From Included Catalog). U.S. Surplus Disposal, 2200 Fuller 6018-PEL, Ann Arbor, Michigan 48105.

MANUALS for Govt Surplus radios, test sets, scopes. List 50¢ (coin). Books, 7218 Roanne Drive, Washington, D.C. 20021.

TAPE AND RECORDERS

RENT 4-Track open reel tapes—all major labels—3,000 different —free brochure. Stereo-Parti, 55 St. James Drive, Santa Rosa, Ca. 95401.



1930-1962 Radio Programs. Reels, \$1.00 hour! Cassettes, \$2.00 hour! Send \$1.00 fwr mammoth catalog . . . with hour samples, \$2.00. AM Treasures, Box 192F, Babylon N.Y. 11702.

SCOTCH TAPES. Discounts! Catalog 10¢. Tower, Box 33098, District Heights, Md. 20028.

PERSONALS

MAKE FRIENDS WORLDWIDE through international correspondence. Illustrated brochure free. Hermes, Berlin 11, Germany.

BUGGED???... Electronic Detector locates hidden transmitters. Literature 25¢. Security Devices, Box 671, Westwood, New Jersey 07675.

INVENTIONS WANTED

CASH-ROYALTIES for patented, unpatented inventions. Global Marketing Service, 2420-P 77th, Oakland, California 94605.

FREE "Directory of 500 Corporations Seeking New Products." For information regarding development, sale, licensing of your patented 'unpatented invention. Write: Raymond Lee Organization, 230-GR Park Avenue, New York City 10017.

PATENT Searches including Maximum speed, full airmail report and closest patent copies. Quality searches expertly administered. Complete secrecy guaranteed. Free Invention Protection forms and "Patent Information," Write Dept. 9, Washington Patent Office Search Bureau, Benjamin Franklin Substation, P.O. Box 7167, Washington, D.C. 20044.

INVENTORS: Protect your ideas! Free "Recommended Procedure". Washington Inventors Service, 4227 Washington Building, Washington, D.C. 20005.

FREE PAMPHLET: "Tips on Safeguarding Your Invention." Write: United States Inventors Service Company, 708-T Carry Building, Washington, D.C. 20005.

INVENTORS! Either we will sell your Invention before you or anyone else does, or we will pay you a cash bonus. Get Free Invention Evaluation and information: Write Gilbert Adams Organization, Invention Brokerage, Dept. 20, 81 Wall St., New York, NY 10005.

INSTRUCTION

LEARN ELECTRONIC ORGAN SERVICING at home all makes including transistor. Experimental kit—trouble-shooting. Accredited NHSC, Free Booklet. NILES BRYANT SCHOOL, 3631 Stockton, Dept. A, Sacramento, Calif. 95820.

LEARN WHILE ASLEEP, Hypnotize! Strange catalog free. Autosuggestion, Box 24-ZD, Olympia, Washington 98501.

DEGREE IN ELECTRONICS through correspondence instruction. G.I. Bill approved. Free catalog. Grantham, 2000 Stoner Avenue, Los Angeles, California %0025.

INTENSIVE 5 week course for Broadcast Engineers. F.C.C. First Class license. Radio Engineering Incorporated, 52 S. Palm Ave., Sarasota, Florida 33577.

SHORTCUTS To Success! Highly Effective, Profitable Short Courses. (75 Choices), Study At Home, Diploma Awarded, Our 27th Year, Free Literature, CIEE-D, Box 10634, Jackson, Miss, 39209.

TAPE RECORDING COURSE: Taught by studio engineers. Free Information. NNA, Box 721R, Rye, New York 10580.

ACADEMIC DIMENSIONAL SLIDE RULE. Slide rule for physics equations used by engineers and scientists. Also a great aid to students. Send \$6.50 to P. O. Box 140, Pennsauken, N.J. 08110.

FIRST, Second, Radar, Third; \$5.00. ERH, Dept-3R, Box-19A56, Ahoskie, N. Carolina 27910.

POPULAR ELECTRONICS Including Electronics World



DEGREE Program in Electronics Engineering. Our 27th Year! Free Literature. Cook's Institute, Dept. 13, Box 10634, Jackson, Miss. 39209.

ELECTRONICS Genius? Know your electronics I.Q. Self scoring exams rushed. \$3.00 Omicron, Dept. 101B, Box 10219, Albuquerque, New Mexico 87114.

> DIGITAL: THEORY, DESIGN, CONSTRUCTION LOGIC NEWSLETTER SAMPLE COPY \$ 1.00 LOGIC NEWSLETTER POB 252 WALDWICK, N.J. 07463

SCORE high on F.C.C. Exams . . . Over 300 questions and answers. Covers 3rd, 2nd, 1st and even Radar. Third and Second Test, \$14.50; First Class Test, \$15.00. All tests, \$26.50. R.E.I., Inc, Box 806, Sarasota, Fla. 33577.

WE Buy used and new correspondence courses on any subject regardless of length, date or original cost. Also unpublished courses, "how to do it" brochures, etc. What do you have? Write to Motivation, Dept. L-10, 2210 W. 34th, Houston, Texas 77018.

BUSINESS OPPORTUNITIES

I MADE \$40,000.00 Year by Mailorder! Helped others make money! Start with \$15.00-Free Proof. Torrey, Box 318-N, Ypsilanti, Michigan 48197.

FREE CATALOGS. Repair air conditioning, refrigeration. Tools, supplies, full instructions. Doolin. 2016 Canton, Dalias, Texas 75201,

MAILORDER MILLIONAIRE helps beginners make \$500 weekly. Free report reveals secret plan! Executive (1K12), 333 North Michigan, Chicago 60601.

PIAND TUNING LEARNED QUICKLY AT HOME! Tremendous field! Musical knowledge unnecessary. GI approved. Information free. Empire School, Box 327, Miami 33145.

FREE SECRET BOOK "2042 Unique, Proven Enterprises." Beat inflation with fabulous, successful "Little Knowns." Work home! Haylings-B4, Carlsbad, Calif. 92008.

\$2000.00 MONTHLY selling information by mail. Ropchan, Box 5341X, Sherman Oaks, Calif. 91413.

SILVER RECOVERY Dealers WANTED!—Earn \$24,000.00 by second year!—No Investment!—No Risk!—Equipment Provided!—Our manual "How To Start and Operate Your Own Silver Recovery Business" gives complete details!—Manual only \$9.95—Limited Offer!—Creative Products, 8415 Lofland, Dept. PE-123, Houston, Texas 77055.



Investment unnecessary, knowledge not required, sales handled by professionals. Postcard brings facts about this unusual opportunity. Write today! Barta-DZ, Box 248, Walnut Creek, CA 94597.



START SMALL, highly profitable electronic production in your basement. Investment, knowledge unnecessary. Postcard brings facts. Barta-CZ, Box 248, Walnut Creek, California 94597.

REPAIRS AND SERVICES

SPEAKER Repairs Altec, EV, EMI, etc. ALTEC Diaphragm in stock. AST, 281 Church St., New York, N.Y. 10013.

MOVIE FILMS

8MM-SUPER 8-16MM MOVIES! Biggest Selection! Lowest Prices! Free Catalog! Cinema Eight, Box PE, Chester, Connecticut 06412.

PLASTICS

CASTOLITE pours like water, hardens like glass without heat. Crystal clear, colors. Embed flowers, seashells, momentos, anything. Make fine gifts. Form flexible molds over any pattern, size. Reproduce your own designs in plastics, candle wax, metal, plaster, cement. Profitable. Illustrated Ma.ual and Catalog Only \$1.00. CASTOLITE, Dept. 73P/PE, Woodstock, III. 60098.

RUBBER STAMPS

RUBBER address stamps. Free catalog. 45 typé styles. Jackson's, Box 443G, Franklin Park, III. 60131.

DO-IT-YOURSELF

DIFFERENT, Unusual gadgets employing numeric readouts: IC Plans Catalog, free. GBS, Box 100F, Green Batk, West Virginia 24944.

١

CORRER CLAD CIRCUIT CARD MATERIAL



Make your own circuits with this card shi We have libragias, apoxy G-10, cloth apo are in third mass of 1/37" 1/16" and 3 1/32"-shick or th 1/16"-thick (Stat finanu-rh Dow. Clad 10-25 -Copi 5-8 **Cl**-4 -

6+12		1 00	.80	,70		1.20	1.00	.75
12x12		1.60	140	1.25			1.75	
12118		2.30	2.10	1.80		2 76	2.45	2.00
	Prices	quosed	are PE	R UNI7	price	for de	e-grate	neup bi
wey.								
A	6033		A.RE	0.00%	VER	TER	TURF	

his tube, an app

. . . 57.56 olts D C . \$27.50 12

% \$47.50

GIANT 2%" NUMERAL



å i Ibs. C/C With Case

ULTRA LOW COST DIGITAL CLOCK

- accuracy, teco nonth in 12 ai
- BCD E Hos .
- b \$47.53
- п



ð

CIRCLE NO. 2 ON READER SERVICE CARD

one of 8 & P's m rtems, now revised drilled be-

er so display

nd general

Like-new attembly from the 1.8 M. Co containe the followin 150-Wett transistors, I picks, IBJ .1Ω SW m 12V, 20 Amp circuit I = 18-chm 10-Watt i

16-phm 10-Watt Watt reenstor, p, (2) 16-pin P.C. tors for regular 30 mild, 15V de separator is ad. All in a more opis as if it could

10.16

np cin 10-W

al OCU's and ber is greated

746. . 58.25 . 59.25 \$10.25 . 59.25

\$14.50

ring: 161

\$7.5

\$20.00/3

51 00 ee \$1.00 ee \$1.50 ee

JETCO, Dept. CPE, Box 26669, El Paso, Texas 79926.

TREASURE FINDER locates buried gold, silver, coins, treasures. 6 powerful models, \$19.95 up, Instant financing available. Write

or call for free catalog. Phone (713) 682-2728 day or night.

Dealer inquiries invited. Relco, Dept. A-33, Box 10839, Houston,

FREE FACT-FILLED CATALOG. World's largest line of metal detectors. Models as low as \$49.50 and up. Two year Guarantee. Three factory locations, U.S. and Canada, plus over 1.000

dealers and 35 Service Centers from coast to coast. No finer

instruments made at any price. Budget terms. Write: White's Electronics, Inc., Rm# 391, 1011 Pleasant Valley Road,

DECADE COUNTING UNITS WITH READOUTS

peeds to 33 Mag

1.8.M. POWER SUPPLY REGULATOR PARTS

sinks, 12V, = 16

HEWLETT PACKARD SOLID STATE e festatio L.F.D. a 6 8



AIRCRAFT AUTO BOAT QUARTZ CRYSTAL CHRONOMETER

1000 11

- 2% -

Send 2%" ins ..E.D. drupley pencil point ch as a The c , or in , The runnic result ry gre tole becou der this fine , or just to h me of super-

\$09.50 \$99.50

New Style AUTO/BOAT/PLANE QUARTZ CRYSTAL CHRONOMETER

As you can see from the Rustration, we have provided endowing for our most possive Nit, the ARIES AR-720X Datest Crystal Chronometer, This enclosure mountaid in many convenient variations, Lai, over or the databased, over the canter drive tumbel, at under th show the wandwated. 8.2

Sped in an order and get on our special oustom-cust Mailing List. CATALOG: Check reader's card or write

ALL ITEMS (WHERE WEIGHT IS NOT SPECIFIED) POSTAGE PAID IN THE U.S.A. 60 CHARGES WELCOMEL rype to 617 531-5724 or 617 532-2323 = Manapraharge, \$10.00 minimum, No Proce In Orange Bank American - Martercharge, etc., C.O.D. y please. B.&F., ENTERPRISES Mass. 01960 Phone (617) 531-5774 119 Foster Streat Peebody, Mass. 01960

TREASURE FINDERS FREE-Valuable Treasure Finder catalog sent by return mail. Find Coins, Rings, Gold, Silver, Metals, Relics, Write today.

Texas 77018.

SPORTS ACTION FILMS

STILL TIME TO CHRISTMAS SHOP BY MAIL-Order 1972 World Series; '73 Super Bowl; Ali-Frazer; '73 All Star Baseball; Demo Derby: and Harlem G'obetrotters-in eye popping Eastman Color. \$14.95 each PPD (B&W, \$7.95 each)—each a separate 200 foot reel in Super 8 or Standard 8mm. Need more information? Write for 24-page gift catalog, 25¢! SPORTLITE FILMS, Dept. Elect, Box 500, Speedway, Indiana 46224.

HYPNOTISM

SLEEP learning, Hypnotic method, 92% effective. Details free. ASR Foundation, Box 7566EG, Fort Lauderdale, Florida 33304.

FREE Hypnotism. Self-Hypnosis. Sleep Learning Catalog! Drawer H400, Ruidoso, New Mexico 88345.

AMAZING self-hypnosis record releases fantastic mental power. Instant results! Free trial. Write: Forum (AA12), 333 North Michigan, Chicago 60601.

EMPLOYMENT OPPORTUNITIES

ELECTRONICS/AVIONICS EMPLOYMENT OPPORTUNITIES. Report on jobs now open. Details FREE. Aviation Employment Information Service, Box 240E, Northport, New York 11768.

REAL ESTATE

FREE . . . BIG . . . 264-PAGE CATALOG! Describes and pictures hundreds of farms, ranches, town and country homes, businesses coast to coast! Specify type property and location preferred. UNITED FARM AGENCY, 612-EP West 47th St., Kansas City, Mo. 64112.

Sweet Home, Oregon 97386. FIND BURIED TREASURE eight transistorized models \$19.95 to \$119.95, modular interchangeable heads, full view motors, FREE Catalog, Solidtronics Corporation-PE 39, Tennent, N.J. 07763.

INSTRUMENTS MUSICAL

30% DISCOUNT name brand musical instruments. Free Catalog. Freeport Music, 455N, Route 110, Melville, N.Y. 11746.

WHOLESALE! Professional Guitars, PA Systems, Altec Speakers, 240W RMS Amplifiers. Free Catalog, Carvin, Escondido, Calif. 92028.

EMPLOYMENT INFORMATION

EXCITING Overseas jobs. Directory \$1.00. Research Associates, Box 889-E, Belmont, California 94002.



MORE BARGAINS IN SURPLUS ELECTRO OPTICS from 8 & F ENTERPRISES

3

two

GIANT NIXIE TUBES AL PHANIMEPIC

4DeJ . 67.50

elable, Je proje

intin Man

16" de s F 5 6 14

LOW COST/HIGH OWAL ITY COPY LENSES

Len leng

conjugates. Manufactured LCEO 2 Both lanses for \$13.50 Turn(2) of each twee for \$25.00

POWER RESISTOR ASSORTMENT

We are about

12

74196

1441

17485)

910 K 910 LK 911 LK

Sh.Wt. 20 lb 3 for \$20.00 6 for \$52.00

88 00

nalite Sh CC

.....

non-

ncu

ap or de

1 to zero, count up for d for any number greater 4 m the thumberhed preter invito: raquel to, or leas then num 8 7400-7475-7447 Counter 1K 7400-7475-7447 Counter 1K 74192-7475-7447 Counter K 74192-7475-7447 Counter K 74192-7475-7447.

We h purchas tory el



not mit



Popular Electronics

INCLUDING Electronics World

DECEMBER 1973

ADVERTISERS INDEX

READER

	RVICE NO.	ADVERTISER	PAGE NO.
t	Antenna Special	lists Co	85
2	B & F Enterpri	ses	
3	Babylon Electro	nies	
	Bell & Howell S	Schools	36, 37, 38, 39
4	Bose Corporatio	n	7
	Burstein-Appleb	ee Co	78
	CREI Capitol R	adio Engineering Institute .	18, 19, 20, 21
5	Cleveland Institu	ute of Electronics	54, 55, 56, 57
6	Delta Electronic	s Co	97
7	Delta Products.	Inc	13
8	Dixie Hi-Fideli	ty Wholesalers	93
9	EICO		
9		• • • • • • • • • • • • • • • • • • • •	
11		ents. Inc	
12	E-V Game (Roy	vdon Enterprises limited) .	80
13	Edmund Scienti	fic Co	
14	Edsyn, Inc	• • • • • • • • • • • • • • • • • • • •	
15	Electronic Measu	rements	
17	Extended Digita	I Concepts	89
10	GC Electronics		
18	Gregory Electron	nies Corp	
CL	ASSIFIED AVE	RTISING	

READER SERVICE NO. ADVERTISER PAGE NO. 19 20 Lafayette Radio Electronics 90 21 MITS Micro Instrumentation & Telemetry Systems, Inc. 15 26 Pace Communications Corp. 9 27 28 29 30 Radie Shack and Allied Radio Stores 26 Schober Organ Corp. 88 31 32 33 16 34

MISCELLANEOUS

WINEMAKERS: Free illustrated catalog yeasts, equipment. Semplex, Box 12276P, Minneapolis, Minn. 55412.

WE buy used and new correspondence courses on any subject regardless of length, date or original cost. Also unpublished courses, "how to do it" brochures, etc. What do you have? Write to Motivation, Dept. L-5, 2210 W. 34th, Houston, Texas 77018.

YOUR LOW COST Classified or Display Classified Ad in these columns will be seen, read and responded to regularly by America's largest audience of Electronics Professionals and Hobbyists. Check out the rates and terms noted on the first page of this section. Then, send copy and payment to: Hal Cymes, Classified Advertising Manager, POPULAR ELECTRONICS Inc'eding ELEC-TRONICS WORLD, One Park Avenue, New York, New York 10016. Your ad will be included in the next available edition!

DECEMBER 1973

1974 ELECTRONIC EXPERIMENTER'S HANDBOOK

ELECTRONIC Experimenters	148 pages of lenging ele hobbyists. E
A Constanting of the Constant	complete wi how-it-works tual size PC
	1974 Winte 1973 Spring 1972 Winte 1971 Winte

	148 pages of	F 1	th	e	1	m	0	st	f	a	s	çi	nating and chal-	
1	lenging elec	tre	01	۱i	C:	s	¢	10	۱s	tı	ru	IC	tion projects for	
8	hobbyists. Ea	cl	h	0	n	e	k	a b	e l	te	S	te	ed by the editors,	
81	complete wit	h	р	a	rt	s	1	is	t,		ea	85	sy "how-to-do-it,	
8	how-it-works'	1	in	IS	tr	'u	ci	tic	n	s	,	a	nd many with ac-	
	tual size PC	fo	il		p	al	t	er	ns	5	а	n	d I.C. diagrams!	
B.	1974 Winter										ũ		\$1.25#64	
													\$1.25 #2	
8	1972 Winter	1	8		2				2	ē	8	9	\$1.25#40	
8.	1971 Winter	0	0										\$1.50#33	
	1970 Spring		į,										\$1.50#14	

Order by number from

Ziff-Davis Service Div., 595 Breadway • N.Y., N.Y. 10012 Enclose an additional 35¢ per copy for postage and handling. (Outside U.S.A. all magazines are \$2.50 per copy, postpaid.) PAYMENT MUST BE ENCLOSED WITH ORDER

LIVE IN THE WORLD OF TOMORROW...TODAY!



106

POPULAR ELECTRONICS Including Electronics World

Popular Electronics

INCLUDING Electronics World

READER SERVICE

Here's an easy and convenient way for you to get additional information about products advertised or mentioned editorially (if it has a reader service number) in this issue. Just follow the directions below ... and the material will be sent to you promptly and free of charge.

On the attached postage- free card,

print or type your

name and address

on the lines

indicated.



Circle the number(s) that corresponds to the key number(s) at the bottom or next to the advertisement or editorial mention that is of interest to you. (Key numbers for advertised products also appear in the Advertisers' Index.)



Simply cut out the card and mail. No postage required.

FREE INFORMATION



the NEW STANDARD in Stereo Testing! Model SR12 STEREO TEST The most complete...most sophisticated... most versatile Test Disc available today.

Whether you're an avid audiophile, a casual listener or a professional technician . . . the new MODEL SR12 will be the most important disc in your entire collection.

MODEL SR12 has been produced by Stereo Review Magazine for music lovers who want immediate answers to questions about the performance of their stereo systems and how to get the best possible sound reproduction.

It is the most complete test record of its kind - containing the widest range of checks ever included on one test disc.

Make these important stereo checks BY EAR... (no test instruments required)

Frequency response-a direct warble-tone check of nineteen sections of the frequency spectrum, from 20 to 20,840 Hz, which will pinpoint any frequency response defects in your system. ▶

Separation-an Ingenious test which indicates whether you have adequate separation for good stereo. •

- Cartridge tracking--the most sophisticated tests ever devised for checking the performance of your cartridge, stylus and tone arm. Þ
- Channel balance-two broad-band, random-noise signals which Þ permit you to eliminate any imbalances originating in cartridge, amplifier, speakers or room acoustics.
- Hum and rumble-footproof tests that help you evaluate the actual audible levels of rumble and hum in your system. Þ
- Flutter-a sensitive "musical" test to check whether your turn-table's flutter is low, moderate, or high. Þ

PLUS! Cartridge and Speaker Phasing
 Anti-Skating Adjustment

Gun Shot Test" for Stereo Spread Multi-purpose Musician's "A" . Equal-tempered Chromatic Octave . Guitar-tuning Tones.

Attention Professionals Model SR12 is also designed to be used as a highly efficient design and measurement towi. Tests be-low have been controlled to laboratory tolerances-attording accurate numerical evaluation when used with oscilloscope, chart recorder, out-put meter, intermodulation-distortion meter and flutter meter.

- 1,000-Hz square waves to test transient and high-frequency response of phono pickups. .
- 500 to 20,000 Hz frequency-response sweep.
- Sine-wave tone-bursts to test translent response of pickup
- Intermodulation test using simultaneous 400-Hz and 4,000 Hz signals. Intermodulation sweep to show distortion caused by excessive res-onances in tone arm and cartridge.
- 1,000-Hz reference tones to determine groove velocity.
- 3,000-Hz tone for flutter and speed tests.

Sample waveforms—illustrating both accurate and faulty responses are provided in the instruction Manual for comparison with the patterns appearing on your own oscilloscope screen.

FREE Instruction Manual Includes Detailed Instructions, Charts, Tables and Diagrams

CASH: Mail your order along with your name, address and remittance in the amount of \$5.98, postpaid.

CHARGE: Your American Express or Bank Americard account! Mail your order, name, address and credit card number. You will be billed at \$5.98, postpaid.



MAIL ALL ORDERS TO: RECORDS, ZIFF-DAVIS SERVICE DIVISION, 595 BROADWAY, NEW YORK, N.Y. OUTSIDE U.S.A. RECORDS ARE \$8.00, POSTPAID. 10012

Our new receiver demodulates or decodes any kind of 4-channel. Even some that haven't been invented yet.

The Technics SA-8000X is master of all 4-channel systems. With special talents in discrete. Like a built-in demodulator for CD-4



records. Plus jacks for up to three 4-channel tape sources. And jacks for future discrete 4-channel FM.

It can handle any matrix method with ease. Because the Acoustic Field Dimension (AFD) controls and phase shift selector adjust to the coefficients of all the popular systems. Plus some that haven't been tried yet. And the same controls can help compensate for poor speaker placement and unfortunate room acoustics.

The 4 direct-coupled amplifiers each have 22 watts of RMS power at 8 Ω , each channel driven. And because they can be strapped together, you get 57 watts RMS per channel at 8Ω, each channel driven, in the 2-channel mode. That's double-power stereo.

In the FM section, we have combined a 4-pole MOS FET, ceramic IF filters, a monolithic IC and epoxy resin coils for superb reception. FM sensitivity measures 1.9 μ v

Insist on the SA-8000X for total 4-channel. The concept is simple. The execution is precise. The performance is outstanding. The name is Technics.

200 PARK AVE., NEW YORK, N.Y. 10017 FOR YOUR NEAREST AUTHORIZED TECHNICS DEALER, CALL TOLL FREE 800 447-4700. IN ILLINOI5, 800 322-4400.

Iechnic

