ARE TV TECHNICIANS UNDERPAID?

POPULAR 1968 ELECTRONICS

50

CENTS

SOLID-STATE ELECTRIC FENCE PUTTING A 2nd-HAND RIG ON 6 FOOLPROOF CONTINUITY CHECKER QUEST FOR THE CRYSTAL THAT AMPLIFIES

BUILD THE MOST SENSITIVE PROXIMITY DETECTOR EVER DEVELOPED Using MOSFET Circuit



L R SHERMAN

ENDOSI

DETROIT

E1269 4800682EB2814F0F46




Learning electronics at home is faster, easier, more interesting with new achievement kit

Only NRI offers you this pioneering method of "3 Dimensional" home-study training in Electronics, TV-Radio . . . a remarkable teaching idea unlike anything you have ever encountered. Founded more than half a century ago - in the days of wireless - NRI pioneered the "learn-bydoing" method of home-study. Today, NRI is the oldest, largest home-study Electronics school. The NRI staff of more than 150 dedicated people has made course material entertaining and easy to grasp. NRI has simplified, organized and dramatized subject matter so that any ambitious man-regardless of his education-can effectively learn the Electronics course of his choice.

DISCOVER THE EXCITEMENT OF NRI TRAINING

Whatever your reason for wanting knowledge of Electronics, you'll find the NRI "3 Dimensional" method makes learning exciting, fast. You build, test, experiment, explore. Investigate NRI training plans, find out about the NRI Achievement Kit. Fill in and mail the postage-free card. No salesman will call. NATIONAL RADIO INSTITUTE, Electronics Division, Washington, D. C. 20016



GET A FASTER START IN THE COURSE YOU CHOOSE WITH NRI'S REMARKABLE ACHIEVEMENT KIT

When you enroll with NRI we deliver to your door everything you need to make a significant start in the Electronics field of your choice. This remarkable, new starter kit is worth many times the small down payment required to start your training. And it is only the start . . . only the first example of NRI's unique ability to apply 50 years of home-study experience to the challenges of this Electronics Age. Start your training this exciting, rewarding way. No other school has anything like it. What do you get? The NRI Achievement Kit includes: your first set of easy-to-understand "bite-size" texts; a rich, vinyl desk folder to hold your training material in orderly fashion; the valuable NRI Radio-TV Electronics Dictionary; important reference texts; classroom tools like pencils, a ball-point pen, an engineer's ruler; special printed sheets for your lesson answers-even a supply of pre-addressed envelopes and your first postage stamp.

ELECTRONICS COMES ALIVE AS YOU LEARN BY DOING WITH CUSTOM TRAINING EQUIPMENT

Nothing is as effective as learning by doing. That's why NRI puts so much emphasis on equipment, and why NRI invites comparison with equipment offered by any other school, at any price. NRI pioneered and perfected the use of special training kits to aid learning at home. You get your hands on actual parts like resistors, capacitors, tubes, condensers, wire, transistors and diodes. You build, experiment, explore, discover. You start right out building your own professional vacuum tube voltmeter with which you learn to measure voltage and current. You learn how to mount and solder parts, how to read schematic diagrams. Then, you progress to other experimental equipment until you ultimately build a TV set, an actual transmitter or a functioning computer unit (depending on the course you select). It's the practical, easy way to learn at home — the priceless "third dimension" in NRI's exclusive Electronic TV-Radio training method.


SIMPLIFIED, WELL-ILLUSTRATED "BITE-SIZE" LESSON TEXTS PROGRAM YOUR TRAINING

Lesson texts are a necessary part of training, but only a part. NRI's "bite-size" texts are as simplified, direct and well-illustrated as half a century of teaching experience can make them. The amount of material in each text, the length and design, is precisely right for home-study. NRI texts are programmed with NRI training kits to make things you read come alive. As you learn, you'll experience all the excitement of original discovery. Texts and equipment vary with the course. Choose from major training programs in TV-Radio Servicing, Industrial Electronics and

Complete Communications. Or select one of seven special courses to meet specific needs. Check the courses of most interest to you on the postage-free card and mail it today for your free catalog.



custom training kits "bite-size"texts



VOLUME 23 NUMBER 6

R

JUNE, 1968

WORLD'S LARGEST-SELLING ELECTRONICS MAGAZINE

SPECIAL FEATURE		
THE QUEST FOR THE CRYSTAL THAT AMPLIFIES Solid-state technology is 20 years of age	40	DANIEL M. COSTIGAN
SPECIAL CONSTRUCTION PROJECT		
THE AMAZING "PEOPLE DETECTOR" Copacity relay of unbelievable sensitivity	27	L <mark>O</mark> UIS E. GA <mark>RNE</mark> R, JR.
FEATURE ARTICLES		
THE SIX SCOUT Old "Globe Scout" tronsmitter goes 50 MHz	33	R. L. WINKLEPLECK, WA9IGU
ELECTRIC FENCE New design is even portable for comping trips	45	LYMAN E. GREENLEE
OUR TV SERVICE TECHNICIANS ARE UNDERPAID Nationwide survey shows most salaries are too low	49	FOREST H. BELT
		CHARLES J. SCHAUERS, W6QLV
"SONCON" CONTINUITY TESTER Audible checker ignores "hot" wires	61	NEIL JOHNSON, W2OLU
CAPACITOR CIRCUIT QUIZ		ROBERT P. BALIN
THE PRODUCT GALLERY Eicocraft EC-1100 and CE-1200 kits, and Lafayette 50,000-ohms-per-volt VOM	64	
CLEANING UP A CLUNKER Why have unused gear collect dust?	66	MARSHALL LINCOLN
		LOU GARNER
SHORT-WAVE LISTENING More on the high frequencies		
ENGLISH-LANGUAGE BROADCASTS TO NORTH AMERICA		
Monitour to Utah		MATT P. SPINELLO, KHC2060
AMATEUR RADIO Quirk in radio law protects lawbreakers	75	HERB S. BRIER, W9EGQ
DX STATES AWARDS PRESENTED	97	
DEPARTMENTS		
LETTERS FROM OUR READERS	8	
READER SERVICE PAGE	15	
TIPS & TECHNIQUES	16	
NEW PRODUCTS	22	
OPERATION ASSIST	81	

ELECTRONICS LIBRARY 83 NEW LITERATURE 84

INDEX TO VOLUME 28 (JAN.-JUNE, 1968) 98

POPULAR ELECTRONICS is Indexed in the Readers' Guide to Periodical Literature

POPULA

ELECTR

This month's cover photo by Conrad Studios *

Copyright @ 1968 by ZIFF-DAVIS PUBLISHING COMPANY. All rights reserved.

POPULAR ELECTRONICS, June 1968 of Alpho Varia Valence, Comparison and International Mathematics, Science, Chicago, Illinois 60601. One year subscription rate for U.S., U.S. Possessions and Canada, \$5.00; all other countries, \$6.00. Second class pastage paid at Chicago, Illinois and at additional maining offices. Authorized as second class mail by the Post Office Deputriment, fittawa, Canada and for payment of postage in cash. Subscription service and Forms 3579; Portland Place, Bauller, Colorado 80302. Editorial offices for manuscript contributions, reader inquiries, etc.; One Park Ave., New York, NY. 10016. These are the quality features to look for if you want a superb automatic turntable for your hi-fi system.

A vital determinant of the quality of an automatic turntable is the tone arm system. Here are some of the tone arm and related features that make the BSR McDonald automatic turntables the sophisticated units they are.



A resiliently mounted coarse and fine Vernier Adjustable Counterweight delicately counterbalances the tone arm assuring sensitive and accurate tracking.

Micrometer Stylus Pressure Adjustment permits ¹/₂ gram settings all the way from 0 to 6 grams. This important part of the tone arm assures perfect stylus pressure in accordance with cartridze specifications.





A much appreciated feature built into all BSR McDonald automatic turntables is the Cueing and Pause Control Lever. It permits pausing at any listening point and then gently permits the tone arm to be lowered into the very same groove. Positioning of the stylus anywhere on the record or the cartridge.

To achieve the ultimate in performance, BSR McDonald has brought to perfection the Anti-Skate Control. This adjustable dynamic control applies a continuously corrected degree of compensation as required for all groove diameters. It neutralizes inward skating force and elimi-

nates distortion caused by unequal side wall pressure on the stylus. All of the BSR McDonald automatic turntables incorporate anti-skate.



After the last record has played on any of the three BSR McDonald automatic turntables, the tone arm automatically returns to the Locking Rest. In conjunction with this action, the On-Off-Reject lever automatically shifts into the Off position which securely locks the tone arm in its cradle to protect it from accidental drops and resulting stylus damage.

All BSR McDonald automatic turntables have a Clip-In Cartridge Head. This lightweight tone arm head, with finger lift and clip-in cartridge holder, provides universal mounting and quick change facility. It can accommodate practically every contemporary cartridge currently on the market.



Please send FREE detailed literature on all BSR McDonald automatic turntables.

Zip

Address_

Name

City____

Or just look for this name...

McDONALD

PRECISION CRAFTED IN GREAT BRITAIN BSR (USA) LTD., BLAUVELT, N.Y. 10913

State

The 1015 may notbeour best Dual. But at \$89.50 it could be our best deal.



The Dual 1015 is the mediumpriced Dual automatic turntable that outperforms all other turntables except other Duals.

It has a counterbalanced lowmass tonearm that tracks flawlessly with a force as low as half a aram.

The tonearm settings for balance, tracking force and anti-skating are continuously variable and dead-accurate. And you can lock the counterbalance into place to prevent accidental shifting.

The cue control is gentle and accurate, and works on both automatic and manual start.

The motor maintains constant speed within 0.1%, even if line voltage varies from 80 to 135 volts. Rumble, wow and flutter are inaudible, even at the highest volume levels.

You can pay up to \$129.50 for higher-priced Duals. But you just get added features, not significantly improved performance.

Which is why the Dual 1015, at \$89.50, is such a good deal.

United Audio Products, Inc., 535 Madison Avenue, New York, N. Y. 10022. Dual

CIRCLE NO. 41 ON READER SERVICE PAGE

POPULAR ELECTRONICS

PHILLIP T. HEFFERNAN

OLIVER P. FERRELL

LESLIE SOLOMON

MARGARET MAGNA

EDWARD I. BUXBAUM

ALEXANDER W. BURAWA

ANDRE DUZANT Technical Illustrator

PATTI MORGAN Assistant Edi

AURORA NARDOZZI Editorial Assistant

H. BENNETT, W2PNA H. S. BRIER W9EGQ L. E. GARNER, JR. CHARLES J. SCHAUERS, W6QLV M. P. SPINELLO, KHC2060 Contributing Editors

> LAWRENCE SPORN Advertising Sales Manac

> ARDYS C. MORAN Advertising Service Manager

ZIFF-DAVIS PUBLISHING COMPANY

Editorial and Executive Offices One Park Avenue, New York, New York 10016 212 679-7200 Eastern Advertising Manager, RICHARD J. HALPERN Midwestern Office 307 North Michigan Avenue, Chicago, Illinois 60601 312 726-0892 Midwestern Advertising Manager, JAMES WEAKLEY ROBERT J. UR Western Office

9025 Wilshire Boulevard, Beverly Hills, California 90211 213 CRestview 4-0265; Bradshaw 2-1161 Western Advertising Manager, BUD DEAN

Japan: James Yagi Ishikawa Mansion #4, Sakuragaoka Shibuya-ku, Tokyo 462-2911-3

Circulation Office Portland Place Boulder, Colorado 80302

William B. Ziff, Chairman of the Board (1946-1953) William Ziff, President W. Bradford Briggs, Executive Vice President

Hershel B. Sarbin, Senior Vice President Philip Sine, Financial Vice President

Walter S. Mills, Jr., Vice President, Circulation Stanley R. Greenfield, Vice President, Marketing Phillip T. Heffernan, Vice President, Electronics Division Frank Pomerantz, Vice President, Creative Services Arthur W. Butzow, Vice President, Production

Edward D. Muhlfeld, Vice President, Aviation Division Irwin Robinson, Vice President, Travel Division

Ziff-Davis also publiches Alrilne Management and Marketing, Boating, Balasse & Commercial Vision, Car and Detect Crycle Foundar Photography, Skilns, Skilner Reiner Arter Crycle Jouniar Photography, Skilns, Skilner Area News, and Skilng Trade News. (Travel Weekly is published by itobinson Publications, Inc. a subsidiary of Ziff-Davis Publishing Company.)

ť

a guissituit, or Zintravis ruotisting company, i Forms 35.79 and all subscription correspondence should be ad-dressed to POPULAR ELECTIONICS. Circulation Department, Port-land Place, Boulder, Colorado 80302. Picase allow at least six weeks for change of address. Include your old address, as well ag new-enclosing if possible an address label from a recent issue.

EDITORIAL CONTRIBUTIONS must be accompanied by return post-age and will be handled with reasonable care: however, publisher assumes no responsibility for return or safety of art work, photo-graphs or manuscripts.



CIRCLE NO. 31 ON READER SERVICE PAGE->

Learn I.C.'s...Build this new **RCA Audio Amplifier Kit**

RCA's new Integrated Circuit Experimenter's Kit, KD2112, is the first of its kind. You get a "short course" in integrated circuits, and you can build a 500-milliwatt audio amplifier or a variable-tone audio oscillator.

The heart of this new "all-parts-included kit" is an RCA linear integrated circuit-a multipurpose wide-band audio amplifier - containing the equivalent of 7 transistors, 11 resistors, and 3 diodes.

Each kit comes with a 20-page manual which gives complete step-by-step kit construction details. An extra I.C. "chip," with case removed, is also supplied so that its circuitry can be examined.

RCA's new Integrated Circuit Experimenter's Kit KD2112 is available from your RCA Distributor. Ask him for it, and learn more about I.C.'s.

RCA Electronic Components, Harrison, N. J. 07029

FÜ

EXPERIMENT

NON-OPERATING ntegrated a


UNIT The

For Practical

an94 100

Il be abis to study its preci nico detet

in Home, Shop, or Diss.





NOW OFFERED FOR THE FIRST TIME TO THE PUBLIC GRAYMARK ELECTRONICS PROJECTS

Hobbyist / Experimenter / Student

For years, teachers have used Graymark classroom projects to provide (1) the basics of electronics theory and (2) valuable and workable end products. Now, for the first time, Graymark offers certain of these projects to the public. You can now embark on an exciting, step-by-step journey toward the building of your own highly professional, eight-transistor or fivetube radio . . . besides learning a great deal about electronics. Each project comes complete with all parts and easy-to-follow instructional manual. All parts fully warranteed.



"COMACHO" EIGHT-TRANSISTOR RADIO. Project provides basics of superheterodyne transistor theory operation. Builds into an attractive printed circuit-board radio, mounted in plastic case. Compares favorably with more expensive units. Earphone included. \$19.95 each.



"SCALLON" FIVE-TUBE RADID. Easy-to-understand project approach to superheterodyne circuitry. Assembles into a distinctive table-type radio. Tubes, contemporary walnut cabinet included. \$21.95 each.

□ SCALLON (\$21.95 ea.)
amount, plus postage.
Zip
1



HOW TO ADD MORE DCU'S

The Decimal Counting Unit ("Low-Cost Counting Unit," February, 1968) is great! But please tell me how to add more decades (the article stated that the power supply would support only three). The "Ultra-Fast Electronic Stopwatch" (March, 1968), in particular, could make use of extra decades.

> DAVID R. BLOCK St. Paul, Minn.

Bear in mind that each DCU draws about 400 mA. Therefore, if you add more counters, the power transformer must be replaced with a unit capable of delivering the required current (plus about 300 mA to allow for timer circuit drain). Consequently, the rectifier must also be replaced with a unit capable of handling the increase in current. Then you connect the "carry" and "count" terminals on the individual boards as shown on page 31 of the "Stopwatch" article.

DIGITAL READOUT "REAL TIME" CLOCK

When can we expect a "real time" clock using the "Digital Counting Unit" as the basic building block?

HAL SHURNICK New York, N.Y.

Although we're getting a little ahead of ourselves on this one, a "real time" clock is now under development. We don't know at this point exactly when it will appear in print but, in the meantime, other DCU projects will be coming your way.

THEREMAIN REVISITED

I had a problem with my theremin ("Music A La Theremin," November, 1967) which was similar to the one described by J.C. Demunter in your February, 1968, "Letters from Our Readers" column. Upon investigating, I found that I had diode DI connected backwards. After I corrected the error, tuning became very easy, and I am now quite satisfied with my theremin. I also found that the leads of coil L_2 were prone to touching the coil's mounting bracket—so I took special care to keep all leads in the clear.

CLAYTON RUTH

After some experimenting with my theremin I discovered that coil L^2 produces many groups of audio signals and that the correct signal to tune is the one that is loudest. This can be accomplished by adusting L^2 (some

POPULAR ELECTRONICS

the company that brought you the famous Color Spectrum Antennas now brings you a complete line of VHF & 82 channel MATV equipment

Over 200 items including:

- Preamplifiers
- Amplifiers
- Passive Networks
- Wall Taps
- Test Equipment
- MATV Heavy Duty Antennas

Finco will work with you to plan your MATV installations at no charge. Send for FINCO's 45-page illustrated catalog and layout information forms.

Mail this coupon today





	ustrated catalog of MATV layout information forms.
Name	
Company	
Address	
City	StateZip

CIRCLE NO. 18 ON READER SERVICE PAGE

THE CB DEALER FEATURING THIS DISPLAY IS A COMMUNICATIONS EXPERT



It will pay you to find a CB dealer who features the PACE "live action" performance display. Here's why: (1) He is a communications specialist. (2) He offers the finest (PACE) equipment to exactly fit your needs. (3) He can help you get the best possible performance from your rig. (4) He stands behind every sale with professional service. (5) He backs up the generous PACE warranty with his own reputation for honesty and fair play.

COME IN AND PUT OUR RADIOS THROUGH THEIR "PACES." See for yourself why PACE is the leader in solid state Citizen Band two-way radio.



24049 Frampton Ave., Harbor City, Calif. 90710 Export Div.: 64-14 Woodside Ave., Woodside, N.Y. Also available in Canada

CIRCLE NO. 28 ON READER SERVICE PAGE

LETTERS (Continued from page 8)

manipulation of *L1* might also be necessary) until a point is reached where the background noise is blanked out by a high-frequency pitch that moves on down to a low-frequency pitch and stops, then begins again. Tune to the point where the low-frequency pitch just about starts up again. Finally, tune coil *L4* for a loud signal, stopping immediately after the signal fades out.

Mr. Demunter probably had his theremin tuned to one of several points where the pitch and volume oscillators are coupled together through the mutual inductance of the coils. Although this will produce a very pure tone, the volume plate controls the pitch, and there is very little output power. Retuning the theremin as described above should solve his problem—it solved mine.

KEN HAVEN Wilmington, Del.

Believe me, if it were not for the step-bystep instructions given by your magazine, the instructions I received with my theremin kit would have been entirely inadequate. Evidently, Southwest Technical Products assumed that the kit builder already had the information supplied in your magazine. As for the theremin itself, it is apparent that the combination of circuits for Q_5 and Q_6 are efficient to a certain point in reducing the volume to zero. On the other hand, there's volume galore when approaching the volume antenna. In fact, I find that the unit has sufficient gain to drive an earphone—so I can practice to my heart's content without driving anyone else to distraction.

> LAWRENCE F. CACCOMO Omaha, Nebr.

There are probably many readers in addition to Mr. Demunter who will benefit by the suggestions Clay and Ken have given here. All we can say to you, Larry, is good work, and enjoy your instrument.

+11001 INSTEAD OF +11011

With regard to the Binary Adder article ("Demonstrating Binary Computation With The Binary Adder," April, 1968), in Step B of the first example under "How System Works" on page 92, minus seven should be +11001 and NOT +11011 as shown.

L. H. WELLS, JR. Los Angeles, Calif.

Oops! Good catch. We hope that none of our readers were bothered by this typographical error.

DIFFICULT-TO-GET PARTS

With regard to your answer to M. M. Behrens' letter ("Letters From Our Readers," January, 1968), if readers are unable to obtain parts or substitutes, a construction article is of no value—no matter how much time the author spends on the article. I subscribed

There has never been a better color-bar generator than the RCA WR-64B...

until now!



The RCA WR-502A CHRO-BAR color-bar generator is all solid-state, battery operated... Provides color bars, dots, crosshatch, vertical lines, horizontal lines, blank raster... has rock-solid stability. It's the greatest yet. The CHRO-BAR. \$168.00*. RCA Electronic Components, Harrison, N.J.

*Optional Distributor resale price. Prices may be slightly higher in Alaska, Hawaii and the West.



June, 1968

CIRCLE NO. 32 ON READER SERVICE PAGE

Have You Seen the AMAZING NEW



Poly Beaver (PC-23C)?

... A new CB two-way radio so sensitive that .00000015 volt of signal strength (.15 microvolt) can produce as much as 3 watts of audio at the speaker with a minimum of 50 db adjacent channel rejection!!!!! Sound like telemetry equipment for the U. S. Space Program? Yes, but it's not. It's Poly Beaver, the world's smallest 23 channel CB two-way radio which matches ultrasensitivity with razor-sharp selectivity, versatility and durability ... designed by Aerospace Engineers for YOU, the discriminating CBer or businessman who demands the ultimate in performance and reliability.

- Double-conversion superheterodyne receiver
- Modulation indicator
- Full 5 watt input—3.5 watt output
- Signal Strength Meter
- Illuminated channel selector
- Custom-COLORED TRIM . . . green, red, blue, beige . . . at no extra charge

\$199.50 with mounting bracket, microphone and crystals for 23 channels.

POLYTRONICS COMMUNICATIONS Baltimore Division of Allied Research Associates, Inc. Box 536, Baltimore, Md. 21203
Please send me full information about Poly Beaver and the address of my nearest dealer.
l am a: CB User CB Distributor or Dealer
Name
Company
Address
CityStateZip
DEALER INQUIRIES INVITED PE-68
CIRCLE NO. 30 ON READER SERVICE PAGE

LETTERS (Continued from page 10)

to POPULAR ELECTRONICS strictly for the buildthem-yourself projects. Now, after spending a lot of time and money for one of the projects that appeared in your magazine, I find that our local Motorola Distributor never heard of the particular transistors used in the project, nor could I obtain any help from Allied Radio or General Electric.

S. M. CHRISTIE Decatur, Ga.

We agree that a construction project is no good if you can't get the parts specified. However, at the time every project goes into print, the parts specified in the Parts Lists ARE available. Agreed, some parts are not available from every mail order supply house, and this is often the case with semiconductors—especially the newest ones. Semiconductor technology changes day by day.

However, although not all distributors carry a full line of the 5000-plus semiconductors now on the market, you can be sure that other distributors have the parts you need. If you're looking for a particular part, and your local distributor doesn't have it in stock, ask him for that manufacturer's "List of Authorized Distributors."

You did not say in your letter what project you wanted to build or exactly what part you wanted to buy. With this information at hand, we might have been able to be of more help to you.

IMPROVED NEW TRANSISTOR TESTER

Quite by accident, I came up with an improvement on Don Lancaster's "NGW Transistor Tester" circuit (December, 1967). The accident was that I was all out of 10-mA meter movements and had to substitute a 1mA unit with an appropriate shunt resistor that would still allow the meter to measure up to 10 mA of current. Then, the first time I used the transistor tester, I noted that most leakage values were less than 1 mA, with the result that the meter pointer barely moved away from 0 with the shunt in the circuit. So, I decided to install a normally-closed, momentary-action push-button switch between one terminal on the meter and the shunt resistor. Now I can measure small leakage currents with relative ease.

To use the modified transistor tester properly, you set the tester up exactly as described in the article, but when making leakage tests, you also depress the new switch. In all other tests, the switch should remain untouched to prevent burning open the meter movement.

BEVERLY R. ROGEN Bronx, N.Y.

This sounds like a good modification. It should help to relieve eyestrain when you're using the "NGW Transistor Tester" for making leakage tests. The value of the shunt resistor, of course, will depend on the resistance of the meter movement used. -30-

POPULAR ELECTRONICS

Check these CHRO-BAR color bar generator features... on the fingers of one hand

... if you count two to a finger and one for the thumb...

1 rock solid stability 2 portability (battery operated) 3 all solid-state (silicon transistors) 4 rugged (cast aluminum case and brushed aluminum panel) 5 crystal control (4 crystals) 6 sound carrier provided 7 provision for spare battery (switch selection, battery meter) 8 gun killer (switches and leads) 9 all new circuit design. It's the greatest yet. The CHRO-BAR. \$168.00*.

RCA Electronic Components, Harrison, N.J.

*Optional Distributor resale price. Prices may be slightly higher in Alaska, Hawaii and the West.







OUT TO LAUNCH THE SS FLEET, that is.

NOW HEAR THIS... the all new Squires-Sanders fleet of top performance CB transceivers is now being launched. Shiver-me-timbers, you've never seen such an array of fine CB equipment this side of Davy Jones' locker. This is the ALL SOLID STATE fleet — with the best in performance, features, and styling at prices to suit every requirement or desire. Top deck is the luxurious ADMIRAL 23 channel base station . . . then the COMMODORE mobile with the patented Pulse Eliminator. On the bridge the SKIPPER is blasting out on all 23 and in the wheelhouse is the terrific 2 channel 3 watt YEOMAN portable. The SS all solid state fleet is for you . . . from port to portable! You are invited to the launching — Ask your distributor for details and write today for full color literature.

The ADMIRAL: luxurious new all solid state 23 channel CB base station • bigbly

base station • highly sensitive receiver • Pulse Eliminator • 5 watt transmitter Speech Compression



\$329.95

• +2 mike • dual antenna • HiLo sensitivity • Public Address • Delta Tune • adjustable squelch • ON-THE-AIR light • illuminated S meter • digital panel clock • earphone jack • regulated AC power supply

The COMMODORE: 23

channel, solid state mobile CB transceiver \bullet Ultra sensitive ½ μ v double conversion receiver \bullet crystal filter, 7 KC selectivity \bullet adjustable squelch \bullet flat



\$199.95

AGC • Pulse Eliminator removes ignition noise • 3 watts audio • 5 watts input • 100% modulation • PTT mike • 26 transistors, 7 diodes • 4 lbs, $3\frac{1}{2} \times 7 \times 8$ The SKIPPER: new low priced solid state 23 channel CB transceiver • superb dual conversion FET/IC no-overload receiver • advanced design noise limiting • illuminated S meter and chan-



\$159.95

nel e solid state T/R switching e Speech Clipping e 100% modulation e P.T.T. mike e Local/Distant sensitivity e external speaker jack e Public Address e Exclusive "All Position" Safety Breakaway Mount e only 3 lbs.: 1% x 6 x 8"

The YEOMAN: fine, powerful portable CB transceiver \bullet 2 channels, equipped with ch 7 \bullet Sensitivity ½ μ \bullet AGC \bullet Adjustable Squelch \bullet Noise Limiter \bullet 3 watts input, 2½ watts output \bullet Operates on 8 pen-lite batteries \bullet Battery/RF Power \bullet Call signal \bullet 54" whip antenna \bullet Earphone \bullet under 2 lbs $3 \times 8 \times 1\%$



PAIR \$149.95

SQUIRES-SANDERS, INC., Box A, Martinsville Road, Liberty Corner, New Jersey 07938 U.S.A. CIRCLE NO. 39 ON READER SERVICE PAGE

READER SERVICE PAGE

free information service:

Here's an easy and convenient way for you to get additional information about products advertised or mentioned editorially (if it has a "Reader Service Number") in this issue. Just follow the directions below...and the material will be sent to you promptly and free of charge.

Print or type your name and address on the lines indicated. Circle the number(s) on the coupon below that corresponds to the key number(s) at the bottom of the advertisement or editorial mention(s) that interest you. (Key numbers for advertised products also appear in the Advertisers' Index.)

Cut out the coupon and mail it to the address indicated below.

3 This address is for our product "Free Information Service" only. Editorial inquiries should be directed to POPULAR ELEC-TRONICS, One Park Avenue, New York 10016; circulation inquiries to Portland Place, Boulder, Colorado 80302.

VOID AFTER JULY 31, 1968

15

POPULAR ELECTRONICS P.O. BOX 8391 PHILADELPHIA, PA. 19101

1 2 3 4 5 6 7 8 9 10 11 12 13 14 15 16 17 18 19 20 21 22 23 24 25 26 27 28 29 30 31 32 33 34 35 36 37 38 39 40 41 42 43 44 45 46 47 48 49 50 51 52 53 54 55 56 57 58 59 60 61 62 63 64 65 66 67 68 69 70 71 72 73 74 75 76 77 78 79 80 81 82 83 84 85 86 87 88 89 90 91 92 93 94 95 96 97 98 99 100


NAME (Print clearly)_		
ADDRESS		
CITY	STATE	ZIP CODE
5.		
ne, 1968	• • • • • • • • • • • • • • • • • • • •	



PARTS/METHODS/IDEAS/GADGETS/DEVICES techni

NO-COST HEAT SINK PREVENTS HEAT DAMAGE

You can use a heat sink made from scrap copper or aluminum (see photo) to protect transistors and diodes from heat damage when soldering them to printed circuit boards. Taper the slots to fit the type of



transistor being mounted (the prongs of the heat sink should clamp onto all three transistor leads simultaneously). However, if you design your own printed circuit boards and take care to maintain all transistor and

diode lead hole centers reasonably the same, two or three different such heat sinks will generally suffice for most components other than those in TO-3 and TO-36 cases. Use very thin sheet copper or aluminum for close-tothe-board mounting. And you'll have to mount the solid-state parts on the board first. -Roland J. Tauer

SPRAY-PAINT CAN CAPS **KEEP YOUR WORKBENCH NEAT**

Neatness counts on your workbench when you are building a project or servicing equip-

keep things orderly and make locating small parts like nuts, bolts, washers, resistors and disc capacitors easy, save the caps from empty spray-paint



them as containers as shown in the photo. You can use each cap as is, or bolt several of them to a piece of wood to hold different sizes and types of parts. -James E. Arconati

PREVENT WARPED CABINET FROM **CAUSING AUDIO SIGNAL DISTORTION**

In some table radios that have plastic cabinets, the speakers are fastened to the inside (Continued on page 80)

POPULAR ELECTRONICS

power cord and terminal clips. Model TCP-12–12 volt; Model TCP-24–24-28 volts.

Complete Weller Line includes replacement tips and solder at your Electronic Parts Distributor

WELLER ELECTRIC CORPORATION Easton, Pa.

CIRCLE NO. 42 ON READER SERVICE PAGE

Why every CB emergency team should own a Scanner:

When a life may depend on your ability to communicate, there can be no compromise with the performance of your total system. Regardless of your transceiver, the big difference in effective range is up top, at the antenna. Nothing ever designed can match the instant response pinpoint capability and reach power of the incomparable SCANNER.

the incomparable



Scan Control Unit, with indicator lights, instantly changes signal direction - just flip the switch.

Electronic focus and beam rotation-zero in on your mobiles instantaneously with a tremendous 7.75 db directional gain.

Change signal direction in a split second-control many mobiles, guide ambulances, etc., with maximum gain on each.

Unmatched 23 db front-to-back ratio-significantly rejects skip and local interference off the backside, assuring maximum effectiveness of your forward signals.

Compact — 17½-foot vertical elements, total radius only 3 feet. Exceptionally rugged-withstands 100-mile winds.

All the value of a beam antenna with more flexibility. Priced 30% under conventional beam arrays employing mechanical rotation.

"Stripes of Quality"

A Division of Anzac Industries, Inc.

the antenna specialists co.

12435 Euclid Ave., Cleveland, Ohio 44106

Export: 64-14 Woodside Ave Woodside, N.Y. 11377

CIRCLE NO. 2 ON READER SERVICE PAGE

SOMEONE SHOULD DEVELOP AN EASY WAY TO LEARN ELECTRONICS AT HOME

RCA INSTITUTES DID!

Here is a whole new approach to learning electronics at home! RCA Institutes, one of the nations' largest schools devoted to electronics, has developed a faster, easier way for you to gain the skills and the knowledge you need for the career of your choice. Here for the first time, is a student-proved, scientifically designed way to learn. If you have had any doubts in the past about home training in electronics -if you have hesitated because you thought you might not be able to keep up-or that electronics was too complicated to learnhere is your answer! Read how RCA Institutes has revolutionized its entire home training ideas!

NEW CAREER PROGRAMS BEGIN WITH "AUTOTEXT" INSTRUCTION METHOD!

Start to learn the field of your choice immediately!

No previous training or experience in electronics needed!

Telecommunications. For a job as TV Sta-

tion Engineer, Mobile Communications

Technician, Marine Radio Technician.

With this new revolutionized method of home training you pick the career of your choice—and RCA Institutes trains you for it. RCA's Career Programs assure you that everything you learn will help you go directly to the field that you have chosen! No wasted time learning things you'll never use on the job! The Career Program you choose is especially designed to get you into that career in the fastest, easiest possible way!

And each Career Program starts with the amazing "AUTOTEXT" Programmed Instruction Method—the new, faster way to learn that's almost automatic! "AUTO-TEXT" helps even those who have had trouble with conventional home training methods in the past. This is the "Space Age" way to learn everything you need to know with the least amount of time and effort.

CHOOSE A CAREER PROGRAM NOW

Your next stop may be the job of your choice. Each one of these RCA Institutes Career Programs is a complete unit. It contains the know-how you need to step into a profitable career. Here are the names of the programs and the kinds of jobs they train you for. Which one is for you?

Television Servicing. Prepares you for a career as a TV Technician/Serviceman; Master Antenna Systems Technician; TV Laboratory Technician; Educational TV Technician.

FCC License Preparation. For those who want to become TV Station Engineers, Communications Laboratory Technicians, or Field Engineers.

Automation Electronics. Gets you ready to be an Automation Electronics Technician; Manufacturer's Representative; Industrial Electronics Technician.

Automatic Controls. Prepares you to be an Automatic Controls Electronics Technician; Industrial Laboratory Technician; Maintenance Technician; Field Engineer. Digital Techniques. For a career as a Digital Techniques Electronics Technician; Industrial Electronics Technician; Industrial Laboratory Technician.

Industrial Electronics. For jobs as Industrial Electronics Technicians; Field Engineers; Maintenance Technicians; Industrial Laboratory Technicians. Nuclear Instrumentation. For those who want careers as Nuclear Instrumentation Electronics Technicians: Industrial Lab-

Want careers as Nuclear Instrumentation Electronics Technicians; Industrial Laboratory Technicians; Industrial Electronics Technicians.

Solid State Electronics. Become a specialist in the Semiconductor Field.

Electronics Drafting. Junior Draftsman, Junior Technical Illustrator; Parts Inspector; Design Draftsman Trainee Chartist.

SEPARATE COURSES

In addition, in order to meet specific needs, RCA Institutes offers a wide variety of separate courses which may be taken independently of the Career Programs, on all subjects from Electronics Fundamentals to Computer Programming. Complete information will be sent with your other materials.

LIBERAL TUITION PLAN

RCA offers you a unique Liberal Tuition Plan—your most economical way to learn. You pay for lessons only as you order them. No long term contracts. If you wish to stop your training for any reason, you may do so and not owe one cent until you resume the course.

VALUABLE EQUIPMENT

You receive valuable equipment to keep and use on the job—and you never have to take apart one piece to build another. New—Programmed Electronics Breadboard. You now will receive a scientifically programmed electronic bread-

Accredited Member National Home Study Council board with your study material. This breadboard provides limitless experimentation with basic electrical and electronic circuits involving vacuum tubes and transistors and includes the construction of a working signal generator and superheterodyne AM Receiver.

Bonus From RCA-Multimeter and

Oscilloscope Kits. At no additional cost, you will receive with every RCA Institutes Career Program the instruments and kit material you need to build a multimeter and oscilloscope. The inclusion of both these kits is an RCA extra.

CLASSROOM TRAINING ALSO AVAILABLE

RCA Institutes maintains one of the largest schools of its kind in New York City where classroom and laboratory training is available in day or evening sessions. You may be admitted without any previous technical training; preparatory courses are available if you haven't completed high school. Coeducational classes start four times a year.

JOB PLACEMENT SERVICE, TOO!

Companies like IBM, Bell Telephone Labs, GE, RCA, Xerox, Honeywell, Grumman, Westinghouse, and major Radio and TV Networks have regularly employed graduates through RCA Institutes' own placement service.

SEND ATTACHED POSTAGE PAID CARD FOR COMPLETE INFORMATION, NO OB-LIGATION. NO SALESMAN WILL CALL.

ALL RCA INSTITUTES COURSES AVAILABLE UNDER NEW GI BILL.

RCA INSTITUTES, Inc., Dept. PE-68 320 West 31st St., New York, N.Y. 10001





Additional information on products covered in this section is available from the manufacturers. Each new product is identified by a code number. To obtain further details on any of them, simply fill in and mail the coupon on page 15.

SOLID-STATE OSCILLOSCOPE

The Type S54 d.c.-to-10-MHz solid-state oscilloscope announced by *Tektronix*, *Inc.*, is the first addition to its newly acquired low-priced



"Telequipment" oscilloscope line designed and manufactured in England. Triggered sweep is one of the most important features of the S54, and calibrated vertical voltage and horizontal time are accurate within 5%. The S54 has a 6-cm. x 10-cm. rectangular CRT, P31 phosphor, and 4-kV ac-

celerating potential. Dimensions are $9" \ge 7" \ge 16"$. (It is also available in a rackmount configuration 5" high by 19" wide, as the RS54.) There is a manufacturer's warranty of one year against defective materials and workmanship.

Circle No. 75 on Reader Service Page 15

23-CHANNEL CB TRANSCEIVER

Mobile, base, or portable use is possible with the new 23-channel CB transceiver announced by E. F. Johnson. Called the "Messenger 320," the unit is solid state throughout (23 transistors and 15 diodes), and measures $2\frac{1}{2}$ " high by 8" wide by 9" deep. The doubleconversion superhet receiver has a sensitivity of 0.5 μ V for a 10-dB signal-to-noise ratio,



while the transmitter section has a full 5-watt d.c. input. Built-in speech compression provides more audio for greater range without distortion or splatter. The "Messenger 320" is supplied with a mobile mounting bracket. Accessories include a.c. and portable power supplies and a Tone Alert selective calling system.

Circle No. 76 on Reader Service Page 15

FM-AM-FM STEREO TUNER

Features of the Olson Model RA-997 FM-AM-FM-stereo tuner include a vertical tuning meter to assure accurate tuning and a stereo indicator light for ease in locating multiplex signals. The tuning range is 88 to 108 MHz on



FM, 535 to 1600 kHz on AM. Sensitivity is 2 μ V for 20 dB quieting, and multiplex separation is 30 dB. The oiled walnut finished wood cabinet, with brushed aluminum panel and knobs, is suitable for stacking on top of an amplifier cabinet. Size: 11½" wide by 4" high by 8%" deep.

Circle No. 77 on Reader Service Page 15

"POLICE AUTO ALARM"

One simple hookup to your car horn, and the inexpensive "Police Auto Alarm" announced by J. Ross will protect your car against both thieves and vandals. When you lock your



car, you set the alarm switch (attached under your bumper, on the dash or floor board, out of sight) to "on." Any disturbance thereafter to the doors, windows, antenna, trunk, hub caps, etc., will transfer a vibra-

tion to the alarm which sets off an intermittent blast from your horn, lasting about 15 seconds. When the tampering stops, the alarm silences itself automatically. Should tampering begin again, the horn resumes its blasting. No batteries are required, and the alarm carries a 10-year guarantee!

Circle No. 78 on Reader Service Page 15

STEREO CASSETTE DECKS

Two stereo cassette decks have been announced by North American Philips: the Norelco "2500," the first stereo cassette playback-only unit; and the "Continental 450A," a stereo recorder/player. The "2500" has pushbutton controls for on-off and cassette-eject operations and a single selector switch for re-wind, play, stop, and fast forward functions. A heavy-duty clear acrylic dust cover

CIRCLE NO. 12 ON READER SERVICE PAGE->

\$149 Courier Traveller.



A product of small thinking.

We put everything into the new Courier Traveller to make it the industry's smallest 23channel CB transceiver. And the smallest thing of all is its price—\$149. Every feature you'd look for to assure total performance-honed down into a compact 53/4" W x 61/4" D x 17/8" H. Start with silicon-transistors throughout. Exclusive incoming signal indicator, which lights up automatically when receiving S-6 or better signalkeeps your eves on the road. Super efficient transmitter designed to help pierce "skip." Add illuminated channel selector, auxiliary speaker jack, modulation indicator, and single-knob tuning. Plus exclusive Courier "Safety Circuit" to protect against mismatched antenna, incorrect polarity, and overload. All packed into that remarkably small chassis that fits so conveniently into any auto.

Sorry. There's nothing small about Traveller's guarantee. It's so trouble-free, we had to guarantee it for 10 full years. Iust **\$149**

Complete with crystals for all 23 channels. (Base station power supply available.)



Yes, I'm thinking small. Tell me all about the new Courier Traveller.

Name	PE-86	
Address		
City	County	
State	Zip	

PRODUCTS (Continued from page 22)

protects the cassette assembly. The more expensive "Continental 450A" has volume, tone, balance, and record level controls, and keyboard push buttons. The latter also boasts a digital counter with automatic zero re-set and a vu meter. Both units come in attractive cabinets.

Circle No. 79 on Reader Service Page 15

SOLID-STATE CB TRANSCEIVER

Streamlined controls for easier operation are featured in *Amphenol's* Model 777 solid-state CB transceiver. Designed with frequencysynthesizing circuitry for full 23-channel operation, both transmitter and receiver are always "locked-in" on frequency. An illumi-



nated and magnified channel selector switch permits simultaneous dialing of any single transmit and receive channel selected. Volume, on-off,

and adjustable squelch are combined in a single front panel control, while primary TR switching is accomplished by a push-to-talk button on the microphone. The Model 777 is packaged in a rugged $6\frac{1}{2}$ x 2" x 10" low-profile case. It can be dash-mounted or placed on an optional pedestal-mount power supply for use in home or office.

Circle No. 80 on Reader Service Page 15

ELLIPTICAL MAGNETIC CARTRIDGE

Major features of the new ADC 10/E-Mark II magnetic cartridge developed by Audio Dynamics Corporation are increased resiliency, greater stylus deflection, and a capacity for absorbing shock that makes the cartridge virtually indestructi-

virtually indestructible when used under proper conditions. The broadening of the tracking force range will permit a greater number of people to benefit from the induced magnet principle employed. Originally rated at ½ to 1



gram, the new cartridge will now track at up to $1\frac{1}{2}$ grams; the additional half gram encompasses most systems currently in use. Like the 10/E, the Mark II combines infinitesimally small stylus tip mass with high compliance.

Circle No. 81 on Reader Service Page 15

ALUMINUM CABINETS

Attractive as well as functional, the new line of cowl and standard type aluminum cabinets announced by *Houle Mfg. Co., Inc.,* is available in many sizes. Each cabinet is composed of a chassis, front and rear panels, and a onepiece top cover. The front and rear panels are interchangeable (one is plain aluminum, the other perforated aluminum), while the top cover can be either leather grain aluminum or perforated aluminum. The perforated pieces provide for speaker venting and heat dissipation.

Circle No. 82 on Reader Service Page 15

STEREO AMPLIFIER

How small is a cigar box? Kenwood's KA-2000 stereo amplifier is said to be smaller $(10\frac{4}{3} \text{ x } 4\frac{1}{3})$, yet will deliver 40 watts, IHF Standard 4 ohms, and 35 watts, IHF Standard 8 ohms, with 13 watts continuous power per



channel (0.5% T.H.D.). Frequency response is 20-50,000 Hz \pm 1 dB. Built-in circuits include a tape monitor switch, loudness control, and bass and treble control, plus a stereo headphone jack. The KA-2000 carries a 2-year warranty on parts and labor.

Circle No. 83 on Reader Service Page 15

"RABBIT EARS" ANTENNA

Something new in indoor TV antennas! The "Monitor 1000" introduced by Gavin Instruments is a "rabbit ears" antenna incorporating fold-away dipoles and a synchronized rotating scanner which makes it unnecessary to rotate the antenna base. The chromeplated brass dipoles are rugged and highly conductive. Available with either a walnut or sandalwood finish, the "Monitor 1000" is a broadband VHF-FM-UHF unit.

Circle No. 84 on Reader Service Page 15

VHF MOBILE CONVERTER

Your car radio can become a VHF receiver if you install the MC-1 mobile converter devel-

oped by Petersen Radio Co., Inc. Crystal-controlled to any one frequency from 25 to 175 MHz, the MC-1 tunes to any tube or transistor broadcast radio at 1000 kHz. The unit has a single wing-



nut mounting, and incorporates three highgain silicon transistors, a zener diode voltage regulator, and a panel light indicator. Installation time is less than 15 minutes.

Circle No. 85 on Reader Service Page 15

POPULAR ELECTRONICS

No woman should be allowed to drive alone at night...

...without citizens two-way radio

Sure as fate it's going to happen—the inevitable inconvenience on the highway that could turn into a nightmare for someone close to you.

Unless, of course, her car is equipped with citizens two-way radio to close the gap between auto and help *instantly* when trouble occurs.

To more than a million American families, citizens two-way radio already has become not only a marvelous everyday



convenience but a vital and irreplaceable communications link. It can bring a squad car, travel information, a friendly voice or a loaf of bread with equal facility. And for less than the cost of a new set of tires.

Can you think of a better way to promote family togetherness or peace of mind?

ELECTRONIC INDUSTRIES ASSOCIATION 2001 Eye Street, N. W. Washington, D. C. 20006 Citizens Radio Service Section



CIRCLE NO. 17 ON READER SERVICE PAGE

MORE POWER! MORE PUNCH! MORE RANGE!

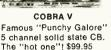


Sec. 1982.2

Our latest and best! Ready to operate on all 23 channels. Solid state throughout – 23 silicon transistors and 9 diodes! 100% modulation means greater power output, more punch, increased range. It's a B&K breakthrough ... at a breakthrough price ... only \$169.95.

south







TE CITIZENS & TRANSCRIVER

A proven 23 channel CB performer. Extra range and power. \$214.95



A Division of Dynascan 1801 W. Belle Plaine Avenue, Chicago, III. 60613 Where Electronic Innovation Is A Way Of Life

Send for CB catalog. Canada: Atlas Radio Corp., Ontario Export: Empire Exporters, 123 Grand St., New York 13, U.S.A.

CIRCLE NO. 6 ON READER SERVICE PAGE

POPULAR ELECTRONICS

ŧ

COVER STORY

The mazing "PEOPLE DETECTOR"

BUILD A 1968 MODEL OF THE FAMOUS PROXIMITY RELAY— 100% PASSIVE— OPERATIONALLY STABLE— 3-FOOT RANGE

BY LOUIS E. GARNER, JR.

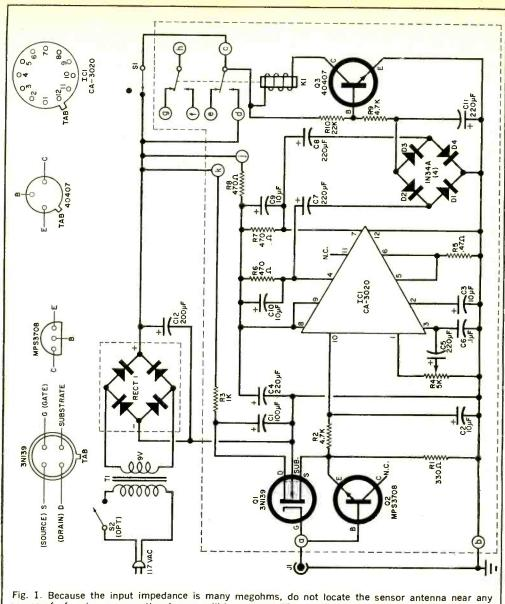
THERE ARE many ways to detect the presence of a person by means of electronic techniques such as ultrasonics, light beams (both visible and ultraviolet), microwave radar, r.f. capacitance relays, etc. All of these systems, however suffer from a common disadvantage they either radiate or emit some form of signal, and therefore leave themselves open to detection—and circumvention by skilled intruders having a good working knowledge of electronics.

The tables are now turned, and even the most talented intruder is in for an

June, 1968

unpleasant surprise when he comes up against the amazing "People Detector," shown both on the front cover and in the photo above. An entirely *passive* device which does not radiate or emit any type of signal, it cannot be detected or circumvented by conventional means.

Under maximum sensitivity conditions, the People Detector" can respond to a person coming within several feet of its sensor antenna; and, once discovering an intruder within its protective field, it can sound an alarm, summon a guard, actuate machinery, turn the lights on, op-



source of r.f. noise, as operational range will be reduced. The metal antenna can be any shape desired.

erate a counter, release tear gas, or perform any task that can be "activated" by an electrical signal.

If desired, the sensitivity can be reduced so that the effective range of the "People Detector" is measured in inches, and the device can then be used as a proximity control for advertising displays, automatic door openers, as a safety or manufacturing control for industrial equipment, as a limit control, and in dozens of other ways. It will even detect the presence of large animals and can serve as a trigger for a flash camera in wildlife photography.

Construction. DO NOT remove the eyelet surrounding the MOSFET leads until instructed to do so later in the text. The "People Detector" circuit in Fig. 1 should be constructed on a printed circuit board such as that shown full size in Fig.

POPULAR ELECTRONICS




Fig. 2. This actual-size PC board foil layout should be made on a glass-epoxy board, rather than paper phenolic, to reduce the possibility of poor operation due to stray leakage paths.

PARTS LIST

C1-100-µF, 15-volt electrolytic capacitor

- C2, C3—10-µF, 15-volt electrolytic capacitor C4, C5, C7, C8, C11—220-µF, 6-volt electrolytic
- capacitor
- -0.1-µF, 12-15 volt disc ceramic capacitor C6-
- C9. C10—10-µF, 25-volt electrolytic capacitor C12—200-µF, 15-volt electrolytic capacitor D1, D2, D3. D4—1N34A general-purpose ger-
- manium diode
- IC1-Linear integrated circuit amplifier (RCA CA-3020)
- J1-Coaxial microphone jack (Amphenol 75-PC1M, or similar)
- K1-D.p.d.t. relay, 12-volt, 40 mA coil
- Q1-3N139 n-channel MOSFET (RCA) Q2-MPS 3708 npn transistor (Motorola)
- 03-40407 npn transistor (RCA) R1-330-ohm, ½-watt resistor
- R2. R9-4700-ohm, 1/2-watt resistor
- R3-1000-ohm, 1/2-watt resistor
- R4—5000-ohm trimmer potentiometer (CTS X-201, or similar) R5-0.47-ohm, ^{1/2}-watt resistor
- R6, R7, R8-470-ohm, 1/2-watt resistor
- R 10-22.000-ohm, 1/2-watt resistor
- RECT 1-Bridge rectifier assembly, 2 amp (Varo VS-148, or similar)
- S1-S.p.d.t. slide switch
- S2--S.p.s.t. switch (optional)
- T1-Power transformer: primary, 117 volts; secondary, 9 volts, 100 mA (Southwest Technical Products Corp. P9-1 or similar)
- Misc.—Etched circuit board*, four-lead transistor socket, line cord and plug, antenna plate (cop-per-clad PC board), short length oj RG-58/U coax cable, coaxial microphone connectors (male and female), female chassis-mount line receptacle, 117-volt neon-lamp assembly (with internal resistor), small metal case (approx. 4½" x 6" x 2"), screws, nuts, wire, solder, etc.
- Optional-Lock-type s.p.s.t. power switch, alarm bell or buzzer, alarm power supply, heavy-duty 12-volt battery, power relay

*A pre-etched and drilled circuit board is available from Southwest Technical Products Corp., 219 W. Rhapsody, San Antonio, Texas 78216 for \$2.65 postpaid. A complete kit, including circuit board and cabinet, less optional accessories, is available for \$18.50.

2. Use a glass-epoxy base copper-clad board rather than the more common paper-phenolic type to avoid leakage which may reduce sensitivity or impair operation. Remember that you are dealing with a very high input impedance circuit.

Install all the components except Q1. after first making sure that the polarity of the semiconductors and electrolytic capacitors are correct, as shown in Fig. 3. Mount a conventional four-lead transistor socket at the Q1 position.

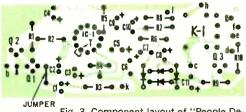


Fig. 3. Component layout of "People Detector." Use transistor socket for O1.

After the other components have been mounted, and the circuit double-checked. remove the eyelet from Q1's leads, and slip the transistor into the socket, avoiding contact with the gate lead. If possible, install the substrate and source leads first. Once mounted in its socket, Q1 is protected by Q2

For optimum performance, the PC board should be mounted on four short standoff spacers (one at each corner), in a shielded metal housing. A good-quality coaxial microphone jack is used for J1. In the author's model, the K1 "h" and "g" contacts switch a.c. power to a con-

June, 1968

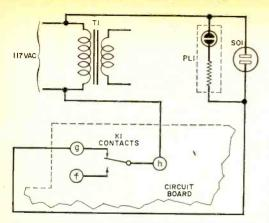


Fig. 1. One method of connecting a power outlet socket to relay K1. PL1 indicates power condition.

ventional a.c. receptacle mounted at the rear of the metal cabinet. This wiring is shown in Fig. 4. A 117-volt neon lamp pilot light assembly (with internal resistor) can be connected in parallel with this outlet to indicate when the outlet is activated.


Almost any antenna configuration can be used, ranging from a short length (10" to 12") of wire attached directly to the J1 center terminal to a small metal plate connected to J1 via a short length of low-capacitance coaxial cable, such as RG-58/U. Only the center lead connects the metal plate to the center terminal of JI, so make sure that the coax braid makes contact only at J1. The metal plate (or copper-clad PC board if you prefer), can range from two to eight inches square, and shape is unimportant.

Several factors determine the maximum sensitivity that can be attained in a given installation: antenna size (metal plate area), connecting coax cable length, and the amount of a.c. "noise" present. As a general rule, the larger the antenna plate and the shorter the connection cable, the greater the instrument's sensitivity. Where possible, the coax cable length should be kept under three feet.

The power supply can be mounted in the same case as the instrument using conventional point-to-point wiring.

Adjustment. Under ideal conditions, and with a moderately large antenna, the unit will respond to a person's movements at a distance of up to eight to ten feet (with R4 set to maximum sensitivity). In some cases, it may be difficult to achieve this range due to local electrical interference, *i.e.*, local radio transmitters, fluorescent or neon lamp noise, motor noise, or any type of arcing. In such a case, the range may be reduced to three or four feet.

Once the system has been installed,



POPULAR ELECTRONICS

The neat layout within the device contributes to its excellent operation. Unidentified resistor at far left is the current-limiting resistor selected for operation of the neon lamp (PL1). The relay shown here (s a Price Electric 226-24P (furnished with kit), although any other 12-volt, 40-mA coil d.p.d.t. relay wiring from the PC board.

adjust R4 for the desired control range. Move toward (and away from) the antenna sensor plate to activate the instrument. If you require a limited range -2''to 18'' for proximity control purposes no difficulties should be encountered. On the other hand, if you are seeking maximum range for intruder alarm or safety control applications and find that adjust-

HOW IT WORKS

The "People Detector" operates by detecting and responding to a very small change in its antenna-(sensor)-to-ground capacitance. This action is achieved by an input stage having a very high input impedance—in this case, an insulated gate field effect transistor, or IGFET, usually called a MOSFET, for metal oxide semiconductor field effect transistor.

The sensor antenna is directly connected to the gate of QI, allowing a small static charge to accumulate on the gate. Note that the gate in a MOSFET is not directly coupled to the semiconductor: therefore, the accumulated charge on the gate (ignoring Q2 for the moment) has no place to go and establishes a fixed bias. The gate charge determines the current flow between QI's drain (D) and source (S); therefore, any change in the value of gate bias produced by a person approaching the sensor antenna will cause a current flow through QI. Bipolar transistor Q2, diodeconnected between QI's gate and source electrodes, is not a functional part of the circuit, but only serves as a zener diode to prevent an excessive gate static charge which could damage the MOSFET.

The output signal from Q1, developed across R1, is coupled through a low-pass filter (R2-C2) to remove the possibility of triggering by nearby radio transmitters, and is passed to the input of an integrated circuit (IC1). This IC contains seven npn transistors, three diodes, and eleven resistors, which make up a high-gain, wide-band, general-purpose amplifier with push-pull output. The output signal from the IC is generated across R6 and R7, and coupled via C7 and C8 to a bridge present across capacitor C11 will then be proportional to any change in the antenna-to-ground capacitance. Potentiometer R4 determines the gain of the IC amplifier, hence is used as the sensitivity control.

"Fail-safe" performance is obtained by biasing relay driver Q3 to its conducting state for normal operation, thus keeping relay K1 closed. If the operating power, transistor Q3, or the relay coil should fail, the relay armature will drop out, closing contacts "g" and "h." and thereby actuating the external alarm equipment. When the detector is activated, the negative voltage developed across the bridge rectifier will "buck" the bias on Q3's base. If the sensor antenna capacitance to ground changes, this bias will then cut off Q3 to drop out the relay, sounding the external alarm.

Relay KI is connected so as to permit optional "latching" operation, as may be required for burglar alarm and safety control applications. Note that Q3's collector and base voltage is supplied through relay contacts "c" and "d," shunted by switch SI. As long as SI is closed, the instrument resets itself automatically after activation (there is a short inherent time delay built in). If SI is open, Q3's collector and base voltage is removed when the relay opens; KI remains open (latched) until it is manually reset by closing SI. ing the sensitivity control (R4) for maximum gain causes relay K1 to chatter, you must relocate the antenna plate, use a small antenna, or reduce the gain.

Modifications. Although the author does not recommend changes in the basic circuit, a number of different power supply and output connections can be used to

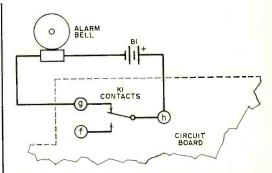



Fig. 5. A remote bell, or other alarm, with its associated battery power can be connected as shown here.

meet individual installation requirements.

For example, a battery (12-volt) can be used in place of the line-operated power supply. You would connect the battery positive lead to the positive input of the "People Detector" (Fig. 1) and the negative lead to the negative input.

The on-off switch (S2 in Fig. 1) is an optional feature and can be replaced



Note location of the 40407 transistor (Q3). A terminal strip is used for neon lamp (PL1) connections.

June, 1968

with a key-operated switch in the interests of safety.

If the instrument is to actuate external equipment requiring relatively large currents (electric motor, horn, heavy-duty solenoid, or any multi-ampere device), a separate power relay controlled by K1is required. The "fail-safe" feature can be retained by using a double-pole relay, connecting the external equipment to the relay armature and the normally closed contacts, and controlling the coil power with K1's "f" and "h" contacts. When K1 opens, the external relay will also open.

Applications. There is virtually no limit to the number of ways in which the "People Detector" can be employed. Generally speaking, however, the instrument's practical applications can be grouped in three broad classes according to the degree of sensitivity needed: long range (3 to 6 feet); medium range (1 to 3 feet); and short range (1 to 12 inches).

Perhaps its most popular long-range application will be in burglar or intruder alarm systems. Here, best results are obtained in installations requiring *point*—

POWER

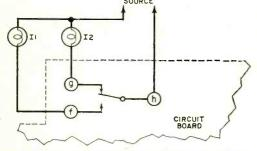



Fig. 6. When someone approaches the sensor antenna, 11 goes off while 12 comes on. This signaling can be used in a number of ways, as explained in text.

rather than area—protection, *i.e.*, where the instrument protects a limited critical spot rather than an entire room—typically a safe, vault, file cabinet, desk, rear entrance, or gun case. The antenna is placed close to the item to be protected, while the alarm device (bell, buzzer, lights, or remote line to a guard station) is operated by a separate power supply, and is switched by K1's "g" and "h" con-



Rear apron view shows the location of the power supply, the output a.c. socket, and reset switch S1.

tacts as shown in Fig. 5. The unit is set up for "locking" operation (S1 open). With 12-volt battery operation feasi-


With 12-volt battery operation feasible, the "People Detector" also can be used as an intruder alarm in field applications (camping or boating, for example), in mobile installations (cars, trucks, campers, construction equipment), or in outdoor storage sheds and construction shacks.

Other long-range applications include its use as a safety control or alarm near dangerous machinery or equipment, at the entrances to classified areas, and, as previously mentioned, as a camera/flash control for automatic wildlife photography.

When set up for medium-range operation, the instrument can be used as an automatic doorbell (antenna by front door, K1 used to operate chimes), to control an electric door opener, as a proximity counter (K1 actuating an electromagnetic counter), for industrial or commercial installations, and to control advertising displays.

A possible circuit arrangement for an advertising display is shown in Fig. 6. Here, the instrument operates two lamps, 11 and 12. Typically, lamp 11 could illuminate a sign carrying a message to attract a customer to the immediate area (Continued on page 93)

POPULAR ELECTRONICS



MAKE A NEW 6-METER RIG FROM A GLOBE SCOUT 680

BY R. L. WINKLEPLECK, WA9IGU

THERE ARE MANY excellent, low-cost, low-power, AM, multiband amateur transmitters on the second-hand market that, with a little expense and a few hours of conversion time and effort, will make excellent 6-meter transmitters. Although the conversion to be described was performed on a Globe Scout 680, any other transmitter of the same type can be similarly converted.

Once the conversion is carried out, the transmitter will operate exclusively on 6 meters, a new front panel can be installed, and all unnecessary controls removed. The photos above and below show the difference between the former Globe



AmericanRadioHistory Com

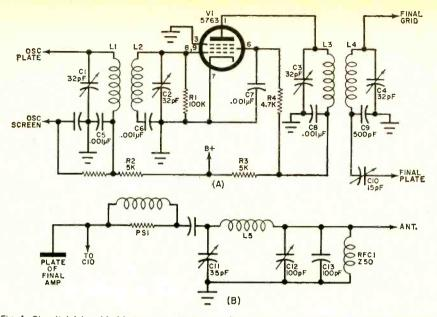


Fig. 1. Circuit (a) is added between oscillator and final, The new output network appears at (b).

PARTS LIST

- C1, C2, C3, C4-32-pF variable capacitor, short slotted shaft
- C5, C6, C7, C8-0.001-µF, 400-volt disc ceramic capacitor
- C9-500-pF, 400-volt disc ceramic capacitor
- C10-15-pF variable capacitor, short shaft C11-35-pF variable capacitor

- C12—100-pF variable capacitor C13—100-pF, 1000-volt mica capacitor

- L1, L2-10 turns of 3011 Miniductor, separated 5 turns, with bottom ends adjacent L3, L4-4 turns of 3011 Miniductor, separated 5 turns, with bottom ends adjacent
- L5-3 turns of 3013 Miniductor
- PS1-Parasitic suppressor: 6 turns of #22 wire, spaced one-wire diameter on 2-watt, large-value resistor body RFC1, RFC2, RFC3-Z-50 r.f. choke (see text)
- R1—100,000-ohm, $\frac{1}{2}$ -watt resistor R2, R3—5000-ohm, 5-watt resistor
- R4-4700-ohm, 1-watt resistor
- V1-5763 vacuum tube
- Misc .- 9-pin socket equipped with shield, 50ohm, 10-watt resistor (optional), silicon rectifier diodes (2-optional), mounting hardware, wire, solder. etc.





Fig. 2. The new circuit installed in the author's Globe Scout transmitter, replacing the original oscillator bandchanging components and output network.

ŧ

Fig. 3. Mount the above chassis components as shown here. The new 5763 tube is shielded and the old rectifier has been replaced by a pair of silicon diodes.



Scout and the spanking new Six Scout. In both looks and performance, you will have a 6-meter transmitter that will be the pride of your shack.

Making the Conversion. Remove the oscillator band-changing components (on the Globe Scout, these are TC3, L1, L2, L4, C5, and C6). Then remove the entire output network between the plate circuit of the final amplifier (6146) and the antenna output (on the Globe Scout, take out L3, L5, L7, C13, TC1, and TC2). Finally, remove the entire SW4 switch.

In the void left by the oscillator components, install a 9-pin socket (fitted for a shield), and build up the circuit of Fig. 1(a) as shown in Fig. 2. Physically, this type of equipment is reasonably spacious and no difficulty should be experienced in finding a place for the added components.

Note that inductive coupling is used between stages to insure a clean signal free of harmonics. The added inductors (coils L1-L5) are mounted on tie strips, as close to their tube terminals as possible, and at right angles to each other. All leads must be short, and the 5763 tube must be shielded.

The new 6-meter output network is shown in Fig. 1(b) and is installed in

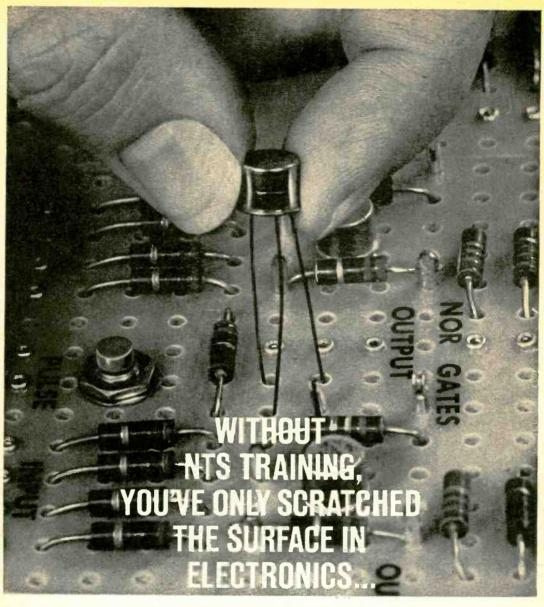
June, 1968

accordance with Fig. 3. Replace the final amplifier (6146) grid and plate r.f. chokes (*RFC2* and *RFC3*) with type Z-50 units, then rewind the plate circuit parasitic suppressor (*PS1*) with six turns of #22 wire, spaced one wire diameter apart.

Neutralization of the final amplifier is made via C10 which is connected between the plate of the 6146 and the bottom of coil L4. This neutralizing capacitor must be insulated from the chassis.

Optional Changes. There are a few other slight changes that improve both operation and appearance. In the model, the rectifier tube (5U4GB) was replaced with a pair of silicon diodes connected in a full-wave configuration. This reduces the heat generated within the cabinet, and also raises the voltage. If you make this change, lift the center tap of the transformer (*PT1*) high-voltage winding from ground, and insert a 50-ohm, 10-watt resistor between the center tap and ground.

Since CW operation was not planned by the author, the phone/CW switch was removed and the circuit wired for phoneonly operation. A small relay was installed and wired to a mike switch for a push-to-talk feature, with an extra set (Continued on page 100)



Only NTS penetrates below the surface. Digs deeper. Example? Take the above close-up of the first transistorized digital computer trainer ever offered by a home study school.

It's called The Compu-Trainer[®] – an NTS exclusive. Fascinating to assemble, it introduces you to the exciting world of computer electronics. Its design includes advanced solid-state NOR circuitry, flip-flops, astable multivibrators and reset circuits. Plus two zener and transistorized voltage-regulated power supplies. The NTS Compu-Trainer[®] is capable of performing 50,000 operations per second.

Sound fantastic? *It is*! And at that, it's only one of many *ultra-advanced* kits that National Technical Schools offers to give you incomparable, in-depth career training.

PROVE IT YOURSELF. SEND FOR OUR NEW CATALOG. SEE THE LATEST, MOST ADVANCED KITS AND COURSES EVER OFFERED BY A HOME STUDY SCHOOL.

NTS...THE FIRST HOME STUDY SCHOOL TO OFFER LIVE EXPERIMENTS WITH INTEGRATED CIRCUIT KITS

You build a computer sub-system using the new, revolutionary integrated circuits. Each one, smaller than a dime, contains the equivalent of 15 resistors and 27 transistors.

And your kits come to you at no extra cost. These kits are the foundation of the exclusive Project-Method home study system...developed in our giant resident school and proven effective for thousands of men like yourself.

With Project-Method, all your kits are carefully integrated with lesson material. Our servicing and communication kits are real equipment-not schooldesigned versions for training only. As you work on each of the projects, you soon realize that even the most complicated circuits and components are easy to understand. You learn how they work. You learn why they work.

NTS Project-Method is a practical-experience approach to learning. The approach that works best! An all-theory training program can be hard to understand - difficult to remember. More than ever before you need the practical experience that comes from working with real circuits and components to make your training stick.

NTS SENDS YOU KITS TO BUILD THESE **IMPORTANT ELECTRONICS UNITS!**

25" COLOR TV 21" BLACK & WHITE TV SOLID-STATE RADIO AM-SW TWIN-SPEAKER RADIO TUBE-TESTER TRANSCEIVER ♦ COMPU-TRAINER[®] ♦ VTVM SIGNAL GENERATOR See them all illustrated in the new NTS Color Catalog.

CLASSROOM TRAINING AT LOS ANGELES: You can take classroom training at Los Angeles in sunny Southern California. NTS occupies a city block with over a million dollars in facilities devoted exclusively to technical training. Check box in coupon.



WORLD-WIDE TRAINING SINCE 1905 4000 So. Figueroa Street, Los Angeles, Calif. 90037



Accredited Member: National Home Study Council Accredited Member: National Association of Trade and Technical Schools

June, 1968



25" COLOR TV Included in Color TV Servicing Courses. With it you advance yourself into this profitable field of servicing work. Color is the future of television, you can be in on it with NTS training.



GET THE FACTS! SEE ALL NEW COURSES AND KITS OFFERED IN THE NEW NTS COLOR CATALOG. SEND THE



NTS GUIDE ELECTRONICS

COMMUNICATIONS

This transceiver is included in Communications courses. You build it. With it, you easily prepare for the F.C.C. license exam. You become a fully-trained man in communications, where career opportunities are unlimited.



YOUR OPPORTUNITY IS NOW New ideas, new inventions, are opening whole new fields of opportunity. The electronic industry is still the fastest growing field in the U.S. There's a bigger, better place in it for the man who trains today. So, whatever your goals are - advanced color TV servicing, broadcasting, F.C.C. license, computers, or industrial controls, NTS has a a highly professional course to meet your needs.



WE CALL IT A TRANSISTOR—BUT 20 YEARS AGO IT WAS AN UGLY DUCKLING

by Daniel M. Costigan

T HE BIRTH of the transistor was not something that happened overnight. It marked the culmination of many years of dreaming and searching, not only by scientists, but by a couple of generations of quixotic tinkerers as well, seeking to extract from a tiny chunk of the mineral galena some magical energy that might eliminate the need for power-consuming vacuum tubes in radio receivers. Some of these experimenters actually produced crystal sets that could operate loudspeakers—at low volume—perpetually and without need for external power.

These devotees of the galena mystique thrived for some thirty years on trialand-error and wishful thinking. During this time, they were joined by a handful of scientists who worked unnoticed behind the scenes, taking a more methodical approach to essentially the same goal. The scientists were mostly engineers, metallurgists, and physicists who had been recruited by industry—some of them from university faculties—to help seek new ways to improve the efficiency of electric power and communications devices.

Finally, in the late 1940's, the quest for the crystal that amplifies ended in triumph for a trio of distinguished industrial scientists. The year 1968 marks the 20th anniversary of what has since become recognized as one of the most momentous events in the annals of electrical science.

How The Quest Began. The primordial spark to which this quest can be traced occurred around the turn of the century when the need for a practical rectifying device arose almost simultaneously in two budding young industries: electric power, and radio.

In electric power, the advocates of alternating current had won their battle against the d.c. interests and had begun to distribute a.c. power on a wide scale. This meant that some kind of practical converter, other than a motor-generator, would be needed to permit the operation of d.c. apparatus—battery chargers, electroplating equipment, telephonic devices, etc.—on commercial a.c. power.

The rectifying properties of selenium had been known for nearly a century, but it wasn't until 1924 that semiconductor rectifiers became commercially available.

POPULAR ELECTRONICS

By the early thirties, copper-oxide rectifiers had come into wide use as converters. Selenium, which had at first proved unsatisfactory for use in power conversion, was gradually improved and eventually surpassed copper-oxide in popularity.

The names Mott and Schottky are two that stand out in connection with the early evolution of rectifier theory. Working independently of one another—Sir Nevill Mott in England and W. Schottky in Germany—both men concluded that rectification took place in a thin electrical barrier that formed at the junction of a metal contact and a semiconductor. Schottky called this surface barrier an "inversion region" within the thickness of which a change of conductivity took place. The theory was to play a prominent role in the reasoning that later led to the invention of the transistor.

The "Coherer." Radio's need was for a practical rectifying detector of received signals, and it arose with the advent of voice transmission. In its embryonic stage (1894 to about 1906), a radio receiver had at its heart a "coherer," in which metal filings clung together on exposure to electromagnetic disturbances, thereby varying the current in a local battery circuit. The disturbances were set up by a spark transmitter being turned on and off with a telegraph key.

First used by England's Sir Oliver Lodge in 1894, the coherer* had been steadily improved in design and had reached a fairly high level of refinement by 1900 when Professor Reginald Fessenden of the University of Pittsburgh succeeded in transmitting voice on a continuous wave.

Radio suddenly found itself faced with much the same situation that had created the need for rectifiers in the electrical industry. The transmitted radio wave became a "carrier," its cargo a modulation envelope that was electrically self-cancelling until the alternating current could be made to flow in one direction only. Radio detection thus became a matter of rectification.

Fessenden's first detector was an electrolytic device of his own design. It was highly sensitive, but also critical and unreliable.


The first practical crystal detectors appeared in 1906. The one invented by G. W. Pickard used silicon and featured a "catwhisker" (fine wire) contacting arrangement similar to that suggested by a German experimenter named Braun some 30 years earlier. Another type, invented by H. H. Dunwoody, an executive of the De Forest Wireless Company, used a small chunk of carborundum clamped between two electrodes.

Vacuum Tubes and Diodes. The crystal detector reigned supreme until the early twenties when the vacuum tube began to make inroads. Silicon had proved to be the most stable crystal, but galena (lead sulphide) was the most sensitive and therefore the most popular.

As in everything, however, it takes power to beget power; thus, there were the inevitable "A" and "B" supplies wherever vacuum tubes were used. What's more, some of the power had to be wasted in heating the tube filament an unfortunate requisite that was to impose serious restrictions on the tube's useful life and on the design of the tubeusing equipment.

Crystal detectors needed no external

Sir Oliver Lodge (1851-1940) made many important contributions to wireless transmission and reception, which led to UHF transmission techniques.



^{*}For more details, see article entitled "The 'Coherer'" which appeared in the May, 1967, issue of POPULAR ELECTRONICS.

power supply; they were simple and compact, and there was no heat problem. But they couldn't amplify—at least not until a group of scientists at a major industrial research laboratory had undertaken an intensive investigation into the mysteries of solid-state semiconductors.

In 1934, the Bell Telephone Laboratories began to develop fixed semiconductor diodes for use in microwave experiments. The earlier ones were silicon and germanium point-contact devices resembling the "fixed" detectors that had been used in some crystal broadcast receivers. ("Point-contact" is a sophisticated term for the old familiar catwhisker.) The more advanced junction diodes were developed during and immediately following World War II.

A New Turn. Walter H. Brattain had come to Bell Labs shortly after having received his Ph.D from the University of Minnesota. His involvement during the thirties in the study of electrical conductivity in semiconducting materials eventually brought him in contact with William Shockley, a brilliant young Ph.D who joined the staff in 1936 and soon began to form some ideas of his own on the potentials of semiconductors.

In that same year (1936), Dr. Mervyn Kelly was appointed Director of Research

Professor Reginald Aubrey Fessenden (1866-1932), a pioneer in wireless communication, was the first man to voice-modulate a continuous-wave carrier.



at Bell Labs, and one of his first acts was to assemble a team of physicists to formally explore the behavior of electrons in solids. Brattain and Shockley were among those selected.

Since the late thirties, Shockley had been entertaining the notion that a semiconductor ought somehow to be able to amplify an electric current. His attempts to achieve "valve action" in a copper-oxide device were interrupted by World War II. Immediately following the war, he constructed a special device based on a scheme he had worked out on paper. But, as is so often the case, what appeared workable on paper did not work in actuality.

Ironically, the device that had failed was the forerunner of the field-effect transistor (FET), which was to re-emerge many years later to be heralded as one of the more important advances in solid-state technology. Had Shockley's experiment been successful—if more had been known about the characteristics of semiconductor materials—the development of solid-state devices might have taken a completely different course.

It was about the time of Shockley's "field-effect" experiment that the Bell Labs team was enhanced by the addition of a new member. He was John Bardeen, a 37-year-old theoretical physicist and former university professor whom Shockley had personally recruited. During the preceding decade, Bardeen had done extensive work in the field of electroconductivity in solids. The fact that Shockley's experiment had not yielded the expected result interested Bardeen and set him working on a theory to explain why.

Breakthrough. Taking his cue from Mott and Schottky, Bardeen theorized that surplus electrons gathered at the surface of a semiconductor and became immobilized so that, in effect, they acted as a sort of barrier to externally applied currents. To test his "surface states" theory, he and Brattain performed a series of interesting experiments.

At first they used a liquid electrolytic as a current-carrying medium between one side of a power source and the surface of a piece of semiconducting silicon. They found that by passing a current through the electrolyte, the surface

charge on the silicon could be altered.

This led Brattain to suggest a slightly modified approach. Germanium was substituted for silicon, and a thin layer of gold for the electrolyte as the special contacting interface. Two currents were made to flow in opposite directions through the germanium, one between the gold contact and a solid connection at the base of the material, and the other between the base connection and a catwhisker contacting the surface near the gold contact. As had by now been anticipated, varying the one current produced corresponding variations, but of greater magnitude, in the other. Amplification had been achieved!

The technical explanation for the phenomenon was highly complex and dealt with such things as atomic valences, "holes," "donors," and "defect conductivity." Stated simply, what had happened was that the tiniest plus charge at one of the two contact points on the semiconductor surface had drawn off enough of the material's surplus electrons to create "holes," which, in turn, were attracted to the adjacent negative point and therefore functioned as vehicles by which the lesser current could influence the greater one. In essence, then, the semiconductor had become a variable resistance, enabling control of current flow in one circuit by varying the current in another.

By the close of 1947, experiments had proved the new device capable of amplifying audio frequency signals. Bardeen and Brattain quietly announced their discovery via a letter to the editor of "The Physical Review," published in the July 15, 1948, issue.

The First Transistors. The name transistor, by which the device was to become known, was suggested by another Bell Labs physicist, John R. Pierce. Pierce observed that, where a vacuum tube amplified by transconductance—the effect of the grid voltage on plate current —the new device did its amplifying by what might more aptly be termed "transresistance." The name may also be thought of as suggesting the transfer of signals through a varistor, a varistor being a semiconductor diode whose electrical resistance decreases substantially with a moderate increase in applied volt-

age. (Varistors are often used as buffers to protect delicate components from voltage surges.)

The first transistors produced in quantity in the laboratory contained a tiny chunk of slightly impure germanium on which two "catwhiskers" converged, *contacting* the surface at *points* less than a hair's breadth apart.

William Shockley, meanwhile, continued to pursue his own ideas on how best to make a semiconductor amplify. His quest led to the invention, later in 1948, of the *junction* transistor in which transistor action was achieved by the sandwiching together of *p*-type (electron deficiency) and *n*-type (electron surplus) semiconductors. Shockley's design, although at first more difficult to fabricate, proved more predictable in its properties and less fragile than its "point contact" predecessor, and was therefore soon to supersede it. The junction transistor was introduced early in 1951.

Overcoming Obstacles. A major obstacle to mass production was the requirement that semiconductor materials contain carefully controlled degrees of impurities to insure the proper electrical imbalance. This meant starting with a nearly pure substance and then adding adulterants (such as arsenic or gallium) by a carefully controlled doping process. The introduction of zone refining in 1955 was the first big breakthrough in high volume production of the basic materials.

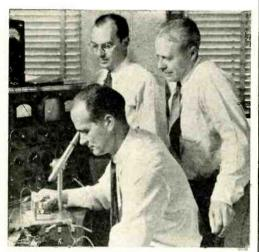
In recognition of the magnitude of the revolution they had kindled, the transistor's trio of inventors—Shockley, Brattain, and Bardeen—were awarded the 1956 Nobel Prize in Physics.

But, during the middle fifties, the widely acclaimed little device still suffered a number of serious shortcomings. For one thing, it was critically temperature-sensitive and therefore unable to handle power beyond a fraction of a watt. What's more, it was noisy and unstable, had ridiculously low input impedance, and was a sluggish device whose switching speed and frequency response left much to be desired.

These shortcomings, however, were gradually overcome as new manufacturing processes were introduced and semiconductor materials with improved elec-

trical characteristics were developed. By the late fifties, the reliability of the device had already begun to exceed that of vacuum tubes.

The year 1957 was the best ever for the sale of vacuum tubes. Unit for unit, they were still outselling transistors by thirteen to one. But the gap was rapidly narrowing, with the turning point due in the early sixties. (In 1959, 77.5 million germanium transistors were sold for a total of 151.8 million dollars, at an average price of \$1.96 per unit. By 1966, the picture was considerably changed: 368.7 million units were sold for a total of 164.5 million dollars, an average price of 45 cents each!)



William Shockley, John Bardeen, and Walter H. Brattain, co-discoverers of the transistor, received the 1956 Nobel Physics Award for their invention.

Further Improvements. New developments followed in rapid succession, and with them came a whole new electronics vocabulary: *p*-type, *n*-type, bipolar, diffused junction, epitaxial growth. The grown junction gave way to the alloy junction, which, along with the introduction of the diffusion process, resulted in improved frequency response and switching speeds. It was now feasible to use transistors in computers—a marriage which, in turn, was to enhance the evolution of still faster and more reliable semiconductor devices.

The diffusion process also broke the transistor's power-handling and temperature barriers by facilitating the use of silicon in place of germanium. Mesa, planar, and epitaxial devices emerged as some of the more prominent offshoots of the diffusion technique.

The field-effect transistor, which had continued to lie dormant in the laboratories, seemed to hold the key to some of the improvements still needed—higher input impedance, for example, and lower levels of noise and distortion. Of all semiconductor devices, it came closest to a vacuum tube in characteristics. But the electrical surface properties of the semiconductor material used in its fabrication were critical, and it was not until recently that FET's finally became competitive with other semiconductors.


Similarly, the unijunction transistor, with its single p-n junction, was originally developed in the early fifties, but is just now beginning to emerge as one of the less expensive, more stable, and temperature-resistant devices.

The late fifties saw the introduction of miniature circuit modules, silicon-controlled rectifiers (SCR's), and Esaki's remarkable tunnel diode, with which amplification was possible without the traditional "third element." SCR's shrunk the gap between tube and semiconductor capabilities by providing a highly efficient solid-state replacement for thryatrons and mercury-arc rectifier tubes in power control equipment.


What Does The Future Hold? The pace of development of new transistor types has been absolutely staggering. The list now numbers in the thousands, and it continues to grow as the mighty midget celebrates its 20th birthday.

Apart from its having reshaped an entire industry and opened many new doors, perhaps the most fascinating offshoot of the whole solid-state technology to date has been the subordinate art of microelectronics. Already in the making are integrated circuits so minute that an entire amplifier could hide behind a single transistor.

Solid-state technology has been growing and changing at such a dizzying pace that it is difficult to predict what lies ahead even in the next year or so. Perhaps at this very moment, somewhere in the world, a small but persistent group of experimenters is exploring a radically new concept that may someday render the present technology obsolete. -30-



WANT TO KEEP YOUR MYTHICAL BEASTS AT BAY? WHAT COULD BE BETTER THAN AN



BY LYMAN E. GREENLEE

ONE OF LIFE'S lesser pleasures is hearing your neighbor's cat or dog upset your metal garbage can—at four in the morning! Or, worrying about those expensive new evergreens the landscaper planted that afternoon. Or, listening to snooping animal sounds outside your summer cottage. Or, trying to think of a way to keep that frisky horse, cow, or lamb in its pasture.

With an electric fence, you can forget about any or all of these problems. Presented here is an inexpensive electronic system^{**} that will deliver a disturbing (but harmless) electrical sting to any animal or person touching the item to be pro-

*This project is a solid-state version of the "Electric Fence Charger" which appeared in POPULAR ELECTRONICS, December, 1964.

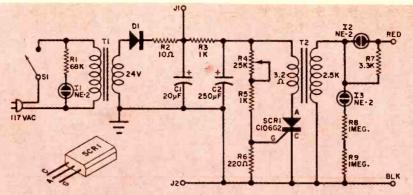


Fig. 1. The device can be powered either from an a.c. power line or from a conventional 45-volt "B" battery. There are no critical parts or adjustments.

PARTS LIST

C1-20- μ F, 50-volt electrolytic capacitor C2-250- μ F, 50-volt electrolytic capacitor D1-Silicon rectifier, 100 PIV, ½ ampere 11, 12, 13-NE-2 neon lamp (without resistor) 11, 12-Banana jack (one red, one black) R1-68,000-ohm, ½-walt resistor P2-10, ohm 12-volt resistor SCR1-Silicon-controlled rectifier (GE C106G2, or similar) T1-Power transformer, 24-volt secondary, 1/2 ambere T2-Output transformer, 2500 ohms to 3.2 ohms Misc.-Metal or plastic case, aluminum front R2-10-ohm, 1/2-walt resistor panel to fit case, terminal strips, snap-in plastic neon lamp holders (one red, one orange-sec text), lengths of red and black insulated test prod flexible wire, hookup wire, solder, hard-R3, R5-1000-ohm, 1/2-walt resistor R4-25,000-ohm, screwdriver-adjust potentiometer R6-220-ohm, 1/2-watt resistor R7-3300-ohm, 1/2-watt resistor ware, etc. A complete kit of parts, including drilled panel, is available from Lyman E. Greenlee, P.O. Box 1036, Anderson, Indiana 46015. Order kit FC-2, R8, R9-1-megohm, 1/2-wall resistor (do NOT use a single 2-megohm resistor) S1-S.p.s.t. switch \$24.95.

tected—or making contact with a simple single-wire fence surrounding the area to be protected.

The fence charger has other applications as well. Since it is capable of flashing a conventional fluorescent lamp bright enough to be seen some distance at night, it can be used as a temporary emergency obstruction light. Or it can serve as a homing light—when placed on a fishing dock, for example. And, because it can be powered by a conventional 45-volt "B" battery, the project can be used anywhere, regardless of the presence or lack of a power line.

Construction. The circuit, diagrammed in Fig. 1, can be built in a metal or plastic utility box. Parts layout is not critical, and all components can be affixed to the front metal cover as shown in Fig. 2. This type of construction makes for easy assembly, wiring, and troubleshooting—in the event that it should ever become necessary. If a metal box is

possible short circuit. Use a heat sink (long-nose pliers on each lead) when soldering the SCR, and toothed look washing and coldering loop

toothed lock washers and soldering lugs for all chassis connections. For ease in output identification, use a red-insulated wire for the high-voltage lead and a black-insulated wire for the ground lead (see Fig. 1). "Power on" indicator *II* should be housed in a red plastic holder, while "operation" indicator *I2* should have some other color plastic holder (orange, for example). Lamp *I3* is contained within the box and requires no plastic mounting.

chosen, make sure that none of the com-

ponents touches the metal to cause a

Operation. Make sure that the far end of the red output lead is not touching anything, then turn on the a.c. power (via S1). "Power on" indicator 11 should glow. When the power is applied for the first time, wait for a few minutes to allow the filter capacitors to form proper-

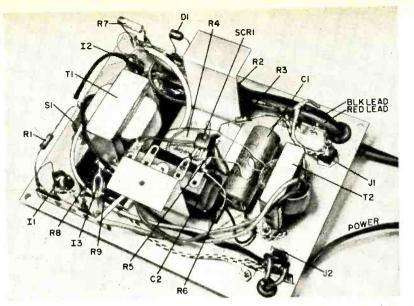


Fig. 2. All of the parts can be mounted on the rear of the enclosure cover plate.

ly. During this initial forming period, the charger will not operate.

After a few minutes, turn off the a.c. power and connect the red and black output leads to a fluorescent lamp (20 watts or more is preferred). Turn the power back on and you will see that the lamp will flash each time the circuit fires. Adjust R4 until the lamp blinks at between 30 and 40 times per minute. This rate is about right for general operation. The rate will vary with temperature, but such variation is not important

Terminal strips are used to support components and also act as tie points for the point-to-point wiring.

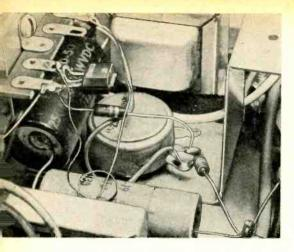
since the pulse frequency is not critical.

A 45-volt, heavy-duty "B" battery can be used to power the charger in remote applications far from commercial power lines. Connect the battery positive terminal to J1 and the negative terminal to J2. Because power on/off switch S1 will not control the device in this mode, you should disconnect the battery when the device is not actually in ser-

HOW IT WORKS

Isolation transformer T1 steps the input line voltage down to 24 volts, which is rectified by D1 and filtered by the combination of R2, C1, R3. and C2 to produce about 45 volts d.c. This voltage would be applied across the 3.2-ohm winding of T2 if it were not for the nonconducting SCR which acts as an open switch. As C2 charges, the voltage across the SCR gate network (R4, R5, and R6) builds up. When the SCR fires to discharge C2 across the T2 primary. As soon as this discharge occurs, C2 has essentially no voltage across it. the SCR returns to its nonconducting state, and the cycle repeats itself. Triggering rate is determined by the setting of R4.

The turns ratio of transformer T2 is such that several hundreds of volts are generated across the secondary for each primary current pulse. This voltage spike is passed, via l2, to the main high-voltage output (the red terminal). Neon lamp l2 will flash each time a load appears across the high-voltage output and ground (black terminal). Although disturbing to both animals and humans, the generated shock pulse will cause no damage and is safe due to its very short duration.



vice. In these remote applications, make sure that both the battery and the charger are kept within a water-proof container at all times.

You can check the operation of the power supply portion of the circuit during power line operation by means of J1 and J2. Connect a 50-volt voltmeter positive lead to J1 and the voltmeter common to J2. The meter should indicate about 45 volts.

Installation. To keep a metal garbage can from being raided, place a small piece of insulating material (plastic, dry wood, or cardboard) under the can to insulate it from the ground. Then connect the red lead from the charger to the can proper, and connect the black lead to a good ground stake near the can. If the ground near the can is slightly moist, the device will work better.

If the can is usually kept on a dry cement or gravel walk, first lay down a piece of metal screen a couple of feet larger in diameter than the garbage can to serve as the ground. Then insulate the can from this ground with a piece of plastic, dry wood, etc. Connect the red lead to the can, and the black lead to the screen. In both cases, ALWAYS be sure that the charger is turned off before a garbage collection—or you may have another kind of trouble!

Any metal object can be protected in the same manner, provided that it is insulated from the ground, and that an intruder must stand on the ground (or a metal screen) in order to touch the metal object. The U-shaped metal pan acts as a support for the front panel to prevent panel distortion.

To make an electric fence, mount a series of electrical standoffs, one to each fence post, along the area to be protected. The height above ground is dependent on the animal you want to keep out (or in), and should be about knee to chest high for most applications. Then run a bare metal wire through the insulators with the far end terminated with an insulator (do not ground this end or any point along the wire), and the near end connected to the red output terminal (high voltage). Drive a metal rod into the ground for the black (ground) lead. A metal fence post or waterpipe can also be used.

Almost any arrangement can be employed to protect various areas, as long as you remember to have the high-voltage lead (red) connected to a bare wire (supported off ground by insulators), and have a good ground connection for the black lead. In very dry soils, it may



The author's unit is mounted within a black plastic case fitted with a carrying handle.

be necessary to provide some form of moisture to insure a good ground contact.

To use the charger as an emergency lamp flasher, simply connect the red and black output leads to each side of a fluorescent lamp (pins not important). A 20-watt lamp can be seen for miles at night.



This is a Special Report-one of a continuing series that POPULAR ELECTRONICS is publishing on Jobs & Careers In Electronics. For many years the TV technician has been a "whipping boy" for the sometimes irresponsible customer. Some customer gripes are justifiable, but many are not, since they can be traced to poor wages. Because the skills required of TV technicians are far out of proportion to their wages, and because technicians are not "unionized," the best men sooner or later leave the field. This Special Report tells what the salary situation is around the country, and offers a number of recommendations for improving the overall picture.

The Editors


LOW PAY, long hours, poorly designed receivers, irascible customers—this is the picture old-timers paint for newcomers to the home-electronics servicing field. And, to some extent, not without due cause. At one time or another, all

receivers of the nation operating. Today, enlightened TV set manufacturers try hard to design serviceability into their products. Customers, after 20 years of learning what TV can and can't do, have mellowed; the really troublesome customers are few and far between. The only remaining factor that deserves more than passing concern is wage scales.

these problems have plagued the man

who makes his living keeping the TV

To find out at what level pay scales now stand, the author recently made a nationwide survey. The results reveal



REGION	F	PPRENTIC	E		OUTSIDE			BENCH	
REGION	HIGH	AVERAGE	LOW	HIGH	AVERAGE	LOW	HIGH	AVERAGE	LOW
WEST	3.00	1.90	1.65	<mark>5.50</mark>	3.50	2.00	5.50	3.80	2.30
CENTRAL	2.50	1.65	1.00	5.00	2.75	1.50	5. 00	3.35	2.00
EAST*	2.25	1.65	1.00	3.25	2.65	2.50	4.00	3.20	2.75

some thought-provoking patterns, not only geographically, but as to who gets paid how much and why. The pay scales can even be compared to wages in other skilled trades.

Regional Pattern. Table 1 shows how the wage scale pattern evolves regionally. The averages are derived from the entire survey sample in each category; the highs and the lows may represent a single return, although single unnatural highs or lows were eliminated to avoid distorting the picture.

"Apprentices" are classified as men with little formal electronics training and less than two years experience. "Outside" technicians are considered to have at least two years training and two to five years experience. Technicians with more than five years experience are in the "Bench" classification.

There are distinct wage differences in the three major geographic regions. The West seems to pay TV technicians more than either the Central or East regions. The East appears unnaturally low. **Population Factor.** Table 2 shows the information used to make up Table 1 resorted to analyze how population affects the wage patterns. There is a sharp change in wage scales around the quarter-million population level. Cities with less than 250,000 people have lower wage levels than cities with more people. However, wages are significantly lower in the million-plus cities than in cities in the 250,000 to 1 million level.

The population-oriented pattern (Table 2) reveals some practical and valuable information. Consider the TV technician apprentice—the beginner in TV servicing. The averages suggest that his prospects are better in a small city—between 50,000 to 250,000 people. There seems to be a greater demand for new trainees in small cities, possibly because experienced technicians have gravitated to the higher wages available to them only in the somewhat larger cities.

The law of supply and demand is probably the reason for the disparity between wages in the medium-sized city and the wages in the major metropolitan

			1				1		
POPULATION	P	PPRENTIC	E		OUTSIDE			BENCH	
GROUP	HIGH	AVERAGE	LOW	HIGH	AVERAGE	LOW	HIGH	AVERAGE	LOW
UNDER 50,000	2.25	1.55	1.00	3.15	2.25	1.50	5.00	3.15	2.50
50,000 TO 250,000	2.50	2.05	1.50	4.00	2.85	2.00	4. <mark>0</mark> 0	3 .20	2.00
250,000 TO 1 MILLION	3.00	1.70	1.00	4.50	3.15	2.00	5.00	, 3.65	2.30
OVER 1 MILLION	2.50	1.65	1.00	5.00	2.90	1. <mark>85</mark>	5.50	3.35	2.50

areas. With a larger labor force in a large city, it is natural that more TV technicians are available. Shop owners don't have to pay as much to hold satisfactory employees. Trained TV technicians—on the average—do better in the not-so-huge cities.

In small towns and cities, wages seem always to be lower. This fact is usually offset by reduced living costs, primarily rents and the cost of personal services. However, it's obvious that no man with a family could afford to be an apprentice TV technician in any except the higher-paying shops.



"...no man with a family can afford to be a TV technician ..."

"Big City" Wages. One factor revealed by the survey doesn't show up in the tables. The only reports of wages being above \$5 an hour came from very large cities: Chicago, Detroit, Los Angeles, and New York. This is not to say these top incomes aren't available elsewhere, but their likelihood outside the giant cities is remote.

The TV service technician working in medium and large cities fares about equally with workers in other skilled trades. A limited investigation into this facet of the wage picture turned up the following figures in the New York City area.

Computer programmers and key-punch operators make \$3.50 to \$5 an hour, trainees usually \$3; lab technicians (medical), \$3 to \$4.50 an hour; lab technicians (electronic), \$3 to \$5; machinists, \$3 to \$5; maintenance mechanics, \$3 to \$4.50; teachers, \$2.75 to \$6; technical writers, \$4 to \$6.50; temporary unskilled help, \$2; and truck driver/delivery men, \$3 an hour and up.

The Brain Drain. Home-electronics servicing loses an inordinate number of practitioners to "industry" each year. There

June, 1968

are several reasons, but the outstanding one is that large companies make the employment package more attractive than the small radio/TV service shop.

Sometimes the bait is a better salary. but not as often as you might think. Frequently the difference lies in fringe benefits. Company-paid or shared hospitalization insurance, paid vacations and holidays, aid in broadening education, sick leave, more satisfactory working surroundings, retirement pension plans, Christmas bonuses, and so on, Some of these benefits may be offered in the TV servicing industry, too, but very sparingly. The only fringe benefits that seem general among service-shop emplovees are paid 2-week vacations and holidays, and health insurance (usually shared). A few shops furnish uniforms or shirts, if wearing them is required.

Where there are service-technician unions, the fringe-benefit package is better—pensions, longer vacation (3 or 4 weeks for long-time employees), better health insurance plans, more paid holidays, etc.

With good technicians in short supply in many localities, it isn't uncommon to see newspaper ads with offers of inflated salaries. Some figures are real. Others depend on a long, long work week, and perhaps even on commissions from selling receivers or accessories.

A TV dealer in Ohio warned of another high-wage gimmick. A good technician was wooed away from his small-shop job paying \$150 a week by an offer of



"...a serious problem is finding ways to upgrade wage levels..."

nearly \$200 a week. Working hours were normal; no commissions or selling were involved. However, as it turned out, he was hired during a rush period, and his high salary was an emergency measure. After 10 weeks, he was laid off.

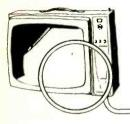
The home-electronic servicing business in most areas faces a serious problem in finding ways to upgrade wage levels and bring them into line with the remainder of the electronics industries. It's that, or live with the prospect of gradually losing all the good technicians. The TV industry can't afford the black eye of repeated accusations of incompetence.

What Can Be Done. There are two sides to the wage picture, and they are clearly delineated. The technician who is underpaid wants to know how he can earn more. The radio/TV shop owner wants to know how he can pay more. The solution has to be a joint accomplishment. One section of our survey uncovered some glaring flaws—several so flagrant they should be obvious. A technician who is on the low end of the pay scale can often do a lot about eliminating these flaws himself.

The importance of a *neat personal appearance* was mentioned more often in our survey than any other quality. This is no indication that any shop owner wants untrained "dandies," but the owner is certainly looking at prospective employees with an eye to what customers may think of them. Neatness is so easy to achieve, it shouldn't need discussion.

A pleasant manner is second in demand, and goes with neatness. The idea is to make a good impression on the customer. Courtesy, politeness, consideration—everything that contributes to a good impression is a plus for the technician, and shop owners pay more to keep those pluses working for them.

Competence wasn't mentioned quite as often, but is related to the lack of ade-



"...if you don't charge enough, you can't pay a good wage ..."

quate training. Shop owners have stories of job-hunters who truly believe they are good technicians, yet who simply can't face any but the most elementary TV servicing problems.

T

If you're a radio/TV technician who hasn't made the grade, your only hope is to face whatever technical shortcomings you have and set about correcting them. If you don't really know what they are, there's still hope; you can take an exam.

A good examination is conducted by the National Electronic Associations, 5302 West 10th Street, Indianapolis, Indiana 46224. This organization has developed a voluntary certification program for service technicians. The certification exam, which is given for a very small fee, will show in what respect your technical knowledge is lacking, if it is. If you're interested, drop N.E.A. a note asking where and when you can take the exam. The certificate you get when you pass doesn't open a lot of doors, but it does show proof of technical knowledge.

Once you are aware of your weaknesses, and if you want to move up that wage ladder, you simply have to begin studying. Home study courses, seminars sponsored by manufacturers, distributors, and associations, resident technical schools, and even books on the subject can help you fill the gaps. The technician who doesn't catch up and keep up is doomed to low wages.

Most of the respondents to our survey were pretty specific about the areas of training they feel are most neglected among TV technicians. The shortage of competent service technicians for transistorized equipment (radio receivers, hi-fi, TV receivers) is acute. Shop owners and service companies pay "top dollar" for men who can repair these devices *properly*. The same is true for color TV receivers, which have grown in numbers faster than men can be hired to install them and keep them running.

The Service Charge. Simple arithmetic proves that a radio/TV repair shop that doesn't charge enough can't pay a good wage. To illustrate this point, we tabulated our analysis of service call charges by region (Table 3) and by population (Table 4).

Again, the most significant information comes from the breakdown by population. Average service charges increase directly with the size of the city. Also, service charges are higher for color than for monochrome receivers. The paradox

TAB	LE 3: TV S	ERVICE CA	LL CHAR	RGES BY	REGION	
REGION	MO	NOCHRO	ME		COLOR	
REGION	HIGH	AVERAGE	LOW	HIGH	AVERAGE	LOW
WEST	12.95	8.75	2.50	15.00	10.75	5.00
CENTRAL	10.95	7.50	3.00	12.95	9.25	4.95
EAST	7.95	5.50	4.00	12.50	7.75	4.00

POPULATION	мо	NOCHRO	OME	COLOR				
GROUP	HIGH	AVERAGE	LOW	HIGH	AVERAGE	LOW		
UNDER 50,000	9.50	6.00	3.00	12.50	8.25	6.00		
50,000 TO 250,000	6.95	6.75	3.00	12.95	9.00	4.00		
250,000 TO 1 MILLION	11.50	7.50	4.00	15.00	9.50	5.00		
OVER 1 MILLION	12.95	8.00	3.00	14.95	10.00	4.95		

is that in the "over-a-million" cities there are lower salaries, yet the average service charge is higher. The answer is simply that the overhead of a large-city TV service shop is frequently double small-town overhead.

Cheap service calls tell a sad story. A TV service shop that only asks \$3 for a service call is in no position to pay its employees a satisfactory wage.* By and large, service charges for TV repair are substantially lower than charges for servicemen repairing dishwashers, washing machines, refrigerators, etc., and many responsible TV repair shop owners seemingly fail to realize that service charges can be increased without adversely affecting business volume.

For example, a small California service company reported that about three years ago it paid its technicians \$2.50 an hour and that the maximum for color TV service house calls was \$7.50. The overhead of the shop always kept profits virtually non-existent. The shop owner —because his back was to the wall—in-

June, 1968

creased his charges across the board, and was astonished to find that there was no change in the number of his customers.

Six months later, this shop owner increased the charges another \$2 and gave all of his technicians a whopping big raise. Two years ago, monochrome TV repair charges went to \$10 and color TV calls to \$12.50. The volume of business not only didn't decline, it increased; and there was another boost in wages.

In 1967 the charges went up again reaching \$12.95 for monochrome and \$15 for color TV receivers. Business continued to boom, and the shop owner has found that his employees are happier, and—presumably because of the increased salaries—are giving the customers better service. This shop owner has halted the brain drain and is now enlarging fringe benefits to compare favorably with those of some of the biggest electronics manufacturers in the area.

Even if the TV servicing industry must pull itself upright by its own boot straps, it's time for the shop owners at the low end of the scale to realize that it is in their best interest to pay their technicians a living wage.

^{*}The tables do not reflect the few TV service shops that work without asking for a service charge. Just how these few shops can ''legitimately'' pay their TV service technicians any reasonable salary is open to speculation.

"He's a good worker. I'd promote him right now if he had more education in electronics."

Could they be talking about you?

You'll miss a lot of opportunities if you try to get along in the electronics industry without an advanced education. Many doors will be closed to you, and no amount of hard work will open them.

But you can build a rewarding career if you supplement your experience with specialized knowledge of one of the key areas of electronics. As a specialist, you will enjoy security, excellent pay, and the kind of future you want for yourself and your family.

Going back to school isn't easy for a man with a

full-time job and family obligations. But CREI Home Study Programs make it possible for you to get the additional education you need without attending classes. You study at home, at your own pace, on your own schedule. You study with the assurance that what you learn can be applied to the job immediately.

CREI Programs cover all important areas of electronics including communications, radar and sonar, even missile and spacecraft guidance. You're sure to find a program that fits your career objectives.



You're eligible for a CREI Program if you work in electronics and have a high school education. Our FREE book gives complete information. Airmail postpaid card for your copy. If card is detached, use coupon at right or write: CREI, Dept. 1206G, 3224 16th St., N.W., Washington, D.C. 20010.



Please send me FREE book describing CREI Programs. I

CREI, Home Study Division

Washington, D.C. 20010

McGraw-Hill Book Company Dept.1206G, 3224 Sixteenth Street, N.W.

APPROVED FOR TRAINING UNDER NEW G.I. BILL



An often-asked question is: "Should I replace the vacuum-tube rectifiers in my equipment with solid-state (silicon) diodes?" In many cases, readers request specific design data for the updating of a particular unit, but this is not always readily available.

The advantages of using silicon diodes are: much less or no heat generation; higher output voltage (which may be a disadvantage in some instances where regulation is a problem); little noise generation, as compared to mercury vapor tube types; no filament transformer requirement, as for tube rectifiers; and long life. In original equipment, less mounting space is required for a power supply using silicon diodes.

Silicon diodes are now available with high peak inverse voltage (PIV) and current ratings; but where the higher voltages and currents are encountered, it is usually necessary to operate two or more diodes in series. These diodes should always have shunt resistance across them (for proper voltage distribution) and shunt capacitors (for transient voltage protection).

The shunt resistance is calculated from: $R=\frac{1}{2}(V_{\rm R}/I_{\rm R})$ where $V_{\rm R}$ is the d.c. reverse rating and $I_{\rm R}$ is the d.c. leakage current of the diode. Shunt capacitors should have a capacitance of at least 100 or more times that exhibited by the diodes used; usually, this capacitance will range from 0.01 to $0.03-\mu F$, and the final value is not critical as long as it exceeds the diode capacitance by the amount stated.

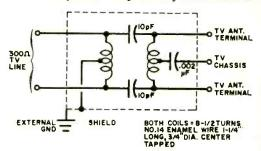
If diodes with marginal current ratings are employed, they should be heat-sunk using commercially available heat sinks or a metal area at least 40 times larger than each individual diode.

Silicon plug-in replacements are now available on the market for some of the most popular tube types, such as the 5R4GY, 5U4, 5Z3, 5AU4, 6AX5, 6X5, 866, 83, etc. They are relatively inexpensive and are properly rated. We advocate buying the commercial replacements rather than wiring in your own.

Tone Arm Characteristics. What are the characteristics of a good tone arm?

A good tone arm should have high tracking accuracy, stable balance, low resonance, and should operate with minimum friction. **CB TVI.** I just completed the installation of my CB base station. My signals interfere with our own TV sets but not the neighbors' sets. What can I do?

First try a high-pass filter at each of your TV sets. A simple but effective one is shown below. Or you can buy a ready-made one. If



the high-pass filter does not work, then you may need to install a low-pass filter at your transceiver.

Q-Multiplier for S-38 Receiver? Would a Q-multiplier improve the operation of my Hallicrafters Model S-38 short-wave receiver?

It would help you separate stations better by increasing selectivity but would do nothing for the r.f. gain of the set. If you use a transistorized multiplier, you need not worry about adding a filament transformer, but you will have to if you buy (or build) a tube device. The S-38 is an a.c.-d.c. set and has no power transformer.

Squelch on CB-20 Transceiver. The squelch on my Hallicratters CB-20 transceiver stopped functioning. What should I check?

Check Q9, the squelch gate transistor, and its associated components. Then check CR-3, the diode associated with transistor Q4. Suspect C47, the 5- μ F, 10-volt capacitor (from base to ground of Q9).

Coax Vs. Open Wire. I must locate my CB antenna about 250 feet away from the operating position. Should I use coaxial cable or open wire transmission line?

I suggest the open wire line if it can be installed and properly matched to your set. You may have to use a balun (depending on

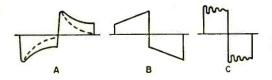
the antenna used). If you have a good antenna tuning unit, you will have no problem. Contrary to what some technicians think, the open wire line can handle higher voltages than coax, has lower loss at very high voltage-standing-wave ratios, and can also be used as a quarter-wave impedance transformer.

Volume in GR-64 Receiver. I have a Heath GR-64 short-wave receiver which jumps to full volume. I replaced the 12AQ5 tube and cleaned the volume control with no results. What else can I do?

Check all tubes first. Next, make sure that all interstage coupling capacitors are goodthis can be done by bridging each capacitor with a good one. Finally, suspect the a.v.c. circuit. A resistor (especially the high valued ones) can change resistance and result in unusual volume changes.

Square Waves. Is an ideal (absolutely square) wave attainable electronically? Using the best square wave obtainable and teeding it into an amplifier, what will the wave look like when (a) there is marked attenuation on low frequencies; (b) there is a boost of low frequencies; and (c) there is ringing?

The answer to your first question is, generally, no. Even with the most elaborate electronic circuitry, the production of a per-



fect square wave is very difficult to achieve. Shown here are the square-waveforms for the three conditions you mention.

Soldering IC's. I have purchased a number of integrated circuit modules for experimentation. When I received them, I was amazed at how small they were. How do I solder the terminals of the IC's? They are so small that even the smallest soldering iron cannot be used.

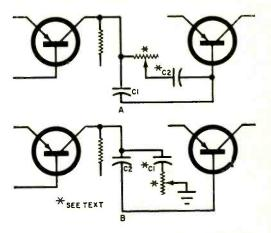
Most IC's are manufactured for circuit board mounting. These boards all have the necessary holes through which the IC terminals are placed. Granted, the soldering job even on boards is tricky, but it can be done with a small pencil iron.

2N241 Substitute. What transistor types can I use in place of the 2N241?

Try any of the following: 2N241A, 2N395, 2N396A, 2N397, 2N414, 2N414A, HEP254, GE-2, or SK3004.

Transistor Tone Controls. How does one add a treble or a bass tone control to a transistorized audio amplifier circuit? I realize that the components used no doubt will depend upon stage gain, input and output impedances, etc., so no values need be mentioned—just the method of connection.

The two diagrams below will give you an idea of how tone controls can be added to a.f. transistor circuitry. Circuit (a) shows a



bass attenuation circuit and (b) a treble attenuation circuit. In circuit (a), the value of coupling capacitor C1 is made much smaller than normal, and C2's value can range from 1 to 25 μ F. The potentiometer value can vary from 2000 to 25,000 ohms. In circuit (b), C2 is the normal value, but C1's value can range from 0.02 to 1 μ F. The potentiometer for circuit (b) can be in the 3000- to 75,000-ohm range.

Antenna Loading. My ham club is experimenting with radio-controlled rockets. The antenna we have to use for a frequency of 27.255 MHz can only be 8 inches long. What can be done to load this antenna properly?

Use a loading coil that will make the antenna resonate at the desired frequency. However, the efficiency of such a short antenna will probably be very low. Also, you must have a Class C license for R/C experiments, unless power is below 100 mW.

HA-230 Receiver With Filter. I recently purchased a used Lafayette HA-230 receiver, in which the person who owned it before me installed a mechanical filter. The receiver sounds muffled and bassy. What can I do about it?

After the installation of a mechanical filter in any set, the i.f.'s should be repeaked to provide proper bandwidth. Also, when installing a mechanical filter, it is necessary to make certain that the filter selected is properly matched (impedance-wise) to both

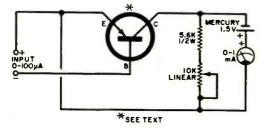
input and output i.f. circuits. Defective coupling capacitors, or capacitors that are too high-valued between i.f. stages, can create the muffled and bassy sound. Check the screen and cathode bypass capacitors as well.

Monitor Receiver Noise. I monitor the 33.82-MHz frequency (our fire station) but I receive a lot of interference from traffic on a nearby freeway. What can I do to eliminate or attenuate the noise?

Very little, if your set has no squelch circuit. (You could install the squelch circuit presented in this column in the February, 1968, issue, page 70.) Raising your antenna (fed with coaxial cable) may help, or even changing from a dipole antenna to a vertical may attenuate the noise. However, properly adjusted squelch will permit noise-free listening until your station comes on, and if the signal is loud enough, it will override the noise.

Milliammeter To Microammeter? I need a 0-100 microammeter, but I find that it is more expensive than, say, a 0-1 milliammeter. I have several of the latter. Is there any way to modify an 0-1 mA meter for 100-microampere operation?

No, but by using the circuit shown below you can convert an 0-1 mA meter to a linearly reading 0-100 microammeter. The

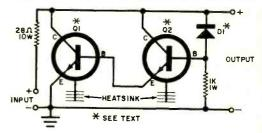


10,000-ohm potentiometer is adjusted for transistor gain variation. Beginning with a few divisions above zero, the accuracy of the microammeter will be close to 3% if the milliammeter is a 2% unit. Transistor types that can be used are: 2N408, 2N109, 2N270, or 2N407.

Contact Cleaners. I have an old VTVM whose switches have all turned black. I know that this is one reason why the unit does not operate properly. What should I use to clean these switches?

There are a large number of contact cleaners on the market and all seem to work very well. I suggest that you try "Contact Re-Nu" (MS-230), available from most radio distributors. For a thorough cleaning job, spray on the chemical and then use a brush. A number of applications may be necessary. Voltage Regulator. I need a voltage regulator that will handle a 45- to 55-volt input with an output of 28 volts at 0.5 ampere. The regulation should be good, at least 0.5%. I want to use transistors—not tubes. Can you help me?

See the diagram below. Transistors that can be used are: the 2N1485 or 2N1486 for



Q1, and the 2N1481 or 2N1482 for Q2. Diode D1 can be any reference diode rated at 27 volts at 1 ampere or higher—a typical one would be the 1N2954, which has a tolerance of 5%.

Dimmer Noise. We have just built a house employing dimmer switches for the lights. When they are turned on, a loud roaring blast comes from the AM radio. The buzz is loudest when the switches are in their mid-position. What can be done?

Coaxial capacitors in series with the line are a *must* if you want clear reception.

Relay Delay. I own a popular transceiver and on CW and SSB the relay "hangs." How can I cure this condition?


What transceiver? When a relay "refuses" to open up, the cause is usually a poorly designed RC holding circuit or too much capacitance across the relay. Try reducing the capacitance; this *will* alter the time constant.

High-Low Voltmeters. If I connect two voltmeters across a circuit, one being a 20,000-ohm-per-volt unit and the other a 5000-ohm-per-volt unit, will both meters indicate the same value?

It depends on the circuit being measured. If circuit resistance is very low, then both meters will read approximately the same. However, if the circuit resistance is high, neither of them will indicate the correct value as the combined parallel resistance will be too low.

7A8 Tube Wanted. I am having trouble obtaining a 7A8 tube. Can you suggest a possible source for this and other old type tubes?

Perhaps the Arcturus Electronics Corp., 502 22nd St., Union City, N.J. 07087 can help you.



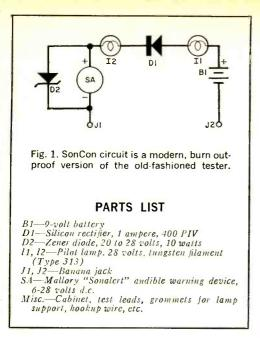
"SonCon" Continuity Tester

Electrician's Helper You Can't Blow Out

by Neil Johnson, W2OLU

SOONER OR LATER it's bound to happen. You will be making a continuity test of an inoperative electrical appliance using your trusty old ohmmeter, when suddenly you will accidentally place the test probes of the ohmmeter across the power line. Poof, there goes the meter. The story gets even sadder when you have to fork over twenty bucks or so either for a new meter movement or a new VOM.

So, if you do any appliance testing, it will be worth your while to build the "Solid-State Continuity Tester." Not only will you get an audible indication of continuity (which means that you won't have to take your eyes off the job to look at a meter), but if you should accidentally place the probes across the power line, the tester will not be damaged.



The continuity tester consists of a 9volt battery in series with a "Sonalert" module. This module is a commercially available electroacoustic device which emits a shrill audio tone when its electrical contacts are supplied with from 6 to 28 volts d.c. The power line protective circuit consists of a pair of pilot lamps, a silicon rectifier diode, and a zener diode arranged in the circuit as shown in Fig. 1.

Some alert readers will recognize the similarity of this device to an old-fashioned buzzer-battery tester. However, a buzzer circuit requires about 75 mA to start operating, and any slight resistance in the circuit under test will prevent the buzzer from sounding. Furthermore, the sparks produced by an operating buzzer are a source of annoying radio-frequency interference (RFI), not to mention the possibility of an explosion if the device is operated within a gas-filled area.

The "Solid-State Continuity Tester," on the other hand, requires only 4 to 5 mA to operate, allowing the testing of even long, relatively high resistance lines (up to 1000 ohms). It has no moving parts to produce a spark (thus, no RFI), and its 2500-Hz tone is distinctive enough to be heard over most ambient noise.

If you should accidentally connect the test leads across the power line, imposing 117 volts a.c. across the input, the two pilot lamps will glow brightly, and the 2500-Hz tone will be modulated by the 60-Hz power line frequency-producing both a distinctive visual and audible alarm. Because the pilot lamps are tungsten filament types, they display a positive temperature coefficient of resistance; that is, the greater the current flow, the higher their resistance. This increased resistance lowers the voltage applied across the tone-generating module, and a zener diode connected directly across the module makes sure that the voltage breakdown of the module is not exceeded.

The complete circuit is constructed within a 2"-wide, 3%"-long, and $1\frac{1}{2}$ "deep metal box, as shown in Fig. 2. Parts




Fig. 2. Although the parts layout inside the metal box is not critical, the author suggests an arrangement similar to this. Note heat sink in zener diode.

layout is unimportant, but do NOT use the metal chassis as a common tie point. The author affixed a belt clamp to the rear of the box so that he could carry the tester clamped to his belt, leaving both hands free to manipulate the test leads.

The audible warning device is affixed to the front cover, and a pair of %'' rubber grommets support the two pilot lamps. The battery is strapped to the rear cover, and two test banana jacks are located at the front.

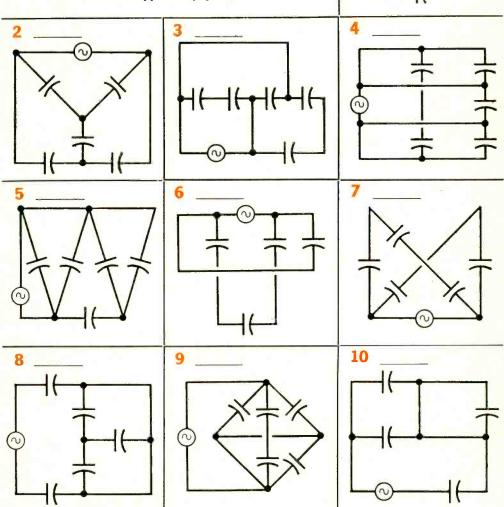
Capacitor Circuit Quiz

BY ROBERT P. BALIN

1

Capacitors are not only used as single units in electronic circuits, but are often combined in series or parallel with other capacitors. When connected in series, capacitors add like resistors in parallel. The exact formula for adding any two out of any number of capacitors in series is: $C_T = C1 \times C2/C1 + C2$. When connected in parallel, capacitors add like resistors in series, so that the total capacitance is equal to the sum of the separate values. To test your skill at working capacitor problems, try to find the total effective capacitance available in each of the circuits (1-10) shown below. Each capacitor is rated at 6 pF. Hint: beware of capacitors that might be shorted out.

(Answers appear on page 86)



June, 1968

63



REVIEWS AND COMMENTARY ON ELECTRONIC GEAR AND COMPONENTS

WIRELESS FM AND AM MIKE KITS (EICO EC-1100 and EC-1200)

Electronic kit-building has in recent years become a national pasttime. As the variety in types of kits continues to increase, there seems to be a proportionally greater number of people buying and building them. There are, in fact, so many different types of kits on the market now that no matter what your professional or hobby interest is, there is undoubtedly one or more suitable for your purposes. There are such things as electronic burglar and fire alarms, tremolos, metronomes, wireless microphones, and bongos available in kit form at reasonable prices.

In the general interest group of electronic kits, you'll find the Eicocraft (made by EICO Electronic Instrument Company, Inc., 283 Malta St., Brooklyn, N.Y. 11207) Model EC-1100 FM wireless microphone and Model EC-1200 AM wireless microphone. Both kits are solid-state, and they sell for \$9.95 each.

The FM wireless microphone is designed to transmit in the FM broadcast band (88-108 MHz), while the AM mike is tuned to the AM broadcast band (550-1500 kHz). Transmission distance will normally be about 50 feet maximum, but if a very sensitive receiver is used, the distance can be increased to about 100 feet. Tuning of the FM mike is accomplished by varying the setting of a trimmer capacitor. In the AM mike, tuning is accomplished by adjusting a powdered iron-core coil. First tune your receiver to a "silent" spot on the dial, then tune the mike until you hear your voice over the receiver.

Construction of the individual kits is simple and straightforward-even if you've never assembled a kit before. All parts except the batteries and microphone transducers (and, in the case of the AM mike, tuning coil) mount directly on a compact printed circuit board. Once a board is wired (it takes about one hour) and the microphone and battery are installed, the entire circuit is housed inside a metal case slightly larger than a pack of cigarettes which weighs only a few ounces. The individual units are so small, in fact, that each will fit in a shirt pocket.

Circle No. 86 on Reader Service Page 15 or 95

HIGH-SENSITIVITY VOM (Lafayette 99-5076)

That old standby test instrument—the VOM multitester—has been with us for many years, and will probably continue to be of service until the 21st century. While some multitesters are going solid-state, other VOM's are making the most of new lowcost, very accurate, and sturdy meter movements. The Lafayette Radio Electronics (111 Jericho Turnpike, Syosset, L.I., N.Y. 11791) Model 99-5076 "Lab-Tester" is a prime example of a low-cost VOM (\$19.95) with a remarkably high input sensitivity (50,000 ohms-per-volt).


POPULAR ELECTRONICS recently had the opportunity to use the Model 99-5076 for a few weeks. Since many of our published projects involve solid-state circuits, we were particularly impressed with the low-voltage d.c. full-scale range of 0.125 volt and the a.c. range of 1.5 volts—the latter at 5000 ohmsper-volt. Top range of the 99-5076 is 1000 volts d.c. and a.c. The critical resistance measuring ranges work out at 13, 65, 650, 6500, and 65,000 ohms at center scale.

Your reviewer was also pleased (and surprised) to find that this VOM had a panelmounted polarity reversal switch. If you're still using one of those antique VOM's which does not incorporate a reversal switch, you'll discover that this feature will save you many minutes of frustrating lead switching.

The Model 99-5076 has a large, easily read meter scale, and the ranges are changed by means of a rotary switch on the right-hand side of the VOM. An identical knob on the left-hand side of the VOM is for ohmmeter zero set. The handle swivels over the top of the VOM so that it is tilted on the bench.

The 99-5076 is imported from Japan and seems to be a rugged multitester capable of withstanding the normal amount of workbench abuse. The manufacturer claims that the meter movement ($20 \ \mu A$) is shielded. Our in-use tests clearly indicated a fair amount of needle damping. Unquestionably, the 99-5076 is a very good buy, and maybe you had better snap one up before someone at Lafayette realizes that the darn thing is badly underpriced.

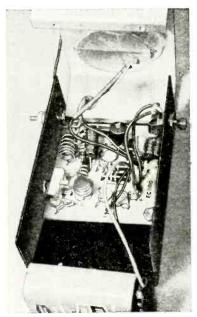
Circle No. 87 on Reader Service Page 15



EICOCRAFT


FM AND AM WIRELESS MIKES

Functional palm-size metal cases used to house the individual mikes (left) are identical. Front, top, and bottom of the cases are finished in brushed aluminum; sides and rear are black. Inside, the mikes are compact (below), and all parts are easily accessible from the top of the printed circuit board.




LAFAYETTE HIGH-IMPEDANCE MODERN VOM

The range-indicator "clock dial" located just below the "Lab-Tester's" meter pointer (below) gives the front panel an extra-clean appearance. As the range switch is rotated, the dial pointer indicates the a.c. range (printed in red) or d.c. range (printed in black) being used. The carrying handle swings back to support the meter at a convenient viewing angle. The range switch and ohms-zero controls are located on opposite sides of the case.










by Marshall Lincoln


To avoid bending the plates of variable air-spaced capacitors, clean between the plates with an ordinary pipe cleaner wetted down with carbon tet or alcohol. The pipe cleaner also comes in handy when you have to clean areas inaccessible to a brush.

Tears in speaker cones can be quickly repaired with nail enamel or airplane glue. Before applying the enamel or glue, make sure the cone surface is free of dust. If a second application is needed, allow the first coat to dry for at least 30 minutes.









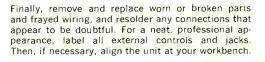
Restoration begins with a thorough cleaning of the chassis, using a small brush and/or vacuum cleaner. Stubborn dirt, grease, and capacitor electrolyte are easily removed with carbon tetrachloride—pitch with kerosene or benzene. While cleaning the chassis, be on the lookout for heat-scarred and broken components, frayed wires, and cold solder connections.


The next step is to remove oxide scale from switch contacts and dirt from inside potentiometers. This can be accomplished by spraying a good quality contact or pot cleaner into the respective devices and rotating the shafts several times to make sure good electrical contact is obtained. Repeat this process several times to obtain desired results.

DO YOU HAVE any old pieces of electronic gear gathering dust in your workshop simply because they were superseded by newer models or need minor repairs? If your hobby is electronics, odds on a YES answer are very good. And if your answer is yes, why not take a few hours to restore that old communications receiver, table radio, or what have you, to working order? The job isn't as difficult as it may seem, and with a few new parts those relics might perform better than they did when new. Some of the units in your "junk box" can be salvaged and given away to neighborhood kids interested in electronics. Some have potential uses for tuning to time signals, or being converted to a simple p.a. or intercom system. And you might have a few that can be sold.


Once committed to "cleaning up a clunker," don't be surprised if you won't want to stop until the job is done. At least, if you can't salvage a particular piece of equipment, you'll be able to "junk" it with a clear conscience. 30-

If a dial cord shows signs of fraying or wear, remove it and carefully measure its length. Use an oilreducing solvent to clean the tuning control wheel, and oil only the axes of the dial cord pulleys. Restring the dial, using new cord and a new spring.







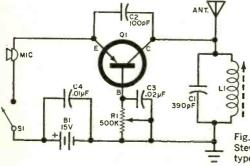


WENTY YEARS AGO, reporters, editors, columnists, and other members of the press were invited to a special conference at the West Street Headquarters of the Bell Telephone Laboratories in New York City. At the meeting, which turned out to be an historic one, Bell Laboratory representatives described and demonstrated a new type of electrical component—a threeelectrode device which had the ability to provide a net signal gain. Appropriately, the device was identified as a transfer resistor and dubbed, in short, a transistor.

The fascinating story behind this farreaching solid-state development will be found in the article, "The Quest for the Crystal That Amplifies," starting on page 40 of this issue.

Readers' Circuits. Nearly one-third of the experimental circuits submitted by readers these days fall into the "home broadcaster" category. The home broadcaster (or wireless microphone) has displaced the basic one- or two-transistor receiver as the most popular simple project among experimenters. Perhaps this is not too surprising when we consider that a variety of multi-transistor receivers are available for only a few dollars through many supermarkets, drug chains, discount outlets, and appliance stores. This month, then, we are featuring three typical circuit designs, submitted by as many readers. All three are limited range units intended for operation within the AM broadcast band.

Steve Trosper, of Perrysville, Indiana, contributed the circuit in Fig. 1. He writes

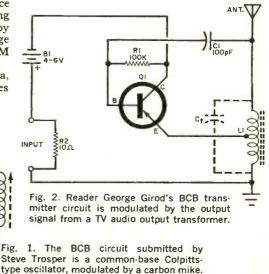


that the design was adapted from an earlier circuit suggested by reader Gerry S. Franklin and described in the August, 1965, column.

The circuit is essentially a common-base modified Colpitts-type oscillator. Conventional ferrite loopstick L1 is tuned within the AM broadcast band by C1 and distributed circuit capacities. Capacitor C2forms part of a capacitive voltage-divider which provides the feedback needed to start and maintain oscillation. Base bias is established through an adjustable series resistor, R1, bypassed by C3, while audio modulation is introduced in the emitter circuit by a carbon microphone. Operating power is furnished by B1 (15 volts), bypassed by C4, and controlled by switch S1.

Steve used conventional parts in his design, with QI a general-purpose pnp transistor. He tried a 2N107 transistor in his first model, but ended up with a bargain type from a "surprise" package assortment.

Dubbed a "TV Sound Transmitter" by its contributor, George Girod (159 W. Mill St., Winona, Minn. 55987), the circuit in Fig. 2 is intended for a special application-the rebroadcast of TV audio program material to conventional AM receivers. It uses a TV



loudspeaker's voice-coil signal as its audio signal source.

George's circuit is a modified Hartleytype oscillator, with the feedback needed to sustain oscillation furnished by tapped coil L1. Base bias is supplied through R1, with C1 serving as a d.c. blocking and coupling capacitor. Resistor R2 is used as a substitute load in place of a speaker voice coil.

Again, conventional parts are used, with Q1 an RCA SK3008 general replacement pnp transistor, L1 a standard tapped oscillator coil for a broadcast-band receiver, and C1 a small mica or ceramic capacitor. Tuning capacitor Ct, if used, can be a 350-pF variable. Although R1 is a half-watt resistor, R2 must be a 10-watt unit. Battery B1 or flashlight cells.

In operation, the unit's input terminals are connected to the secondary winding of a TV set's audio output transformer in place of the set's regular speaker voice coil. The TV volume control is adjusted for optimum audio as heard through a monitor (AM) receiver tuned to the transmitter's frequency.

George writes that he assembled his prototype model within a total volume of one cubic inch (not including batteries) by omitting a tuning capacitor (Ct) and relying on distributed wiring capacities for tuning. If desired, a carbon microphone cartridge can be substituted for the speaker drive-simply connect the microphone, bypassed by a 0.01- μ F capacitor, in place of R2.

Reader Joseph Lawrence (Box 245, 6921 Security Wing, APO, San Francisco, Calif. 96210) submitted the circuit in Fig. 3. Essentially a base-modulated Colpitts oscillator, Joe's circuit employs a crystal microphone. Base bias is established by R1, bypassed by C1, in conjunction with emitter resistor R2. The feedback needed to maintain oscillation is provided by capacitive voltage-divider C2-C3, which also serves as a tuning capacitor across coil L1.

Joe writes that he used the upper coil from a standard 455-kHz i.f. transformer for L1, salvaging C2 and C3 from the same equipment. All three capacitors (including C1) are ceramic types, while Q1 is an npn2N1306.

Neither layout nor lead dress should be critical in any of the three circuits; hence, perforated board, point-to-point chassis wiring, or etched circuit construction techniques can be used for assembly, as preferred. Optimum results generally are obtained with relatively short antennas (one to three feet). Where bias controls are included, as with RI in Fig. 1 and R2 in Fig. 3, these are adjusted for the best compro-

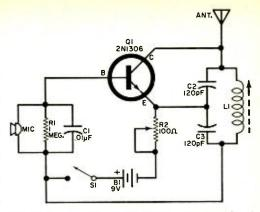


Fig. 3. Base-modulated Colpitts-type broadcast-band transmitter circuit from reader Joseph Lawrence uses an ordinary crystal mike as the audio source.

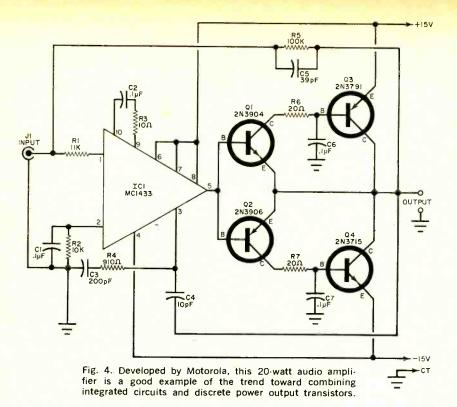
mise between range and audio quality as heard on a monitor (AM) receiver. As with any "broadcaster," each individual frequency should be set for a dead spot (no local station) on the broadcast band.

Manufacturer's Circuit. Abstracted from Vol. 5, No. 2, of the Motorola Monitor (published by Motorola S miconductor Products, Inc., Box 955, Phoenix, Ariz. 85001), the 20-watt audio amplifier circuit in Fig. 4 is rated at 40 watts peak power, with a reasonably flat frequency response from d.c. to 20 kHz. Its specified harmonic and intermodulation distortion levels are less than 0.7% and 0.5%, respectively, at any power output from 0.1 to 20 watts. The circuit's efficiency is listed as 54% at rated output, with a dissipation of only 210 mW at zero signal input.

The Motorola design features an integrated circuit preamp/driver and a class-B complementary-symmetry, direct-coupled, push-pull power amplifier. Frequency compensation of the IC amplifier permits inclusion of the output stage in the feedback loop, while crossover distortion of the Class B stage is minimized by a parallel feedback capacitor (C5).

Naturally, Motorola parts are specified. The IC is a MC1433 integrated operational amplifier, while QI is a 2N3904, Q2 a 2N-3906, Q3 a 2N3791, and Q4 a 2N3715. The resistors are half-watt, 10%-tolerance types, although 1-watt units may be preferred for R6 and R7. The capacitors should be good quality, low-voltage ceramic types. J1 is a phono or microphone jack.

Conventional construction methods can be used for assembling the circuit, provided good audio wiring practice is observed. That is, signal carrying leads should be kept short and direct, and adequate separation



insured between the input and output stages. Small insulated heat sinks are adequate for the drivers, Q1 and Q2, but power transistor heat sinks should be provided for the output units, Q3 and Q4.

The completed amplifier can be used with any hi-fi preamplifier equipped with loudness and tone controls which is capable of delivering a 1 volt (r.m.s.) signal to an 11,000-ohm load. For optimum performance, the d.c. power source should be a wellfiltered, center-tapped 30-volt (\pm 15 volts) d.c. supply with a minimum rating of at least 3 amperes.

In operation, maximum power output is achieved with a 4-ohm load. An 8-ohm load can be used, if necessary, but the r.m.s. power output will be reduced to approximately 12 watts.

Industry Items. Westinghouse is now producing a low-cost 1-watt IC audio amplifier. Netting for only \$3.10 each in unit quantities, the WC-334AT is housed in an eightlead TO-78 package. With an input impedance in excess of 300,000 ohms and an output impedance of only 0.3 ohm, the WC-334AT will accept direct coupling from a ceramic pickup and, in turn, can provide direct drive to an 8- or 16-ohm speaker voice coil. Requiring but 15 volts d.c. for operation, it has a nominal power gain rating of 65 dB and a frequency response from 50 Hz to 10 kHz.

A new addition to the GE PA-200 series of linear IC amplifiers has been announced by General Electric's Semiconductor Division. The new device, a 1-watt audio amplifier, contains a *pnp* and six *npn* transistors, three diodes, and several resistors. Although it is housed in a standard 8-pin package, it has only four active leads, and requires only six external components to assemble a complete audio amplifier section.

RCA has recently published a new and, in our opinion, extremely valuable book, a 200-page *Transistor Servicing Guide*. With individual chapters devoted to such topics as transistor amplifier principles, basic amplifier considerations, radio circuits, TV circuits, and servicing techniques, the new book, No. 1A1673, is being offered at only \$3.50 a copy through franchised RCA tube and transistor distributor outlets.

Transitips. A transistor's high frequency (r.f.) characteristics may be specified in any of a number of different terms, depending on individual manufacturer preferences. Al-(Continued on page 85)



MORE ON THE HIGH FREQUENCIES

THE short-wave broadcast activity currently taking place in the 26-MHz band was mentioned briefly last month. Since then several monitors have submitted reports on stations they have heard in that band. A partial listing of these reports is presented below to help you log a number of new stations.

This listing of definite frequencies will also make it possible for readers who so desire to make up a calibration chart covering this band for use with their receivers. The frequencies are given in kilohertz, times in GMT.

Bear in mind that these higher frequencies may not be used as regularly as the lower frequencies. You should, however, be able to log many of the following:

- 26,080 BBC, London, to Africa from 1315 to 1330 s/off
- 26,040 VOA, with Eng. news at 1315
- 25,900 R. Norway, ID in Eng. at 1300, then native language, to the Middle East; Eng. from 1600 to 1634 s/off
- 25,880 VOA, Tangier, with Eng. talks and music at 1245-1330



Robert Timm, WPE9JEB, of Two Rivers, Wis., is shown operating his Hallicrafters SX-130 receiver, which is augmented by a 100' antenna. Bob's current record is 20 states, 3 countries verified.



Harry Okey, Jr., WPE6ETT, La Jolla, Calif., uses a Hammarlund HQ-170 receiver connected to a Mosley SWL-7 Trap dipole antenna. Primarily a ham radio DX'er, Harry has all 50 states verified.

- 25,790 R. RSA, Johannesburg, with pop music to Africa at 1250-1335, and at 1815 with "Music and Meditation"
- 25,750 BBC, London, in Thai at 1315, and in Eng. to Africa to 1745
- 25,730 R. Norway, in native language to N.A. from 1300
- 25,720 BBC, London, with "Radio Newsreel" in Eng. at 1200
- 25,670 BBC, London, in Arabic to Middle East at 1255
- 25,650 BBC, London, to Africa with "World Radio Club" at 1245; usual programming at 1535-1555
- 26,625 Vatican Radio, reported testing
- 25,610 R. Nederland, reported testing

According to the Zurich Observatory in Switzerland, the current peak of sunspot activity will occur about the time that you read these words. The sunspot average is expected to start dropping slowly in June to 116 and in July to 115. This will not result in a complete and sudden disruption of service on these bands, of course, but it does mean that the next 8-10 months will be the best time for listening.

DX Honor Roll. There have been two additions to the DX Honor Roll this past month. Mike Mandrick, WPE2GVF, of Rochester, N.Y., has 160 countries, 50 states, (Continued on page 94)

TIME	TO EASTERN AND CENTRAL NORTH AMERICA	NORTH AMERICA	TIME_DUT	TO WESTERN NORTH AMERICA	AERICA EREDIENCIES (MH+)
7 a.m.	Stockholm, Sweden	15.24	8 a.m.	Tokyo, Japan	9.505
7:15 a.m.	Melbourne, Australia	9.58, 11.71	7 p.m.	Melbourne, Australia	15.32, 17.84
7:45 a.m.	Copenhagen, Denmark	15.165		Taipei, China	15.125, 15.345, 17.89
8:15 a.m.	Montreal, Canada	9.625, 11.72		Tokyo, Japan	15.135, 15.235, 17.825
7 p.m.	Helsinki, Finland	15.155	7:30 p.m.	Johannesburg, South Africa	9.705, 11.875
	London, England	11.78, 15.26, 17.79	8 p.m.	London, England	6.11, 9.58, 11.78
	Montreal, Canada	9.625, 11.945, 15.19		Madrid, Spain	6.13, 9.76
7:45 p.m.	Tokyo, Japan	15.135, 17.825		Peking, China	11.945, 15.095, 17.68
8 p.m.	Moscow, U.S.S.R.	9.665, 11.87, 15.15		Seoul, Korea	15.43
	Sofia, Bulgaria	9.70	8:30 p.m.	Bonaire, Netherlands Antilles	11.82
8:30 p.m.	Budapest, Hungary	9.833, 11.91, 15.16 0 705 11 075		Prague, Czechoslovakia Stockholm Sweden	7.345, 11.99, 15.365 11 705
	Visit II & D /Man Thurs Eri /	9./03, 11.0/3 0.665 11.00 15 15			
	Cherkholm Sundan	3.003, 11.30, 13.13	8:45 p.m.	Berlin, Germany	15.1/, 15.29
			9 p.m.	Havana, Cuba	6.135, 9.525, 11.76
8:50 p.m.	Vatican City	9.69, 11.76, 15.285		Lisbon, Portugal	6.025, 9.68, 11.935
9 p.m.	Berlin, Germany	9.73, 15.17		Moscow, U.S.S.R.	
	Havana, Cuba	9.525, 11.76		(via Khabarovsk)	15.18, 17.775, 17.88
	London, England	9.58, 11.78, 15.26		Peking, China	11.945, 15.095, 17.68
	Madrid, Spain	6.13, 9.76		Sofia, Bulgaria	9.70
	Peking, China	15.06, 17.68, 17.90	9:15 p.m.	Bangkok. Thailand	11.91
	Prague, Czechoslovakia	7.345, 11.99, 15.365, 17.84			
	Rome, Italy	11.81, 15.41	9:30 p.m.	Bucharest, Rumania	11.94, 15.25
9:30 p.m.	Berne, Switzerland	9.535, 11.715, 15.305		Budapest, Hungary	9.833, 11.91, 15.16 0.665 11.00 15 15
	Bucharest, Rumania	11.94, 15.25		NEV, U.S.S.M. (MUIL, HUUS, FIL)	9.000, 11.3U, 15.15
	Cologne, Germany	9.64, 11.945	9:45 p.m.	Berlin, Germany	15.17, 15.29
	Hilversum, Holland	9.59 (Bonaire relay)		Cologne, Germany	9.545, 11.945
	Tirana, Albania	7.30	10 p.m.	Havana, Cuba	6.135, 9.525, 11.76
9:45 p.m.	Copenhagen, Denmark	9.52		Tokyo, Japan	17.785
10 p.m.	Cairo, Egypt	9.475	10:15 p.m.	Berne, Switzerl <mark>an</mark> d	9.71, 11.715
	Lisbon, Portugal	6.025, 9.68, 11.935	11 p.m.	Moscow, U.S.S.R.	
	Melbourne, Australia	0.666 11 00 16 16		(via Khabarovsk)	15.18. 17.775. 17.88
	Stockholm Sundan	3.000, 11.30, 15.13 11 805	11-30 nm	Havana Cuba	O GEE
	OLOCATIONIT, OWGUCT	000.11			000

ENGLISH-LANGUAGE BROADCASTS TO NORTH AMERICA FOR THE MONTH OF JUNE Prepared by Roger Legge

72



YOUR CB EDITOR'S reporting of onthe-air conditions in various parts of the country has been challenged, at least by one reader. The challenger is a resident of Arvada, Colorado, who feels that conditions on the Citizens Band in the area surrounding Denver, Colorado (reported on favorably in the February issue) are as bad as



anywhere else in the country. He politely chewed us out for not presenting the facts—as he sees them.

To set the record straight for all readers, our stopovers in any given area may range from a few hours to several days. The reports, gathered by actual on-the-air transmission monitoring and (usually) by discussions with area CB'ers, are not meant to confirm the pattern by which the 11-meter users conduct their transmissions on a year-round basis. We do feel, however, that a general idea of operating conditions can be determined from monitoring a minimum of 50 calls.

Actually, while we were in the Denver area, some 400 calls were monitored, and the lack of violations, plus the orderly use of channel 9, was impressive. Our Colorado complainer might better appreciate the CB air waves in his area if he had come along on our recent Monitour stop in Salt Lake City, Utah.

Well in advance of the trip, we forwarded a letter to the Utah Citizens Band Association. It was returned by the post office stamped "no box record." With no personal contacts in the area, we were left to draw our statistics from monitoring alone.

Approximately 60 calls were monitored over a two-day period. The following 12 calls exemplify a typical hour-long monitoring session; they are listed here in the order in which the calls were monitored.

(1) "Unit 1 to base ... no copy! Unit 1 to Unit 6, you there? Unit 1 to base, no copy!"

(2) Business call; short, pert, to the point.

(3) Indiana skip to unidentified station: "How 'bout it, pussycat, do you copy 'Deputy Dog' in Indianapolis?"

(4) "New Mexico, do you copy Mississippi?"

June, 1968

1968 OTCB JAMBOREE CALENDAR

Planning a jamboree, get-together, banquet, or picnic? Send the details to: 1968 OTCB Jamboree Calendar, POPULAR ELECTRONICS, One Park Avenue, New York, N. Y. 10016. For more information on the jamborees listed below, contact the clubs or club representatives at the addresses given.

Middlesex, Vermont June 1-2 Event: Third Annual Jamboree of Central Vermont. Location: Middlesex Campgrounds. Sponsor: Central Vermont CB Club, Inc.

Lockport, New York June 9 Event: CB Jamboree. Location: Cinderella Park on Niagara Street. Sponsor: Western New York Pioneer Radio Association. Contact: Sue Isele, 2789 Quaker Rd., Gasport, N. Y. 14067

Lexington, Massachusetts June 16 Event: CB Jamboree. Location: Suburbs of Boston, Mass. Sponsor: Paul Revere Emergency Radio Service. Contact: Robert Sweet, Secretary, P. O. Box 495, Lexington, Mass.

Greenville, Mississippi June 23-24 Event: First Annual CB Jamboree. Location: Old Municipal Airport, Highway 82, East. Sponsor: Greenville CB Clubs. Contact: Jerry Sykes, 703 East Third St., Leland, Miss.

Dallastown, Pennsylvania June 29-30 Event: Sixth Annual CB Jamboree. Location: Dallastown Lion's Club Park. Sponsor: York C.B. Assistance Club. Contact: Christopher Terrasi, 1968 Jamboree Chairman, 626 Ogontz St., York, Pa. 17403.

London, Ontario, Canada June 29-30 Event: Campout '68, held in conjunction with London's Annual Fortnight Festival. Sponsor: South Western General Radio Association. Contact: Peter Harding, Campout '68 Chairman, 26 Grosvenor St., London, Ontario, Canada.

Warminster, Pennsylvania June 30 Event: First CB Jamboree. Location: Willow Grove Amusement Park. Sponsor: Eastern Pennsylvania REACT, Inc. Contact: Eastern Pennsylvania Jamboree, Box 309, Warminster, Pa. 18974.

Louisville, Kentucky July 28 Event: Third Annual Jamboree. Location: Funland Amusement Park. Sponsor: Iroquois Gentlemen CB Club. Contact: Ronald Zibart, 111 Juneau Dr., Middletown, Ky. 40043.

Lexington, North Carolina August 17-18 Event: First CB Jamboree. Location: Davidson County Fairgrounds. Sponsor: Pioneer CB Club. Contact: Virginia Athay, 11. Hawthorne Lane, Lexington, N. C. 27292.

Enon Valley, Pennsylvania August 25 Event: Seventh Annual CB Jamboree. Sponsor: Sociable 5 Watts. Inc. Contact: Roy Shelter, Enon Valley, Pa. 16120. (5) Woman in Cincinnati frantically trying to reach skip station in California.

(6) Woman, without call-sign, identified other station as "Potato Bug."

(7) "C'mon back to the ole Bobcat, break, break!"

(8) Texas skip: "Just wanted to cut in to say 'hi'."

(9) More Texas skip.

(10) "Old White Bull" in Indiana talking to unidentified skip station.

(11) "This is the 'Old Yankee' in Central Indiana, break, break!"

(12) Arkansas skip station attempting to contact "Wing-Ding" in California.

Note that out of the 12 successive calls only one was legal, and that one was a local Salt Lake City transmission. During other monitoring attempts in the Salt Lake City area, we found that channel 9 is apparently being used as the calling channel, and that calls placed locally are not to be compared with the skip transmissions.

Incidentally, those California operators who were apprehended by an FCC squad for their fun-'n-games tactics on the air, as previously reported, are in deeper and hotter water as of this writing. According to J. P. DeMoss, WB6CYO/WZ7BXM, Oakland, Calif., the FCC's Safety and Special Radio Services Bureau has levied nearly \$2000 in fines. Individual fines ranged from \$100 to \$300, and Ney Landry, FCC Engineer-in-Charge, stated that several of the "jokesters" would lose their licenses.

Jamboree Beef-Up. If your CB club is still pondering whether or not to launch plans for this year's jamboree due to lack of attendance at last year's event, the promotional tactics of the South Western General Radio Association, London, Ontario, Canada, might be of interest to your planning committee.

The SWGRA promotion kit, directed to publication editors by National Publicity Chairman Gearald Inch, consists of a personal covering letter, a 2-page publicity re-



lease, and an 8 x 10 matt-finished photo of last year's event. The release covers the upcoming celebration in detail.

In answer to CB'ers who request information, SWGRA's "Camporee '68" Chairman Peter Harding forwards a 6-page letter covering this year's program in detail and an 11 x 17 4-page newspaper on last year's successful jamboree. Also included is a fullcolor brochure highlighting the places to visit while in the London, Ontario, area, details on highway routes to London from various points, a large map of the Camporee grounds, and a reservation sheet.

Club News. The Mobile Communications Emergency Unit, Inc., with chapters throughout the United States, promotes itself as the largest nonprofit national organization of CB radio operators. MCEU chapter members are trained to provide emergency communications for law enforcement agencies, the Red Cross, and Civil Defense. National president Ralph J. Tanner, KNP7917, Watertown, N.Y., recently appointed a committee to organize a Public Relations Department. Groups interested in starting new chapters should contact the new department at 165 W. Goguac Street, Battle Creek, Mich. 49015. Local CB clubs may apply as a body, or as few as nine individual CB operators may qualify to start a new chapter. Current officers of the Windy City CB

Radio Club, Tullahoma, Tennessee, are (seated) Mutt Ashby, president; (standing, from left) Charles Haynes, projects officer;



Chas. Solomon, sergeant-at-arms; Mrs. Mutt Ashby, secretary; Mrs. Burl Shelton, treasurer; and Burl Shelton, vice president. The Windy City group has been lauded on several occasions for their services and their donations to retarded and handicapped children associations. Last year Tullahoma Mayor Floyd Mitchell honored the group by proclaiming the week of September 1-7 as Citizens Band Radio Week, coinciding with the club's annual CB Jamboree.

I'll CB'ing you, -Matt, KHC2060



QUIRK IN RADIO LAW PROTECTS LAWBREAKERS

CPEAKING at the 15th Annual Lake County Amateur Radio Club Banquet, Ivan Loucks, W3GD, retired chief of the Amateur and Citizens Radio Services, pointed out that the secrecy provisions of the basic radio laws prevent the Federal Communications Commission from using the testimony of third parties in prosecuting violators of radio regulations. Members of the FCC must witness the violations before official action can be taken. This quirk in the law is one reason why the FCC has so much trouble getting rid of scofflaws in the Citizens Radio Service-there are so many violators and so few FCC members to observe them.

But according to W3GD, the secrecy provisions do not apply to the Amateur Radio Service (although some lawyers argue the point); therefore, conscientious amateurs can help the FCC control the few violators who give amateur radio a bad name. If you hear malicious interference, obscene or profane language, etc., in the amateur bands, carefully note the date, time, call letters names, and other details. Your logbook is a good place to log the data. Then mail a copy of the data to your district FCC office.

If the violations appear likely to continue for some time and are particularly serious, you may wish to alert the FCC immediately by telephone. Also, if the violations occur regularly, you can inform the FCC engineerin-charge of the times when they usually occur.

Going a step further, W3GD said that you could record the illegal transmissions and make a written transcript of the recording. Seal the transcript in an envelope and note on the envelope what it contains. Then mail the recording and transcript and a covering letter to the FCC office. In the letter, tell why you feel that the transmissions you have recorded actually came from the station you think they did. You know how easy it is to copy call letters incorrectly or for someone to "borrow" a set of call letters. Also state your willingness to appear at a formal FCC hearing, if necessary.



AMATEUR STATION OF THE MONTH

Nine years as a U.S. Army radio operator made becoming a ham easy for Jack Folts, Jr., WA4TWI, Manassas Park, Va. Jack operates AM, CW, SSB, and FM with a T-150A transmitter, Knight-Kit EICO 753 transceiver, modified Hallicrafters SR-46 6-meter transceiver, and a Hallicrafters SR-140 receiver. His antenna farm sprouts 80 and 40 meter dipoles, a 2 element beam, Hy-Gain 18-V vertical, 6-element yagi and 5-element quad beams. Jack has worked 49 states but is almost convinced Delaware doesn't exist. WA4TWI will receive a one-year subscription for submitting the winning entry for June in our Amateur Station of the Month Photo Contest. To enter the contest, send a clear photo of your station with you at the controls and some details on the equipment you use and your ham radio career to Amateur Radio Photo Contest, % Herb S. Brier, Amateur Radio Editor, Box 678, Gary, Ind. 46401.



Don't be disappointed if the FCC takes no apparent action on your reports; just keep making the reports. Chances are that the FCC is doing more than it seems, as a group of Indiana amateurs suddenly discovered last week. But it takes time. Incidentally, it is helpful if different people separately report illegal operations by the same operator. For one thing, multiple reports reduce the suspicion that the reports are the result of animosity between individuals.

Actually, most complaints of illegal operation are solved more satisfactorily by voluntary cooperative actions of the local amateur radio club than by official FCC actions.

Handicapped Amateurs. To eliminate "undue hardship" for physically handicapped amateurs who want Advanced or Extra Class licenses, the FCC is modifying its rules to permit such amateurs to qualify for the licenses by mail. Procedures will be essentially the same as for obtaining Novice, Technician, and Conditional Class licenses.

However, all applications for Advanced and Extra Class licenses by mail must be accompanied by a doctor's certificate attesting to the protracted nature of the applicant's physical condition that prevents him from appearing at an official examination point to take the test. Also, the volunteer examiners for these examinations must hold an amateur license at least equal in grade to the class of license being applied for.

Assuming no snafu's, these modifications should become effective shortly.

"Short Skip" Season. Peaking in June and July, but extending from mid-May until at least the end of August, the 50-MHz amateur band will often be filled with extremeSeeing double? Don't worry about it. Chuck Starks, W2URP, has two amateur radio stations in his home. Below is his Collins kilowatt station built into the living room wall. At left is his Hallicrafters kilowatt station located in the basement.



ly strong signals from distances of 500 miles and up. Sporadic E radiations (commonly called "short skip") have been studied extensively since the phenomena were first observed by radio amateurs over 30 years ago, but all that is really known about them is that forces normally present in the E region of the ionosphere (approximately 70 miles above the earth) mysteriously combine and intensify at certain times to return high-frequency signals back to the earth over unusual distances at unusual times.

Sporadic E radiation can be observed on all amateur bands up to 148 MHz (on rare occasions), but the effects are most dramatic on the 30- and 50-MHz bands. Suddenly, extremely strong signals appear out of nowhere from places never heard under normal conditions, remain audible for periods ranging from a few minutes to several hours, and then disappear as mysteriously as they appeared. The phenomena may occur at any time; but in the United States, late morning and early evening in the summer are the most likely times.

Simplified Ohm's Law. If you have trouble calculating the value of resistances in parallel, try the system passed on by Fred, W9DOQ, McClain, Ill. Simply multiply the desired resistance by any whole number to obtain the value of one of the paralleled resistors; then divide that value by one less than the multiplier to obtain the value of the other resistance.

(Continued on page 87)

The replacement business, of course! Six new silicon power transistors can put you immediately into the expanding hi-fi and stereo solid-state replacement business. And, the addition of four new silicon rectifiers equip you with a full line of 1 A units with PRV ratings ranging from 200 V to 1,000 V—ideal for servicing radio and television.

RCA's SK-Series Transistors, Rectifiers, and Integrated Circuits now total 31 individual units. They can replace approximately 10,000 solid-state devices. This quality line is manufactured specifically for replacement use. There are no castoffs. No factory seconds. No unbranded culls. These are truly "Top-Of-The-Line" replacements!

See your RCA Distributor today about your supply of RCA SK-Series replacements. Ask about RCA's Replacement Catalog, SPG-202E (a complete cross-reference of foreign and domestic types), and the RCA Transistor Servicing Guide. RCA Electronic Components, Harrison, N. J. 07029

RGA

These 10 SK devices can bring you added business



CIRCLE NO. 34 ON READER SERVICE PAGE



Look What's New

NEW HEATHKIT In-Circuit Transistor Tester

At last, a realistic price for in-circuit testing of transistors! The new Heathkit 1T-18 Tester has the facilities you need and it costs a lot less. It measures DC Beta in-or-out-of-circuit in 2 ranges from 2 to 1000 (the spec. commonly used by mftrs. and schematics to determine transistor gain). It tests diodes in-or-out-of-circuit for forward and reverse current to indicate opens or shorts. Measures transistors out-of-circuit for ICEO and ICEO leakage on leakage on leakage current scale of 0 to 5,000 u.A. Identifies NPN or PNP devices, anode and cathode of unmarked diodes; matches transistors of the same type or opporetly. Big $4\frac{1}{2}$ 200 u.A meter. 10-turn calibrate control. Completely portable, powered by "D" cell (long battery life). Front panel socket for lower power devices. Attached 3' test leads. Rugged polypropylene case with attached cover. Build in 2 hours. 4 lbs.

NEW HEATHKIT 1-15 VDC Regulated Power Supply

Labs, service shops, hams, home experimenters . . . anybody working with transistor circuitry can use this handy new Heathkit All-Silicon Transistor Power Supply. Voltage regulated (less than 40 mV variation no-load to full-load; less than .004% change in output with input change from 105-125 VAC). Current limiting; adjustable from 10-500 mA. Ripple and noise less than 0.1 mV. Transient response 25 uS. Output impedance 0.5 ohm or less to 100 kHz. AC or DC programming (3 mA driving current on DC). Circuit board construction. Operates 105-125 or 210-250 VAC, 50/60 Hz. 6 lbs.

NEW HEATHKIT Low-Cost 5 MHz 3" 'Scope

Here is the wideband response, extra sensitivity and utility you need, all at low cost. The Heathkit 10-17 features vertical response of 5 Hz to 5 MHz; 30 mv Peak-to-Peak sensitivity; vertical gain control with pullout X50 attenuator; front panel 1 volt Peak-to-Peak reference voltage; horizontal sweep from internal generator, 60 Hz line, or external source; wide range automatic sync; plastic graticle with 4 major vertical divisions & 6 major horizontal; front mounted controls; completely nickel-alloy shielded 3' CRT; solid-state high & low voltage power supplies for 115/230 VAC, 50-60 Hz; Zener diode regulators minimize trace bounce from line voltage variations; new professional Heath instrument styling with removable cabinet shells; beige & black color; just 9 $\frac{10}{2}$ " H. x 5 $\frac{10}{2}$ " W. x 14 $\frac{10}{2}$ " L.; circuit board construction, shipping wt. 17 lbs.

NEW HEATHKIT Solid-State Portable Volt-Ohm Meter

There's never been a better buy in meters. Solid-state circuit has FET input, 4 silicon transistors, and 1 diode. 11 megohm input on DC, 1 megohm on AC. 4 DC volt ranges, 0-1000 v, with $\pm 3\%$ accuracy; 4 AC volt ranges, 0-1000 v. with $\pm 5\%$ accuracy; 4 AC volt ranges, 0-1000 v. with $\pm 5\%$ accuracy. 4 resistance ranges, 10 ohms center scale x1, x100, x10K, x11M, measures from 0.1 ohm to 1000 megohms. 4%', 200 uA meter with multicolored scales. Operates on "C" cell and 8.4 v. mercury cell (not included). Housed in rugged black polypropylene case with molded-in cover and handle and plenty of space for the three built-in test leads. An extra jack is provided for connecting accessory probes to extend basic ranges. Controls include zero-adjust, ohms-adjust, DC polarity reversing switch, continuous rotation 12-position function switch. Easy-to-build circuit board construction completes in 3-4 hours. 4 lbs.

NEW HEATHKIT/Kraft 5-Channel Digital

Proportional System with Variable Capacitor Servos

This Heathkit version of the internationally famous Kraft system saves you over S200. The system includes solid-state transmitter with built-in charger and rechargeable battery, solid-state receiver, receiver rechargeable battery, four variable capacitor servos, and all cables. Servos feature sealed variable capacitor feedback to eliminate failure due to dirty contacts, vibration, etc.; three outputs; two linear shafts travel %" in simultaneous opposite directions plus rotary wheel. Specify freq.: 26.995, 27.045,

From Heath

NEW HEATHKIT AJ-15 Deluxe Stereo Tuner

For the man who already owns a fine stereo amplifier, and in response to many requests, Heath now offers the superb FM stereo tuner section of the renowned AR-15 receiver as a separate unit. The new AJ-15 FM Stereo Tuner has the exclusive design FET FM tuner for remarkable sensitivity, the exclusive Crystal Filters in the IF strip for perfect response curve and no alignment; Integrated Circuits in the IF for high gain, best limiting; elaborate Noise-Operated Squelch; Stereo-Threshold Switch; Stereo-Only Switch; Adjustable Multiplex Phase, two Tuning Meters; two variable output Stereo Phone jacks; one pair variable outputs plus two fixed outputs for amps., recorders, etc.; front panel mounted controls; "Black Magic" panel lighting; 120/240 VAC operation. 18 lbs. *Walnut cabinet AE-18, \$19.95.

NEW HEATHKIT AA-15 Deluxe Stereo Amplifier

For the man who already owns a fine stereo tuner, Heath now offers the famous amplifier section of the AR-15 receiver as a separate unit. The new AA-15 Stereo Amplifier has the same superb features: 150 watts Music Power; Ultra-Low Harmonic & IM Distortion (less than 0.5% at full output); Ultra-Wide Frequency Response (± 1 dB, 8 to 40,000 Hz at 1 watt); Ultra-Wide Dynamic Range Preamp (98 dB); Tone-Flat Switch; Front Panel Input Level Controls; Transformerless Amplifier; Capacitor Coupled Outputs; Massive Power Supply; All-Siltcon Transistor Circuit; Positive Circuit Protection; "Black Magic" Panel Lighting; new second system Remote Speaker Switch; 120/240 VAC, 26 lbs. "Walnut cabinet AE-18, \$19.95.

NEW HEATHKIT 2-Meter AM Amateur Transceiver

2-Meters at low cost. And the HW-17 Transceiver has 143.2 to 148.2 MHz extended coverage to include MARS, CAP, and Coast Guard Auxiliary operation. Output power of tube-type transmitter is 8 to 10 watts, AM. 4 crystal sockets plus VFO input. Relayless PTT operation. Double conversion solid-state superhet. Receiver has 1 uV sensitivity with prebuilt, aligned FET tuner, ANL, Squelch, "Spot" function, and lighted dial. Signal-strength/relative power-output meter. Battery saver switch for low current drain during receiving only. 15 transistor, 18 diode, 3 tube circuit on two boards builds in about 20 hours. Built-in 120/240 VAC, 50-60 Hz power supply and 3" x 5" speaker; low profile aluminum cabinet in Heath gray-green; ceramic mic. and gimbal mount included. 17 lbs. "Optional DC mobile supply, HWA-17-1, \$24.95.

NEW HEATHKIT Home Protection System

Customize your own system with these new Heathkit units to guard the safety of your home and family. Warns of smoke, fire, intruders, freezing, cooling, thawing, pressure, water, almost any change you want to be warned about. Your house is already wired for this system, just plug units into AC outlets. Exclusive "loading" design of transmitters generates unusual signal which is detected by the Receiver/Alarm. Solidstate circuitry with fail-safe features warns if components of system have failed. Any number of units may be used in system. Receiver/Alarm has built-in 2800 Hz alarm and rechargeable battery to signal if power line fails (built-in charger keeps battery in peak condition). Receiver accepts external 117 VAC bells or horns. Smoke/Heat Detector-Transmitter senses smoke and 133°F. heat (extra heat sensors may be added to it). Utility Transmitter has several contacts to accept any type switch or thermostat to guard against any hazard except smoke. All units feature circuit board construction and each builds in 3-4 hours. All are small and finished in beige and brown velvet finish. Operating cost similar to that of electric clocks. Invest in safety now with this unique new low-cost Heathkit system.

NOW, THE TUNER AND AMPLIFIER OF THE FAMOUS HEATH AR-15 RECEIVER ARE AVAILABLE AS SEPARATE COMPONENTS



	HEATHKIT 1988	New with more hits, more color. Fully describes these along with over 300 kits for strees/hi-fl, color fV, electronic organs, elec- tric guitar & amplifier, mateur radio, marine, educational, CB, home & hobby. Mail coupon or write Heath Company, Benton Harbor, Michigan 49022.	HEATH COMPANY, Derf Benton Harbor, Michigen 45 In Canada, Daystrom Ltd. Enclosed is 5 Please send model (s) Please send FREE Heath Please send Credit Appl Name Address City	1022 plus shipping.	Zip	
June,	1968	CIRCLE	NO. 21 ON READE	R SERVICE PAGE		75

LEARN COMPUTING AT HOME!

Now you can learn the computer programming profession at home without leaving your job. No math or technical training needed.

Industry and government desperately need 50,000 programmers. In less than a year you can be trained to fill a \$7,000 starting position. In three years you can earn \$10,000 a year . . . or even more!

Yes, computer programming is a way to move ahead fast. You can become an in-demand professional programmer with just a few hours of home study a week. Mail the coupon today for full details.

FREE BO	OK TELLS ALL
Computer Usage E 51 Madison Avenu	Education, Dept. 554 e. New York, N. Y. 10010 mation about learning com-
NAME	
ADDRESS	
CITY	
STATE	Z1P

CIRCLE NO. 44 ON READER SERVICE PAGE




CIRCLE NO. 26 ON READER SERVICE PAGE

TIPS

(Continued from page 16)

surface of the cabinets. This method of mounting speakers can be the cause of distortion of the audio

signal. If the speaker mounting surface is not perfectly flat—due possibly to an error in the manufacture or subsequent warping of the cabinet the speaker frame can become twisted out of shape when the screws anchoring it to the cabinet are tightened, caus-

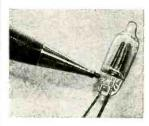


ing the voice coil to rub. Try loosening the anchoring screws. If the quality of the sound improves, tighten the screws only to the point where they begin to bind.

-Charles Erwin Cohn

IDENTIFY GE NEON LAMP TYPES AT A GLANCE

Have you been wondering how to identify the type of those miniature neon lamps you have gathering dust in your spare parts box? By



carefully examining the glass bases of the individual lamps, you'll find the lamp number on one of the flat surfaces (see photo); the other flat surface has the initials "GE" stamped on it,

indicating the manufacturer. Armed with these simple facts, you need never be in the dark about miniature neon lamps again.

-Steve Horwitz

SOFT DRINK STRAWS MAKE NEAT WIRING HARNESSES

Instead of using multiconductor cables when you wire relays, interconnect discrete components, or fashion wiring harnesses, you can save a lot of money by neatly bundling the required number of single-conductor wires together. Then, to form a neat wiring har-

ness, simply slip pre-cut lengths of plastic soft drink straws over the bundle of wires. Depending on how much flexibili-



ty you require from your homemade harness, the lengths of plastic straw should be between 1" and 2". The resulting harness will have a neat appearance. —Steven Koons



Through this column we try to make it possible for readers needing information on outdated, obscure, and unusual radioelectronics gear to get help from other P.E. readers. Here's how it works: Check the list below. If you can help anyone with a schematic or other information, write him directly-he'll appreciate it. If you need help, send a postcard to Operation Assist, POPULAR ELECTRONICS, One Park Avenue, New York, N.Y. 10016. Give maker's name and model number of the unit. If you don't know both the maker's name and the model number, give year of manufacture, bands covered, tubes used, etc. State specifically what you want, i.e., schematic, source for parts, etc. Be sure to print or type everything legibly, including your name and address. Because we get so many inquiries, none of them can be acknowledged. POPULAR ELECTRONICS reserves the right to publish only those items not available from normal sources.

Metronix Model 545 junction transistor test set. Schematic and instruction manual needed. (Larry E. Shaw, 310 8th Ave., Asbury Park, N.J. 07712)

Saba Radio Model S-346WL; German-made, 1937. Schematic and source for parts needed. (Dale D. Duckert, 6312 Pinkney, Omaha, Nebr. 68104)

Wilcox Gay "Recordio" Model A87 phono, AM and SW radio receiver, and public address system. Schematic needed. (Fred Hoffmann, P.O. Box 308, Henderson, Ark. 72544)

Solar Manufacturing Model CB-1-60 capacitor analyzer. Schematic and operating manual needed. (Robert E. Kann, 5710 122nd Ave., S.E., Bellevue, Wash. 98004)

RCA Model 169 "Dynamic Demonstrator." Instruction manual needed. (Elmer Schwartz, RR 1, Cloverdale, Ohio 45827)

Sylvania 400 oscilloscope. 7JP1 oscilloscope tube needed. (S. Goldber, 1014 B St., Hayward, Calif. 94541)

EICO Model 400 oscilloscope. Schematic and instruction manual needed. (H. F. Stevens, 310 N.E. Fifth St., Mulberry, Fla. 33860)

Hallicrafters Model S-38A short-wave receiver. Schematic, alignment data, and parts source needed. (Robert Brinison, 4209 Hermitage Rd., Virginia Beach, Va. 23455)

Atwater-Kent Model 30 and 44 radio receiver. Schematic, service data, and information on Type E radio speaker for above needed. (Cranz L. Nichols, P.O. Box 781, Schertz, Texas 78154)

Hallicrafters ID2480 tuner. Schematic and tube numbers needed. (Ray C. Counterman, 42 Elizabeth St., Wilkes-Barre, Pa. 18702)

"Viking" Model Z-40A75-E-1 radio receiver, made by Dominion Electrohome Industries. Schematic and tube placement diagram needed. (Lyle C. Fahlman, 54 Bayview Dr., Transcora 25, Manitoba, Canada)

Electric Eye Equipment Co. electronic keyer; has 3 tubes. Schematic needed. (Alfred Boatman, 738 N. Chestnut Ave., Cookeville, Tenn. 38501)

RCA Model AR-77-E communications receiver. Schematic and operating manual needed. (Kamal Mokayesh, c/o British Embassy, Beirut, Lebanon)

(Continued on page 82)

June, 1968

WHO WAS THAT MASKED MAN?



That was no masked man, that was a

Long Ranger

fiberglass CB antenna from Shakespeare . . . the 176 "Big Stick" (18'6") antenna to be specific. The antenna that gives you maximum wind and weather protection. It's another performanceproven No. 1 Shakespeare fiberglass product.

You won't get a shining light, fancy gain claim, gizmo or a silver bullet. We let the antenna do the talking. With a "Big Stick" you don't have to shout. Speak softly.



C/P CORPORATION

R.F.D. 3, Columbia, S. C. 29205 Phone (803) 787-8710 a subsidiary of



CIRCLE NO. 9 ON READER SERVICE PAGE



IN ELECTRONICS CALCULATING

Still plodding through math and electronics problems the slow pencil-and-paper way? Smash the paperwork barrier withthis new Electronics Slide Rule.

Even if you've never used a slide rule before, you can whiz through resonant frequency calculations and inductive or capacitive reactance problems. You can find reciprocals for resistance formulas instantly. You can even locate tricky decimal points in a jiffy.

Decimal points in a jitty. You can also work regular math problems in a flash: multi-plication...division...square roots...logarithms...trigonometry. Anyone can use this sturdy 12-inch, all-metal slide rule. We show you how with our complete 4-lesson instruction course. Slide rule, course, and handsome leather carrying case deliberately priced low as our way of making friends with men in Electronics. FREE booklet gives full details. Mail coupon below today.

CIE	Cleveland Institute of Electronics
Please send tronics Slid	d me your FREE booklet describing the Elec- de Rule and 4-lesson instruction course. Also act at once-a handy pocket-sized Electronics
Name	
	(PLEASE' PRINT)
Address	(PEASE PRINT)
Name Address City State	(please primt) Zip

ASSIST

(Continued from page 81)

Heathkit Model DX 100-B. Construction and maintenance data, operating manual. and schematic needed. (J. Brodsky, P.O. Box 73-Airport, Jamaica, N.Y. 11430)

Triumph Model 830 oscilloscope. Schematic and operat-ing manual needed. (Raymond C. Kiesling, 805 Lincoln Dr., Brookhaven, Pa. 19015)

"Sky Chief" radio receiver. Schematic and 1A7GT. 1H5GT, 1N5GT, and 3Q5GT tubes needed. (David L. Kotula, RD #2, Emporium, Pa. 15834)

RCA Model AVT-112A aircraft transmitter. Loading and antenna coupling coils needed. RCA Model 320 6-band receiver. Schematic. alignment data, and parts source for both needed. (Steve LaForge, 6303 Oakland Dr., Portage, Mich. 49002)

Detrola Model 327 radio receiver. Schematic or list of tubes needed. (Ken Lombardi, 1853 Huntington, Grosse Pte. Woods, Mich. 48236)

RCA Victor Model 5647 "Nipper" AM radio receiver. Schematic needed. (Lawrence Meikle. R.R. =1, Rich-mond Hill, Ont., Canada)

Western Royal receiver; covers 19, 25, 31, and 49 meters, and BCB; has 11 tubes. Schematic and parts list needed. (P. Keim, 8414 S.E. Glenwood St., Portland, Ore. 97266)

EICO Model 470 oscilloscope. Construction manual needed. (Wilfred Yusek, 126 Stone Church Rd. W., Hamilton, Ont., Canada)

Hallicrafters Model S-77A receiver. Schematic and manual needed. (Randy Bell, 7725 Pontiac Dr., Pensacola, Fla. 32506)

"Duchess" Model EC 1000-BWT solid-state AM, FM stereo receiver, made in Japan. Schematic and operat-ing manual needed. (Joseph S. Sabo, 313 Sixth St., Fairport Harbor, Ohio 44077)

Webcor Model 228-1 wire recorder. Schematic needed. (Vincent Kovach, 1373 E. 53 St., Cleveland, Ohio)

Hallicrafters Model S-38 receiver. Schematic and good used band #4 coils needed. (Joseph A. Smith, 520 N. Edward St., Decatur, Ill. 62522)

Gonset Model 3010 receiver. Schematic and information M. Ivey, 4718 Ancilla Dr., Garland, Texas 75040) (Robert

Sparton Model 1466 a.c. receiver. Schematic needed. (J. Harriman, 3134 S. 29 Court, LaCrosse, Wis. 54601)

Heathkit Model "03" oscilloscope, 1948. Operating manual needed. (Gerald L. Osier, P.O. Box 5, Clear-lake, Wash. 98235) 1948. Operating

Fairbanks Morse Model 9A receiver, 1937. Schematic and source for parts needed. (Robert L. Beck, 256 Blackiston Ave., Cumberland, Md. 21502)

Hallicrafters Model S-36 UHF receiver. Operating manual, schematic, and source for r.f. gain control and r.f. gain knob needed. (Thomas A. Ross. Rte. 1, Box 137A1, Irma, Wis. 54442)

"Mark II" tank transceiver, series C-11290, circa 1942. Operating manual and conversion data needed. (Mark Wojciechowski, 42 Granite St., Weymouth, Mass. 02188)

Packard Bell "PhonOcord" record cutter. Operating manual needed. (Fred B. Clevenger, 6325 Rathke, Riverside, Calif. 92509)

SOURCES OF INFORMATION

"Operation Assist" is published as a service to the readers of POPULAR ELECTRONICS who cannot and schematics, parts, etc., for old or no-longer-manufactured equipment. Military—or Govern-ment surplus—equipment is not itemized in this column, since schematics and copies of Tech Manuals for military equipment can be obtained from a variety of independent sources: Slep Electronics, Drawer 178, Ellenton, Florida 33532; Quaker Electronics. P.O. Box 215, Hunlock Creek, Pa. 18621; etc. Unusual or difficult-to-find schematics and servicing information can frequently be ob-tained from Supreme Publications, 1760 Balsam Rd., Highland Park, Ill., for a slight charge.



UNDERSTANDING SILICON CONTROLLED RECTIFIERS

by Saul Heller

Because the silicon controlled rectifier plays an important role in modern electronics, it is essential that today's technician and serious hobbyist become familiar with this device. Beginning with a review of semiconductor fundamentals, this book gives the reader a run-down on how the SCR is made, how it operates, and what its capabilities are. Many useful schematics illustrate application of various SCR's as static switches, phasecontrol switches, inverters, choppers, etc. And, finally, the book tells you how to select the proper SCR for a given job.

Published by Hayden Book Co., Inc., 116 West 14 St., New York, N.Y. 10011. Soft cover. 134 pages. \$3.50.

APPLIED MATHEMATICS FOR ELECTRONICS by John H. Westlake and Gordon E. Noden

Bridging the gap between pure mathematics and math applications in electronics, this book will help minimize the confusion sometimes caused by abstracts. As each new application is presented, it is thoroughly discussed and accompanied by carefully prepared examples to clarify the subject. Trigonometry, complex algebra, the mathematics of two-port networks, Boolean algebra, and the mechanization of logic are all covered. The last three chapters, devoted to a complete self-study course on the implementation of digital computer hardware, are by themselves worth the cost of this book.

Published by Prentice-Hall, Inc., Englewood Cliffs, N.J. 07632. Hard cover. 608 pages. \$12.25.

ABC'S OF TRANSFORMERS AND COILS, SECOND EDITION

by Edward J. Bukstein

Transformers and coils are basic building blocks in electronic equipment, and the theory and application of these devices are as important to the field as Ohm's law is to d.c. circuits. This second edition covers magnetic-core memory and logic circuits, toroidal and ferrite bead inductors so vital to computer technology, in addition to the general theory of inductors discussed in the first edition. Important mathematical relationships and formulas are presented—but not as a substitute for adequate explanatory text. Written in the fluid "ABC" style, this book

June, 1968



The Avanti Astro Plane's big signal power on top assures full omni-directional communications. No more dead spots or loss of mobile contact in areas where nearby buildings block signals from ordinary antennas—ASTRO PLANE gets its signal over these obstacles. Performance tests have proven Astro Plane superior to 5% wave length antennas when installed at the same tip height. The short, sturdy radials at the tip of the Astro Plane direct an extremely low angle signal take off for maximum distance in all directions.

Ordinary collinear or ground plane antenna signals are blocked . . . they radiate from the bottom.



 4 db. gain ● only 3½ lbs. ● no coils to short or burn out ● up to 1000 watt power ● no noise — no detuning in damp, humid weather ● 120 mph wind survival ● no long drooping radials Write for Complete Information



research and development, inc. Dept. G, 45 West Fullerton Ave., Addison, III. 60101

CIRCLE NO. 5 ON READER SERVICE PAGE



EDMUND SCIENTIFIC CO. 300 EDSCORP BUILDING CIRCLE NO. 16 ON READER SERVICE PAGE should be easy to understand even by beginners.

Published by Howard W. Sams & Co., Inc., 4300 West 62 St., Indianapolis, Ind. 46268. Soft cover. 96 pages. \$2.25.



To obtain a copy of any of the catalogs or leaflets described below, simply fill in and mail the coupon on page 15.

Some 12,000 transistors, rectifiers, zener diodes, dual diodes, and SCR semiconductor devices are cross-referenced in alphanumeric order in the new Motorola HEP replacement guide. In addition, the 55-page guide contains tips on using universal replacement semiconductors, outline dimensions of HEP devices, and a HEP price list.

Circle No. 88 on Reader Service Page 15

Over 100 forthcoming books are described in the 16-page 1968 catalog released by *TAB Books*. Among the subjects covered are broadcasting, basic technology, CATV, electric motors, electronic engineering, electronics servicing, hi-fi stereo, test instruments, and transistors.

Circle No. 89 on Reader Service Page 15

A 26-page catalog put out by *Mosley Electronics, Inc.*, covers all types of amateur radio antennas available, plus accessories for stacking, mounting, conversion, and coax lead-in. Included is a comprehensive discussion of traps, feed systems, unbalanced radiators, SWR, and other pertinent topics.

Circle No. 90 on Reader Service Page 15

Aerotron, Inc., has announced the availability of two new AMECO books to help radio amateurs upgrade their licenses. Catalog #16-01 is designed for the ham with a General Class license who wants to obtain an Advanced Class license, while Catalog #17-01 is intended for the Advanced Class amateur who is aiming for an Extra Class license. Both books combine FCC questions with easyto-understand answers, practice examinations with FCC-type multiple-choice answers, and questions grouped by subjects for easy study. These catalogs can be obtained from numerous radio distributors throughout the country. The 16-01 costs 50 cents; the 17-01, 75 cents. -30-

SOLID STATE

(Continued from page 70)

though there is a definite relationship between the various terms in common use, unless this relationship is clear to the user, he may run into considerable difficulty not only in comparing different transistors but even in selecting a suitable transistor for a specific application.

For example, given the choice of two transistors for an r.f. circuit, all other factors being equal, which would you choose one with a beta cutoff of 100 kHz, or another with a figure of merit of 2 MHz?

If you picked the one with \pm beta cutoff of 100 kHz, you'd probably be right, for the chances are that *its* figure of merit would be on the order of 6 or 7 MHz.

Which is the better transistor for a 2-MHz oscillator—one with a *beta* cutoff of 2 MHz, or one with an *alpha* cutoff of 5 MHz?

Again, if you picked the 2-MHz unit, you'd probably be right, for *its alpha* cutoff might be as high as 200 MHz, or more.

The various terms you may encounter can be defined as follows:

Alpha cutoff is the frequency at which the transistor's gain in the common-base configuration is 0.707 of its low-frequency value (generally, at 1 kHz). This term is now almost obsolete.

Beta cutoff is the frequency at which the transistor's gain in the common-emitter configuration is 0.707 of its low-frequency value (at 1 kHz). This may be relatively low compared to the other ratings used, even for a fairly "good" transistor. For example, a unit with a beta of 100 and a beta cutoff of only 1 MHz has a very respectable gain of 70.7 at 1 MHz.

Transconductance cutoff is the frequency at which the transistor's transconductance is 0.707 of its low-frequency value.

Figure of merit, gain-bandwidth product and maximum frequency of oscillation are nearly the same-that is, the frequency at which the transistor's gain is reduced to unity. In actual practice, however, the maximum frequency of oscillation may be somewhat higher than, say, the gain-bandwidth product, for the latter term may be expressed in terms of beta by some manufacturers, while the maximum frequency of oscillation depends on power gain rather than beta. In other words, a transistor still may deliver some power gain even when its beta is reduced to 1.0 due to the differences between its input and output impedancesand, as long as there is power gain, oscillation may be possible.

The gain-bandwidth product is useful for

June, 1968



Consider Your Capabilities-

Then Consider ··· The DELTA-5!



The New-Improved DELTA-5 (model SA-511-S) five element base station antenna, was designed and engineered for greater boomend support while maintaining a perfect uni-directional pattern. Boom sag or droop (prevalent in this type of antenna) is now eliminated! The DELTA-5 – a new look of rugged strength and graceful beauty, mounted vertically or horizontally – insures superior, dependable all-weather performance.

For more information on the DELTA-5, or to convert your A-511-S to the new DELTA-5, see your nearest authorized Mosley dealer or write Dept. 164.

MOSLEY ELECTRONICS INC. 4610 N. Lindbergh Blvd. Bridgeton, Mo. 63042 Please rush me FREE detailed brochure on the DELTA-5 and A-511-S Conversion Kits Dept. 164 Name_____

Address	
City/State	Zip

CIRCLE NO. 24 ON READER SERVICE PAGE

85



Simply switch this intercom on, and have anyone you choose tune to 88-90 mc on their FM. Normal conversations will be picked up loud and clear (remember FM is static-free). There are no wires. We're sure you can think of dozens of fun ways to use the bug, but here are a few thought starters:

Play with it at your next party, with the guys at the office. Use it as an intercom with your secretary or to the kids' room. You can even tape record what you hear for posterity.

The sophisticated electronic components were designed by Continental, America's leading specialist in security equipment. Get the bug. For yourself. For friends. For fun.

BUY 2 ONLY \$28.00

SPECIAL: Complete 1968 security and crime deterrent catalog. ONLY \$2.35. Send check or money order.



radio within 200 feet.

ELECTRONICS MANUFACTURING COMPANY D-N 47 East 19th Street New York, N.Y. 10003 Telephones: 674-2484 874-2480-1 DEVISION OF PHONOMARTIC Dealer Inquiries Also Invited

CIRCLE NO. 29 ON READER SERVICE PAGE

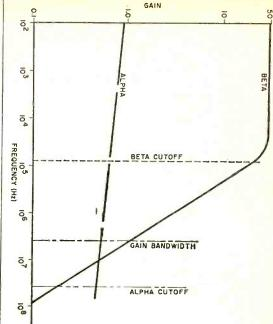


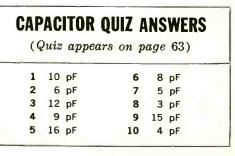
Fig. 5. This graph will help you distinguish between the various terms used to define the r.f. characteristics found in transistor specifications.

"rule of thumb" estimates when designing wideband (video) amplifiers. Simply divide this figure by the bandwidth of the amplifier to determine the average maximum gain that can be achieved. For example, if a transistor has a gain-bandwidth product of, say, 50 MHz, it should be able to deliver a gain of 10 as a d.c.-to-5-MHz amplifier.

Alpha cutoff, beta cutoff and gain-bandwidth product relationships are illustrated graphically in Fig. 5. Although actual frequency values and gain figures may vary considerably with different transistors, the general relationships shown are essentially the same for all units.

That's the end of our story for this month...

-Lou



AMATEUR RADIO

(Continued from page 76)

Example: Assuming that you have a 2000-ohm resistor and need 400 ohms, what size resistor should you connect across the 2000-ohm resistor to obtain 400 ohms?

Solution: 2000 is five times 400. Subtract one from five, leaving four. Divide 2000 by four, giving 500. Ergo, 2000 ohms in parallel with 500 ohms equals 400 ohms.

Incidentally, the same method works for capacitors in series.

Field Day. The 1968 "Field Day" sponsored by the American Radio Relay League, Inc., is scheduled for between 2100 GMT, June 22, and 2400, GMT, June 23. You can operate for any consecutive 24-hour period, working other emergency-powered or home stations. All amateur bands may be worked simultaneously.

Field Day is both the most popular and the most important operating event of the year because of its underlying purpose of giving amateurs experience in setting up and operating emergency-powered stations under simulated emergency conditions. Carefully check this year's rules in *QST* because they are somewhat different than last year's rules.

Overseas Items. At the request of the Wireless Institute of Australia, the Australian "FCC" has recently reduced the code speed requirements for an Australian amateur license from 14 to 10 words per minute.

Reporting in the January, 1968, issue of *Radio Communication* (formerly the RSGB *Bulletin*), G6XN tells of working 12 U.S. and Canadian stations on 21- and 28-MHz SSB from England with a 1-watt PEP output transistor transmitter. The antennas were dipoles 20 feet high, and reports were as high as S9. Using a quad antenna and lower power, Australia was worked with S6 reports several times on both bands.

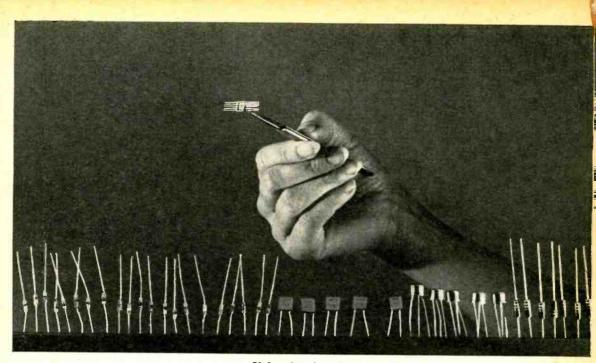
NEWS AND VIEWS

Rex Carlson, WA5QKL, 610 Mississippi Ave., Borger, Texas, must be on a "new license a year" program. He got his Novice ticket when he was 12, his General when he was 13, and will soon try for his Advanced now that he is 14. When not working for new licenses, Rex is on 10, 15. 20 and 40 meters with a Johnson "Ranger" transmitter and a Drake 2-B receiver. Larry Alwardt, WN9WPO, R. R. 1, Strasburg, Ill., complains that it took 10 weeks for his license to arrive. (This is a little longer than the usual three to six weeks but far from a record.) Larry works the three low-frequency Novice bands with a dipole antenna tied to an EICO 723 transmitter and Drake 2-A receiver. His first ten days of operation netted eight states and *(Continued on page 92)*

June, 1968



CIRCLE NO. 25 ON READER SERVICE PAGE



50 functions in a single chip. The functions of 50 separate transistors, diodes, resistors and capacitors can now be formed by the tiny dot in the center of the integrated circuit held by the tweezers.

The"Chip"

you can learn it right at home.

...will it make or break your job future?

THE DEVELOPMENT OF INTEGRATED CIRCUITRY is the dawn of a new age of electronic miracles. It means that many of today's job skills soon will be no longer needed. At the same time it opens the door to thousands of exciting new job opportunities for technicians solidly grounded in electronics fundamentals. Read here what you need to know to cash in on the gigantic coming boom, and how

TINY ELECTRONIC "CHIPS," each no bigger than the head of a pin, are bringing about a fantastic new Industrial Revolution. The time is near at hand when "chips" may save your life, balance your checkbook, and land a man on the moon.

Chips may also put you out of a job...or into a better one.

"One thing is certain," said *The New York Times* recently. Chips "will unalterably change our lives and the lives of our children probably far beyond recognition."

A single chip or miniature integrated circuit can

perform the function of 20 transistors, 18 resistors, and 2 capacitors. Yet it is so small that a thimbleful can hold enough circuitry for a dozen computers or a thousand radios.

Miniature Miracles of Today and Tomorrow

Already, as a result, a two-way radio can now be fitted inside a signet ring. A complete hearing aid can be worn entirely inside the ear. There is a new desk-top computer, no bigger than a typewriter yet capable of 166,000 operations per second. And it is almost possible to put the entire circuitry of a color television set inside a man's wrist-watch case.

And this is only the beginning!

Soon kitchen computers may keep the housewife's refrigerator stocked, her menus planned, and her calories counted. Her vacuum cleaner may creep out at night and vacuum the floor all by itself.

Money may become obsolete. Instead you will simply carry an electronic charge account card. Your employer will credit your account after each week's work and merchants will charge each of your purchases against it.

When your telephone rings and nobody's home, your call will automatically be switched to the phone where you can be reached.

Doctors will be able to examine you internally by watching a TV screen while a pill-size camera passes through your digestive tract.

New Opportunities for Trained Men

What does all this mean to someone working in electronics who never went beyond high school? It means the opportunity of a lifetime—if you take advantage of it.

It's true that the "chip" may make a lot of manual skills no longer necessary.

But at the same time the booming sales of articles and equipment using integrated circuitry has created a tremendous demand for trained electronics personnel to help design, manufacture, test, operate, and service all these marvels.

There simply aren't enough college-trained engineers to go around. So men with a high school education who have mastered the fundamentals of elec, tronics theory are being begged to accept really interesting, high-pay jobs as engineering aides, junjor engineers, and field engineers.

How To Get The Training You Need

You can get the up-to-date training in electronics fundamentals that you need through a carefully chosen home study course. In fact, some authorities feel that a home study course is the best way. "By its very nature," stated one electronics publication recently, "home study develops your ability to analyze and extract information as well as to strengthen your sense of responsibility and initiative." These are qualities every employer is always looking for.

If you do decide to advance your career through spare-time study at home, it makes sense to pick an electronics school that specializes in the home study method. Electronics is complicated enough without trying to learn it from texts and lessons that were designed for the classroom instead of correspondence training.

The Cleveland Institute of Electronics has everything you're looking for. We teach only electronics -no other subjects. And our courses are designed especially for home study. We have spent over 30 years perfecting techniques that make learning electronics at home easy, even for those who previously had trouble studying.

Your instructor gives your assignments his undivided personal attention—it's like being the only student in his "class." He not only grades your work, he analyzes it. And he mails back his corrections and comments the same day he gets your lessons, so you read his notations while everything is still fresh in your mind.

Always Up-To-Date

Because of rapid developments in electronics, CIE courses are constantly being revised. Students re-

ENROLL UNDER NEW G.I. BILL

All CIE courses are available under the new G.I. Bill. If you served on active duty since January 31, 1955, or are in service now, check box on reply card for G.I. Bill information.

June, 1968

Tiny TV camera for space and military use is one of the miracles of integrated circuitry. This one weighs 27 ounces, uses a oneinch vidicon camera tube, and requires only four watts of power.



ceive the most recent revised material as they progress through their course. This year, for example, CIE students are receiving exclusive up-to-the-minute lessons in Microminiaturization, Logical Troubleshooting, Laser Theory and Application, Single Sideband Techniques, Pulse Theory and Application, and Boolean Algebra. For this reason CIE courses are invaluable not only to newcomers in Electronics but also for "old timers" who need a refresher course in current developments.

Praised by Students Who've Compared

Students who have taken other courses often comment on how much more they learn from CIE. Mark E. Newland of Santa Maria, California, recently wrote: "Of 11 different correspondence courses I've taken, CIE's was the best prepared, most interesting, and easiest to understand. I passed my 1st Class FCC exam after completing my course, and have increased my earnings \$120 a month."

Get FCC License or Money Back

No matter what kind of job you want in electronics, you ought to have your Government FCC License. It's accepted everywhere as proof of your education in electronics. And no wonder—the Government licensing exam is tough. So tough, in fact, that without CIE training, two out of every three men who take the exam fail.

But better than 9 out of every 10 CIE-trained men who take the exam pass...on their very first try!

This has made it possible to back our FCC License courses with this famous Warranty: you *must* pass your FCC exam upon completion of the course or your tuition is refunded in full.

Mail Card For Two Free Books

Want to know more? The postpaid reply card bound in here will bring you a free copy of our school catalog describing today's opportunities in electronics, our teaching methods, and our courses, together with our special booklet on how to get a commercial FCC License. If card has been removed, just send us your name and address.



Cleveland Institute of Electronics

1776 E. 17th St., Dept. PE-67, Cleveland, Dhio 44114

Accredited Member National Home Study Council A Leader in Electronics Training...Since 1934



CIRCLE NO. 11 ON READER SERVICE PAGE

how often could you have used...

a Seizer

two-position

Handy as an extra hand or helper. Clamps lightly or tightly... for moments or minutes.

A remarkably versatile tool with unusual holding qualities. Clamps tightly. Holds wires for soldering, acts as a heat sink, retrieves small parts from hardto-reach places. Two-position snap-lock. Box joint construction. Precision machined from perfectly tempered stainless steel.

4 MODELS: 6" (serrated jaws) Nos. 42H straight and 43H curved nose; 5" Jr. (smooth, slim jaws) Nos. 32H straight and 33H curved nose.



an RCC (Rag Chewers' Club) certificate. A 15meter beam is in the planning stage ... Ken S. King, WNIISK, and his father, Leo F. King, WNIISW, I Church St.. Taunton, Mass., share the same equipment. They use a Heathkit DX-60A transmitter and HR-10 receiver in conjunction with a Hy-Gain 14-AVQ vertical antenna 70 feet high. Leo doesn't have as much time to operate as Ken does: so their respective states-worked totals are 5 and 30-all on 15 and 40 meters.

Al R. Lone, WN8YYY, 13845 Long Lake Dr., Sparta, Mich., spends most of his time on 80 meters, where he has worked 23 states in three months. His transmitter is a Knight-Kit T-60 exciting a 100'. end-fed antenna. A 22-year-old Hallicrafters S-38 receiver completes his "bare essentials" station. As a hobby within a hobby, WN8YYY would like to work other stations with the same call letter repeated three times after the number. To date. wn2DCH, Box 266, Salt Point, N.Y. mentions his receiver—a Lafayette HA-500—first in the list of gear that allowed him to rack up 24 states, Canada, and Puerto Rico. Also on the equipment list is a Heathkit DX-60B transmitter, Johnson "Match Box" antenna coupler, electronic T/R (transmit/ receive) switch, and dipole antennas for 80 and 40 Wayland, Mass., works 20-meter SSB with a Heathkit HW-32A transceiver feeding a Mosley TA-31 "one-element beam." (At a later date, other elements can be added to it to produce a two- or three-element, tri-band beam. In less than a year, Andy has worked 47 states and 65 countries in all continents. He is now converting a war-surplus transmitter, so that he can operate on 40-meter CW. Andy is trustee for the Wayland High School Radio Club (he forgot to include its call letters) which operates on 40-meter CW. Club members would like skeds with other club stations as well as pointers on running the club.

Robert Denniston, WØNWX, Newton, Iowa, worked KA9MF on 160 meters on January 28 to become the fourth amateur ever to work all continents on 160. Bob was running 50 watts to a 700' antenna, 75 feet high on one end, 50 feet high on the other. Bob, by the way, is president of the American Radio Relay League . . . Mike Sullivan, WN3ISM, 120 Circle Av., Pittsburgh, Pa., reports his best DX— on 80 meters—to be Arkansas. His Knight-Kit T-60 transmitter, coupled to a 75' antenna through a home-built antenna coupler. and a war-surplus BC-348Q receiver have worked eight other states and Canada on 80 meters . . Mark E. Halliday, WA3MHU, 24 Scott Rd., Doylestown, Pa., worked 13 countries in five days after getting his General license, to go with the 39 states he worked as a Novice. Five of the eleven members of the Central Bucks High School Electronics Club have an amateur ticket (including a YL, Pam, WN3INL), three others have passed the tests, and two more are about ready for their tests. The club just held a "car wash" to earn the money to buy a power supply for its one piece of amateur gear—a Heathkit HW-22 7-MHz transceiver . . . Jeffrey H. Siegell, WB2YRL, 75-24 263 St., Glen Oaks, N.Y., takes a dim view of the practice of some hams-in contests especially-to break in unceremoniously on a contact simply because they want to work one of the stations in the contact. There is no law that says you have to welcome a rude "breaker." But most operators in a contest cluster in small segments of the bands; therefore, if you don't want to participate in a contest. just operate in another portion of the band while the contest is going on. Your "News and Views" and photographs are

Your "News and Views" and photographs are the backbone of this column; so when are you going to send yours? Thanks for seeing to it that the club papers and bulletins keep coming. Send all mail to: Herb S. Brier, W9EGQ, Amateur Radio Editor, POPULAR ELECTRONICS, P.O. Box 678, Gary, Ind. 46401.

73, Herb, W9EGQ

PEOPLE DETECTOR

(Continued from page 32)

—then, as he approaches the display, the instrument switches on spotlight *12* to highlight the new product. If preferred, electric chimes, a gong, or even a programmed tape message could be actuated in addition to (or instead of) the second lamp. An arrangement similar to this one would be suitable for a Science Fair display.

There are, of course, innumerable short-range applications for the device. Typically, it could be used as a proximity (touch) control for office or shop equipment, by an amateur or professional magician to operate a mechanically actuated illusion, as an industrial control for production line process equipment, as a limit control or as a "through the window" remote control for a mechanical store window display. Here, the proximity antenna plate is concealed behind a sign mounted on the inside of the store's window, while the instrument can control an electric train, model car, or any other type of attention-getting display; the sign could carry the legend "PLACE HAND HERE."

If you don't have a serious application in mind, the "People Detector" is appropriate for a variety of "fun" situations or as a conversation piece in a recreation room or bar. For example, if the control antenna is hidden under a bar counter, the instrument can be wired to sound a gong or flash a light (such as a strobe) every time a guest reaches for his drink. -30-





SHORT-WAVE LISTENING

(Continued from page 71)

and 10 Canadian provinces verified; while Bernard Hughes, G2PE6D, of Worcester, England, has 170 countries and 40 states verified.

Time Stations. While the National Bureau of Standards Station WWV is the most well known, there are many other stations on the air that provide time and standard frequency information. For a complete listing of these stations, write to your Short-Wave Editor, and ask for a copy of Leaflet L, enclosing a six-cent stamp for return postage.

CURRENT STATION REPORTS

The following is a resume of current reports. At time of compilation all reports are as accurate as possible, but stations may change frequency and/ or schedule with little or no advance notice. All times shown are Greenwich Mean Time (GMT) and the 24-hour system is used. Reports should be sent to SHORT-WAVE LISTENING, P.O. Box 333, Cherry Hill, N.J. 08034, in time to reach your Short-Wave Editor by the fifth of each month; be sure to include your WPE identification.

Afghanistan—Kabul, 11.746 kHz, has native language to 1800 and Eng. to 1828 s/off; some native music and a poor level signal.

Albania—English is aired from Tirana at 0130-0200 and at 0300-0330 on 6180 and 7295 kHz. New channels in use include 11,938 kHz at 1430 with native-language news, and 9490 kHz from 2115 to past 2220 in English. An Eng. xmsn is given at 2200 on 1395 kHz, but summer is not the best time of the year to try for this one!

Ascension Island—The BBC relay has a number of new frequencies in use: 15,435 kHz to Africa at 0730; 15,400 kHz in Eng to 2130, then into French; 15,105 kHz to 2000 closing; 7240 kHz at 0400 with news; and 7105 kHz in French at 0430, dual to 9600 kHz.

Biafro—Voice of Biafra, Enugu, is noted often between 0500 and 0630 on 6145 kHz in English. Following the suspension of postal service between the U. S. and this country, some DX'ers tried to send reports via Nigeria but postal service has also been suspended between Biafra and Nigeria. **Bolivic—R.** Norte, Montero, after a brief stay on 4961 kHz, has returned to its assigned frequency of 4940 kHz, where it is heard in Spanish from 2300 to 0300 s/off. Listeners needing this country might try for *La Cruz del Sur*, CP75, La Paz, 4985 kHz, when the station presents "English By Radio" at 2245.

Radio' at 2245.
Brazil-Station ZYA, Radiodifusora Roraima, Brazil-Station ZYA, Radiodifusora Roraima, Boa Vista, 4835 kHz, has Portuguese around 0145 with commercials, pop tunes and ID's every 15 minutes. Station ZYO21, R. Cultura de Cuiaba, Cuiaba, 5055 kHz, is on the air irregularly with s/off around 0100 in Portuguese. R. Nacional, Brasilia, has been heard at 0849 with music and anmts.

Condo—Station CFVP, *Calgary*, 6030 kHz, has been heard relaying CFCN's telephone call-in program which must be something of a first for shortwave radio; the time was 0530; news was given at 0600. (Editor's Note: We have often heard some of the eastern Canadian stations with telephone callin sessions but these have been mainly for the sale or swapping of various items. Presumably, CFCN's program is a discussion-type call-in period.)

Ching—R. Peking, at press time. was beamed in Eng. to N.A. at 0000 on 15,060 and 17,680 kHz, at 0100 on 15,060, 11,720, 9780, and 7120 kHz, and at 0200 on 15,060, 11,945, and 11,720 kHz. More Eng. was noted at 0325 on 7100 kHz. Home Service xmsns in Chinese were reported at 0810 on 9020 kHz, and at 1250 on 5320 kHz. Your Short-Wave Editor has been hearing Eng. on 15,060 kHz from 1230 to 1255 s/off with news and music, and again at 1300 with more Eng. news.

Egypt—A new frequency for Cairo is 15.175 kHz, noted at 1418 in Home Service xmsn with Arabic music.

England—The BBC, London, was tuned on 11.970 kHz at 0710 with news, then a commentary; and on 15,200 kHz at 2200-2245 in the World Service to the West Indies and Central America, with news at 2200. Both are new channels.

French Guiana—A West Coast listing shows that Cayenne has been noted there on 4894 kHz with French music to 0100, no ID on the hour, continuing with pop music.

SHORT-WAVE ABBREVIATIONS

anmt—Announcement BBC—British Broadcasting Corporation B/C—Broadcasting Eng.—English ID—Identification IS—Interval signal kHz—Kilowatts MHz---Megahertz N.A.--North America R.--Radio s/off--Sign-off s/on--Sign-on VOA---Voice of America xmsn---Transmission xmtr---Transmitter



CIRCLE NO. 38 ON READER SERVICE PAGE

Ghono—Recent loggings of *R. Ghana*, Accra, include 11.850 kHz in Eng. to N.A. at 2000-2100; 6140 kHz at 0310 with Eng. news; and 4920 kHz at 0600 with Eng. news. Your Short-Wave Editor has been hearing the 4920 kHz outlet in Eng. from 2100 to 2215 regularly.

Guam Utility station KUK25, Agana, operated by RCA Communications, 15.475 kHz, often relays calls from servicemen to the United States. Listen from 2200 to 0300.

Indonesia—A seemingly new outlet for R. Republik Indonesia has been heard at strong level from 1145 to 1200 on 7269 kHz with music.

Israel-Kol Israel now has four half-hour xmsns daily in Russian to Europe at 1530, 1700, 1930, and 2130 on 9009, 9625, and 9725 kHz. Another xmsn, thought to be in Russian, with western-type music has been noted on 9009 kHz at 0430-0445 only.

Lebanon-R. Lebanon, Beirut, has Portuguese to South America at 2300 on 15.340 kHz.

Malaysia-R. Malaysia, Kuala Lumpur, has been noted on a new frequency of 9710 kHz in Malaysian at 0935.

Mozambique-According to James Hart, Short-Wave Editor for the Newark Sunday News, R. Pax, Emissora Catolica, Beira, is currently being heard well on 7205 kHz at 2000 in Portuguese and African vernaculars. Verification is said to be easy to obtain, and reports go to the station at C. P. 594, Beira. Return postage is requested and appreciated.

Netherland Antilles-Trans World Radio, Bonaire, has religious programs in Spanish at 2230-2300 and in Portuguese to 2330 on 15.350 kHz, and in Eng. at 0230-0300 on 9695 kHz. Your Short-Wave Editor's latest logging shows Spanish to southern South America on 15,220 kHz at 2230-2320, with many talks and some barrel-organ music such as is usually noted on Eddie Startz' 'Happy Station Program,' Sundays, from Hilversum.

Nigeria-Recent tunings from Lagos include: 15,155 kHz, at 0700 to Europe and weak; 11.900 kHz, with s/off at 0000, two hours behind the scheduled s/off: 11.770 kHz in French at 2040 and in Eng. at 2100; and 4990 kHz, in the Eng. and Afrikaans Commercial Service at 2330.

Norway-R. Norway has been noticed lately operating on 11.850 and 11.860 kHz simultaneously, but obviously beamed to different targets; news in Eng. is heard at 2000 and in native language at 2010. The 9610-kHz outlet carries a Norwegian request program at 0400-0430; an Eng. ID is given at 0430

Peru-On 3358 kHz for many years, OAX3D, R. Huanuco, Huanuco, has moved up to 4961 kHz. where it is tuned at 0300 and later with lengthy Latin American musical selections and very few station announcements of other ID.

Philippines—South East Asian Radio Voice, Ma-nila, is testing its 50-kW xmtr on 17.715 kHz at 2330-0130 and on 15,420 kHz at 1100-1300, beamed to Thailand and Burma. Reception reports are urgently requested; address them to SEARV, Box 4148, Manila.

Portugal—*R. Lisboa*, Lisbon, has Portuguese to South America on 15.320 kHz at 2345-0030 with news at 0015; this channel is dual to 9585 kHz.


Rhodesia The schedule of the General Service of the Rhodesia B/C Corp. is: 0555-0635 and 1825-2300 (Sundays at 1825-2205) on 3396 kHz: 0555-1830 (Sundays from 0730) on 6020 kHz; and 0655-1815 (Sundays from 0730) on 7285 kHz. Another xmsn was noted from 0400 to 0430 fade on 3306 kHz in Eng. and another language in the Commercial Service.

Saudi Arabia-Jeddah's 19-meter outlet has been moving around but at press time is on 15,160 kHz in Arabic at 2035-2110 and later. Another xmsn has been noted with s/on at 0357.

South Africa-R. RSA's current schedule to the U.S. and Canada is 2330-0030 on 15.220 and 11.875 kHz, and 0030-0130, 0130-0230, and 0230-0330 on 11,875 and 9705 kHz. Your Short-Wave Editor and

June, 1968

Argos' new speaker technology creates a genuine price breakthrough in two-way system design.



The new Argos TX-200 is a totally new dimension in high fidelity sound reproduction systems - a superb instrument offering fine-furniture construction, big-system performance and compactness for maximum versatility. The TX-200 matches a specially-designed high compliance, low-resonance woofer with a new high-compression hornloaded driver component to produce distortion-free response from 30 Hz to the inaudibles at 18,000 Hz.

Specifications

Price: Audiophile net \$45.00.	Genoa, Illinois 60135
CIRCLE NO. 4 ON READER	SERVICE PAGE



NEW AND RECENTLY PUBLISHED

101 Questions and Answers About CATV and MATV. Describes the growing applications of catv (community antenna television) and maty (master antenna television) in the fields of home entertainment, schools, public safety, and industry. Order 20655, only...... \$2.50

Transistor Specification Manual. 3rd Ed. Gives in full detail the electrical and physical parameters for virtually all transistors now in use. An invaluable reference for anyone working with semiconductors. Order 20631, only.....\$3.25

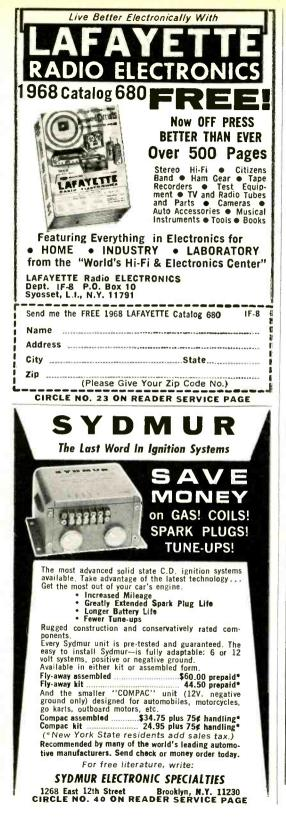
Second-Class Radiotelephone License Handbook. 3rd edition; complete study course for Elements I, II and III of the latest FCC exams. Helps you earn the license you need for communications and two-way radio work. Order 20316, only..... \$5.75

How to Read Schematic Diagnams. 20568...... \$3.50 ABC's of Citizens Band Radio. 3rd Ed. 20019..... 2,50 Stereo/FM Know-How & Buying Guide. 50012..... 1.25 So You Want to Be a Ham. 4th Ed. 20607 4.50 Modern Dictionary of Electronics. 3rd Ed. 20600...... 9.95 TV Tube Symptoms & Troubles. 20476...... 2.50 Solving TV Tough-Dogs. 20403. 3 95

These and over 300 other SAMS books are available from your local Electronic Parts Distributor

HOWARD W. SAMS & CO., INC. 4300 W. 62nd St., Indianapolis, Ind. 46268

CIRCLE NO. 36 ON READER SERVICE PAGE



others have also monitored 17,790 kHz with French to Europe from 1800 to 1850 s/off, Eng. at 1900-1950, and Eng. news at 2100-2150.

Sweden-Schedule changes from R. Sweden include: German being broadcast at 1945-2015 on 6065 kHz; the xmsn to Eastern N.A. at 1100-1215 changed from 15.240 to 11,880 kHz and at 1400-1530 from 21.585 to 17.770 kHz; the Western N.A. xmsn at 1600-1700 moving from 15,240 to 15,310 kHz; and the omnidirectional xmsn at 1230-1330 being adjusted from 21,690 to 21,675 kHz. Reports are requested.

U.S.S.R .- West Coast loggings show R. Yerevan with Eng. news at 0430 on 11,890 kHz-a weak sig-nal. Vladivostok relays *R. Moscow* on 9770 kHz at 0730-it was noted with a radio play in Russian; other Vladivostok outlets were found on 4610 kHz at 1236 in Russian and on 4885 kHz at 0452 with beautiful Russian music. On 7195 kHz, a station being heard from 0200 is believed to be Tula relaying one of Moscow's various services, with IS and time pips.

Vatican City-A new frequency for Vatican Radio is 17,730 kHz, found at 1730 in French. Venezuelo-A new, unlisted station is R. de la

Cruz, 4940 kHz, noted at 0230-0330 with Latin

SHORT-WAVE CONTRIBUTORS

SHORI-WAVE CONTRIBUTORS Stan Mayo (WPEIGMF), Portland, Me. Conrad Baranowski (WPEIGXX), Boston, Mass. Mark Connelly (WPE1HGI), Arlington, Mass. Robert Lazar (WPE1HHS), Plainville, Conn. William Graham (WPE2DAU), Binghamton, N. Y. Peter Macinta, Jr. (WPE2ORB), Kearny, N. J. Bernie Lansing (WPE2PCB), Kochester, N.Y. Andrew Jezioro (WPE2PCB), Checktowaga, N. Y. Ed Sobota (WPE2PCB), Fulton, N. Y. Thomas Henry (WPE2PG), Checktowaga, N. Y. Ed Sobota (WPE2PCB), Staten Island, N. Y. Frank Wood (WPE2PCD), Pennsauken, N. J. Mark Ortner (WPE2GM), North Java, N. Y. George Sprout (WPE3GMW), Reading, Pa. Doug Brede (WPE3HAG), Pittsburgh, Pa. Dan Ferguson (WPE4BC), Charlotte, N. C. Ray Bacon (WPE5BEU), Baton Rouge, La. Richard Allen (WPE5BEZ), APO, Wethersfield, Eng-land land Jand Jimmy Davis (WPE5EHL), Lawton, Okla. Jerry Stuart (WPE5EKT), Lawton, Okla. Richard Harris (WPE5FS), APO, Song Be, South Vietnam Stewart Mac Kenzie (WPE6AA), Huntington Beach, Slevari Mac Kenzle (WPE0AA), Huntington Beach, Calif. Jim Young (WPE6ENA), Wrightwood, Calif. Trevor Clegg (WPE6FAF), Santa Cruz, Calif. Lin Robertson (WPE6GVK), La Jolla, Calif. Dan Seibel (WPE6HCU), San Leandro, Calif. David Peters (WPE6HCU), San Leandro, Calif. Barry Woodyard (WPE6HDM), Modesto, Calif. Barry Woodyard (WPE8HVP), Norwalk, Ohio Bob Baumann (WPE9HZP), Madison, Ind. Gary Bullinger (WPE9KZ), Batavia, Ill. John Beares (WPE9/ZZ), Madison, Ind. Gary Bullinger (WPE9/ZZ), Aurora, Ill. A. R. Niblack (WPE9KM), Vincennes, Ind. John Beaver, Sr. (WPE9KZ), Denver, Colo. James Broden (WPE9EC), Denver, Colo. John England (WPE9CZ), Sao Paulo, Brazil Doug Renwick (VE6PE4X), Oakville, Ont.. Canada Dean Frey (VE6PE7N), Fort Saskatchewan, Alberta, Canada Calif. Canada Roland Wahlgren (VE7PE1CR), N. Vancouver, B. C., Canada Leo Alster, Rahway, N. J. Ronald Budziack, Cicero, III. Ronald Budziack, Cicero, III. Ronald Budziack, Cicero, III. Ronald Budziack, Cicero, III. Joseph Hueter, Sr., Philadelphia, Pa. Jeffrey Krenz, Bay City, Mich. J. L. Metcalle, Austin, Texas Moiz Mutlu, Worcester, Mass. Mike Russell, St. Louis, Mo. David Schmidt, St. Joseph. Mo. Thomas Wilson, Murrysville, Pa. R. Sweden, Stockholm, Sweden Sweden Calling DX'ers Bulletin, Stockholm, Sweden Canada

DX STATES AWARDS PRESENTED

To be eligible for one of the DX States Awards designed for WPE Monitor Certificate holders, you must have verified stations (any frequency or service) in 20, 30, 40, or 50 different states in the U.S. The following DX'ers have qualified for and received the 20 States Verified Award.

TWENTY STATES VERIFIED

John Easterly (WPE2AEI), San Mateo, Calif. Mike Diekhoff (WPEØETY), Lincoln, Nebr. Mike Hampton (WPE8JEZ), Birmingham, Mich. Harry Okey, Jr. (WPE6ETT), La Jolla, Calif. Craig Rice (WPE20XR), Webster, N. Y. Gerald Larocque (WPE1GED), Greenfield, Mass, Robert Levin (WPEØFBN), Minneapolis, Minn. Thomas Hart (WPE1EGH), Westwood, Mass. James De Cava (WPE1GKM), Stratford, Conn. Bill Corcoran (WPE9IU\'/), Chicago, III. Mitchell Hyman (WPE2OPK), Brooklyn, N. Y. Dave Lyon (WPE5ELS), El Paso, Texas Ralph D'Canada (WPEØDCW), Florissant, Mo. Bruce Nazarian (WPE8IAH), Detroit, Mich. Gary McNelly (WPE91RG), Cahokia, III. Michael Northam (WPE7CME), Beaverton, Ore. Mark Stevenson (WPE1GNI), Warwick, R. I. Len & Don Boselovic (WPE3HEU), Pittsburgh, Pa. Michael Owsian (WPE2OMW), Brooklyn, N. Y. Mark Halliday (WPE3HKR), Doylestown, Pa. David Hagerman (WPE2PWK), Delaware, N. J. John England (WPEØETW), Pueblo, Colo. Martin Tarnowsky (WPE2PZD), Montvale, N. J. Bill Lee (WPEØEJX), Lawrence, Kan. Bill Darkoch (WPE5ELO), Dallas, Texas Alan Harris (WPE8JQY), Oak Park, Mich. George Sprout (WPE3GMW), Reading, Pa. Stanley Newman (WPE2PJS), Brooklyn, N. Y. Jay Miller (WPE4JQV), Memphis, Tenn. John Long (WPE1GHP), Waterbury, Conn. Keith Tirrell (WPE8IXI), Charlotte, Mich. Gary Hailey (WPEØEWX), Joplin, Mo. Chuck Kiupelis (WPE9IWI), Markham, III, R. K. Turner (WPE4JON), Kinston, N. C. Robert Ulmer (WPE2LRG), Bloomfield, N. J. Andrew Jezioro (WPE2PCB), Cheektowaga, N. Y. Jim Corcoran (WPE8JNT), Cincinnati, Ohio

American music and frequent ID's with chimesthe city location is not yet known. Other recent loggings include YVQI. *R. Barcelona*, 3285 kHz, and YVKB. *R. Di/usora*, Caracas, 4890 kHz, both noted in Spanish with Latin American music until 0400 s/off.

Vietnam (North)—Voice of Vietnam, Hanoi, is scheduled for 1000-1030, 1300-1330 and 1530-1600 in Eng. on 9760 and 11,760 kHz and for 2300-2330 on Eric Lebowitz (WPE2JJY), Jackson Heights, N. Y. Barry Glaser (WPE2PUM), Brooklyn, N. Y. Stanley Jones (WPE5EQR), Hollandale, Miss. Ralph Newton (WPE5EQY), Fort Worth, Texas John Kovac (WPE1GXI), Trumbull, Conn. Juris Sarins (WPE2PZK), Flushing, N. Y. Robert Schramm (WPE9IZQ), Morton Grove, III. Dan Broadbooks (WPE9IYK), Cottage Hills, III. Ted Wozniak (WPE9INH), Chicago, Ill. Douglas Meyer (WPE2OUS), New Rochelle, N. Y. David Simon (WPE2PQP), Brooklyn, N. Y. Gary Kromer (WPE2PIH), Auburn, N. Y. Arnold Rosett (WPE3HIF), Philadelphia, Pa. Rodney Wilhelm (WPE2PCU), New Paltz, N. Y. Mike Mears (WPE9IZW), Peoria, III. Greg Garrett (WPE8JHX), Tallmadge, Ohio Theodore Winkel (WPE9JAM), Madison, Ind. Dave De Manigold (WPE8JUT), Detroit, Mich. Patrick Griffith (WPE9HVW), Rockford, III. James Nelson (WPEØERG), Crookston, Minn. Mark Salem (WPEØFEW), Madison, S. D. James Earl (WPE4HWP), Lynchburg, Va. Tim Ohrman (WPE3HHA), Monroeville, Pa. Mark Mathes (WPE5ESA), Ponchatoula, La. Thomas Darka (WPE8JLK), Detroit, Mich. Dave Hare (WPE8JVG), Lorain, Ohio James Stimeck (WPE3HMU), Philadelphia, Pa. Montie Fisher (WPE5ESZ), Oklahoma City, Okla.

Richard Dushane (WPE8JNB), Flint, Mich. Ernest Meunier (WPE1HJO), Pawtucket, R. I. Bruce Bublick (WPE2OTK), Passaic, N. J. Walter Kakareka, II (WPE3GFX), Moscow, Pa. Rusself Bell (WPE4JKW), Millersburg, Ky. Tom Hammer (WPE8JIC), Helena, Ohio Thomas Wilk (WPE9JZV), Chicago, III. George Fast (WPE8HMX), Red Bluff, Calif.

9840 and 11.840 kHz. Reports go to No. 58 Quan-Su Street. Hanoi. This station is also being heard on 11.754 kHz in native language at 1435-1500 with some martial music. Windward Islands-Windward Islands B/C Ser-

Windward Islands—Windward Islands B/C Service, St. Georges. Grenada. is heard on 11.970 kHz to 0215 with an Eng. newscast at 0200. A new frequency in use is 15.180 kHz. to Europe at 1900-2000; this channel is dual to 15.105 kHz.



June, 1968

INDEX TO VOLUME 28

JAN.-JUNE 1968

AMATEUR RADIO

Amateur Radio (Brier)

Expo '67 Shenanigans, Contest and Other News	75	Jan.
Amateur Television Around the World	79	Feb.
Amateur Radio in Thailand	79	Mar
Was That Emergency Necessary?	79	Apr.
News on Licensing From the FCC	81	May
Quirk in Radio Law Protects Lawbreakers	75	June
Antennas far Novices, Technicians & SWL's (Cousins)	59	May
"Ferret" Drags Them In (Whalen)	41	Mar
FET Crystal Calibrator (Tooker)	56	Mar
Ground Communications, How to Use (Adams)	49	Jan.
Keying Monitor, Compact, Inexpensive (Michaels)	59	Feb.
Modulation Monitor (Winklepleck)	35	Mar
Six Scout (Winklepleck)	33	June

AUTOMOTIVE ELECTRONICS

	Universal (Cuccia)	
Windshield Wipers, Slow	Kick Your (Belcher)	59 Mar.

CITIZENS BAND RADIO

Modulation Monitor (Winklepleck)	35	Mar.
On the Citizens Band (Spinello)		
Operation Phantom 11	83	Jan.
Deadline Denver	81	Feb.
G.R.S. News Award	81	Mar.
CB Jamboree Season	81	Apr.
Missouri Monitour	79	May
Monitour to Utah	73	June

CONSTRUCTION

Add "Comply" To Your Tape Recorder (Caringella)	47	Feb.
Add Light Control to Battery-Powered Toys (Gohl)	45	May
Binary Computation With The Binary Adder, Demon-		
strating (Beols)	29	Apr.
How the Binary System Works	30	Apr.
Bosic One-Bit Adder	31	Apr.
Construction and Applications		
Counting Unit, Low-Cost (Lancaster).	27	Feb.
Electric Fence (Greenlee).	45	June
"Ferret" Drags Them In (Whalen)	41	Mar.
FET Crystal Calibrator (Tooker)	56	Mor.
FET Mixer (Wherry)	49	Mar.
Fuzz-Box for Electric Guitar (Leo)	41	Feb.
Out of Tune	97	Mar.
Instrument Amplifier, M/M/M (Meyer)		
Part 1	43	Apr.
Part 2	31	May
Intruder Detector, "Cyclops" (Simonton)	41	May
Keying Monitor, Compact, Inexpensive (Michaels)	59	Feb.
"Lease Breaker" and "Drip" (Breskend)	33	Feb.
Modulation Monitor (Winklepleck).	35	Mar.
Oscillator, Megahertz UJT (Tooker)	66	Apr.
"People Detector," Amazing (Garner)	27	June
Pi-Section Coupler Solves Antenna Problems (Walton)	53	Mar.

Power Failure Alarm, Battery-Less (Tooker)	43	Feb.
Power Supply, Battery (Ashe)	46	Feb.
Power Supply, Experimenter's Short-Proof (Cuccia)	53	Feb.
Out of Tune	96	May
"Quintupler," Throw Together a (Tooker)	64	Jan.
Reverb Adapter, Electronic (Meyer)	41	Jan.
Six Scout (Winklepleck)	33	June
Slave Driver (Lowe)		Jan.
"SonCon" Continuity Tester (Johnson)	61	June
"Sonolite" (Meyer)	27	May
Souping Up the Heath GR-54 (Pfiester)		
Speaker System, Mighty-Mag (Weems)	67	Mar.
Sterilizer, Bathroom (Wels).	67	Feb.
Stopwatch, Ultra-Fast Electronic (Lancaster)	27	Mar.
Strobe Goes Psychedelic, Universal (Cuccia)	45	Mar.
"Testone," IC (Lancaster)	27	Jan.
VOM, Measure A.C. Amps & Watts With (Johnson)	61	Jan.
Windshield Wipers, Slow Kick Your (Belcher)	59	Mar.

DEPARTMENTS

E	ec	tronics	Li	brary
---	----	---------	----	-------

16 Jan., 18	Feb., 94	Mar.,	26	Apr.,	86	May,	83	June
Letters From Our	Readers							

- 8 Jan., 8 Feb., 8 Mar., 8 Apr., 8 May, 8 June New Literature
- 111 Jan., 98 Feb., 95 Mar., 87 May, 84 June New Products
- 22 Jan., 22 Feb., 22 Mar., 22 Apr., 22 May, 22 June Operation Assist
- 92 Jan., 87 Feb., 14 Mar., 87 Apr., 84 May, 81 June Out of Tune

Modern Slot-Car Controller (Dec. 1967, p. 41)111 Feb. Fuzz-Box for Electric Guitar (Feb., 1968, p. 42) 97 Mar. Experimenter's Short-Proof Power Supply (Feb.,

- - 90 Jan., 96 Feb., 87 Mar., 14 Apr., 14 May, 6 June

FEATURE ARTICLES

Antennas for Novices, Technicians & SWL's (Cousins)	59	May
Battery Life, Extending (Gottlieb)	66	Feb.
Binary Computation With The Binary Adder,		
Demonstrating (Beals)	29	Apr.
How The System Works	30	Apr.
Basic One-Bit Adder	31	Apr.
Construction and Applications	40	Apr.
Cleaning Up a Clunker (Lincoln)	66	June
Dry Cell Tester (Harlow)	57	Feb.
Electronics Technician—His Job And His Future		
(Liske)	54	Apr.
FCC License, Twenty Questions on Getting Your		
(Rice and Mueller)	67	Apr.
Flame Amplification (Joseph).	47	May
Graund Communications, How to Use	49	Jan.
Information Central (Schauers)		
72 Jan., 69 Feb., 76 Mar., 76 Apr., 68 May,	58	June
Multimeter, The Case For The Transistorized		
(Soloman)	30	Jan.
Printed Circuit Boards, Cutting, Punching and		
Drilling Of (Adel)	57	Jan.
Popular Elecomics	40	Feb.
Programmed Instruction (Lacy)	49	Apr.
Quest for Crystal That Amplifies (Costigan)	40	June
Quizzes (Balin)		
Baffling	60	Jan.
Component Function	45	Feb.
Polarity	66	Mar.
Electronic "A"	48	Apr.
Neon Lamp.	58	May
Capacitor Circuit	63	June

Resistar Standards (Pettersen)	44	Feb.
SCR?, Who's Afraid of The (Mangieri)	53	Jan.
Still Akihabaro-Still Going Strong (Garrott)	40	Jan.
Storage Batteries, You Can Parallel (Jaynes)	86	Feb.
Substrata Communications (Adams)	45	Jan.
That Old Regenerative Set of Mine (Ebel)	50	Jan.
Tired of TV? Try Radio Drama (Lisle)	59	Apr.
True ar False? (Bell)	40	Mar.
TV Service Technicians Are Underpaid, Our (Belt)	49	June
Unique Patents		
Process for Extracting Metal From Living Bodies		
Snore Alarm	61	Feb.
Electric Gun	71	Mar.
Electronic Lip Reader	61	Apr.

HI-FI/STEREO AND AUDIO

Add "Comply" to Your Tape Recorder (Caringella)	47	Feb.
FET Mixer (Wherry)	49	Mar.
Flame Amplification (Joseph)	47	May
Fuzz-Box for Electric Guitar (Leo)	41	Feb.
Instrument Amplifier, M/M/M (Meyer)		
Part I	43	Apr.
Part II	31	May
Reverb Adapter, Electronic (Meyer)	41	Jan.
"Sonolite" (Meyer)	27	May
Speaker System, Mighty-Mag (Weems)	67	Mar.
"Testone," IC (Lancaster)		

PHOTOGRAPHY

Slave Driver (Lowe)	65	Jan.
Strobe Goes Psychedelic, Universal (Cuccia)	45	Mar.

PRODUCT GALLERY

Heathkit AR-15 stereo receiver	68	Jan.
Lafayette HB-625 CB transceiver	68	Jan.
AMECO R-5 all-wave receiver	70	Jan.
Omega-T "noise bridge"	70	Jan.
Knight-Kit T-175 linear amplifier	72	Feb.
ERI "Multivox 140" VHF receiver.	72	Feb.
Atlas Sound MO-1 mobile speaker	74	Feb.
Knight-Kit KG-663 power supply.	74	Feb.
Olson RA-23 TV sound-only receiver.	72	Mar.
Heathkit IM-17 multimeter	72	Mar.
Electromation ultrasonic cleaner	74	Mar.
Allied Radio TD-1030 tape deck	74	Mar.
Heathkit SB-310 short-wave receiver	72	Apr.
RCA KD-2112 experimenter's kit.	74	Apr.
EICO 235 VTVM	74	Apr.
Hallicrafters CRX-102 monitor receiver	94	Apr.
Tram "Titan 11" CB transceiver	64	May
Knight-Kit KG-666 battery inverter/charger	66	May
Mosley SWL-7 short-wave antenna	66	May
Eicocraft EC-1100 and EC-1200 wireless FM and AM		
mike kits	64	June
Lafayette Radio 50,000-ohms-per-volt VOM		

SCIENCE FAIR PROJECTS

Add Light Control To Battery-Powered Toys (Gohl)	45	May
Binary Computation With The Binary Adder,		
Demonstrating (Beals).	29	Apr.
Counting Unit, Low-Cost (Lancaster)	27	Feb.

Flame Amplification (Joseph)	47	May
Ground Communications, How To Use	49	Jan.
"People Detector," Amazing (Garner)	27	June
Stopwatch, Ultra-Fast Electronic (Lancaster)	27	Mar.
Strobe Goes Psychedelic, Universal (Cuccia)	45	Mar.

June, 1968

SHORT-WAVE LISTENING

Antennas for Novices, Technicians & SWL's (Cousins)	59	May
Central and South America, Let's Listen To (Legge)	80	Jan.
DX Countries Awards Presented	116	Feb.
DX Provinces Awards Presented.	111	Apr.
DX States Awards Presented	97	June
"Ferret" Drags Them In (Whalen)	41	Mar.
English-Language Broadcasts to Narth America		
(Legge)		
82 Jan., 84 Feb., 82 Mar., 82 Apr., 70 May,	72	June
FET Crystal Calibrator (Tooker)	56	Mar.
Foreign-Language Broadcasts to North America		
(Legge)	82	Feb.
Shart-Wave Listening (Bennett)		
Harmonic DX'ing.	81	Jan.
Short-Wave Broadcasting From VL-Land	83	Feb.
Broadcasting Station News Around the World	83	Mar.
Great Britain Goes to GMT Plus One	83	Apr.
The Higher Frequencies Are "Coming Back"	71	May
More On the Higher Frequencies.	71	June
Short-Wave Monitor Certificate Application	95	Feb.
Souping Up the Heath GR-54 (Pfiester)	30	May
Tired of TV? Try Radio Drama (Lisle)	59	Apr.

SOLID-STATE CIRCUITS

Add "Comply" to Your Tape Recorder (Caringella)	47	Feb.
Add Light Control to Battery-Powered Toys (Gohl)	45	May
Counting Unit, Low-Cost (Lancaster)	27	Feb.
Electric Fence (Greenlee)	45	June
"Ferret" Drags Them In (Whalen)	41	Mar.
FET Crystal Calibrator (Tooker)	56	Mar.
FET Mixer (Wherry)	49	Mor.
Fuzz-Box for Electric Guitar (Leo)	41	Feb.
Instrument Amplifier, M/M/M (Meyer)	31	May
Intruder Detector, "Cyclops" (Simonton)	41	May
"Lease Breaker" and "Drip" (Breskend)	33	Feb.
Modulation Monitor (Winklepleck)	35	Mar.
Multimeter, The Case for The Transistorized		
(Solomon)	30	Jan.
Oscillator, Megahertz UJT (Tooker)	66	Apr.
"People Detector," Amazing (Garner)	27	June
Power Failure Alarm, Battery-Less (Tooker)	43	Feb.
Power Supply, Experimenter's Short-Proof (Cuccia)	53	Feb.
Quest for Crystal That Amplifies (Costigan)	40	June
Reverb Adapter, Electronic (Meyer)	41	Jan.
SCR?, Who's Afraid of The (Mangieri)	53	Jan,
Slave Driver (Lowe)	65	Jan.
Solid State (Garner)		
77 Jan., 76 Feb., 84 Mar., 84 Apr., 76 May,	68	June
"SonCon" Continuity Tester (Johnson)	61	June
"Sonolite" (Meyer)	27	May
Stopwatch, Ultra-Fast Electronic (Lancaster)	27	Mar.
Strobe Goes Psychedelic, Universal (Cuccia)	45	Mar.
"Testone," IC (Lancaster)	27	Jan.
Windshield Wipers, Slow Kick Your (Belcher)	59	Mar.

TEST EQUIPMENT

Dry Cell Tester (Harlow).	57	Feb.
Multimeter, The Case for The Transistorized		
(Solomon)	30	Jan.
Power Supply, Battery (Ashe)	46	Feb.
Power Supply, Experimenter's Short-Proof (Cuccia)	53	Feb.
"Quintupler," Throw Together a (Tooker)	64	Jan.
"SonCon" Continuity Tester (Johnson)	61	June
"Testone," IC (Lancaster)	27	Jan.
VOM, Measure A.C. Amps & Watts With Your		
(Johnson)	61	Jan.

-30-



THE SIX SCOUT

(Continued from page 35)

of contacts on the relay used to switch the antenna from the transmitter to the receiver.

The front panel can be removed, the unused holes filled with epoxy, and the panel sprayed white—or any other pleasing color—as shown in the photo on page 33. Any commercial press-type will suffice to mark the various panel controls.

Checking It Out. To tune the transmitter, first insert an 8-MHz crystal in the holder. Then remove the power from the final amplifier by lifting the connection that supplies the B+ to the screen and plate (junction of C10 and RFC3 of original Globe Scout). Turn on the transmitter.

Now set the metering switch to indicate final grid current. With the four newly installed 32-pF variable capacitors (C1, C2, C3, and C4) about half-meshed, there will be a slight indication on the meter. Start at C1 and adjust the four capacitors progressively for a maximum meter indication. Repeat until there is no further increase in the reading. The meter should indicate between 4 and 6 mA.

If the components were installed properly, and tune-up done correctly, the signal at the output of the crystal oscillator (6V6) should be triple the crystal frequency, while the output of the newly installed 5763 will be about 50 MHz. Tune-up can be refined by following instructions given in *The Radio Amateur's Handbook*.

The Handbook also describes exacting adjustment of a neutralizing capacitor. However, if you set this capacitor (C10) near minimum, you will not be far off.

Turn off the power to the transmitter and reconnect the B+ to the final amplifier. Then connect the antenna output to a dummy load—a 40-watt light bulb will suffice. Turn on the transmitter and, with the meter indicating final plate current, adjust capacitor C11 for a current dip, then C12 for an indication of about 100 mA.

Final output tuning can be done with the transmitter feeding the antenna. 30

ELECTRONICS MARKET PLACE

COMMERCIAL RATE: For firms or individuals offering commercial products or services. \$1.00 per word (including name and address). Minimum order \$10.00. Payment must accompany copy except when ads are placed by accredited advertising agencies. Frequency discount: 5% for 6 months; 10% for 12 months paid in advance. **READER RATE:** For individuals with a personal item to buy or sell. 60c per word (including name and address). No Minimum! Payment must accompany copy.

FOR SALE

FREE! Giant bargain catalog on transistors, diodes, rectifiers, SCR's, zeners, parts. Poly Paks, P.O. Box 942, Lynnfield, Mass. 01940.

GOVERNMENT Surplus Receivers, Transmitters, Snooperscopes, Radios, Parts, Picture Catalog 25¢. Meshna, Nahant, Mass. 02908.

R.F. CONVERTERS. World's largest selection. Also CCTV cameras, etc. Lowest factory prices. Catalog 10¢. Vanguard 196-23 Jamaica Ave., Hollis, N.Y. 11423.

TELEPHONE VOICE SWITCH: (LS-500). ACTUATES AUTOMATICALLY AND UNATTENDED ANY TAPE OR WIRE RECORDER. PICTORIAL IN-STALLATION INSTRUCTIONS INCLUDED. \$23.75. POST PAID USA, WIS ELECTONICS, P.O. BOX 1508, LAS VEGAS, NEVADA 89101.

INVESTIGATORS: KEEP IN STEP WITH ADVANCEMENTS IN THE ART OF ELECTRONICS FOR THE PROFESSIONAL. SEND \$1.00 FOR EQUIPMENT BROCHURE. WIS ELECTRONICS, P.O. BOX 1508, LAS VEGAS, NEVADA 89101.

BUG DETECTOR: WILL DETECT AND LOCATE SURREPTITIOUS TRANSMITTING DEVICES IN CONFERENCE ROOMS, HOME AND OF-FICES, ETC. WRITE FOR DETAILS. WJS ELECTRONICS, 737 NORTH SEWARD, HOLLYWOOD, CALIF. 90038.

ROCKETS: Ideal for miniature transmitter tests. New illustrated catalog, 25¢. Single and multistage kits. cones, engines, launchers, trackers, rocket aerial cameras, technical information. Fast service. Estes Industries, Dept. 18. Penrose, Colorado 81240.

LOWEST Prices Electronic Parts. Confidential Catalog Free. KNAPP, 3174 8th Ave. S.W., Largo, Fla. 33540.

CONVERT any television to sensitive, big-screen oscilloscope. Only minor changes required. No electronic experience necessary. Illustrated plans, \$2.00. Relco-A33, Box 10563, Houston, Texas 77018.

CRYSTALS... largest selection in United States at lowest prices. 48 hr. delivery. Thousands of frequencies in stock. Types include HC6/U, HC18/U, FT-241, FT-243, FT-171, etc. Send 10¢ for catalog with oscillator circuits. Refunded on first order. Jan Crystals, 2400F Crystal Dr., Fort Myers, Fla. 33901.

SURVEILLANCE EQUIPMENT-NEW HIGH PERFORMANCE SUBMINIA-TURE MODELS. ELECTRONIC COUNTERMEASURE DEVICES TO PRO-TECT PRIVACY. FREE DATA: SECURITY ELECTRONICS-PE, 15 EAST 43RD STREET, NEW YORK, N.Y. 10017.

FREE ELECTRONICS (new and surplus) parts catalog. We repair multimeters. Bigelow Electronics, Bluffton, Ohio 45817.

JAPANESE PRODUCTS CATALOG by air mail \$5, sea \$3. Intercontinental, CPO 1717, Tokyo, Japan.

TREASURE Hunters! Prospectors! Relco's new instruments detect buried gold, silver, coins. Kits, assembled models. Transistorized. Weighs 3 pounds. \$19.95 up. Free catalog. Relco-A33, Box 10836, Houston, Texas 77018.

RECTIFIERS, transistors, other components. Catalog free. Electronic Components Co., Box 2902C, Baton Rouge, La. 70821.

DIAGRAMS——Radios \$1.50, Television \$3.00. Give make and modeł. Diagram Service, Box 1151PE, Manchester, Conn. 06042.

EUROPEAN and Japanese bargain catalogs. \$1 each. Dee, 10639E Riverside, North Hollywood, Calif. 91602.

INVESTIGATORS, FREE BROCHURE, LATEST SUBMINIATURE ELEC-TRONICS SURVEILLANCE EQUIPMENT, ACE ELECTRONICS, 11500-L NW 7TH AVE., MIAMI, FLA. 33168.

JAPAN DIRECTORY. Electronics products and parts. General merchandise and Asia trade information. Just \$1.00 today. Ippano Kaisha Ltd., Box 6266, Spokane, Washington 99207. GENERAL INFORMATION: First word in all ads set in bold caps at no extra charge. Additional words may be set in bold caps at 10c extra per word. All copy subject to publisher's approval. Closing Date: 1st of the 2nd preceding month (for example, March issue closes January 1st). Send order and remittance to: Hal Cymes, POPULAR ELEC-TRONICS, One Park Avenue, New York, New York 10016.

TRANSISTORIZED CONVERTER KITS: Two models, converts car radio. Receive 30.50mc or 100.200mc (one mc tuning) \$5.00 with simple instructions. Crystal \$2.50. Meshna, No. Reading, Mass. 01864.

MUSIC LOVERS, CONTINUOUS, UNINTERRUPTED BACKGROUND MUSIC FROM YOUR FM RADIO, USING NEW INEXPENSIVE ADAPT-OR. FREE LITERATURE. ELECTRONICS, 11500-Z NW 7th AVE., MIAMI, FLORIDA 33168.

MECHANICAL, Electronic devices catalog 10¢. $\frac{1}{16}$ laminated copper clad 2 sides, for printed circuits, $9\frac{1}{2}x4\frac{1}{2}$, \$1. Fertik's, 5249 "D", Philadelphia, Pa. 19120.

TV CAMERA KITS! Televise live pictures on any TV receiver without modification! Perfect for experimental, educational and industrial applications. Eight tube and transistor models to choose from—\$18.95 up. Plans available separately. EASY-EDUCATIONAL-ECONOMICAL. Informative catalog FREE. ATV RESEARCH, 13th & Broadway, Dakota City, Nebr. 68731.

LINEAR AMPLIFIERS: "Hornet''-50 watts output-\$98.50; "Raider''-100 watts-\$139.95; "Maverick-250''-250 watts-\$244.95. For AM and SSB. "BANDIT II''-12 V. mobile amplifier, 100 watts output-\$169.95. Frequency range 20-35 megacycles (illegal for Class D 11 meters.) Dealer inquires invited. D & A Manufacturing C., 1217 Avenue C, Scottsbluft. Nebraska 69361.

JAPANESE or EUROPEAN DIRECTORY 200 firms \$1.00. SURVEIL-LANCE EQUIPMENT, Catalog 25¢. Wireless SNOOPERMIKE \$25.00. SUBMINNIMIKE $\frac{1}{2}$ x $\frac{1}{2}$ x $\frac{1}{2}$ x $\frac{1}{2}$ x $\frac{1}{2}$ x $\frac{1}{2}$ x Versa, Nev. 89101.

WE SELL CONSTRUCTION PLANS. TELEPHONE: Answering Machine, Speakerphone, Carphone, Phonevision. Legal Connector, Auto Dialer, Central Dial System. TELEVISION: \$35.00 Color Converter, Tape Recorder, 3DTV, \$25.00 Camera. DETECTIVE: Infinity Transmitter, Tail Transmitter, Police Radar Detector. HOBBYIST: Electron Microscope, 96 Hour Tape Music System, Ultrasonic Dishwasher, Radar-Oven, Electronic Tranquilizer. Plans \$4.95 each. COURSES: Telephone Engineering \$39.50, Detective Electronics \$22.50, Anti-Detective Electronics \$27.50. SUPER HOBBY CATALOG 25¢. Don Britton Enterprises, 7906 Santa Monica Blvd., Hollywood, Calif. 90046.

CIRCUIT Boards, Parts for "Poptronics" projects. Free catalog. S.W. Technical, Box 16297, San Antonio, Texas 78216.

SURVEILLANCE COUNTERMEASURES BROCHURE \$1.00. ENGINEER-ING LABORATORIES, BOX 1036, ANDERSON, INDIANA 46015.

WEBBER LAB's. Police & Fire Converters. Catalog 10¢. 72 Cottage Street, Lynn, Mass. 01905.

ELECTRONIC Ignition, various types. Free literature. Anderson Engineering, Epsom, N.H. 03239.

PLANS for 100 interesting electronic projects. Simple ways to test and identify 3000 transistors. Many construction hints. For beginner or advanced hobbyist. All in "How to Use Bargain Transistors." Profusely illustrated, only \$2.95. Capstone Electronics Corp., Dept. P68, 9 Danbury Rd., Wilton, Conn. 06897.

PROXIMITY switch. Detects nearness of human body! Free information. Claremont Products, 860 Reed. Claremont North, Calif. 91711.

CONTROLLED Guidance Systems—A programed text for only \$6.00. J. Canavan, 166 Embarcadero, San Francisco, CA 94105.

SURVEILLANCE EQUIPMENT, latest devices, also construction plans, free catalog. FISHER ELECTRONICS, Box 350, N. Miami Beach, Florida 33160.

EDUCATIONAL FUN KITS: Germanium diode radio \$1.95, AC-DC radio (with tubes) \$12.95. 20-in-1 electronics kit \$15.95. Kits include simple instructions. Meshna, North Reading, Mass. 01864.

June, 1968

AUTO STEREO USERS: VW OWNERS: Operate 12 volt Stereo Vibrasonic C.B. etc. 6 volt to 12 volt Booster Kit \$11.95, wired \$16.95 postpaid. Operate Auto Stereo, etc., in the home also. House current to 12 volt DC Converters wired \$24,95 postpaid. Many other types of Converters available. Write for information. Sulco Industires. Dept. E, 11805 Marshall Street, Culver City, Calif. 90230.

RECORD Lathe and electronics, \$500. M. S. Dilley, P.O. Box 3121, Eugene, Oregon 97403.

IMPROVE the Power and Efficiency of your Johnson Messenger or other CB set. Replace 12BW4 or 6BW4 with SSR-311 Solid State Rectifier, only \$5.98, send your order today. Advanced Systems Company, Box 28554, Dallas, Texas 75228.

B-ELIMINATORS, A-eliminators. Call (313) 549-4045 Collect.

LOOKING FOR SURVEILLANCE EQUIPMENT? Directory of manufacturers and distributors, \$2.00. T & G PUBLICATIONS, BOX 28658, MEMPHIS, TENN. 38128.

NEW Sensitive Treasure Metal Detectors. New low prices. Professional models from \$29.95 to \$129.50. Write for free catalog today. Jetco Electronics, Box 132-E, Huntsville, Texas 77340.

RADIO-T.V. Tubes-33¢ each. Send for free catalog. Cornell, 4213 University, San Diego, Calif. 92105.

CONTROL Panel with electric counter, reset wheel, six different pilot lights with miniature bulbs, four assorted switches mounted and wired. New, original factory sealed carton. \$10.00 postpaid. Lillian's, Box 17165EC, Chicago, Illinois 60617.

RESISTORS 5% assorted, short leads, 40 for \$1.00. Solidtronics, Box 96, Union City, Conn. 06770.

AKKORD Radio, Germany's most distinguished portable/car radio-6 models AM/FM-Combiphon all waves plus cassette recorder/playback-competitive priced-dealers invited-free brochures and information-AKKORD Radio Products, P.O. Box 38, Upland, Calif. 91786

SONAR Monitor Receivers unsurpassed. Fire, police, ambulance, taxi, highway patrol communications, exceptional values. Griffin's, 322 West State, Ithaca, N.Y. 14850.

POLICE, Fire, other frequency assignment lists-IRC, Box 19288. Washington, D.C. 20036.

TEST Equipment-Used-All types. Send 25¢, for large list. Palen Electronics, Box 1536, San Mateo, California 94401,

DETECTIVES! Precision Surveillance Devices. New Catalog. Free when writing on letterhead. Otherwise \$1.00 refundable with first purchase. SILMAR ELECTRONICS, 3476 N. W. 7th Street, Miami, Florida 33125.

PLANS AND KITS

CRYSTAL. TRANSISTOR, TUBE Kit catalog-25¢, refundable. Laboratories, 12041-L Sheridan, Garden Grove, Calif, 92640.

TRANSISTOR LIE DETECTOR and super-sensitive LIGHT or TEMPER-ATURE controlled relay. Plans for all three only \$1.50. Marshall Electronics, 2711-25 Sutherland, Knoxville, Tenn. 37919.

CONVERT your transistor radio into a RADIO DIRECTION FINDER. Can be used on boats, hiking and camping. Easy to follow illustrated plans, instructions, and parts list. \$2.00. Vonco, Box 15672, Baton Rouge, La. 70815.

INTEGRATED Circuit Power Amplifier \$5.95, Others. Lectronixe, Box 42, Madison Heights, Michigan 48071.

BEGINNERS Allwave \$5.00, Two Band \$5.00, F-M Tuner Chassis \$10.00, Headset \$2.50, Two Band Wired \$10.00. Ekeradio, Box 131, Temple City, Calif. 91780.

LINEAR INTEGRATED CIRCUITS! High Gain Amp. to 300 KC-\$1.50 ea; High Gain Video Amp. to 30 MC-\$1.50 ea; 11/2 Volt High Gain Audio Amp.-\$1.50 ea. Guaranteed to function. Circuit diagrams included. AMERICAN INTEGRATED CIRCUITS, 261 Vista Ave., San Jose, Calif. 95127.

ELECTRONIC HOBBYIST POSTAL CLUB enables exchange of schematics, ideas, components, equipment with other members. Write, now! Associates, Box 58113, Houston, Texas 77058,

ELECTRONIC fishworm digger plans (battery powered) \$1.50. Electronic marimba plans \$2.00. Interesting catalog of projects, plans, kits, 20¢. Franks Scientific Co., P. O. Box 156, Martelle, Iowa 52305.

NEED HIGH VOLTAGE DC FROM A BATTERY? Like 50 volts from 3 volt battery or 135 volts from 6 volt battery? Write for free construction article. Enclose self-addressed stamped envelope. Milwaukee Electromagnetics, Box 4476, Milwaukee, Wis. 53207.

INTEGRATED CIRCUIT KITS; COMPUTER LOGIC; IC's; other Catalogue free. KAYE ENGINEERING, Box 3932-A, Long Beach California 90803.

BUILD an electronic/CD ignition-under \$20. Complete Plans \$2.50. BECO, 1006 Riverside, Salem, Virginia 24153.

UNIVERSITY LEVEL LOGIC KITS with training manuals written by professors. Indiana Instruments, Inc., P. O. Box 8368, St. Petersburg, Florida 33738.

50 WATT CW TRANSMITTER PLANS, very good, inexpensive to build, Crystal or VFO. \$2.00. Bert Dawson, Eau Claire, Wis, 54701.

CLASSIFIED ADVERTISING ORDER FORM

Please refer to heading on first page of this section for complete data concerning terms, frequency discounts, closing dates, etc.

1	2	3	4	5
6	7	8	9	10
11	12	13	14	15
16	17	18		20
21	22	23	24	25
26	27	28	29	30
31 Words {	32 @ 60¢ (Reader Rate) @ \$1.00 (Commercial Rate)	33	=	35 \$
Insert	time(s)	Total E	nclosed	\$
RESS		_		
		STATE		ZIP
	Sig	nature		

figure or group of figures or letters as a word. Symbols such as 35mm, COD, PO, AC, etc., count as one word. Hyphenated words count as two words. PE-668

SHORTWAVE LISTENING

POLICE-FIRE-AIRCRAFT-MARINE-AMATEUR CALLS on your broadcast radio with TUNAVERTER! Tunable and crystal in one! Guaranteed! Free catalog. Salch Co., Woodsboro-PEC, Texas 78393.

HIGH FIDELITY

FREE! Send for money saving stereo catalog #P6E and lowest quotations on your individual component, tape recorder, or system requirements. Electronic Values, Inc., 200 W. 20th St., New York, N.Y. 10011.

HI-FI Components, Tape Recorders, at guaranteed "We Will Not Be Undersold" prices. 15-day money-back guarantee. Two-year warranty. No Catalog. Quotations Free. Hi-Fidelity Center, 239 (P) East 149th Street, New York 10451.

LOW, Low quotes: all components and recorders. HiFi, Roslyn, Penna, 19001.

TAPE RECORDERS, Hi-Fi, components, Sleep Learning Equipment, tapes, Unusual Values Free Catalog, Dressner, 1523R, Jericho Turnnike, New Hyde Park, N.Y. 11040.

WANTED

CASH Paid! Unused tubes, electronic equipment, Barry, 512 Broadway, NYC 10012.

QUICKSILVER, Platinum, Silver, Gold, Ores Analyzed. Free Circular. Mercury Terminal, Norwood, Mass. 02062.

RELAYS-Sigma 80030. Any quantities. ALARM RELAY SUPPLY, 20725 Burbank Blvd., Woodland Hills, Calif. 91364.

TUBES

TUBES "Oldies", latest. Lists free. Steinmetz, 7519 Maplewood, Hammond, Indiana 46324.

RECEIVING & INDUSTRIAL TUBES, TRANSISTORS. All Brands-Biggest Discounts. Technicians, Hobbyists, Experimenters-Request FREE Giant Catalog and SAVE! ZALYTRON, 469 Jeriono Turnpike, Mineola, N.Y. 11501.

TUBE Headquarters of World! Send 10¢ for Catalog (tubes, electronic equipment) Barry, 512 Broadway, N.Y.C. 10012.

RADIO & T.V. Tubes-33¢ each. Send for free list. Cornell, 4213 University, San Diego, Calif. 92105.

TAPE AND RECORDERS

BEFORE Renting Stereo Tapes try us. Postpaid both ways-no deposit --immediate delivery. Quality--Dependability--Service--Satisfaction --prevail here. If you've been dissatisfied in the past, your initial order will prove this is no idle boast. Free Catalog. Gold Coast Tape Library, Box 2262, Patm Village Station, Hialeah, Fla. 33012.

AUTOMATIC telephone connection for Concord and other transistorized recorders. SURVEILLANCE and Privacy Protection Devices. Free Data: Security Electronics-PER, 15 East 43rd Street, New York, N.Y. 10017

HI-FI Components. Tape Recorders, at guaranteed ''We Will Not Be Undersold" prices. 15-day money-back guarantee. Two-year warranty. No Catalog. Quotations Free. HiFidelity Center, 239 (PT) East 149th Street, New York 10451.

SCOTCH Recording Tapes. Tape Recorders. Catalog 10¢. Tower, Lafayette Hill, Pa. 19444.


RENT STEREO TAPES-75¢ WEEK. CATALOG. ART'S TAPE SERVICE, 16131/2 North Mariposa Ave., Hollywood, Calif. 90027.

TAPE transport, NAB recording studio quality. Build yourself for amazingly low cost. Detailed plans \$5.00. Free particulars. Pepke Laboratories, 309 B West 19 Street, New York, N.Y. 10011.

TAPEMATES makes available to you ALL 4-TRACK STEREO TAPES-ALL LABELS-postpaid to your door-at tremendous savings. For free brochure write: TAPEMATES, 5727 W. Jefferson Blvd., Los Angeles, California 90016.

TAPE RECORDER SALE. Brand new, nationally advertised brands. \$10.00 above cost. Special prices on HI-FI Components and color television. Arkay Sales, 1028C Commonwealth Avenue, Boston, Mass. 02215.

June, 1968



SR Flip Flops \$.90 SR Clocked Flip Flops \$1.15

They come complete with schematic. elect. characteristics sheet. Guaran-teed to operate.

SILICON CONTROL RECTIFIER

7A

.65 1.00

2.40

20A 70A

.70

1.30

1.70

2.10

2.50

3 00

5.00 24.00

8 Input Nand Nor gates

Dual Nand Nor Gates

TO-85 flat pack, with holder

Dual and Gates

70 95

90 1.25

1.20 1.60

2 20 2 80

SR

SR clocked

or Expander

PRV 3A

50 .35 .45

100 .50

200

300

400 500 1.50 2.00

600 1 80

700

Silicon Pe	ower	Rectif	iers
PRV 3A	12A	20A 4	40A
100 .09	.30	.40	.75
200 .16	.50	.60	1.25
400 .20	.70	.80	1.50
600 .30	.00	1.20	1.80
800 .40	1.25	1.50	
1000 .55	1.50	1.80	
NCHANA			τo

N CHANNEL FET's, 10-18 plastic units. 25 volts source to gate, 50 ma gate current, gain to 9000 \$1.00 µmho's

UNIJUNCTIONS! Similar to 2N2419. RBB of 5-7, stand off ratio of .6 and lp of 12, with data sheet. \$1.50

> TRIACS TO-66 5 AMP

RV	
100	.90
200	1.40
300	1.75
400	2.25
500	2.60

Terms: FOB Cambridge, Mass. Send check or Money Order. Include Postage, Average Wt. per package 1/2 ib. NO C.O.D.s. MIN. ORDER \$3.00.



POST OFFICE BOX 74F SOMERVILLE, MASS. 02143

Featuring transistors, rectifiers SEND FOR OUR SPRING CATALOGUE Business Address: 325 Elm St. Cambridge, Mass.

CIRCLE NO. 37 ON READER SERVICE PAGE

\$.90

\$1.00

\$1.00

\$1.00

\$1.00

\$1.00

4 00

8 00

12.00

16.00

STEREO TAPES, Save 30% and up; no membership or fees required; postpaid anywhere U.S.A. Free 70-page catalog. We discount batteries, recorders, tape/accessories. Beware of slogans, "not under-, as the discount information you supply our competitor is insold' variably reported to the factory. SAXITONE, 1776 Columbia Road, N.W., Washington, D.C. 20009.

WHOLESALE-4-8 track STEREOTAPES-Car, Home PLAYERS-CB, Recorders. MUSICO, Box 2705, Montgomery, Alabama 36105.

RENT 4-Track open reel tapes-all major labels-3,000 differentfree brochure. Stereo-Parti, 55 St. James Drive, Santa Rosa, Ca. 95401.

SCOTCH RECORDING TAPE, lowest prices TAPE CENTER, Box 4305, Washington, D.C. 20012.

SCOTCH Tape discounted. Rent prerecorded tapes, postage paid, no dues. The Tape Library, Box 8146, Washington, D.C. 20024.

REPAIRS AND SERVICES

TV Tuners rebuilt and aligned per manufacturers specification. Only \$9.50. Any make UHF or VHF. Ninety day written guarantee. Ship complete with tubes or write for free mailing kit and dealer brochure. JW Electronics, Box 51C, Bloomington, Indiana 47401.

SPEAKER REPAIR. Hi-Fi, guitar, organ speakers reconed good as new at fraction of new speaker price. For details and reconing center in your area write: Waldom Electronics, Inc., Dept PE, 4625 W. 53rd St., Chicago, III. 60632.

RECORDS

SPECIAL INTEREST RECORDS AVAILABLE, PRODUCED BY THE EDI-TORS OF THE WORLD'S LEADING SPECIAL INTEREST MAGAZINES. SEND FOR FREE CATALOG. RECORD CATALOG-PE, ZIFF-DAVIS PUB-LISHING COMPANY, ONE PARK AVENUE, NEW YORK, N.Y. 10016.

!!! RECORDS !!! Assorted, \$25.00-20 LP's, \$5.00; 30-45 rpm. 129 Carol Avenue, Aberdeen, Maryland 21001.

PERSONALS

INVESTIGATORS, FREE BROCHURE, LATEST SUBMINIATURE ELEC-TRONIC SURVEILLANCE EQUIPMENT. ACE ELECTRONICS, 11500-K NW 7th AVE., MIAMI, FLA. 33168.

MAKE FRIENDS WORLDWIDE through international correspondence. Illustrated brochure free. Hermes, Berlin 11, Germany.

BILL PROBLEMS? Poor credit no trouble. Not a loan company. Send for free application. Nationwide Plan. Dept. PE, 318 Broadway Blvd., Reno, Nevada 89502 or 307 Pocasset Ave., Providence, R.I. 02909.

CAPITAL available for your idea or business. Details free. Martin, Box 133-A, Smyrna, Tennessee 37167.

INSTRUCTION

LEARN While Asleep, hypnotize with your recorder, phonograph. Asstonishing details, sensational catalog free! Sleep-Learning Association, Box 24-ZD, Olympia, Wash. 98501.

LEARN ELECTRONIC ORGAN SERVICING at home all makes including transistor. Experimental kit—trouble-shooting. Accredited NHSC, Free Booklet. NILES BRYANT SCHOOL, 3631 Stockton, Dept. A, Sacramento, Calif. 95820.

ASSOCIATE Degree in Electronics Engineering earned through combination correspondence-classroom educational program. Free brochure. Grantham Technical Institute, 1505 N. Western Ave., Hollywood, Calif. 90027.

HIGHLY EFFECTIVE home study course in Electronics Engineering Mathematics with circuit application. Earn your Associate in Science Degree. Free Literature. Cook's Institute of Electronics Engineering, P.O. Box 36185, Houston, Texas 77036. (Established 1945.)

FCC First Class License in six weeks-nation's highest success rateapproved for Veterans Training. Write Elkins Institute, 2603B Inwood Road, Dallas, Texas 75235.

LEARN TECHNICAL WRITING---at home. High paying prestige careers not requiring college. Growing demand, all industries for tech writers now. Low monthly tuition. Easy to understand. FREE career book, sample lesson. APPROVED FOR VETERANS. American Technical Writing Schools, Dept. PEC-68, 5512 Hollywood Blvd., Hollywood, Calif. 90028.

R. E. I.'s famous (5) week course for the first class radio telephone license is the shortest, most effective course in the nation. Over 98% of R.E.I. graduates pass F.C.C. exams for 1st class license. Total tuition \$350.00. Job placement free. Write for brochure Radio Engineering Institute of Electronics, 1336 Main Street, Sarasota, Florida 33577—or 3123 Gillham Road, Kansas City, Missouri 64109—or 809 Caroline Street, Fredericksburg, Virginia 22401.

FCC LICENSE THROUGH TAPE RECORDED LESSONS. Radio License Training, 1060D Duncan, Manhattan Beach, Calif. 90266.

WHO TEACHES ELECTRONICS? Compiled information on over 200 correspondence courses from 55 schools teaching electronics. \$1, P. 0. 562, Astoria, Oregon 97103.

COMPUTER PROGRAMMING Correspondence Course Kits. Free Booklet. ACI, Box 4965-FF, Clearwater, Florida 33518.

INVENTIONS WANTED

PATENT Searches including Maximum speed, full airmail report and closest patent copies, \$6.00. Quality searches expertly administered. Complete secrecy guaranteed. Free Invention Protection forms and "Patent Information." Write Dept. 9, Washington Patent Office. Search Bureau, 711 14th Street, N.W., Washington, D.C. 20005.

INVENTORS. We will develop, help sell your idea or invention, patented or unpatented. Our national manufacturer clients are urgently seeking new items for outright cash sale or royalties. Financial assistance available. 10 years proven performances. For free information, write Dept. 41, Wall Street Invention Brokerage, 79 Wall Street, New York N.Y. 10005.

INVENTORS! Outright cash sale or royalties for your inventions. Patented. Unpatented. Active demand from our client manufacturers. Financial assistance available. Write Dapt. 35, United States Invention Brokerage, 78 Wall Street, New York, N.Y. 10005.

INVENTIONS wanted. Patented; unpatented. Global Marketing Service, 2420-P 77th, Oakland, Calif. 94605.

PATENT SEARCHES \$6.00! FREE ''INVENTION RECORD''/Information. Miss Hayward, 1029HR Vermont, District of Columbia 20005. INVENTORS! OUR FREE EXPERT ANALYSIS of your invention can save valuable time. help you realize full sale value. Strictly confidential. FREE INVENTION CERTIFICATE. Write today: Pioneer Invention Service, Dept. 35. 150 Broadway, New York, N.Y. 10038.

INVENTIONS-IDEAS developed: CASH/ROYALTY SALES. Member: United States Chamber of Commerce. Raymond Lee, 230-GR PARK AVENUE, NEW YORK CITY 10017.

INVENTORS! Sell your invention for cash or royalties! Our client manufacturers eagerly seek new items. Patented. Unpatented. Financial assistance if needed. 25 years proven performances. For free information, write Dept. 20, Gilbert Adams, Invention Broker, 80 Wall St., New York, N.Y. 10005.

INVENTORS! Don't sell your invention, patented or unpatented, until you receive our offer. Eagle Development Company, Dept. P, 79 Wall Street, N.Y., N.Y. 10005.

INVENTORS—Turn your ideas into cash. Manufacturer of electronic equipment is looking for new products. Write: Electronic Traffic Control, 4331 Elston, Chicago, Illinois 60641.

AUTO RACING FILMS

ORDER YOUR '68 INDY ''500'' SUPER 8, \$14.95 PPD, Standard 8, \$12.95 PPD NOW! Early August Delivery. SPORTLITE FILMS-PE, 20 North Wacker Drive, Chicago, Illinois 60606.

GOVERNMENT SURPLUS

JEEPS TYPICALLY FROM \$53.90 . . . Trucks From \$78.40 Boats, Typewriters, Airplanes, Electronics Equipment, Photographic Equipment, used. 100,000 Bargains Direct From Government. Complete Sales Directory and Surplus Catalog \$1.00 (Deductible First \$10.00 Order). Surplus Service, Box 820-J. Holland, Mich. 49423.

GOVERNMENT Surplus How and Where to Buy in Your Area. Send \$1.00 to: Surplus Information PE, Headquarters Building, Washington, D.C. 20036.

BOOKS

FREE catalog 950 aviation/electronic/space books. Aero Publishers, 329PE Aviation Road, Fallbrook, California 92028.

UNUSUAL Books! Catalog free! International, Box 7798(PE), Atlanta, Georgia 30309.

FREE Book. Prophet Elijah Coming Before Christ. Wonderful Bible Evidence. PE Megiddo Mission, Rochester, New York 14619.

TERRIFIC, new army written book, Basic Theory and Application of Transistors. \$1.40 postpaid. Devices, Box 136E, Bronx, New York 10463.

AUTHORS' SERVICES

AUTHORS! Learn how to have your book published, promoted, distributed. FREE booklet ''ZD,'' Vantage, №0 West 31 St., New York 10001

POEMS WANTED for new song hits and recordings by America's most popular studio. Tin Pan Alley, 1650-ZD Broadway, New York 10019.

MUSIC

POEMS wanted for new songs. Nashville Music Institute, Box 532-E, Nashville, Tennessee 37202.

MUSICAL INSTRUMENTS

ACCORDIONS, GUITARS, BAND INSTRUMENTS! Save to 50%. Terms Trades. Free Trial. Free catalog. Mention instrument. Music Mart, 5535-PE Belmont, Chicago 60641.

REMAILING SERVICE

SO. AMERICA Registered re-airmails, \$1.00. Confidential. Genaro, "Apartado" 360, Guayaquil, Ecuador.

HYPNOTISM

FREE Hypnotism, Self-Hypnosis, Sleep Learning Catalog! Drawer H400, Ruidoso, New Mexico 88345

"FEMALE, MALE HYPNOTISM" Exposed, explained! "Secret Method"-they never know! \$2, rushed. Guaranteed! Isabella Hall, Silver Springs, Florida 32688.

SELF-HYPNOSIS for self-improvement. Safe, effective! Free literature. McKinley, Dept. T-4, Box 3038, San Bernardino, California 92404

HYPNOTIZE SUCCESSFULLY—or money refunded! Complete illus-trated course—including Self-Hypnosis \$1.00. Arthur Fowler, Box 4396, Woodbury, New Jersey 08096.

AMAZING HYPNOTIC record kit releases fantastic mental power! Free offer expires soon. Write: Forum, Studio AA6, 333 North Michigan, Chicago 60601.

HYPNOTIZE FEMALES, MALES! UNNOTICEO! QUICKLY! QUIETLY! THRILLING SECRET METHODS! RUSH \$3.00. SMITH'S, BOX 2469-B1, NEWARK, NEW JERSEY 07112

HYPNOTIZE Others-Unnoticed. Quietly, Quickly, Safely, Instruction \$1.00. Anderson, 32 AA, Randallstown, Maryland 21133.

HYPNOTIZE FEMALES, MALES!-Unnoticed! Instantly! Nerves! Exciting! Send \$2.25. Research Enterprises, 29-SN21 Samoset, Woburn, Mass. 01801.

MALE, FEMALE HYPNOTISM !! Easily! Instantly! Secret Nerve Centers! \$2.20. Brugenheimer Publishers, Box 158-E30, Lexington, Mass. 02173.

RUBBER STAMPS

RUBBER ADDRESS STAMP \$1.50. SIGNATURE \$3.50. FREE CATA-LOG. JACKSON, BOX 443-G, FRANKLIN PARK, ILL. 60131.

MAGNETS

MAGNETS. All types. Special-20 disc magnets, or 2 stick magnets, or 10 small bar magnets, or 8 assorted magnets, \$1.00. Maryland Magnet Company, 5412 H Gist, Baltimore, Maryland 21215.

PHOTOGRAPHY-FILM EQUIPMENT, SERVICES

MEDICAL Film-Adults Only-"Childbirth"-1 reel 8mm \$7.50-16mm \$14.95. International-E, Greenvale, L.I., New York 11548.

SCIENCE Bargains-Request Free Giant Catalog "CJ"-148 pages-Astronomical Telescopes, Microscopes, Lenses, Binoculars, Kits, Parts. War surplus bargains. Edmund Scientific Co., Barrington, New Jersey 08007.

PLASTICS

CASTOLITE Liquid Plastic pours like water and hardens like glass without heat. Clear, Colors. Embed real flowers, butterflies, photos, coins. Also new molding formulas for perfect reproductions. Illustrated booklet shows HOW. Send 25¢-Dept. 68-108G. CASTOLITE, Woodstock, III. 60098.

EDUCATIONAL OPPORTUNITIES

LEARN WHILE ASLEEP. Miraculously build Mind Power. achieve Self-Confidence, improve Health, gain Success. Method 92% effective, Details free, ASR Foundation, Box 7021EG Henry Clay Sta., Lexington, Kentucky 40502.

PRINTING

FREE LITERATURE: 1000 Address Labels \$1.00, 1000 Business Cards \$4.95. Printing, Rubber Stamps. Jordan's, 552 West O'Connor, Lima, Ohio 45801.

LOW Cost Offset, Mimeographing, Business Cards, Envelopes, Free Brochures, Introductory offer. Seaview, 8115-T Avenue ''L'', Brooklyn, N.Y. 11236.

THERMOGRAPHED business cards, \$3.49--1,000, free samples. Gables-405B Clifton, Glenshaw, Pa. 15116.

June, 1968

"ARCTURUS" SALE

 TUUC DALVALUS. 	I to name just a rew.	
#6146 \$2.95	# 5725/6AS6 79c; 3 for \$2.00	#6AQ561c
# 6360 3.50	# 5842/417A	#6BQ7
#6688	#5847/404A	#6CG7
#6939 3.50	#IAX2	#6J6
#7025	#6K7	#6T8
= 7788 3.75		#6U8
#2D21	#25L6	#12AU7

• Tube Cartons: 6AU6 etc. size, \$1.95 per 100. 6SN7 etc. size, \$2.35 per 100, 5U4GB size, \$2.75 per 100. 5U4G size, .03c each. • Obsolete Tubes: #UX200, \$1.69; #80. \$1.20; #10Y, 69c. \$2.35 per

• 7 inch 90 degree TV bench test Picture Tube with adapter. No ion trap needed. Cat. #7BP7, \$7.99. Silicon Rectifier octal-based long-range replacement for 5U4, 5Y3, 5AS4, 5AW4, 5T4, 5V4, 5Z4, With diagram. Cat. #Rect I.

99c each. Silicon Rectifier replacement, octal based, for 024. Cat. #Rect 2.

99c cach. 10 Flangeless Rectifiers, J amn. 400 to 1000 p.i.v. Cat. #BS10.

\$2.98 10 Silicon Rectifiers, 750 MA, 50 to 300 p.i.v. Cat. #330F,

900 each. • RCA—110 degree flyback transformer, latest type. Produces 18 KV. Includes schematic diagram application for any TV. Cat #BR-1 \$2.99.

\$2.99.
5 transistor circuit boards containing up to 6 transistors, plus diodes, resistors, capacitors, etc. Cat. #TB10, 99c.
Needles: values such as #AS2 Sapphire, 39c; Diamond, 99c.
Color Yoks. 70 Degree for all around color CRT's. Cat #XRC70, 512.95. 90 degree for all rectangular 19 to 25 inch color CRT's, Cat. #XRC90, \$12,95. 90 degree for all rectangular 19 to 25 inch color CRT's, Cat. #XRC90, \$12,95. 90 degree for all rectangular 19 to 25 inch color CRT's, Cat. #XRC90, \$12,95. 90 degree for all rectangular 19 to 25 inch color CRT's, Cat. #XRC90, \$12,95. 90 degree for all rectangular 19 to 25 inch color CRT's, Cat. #XRC90, \$12,95. 90 degree for all rectangular 19 to 25 inch color CRT's, Cat. #XRC90, \$12,95. 90 degree for all rectangular 19 to 25 to 1967 TV sets made by Admiral, RCA, Motorola, etc. Removable gearing may vary from one make to another. Need only 12 volts d. to function. No filament voltage needed. Easy replacement units. Cat. #U.H.F. 567. \$14,95. \$4.95

51.90 • Flyback Transformer in original carton. Made by Merit or Todd. Most with schematic drawing of unit. Please do not request specific type. Cat. # 306, 99c each. • Kit of 30 tested Germanium Diodes. Cat. # 100, 99c.

Send for our Free Catalog listing thousands of similar best buys in tubes, parts, kits, transistors, rectifiers, etc. Order under \$5,00, add 50c handling charge. Include 4% of dollar value of order for postage Canadian Postage \$1.00 extra.

ARCTURUS ELECTRONICS CORP. Phone: 201-UN 4-5568

502-22nd St., Union City, N.J. 07087 Dept. MPE CIRCLE NO. 3 ON READER SERVICE PAGE

BUSINESS OPPORTUNITIES

INVESTIGATE ACCIDENTS: Earn to \$1000 monthly. Men urgently needed. Car furnished. Business expenses paid. No selling. No college education necessary. Pick own job location. Investigate full time or earn to \$8 hour spare time. Write for FREE information. No obligation. Universal Schools, CZ-6, 6801 Hillcrest, Dallas, Texas 75205

RAISE Rabbits for us on \$500 month plan. Free details. White's Rabbitry, Mt. Vernon, Ohio 43050.

FREE CATALOGS. Repair air conditioning, refrigeration. Tools, supplies, full instructions. Doolin, 2016 Canton, Dallas, Texas 75201.

PIANO TUNING learned quickly at home. Tremendous field! Musical knowledge unnecessary. GI Approved. Information free. Empire School, Miami, Florida 33145.

ELECTROPLATING Equipment and supplies. All types for home workshops and industrial, Send \$1.00 (refundable) for equipment guide formulas, operating data. catalog. HBS Equipment Division 90, 3543 East 16th, Los Angeles, California 90023.

I MADE \$40,000.00 Year by Mailorder! Helped others make money! Start with \$10.00-Free Proof. Torrey, Box 318-N, Ypsilanti, Michigan 48197.

\$200.00 DAILY In Your Mailbox! Your opportunity to do what mailorder experts do. Free details. Associates. Box 136-J, Holland, Michigan 49423.

BIG earnings selling Hertel Bibles. New 3-dimension cover, finest reference edition sells fast. Demonstrator furnished. Big commissions. International Book, Dept. PE, Box 118, Wichita, Kansas 67201.

MAILORDER BEGINNERS. Tired of wasting stamps, making unprofitable mailings, buying non-productive mailorder courses? En-rollment details free. Mailorder Success, Box 188 E, Forsyth, Georgia 31029.

MAKE Money Through Coins, Everyone invited, Write for information. Lawson, 219 Clemwood Pky., Hampton. Virginia 23369.

REAL ESTATE

GOVERNMENT PUBLIC LAND-400,000,000 Acres in 25 states-Low as \$1.00 an acre. 1968 REPORT-DETAILS \$1.00. LAND INFORMA-TION 422-PE6, WASHINGTON BUILDING, WASHINGTON, D.C. 20005.

FREE . . . SUMMER CATALOG! Describes hundreds of farms, ranches, town and country homes, businesses in 31 states coast to coast! Specify type property and location preferred. Zip code, please. UNITED FARM AGENCY, 612-EP West 47th St., Kansas City, Mo. 64112.

STAMPS

HELP! Fill collection, 100 commemoratives, plus more: 25¢—approvals—. Tomiko—P. O. Box 45251, L. A., Calif. 90045.

110 WORLOWIOE Stamps 10¢ with approvals. The LaDows, 631 N. W. 71st. Ave., Hollywood, Fla. 33024.

COINS

CALIFORNIA GOLO PIECE 50¢. Guaranteed. GREEN, 5674 Beacon, Pittsburgh, Pa. 15217.

EMPLOYMENT INFORMATION

OVERSEAS Jobs all trades and professions. Free information write: National Employment Service, Box 2235 A.M.F., Miami, Florida 33159.

MISCELLANEOUS

WINEMAKERS: Free illustrated catalog of yeasts, equipment. Semplex, Box 7208, Minneapolis, Minn. 55412.

BILLS PAID WITHOUT BORROWING—Nobody refused up to \$18,000.00. Bad credit no problem—Not a Loan Co. Write for FREE application—INTERNATIONAL ACCEPTANCE, Dept. 50A, 5133 N. Central Ave., Phoenix, Arizona 85012–119 Ann St., Hartford, Conn. 06103—507 Carondelet St., New Orleans, La. 70130—or 504 Victoria Ave., Windsor, Ontario, Canada.

EMPLOYMENT Resumes. Get a better job & earn more! Send only \$2.00 for expert, complete Resume Writing Instructions. J. Ross, 80-34 Kent St., Jamaica, N.Y. 11432, Dept. PE.

STOP BURGLARS THE EASY WAY!! Affix authentic "Protected by Electronic Sentry Alarm" Decals to auto windows, doors & windows of home, retail stores, vending machines. etc. Whether you have an alarm or not—thieves stay away! Only \$1.00 each set of two. J. Ross, 80-34 Kent St., Jamaica, N.Y. 11432 Dept. PE.

WATCHES AND CHRONOGRAPHS—Import from Switzerland, save 50%. Color catalog. DFI, West Dennis, Massachusetts 02670.

PUBLIC NOTICE: Up to \$100.00 reward for information on electronic training or signalling devices, experimental or otherwise. built by experimenters or actually manufactured prior to 1955, if we use your material. These experimental models were earlier versions of training and signalling instruments now being marketed and consisting of a shocking device attached to an animal or person and activated by a transmitter. Send information to: Research Center, Box 10776, Houston, Texas 77018. All letters will be acknowledged.

BEERS, PEACH BRANDY, WINES— Strongest Formulas, \$2.25. (complete brew supplies, hydrometers, catalog included)—Research Enterprises, 29-D Samoset. Woburn, Mass. 01801.

STAMMER — Stutter — No more. (Dr. Young.), Write Gaucho, Box 9309-E8, Chicago 60690.

MEN! Suits, sport coats, outerwear—\$15-\$25. Buy direct & save! Write for free catalog. Dept. E, Manufacturer's Discount Clothing Co., Box 253, Baltimore, Md. 21203.

CLASSIFIED ADVERTISING IN POPULAR ELECTRONICS—your best bet for outstanding mail order sales. These pages are read thoroughly each month by electronics hobbyists seeking those products and services found only in the ELECTRONICS MARKET PLACE. POPULAR ELECTRONICS readers respond readily—they know they can rely on the advertisers appearing in the pages of their favorite magazine. Your low cost ad will result in increased mail order response for you! Send copy and payment to: Hal Cymes, Classified Advertising Mgr., POPULAR ELECTRONICS, 1 Park Ave., New York, N. Y. 10016.

106

POPULAR ELECTRONICS ADVERTISING INDEX

JUNE 1968

ADVERTISER

ADVEDTICED

DACC 10

READER

	RVICE NO. ADVERTISER PAGE NO.
1	Allied Radio 86
2	Antenna Specialties Co., The
3	Arcturus Electronics Corp
4	
5	outputy interesting and
6	
7	B & K
8	BSR (USA) Ltd., McDonald Division 5
	Burstein-Applebee
9	
	CREI, Home Study Division, McGraw-Hill
	Book Company
10	Cleveland Institute of Electronics
11	Cleveland Institute of Electronics 88, 89, 90, 91
44	Computer Usage Education
12	Courier Communications, Inc
13	Demco Electronics, Inc
	DeVry Institute of Technology
15	Drake Company, L.R
16	Edmund Scientific Co 84
14	Electro-Voice, Inc
17	Electronic Industries Association
18	Finney Company, The
19	GONSET Div. of Aerotron
20	Graymark Enterprises Incorporated
21	Heath Company
22	Johnson Company, E.F
23	Lafayette Radio Electronics
24	Mosley Electronics, Inc
25	Multi-Elmac Co
26	Multicore Sales Corp
	National Radio Institute SECOND COVER, 1, 2, 3
	National Technical Schools
27	Olson Electronics Incorporated
28	Pace Communications Corp
29	Pathé Electronics Manufacturing Company 86
30	Polytronic Laboratories
31	RCA Electronic Components and Devices 7
32	RCA Electronic Components and Devices II
33	RCA Electronic Components and Devices 13
<mark>34</mark>	RCA Electronic Components and Devices 77
	RCA Institutes, Inc
35	Radio Shack
36	Sams & Co., Inc., Howard W
37	Solid State Sales
38 39	Sonar Radio Corp
39 40	Squires-Sanders, Inc
40	Sydmur Electronic Specialties
41	Valparaiso Technical Institute
42	Weller Electric Corporation
43	Xcelite, Inc

CLASSIFIED ADVERTISING 101, 102, 103, 104, 105, 106

Printed in U.S.A.

If you're looking for an easy way to get-rich-quick

skip this page.

But if you really want a career in electronics, this post card can help you get started...<u>now!</u>

The facts are on the next page.



AmericanRadioHistory.Com

ELECTRONICS:

That's where it's all happening. Not tomorrow, but now.

Why don't you get in?

Because you're not a college graduate? Neither was Bill Hudson. And today he's in the space program up to his ears, with a good job and a great future. He started by sending in a coupon like the one on this page.

Because you're not a genius? So what? All you need is a good mind and the desire to learn. We can help you learn just what you need to know to get the kind of job you want. And we can help you land the job, too. We've done it before. *Thousands* of times. Because you can't quit your job? Keep it. If you can't come to our resident schools, we'll come to you, by mail. Take the courses you need, at home. Work at your own pace. In our schools or at home, you can get an excellent, *practical* education in electronics.

Because you think it's too tough? Or too slow? Or too expensive? Because you're afraid maybe we can't help you get a good job afterward? It's easy to find out. Just fill in the coupon, and make us prove it!

DE VRY INSTITUTE OF TECHNOLOGY 4141 BELMONT AVE., CHICAGO, ILL. 60641

> Accredited Member, National



DE VRY INSTITUTE OF TECHNOLOGY

BELL	вHO	WELL	Sch	IOOLS

DEPT. 101-Y

Please send me your two free booklets. "Pocket Guide to Real Earnings," and "Electronics in Space Travel"; also include details on how to prepare for a career in Electronics. I am interested in the following opportunity fields (check one or more):

Space & Missile Electronics	Communications	
Television and Radio	Computers	
Microwaves	Broadcasting	
Radar	Industrial Electronics	
Automation Electronics	Electronic Control	
NAME		AGE
ADDRESS		_APT
CITYSTATE		
Check here if you are under 16 y	ears of age.	101

JOHNSON'S Spring GOLD RUSH YOU MAY HAVE ALREADY

GOLD AWARD MESSENGER III's. Every CB call area will have a winner. YOUR call number may be lucky! See your Johnson dealer and find out if you have already won. PLUS! Participating Johnson dealers in most areas will also give away Gold Award Messenger III's. See your dealer to find out how you can strike it rich! You have TWO chances to WIN!





(Contest ends June 30, 1968)

In commemoration of Johnson's production of its 100,000th Messenger III, the E. F. Johnson Company is releasing a limited number of 24-carat gold-plated Messenger III's to be given away free! Incorporating all the famous features that have made the Messenger III the standard of the industry, these Gold Award models will truly become CB collectors' items!

Hundreds of Winners

GOLD RUSH ACCESSORY SALE!



ANTENNA METER-MATCHBOX (Expires June 30, 1968) COMBINATION (\$30.90 value)

COMBINATION (\$30.90 value) Get maximum range from your CB unit eliminate mismatch between transceiver and antenna. Either of above with purchase of Messenger I or 110; both with purchase of any other Johnson 5 watt transceiver—for only \$1.00 •.

AC POWER SUPPLY (\$32.95 value) Converts any transistorized Johnson transceiver into a full-power base station. Mounts beneath transceiver. With your purchase of Johnson Messenger III, 100, 300, 320 or 323—for only \$1.00.

SEE YOUR JOHNSON



HALF PRICE SALE

PORTABLE POWER PACK (\$79.95 value) Permits full-power, portable operation for up to 8 hours without recharging. With purchase of Johnson Messenger III, 100, 300, 320 or 323 for only \$39.97*.

*at participating Johnson dealers

J_® DEALER TODAY

Void where prohibited by law.

E. F. JOHNSON COMPANY 2465 Tenth Ave. S.W., Waseca, Minnesota 56093 Providing nearly a half-century of communications leadership

CIRCLE NO. 22 ON READER SERVICE PAGE

For Tough Jobs Choose The Only Microphone With Backbone! MODEL 676

The backbone of the Electro-Voice Model 676 is no mere decoration. It's visible proof of the most exciting idea in directional microphones - Continuously Variable-D (CV-D)™

Here's how it works. We attach a very special tapered tube to the back of the microphone element. This tube automatically varies in effective acoustic length with frequency. It's a long tube for lowsa short tube for highs. All this with no moving parts! The tube is always optimum length to most effectively cancel sound arriving from the back of the microphone. regardless of frequency.

This ingenious solution* is years ahead of the common fixed-path designs found in most cardioid microphones. The 676 offers significantly smoother response at every point-on or off axis-plus more uniform cancellation to the rear. It is also less sensitive to wind and shock. There is almost no "proximity effect" ... no boosted bass when performers work extra close.

Long life and smooth response are guaranteed by the exclusive E-V Acoustalloy® Diaphragm. And the 676

*Pat. No. 3.115.207

AmericanRad



ELECTRO-VOICE DYNAMIC CARDIOID

has unusually high output for a microphone so small. Of course you get dual output impedances, high efficiency dust and magnetic filters-all of the hallmarks of Electro-Voice design that have made E-V a leader for years.

But that's not all. The 676 has an exclusive bass control switch built in. Choose flat response (from 40 to 15,000 cps) or tilt off the bass 5 or 10 db at 100 cps to control reverberation, reduce low frequency feedback and room rumble.

Write today for complete specifications, or visit your E-V sound specialist's to see this remarkable new microphone. And when difficult sound problems must be faced squarely, stand up and fight back with the microphone with a backbone (and CV-D)-the new Electro-Voice 676 dynamic cardioid!

Model 676 Satin Chrome or TV Grev. \$89.00 list; in Gold, \$94.50 list. Shown on Model 420 Oesk Stand, \$21.00 list. Model 674 identical except stud-mounted with On-Off switch, \$89,00 list. (Less normal trade discounts.)

ELECTRO-VOICE, INC., Dept. 682P 630 Cecil Street, Buchanan, Michigan 49107

