Hear Jupiter with Your Receiver POPULAR ^{AUGUST} 1964 ELECTRONICS

35 CENTS

CB Equipment Buyer's Guide

Build Family Message Center Simplified VHF Preamp X-Line Nite Light Hi-Fi Shutoff

SPECIAL: Microphones Which Ones & When

> 406 UPION ST 406 UPION ST 850W000 CITY CALIF 850W000 CITY CALIF



Learning Electronics is faster, easier, more interesting with

NEW ACHIEVEMENT KIT CUSTOM TRAINING KITS "BITE-SIZE" TEXTS

MAIL POSTAGE-FREE CARD

BY

PAID

OSTAGE WILL BE

NATIONAL RADIO INSTITUTE

3939 Wisconsin Avenue Washington, D.C. 20016

Vashington, D.C.

BUSINESS REPLY MAIL NO POSTAGE STAMP NECESSARY IF MAILED IN THE UNITED STATES

FIRST CLASS PERMIT NO. 20-R

Hear Jupiter with Your Receiver **POPULAR** AUGUST 1964 **ELECTRONICS**

35 CENTS

CB Equipment Buyer's Guide

Build Family Message Center Simplified VHF Preamp X-Line Nite Light Hi-Fi Shutoff

SPECIAL: Microphones Which Ones & When

> O74E3372ROI7 L DARKNELL JR 406 UPTON ST REDWOOD CITY CALI



Learning Electronics is faster, easier, more interesting with NEW ACHIEVEMENT KIT CUSTOM TRAINING KITS "BITE-SIZE" TEXTS

MAIL POSTAGE-FREE CARD

B

PAID

OSTAGE WILL BE

NATIONAL RADIO INSTITUTI

ashington, D.C.

BUSINESS REPLY MAIL NO POSTAGE STAMP NECESSARY IF MAILED IN THE UNITED STATES

FIRST CLASS PERMIT NO. 20-R 3939 Wisconsin Avenue Washington, D.C. 20016

10 WAYS TO TRAIN AT HOME

- TELEVISION-RADIO SERVICING Learn to fix black-and-white and color sets, AM-FM radios, stereo hi-fi, etc. A profitable field for part or full-time business of your own.
- 2 INDUSTRIAL AND MILITARY ELECTRONICS Learn Principles, Practices, Maintenance of Electronic equipment. Covers computers, servos, telemetry, multiplexing, other subjects.

3 COMPLETE COMMUNICATIONS A comprehensive program covering broadcasting, mobile, marine, aviation communications. Learn to operate, maintain transmitting equipment. Prepares for FCC License.

- 4 FCC LICENSE Prepares you quickly for First Class License exams. Every communications station must have licensed operators. Also valuable for Service Technicians.
- 5 MATH FOR ELECTRONICS A short course of carefully prepared texts going from basic arithmetic to graphs and electronic formulas. Quick, complete, low in cost.
- 6 BASIC ELECTRONICS Abbreviated 26-lesson course covering Automation-Electronics, TV-Radio language, components, principles. Ideal for salesmen, hobbyists, others.
- 7 ELECTRONICS FOR AUTOMATION For the man with a knowledge of basic Electronics who wants to learn process control, ultrasonics, telemetering and remote control, electro-mechanical measurement, other Automation subjects.
- AVIATION COMMUNICATIONS For the man who works or wants to work in and around planes. Covers direction finders, ranges, markers, loran, shoran, radar, landing system transmitters. Prepares for FCC License.
- **9** MARINE COMMUNICATIONS Learn to operate, repair transmitters, direction finders, depth indicators, radar, other Electronic equipment used on commercial and pleasure craft. A growing, profitable field. Prepares for FCC License.
- MOBILE COMMUNICATIONS Learn to install, operate, maintain mobile equipment and associated base stations, as used by police, fire departments, taxi companies, etc. Prepares for FCC License.

You must pass FCC exam on completion of any NRI communications course or your tuition payments are refunded in full.



NATIONAL RADIO INSTITUTE Washington, D.C. 20016 1-084

Please send me your catalog. I have checked the field(s) of most interest to me. (No salesman will call.) Please PRINT.

TV-Radio Servicing	Basic Electronics
Industrial Electronics	Electronics for Automation
Complete Communication	Aviation Communications
FCC License	Marine Communications
Math for Electronics	Mobile Communications
Name	Age
Address	
City	StateZip Code
ACCREDITED MEMBER NATION	IAL HOME STUDY COUNCIL




GET A FAST START WITH NRI'S ABSORBING, NEW ACHIEVEMENT KIT

Delivered to your dooreverything you need to make a significant start in the Electronics field of your choice! This new starter kit is an outstanding, logical way to introduce you to NRI training kits . . . an unparalleled example of the value of NRI home-study training. What's in it? Your first group of lesson texts; a rich vinyl desk folder to hold your study material; the industry's most complete Radio-TV Electronics dictionary; valuable reference texts; lesson answer sheets; pre-addressed envelopes; pencils; pen; engineer's ruler, and even postage. No other school has anything like it.



ELECTRONICS COMES ALIVE WITH CUSTOM TRAINING KITS

You get your hands on actual parts and use them to build, experiment, explore, discover. NRI pioneered and perfected the "home lab" technique of learning at home in spare time. Nothing is as effective as learning by doing. That's why NRI puts emphasis on equipment, and why it invites comparison with equipment offered by any other school. Begin now this exciting program of practical learning created by NRI's Research and Development Laboratories. It's the best way to understand fully the skills of the finest technicians-and make their techniques vour own.



"BITE-SIZE" LESSON TEXTS PROGRAM YOUR TRAINING AT HOME

Certainly, lesson texts are necessary. NRI's programmed texts are as simple, direct and well illustrated as 50 years of teaching experience can make them. They are carefully programmed with NRI training kits to make the things you read about come alive. You'll experience all the excitement of original discovery.

HOBEY? CAREER? PART-TIME EARNINGS? MAIL COUPON TO NRI

Whatever your reason for wanting to increase your knowledge of Electronics . . . whatever your education . . . there's an NRI instruction plan to fit your needs. Choose from three major training programs in Radio-TV Servicing, Industrial Electronics and Communications or select one of seven NRI courses in specialized subjects. Mail coupon for NRI catalog. Find out how you can train at home this exciting, rewarding way.

DISCOVER THE EXCITEMENT OF NRI ELECTRONICS TRAINING

Founded 50 years ago—in the days of wireless—NRI pioneered the "learn-bydoing" method of home-study. Today, NRI is the oldest, largest home-study Electronics school, offering the kind of instruction that makes learning exciting, fast. You build, test, experiment, explore. Whatever your interest, your need, your education, investigate the wide variety of NRI training plans ... find out about the NRI Achievement Kit. Check and mail the coupon now. No salesman will call. NATIONAL RADIO INSTITUTE, Washington, D.C. 20016.

50 YEARS OF LEADERSHIP IN ELECTRONICS TRAINING




10 WAYS TO TRAIN AT HOME

- TELEVISION-RADIO SERVICING Learn to fix black-and-white and color sets, AM-FM radios, stereo hi-fl, etc. A profitable field for part or full-time business of your own.
- 2 INDUSTRIAL AND MILITARY ELECTRONICS Learn Principles, Practices, Maintenance of Electronic equipment. Covers computers, servos, telemetry, multiplexing, other subjects.

3 COMPLETE COMMUNICATIONS A comprehensive program covering broadcasting, mobile, marine, aviation communications. Learn to operate, maintain transmitting equipment. Prepares for FCC License.

- FCC LICENSE Prepares you quickly for First Class License exams. Every communications station must have licensed operators. Also valuable for Service Technicians.
- 5 MATH FOR ELECTRONICS A short course of carefully prepared texts going from basic arithmetic to graphs and electronic formulas. Qulck, complete, low in cost.
- 6 BASIC ELECTRONICS Abbreviated 26-lesson course covering Automation-Electronics, TV-Radio language, components, principles. Ideal for salesmen, hobbyists, others.
- 7 ELECTRONICS FOR AUTOMATION For the man with a knowledge of basic Electronics who wants to learn process control, ultrasonics, telemetering and remote control, electro-mechanical measurement, other Automation subjects.
- 8 AVIATION COMMUNICATIONS For the man who works or wants to work in and around planes. Covers direction finders, ranges, markers, loran, shoran, radar, landing system transmitters. Prepares for FCC License.
- 9 MARINE COMMUNICATIONS Learn to operate, repair transmitters, direction finders, depth indicators, radar, other Electronic equipment used on commercial and pleasure craft. A growing, profitable field. Prepares for FCC License.
- MOBILE COMMUNICATIONS Learn to Install, operate, maintain mobile equipment and associated base stations, as used by police, fire departments, taxi companies, etc. Prepares for FCC License.

You must pass FCC exam on completion of any NRI communications course or your tuition payments are refunded in full.



Industrial Electronics	Electronics for Automation
Complete Communications	Viation Communications
FCC License	Marine Communications
Math for Electronics	Mobile Communications
Name	Age
Address	
CityS	tateZip Code
ACCREDITED MEMBER NATIONAL	L HOME STUDY COUNCIL



GET A FAST START WITH NRI'S ABSORBING, NEW ACHIEVEMENT KIT

Delivered to your dooreverything you need to make a significant start in the Electronics field of your choice! This new starter kit is an outstanding, logical way to introduce you to NRI training kits . . . an unparalleled example of the value of NRI home-study training. What's in it? Your first group of lesson texts; a rich vinvl desk folder to hold your study material; the industry's most complete Radio-TV Electronics dictionary; valuable reference texts; lesson answer sheets; pre-addressed envelopes; pencils; pen; engineer's ruler, and even postage. No other school has anything like it.



ELECTRONICS COMES ALIVE WITH CUSTOM TRAINING KITS

You get your hands on actual parts and use them to build, experiment, explore, discover. NRI pioneered and perfected the "home lab" technique of learning at home in spare time. Nothing is as effective as learning by doing. That's why NRI puts emphasis on equipment, and why it invites comparison with equipment offered by any other school. Begin now this exciting program of practical learning created by NRI's Research and Development Laboratories. It's the best way to understand fully the skills of the finest technicians-and make their techniques vour own.



"BITE-SIZE" LESSON TEXTS PROGRAM YOUR TRAINING AT HOME

Certainly, lesson texts are necessary. NRI's programmed texts are as simple, direct and well illustrated as 50 years of teaching experience can make them. They are carefully programmed with NRI training kits to make the things you read about come alive. You'll experience all the excitement of original discovery.

HOBEY? CAREER? PART-TIME EARNINGS? MAIL COUPON TO NRI

Whatever your reason for wanting to increase your knowledge of Electronics . . . whatever your education . . . there's an NRI instruction plan to fit your needs. Choose from three major training programs in Radio-TV Servicing, Industrial Electronics and Communications or select one of seven NRI courses in specialized subjects. Mail coupon for NRI catalog. Find out how you can train at home this exciting, rewarding way.

DISCOVER THE EXCITEMENT OF NRI ELECTRONICS TRAINING

Founded 50 years ago—in the days of wireless—NRI pioneered the "learn-bydoing" method of home-study. Today, NRI is the oldest, largest home-study Electronics school, offering the kind of instruction that makes learning exciting, fast. You build, test, experiment, explore. Whatever your interest, your need, your education, investigate the wide variety of NRI training plans . . . find out about the NRI Achievement Kit. Check and mail the coupon now. No salesman will call. NATIONAL RADIO INSTITUTE, Washington, D.C. 20016.

50 YEARS OF LEADERSHIP IN ELECTRONICS TRAINING

World of Poly-Comm

The

WORLD'S SMARTEST MAN

A POLY-COMM OWNER

He's got 15 "performance guaran eed" reasons why he traded up to Poly-Comm FOR CITIZENS BAND TRABSCEIVERS (1) Poly-Comm "N-4" (2) Poly-Tuner (3) Poly Comm "N-8" glus the most imitated 23 channel equipment on the market (3) Poly-Comm "Pro" (5 Poly-Comm Twenty-three 6) Poly-Comm Senior 23 FOR FM BUSINESS BAND SYSTEMS (7) Poly-Comm "B" (8) Poly-Comm "H" (9) Poly-Call (10) Poly-Boosters FOR AM/FTEUR BANDS (11) Poly-Comm "2" (12) Poly-Comm "6" FOR TRANSISTORIZED EQUIPMENT (13) Osborne 320 (14) 35borne 120 (155) Osborne Remote Mike. Need more reasons why you too, aboutd become a Poly-Comm owner?

Write for complete specifications or see your dealer.

CO



88 CLINFON ROAD . WEST CALDWELL, NEW JERSEY . 07007 . TEL: area 201) 228-2400

CIRCLE NO. 25 ON READER SERVICE PAGE

Seatter ----

ų

World of Poly-Comm

The

WORLD'S SMARTEST MAN

A POLY-COMM OWNER

He's got 13 "performance guaran eed" reasons why he traded up to Poly-Corrm FOR CITIZENS BAND TRABSCEIVERS (1): Poly-Corm "N-4" (2) Poly-Tuner (3) Poly-Comin "N-8" glus the most imitated 23 channel equipment on the market (3) Poly-Corm "Pro" (5: Poly-Corm Twenty-three 6) Poly-Corm Senior 23 FOR FM BUSINESS BAND SYSTEMS (7) Poly-Corm "8" (8) Poly-Corm "1+" (9) Poly-Call (10) Poly-Boosters FOR AM/FTEUR BANDS (11) Poly-Corm "2" (12) Poly-Corm "6" FOR TRANSISTORIZED EQUIPMENT (13) Osborne 320 (14) Saborne 120 (15) Osborne Remote Mike. Need more reasons why you too, aboutd become a Poly-Corm rowner?

Write for complete specifications or see your dealer.

60



88 CLINTON ROAD . WEST CALDWELL, NEW JERSEY . 07007 . TEL: area 2011 228 2400

CIRCLE NO. 25 ON READER SERVICE PAGE

Station ---

ų





POPULAR ELECTRONICS is Indexed in the Readers' Guide to Periodical Literature

This month's cover photo by Bruce Pendleton

ł

.

F

AUGUST, 1964

NUMBER 2

Special Citizens Band Feature

CB	Buyer's Guide	59
	1963-64: What Happened?	61
	Microphones and Speech Accessories	63
	Specifications: 1964-65 CB Transceivers	64
	Selective Calling Systems	73
	Test Equipment	74
	Antennas-Base and Mobile	7/
	Ignition Noise Elimination	75
	Unique Accessories	75
	endee recessories	/5

Construction Projects

Hi-Fi Interlock	49
ama Lishian 000	55
X-Line Nite Light L. F. Hudson	
Family Message Center	79
Hi! Volts, That Is	82
	82
Zener Receiver Muter	

Amateur, CB, and SWL

The 6-Meter 7 and 2 PreampJoseph Tartas, W2YKT	53
Short-Wave Report: Blackballing Iron Curtain Countries-	00
Right or Wrong?	83
English-Language Newscasts to North America	84
Across the Ham Bands: A Quick Look at the	0.
Heathkit SB-300 Receiver Herb S. Brier, W9EGQ	85
1964 CB Jamboree Calendar	90
Latest DX Country Awards Presented	102
	102

Electronic Features and New Developments

DX'ing Jupiter Scott Gibson	41
Battle of the Bulbs	44
Microphones	46
Electronics Primer	52
Transistor Topicslou Garner	76

Departments

Letters from Our Readers	6
Reader Service Page	15
Breakthroughs	16
Tips and Techniques	20
New Products	24
Operation Assist	30
POP'tronics Bookshelf	36

Copyright C 1964 by ZIFF-DAVIS PUBLISHING COMPANY. All rights reserved.





POPULAR ELECTRONICS is Indexed in the Readers' Guide to Periodical Literature

This month's cover photo by Bruce Pendleton

ł

.

ø

AUGUST, 1964

NUMBER 2

Special Citizens Band Feature

CB	Buyer's Guide	-59
	1963-64: What Happened?	61
	Microphones and Speech Accessories	63
	Specifications: 1964-65 CB Transceivers	64
	Selective Calling Systems	73
	Test Equipment	74
	Antennas-Base and Mobile	74
	Ignition Noise Elimination	75
	Unique Accessories	75
		/ 5

Construction Projects

Hi-Fi Interlock	49
	55
X-Line Nite Light	
Family Message Center	79
Hi! Volts, That Is	22
	82
Zapar Dasilian Mula	
Zener Receiver Muter	88

Amateur, CB, and SWL

The 6-Meter 7 and 2 PreampJoseph Tartas, W2YKT	53
Short-Wave Report: Blackballing Iron Curtain Countries-	00
Right or Wrong?	83
English-Language Newscasts to North America	84
Across the Ham Bands: A Quick Look at the	0.
Heathkit SB-300 Receiver Herb S. Brier, W9EGQ	85
1964 CB Jamboree Calendar	90
Latest DX Country Awards Presented	102
	102

Electronic Features and New Developments

DX'ing Jupiter Scott Gibson	41
Battle of the Bulbs	44
Microphones	46
Electronics Primer	52
Transistor Topicslou Garner	76

Departments

Letters from Our Readers	6
Reader Service Page	15
Breakthroughs	16
Tips and Techniques	20
New Products	24
Operation Assist	30
POP'tronics Bookshelf	36

Copyright C 1964 by ZIFF-DAVIS PUBLISHING COMPANY. All rights reserved.

1958...the RCA Radio-Phone Series 1959...the RCA Mark VII 1963...the RCA Mark VIII

and now 1964... THE NEW RCA MARK NINE the latest and greatest RCA CB radio of them all



RCA, a pioneer in the development of citizens' band radio, has been providing quality equipment since the inception of the Class D Citizens' Radio Service in 1958. Now, these years of experience culminate in the great new RCA Mark Nine.

9 fixed crystal-controlled TRANSMIT/RECEIVE channels, separately controlled

- All-channel continuously tunable receiver
- Illuminated meter and working channel indicator
- Push-to-talk ceramic mike with coiled cord



*Optional User Price



CIRCLE NO. 27 ON READER SERVICE PAGE

NEW! Combination "S" Meter and Relative RF Output Meter

"S" Meter indicates the relative strength of incoming signal in "S" units. RF Output Meter (EO) indicates relative strength of the signal being transmitted.

NEW! Spotting Switch

Permits precise manual tuning of receiver without use of receiver crystals. Receiver can be tuned (or "spotted") quickly to any incoming channel. This means, when you buy crystals for extra channels, you can (if you wish) omit the RECEIVE crystals and buy only TRANSMIT crystals.

NEW! External Speaker Jack

Lets you connect an external speaker to the set, so incoming calls can be heard in remote locations.

Get all the Facts Before You Buy. Mail Coupon Today. Paste on 4¢ Post-Card

RCA ELECTRONIC COMPONENTS AND DEVICES Commercial Engineering Dept. H123W 415 South Fifth Street, Harrison, N. J.

Please send more information on the RCA Mark Nine CB Radiophone

Name		
Address		
City	Zone	State

1958...the RCA Radio-Phone Series 1959...the RCA Mark VII 1963...the RCA Mark VIII

and now 1964... THE NEW RCA MARK NINE the latest and greatest RCA CB radio of them all



RCA, a pioneer in the development of citizens' band radio, has been providing quality equipment since the inception of the Class D Citizens' Radio Service in 1958. Now, these years of experience culminate in the great new RCA Mark Nine.

9 fixed crystal-controlled TRANSMIT/RECEIVE channels, separately controlled

- All-channel continuously tunable receiver
- Illuminated meter and working channel indicator
- Push-to-talk ceramic mike with coiled cord





*Optional User Price

The Most Trusted Name in Electronics

CIRCLE NO. 27 ON READER SERVICE PAGE

NEW! Combination "S" Meter and Relative RF Output Meter

"S" Meter indicates the relative strength of incoming signal in "S" units. RF Output Meter (EO) indicates relative strength of the signal being transmitted.

NEW! Spotting Switch

Permits precise manual tuning of receiver without use of receiver crystals. Receiver can be tuned (or "spotted") quickly to any incoming channel. This means, when you buy crystals for extra channels, you can (if you wish) omit the RECEIVE crystals and buy only TRANSMIT crystals.

NEW! External Speaker Jack

Lets you connect an external speaker to the set, so incoming calls can be heard in remote locations.

Get all the Facts Before You Buy. Mail Coupon Today. Paste on 4¢ Post-Card

RCA ELECTRONIC COMPONENTS AND DEVICES Commercial Engineering Dept. H123W 415 South Fifth Street, Harrison, N. J.

Please send more information on the RCA Mark Nine CB Radiophone

Name		
Address		
City	Zone	State

You're <u>always</u> 10-8 with the famous

Regardless of weather and atmospheric conditions, you're always 10-8 with a Hy-Gain CLR2. Hy-Gain's unique technique of fully grounding the entire antenna results in the CLR2 cutting out annoying

atmospheric noise and interference...even under the most severe weather conditions. Couple this noise and static-free performance with the stronger signal attainable from the CLR2's % wavelength full signalcapture aperture radiator that concentrates the signal along the horizon and you're reading 'em loud and clear while others are forced off the air. The rugged construction of the CLR2 is also important during periods of violent weather...full circumference compression clamps provide an unshakahle, vise-like joint between each length of taper-swaged seamless aluminum tubing used in the radiator and radials. The heavy gauge machine formed double-grip mast bracket gives unwavering support to the antenna. The solid state matcher and unique recessed feedpoint insure an uninterrupted flow of electrical energy.
If being on the air with a clear, strong signal in all weather is vitally



important to you...or, if you just want the assurance you're using the finest omni-directional vertical antenna for Citizens Band...you'll want Hy-Gain's CLR2. **\$29.95** CB Net

Get yours today from your favorite Hy-Gain Distributor. Ask for your free copy of Hy-Gain's 16-page catalog picturing and describing the finest and most complete line of antennas and accessories available for Citizens Band.

HY-GAIN ANTENNA PRODUCTS CORP. 8497 N. E. Highway 6, Lincoln, Nebraska

CIRCLE NO. 40 ON READER SERVICE PAGE

POPULAR ELECTRONICS

World's Largest-Selling Electronics Magazine

PHILLIP T. HEFFERNAN Publisher OLIVER P. FERRELL Editor W. STEVE BACON, W2CJR Monaging Editor BYRON G. WELS, K2AVB Feature Editor JAMES A. ROTH Art Editor MARGARET MAGNA Associate Editor ANDRE DUZANT Technical Hlustrotor NINA CHIRKO Editorial Assistant PATTI MORGAN Editorial Assistant

H. S. BRIER, W9EGQ Amateur Radio Editor M. P. SPINELLO, KHC2060 CB Editor L. E. GARNER, JR. Semiconductor Editor H. BENNETT, W2PMA Short-Wave Editor STANLEY LEINWOLL Radia Propagation Editor

LAWRENCE SPORN Advertising Sales Manager WILLIAM G. McROY Advertising Manager ARDYS C. MORAN Advertising Service Manager

ZIFF-DAVIS PUBLISHING COMPANY Editorial and Executive Offices (212 ORegon 9-7200) One Park Avenue, New York, New York 10016

William B. Ziff, Chairman af the Board (1946-1953) William Ziff, President W. Bradford Briggs, Executive Vice President Hershel B. Sarbin, Vice President and General Manager

Philip Sine, Treasurer Walter S. Mills, Jr., Circulation Director Stanley R. Greenfield, Vice President Phillip T. Heffernan, Vice President

Midwestern and Circulation Office (312 WAbash 2-4911) 434 South Wabash Avenue, Chicago, Illinois 60605 Midwestern Advertising Manager, JAMES WEAKLEY

Western Office (213 CRestview 4-0265) 9025 Wilshire Boulevard, Beverly Hills, California 90211 Western Advertising Manager, BUD DEAN

Foreign Advertising Representative D. A. Goodall Ltd., London, England



Member Audit Bureau of Circulations

POPULAR ELECTRONICS is published monthly by Ziff-Davis Publishing Company at 434 South Wabash Avenue. Chicago. Illinois 60605. August. 1964. Volume 21, Number 2. (Ziff-Davis also publishes Popular Boating, Car and Driver, Flying. Modern Bride. Amazing, and Fantastic.) Subscription Rates: One year United States and possessions. \$4.00; Canada and Pan American Union Countries. \$4.50. all other foreign countries, \$5.00. Second Class postage paid at Chicago. Illinois, and at additional maling offices, Authorized as second class mail by the Post Office Department, Ottawa, Canada, and for payment of postage in cash.

PAYMENT MAY ALSO BE REMITTED in the following foreign currencies for a one-year subscription: Australian pounds (2/6/10): Belgian francs (260): Danish kroner (36): English pounds (1/17/6): French francs (26): Dutch guiders (19): Indian rupees (26): Italian lire (3300): Japanese yen (1750): Norwegian kroner (38): Philippine pesos (21): South African rands (3.80); Swedish kronor (28); Swiss francs (23); or West German marks (21).

SUBSCRIPTION SERVICE: All subscription correspondence should be addressed to POPULAE ELECTRONICS. Circulation Department, 434 South Wabash Avenue. Chicago. Illinois 60005. Please allow at least six weeks for change of address. Include your old address as well as new—enclosible an address label from a recent losue. EDITORIAL CONTRIBUTIONS must be accompanied by return postage and will be handled with reasonable care; however,

You're <u>always</u> 10-8 with the famous

Regardless of weather and atmospheric conditions, you're always 10-8 with a Hy-Gain CLR2. Hy-Gain's unique technique of fully grounding the entire antenna results in the CLR2 cutting out annoying

atmospheric noise and interference...even under the most severe weather conditions. Couple this noise and static-free performance with the stronger signal attainable from the CLR2's % wavelength full signalcapture aperture radiator that concentrates the signal along the horizon and you're reading 'em loud and clear while others are forced off the air. The rugged construction of the CLR2 is also important during periods of violent weather...full circumference compression clamps provide an unshakahle, vise-like joint between each length of taper-swaged seamless aluminum tubing used in the radiator and radials. The heavy gauge machine formed double-grip mast bracket gives unwavering support to the antenna. The solid state matcher and unique recessed feedpoint insure an uninterrupted flow of electrical energy.
If being on the air with a clear, strong signal in all weather is vitally



important to you...or, if you just want the assurance you're using the finest omni-directional vertical antenna for Citizens Band...you'll want Hy-Gain's CLR2. **\$29.95** CB Net

Get yours today from your favorite Hy-Gain Distributor. Ask for your free copy of Hy-Gain's 16-page catalog picturing and describing the finest and most complete line of antennas and accessories available for Citizens Band.

HY-GAIN ANTENNA PRODUCTS CORP. 8497 N. E. Highway 6, Lincoln, Nebraska

CIRCLE NO. 40 ON READER SERVICE PAGE

POPULAR ELECTRONICS

World's Largest-Selling Electronics Magazine

PHILLIP T. HEFFERNAN Publisher OLIVER P. FERRELL Editor W. STEVE BACON, W2CJR Monaging Editor BYRON G. WELS, K2AVB Feature Editor JAMES A. ROTH Art Editor MARGARET MAGNA Associate Editor ANDRE DUZANT Technical Hlustrator NINA CHIRKO Editorial Assistant PATTI MORGAN Editorial Assistant

H. S. BRIER, W9EGQ Amateur Radio Editor M. P. SPINELLO, KHC2060 CB Editor L. E. GARNER, JR. Semiconductor Editor H. BENNETT, W2PNA Short-Wave Editor STANLEY LEINWOLL Radia Propagation Editor

LAWRENCE SPORN Advertising Sales Manager WILLIAM G. McROY Advertising Manager ARDYS C. MORAN Advertising Service Manager

ZIFF-DAVIS PUBLISHING COMPANY Editorial and Executive Offices (212 ORegon 9-7200) One Park Avenue, New York, New York 10016

William B. Ziff, Chairman of the Board (1946-1953) William Ziff, President W. Bradford Briggs, Executive Vice President Hershel B. Sorbin, Vice President and General Manager Philip Sine, Treasurer

Walter S. Mills, Jr., Circulation Director Stanley R. Greenfield, Vice President Phillip T. Heffernan, Vice President

Midwestern and Circulation Office (312 WAbash 2-4911) 434 South Wabash Avenue, Chicago, Illinois 60605 Midwestern Advertising Manager, JAMES WEAKLEY

Western Office (213 CRestview 4-0265) 9025 Wilshire Boulevard, Beverly Hills, California 90211 Western Advertising Manager, BUD DEAN

Foreign Advertising Representative D. A. Goodall Ltd., London, England



Member Audit Bureau of Circulations

POPULAR ELECTRONICS is published monthly by Ziff-Davis Publishing Company at 434 South Wabash Avenue. Chicago. Illinois 60605. August. 1964. Volume 21, Number 2. (Ziff-Davis also publishes Popular Boating, Car and Driver, Flying. Modern Bride. Amazing, and Fantastic.) Subscription Rates: One year United States and possessions. \$4.00; Canada and Pan American Union Countries, \$4.50. all other foreign countries, \$5.00. Second Class postage paid at Chicago. Illinois, and at additional maling offices, Authorized as second class mail by the Post Office Department, Ottawa, Canada, and for payment of postage in cash.

PAYMENT MAY ALSO BE REMITTED in the following foreign currencies for a one-year subscription: Australian pounds (2/6/10): Belgian francs (260): Danish kroner (36): English pounds (1/17/6): French francs (26): Dutch guiders (19): Indian rupees (26): Italian lire (3300): Japanese yen (1750): Norwegian kroner (38): Philippine pesos (21): South African rands (3.80); Swedish kronor (28); Swiss francs (23); or West German marks (21).

SUBSCRIPTION SERVICE: All subscription correspondence should be addressed to POPULAE ELECTRONICS. Circulation Department, 434 South Wabash Avenue, Chicago, Illinois 60005. Please allow at least six weeks for change of address. Include your old address as well as new-enclosing if possible an address label from a recent issue. EDITORIAL CONTRIBUTIONS must be accompanied by return postage and will be handled with reasonable care; however, Men 17-55 JOB OPPORTUNITIES! EXCITEMENT! MONEY!

All this can be Yours as a trained

Electronics

OVER 6,000 FIRMS HAVE EMPLOYED Devry Tech graduates!

Thousands of companies in the United States and Canada whe have employed DeVry Tech men prove two most important facts: (1) Electronics is one of the biggest, fastest growing opportunity fields of our time; and (2) DeVry Tech graduates are "WANTED" MEN.

Whether DeVry Tech prepares you in spare time at home or in its modern Chicago or Toronto Laboratorles, your training is designed to get you ready to meet the exacting standards of industry. You get practical training that not only helps to fit you for a job or a service shop of your own — but also gives you a foundation for a career that can be profitable the rest of your life.

You work over 300 learn-by-doing experiments at home, using DeVry Tech's exclusive Electro-Lab method. You build and KEEP valuable equipment. With another DeVry Tech exclusive, you have the benefit of training movies that you can show over and over again until basic points are crystal clear. Special texts guide you every step of the way as well.

HOW DEVRY TECH CAN "BLUEPRINT" YOUR CAREER!

DeVry's faculty not only know how to teach Electronics, but they also understand men. They most likely know the type of problems you face. From this staff you get help, advice and understanding. It is this "human" side of DeVry's program that has caused many of our graduates to say: "DeVry Tech not only trains you for a job, they actually help you blueprint a profitable future!"

NO ADVANCED EDUCATION NEEDED!

Why don't you write for FREE FACTS today? Learn how you TOO can be a member of the great fraternity of DeVry Tech graduates across the continent \ldots men who were properly trained, encouraged, appreciated and understood! SEND IN COUPON NOW!

EFFECTIVE EMPLOYMENT SERVICE

DeVry Tech's effective Employment Service is available to all graduates without additional cost.

2 FREE BOOKLETS! Send Coupon Today!

"One of North America's Foremost Electronics Training Centers"

DEVRY TECHNICAL

Accredited Member of National Home Study Council

CHICAGO . TORONTO

August, 1964

Let DeVry help you to prepare and b ueprint a Solid Career in th s fast-G-owing Field!



TELEVISION







MICRO-WAVES

RADAR

BROADCASTING

DeVRY TECHNICAL INSTITUTE 4141 Belmont Ave., Chicago, III. 60641, Dept. PE-8-U

Please give me your two free booklets, "Packet Gulde to Real Earnings" and "Electronics in Space Travel"; also include details on how to prepare for a career in Electronics. I am interested in the following opportunity fields (check one or more):

Space & Missile Electronics Television and Radio Microwaves Radar Automation Electronics	Communications Computers Broadcasting Incustrial Electronics Electronic Control
Name	Age
Address	Apt.

	· · · · · · · · · · · · · · · · · · ·	ì
City.	ZoneState	
Check bere if you are	under 16 years of alle	

Canadian residents: Write DeVry Tech of Canada, Ltd. 2075-A 970 Lawrence Avenue West, Toronto 19, Ontario Men 17-55 JOB OPPORTUNITIES! FXCITEMENT! MONEY!

All this can he Yours as a trained

Electronics TECHNICIAN

OVER 6,000 FIRMS HAVE EMPLOYED

DeVRY TECH GRADUATES! Thousands of companies in the United States and Canada whe have employed DeVry Tech men prove two most important facts: (1) Electronics is one of the biggest, fastest growing opportunity fields of our time; and (2) DeVry Tech graduates are "WANTED" MEN.

Whether DeVry Tech prepares you in spare time at home or in its modern Chicago or Toronto Laboratories, your training is designed to get you ready to meet the exacting standards of industry. You get practical training that not only helps to fit you for a job or a service shop of your own - but also gives you a foundation for a career that can be profitable the rest of your life.

You work over 300 learn-by-doing experiments at home, using DeVry Tech's exclusive Electro-Lab method. You build and KEEP valuable equipment. With another DeVry Tech exclusive, you have the benefit of training movies that you can show over and over again until basic points are crystal clear. Special texts guide you every step of the way as well.

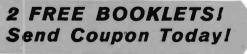
HOW DEVRY TECH CAN "BLUEPRINT" YOUR CAREER!

DeVry's faculty not only know how to teach Electronics, but they also understand men. They most likely know the type of problems you face. From this staff you get help, advice and understanding. It is this "human" side of DeVry's program that has caused many of our graduates to say: "DeVry Tech not only trains you for a job, they actually help you blueprint a profitable future !"

NO ADVANCED EDUCATION NEEDED! Why don't you write for FREE FACTS today? Learn how you TOD can be a member of the great fraternity of DeVry Tech graduates across the continent... men who were properly trained, encouraged, appreciated and understood! SEND IN COUPON NOW!

EFFECTIVE EMPLOYMENT SERVICE

DeVry Tech's effective Employment Service is available to all graduates without additional cost.



f North America's Foremost Electronics Training Centers"

DEVRY TECHNICAL INSTITUTE

Accredited Member of National Home Study Council

CHICAGO . TORONTO

Let DeVry help you to prepare and b ueprint a Solid Career in this fast-G-owing Field!



TELEVISION





MICRO-WAVES

PADAD

BROADCASTI

DeVRY TECHNICAL INSTITUTE 4141 Belmont Ave., Chicago, Ill. 60641, Dept. PE-8-U

Please give me your two free booklets, "Packet Guide to Real Earn-ings" and "Electronics in Space Travel"; also include details on how to prepare for a career in Electronics. I am interested in the following opportunity fields (check one or more):

Space & Missile Electronics Television and Radio Microwaves Radar Automation Electronics	Communications Computers Broadcasting Industrial Electronics Electronic Control
Name	Age
Address	Apt

		-
City	ZoneState	_
Chack bara if you are	under 16 years of ane	

Canadian residents: Write DeVry Tech of Canada, Ltd. 2075.4 970 Lawrence Avenue West, Toronto 19, Ontario

SOLDERING TIPS FOR HI-FI KIT BUILDERS



Wires or leads will then become hot enough to melt the solder and it will flow into the joint. Never apply heat directly to the solder.



USE PROFESSIONAL EQUIPMENT

Virtually all radio and TV servicemen use Weller Dual Heat Soldering Guns. A Weller Expert Soldering Kit includes everything you need for strong, noise-free connections.

A Weller Dual Heat Gun is indispensable in electronic soldering. Heat and spotlight come on instantly when trigger is pulled. 2 trigger positions let you switch instantly to low 100-watt or high 140-watt heat. Low heat prevents damage to components and prolongs tip life. High heat is ready when you need it.

Kit includes gun in plastic utility case, 3 tips, tip wrench, flux brush, soldering aid and solder. Model 8200PK \$8.95. Weller Electric Corp., Easton, Pa.





Address correspondence for this department to: Letters Editor, Popular Electronics One Park Avenue, New York, N. Y. 10016

"Relic Radio" Draws Comments

■ Many thanks for "Restoreth Thy Relic Radio" (May, 1964). I was unable to find tubes for my old Philco Model 20 until I tried the sources mentioned in the article. The radio now works very well, has good tone quality, and plenty of volume.

ALFRED C. PETERSEN Springfield, Mass.

■ "Restoreth Thy Relic Radio" (May, 1964) was of considerable interest to me, and a refreshing change from articles strictly on new developments. Incidentally, most of the radios of the 20's made no attempt at decoupling the B-plus lines to the various stages, relying entirely on the battery to perform the task of r.f. and a.f. bypassing and filtering. In some cases it might be advisable to add 20-µf., 250-volt electrolytic capacitors between the high-voltage tags of the power supply and ground to overcome this problem. Another tip is to reduce filament voltage by about 10 per cent from rated value; this will result in longer tube life with little loss in performance.

DONALD RATHKE East St. Louis, III.

Ignitions: Kettering, De Dion, or Benz?

■ I would like to compliment you on the excellent article, "Transistor Ignition," in the June, 1964, issue. It contains the most useful information on the subject I have been able to find to date. Incidentally, though, it is erroneous to refer to the conventional ignition system as the Kettering system. De Dion of France used an identical system prior to 1900, and Karl Benz employed points, condenser, vibrating ignition coil and a spark plug on the first practical gasoline horseless vehicle in 1885. Also, the Edison Company was selling ignition coils to the trade prior to 1900.

LLOYD D. GANO Menlo Park, Calif.

Wrong Converter, Right Directions

Concerning "Tuning Up on the New 460-Mc. Police Frequencies" (May, 1964), the converter shown in the photos is the Blonder-Tongue BTU-2S, while the schematic and text refer to the BTC-99. Those purchasing the converter shown will not be able to make the changes described.

EDWARD F. BIVENOUR Philadelphia, Pa.

Right and wrong, Ed. It's true that the converter in the pictures is the BTU-2S, but it can be converted in exactly the same manner as that described for the BTC-99. The hig problem is that Blonder-Tongue has

SOLDERING TIPS FOR HI-FI KIT BUILDERS



Wires or leads will then become hot enough to melt the solder and it will flow into the joint. Never apply heat directly to the solder.



USE PROFESSIONAL EQUIPMENT

Virtually all radio and TV servicemen use Weller Dual Heat Soldering Guns. A Weller Expert Soldering Kit includes everything you need for strong, noise-free connections.

A Weller Dual Heat Gun is indispensable in electronic soldering. Heat and spotlight come on instantly when trigger is pulled. 2 trigger positions let you switch instantly to low 100-watt or high 140-watt heat. Low heat prevents damage to components and prolongs tip life. High heat is ready when you need it.

Kit includes gun in plastic utility case, 3 tips, tip wrench, flux brush, soldering aid and solder. Model 8200PK \$8.95. Weller Electric Corp., Easton, Pa.





Address correspondence for this department to: Letters Editor, Popular Electronics One Park Avenue, New York, N. Y. 10016

"Relic Radio" Draws Comments

■ Many thanks for "Restoreth Thy Relic Radio" (May, 1964). I was unable to find tubes for my old Philco Model 20 until I tried the sources mentioned in the article. The radio now works very well, has good tone quality, and plenty of volume.

ALFRED C. PETERSEN Springfield, Mass.

■ "Restoreth Thy Relic Radio" (May, 1964) was of considerable interest to me, and a refreshing change from articles strictly on new developments. Incidentally, most of the radios of the 20's made no attempt at decoupling the B-plus lines to the various stages, relying entirely on the battery to perform the task of r.f. and a.f. bypassing and filtering. In some cases it might be advisable to add 20-µf., 250-volt electrolytic capacitors between the high-voltage tags of the power supply and ground to overcome this problem. Another tip is to reduce filament voltage by about 10 per cent from rated value; this will result in longer tube life with little loss in performance.

DONALD RATHKE East St. Louis, III.

Ignitions: Kettering, De Dion, or Benz?

■ I would like to compliment you on the excellent article, "Transistor lgrition," in the June, 1964, issue. It contains the most useful information on the subject I have been able to find to date. Incidentally, though, it is erroneous to refer to the conventional ignition system as the Kettering system. De Dion of France used an identical system prior to 1900, and Karl Benz employed points, condenser, vibrating ignition coil and a spark plug on the first practical gasoline horseless vehicle in 1885. Also, the Edison Company was selling ignition coils to the trade prior to 1900.

LLOYD D. GANO Menlo Park, Calif.


Wrong Converter, Right Directions

Concerning "Tuning Up on the New 460-Mc. Police Frequencies" (May, 1964), the converter shown in the photos is the Blonder-Tongue BTU-2S, while the schematic and text refer to the BTC-99. Those purchasing the converter shown will not be able to make the changes described.

EDWARD F. BIVENOUR Philadelphia, Pa.

Right and wrong, Ed. It's true that the converter in the pictures is the BTU-2S, but it can be converted in exactly the same manner as that described for the BTC-99. The hig problem is that Blonder-Tongue has

THE BIG Regency RANGE GAIN TRANSCEIVER IS BETTER THAN EVER



NEW Chrome Front Panel—meter escutcheon—control knobs Metering Scale Squelch Circuitry

Now the best transceiver is even better. The new Regency "Range Gain" with its exclusive Double Side Band Reduced Carrier Transmitter gives you all the power you need for horizon-line operating range PLUS metered control so you do not exceed the FCC limit, Plus you get new clarity in reception . . . pulls in even more distant signals than ever, 23 crystal-controlled channels—transmit and receive included. The word is out. Ask your friends about the "Big R." There is nothing on the market to match it, and the price is right. See your Regency dealer now.

12 MONTHS-1 FULL YEAR-WARRANTY ON UNIT AND CRYSTALS

INTRODUCING NEW REGENCY ROMPER TRANSCEIVER, USES ONLY ONE CRYSTAL PER CHANNEL TO TRANSMIT AND RECEIVE



Here's where big savings are yours. Now with the Regency Romper, one crystal coes the job of two—it both transmits and receives—recucing your crystal cost by one-half. No coil tuning is required—just plug in the crystals. Switch provides for variable tuned reception of all 23 channels or crystal-controlled operation.

FOR COMPLETE TECHNICAL INFORMATION WRITE:



7906 Pendleton Pike

Indianapolis, Indiana 46226

THE BIG Regency RANGE GAIN TRANSCEIVER IS BETTER THAN EVER



NEW Chrome Front Panel-meter escutcheon-control knobs Metering Scale Squelch Circuitry

Now the best transceiver is even better. The new Regency "Range Gain" with its exclusive Double Side Band Reduced Carrier Transmitter gives you all the power you need for horizon-line operating range PLUS metered control so you do not exceed the FCC limit. Plus you get new clarity in reception . . . pulls in even more distant signals than ever. 23 crystal-controlled channels—transmit and receive included. The word is out. Ask your friends about the "Big R." There is nothing on the market to match it, and the price is right. See your Regency dealer now.



INTRODUCING NEW REGENCY ROMPER TRANSCEIVER, USES ONLY ONE CRYSTAL PER CHANNEL TO TRANSMIT AND RECEIVE



Here's where big sayings are yours. Now with the Regency Romper, one crystal roes the job of two—it both transmits and receives—reliating your crystal cost by one-half. No coil tuning is required—just plug in the crystals. Switch provides fir variable tuned reception of all 23 channels or crystal-controlled operation.

FOR COMPLETE TECHNICAL INFORMATION WRITER

egency Electronics, Inc

7906 Pendleton Pike • Indianapolis, Indiana 46226

NOW! SUBSCRIBE TO THE NEW PHOTOFACT[®] <u>SPECIALIZED</u> <u>SERVICE DATA SERIES!</u>

PHOTOFACT—the world's finest service data—is now available in handy series volumes covering the following specialized servicing areas: *Transistor Radios*, *Auto Radios*, *Tape Recorders*, and *CB Radios*. Volumes in each series include a wealth of complete, authoritative, *current* PHOTOFACT service data: Standard Notation Schematics®, *CircuiTrace®*, chassis photos, replacement parts lists, alignment instructions—everything you need for time-saving, profitable repair work!



Transistor Radio Series

Twelve to fifteen volumes issued each year-keeps you up-to-date on Transistor Radio models. Each volume covers 40-50 popular late models. Regular price per volume, \$2.95—only \$2.65 each when purchased on a yearly subscription—you save 30¢ per volume!



Auto Radio Series

Issued six to eight times yearly—gives you timely PHOTOFACT service data on current Auto Radio output. Each volume covers 40-60 popular late models. Regular price per volume, \$2.95—only \$2.65 each when purchased on a yearly subscription—you save 30¢ per volume!



CB Radio Series

Two to three volumes issued yearly complete PHOTOFACT coverage of all popular CB Radio models as released. Regular price per volume, \$2.95—only \$2.65 each when purchased on a yearly subscription—you save 30t per volume!



Tape Recorder Series

Two volumes issued yearly, to bring you complete PHOTOFACT coverage of all important, late model Tape Recorders Regular price per volume, \$4.95—only \$4.65 each when purchased on a yearly subscription—you save 30¢ per volume!

SEND COUPON FOR FULL DETAILS!

HOWARD W. SAMS & CO 4300 W. 62nd St., Indianap		
Send me full information o saving subscription offer for Specialized Service Data	or the PHOTO	FACT
 Transistor Radio Series CB Radio Series. My Distributor is: 	To	uto Radio Series ope Recorder Series
Name		
Address		
City	Zone	State
CIRCLE NO. 28 ON R	EADER SE	RVICE PAGE

Letters

(Continued from page 6)

just redesigned their line AGAIN, complete with new numbers. Bowever, the two models mentioned above are still available from various sources.

Hi-Fi Panic Alarm

■ I was very intrigued by the "Panic Alarm" (May, 1964) and built a concealed model into my desk. A 25-watt desk lamp, used in place of a built-in lamp, plugs into a socket in the unit, and the push button



is mounted at the front of the desk. The output is fed to a stereo hi-fi system. Needless to say, the noise that results from pushing the button is enough to make the victim leave the room!

KEITH MOE, K7VRS Phoenix, Ariz.

Remind us not to visit your office, Keith!

Shotgun Sound Snooper

■ I read with interest "Build the Shotgun Sound Snooper" (June, 1964) as it brought back memories of my trying to build one several years ago. The tubular mike was developed in 1937 at the Bell Telephone Laboratories, and originally consisted of 50 tubes ¾" in diameter. Tube length varied from 3 to 150 cm. in equal increments of 3 cm. For those readers who would like to do more research, a paper by the inventors, W. P. Mason and R. N. Marshall, appears in the January, 1939, issue of the Journal of the Acoustical Society of America.

THOMAS A. BERSON, K1EQT/WA2ASJ Boston, Mass.

Your article has me fairly flipping in anticipation of building my own tubular microphone, but in my neighborhood there just ain't no such "annie-mule" as %"-o.d. aluminum tubing. Where can I obtain some and at what price?

George J. PAQUETTE Bay City, Mich.

We were surprised and gratified by the interest shown by P.E. readers in the "Shotgun Sound Snooper." One source of 36"-o.d. aluminum tubing recommended by the author is J.R.S. Distributors, Inc., 646 W. Market St., York, Pa. Write them for prices and information. Other types of tubing, as long as they are not soundabsorbent, can also be used.

CQ Channel 1?

■ A recent letter ("Letters From Our Readers," March, 1964) reminded me of interesting times I have had on "channel 1." My Stromberg-Carlson TV set made around 1948 had continuous tuning from channel 1 through 13, rather than today's "slot" tuning. I used the set in my shack for receiving six meters

NOW! SUBSCRIBE TO THE NEW PHOTOFACT[®] <u>SPECIALIZED</u> <u>SERVICE DATA SERIES!</u>

PHOTOFACT—the world's finest service data—is now available in handy series volumes covering the following specialized servicing areas: Transistor Radios, Auto Radios, Tape Recorders, and CB Radios. Volumes in each series include a wealth of complete, authoritative, current PHOTOFACT service data: Standard Notation Schematics®, CircuiTrace®, chassis photos, replacement parts lists, alignment instructions—everything you need for time-saving, profitable repair work!



Transistor Radio Series

Twelve to fifteen volumes issued each year—keeps you up-to-date on Transistor Radio models. Each volume covers 40-50 popular late models. Regular price per volume, \$2.95—only \$2.65 each when purchased on a yearly subscription—you save 30¢ per volume!



Auto Radio Series

Issued six to eight times yearly—gives you timely PHOTOFACT service data on current Auto Radio output. Each volume covers 40-60 popular late models. Regular price per volume, \$2.95—only \$2.65 each when purchased on a yearly subscription—you save 30¢ per volume!



CB Radio Series

Two to three volumes issued yearly complete PHOTOFACT coverage of all popular CB Radio models as released. Regular price per volume, \$2.95—only \$2.65 each when purchased on a yearly subscription—you save 30t per volume!



Tape Recorder Series

Two volumes issued yearly, to bring you complete PHOTOFACT coverage of all important, late model Tape Recorders Regular price per volume, \$4.95—only \$4.65 each when purchased on a yearly subscription—you save 30¢ per volume!

SEND COUPON FOR FULL DETAILS!

HOWARD W. SAMS & CO 4300 W. 62nd St., Indianap	, INC., Dept. PEF-8 olis, Indiana 46206				
Send me full information on your money- saving subscription offer for the PHOTOFACT Specialized Service Data Series checked below:					
Transistor Radio Series	Auto Radio Series				
CB Radio Series.	Tope Recorder Series				
My Distributor is:					
Name					
Address					
City	Zone State				
CIRCLE NO. 28 ON R	EADER SERVICE PAGE				

Letters

(Continued from page 6)

just redesigned their line AGAIN, complete with new numbers. However, the two models mentioned above are still available from various sources.

Hi-Fi Panic Alarm

■ I was very intrigued by the "Panic Alarm" (May, 1964) and built a concealed model into my desk. A 25-watt desk lamp, used in place of a built-in lamp, plugs into a socket in the unit, and the push button



is mounted at the front of the desk. The output is fed to a stereo hi-fi system. Needless to say, the noise that results from pushing the button is enough to make the victim leave the room!

KEITH MOE, K7VRS Phoenix, Ariz.

Remind us not to visit your office, Keith!

Shotgun Sound Snooper

■ I read with interest "Build the Shotgun Sound Snooper" (June, 1964) as it brought back memories of my trying to build one several years ago. The tubular mike was developed in 1937 at the Bell Telephone Laboratories, and originally consisted of 50 tubes ¾" in diameter. Tube length varied from 3 to 150 cm. in equal increments of 3 cm. For those readers who would like to do more research, a paper by the inventors, W. P. Mason and R. N. Marshall, appears in the January, 1939, issue of the Journal of the Acoustical Society of America.

THOMAS A. BERSON, KIEQT/WA2ASJ Boston, Mass.

Your article has me fairly flipping in anticipation of building my own tubular microphone, but in my neighborhood there just ain't no such "annie-mule" as %"-o.d. aluminum tubing. Where can I obtain some and at what price?

George J. PAQUETTE Bay City, Mich.

We were surprised and gratified by the interest shown by P.E. readers in the "Shotgun Sound Snooper." One source of H"-o.d. aluminum tubing recommended by the author is J.R.S. Distributors, Inc., 646 W. Market St., York, Pa. Write them for prices and information. Other types of tubing, as long as they are not soundabsorbent, can also be used.

CQ Channel 1?

■ A recent letter ("Letters From Our Readers," March, 1964) reminded me of interesting times I have had on "channel 1." My Stromberg-Carlson TV set made around 1948 had continuous tuning from channel 1 through 13, rather than today's "slot" tuning. I used the set in my shack for receiving six meters

A NEW WORLD OF OPPORTUNITY AWAITS YOU WITH N.T.S. ALL-PHASE HOME TRAINING IN ELECTRONICS





You can install and maintain electronic circuitry in missiles and rockets ..., specialize in micro-waves, radar and sonar.

You can succeed in TV-Radio Communications...prepare for F.C.C. License, service advanced satellites for industry and defense.

The N.T.S. Master Course enables you to do more, earn more in ELECTRONICS • TELEVISION • RADIO

Yet N.T.S. Training costs no more than other courses far less complete

There's a good reason why N.T.S. Master-Training opens a wide new world of opportunity for you in Electronics, Television, Radio.

Everything you learn, from start to finish, can be applied directly to all phases of the Electronics Industry.

As a result, the N.T.S.-Trained Technician can move ahead taster, in any direction — from TV-Servicing to Radio Communications to Space-Missile Electronics and Automation for industry and defense. You can go wherever pay is highest and opportunity unlimited.

Electronic circuitry, for example, is one of science's miracles that is basic to the entire field of Electronics. It is used in satellites, computers and space capsules as well as in today's television sets and high fidelity equipment. N.T.S. shows you how to service and repair electronic circuitry for all electronic applications.

YOU WORK ON MANY PRACTICAL JOB PROJECTS.

You build a short-wave, long-wave superhet receiver, plus a largescreen television set from the ground up. N.T.S. training kits contain all the parts you need, at no extra cost. (See box at right.) You also receive a professional Multitester to use during training and on the job.

UNE LOW TUITION. You need training related to all phases of Electronics. Industry demands it. Only N.T.S. provides it...in ONE Master Course at ONE low tuition.

RESIDENT TRAINING AT LOS ANGELES

It you wish to take your Electronics-TV-Radio training in our famous Resident School in Los Angeles – the oldest and largest school of its kind in the world – write for special Resident School catalog and Information, or check coupon.



NATIONAL COMAN SCHOOLS WORLD-WIDE TRAINING SINCE 1905 4000 So. Figueroa St., Los Angeles 37, Cald. Accredited

Member N.H.S.C.






You can service and repair the electronic "brains" of industry — computers, data processing, and other automation equipment.

You can become a highly-paid TV-Radio Technician, an electronics field engineer, or succeed in your own sales & service business.

YOU ENROLL BY MAIL AND SAVE MONEY. No salesmen means lower costs for us, lower tuition for you.

START NOW. A whole new world of opportunity awaits the man with Electronic Home-Training from National Technical Schools — a recognized leader in technical training for 58 years.



A NEW WORLD OF OPPORTUNITY AWAITS YOU WITH N.T.S. ALL-PHASE HOME TRAINING IN ELECTRONICS





You can install and maintain electronic circuitry in missiles and rockets ... specialize in micro-waves, radar and sonar.

You can succeed in TV-Radio Communications... prepare for F.C.C. License, service advanced satellites for industry and defense.

The N.T.S. Master Course enables you to do more, earn more in ELECTRONICS • TELEVISION • RADIO

Yet N.T.S. Training costs no more than other courses far less complete

There's a good reason why N.T.S. Master-Training opens a wide new world of opportunity for you in Electronics, Television, Radio.

Everything you learn, from start to finish, can be applied directly to all phases of the Electronics Industry.

As a result, the N.T.S.-Trained Technician can move ahead taster, in any direction - from TV-Servicing to Radio Communications to Space-Missile Electronics and Automation for industry and defense. You can go wherever pay is highest and opportunity unlimited.

Electronic circuitry, for example, is one of science's miracles that is hasic to the entire field of Electronics. It is used in satellites, computers and space capsules as well as in today's television sets and high fidelity equipment. N.T.S. shows you how to service and repair electronic circuitry for all electronic applications.

YOU WORK ON MANY PRACTICAL JOB PROJECTS.

You build a short-wave, long-wave superhet receiver, plus a largescreen television set from the ground up. N.T.S. training kits contain all the parts you need, at no extra cost. (See box at right.) You also receive a professional Multitester to use during training and on the job.

UNE LOW TUITION. You need training related to all phases of Electronics. Industry demands it. Only N.T.S. provides it... in ONE Master Course at ONE low tuition.

RESIDENT TRAINING AT LOS ANGELES

It you wish to take your Electronics-TV-Radio training in our famous Resident School in Los Angeles - the oldest and largest school of its kind in the world -write for special Resident School catalog and Information, or check coupon.



Accredited NATIONAL (TECHNICAL) SCHOOLS WORLD-WIDE TRAINING SINCE 1905 4000 So. Figueroa St., Los Angeles 37, Calif.

Member N.H.S.C.





You can service and repair the electronic "brains" of industry - computers, data processing, and other automation equipment.

You can become a highly-paid TV-Radio Technician, an electronics field engineer, or succeed in your own sales & service business.

YOU ENROLL BY MAIL AND SAVE MONEY. No salesmen means lower costs for us, lower tuition for you.

START NOW. A whole new world of opportunity awaits the man with Electronic Home-Training from National Technical Schools - a recognized leader in technical training for 58 years.



Letters

(Continued from page 8)

-along with a, TV antenna-and found it good for DX of about 90 miles. You should have heard some of the replies I got when I told the boys I was hearing them on my TV:

LEONARD PRESCOTT, WA9CHG Elmhurst, Ill.

CB Compression Amp Praised

■ I found that the compression amplifier described in "Double CB Talk Power" (April, 1964) works very well indeed. You may be interested in a few changes I made to improve performance and versatility. Modulation, as viewed on a scope, was better when a 6C4 vacuum tube was substituted for the 1N34A diode: a potentiometer was installed in the filter circuit to allow control of compression voltage. Instead of connecting the amplifier in series with the mike, I placed it in series with the first audio and audio output sections to allow it to function on receive as well as transmit. The improvement in receiver sensitivity was startling. BILL CARBOLL, KEA2923

Rolling Fork, Miss.

Wanted: Cat Whiskers, Crystals

I would like very much to know where I can obtain old-style mounted galena crystals and cat whiskers for building crystal radios.

T. A. SADLOWSKI Kearny, N. J.

Try Philmore Mfg. Co., Inc., 130-01 Jamaica Avc., Richmond Hill 18, N. Y. When we last checked, they



"\$59.95? Must be an import"

had all styles of crystal detectors, crystals (Cat. No. 7004, 15 cents), and cat whiskers (Cat. No. 7006, 12 cents).

Big Transistor?

The third paragraph of "Build the Multi-Trol" (May, 1964) states that "the 2N1319 transistor used



had a measured d.c. current gain of 220 with a base input of 100 ma.! Are you kidding?

C. S. ZEVAS Bloomfield, N.J.

No, just embarrassed—somehow 100 µa. got changed to 100 ma. Twenty amps gain would take a rather large 2N1319!

Do-It-Yourself Stereophones

■ In reference to "Surplus Stereophones" (May, 1964), I put together a set of phones comparable to those costing much more by using a pair of "Cannon-



"It's not. It's the Cadre C-60!"

Not an import - not a toy - a full fledged 100 milliwatt transceiver with all the features found in units selling at \$20 to \$50 more.

Here's the tremendous value you get in the new Cadre C-60. Two crystal-controlled channels. Sensitive superhet receiver (1 microvolt). Powerful transmitter that delivers over 70 milliwatts to the antenna. Features: AGC, earphone jack, speech clipping, high impact plastic case, telescoping antenna. Includes channel 11 crystals. Uses standard penlight cells or special rechargeable nickel-cadmium batteries. **\$59.95**.

FOR GREATER RANGE—The Cadre C-75 1.5 watts, 2 crystal-controlled channels. \$99.95. See Cadre CB transceivers and the new Consort FM Wireless Microphone. For free catalog, write:

CIRCLE NO. 5 ON READER SERVICE PAGE

POPULAR ELECTRONICS

Letters

(Continued from page 8)

-along with a, TV antenna-and found it good for DX of about 90 miles. You should have heard some of the replies I got when I told the boys I was hearing them on my TV!

LEONARD PRESCOTT, WA9CHG Elmhurst, Ill.

CB Compression Amp Praised

■ I found that the compression amplifier described in "Double CB Talk Power" (April, 1964) works very well indeed. You may be interested in a few changes I made to improve performance and versatility. Modulation, as viewed on a scope, was better when a 6C4 vacuum tube was substituted for the 1N34A diode; a potentiometer was installed in the filter circuit to allow control of compression voltage. Instead of connecting the amplifier in series with the mike, I placed it in series with the first audio and audio output sections to allow it to function on receive as well as transmit. The improvement in receiver sensitivity was startling. BILL CARBOLL, KEA2023

Rolling Fork, Miss.

Wanted: Cat Whiskers, Crystals

I would like very much to know where I can obtain old-style mounted galena crystals and cat whiskers for building crystal radios.

T. A. SADLOWSKI Kearny, N. J.

Try Philmore Mfg. Co., Inc., 130-01 Jamaica Ave., Richmond Hill 18, N. Y. When we last checked, they



"\$59.95? Must be an import"

had all styles of crystal detectors, crystals (Cat. No. 7004, 15 cents), and cat whiskers (Cat. No. 7006, 12 cents).

Big Transistor?

The third paragraph of "Build the Multi-Trol" (May, 1964) states that "the 2N1319 transistor used



had a measured d.c. current gain of 220 with a base input of 100 ma.! Are you kidding?

C. S. ZEVAS Bloomfield, N.J.

No, just embarrassed—somehow 100 µa. got changed to 100 ma. Twenty amps gain would take a rather large 2N1319!

Do-It-Yourself Stereophones

■ In reference to "Surplus Stereophones" (May, 1964), I put together a set of phones comparable to those costing much more by using a pair of "Cannon-



"It's not. It's the Cadre C-60!"

Not an import - not a toy - a full fledged 100 milliwatt transceiver with all the features found in units selling at \$20 to \$50 more.

Here's the tremendous value you get in the new Cadre C-60. Two crystal-controlled channels. Sensitive superhet receiver (1 microvolt). Powerful transmitter that delivers over 70 milliwatts to the antenna. Features: AGC, earphone jack, speech clipping, high impact plastic case, telescoping antenna. Includes channel 11 crystals. Uses standard penlight cells or special rechargeable nickel-cadmium batteries. **\$59.95**.

FOR GREATER RANGE—The Cadre C-75 1.5 watts, 2 crystal-controlled channels, \$99.95. See Cadre CB transceivers and the new Consort FM Wireless Microphone. For free catalog, write:

CIRCLE NO. 5 ON READER SERVICE PAGE

POPULAR ELECTRONICS

_SEND NOW!	
RCA INSTITUTES, INC. DEPT. PE-84 350 West 4th St., New York, N. Y. 10014	
Rush me by return mail your FREE illustrated 64-page book on electronics careers through Home Training! No obligation to me! No salesman will call!	
NAMEAGE	
ADDRESS	
CITY	
Classroom Training available in New York City.Coeducational classes start four times a year. Check here for FREE Resident School Catalog 🗌	
CANADIANS — Take advantage of these same RCA Institutes courses at no additional cost. No postage, no customs, no delay. Send coupon to: RCA Victor Company, Ltd., 5581 Royalmount Ave., Montreal 9, Quebec.	

RCA will show you how to start a profitable career in Electronics at home!

Faster, Easier Way to Begin

If you are considering a future in electronics, now is the time to start! A great new teaching aid -"AUTOTEXT", developed by RCA and introduced by RCA Institutes, will help you master the fundamentals of electronics almost automatically. "AUTOTEXT" is a system of programmed instruction, a method of learning, proved with thousands of students. Even people who have had trouble with conventional home training methods in the past are finding it easier and more fun to begin their training this rew way.

Complete Selection of Courses

RCA Institutes offers you a really wide selection of Home Training Courses for every phase of electronics. You can actually pick the field of your choice from a great variety of courses such as: • Electronics Fundamentals • TV Servicing • Color TV • Communications • Computer Programming • Drafting • Automation • Transistors • Industrial Electronics.

Liberal Tuition Plan

RCA Institutes Tuition Plan affords you the most economical possible method of home study training. You pay for lessons only as you order them. No monthly payments! No installments necessary! No long term contracts! If you should wish to interrupt your training for any reason, you can do so and not owe one cent!

Top Quality Equipment

All equipment furnished to you in RCA Institutes Home Training Courses is top quality. All kits and the equipment you build are yours to keep and use on the job! You never have to take apart one piece to build another!

Graduates Prove Results

RCA Institutes Graduates not only enjoy the prestige associated with the internationally famous name of RCA, but some have gone on to open their own businesses; have important positions in business, industry and government.

START BUILDING A BETTER FUTURE TODAY! SEND COUPON RIGHT AWAY!

RCA INSTITUTES, INC.

DEPT. PE-84

A Service of Radio Corporation of America 350 West 4th Street, New York, N. Y. 10014



_SEND NOW!	
RCA INSTITUTES, INC. DEPT. PE-84 350 West 4th St., New York, N. Y. 10014	
Rush me by return mail your FREE illustrated 64-page book on electronics careers through Home Training! No obligation to me! No salesman will call!	
NAMEAGE	
ADDRESS	
CITY	
Classroom Training available in New York City, Coeducational classes start four times a year. Check here for FREE Resident School Catalog 🗆	
CANADIANS — Take advantage of these same RCA Institutes courses at no additional cost. No postage, no customs, no delay. Send coupon to: RCA Victor	
Company, Ltd., 5581 Royalmount Ave., Montreal 9, Quebec.	

RCA will show you how to start a profitable career in Electronics at home!

Faster, Easier Way to Begin

If you are considering a future in electronics, now is the time to start! A great new teaching aid -"AUTOTEXT", developed by RCA and introduced by RCA Institutes, will help you master the fundamentals of electronics almost automatically. "AUTOTEXT" is a system of programmed instruction, a method of learning, proved with thousands of students. Even people who have had trouble with conventional home training methods in the past are finding it easier and more fun to begin their training this rew way.

Complete Selection of Courses

RCA Institutes offers you a really wide selection of Home Training Courses for every phase of electronics. You can actually pick the field of your choice from a great variety of courses such as: • Electronics Fundamentals • TV Servicing • Color TV • Communications • Computer Programming • Drafting • Automation • Transistors • Industrial Electronics.

Liberal Tuition Plan

RCA Institutes Tuition Plan affords you the most economical possible method of home study training. You pay for lessons only as you order them. No monthly payments! No installments necessary! No long term contracts! If you should wish to interrupt your training for any reason, you can do so and not owe one cent!

Top Quality Equipment

All equipment furnished to you in RCA Institutes Home Training Courses is top quality. All kits and the equipment you build are yours to keep and use on the job! You never have to take apart one piece to build another!

Graduates Prove Results

RCA Institutes Graduates not only enjoy the prestige associated with the internationally famous name of RCA, but some have gone on to open their own businesses; have important positions in business, industry and government.

START BUILDING A BETTER FUTURE TODAY! SEND COUPON RIGHT AWAY!

RCA INSTITUTES, INC.

DEPT. PE-84

A Service of Radio Corporation of America 350 West 4th Street, New York, N. Y. 10014





LIMITED FRANCHISE DEALERSHIPS AVAILABLE

OLSON ELECTRONICS, INC. 847 S. Forge St., Akron, Ohio 44308

60 **m**

6

FREE

Olson

Year!

Catalogs

For One

HOW TO ORDER "Side-Bander CB RA-590 @ \$214.95

Just send check or money order for \$214.95 PLUS postage and insurance. Send adequate amount we refund every cent not used. Shpg. wt. 15 lbs.

YES - Put Me On Your Mailing List

NAME_ ADDRESS___ CITY _ STATE_ _ ZIP. 12 CIRCLE NO. 23 ON READER SERVICE PAGE

Letters

(Continued from page 10)

ball Chief" earphones and a pair of 2" transistor radio replacement speakers. Other inexpensive earphones can probably be used as long as they're large enough; you simply remove the insides and substitute the speakers. SAL GRIPPALD

East Orange, N.J.

Interesting idea, Sal. Perhaps other readers will want to try it.

Adding "Instant-On" to Radios

■ I adapted the circuit described in "Give Your Radio Instant Sound" (January, 1963) by wiring the diode right into my five-tube radio, and omitting the neon lamp. After using the radio this way for some time, the diode has not been damaged by heat. The "instanton" feature is most useful in cutting out commercials. Does the fact that the tubes are on all the time decrease their life? I know that the initial power surge is what wears out tubes and light bulbs.

> JOHN REID Austin, Texas

Generally speaking. John. tubes that are in use 24 hours a day will give better service than tubes that are turned on and off at regular intervals. Of course, there are other factors to consider: possible heat damage to other components, and increased power consumption. The first is no problem in reasonably well designed and ventilated equipment; the second will probably make almost no difference in your power bill due to the fact that very little power is consumed by a small radio in "stand-by" condition.

Appliances QRN Him

How can I get rid of my M. & S.M.I. (mixer and sewing machine interference) when the XYL tells me I'm not supposed to tear into her appliances? Is there



any way to minimize QRN at the receiver—in addition to using a noise limiter —without impairing its sensitivity?

MIKE RHODES, WPE8GAY Celina, Ohio

Assuming that most of the noise is coming through the a.c. line. Mike, you can build yourself some small line filters (perhaps inside Miniboxes) for installation at the appliances. The simplest would be a $.1..5..\mu$, .600volt capacitor connected across the a.c. line. Or, you can connect TWO capacitors in series across the a.c. line and ground the center—this type of filter will take care of many offenders. Extreme cases may require the additional filtering of two heavy-duty r.f. chokes—one in either side of the line. Your best bet at the receiver is to do your utmost to increase the signal-to-noise ratio. Use as much selectivity as possible; a Q-multiplier may help. Sometimes the additional sensitivity provided by a good preamp is also an assist. -300-

POPULAR ELECTRONICS



LIMITED FRANCHISE DEALERSHIPS AVAILABLE

OLSON ELECTRONICS, INC. 847 S. Forge St., Akron, Ohio 44308

50 **m**

5

FREE

Olson

Year!

Catalogs

For One

HOW TO ORDER "Side-Bander CB RA-590 @ \$214.95

Just send check or money order for \$214.95 PLUS postage and insurance. Send adequate amount we refund every cent not used. Shpg. wt. 15 lbs.

YES - Put Me On Your Mailing List

NAME_ ADDRESS___ CITY_ _ STATE_ _ ZIP. 12 CIRCLE NO. 23 ON READER SERVICE PAGE

Letters

(Continued from page 10)

ball Chief" earphones and a pair of 2" transistor radio replacement speakers. Other inexpensive earphones can probably be used as long as they're large enough; you simply remove the insides and substitute the speakers. SAL GRIPPALD

East Orange, N.J.

Interesting idea, Sal. Perhaps other readers will want to try it.

Adding "Instant-On" to Radios

■ I adapted the circuit described in "Give Your Radio Instant Sound" (January, 1963) by wiring the diode right into my five-tube radio, and omitting the neon lamp. After using the radio this way for some time, the diode has not been damaged by heat. The "instanton" feature is most useful in cutting out commercials. Does the fact that the tubes are on all the time decrease their life? I know that the initial power surge is what wears out tubes and light bulbs.

> JOHN REID Austin, Texas

Generally speaking. John. tubes that are in use 24 hours a day will give better service than tubes that are turned on and off at regular intervals. Of course, there are other factors to consider: possible heat damage to other components, and increased power consumption. The first is no problem in reasonably well designed and ventilated equipment; the second will probably make almost no difference in your power bill due to the fact that very little power is consumed by a small radio in "stand-by" condition.

Appliances QRN Him

How can I get rid of my M. & S.M.I. (mixer and sewing machine interference) when the XYL tells me I'm not supposed to tear into her appliances? Is there




any way to minimize QRN at the receiver—in addition to using a noise limiter —without impairing its sensitivity?

Mike Rhodes, WPE8GAY Celina, Ohio

Assuming that most of the noise is coming through the a.c. line. Mike, you can build yourself some small line filters (perhaps inside Miniboxes) for installation at the appliances. The simplest would be a $.1..5..\mu$, .600volt capacitor connected across the a.c. line. Or, you can connect TWO capacitors in series across the a.c. line and ground the center—this type of filter will take care of many offenders. Extreme cases may require the additional filtering of two heavy-duty r.f. chokes—one in either side of the line. Your best bet at the receiver is to do your utmost to increase the signal-to-noise ratio. Use as much selectivity as possible; a Q-multiplier may help. Sometimes the additional sensitivity provided by a good preamp is also an assist. -300-

POPULAR ELECTRONICS

NEW HOME STUDY PROGRAMS IN SPACE ELECTRONICS



with your choice of seese specialties:

SPACE DATA SYSTEMS—Includes analog and digital computers, information theory, data acquis tion and processing

SPACE TRACKING SYSTEMS-Includes m croelectronics, space propagation, masers, lase's, infrared techniques.

SPACECRAFT GUIDANCE & CONTROL-ITcludes inertial navigation, space radar, star tracker systems, tracking networks.

🖿 The first extens on programs developed spec fically to help men in electronics apply their experience to the space affort.

Content developed to meet employment requirements as determined by consulting government and private organizations in the space field.

Text material prepared with the help of engineers and scientists holding key positions in leading space-oriented organizations.

CREI also offers specialized education in these important areas of electronics: Communications, Aeronautical and Navigational, Television, Automation and Industrial Nuclear, Servomechanisms and Computers.

You are eligible for these programs if you work in electronics and have a high school education:

FREE BOOK GIVES FULL INFORMA-

TION. For your copy, mail coupon or write: CREI, Dept. 1208B, 3224 Sixteenth Street, N. W., Washington, D. C. 20010

Accredited Member of the National Home Study Souncil



	1.10	No.	11.52		8
	1		-		1
	C	1	Т.	38	Ε.
	64	100	GI		8
100	_	2	6)		8
100	11		R.		1
Q."					

Name

He

in tri


The Capitol Radio Engineering Institute Dept. 12088,3224 Sixteenth St., N. W. Washington, D. C. 20010 PI

ease	send	me	FREE	DOOM	des	SCLIDI	ng	CKFI
me	Study	Progr	rams	inclu	ling	New	Pro	græn
Spa	ice El	ectroni	ics. I	am	empl	oyed	in.	elec
onics	and	have a	high	scho	ol ed	ucati	011.	

Name		A
Address		
City	Zone	State
Employed by		
Type of present work		

Check: Home Study Residence School G. J. Bill PE-14

NEW HOME STUDY PROGRAMS IN SPACE ELECTRONICS



with your choice of seese specialties:

SPACE DATA SYSTEMS—Includes analog and digital computers, information theory, data acquis tion and processing

SPACE TRACKING SYSTEMS-Includes m croelectronics, space propagation, masers, lase s, infrared techniques.

SPACECRAFT GUIDANCE & CONTROL-ITcludes inertial navigation, space radar, star tracker systems, tracking networks.

🗖 The first extens on programs developed spec fically to help men in electronics apply their experience to the space affort.

Content developed to meet employment requirements as determined by consulting government and private organizations in the space field.

Text material prepared with the help of engineers and scientists holding key positions in leading space-oriented organizations.

CREI also offers specialized education in these important areas of electronics: Communications, Aeronautical and Navigational, Television, Automation and IndustriaL Nuclear, Servomechanisms and Computers.

You are eligible for these programs if you work in electronics and have a high school education:

FREE BOOK GIVES FULL INFORMA-

TION. For your copy, mail coupon or write: CREI, Dept. 1208B, 3224 Sixteenth Street, N. W., Washington, D. C. 20010

Accredited Member of the National Home Study Souncil



l.		
	5	
1	6.0	
	- 60	
30	- hent	

Name

Address City

He

in 1 ri

The Capitol Radio Engineering Institute Dept. 12088,3224 Sixteenth St., N. W. Washington, D. C. 20010 PI

ease	send	me	FREE.	DOOK	de	SCLIDI	ng	UKF
me	Study	Prog	rams	includ	ling	new	Pro	gram
Spa	ce Ele	ectron	ics. I	am (empl	oyed	in	elec
onles	and I	ave a	high	scho	ol ed	ucati	011.	


Zone State Employed by

Type of present work

Check: Home Study Residence School G. I. Bill PE-14

SHURE MICROPHONES

for maximum voice punch!



from 1000 to 3000... cuts through QRM, assures top intelligibility and maximum range. Touch-to-talk switch (with built-in switch provision for instant change to VOX or normal operation). Adjustable height stand minimizes operator fatigue. Dozens of other features. Only \$25.50 net.

NEW!

MODEL

202



LOW COST NOISE-CANCELLING MICROPHONE


Similar in outward appearance, size and construction to the Shure 201 (above)—but offers superior noise discrimination for crisp, clear, natural voice reproduction in applications with high background noise. Only \$12.00 net.

LITERATURE: SHURE BROTHERS, INC., 222 HARTREY AVE., EVANSTON, ILL. CIRCLE NO. 29 ON READER SERVICE PAGE

POPULAR ELECTRONICS

SHURE MICROPHONES

for maximum voice punch!



instant change to VOX or normal

operation). Adjustable height stand

minimizes operator fatigue. Dozens of other features. Only \$25.50 net.

The low-cost hand-microphone with the "pro" features. "Shaped" response curve patterned after professional mobile and SSB amateur response curves. Virtually indestructible "Armo-Dur" case . . . shock-, corrosion-, and weather-proof. Long-life switch guaranteed full year. Kink-proof, peel-proof cord. "Lifetime" hang-up bracket. Only \$10.80 net.

MOBILES

NEW! MODEL 202

LOW COST NOISE-CANCELLING MICROPHONE

Similar in outward appearance, size and construction to the Shure 201 (above)—but offers superior noise discrimination for crisp, clear, natural voice reproduction in applications with high background noise. Only \$12.00 net.

LITERATURE: SHURE BROTHERS, INC., 222 HARTREY AVE., EVANSTON, ILL. CIRCLE NO. 29 ON READER SERVICE PAGE

POPULAR ELECTRONICS

POPULAR ELECTRONICS PRODUCT SERVICE PAGE

You can get additional information promptly concerning products advertised or mentioned editorially in this issue

Circle the number on the coupon below which corresponds to the key number at the bottom of the advertisement or is incorporated in the editorial mention that interests you.

2 Add up your total number of requests and fill in the box in the upper right-hand corner of the coupon.

3 Mail the coupon to the address indicated below.

4 Please use this address only for Product Service requests.

POPULAR ELECTRONICS P. O. BOX 8391 PHILADELPHIA 1, PA.	NUMBER OF REQUESTS
Please send me additional information about the pro	ducts whose code numbers I have circled
1 2 3 4 5 6 7 8 9 10 11 12 13 14	15 16 17 18 19 20 21 22 23 24 25
26 27 28 29 30 31 32 33 34 35 36 37 38 39	40 41 42 43 44 45 46 47 48 49 50
51 52 53 54 55 56 57 58 59 60 61 62 63 64 6	65 66 67 68 69 70 71 72 73 74 75
76 77 78 79 80 81 82 83 84 85 86 87 88 89 9	0 91 92 93 94 95 96 97 98 99 100
NAME (Print clearly)	
ADDRESS	
CITYSTATE	ZIP CODE
VOID AFTER AUGUS	5 T 31, 1964 8
2	

POPULAR ELECTRONICS PRODUCT SERVICE PAGE

You can get additional information promptly concerning products advertised or mentioned editorially in this issue

Circle the number on the coupon below which corresponds to the key number at the bottom of the advertisement or is incorporated in the editorial mention that interests you.

2 Add up your total number of requests and fill in the box in the upper right-hand corner of the coupon.

3 Mail the coupon to the address indicated below.

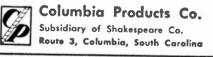
4 Please use this address only for Product Service requests.

Ρ.	C),	BO	X	EL E 83	39	1			•••••					NU	MBE	r o	FR	EQU	EST				
Plea	se	sen	d m	e ac	lditi	ona	linf	orm	atio	on a	bou	t th	e pr	odu	cts \	who	se c	ode	nur	nbe	rs I	hav	e cir	cled
1	2	3	4	5	6	7	8	9	10	11	12	13	14	15	16	17	18	19	20	21	22	23	24	25
26 2	27	28	29	30	31	32	33	34	35	36	37	38	39	40	41	42	43	44	45	46	47	48	49	50
51 5	52	53	54	55	56	57	58	59	60	61	62	63	64	65	66	67	68	69	70	71	72	? 73	74	75
767	77	78	79	80	81	82	83	84	85	86	87	88	89	90	91	92	93	94	95	96	97	98	99	100
NAM	٨E	(Pri	nt cl	early	ı)																			
ADD	RE	SS_											_				_							
CITY										STA'	TE_								_Zł	ΡC	OD	E		
					,	vo	D	A	FT	ER	r 4	U	GU	ST	3	1,	19	964	L					8
August,		•••••		•••••	•••••			•••••	••••				•••••	••••									••••	•••••



veen and tiexible, this whip has the superior qualities of Columbia Products exclusive filament oriented fiberglass construction: greater resistance to precipitation static than conventional metal construction; less hazardous under live wires; will not take a set, springs back to its original position after repeated impact; is non-corrosive. Easily installed. 45" height above vehicle top.

For free literature, see your CB Dealer or write



CIRCLE NO. 6 ON READER SERVICE PAGE

BREAKTHROUGHS

Brief news flashes on recent important developments in the electronics field

Yet another under-\$500 home video tape recorder is now in the works (the first two were the Fairchild and Telcan machines: see P.E., Sept. 1963; Feb. and March, 1964). Developed by a new company, Par Limited, the "Par Vision" machine is unique in that it operates at the relatively slow speeds of 30 and 60 ips. Proprietors of Par Limited, Clifton, N.J., are Robert Morrow and Stewart Hegeman, both electronics engineers of long standing . . .

An improved electronic larynx that enables mute persons to speak is available from the Bell Telephone System. The device, an improvement over an earlier version, transmits sound waves through the user's throat which he can form into words with his lips and tongue. Two models are available, one high-pitched to simulate a female voice, and the other a lowpitched version for men...

Recently described by W. C. Brown of Raytheon Company was a workable wireless power transmission system. Operating on microwave frequencies, it has already been used to deliver several hundred watts of usable power over 25 feet, and the sending of 100,000 watts over five miles is possible. The system uses a new continuous-wave amplitron microwave tube operating with 72 per cent efficiency, new antennas that pick up half or more of the transmitted power, and a microwave receiver that converts r.f. to d.c. with high efficiency...

Cable or r.f. transmission of color TV signals can be improved by using digital computer techniques. RCA reports that a normal analog color TV signal can be converted into four-level binary digital signals. Transmission of digital signals insures perfect picture reproduction at the receiver, since fading and phase distortion problems that degrade analog signals are eliminated. The system is unusable for broadcasting because a bandwidth of 10 mc. is required; 16level binary sampling may be possible, however, and would reduce the bandwidth to current broadcasting standards . . .

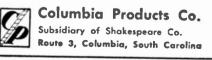
The first major development in weather stormwarning equipment since radar has been announced by Litton Industries—a device which measures the strength and position of electromagnetic disturbances (known as "sferics") before and during a storm. Called "SPARSA," the gadget will enable forecasters to locate and (Continued on page 19)

CIRCLE NO. 1 ON READER SERVICE PAGE >



less hazardous under live wires; will not take a set, springs back to its original position after repeated impact; is non-corrosive. Easily installed. 45" height above vehicle top.

For free literature, see your CB Dealer or write



CIRCLE NO. 6 ON READER SERVICE PAGE

BREAKTHROUG

Brief news flashes on recent important developments in the electronics field

Yet another under-\$500 home video tape recorder is now in the works (the first two were the Fairchild and Telcan machines: see P.E., Sept. 1963; Feb. and March, 1964). Developed by a new company, Par Limited, the "Par Vision" machine is unique in that it operates at the relatively slow speeds of 30 and 60 ins. Proprietors of Par Limited, Clifton, N.J., are Robert Morrow and Stewart Hegeman, both electronics engineers of long standing . . .

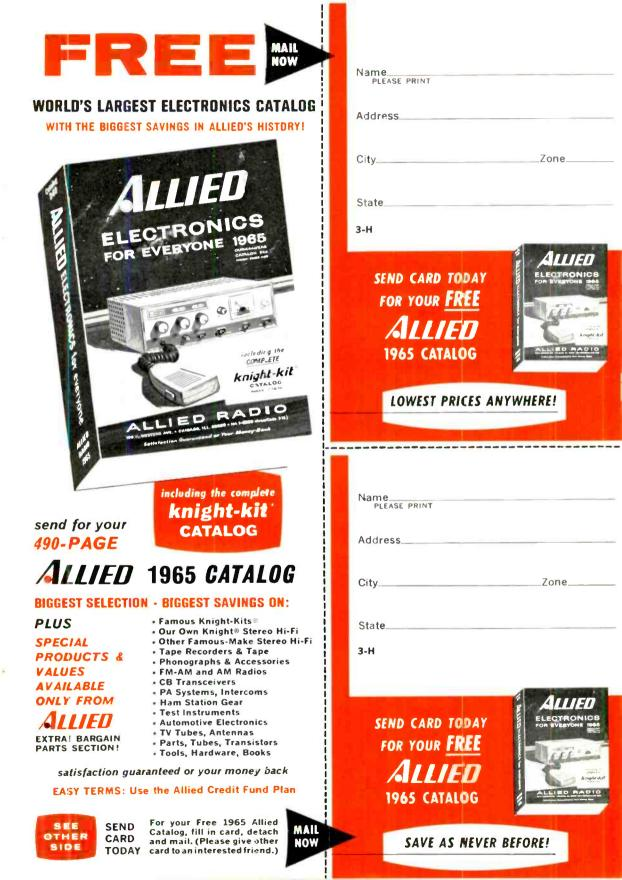
An improved electronic larynx that enables mute persons to speak is available from the Bell Telephone System. The device, an improvement over an earlier version, transmits sound waves through the user's throat which he can form into words with his lips and tongue. Two models are available, one high-pitched to simulate a female voice, and the other a lowpitched version for men . . .

Recently described by W. C. Brown of Raytheon Company was a workable wireless power transmission system. Operating on microwave frequencies, it has already been used to deliver several hundred watts of usable power over 25 feet, and the sending of 100,000 watts over five miles is possible. The system uses a new continuous-wave amplitron microwave tube operating with 72 per cent efficiency, new antennas that pick up half or more of the transmitted power, and a microwave receiver that converts r.f. to d.c. with high efficiency . . .

Cable or r.f. transmission of color TV signals can be improved by using digital computer techniques. RCA reports that a normal analog color TV signal can be converted into four-level binary digital signals. Transmission of digital signals insures perfect picture reproduction at the receiver, since fading and phase distortion problems that degrade analog signals are eliminated. The system is unusable for broadcasting because a bandwidth of 10 mc. is required; 16level binary sampling may be possible, however, and would reduce the bandwidth to current broadcasting standards . . .

The first major development in weather stormwarning equipment since radar has been announced by Litton Industries-a device which measures the strength and position of electromagnetic disturbances (known as "sferics") before and during a storm. Called "SPARSA," the gadget will enable forecasters to locate and (Continued on page 19)

CIRCLE NO. 1 ON READER SERVICE PAGE POPULAR ELECTRONICS





THEF

CARD

and mall. (Please give other TODAY card to an interested friend.)

È.

	Name
ALOG Iry!	Address
	CityZone
	State
	3-Н
	SEND CARD TODAY FOR YOUR FREE ALLIED 1965 CATALOG
it"	A CALIFORNIA MARKANINA MARKAN
5	LOWEST PRICES ANYWHERE!
-	Name
	Address
G	CityZone
i-Fi Hi-Fi	State
s	3-Н
k an	SEND CARD TODAY FOR YOUR FREE ALLIED 1965 CATALOG
MAIL	
11.11.11.1	SAVE AS NEVER BEFORE!





BREAKTHROUGHS

(Continued from page 16)

predict turbulence and severe storms including thunderstorms, hail, high winds, and tornadoes. Numerous sferics take place during a storm; lightning, although it is the only type that can be seen, is just one kind of sferic. The first SPARSA system was built for the Air Force, and will be installed at Cape Kennedy . . .

An economical, simplified color TV system developed by Dr. Guillermo Gonzalez Camarena, chief technical advisor for Telesistema Mexicano, Mexico City, was recently demonstrated in New York for the Society of Motion Picture and Television Engineers. All that is required to receive the color signal is a standard blackand-white set modified to take a three-gun color tube. At the TV station, the only modification is to place a synchronized rotating disc holding red-orange and green-blue filters in front of the camera lens. In transmission of the color information-all colors are derived from the two filter colors-the odd-number fields corespond to red-orange and the even-number to blue-green. The system is compatible with black and white television, and receivers would cost one-half that of present color sets . . .

Dr. Fred Johnson of Electro-Optical Systems, Inc., has proposed a method of using laser technology to seek out possible signals transmitted through space by intelligent beings on other planets. A natural amplifying source for coherent laser light signals may be the gas or "nebula" surrounding an extremely hot star. Dr. Johnson proposes to telescopically scan nebulae to find modulated signals at a wavelength of 4686 angstroms in the hope that extraterrestrial beings have discovered the amplification potential in a nebula and have fed a message into it as sort of a postal drop ...

An imaginative plan for a \$40 million-a-year global weather satellite system that might save the U.S. more than \$6 billion annually has been proposed by a 31-man team of Stanford University engineering students. "SWAMI" (for Stanford Worldwide Acquisition of Meteorological Information) would make use of instrumented satellites orbiting about 1200 miles high; they would pick up and store weather data from several thousand airborne balloon stations and waterborne buoy stations as well as from existing land stations. On command, a satellite would "read out" stored information to a single tracking station after each two-hour orbit. The system would use three 400-pound satellites placed in circular polar orbits 120 degrees apart by Minuteman boosters . . .

-W. Steve Bacon

U-41



Want to make more contacts with less effort? Want more DX despite competition from the kilowatt crowd? Choose these new University dynamics and you'll "barrel through" even under adverse atmospheric conditions! They're better in every way—articulation, response, ruggedness. They had to be better—that's why we can offer them with a five-year warranty! (If you want to "live dangerously," buy some other brand. You may get a two-year warranty.) For complete specifications, write: Desk PE-8



For details, see your local University dealer. CB plaques also available!

LTV UNIVERSITY A DIVISION OF LING-TEMCO-VOUGHT, INC.

9500 West Reno, Oklahoma City, Okla. CIRCLE NO. 41 ON READER SERVICE PAGE

REAKTHROUGHS

(Continued from page 16)

predict turbulence and severe storms including thunderstorms, hail, high winds, and tornadoes. Numerous sferics take place during a storm; lightning, although it is the only type that can be seen, is just one kind of sferic. The first SPARSA system was built for the Air Force, and will be installed at Cape Kennedy . . .

An economical, simplified color TV system developed by Dr. Guillermo Gonzalez Camarena, chief technical advisor for Telesistema Mexicano, Mexico City, was recently demonstrated in New York for the Society of Motion Picture and Television Engineers. All that is required to receive the color signal is a standard blackand-white set modified to take a three-gun color tube. At the TV station, the only modification is to place a synchronized rotating disc holding red-orange and green-blue filters in front of the camera lens. In transmission of the color information-all colors are derived from the two filter colors-the odd-number fields corespond to red-orange and the even-number to blue-green. The system is compatible with black and white television, and receivers would cost one-half that of present color sets . . .

Dr. Fred Johnson of Electro-Optical Systems. Inc., has proposed a method of using laser technology to seek out possible signals transmitted through space by intelligent beings on other planets. A natural amplifying source for coherent laser light signals may be the gas or "nebula" surrounding an extremely hot star. Dr. Johnson proposes to telescopically scan nebulae to find modulated signals at a wavelength of 4686 angstroms in the hope that extraterrestrial beings have discovered the amplification potential in a nebula and have fed a message into it as sort of a postal drop . . .

An imaginative plan for a \$40 million-a-year global weather satellite system that might save the U.S. more than \$6 billion annually has been proposed by a 31-man team of Stanford University engineering students. "SWAMI" (for Stanford Worldwide Acquisition of Meteorological Information) would make use of instrumented satellites orbiting about 1200 miles high; they would pick up and store weather data from several thousand airborne balloon stations and waterborne buoy stations as well as from existing land stations. On command, a satellite would "read out" stored information to a single tracking station after each two-hour orbit. The system would use three 400-pound satellites placed in circular polar orbits 120 degrees apart by Minuteman boosters . . .

-W. Steve Bacon

U-41



DX despite competition from the kilowatt crowd? Choose these new University dynamics and you'll "barrel through" even under adverse atmospheric conditions! They're better in every way-articulation, response, ruggedness. They had to be better-that's why we can offer them with a five-year warranty! (If you want to "live dangerously," buy some other brand. You may get a two-year warranty.) For complete specifications, write: Desk PE-8



dealer. CB plaques also available!

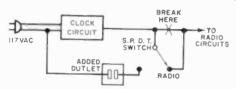
NIVERSITY A DIVISION OF LING-TEMCO-VOUGHT, INC. 9500 West Reno, Oklahoma City, Okla.

CIRCLE NO. 41 ON READER SERVICE PAGE



CLOCK RADIO SERVES AS TV TIMER

A few slight modifications to your clock radio will enable it to turn your TV set on automatically at a definite time. Add an outlet to your radio and wire it according




to the diagram. The s.p.d.t. switch can be mounted near the outlet. Locate the wire from the clock switch to the radio circuits and wire the added components as shown. When the TV set is plugged into the new outlet, it will be controlled by the clock mechanism if the switch is in the TV position. If the clock radio is equipped with a "sleep switch," you can use this to shut the set off automatically.

-Fred Blechman, K6UGT

NICE 'N' NEAT PROBE STORAGE

Does your test area suffer from "dangling probitis"? Make a raised instrument base for your test equipment shelf and solve the problem. Cut the base out of scrap ¾" plywood six inches wide, or as wide as necessary (measure the maximum instru-

ment depth required), and rip a 6" length of 2 x 4 down the middle for the end pieces. A d d i t i on a l support / separ at ors are formed from



6'' lengths of 1 x 2; they keep adjacent probes from entangling, assuming you remember to put the probes away when you're through using the test instruments. An out-

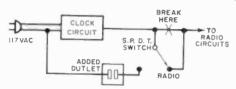


POPULAR ELECTRONICS



CLOCK RADIO SERVES AS TV TIMER

A few slight modifications to your clock radio will enable it to turn your TV set on automatically at a definite time. Add an outlet to your radio and wire it according



to the diagram. The s.p.d.t. switch can be mounted near the outlet. Locate the wire from the clock switch to the radio circuits and wire the added components as shown. When the TV set is plugged into the new outlet, it will be controlled by the clock mechanism if the switch is in the TV position. If the clock radio is equipped with a "sleep switch," you can use this to shut the set off automatically.

-Fred Blechman, K6UGT

NICE 'N' NEAT PROBE STORAGE

Does your test area suffer from "dangling probitis"? Make a raised instrument base for your test equipment shelf and solve the problem. Cut the base out of scrap ¾" plywood six inches wide, or as wide as necessary (measure the maximum instru-

ment depth required), and rip a 6" length of 2 x 4 down the middle for the end pieces. A d d i t i on a 1 support / separ a t or s a r e formed from



6'' lengths of 1 x 2; they keep adjacent probes from entangling, assuming you remember to put the probes away when you're through using the test instruments. An out-



POPULAR ELECTRONICS

Pick the course for your career...

Electronics Technology



A comprehensive program covering Automation, Communications, Computers, Industrial Controls, Television, Transistors, and preparation for a 1st Class FCC License.

Electronic Communications



Mohile Radio, Microwave and 2nd Class FCC Preparation are just a few of the topics covered in this "compact" program . . . Carrier Telephony too, if you so desire.

First Class FCC License

	che Muter - Inte		-
	14 00:01 10 17		-inter
Strates.	FIRST CI		
- in make a		A	
	And the same of an other same		
willing which it is a contract.	A REAL PROPERTY OF THE OWNER.		
	of the other design in some sufficiency of the second seco	A course a surgery basic in	a ware or the
	and the first of the local division of the l	and the second	
-	and the second second	warm made a w	and in comme
680			
Contraction of the second	0	And a	Same
	101		
and the second	, Out	(h~)	

If you want a 1st Class FCC ticket quickly, this streamlined program will do the trick and enable you to maintain and service all types of transmitting equipment.

Broadcast Engineering



Here's an excellent studio engineering program which will get you a 1st Class FCC License and teach you all about Program Transmission and Broadcast Transmitters.

Get A Commercial FCC License ...Or Your Money Back!

A Commercial FCC License is proof of electronics skill and knowledge. Many top jobs require it ... every employer understands its significance. In your possession, an FCC Commercial Ticket stamps you as a man who knows and understands electronics theory ... a man who's ready for the high-paid, more challenging positions.

Cleveland Institute home study is far and away the quickest, most economical way to prepare for the FCC License examination. And that's why we can make this exclusive statement:

The training programs described above will prepare you for the FCC License specified. Should you fail to pass the FCC examination after completing the course, we will refund *all* tuition payments. You get an FCC License . . . or your money back!

Before you turn this page, select the program that fits your career objective. Then, mark your selection on the

Cleveland Institute of Electronics

1776 E. 17th Street, Dept. PE-20 Cleveland, Ohio 44114



coupon below and mail it to us today. We'll send you ... without obligation ... complete details on our effective Cleveland Institute home study. Act NOW ... and insure your future in electronics.

Cleveland Institute 776 E. 17th St., Dept. PE-20	of Electronics
Cleveland, Obio 44114	How to Succeed
Please send FREE Career Informa- ion prepared to help me get ahead i Electronics, without further obligation	in Electronics
CHECK AREA OF MOST INTEREST-	
Electronics Technology	First Class FCC License
Industrial Electronics	Electronic Communications
Broadcast Engineering	Advanced Engineering
Your present occupation	
Name	Age
(please prin	t)
Address	

Pick the course for your career...

Electronics Technology



A comprehensive program covering Automation, Communications, Computers, Industrial Controls, Television, Translstors, and preparation for a 1st Class FCC License.

Electronic Communications

Broadcast Engineering



Mohile Radio, Microwave and 2nd Class FCC Preparation are just a few of the topics covered in this "compact" program . . . Carrier Telephony too, if you so desire.

First Class FCC License

	CALCERSON OF		A Aminia	
< 418.			A DO IL ALA	Charles and a second
814		IBAT CL		
- 20.00	-			
	and the second state			
	and in the state		second at provident the	and the second second
-		·/ demine	and the second	
	-	P.1, 198	a sum realm	· · Andre semme
13%				
(55)				
	/	n		
	i	TILL		a supple
		-		a main

If you want a 1st Class FCC ticket quickly, this streamlined program will do the trick and enable you to maintain and service all types of transmitting equipment.



Here's an excellent studio engineering program which will get you a 1st Class FCC License and teach you all about Program Transmission and Broadcast Transmitters.

Get A Commercial FCC License ...Or Your Money Back!

A Commercial FCC License is proof of electronics skill and knowledge. Many top jobs require it ... every employer understands its significance. In your possession, an FCC Commercial Ticket stamps you as a man who knows and understands electronics theory ... a man who's ready for the high-paid, more challenging positions.

Cleveland Institute home study is far and away the quickest, most economical way to prepare for the FCC License examination. And that's why we can make this exclusive statement:

The training programs described above will prepare you for the FCC License specified. Should you fail to pass the FCC examination after completing the course, we will refund *all* tuition payments. You get an FCC License . . . or your money back!

Before you turn this page, select the program that fits your career objective. Then, mark your selection on the

Cleveland Institute of Electronics

1776 E. 17th Street, Dept. PE-20 Cleveland, Ohio 44114



coupon below and mail it to us today. We'll send you ... without obligation ... complete details on our effective Cleveland Institute home study. Act NOW ... and insure your future in electronics.

Mail Coupon TOL	AY For F	REE Catalog
Cleveland Instit 1776 E. 17th St., Dept. PE-2 Cleveland, Obio 44114	0	ectronics w to Succeed
Please send FREE Career tion prepared to help me get Electronics, without further of	Informa- ahead in	Electronics
CHECK AREA OF MC		w manufaction in the second Second
Electronics Technology		iss FCC License
Industrial Electronics		ic Communications
Broadcast Engineering	Advance	ed Engineering
Your present occupation		
Name	2.42	Age
(plea	se print)	
Address		
City	State	_Zip

new concepts

increase efficiency and range...

MARK ANTENNAS

MARK V Colinear Gain Omnidirectional CB Base Station Antenna

Advanced concept utilizes full legal height of 20 ft. Has two in-phase elements, with feed point internally at center of antenna. Offers unusually low angle of radiation and maximum omnidirectional gain for extended range and coverage. Provides precise internal 52-ohm match and low VSWR over greater bandwidth. Extremely rugged.

MARK SM-27 Monowhip Sleeve Monopole Center-Fed Mobile CB Antenna

Unique mid-point excitation greatly lowers the angle of radiation to concentrate the maximum signal where you need it, provides most effective longer-range communications. Raised feedpoint helps overcome radiation pattern distortion and provides more uniform omnidirectional coverage. Low VSWR (less than 1.5:1) at 52-ohms impedance. Internally connected 17 ft. coaxial cable. Overall height is 6 ft. Extremely rugged. No insulator required. (Patent Applied for)

Advanced Line of CB and HAM Antennas The advanced-design MARK line includes a wide choice of unique base station, mobile, portable, and marine antennas—to improve efficiency in citizens band and amateur radio communications.

> See your B&K/MARK Distributor or write for Catalog HW21-P

B & K/MARK

DIVISION OF DYNASCAN CORPORATION

1801 W. BELLE PLAINE AVE. • CHICAGO 13, ILL. Canada: Atlas Radio Corp. 50 Wingold, Toronto 19, Ont. Export: Empire Exporters, 253 Broadway, New York 7, U.S.A.

CIRCLE NO. 42 ON READER SERVICE PAGE

(Continued from page 20)

let strip behind the new base keeps line cords out of the way. -Rus Arnold

TETRACHLORIDE TAPPING TIP

If you use oil as a lubricant when tapping holes in metal, you may find that after a short time the oil gums, binds the tap, and



the tap breaks off. To prevent this sort of tragedy, try using carbon tetrachloride as a tap lubricant. Because of its high rate of evaporation. neither gumming nor binding will occur. and you'll have a cleaner job. The carbon tet

can be stored in an old medicine dropper bottle which will also serve as a convenient dispenser. However, make sure that the room is well-ventilated while you're using the carbon tet. —Robert K. Dye

NEAT LAYOUT FOR PRINTED-CIRCUIT BOARDS

You'll find it easier to keep components on a printed-circuit board aligned and neatly arranged if you try this simple tip. Instead of laying out the board with penciled guide

lines (they tend to erase themselves while you work), place a piece of perforated board over the copper laminated board, and spray with acrylic paint from a height of at least two feet. This will give you a grid of small dots on the circuit board to use as component centers and guides for the copper runs. After laying out the resist tapes, quickly slosh the board with lacquer thinner to remove the paint; if



you work fast, the tapes will not be affected. If you use the resistive ink method, the dots can be removed with an ordinary ink eraser. —Donald E. Lancaster

POPULAR ELECTRONICS

new concepts

increase efficiency and range...

MARK ANTENNAS

MARK V Colinear Gain Omnidirectional CB Base Station Antenna

Advanced concept utilizes full legal height of 20 ft. Has two in-phase elements, with feed point internally at center of antenna. Offers unusually low angle of radiation and maximum omnidirectional gain for extended range and coverage. Provides precise internal 52-ohm match and low VSWR over greater bandwidth. Extremely rugged.

MARK SM-27 Monowhip Sleeve Monopole Center-Fed Mobile CB Antenna

Unique mid-point excitation greatly lowers the angle of radiation to concentrate the maximum signal where you need it, provides most effective longer-range communications. Raised feedpoint helps overcome radiation pattern distortion and provides more uniform omnidirectional coverage. Low VSWR (less than 1.5:1) at 52-ohms impedance. Internally connected 17 ft. coaxial cable. Overall height is 6 ft. Extremely rugged. No insulator required. (Patent Applied for)

Advanced Line of CB and HAM Antennas The advanced-design MARK line includes a wide choice of unique base station, mobile, portable, and marine antennas—to improve efficiency in citizens band and amateur radio communications.

> See your B&K/MARK Distributor or write for Catalog HW21-P



DIVISION OF DYNASCAN CORPORATION

1801 W. BELLE PLAINE AVE. • CHICAGO 13, ILL. Canada: Atlas Radio Corp. 50 Wingold, Toronto 19, Ont. Export: Empire Exporters, 253 Broadway, New York 7, U.S.A.

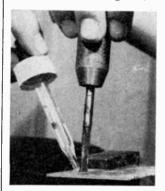
CIRCLE NO. 42 ON READER SERVICE PAGE

(Continued from page 20)

let strip behind the new base keeps line cords out of the way. -Rus Arnold

TETRACHLORIDE TAPPING TIP

If you use oil as a lubricant when tapping holes in metal, you may find that after a short time the oil gums, binds the tap, and



the tap breaks off. To prevent this sort of tragedy, try using carbon tetrachloride as a tap lubricant. Because of its high rate of evaporation. neither gumming nor binding will occur. and you'll have a cleaner job. The carbon tet

can be stored in an old medicine dropper bottle which will also serve as a convenient dispenser. However, make sure that the room is well-ventilated while you're using the carbon tet. —Robert K. Dye

NEAT LAYOUT FOR PRINTED-CIRCUIT BOARDS

You'll find it easier to keep components on a printed-circuit board aligned and neatly arranged if you try this simple tip. Instead of laying out the board with penciled guide

lines (they tend to erase themselves while you work), place a piece of perforated board over the copper laminated board, and spray with acrylic paint from a height of at least two feet. This will give you a grid of small dots on the circuit board to use as component centers and guides for the copper runs. After laying out the resist tapes, quickly slosh the board with lacquer thinner to remove the paint; if




you work fast, the tapes will not be affected. If you use the resistive ink method, the dots can be removed with an ordinary ink eraser. —Donald E. Lancaster

POPULAR ELECTRONICS

COMMUNICAT 10NO IN EVERY MODE **ONS**

against which all other professional receivers are judged century-from the pioneer days of radio and the design of the Comet PRO (circa 1920) to the modern SUPER PRO-600-an industry standard-Hammarlund's experience in communications dates back more than half a



ACTURING COMPANY A GIANNINI SCIENTIFIC COMPANY est 23rd St., New York 10, N.Y.

me complete technical data on: () CB Radio equipment Radio Equipment () Commercial/Industrial 2-Way Radio

STATE



chanical stability, expanded vernier tuning, all combine to make this a truly fun-to-work-with unit on AM, CW or SSB. HQ-180A General Coverage at its SSB Best General coverage receiver—540 KC to 30 MC—with every feature found in a Ham-Band-Only unit. In One Unit 2 Meters ... 6 Meters ... And 160 thru 10 Meters ... all in one superlative SSB receiver. Separate NuVistor front ends for both 6 and 2 meters, excellent electrical and me-IN AMATEUR RADIO HQ-170A-VHF All Popular Ham Bands

HQ-170A-\$429.00

IN CITIZENS BAND RADIO The CB-6 More

watts to the antenna, outstanding 0.5 μ Volt sensitivity, and superlative squelch and noise limiting. Extremely quiet with no signal. Extremely clear audio through the largest speaker in CB. commercial and business 2-way radio, the rugged CB-6 sets new standards Miles-Per-Message - Evolved from the priceless experience of producing neered equipment gets more miles-per-message through the three or more for reliability in CB communications. This compact, commercially engi-



West

bracket and PTT microphone Includes mobile mounting CB-6-\$179.50

Gentlemen

NAME ADDRESS

CIT

Please send me o () Amateur Radio

radio equipment and Hammarlund produced Outercom 2-way radio is a rapidly growing IN COMMERCIAL/INDUSTRIAL 2-WAY RADIO factor in the essential communications systems of public safety and public utility. Hammarlund is a major producer of 2-way

CIRCLE NO. 13 ON READER SI	ERVICE PAGE
----------------------------	-------------

COMMUNICATIONS IN EVERY MODE

against which all other professional receivers are judged century-from the pioneer days of radio and the design of the Comet PRO (circa 1920) to the modern SUPER PRO-600-an industry standard-Hammarlund's experience in communications dates back more than half a



HQ-180A-\$449.00

chanical stability, expanded vernier tuning, all combine to make this a truly fun-to-work-with unit on AM, CW or SSB. HQ-180A General Coverage at its SSB Best General coverage receiver—540 KC to 30 MC—with every feature found in a Ham-Band-Only unit. IN AMATEUR RADIO HQ-170A-VHF All Popular Ham Bands In One Unit 2 Meters...6 Meters... And 160 thru 10 Meters...all in one superlative SSB receiver. Separate NuVistor front ends for both 6 and 2 meters, excellent electrical and me-

HQ-170A-\$429.00

Miles-Per-Message - Evolved from the priceless experience of producing IN CITIZENS BAND RADIO The CB-6 More

watts to the antenna, outstanding 0.5 $_\mu$ Volt sensitivity, and superlative squelch and noise limiting. Extremely quiet with no signal. Extremely clear audio through the largest speaker in CB. neered equipment gets more miles-per-message through the three or more commercial and business 2-way radio, the rugged CB-6 sets new standards for reliability in CB communications. This compact, commercially engi



bracket and PTT microphone Includes mobile mounting CB-6-\$179.50

factor in the essential communications systems of public safety and public utility. radio equipment and Hammarlund-produced Outercom 2-way radio is a rapidly growing IN COMMERCIAL/INDUSTRIAL 2-WAY RADIO Hammarlund is a major producer of 2-way

W ()	HAMMARLUND
Frenchand I'ry	MANUFACTURING COMPANY A GIANNINI SCIENTIFIC COMPANY West 23rd St., New York 10, N.Y.
entlemen: ease send me complete te) Amateur Radio Equipment	echnical data on: () CB Radio equipment : () Commercial/Industrial 2-Way Radio
AME	
DDRESS	
ITY	STATE

PAGE



New Products

Additional information on products corered in this section is available from the manufacturers. Each new product is identified by a code number. To obtain further details on any of them, simply fill in and mail the coupon which appears on page 15.

TRANSISTORIZED C-R BRIDGE

The Model 62 capacitance-resistance bridge is one of a group of transistorized test equipment items manufactured by Nombrex in England and sold and serviced in the



Circle No. 75 on Reader Service Page 15

three ranges) can be checked for value, power factor, and leakage. The resistor bridge covers 10 ohms to 100 megohms in three ranges. Other features include: accuracy of better than 2%, a built-in indicator for bridge balance, and expanded capacitance and resistance scales. Price, \$32.25, with battery and instructions.

RECORDER TEST-TAPE

Tape recorder enthusiasts will be interested in the new prerecorded "Test-Tape" being marketed by Burgess Battery Company. It's the first step-by-step explanation, in sound, of how to be sure that your recorder checks okay for volume control, sound level, frequency response, fidelity, balance, and timing. It also tells you how to record sound on sound, splice, and edit. A 1200' tape, one side is recorded at 71/2 ips, the other at 3% ips. Price is \$1, when you buy it with one reel of unrecorded Burgess tape.

Circle No. 76 on Reader Service Page 15

United States by the Path Products Corporation. Power is supplied by a standard U.S.A. 9volt transistor batterv that fits inside the two-pound 65%" x 45%" x 25%" unit. Capacitors from 1 pf. to 100 μ f. (in

Is it a speaker, or is it a table lamp? According to Acoustica Associates, Inc., it's a lamp and two speakers.

The new "Omnisonic" system is comprised of a cylindrical wide-range electrostatic speaker in the form of a translucent lamp shade, and a basemounted front-loaded 6" dynamic woofer. Sound output is said to be delivered in a true 360° pattern from below 40 cycles to well over 25,000 cycles. The electrostatic speaker, including the fabric shade cover. is less than 14" thick, and consists of a diaphragm between two concentric wire mesh electrodes. The lamp-speakers come in a variety of styles and finishes. A hand-turned wooden Grecian-urn-



Circle No. 77 on Reader Service Page 15

shaped model is priced at \$229.50. Another model with a leather-covered cylindrical base costs \$209.50.

FM STEREO TUNER

Six major engineering innovations are claimed for H. H. Scott's new Model 312 transistor FM stereo tuner. They include "Comparatron" for silent automatic а stereo switching, "Flat Line Limiting" cir-



cuits for noisefree FM reception, a silverplated four-nuvistor front end, a.g.c.-controlled i.f. stages, solidstate seriesgate multiplex circuitry, and a "Bi-symmet-

ric" audio output stage. Usable sensitivity (IHF) is 2.2 μv . (minimum); signal-tonoise ratio, 65 db; distortion, under 0.8%; and drift, less than 0.02%. The frequency response (in stereo) of the Model 312 is ± 1 db, 30-15,000 cycles. Price, \$259.95.

INTERNATIONAL TIME INDICATOR

Amateurs and SWL's will be interested in the "I.T.I." clock announced by the International Time Indicator Company which eliminates the necessity of computing GMT, a.m., p.m., today or tomorrow, etc., in cities and countries around the world. The



Additional information on products covered in this section is available from the manufacturers. Each new product is identified by a code number. To obtain further details on any of them, simply fill in and mail the coupon which appears on page 15.

TRANSISTORIZED C-R BRIDGE

The Model 62 capacitance-resistance bridge is one of a group of transistorized test equipment items manufactured by Nombrex in England and sold and serviced in the United States by



Circle No. 75 on Reader Service Page 15

standard U.S.A. 9volt transistor batterv that fits inside the two-pound 65%" x 45%" x 25%" unit. Capacitors from 1 pf. to 100 μ f. (in three ranges) can be checked for value, power factor, and leakage. The resistor bridge covers 10

the Path Products

Corporation. Power is supplied by a

ohms to 100 megohms in three ranges. Other features include: accuracy of better than 2%, a built-in indicator for bridge balance, and expanded capacitance and resistance scales. Price, \$32.25, with battery and instructions.

RECORDER TEST-TAPE

Tape recorder enthusiasts will be interested in the new prerecorded "Test-Tape" being marketed by Burgess Battery Company. It's the first step-by-step explanation, in sound, of how to be sure that your recorder checks okay for volume control, sound level, frequency response, fidelity, balance, and timing. It also tells you how to record sound on sound, splice, and edit. A 1200' tape, one side is recorded at 71/2 ips, the other at 3% ips. Price is \$1, when you buy it with one reel of unrecorded Burgess tape.

Circle No. 76 on Reader Service Page 15

cording to Acoustica Associates, Inc., it's a lamp and two speakers.

"OMNISONIC" SYSTEM Is it a speaker, or is it a table lamp? Ac-

The new "Omnisonic" system is comprised of a cylindrical wide-range electrostatic speaker in the form of a translucent lamp shade, and a basemounted front-loaded 6" dynamic woofer. Sound output is said to be delivered in a true 360° pattern from below 40 cycles to well over 25,000 cycles. The electrostatic speaker, including the fabric shade cover. is less than 14" thick, and consists of a diaphragm between two concentric wire mesh electrodes. The lamp-speakers come in a variety of styles and finishes. A hand-turned wooden Grecian-urn-




Circle No. 77 on Reader Service Page 15

shaped model is priced at \$229.50. Another model with a leather-covered cylindrical base costs \$209,50.

FM STEREO TUNER

Six major engineering innovations are claimed for H. H. Scott's new Model 312 transistor FM stereo tuner. They include "Comparatron" for silent automatic a stereo switching, "Flat Line Limiting" cir-



Reader Service Page 15

cuits for noisefree FM reception, a silverplated four-nuvistor front end. a.g.c.-controlled i.f. stages, solidstate seriesgate multiplex circuitry, and a "Bi-symmet-

ric" audio output stage. Usable sensitivity (IHF) is 2.2 μv . (minimum); signal-tonoise ratio, 65 db; distortion, under 0.8%; and drift, less than 0.02%. The frequency response (in stereo) of the Model 312 is ± 1 db, 30-15,000 cycles. Price, \$259.95.

INTERNATIONAL TIME INDICATOR

Amateurs and SWL's will be interested in the "I.T.I." clock announced by the International Time Indicator Company which eliminates the necessity of computing GMT, a.m., p.m., today or tomorrow, etc., in cities and countries around the world. The

various time zones with over 100 cities, states, and countries are shown on the front panel. The center dial revolves once every 24 hours in a clockwise direction. You set the dial to the time in your zone by means of the center knob, and the time for any other part of the world can then be read on the dial. For 117-volt, 60-cycle a.c. operation. Price, \$11.95.

Circle No. 79 on Reoder Service Page 15

CONVENIENT OUTLET BOX

Simultaneous on-off switching of six different appliances is possible with the new

power outlet box offered by E-M Manufacturing Co., Inc. The box incorporates its own circuit breaker, and a long-lasting neon pilot light and a toggle switch both show whether current is on or off. Three models of the outlet box are available: Mod-



Circle No. 80 on Reoder Service Page 15

hand tools.

Made of high-

carbon, hot

drop-forged

tool steel, the

No. 86 "Elec-

tronic Snips" can also be

used for removing insula-

tion and for

cutting sheet

metals and

el 64, for home use, accepts only ungrounded plugs (\$7.95); Model 86, for garage or basement workshop, accepts both grounded and ungrounded plugs (\$9.95); and Model 37, for industrial use, is a heavy-duty 20ampere unit (\$17.95).

ELECTRONIC SNIPS

Fine wire and filament cutters for electronic assembly and service work have been added to the *Xcelite* line of professional



Circle No. 81 on Reader Service Poge 15

other light materials up to 0.025" thick. A conveniently located, thumb-operated latch keeps the snips closed, and a coil spring returns the blades to open position for smooth, continuous cutting. Over-all length of the snips is $6\frac{1}{2}"$, maximum length of cut $1\frac{1}{4}"$. List price, \$3.90.

HAM-BAND LINEAR AMPLIFIER

For amateur use on 80 through 10 meters, the NCL-2000 linear amplifier announced

by National Radio Company, Inc., is designed to provide 2000 watts SSB PEP, and 1000-watt c.w., AM, and RTTY operation. The output tubes are two RCA 8122 ceramic tetrodes intended specifically for highpower SSB service; available plate dissipa-



Circle No. 82 on Reader Service Page 15

tion is 800 watts. A solid-state power supply is built in. The NCL-2000 utilizes a passive, untuned grid circuit so that it may be adjusted to allow excitation to full output from any transmitter or transciever providing from 20 to 200 watts of peak drive. This circuit also permits the amplifier to be used as a dummy load. Measuring only $7\frac{6}{6}$ " x $16\frac{3}{4}$ " x $12\frac{3}{4}$ ", the NCL-2000 is priced at \$585.00.

HAND RIVETER

An easy-to-use hand riveter resembling a pair of pliers is now available from *Brookfield Associates*. The "Rivet-All" riveter is



said to fasten virtually any two materials together. You simply insert a "Klik" rivet in a pre-drilled hole, place the riveter head

Circle No. 83 on Reoder Service Poge 15

over the rivet mandrel, and squeeze the handle. The rivet is clinched and the mandrel broken off, leaving a tight, vibrationproof joint. Price, \$5.95 with supply of rivets; extra rivets, 98 cents.

DRY BATTERY REPLACEMENT

The "Lectrocell" will permanently replace the dry battery used in any vacuum-tube

voltmeter to enable it to measure resistance. Manufactured by *Lectrotech*, *Inc.*, it is a miniaturized power supply of exactly the



Circle No. 84 on Reoder Service Poge 15


same size and shape as the battery it replaces. It can be installed in a few minutes and, once in place, furnishes the $1\frac{1}{2}$ volts

New Products

(Continued from page 25) of d.c. formerly supplied by the dry battery. Price, \$3.95.

FM STEREO TUNER-AMPLIFIER

Featured in the new 80-watt FM stereo tuner-amplifier introduced by Sherwood Electronic Laboratories, Inc., is a powered center channel for direct connection of



Circle No. 85 on Reader Service Page 15

middle channel or extension mono speakers. The S-8000IV also has a front panel stereo headphone jack and a separate speaker disabling switch. Sensitivity is $1.8 \ \mu v$. (IHF), FM distortion $\frac{1}{3}\%$ at 100% modulation. A 2.4-db capture effect eliminates stereo broadcast background noise, and special FM interchannel hush circuits suppress between-station noise. Accurate tuning is insured by a D'Arsonval zero-meter. Price, \$329.50; optional leatherette case, \$9.50; walnut cabinet, \$29.50.

HI-FI SPEAKER LINE

Jensen Manufacturing Company has announced a new line of hi-fi speakers, the

DELTA series. which consists of three models. The DL-220 (shown in the photo) is a 3element, 12" coaxial unit which provides 25-cycle resonance, has a frequency range of 25 to 16,-000 cycles, and is priced at \$34.75. The DL-120 is a dualcone 12" speaker with a frequency range of 40 to 15,-000 cycles, priced at \$21.50. A dual-cone 8" speaker, the DL-



Circle No. 86 on Reader Service Page 15

80 has a 50 to 15,000 cycle range and costs \$15.25. Power capacity of all three units is 20 watts.



VETERAN APPROVED BAILEY INSTITUTE OF TECHNOLOGY	Name	ELECTRONICS
1930 S. Vandeventer, St. Louis, Mo. 63110	AddressState	AUTOMATION
CIRCLE NO. 3	ON READER SERVICE PAGE	

INTERNATIONAL'S NEW EXECUTIVE 750-H CITIZENS BAND TRANSCEIVER ... FOR PEOPLE WHO EXPECT THE VERY BEST*



The International **Executive 750-H** introduces a transceiver that is quickly adaptable to all types of mobile or base installations.

The remote console, which is normally installed under the auto dash, has a new companion speaker console. It may be combined with the remote unit or mounted separately. The speaker makes a perfect base when the remote console is used on a desk. Provision has also been made for adding an S/meter.**

What's more, the Executive 750-H is loaded with extra performance features; such as, 23-crystal controlled channels, illuminated channel selector dial, a new speech clipper, increased selectivity, new connections for easy cabling.

The Executive 750-H is complete with crystals, mounting rack for the remote console, trunk mounting rack for the set, push-to-talk microphone, power cable kit, plus all necessary connecting cables. Operates on 6 vdc, 12 vdc, or 115 vac.

Your International dealer has a liberal trade-in plan. Step up to an Executive 750-H today!

/DU-M LOUAY! 18 NORTH LEE . OKLAHOMA CITY, OKLA. CIRCLE NO. 15 ON READER SERVICE PAGE

(3)

The Executive 750-H consists of three units: (1) the

remote console, which turns the set (in the trunk) on or off, adjusts speaker volume and squelch; (2) the

speaker console; (3) the main set which houses all other transmitting and receiving components.

*Performance-Construction-Design-Components **S/meter available as an accessory item.

WRITE TODAY FOR OUR 1964 CATALOG.

27

CO. INC.



WHAT THE "EDU-KIT" OFFERS YOU The "Edu-Kit" offers you an outstanding PRACTICAL HOME RADIO COURSE at a rock-bottom price. You will learn radio theory construction and servicing You would learn how in a bin-reasional manner, how to service and trouble-shoot tradios. You will learn how to work with punched metal chassis as well as the new Printed Circuit chassis. You will learn the principles of KF and AF amplifiers and oscillators, detectors, rectifiers, test equipment. You will bear and practice code, using the Progressive Coile Os-ciliator. You will build 20 Receiver, Transmitter, Code Oscillators, jector circuit, and learn how to ouerate them. You will receive an excellent background for TV. In brief, you will receive a basic price you pay, only \$20.05 complete. PROGRESSIVE

PROGRESSIVE TEACHING METHOD THE KIT FOR EVERYONE

TEACHING METHOD The Progressive Radio "Edu KIL" is the foremust educations universally accepted as the standard in the field of electron-ics training. The "Edu-Kil" uses the modern educations principle of "Learn by Doing." Fadia. Gradually, in a progress sive manner, and at your own rate, you construct more add vanced multi-tube radio circuits perding fractually fraction for training and rehabilitation. These circuits operate on your regular AC or DC house current. THE "EDU-KIT" IS COMPLETE

These circuits of parts of years in the "experiences in the field regular AC or DHE "EDU-KIT" IS COMPLETE THE "EDU-KIT" IS COMPLETE THE receives all parts and instructions necessary to build 20 different radio and electronic circuits, each guaranteed to determine. The "tig version of the sockets, variable, electrolytic, mica, ceramic and paper dielectric condensers, resistors, it estips, colls, having, punched metal chassis, instruction Manuals, howkup wire, saider, scientum recifiers, volume controls, the sockets, hardiware and instructions, You also receive a useful set of tools, pliers and instructions, You also receive a useful set of tools, pliers and instructions, You also receive a useful set of tools, pliers and instructions and a set powered, dynamic Radio and Electronics out and the progressive Signal Tracer and the Progressive Signal infectorines to the "Edu-Kit" are 100°S uncon the restored in and Electronics outrais is only Science. The undue Signal infector, and the restorements of the methed in set of tools, of the sock and a set of tools of the sock of t

28

e Mem Amateur





Old-timers in the ham ranks who fondly recall the "8JK" beam antenna will welcome news that the inventor, Dr. John D. Kraus, W8JK, is still using his antenna experience to good advantage. For the past decade, Johnny Kraus has supervised the radiotelescope research program at Ohio State University. According to a recent announcement, W8JK has found evidence that the galaxy of which our sun and solar system are small members may have a halo of radio energy. By the way, the antenna at the 8JK project is a movable reflector 260 feet long and 100 feet high!



This year is the 50th anniversary of the National Radio Institute, Washington, D. C. In 1909, James E. Smith, a young high school teacher, saw the vast possibilities in "wireless" and some five years later had developed a radio correspondence course. This marked the beginning of the National Radio School (later the word "School" was dropped and "Institute" substituted). Continuously in business throughout these 50 years, NRI has taught radio or electronics to over 750,000 students. Congratulations!

.

The new Boy Scout Electronics Merit Badge was recently awarded to the first 32 scouts to qualify in the New York-New Jersey area, with Robert W. Sarnoff, chairman of the board of NBC, taking part in the ceremonies. To earn the badge, a scout must know how to read and draw schematics, labeling components and explaining their purposes. He must also wire a circuit, and complete a special project in electronics.

One thin dime sent to Supreme Publications, 1760 Balsam Rd., Highland Park, Ill., will buy you the new "1964 Master Index to Supreme Publications." The Index lists every radio and TV set included in the various volumes of Supreme's "Most-Often-Needed Servicing" manuals. It normally goes for two bits, but if you say you saw it in P.E., you get the special price.

MORE AND MORE CB'ERS ARE MOVING UP TO...

TR-70C MOBILE Now anailable with PS-101.A.C. Power Supply







PERFORMANCE ENGINEERED

TRAM

Designed from the start with one important thing in mind – top performance. The receiver sensitivity is .1 uv. for 300 milliwatts of audio. Adjacent channels are 60 db. down. A minimum of 3.5 watts of output and keyed compression mean you will get out like you never have before.


BUILT-IN QUALITY

Every set is carefully assembled, using the finest materials available, and is carefully inspected at each step along the way. Tram Electronics, Inc. believes you buy a CB Transceiver to use, not repair.

GUARANTEED RELIABILITY

The Tram Electronics people make every effort to make each set perfect...for continued top performance in hard use. If your new Tram does not perform to your expectations — use your unconditional 10 day return privilege for an exchange ar full refund.

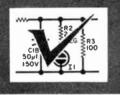
P.O. BOX 187,		ELECTRONICS INCORPORATED	
Please send by return mail at no obligation, detailed information	Nome		
and specifications on TRAM Citizens Band equipment and my FREE TRAM ANTENNA BANNER	Street		
	City	Stole	



Endless magnetic tape magazine for IIIST automatic and continuous playback, instantly converts any reel-to-reel tape recorder to a continuous player. Ideal for party music, helping children with studies, language practice, sleep learning, unlimited commercial use. END Fits any recorder • No threading No rewinding
 Plays 15 minutes -repeats automatically . Record or erase as with standard rewind ΤΠ tapes. Always ready for use. \$9.75-at most audio Visual and Recording equipment dealers or sent postpaid. Satisfaction guaranteed. Cousino Electronics Corp., Dept. PEM 1941 Franklin Ave., Toledo, Ohio 43624 Cousino AUDIO-VENDOR CIRCLE NO. 7 ON READER SERVICE PAGE send for NEW FREE CRYSTAL CATALOG with NEW TRANSISTOR OSCILLATOR CIRCUITS **Citizen Band Class** D Crystals 3rd overtone — .005% tolerance — to meet all FCC requirements. Hermetically sealed HC6/U holders. $^{1}2^{\circ}$ pin spacing. .050 pins. (Add 15c per crystal for .093 **\$7**95 - FACH pins). All 23 channels frequencies in stock: 26.965, 26.975, 26.985, 27.005, 27.015, 27.025, 27.035, 27.055, 27.065, 27.075, 27.085, 27.105, 27.115, 27.125, 27.135, 27.155, 27.165, 27.175, 27.185, 27.205, 27.215, 27.225, 27.255. RADIO CONTROL CRYSTALS IN HC6/U HOLDERS-SIX FREQUENCIES In stock for immediate delivery (irequencies inside in measure cycles); tolerance 00.00, 15° pin open and 10 amounts, 10° pin open and 10° pin (add Se per crystal for postage and handling) ORDER FROM CLOSER PLANT DEPT. P 1000 Crystal Drive FORT MYERS, FLORDA Phone 813 WE 6-2109 Division of CTRONIC 4 TWX 813-334-2830 s, AND WHITEHALL 4117 W. Jefferson Blvd. LOS ANGELES, CALIF. Phone 213-731-2258 PORAT TWX 213-737-1315

CIRCLE NO. 31 ON READER SERVICE PAGE

Operation



HROUGH THIS COLUMN we try to make it possible for readers needing information on out-dated, obscure, and unusual radioelectronics gear to get help from other readers. Here's how it works: Check over the list below. If you can help anyone with a schematic or other information, write him directly-he'll appreciate it. If you need help, send a post card direct to OPERATION ASSIST. POPULAR ELECTRONICS, One Park Avenue, New York, N.Y. 10016. Give the maker's name, the model number, year of manufacture, bands covered, tubes used, etc. Be sure to print or type everything legibly, including your name and address, and be sure to state specifically what you want, i.e., schematic, source for parts, etc. Remember, use a post card; we can handle them much faster than letters. Don't send a return envelope; your response will come from fellow readers. Because we get so many inquiries, none can be acknowledged, and POPULAR ELECTRONICS reserves the right to publish only those requests that normal sources of technical information have failed to satisfy.

Schematic Diagrams

Stromberg-Carison radio/phono combination, ser. 414237, circa 1940 FM, AM, s.w. Push-button tuning, 14 tubes. (Chris Nystrom, 1615 W. Oakton St., Arlington Heights, Ill. 60004)

Radiotone transcription center, Model HR-8, about 1946, made by Radiotone Corp, N. Hollywood, Calif. (R. A. Kerr, Jr., 1714 Heritage Ave., Placentia, Calif.) RCA Victor 12" TV receiver. Model 8TS-30. Covers channels 1-13. (R. M. Gabrielson, 728 Eagle Rock Ave., West Orange, N.J. 07052)

Lectra Laboratories Model LV-2 wave generator used in therapy work, about 1941. (J. E. Willson, 19 Ivy Lane, Glen Burnie. Md. 21061)

Tructone Model D692, 3-band, 10-tube receiver, about 1950. Made by D.R.C. Factory, Detroit. (Keith Toliver, 632 West Southern, Springfield, Ohio)

Crosley Model 9-408 TV set, ser. 3311, 28 tubes. (Sam George, 2237 Brown Rd., Lakewood 7, Ohio)

Sentinel Model 242, 3-way portable, about 1940-41. (Russel E. Thorpe. 15552 Stone Ave., N. Seattle, Wash. 98133)

RCA Model AVR-20-A aircraft receiver. Covers 2.3-6.5 mc. (Rowie Precuco, 3944 Dearborn Ave., Sarasota, Fla.)

Brunswick Model 5 KRO receiver, ser. 156966, vintage 1928. Tunes 550 kc.-1400 kc. (Robert H. Wilson, 8 Del Ray Ct., Vallejo. Calif. 94590)

Aeronautic 6-tube BC-s.w. phono console. (John Taylor, 22036 Hart St., Canoga Park, Calif. 91304)

Coronado BRC Model 6D115-6 a.c.-d.c. receiver, chassis 856199, 1947. (D. G. Soderling, 6507 Grand Ave. S., Richfield 23, Minn.)

Zenith Model 5-R-312 AM radio, circa 1930-40(?). (Harry Walters, 1513 Brinton Rd., Pittsburgh 21, Pa.) SCR-284/T4 radio transmitter-receiver, ser. 14, made by Philco. (D. Mirto, 409 Church St., Ambler, Pa.)

(Continued on page 32)

POPULAR ELECTRONICS

Give your mobile

installation this PROFESSIONAL "SPRING" TUNE-UP!

Brand new from the Antenna Specialiststhe professional touch to dress Jp and power up your mobile rig! Famous high-performance, low-noise A/S base-load design . . . "17-7" stainless steel whip (bend it in a "ull circle, snaps back to perfect vertical!) fine-tuning adapter built-in. Nowavailable with a beautiful, functional stamless steel shock spring. Complete with cable and connectors, wide choice of base mounts. Tool over to your CB dealer today!

M-124

"SUPER MAGGIE MOBILE" CB ANTENNAS

(Nevest "Hot Rod" to match perfectly the great M-117 "Super Magnum" base artenna)

the

"SPRING" TUNE-UP FOR YOUR PRESENT ANTENNA! M-126 CONVERSION KIT

Spring, adapter, wrench, all hardware for adding Shock Spring to M-67, M-73, M-74.



amost forgot...

Send for details on our ZEOS AC ELECTRIC GENERATORS

Noise-free pcrtable power . . . 12 models.


'M "Stripes of Quality"

12435 Euclid Ave., Cleveland, Ohio 44106 Export Div.: 64-14 Acodsida Ave., Woodside 77, N.Y.

specialists co.

CIRCLE NO. 2 ON READER SERVICE PAGE

31




inquire about Electronics at MSOE

Planning your space age engineering education now, will enhance your career later. Find out about MSOE programs in Electronics, Computers, and Electrical Engineering.

Obtain all the facts about courses leading to 4-year Bachelor of Science and 2-year Associate in Applied Science degrees. Find out about MSOE scholarships, financial aids, job placement opportunities, and other services.

Assure yourself of a bright future in the exciting field of space age engineering and technology. Write for your Free "Career" booklet which will tell you about educational advantages at MSOE.



Operation Assist

(Continued from page 30)

RME Model 70 communications receiver, ser. W94. (Tom Carter, Blue Mountain Ranger Station, Prairie City, Oregon 97869)

Monarch Mfg. Co. Model 12N signal generator, 100 kc.-28 mc. (Frank W. White, 4762 Wheeler Ave., Jacksonville 10, Fla.)

 $Wilcox\ Electric\ Model\ S-101\ receiver,\ 1941.\ Tunes\ 195-425\ kc.\ (Bradley\ J.\ Thompson,\ 347\ Davis\ St.,\ Greenfield,\ Mass.)$

Precision Apparatus Corp., Model 860 multi-range VOM. (T. T. Balan, 5577 Waterbury Ave., Maple Heights, Ohio 44137)

Freshman Masterpiece receiver, ser. E29063, about 1925. (J. W. Perkins, 76 Florence St., Green Ridge, Pa. 19014)

Zenith Model 5907 receiver, 8 tubes plus magic eye, about 1939; Zenith Model 6815 6-tuber, about 1937. (Peter Bartlett, 1866 Main St., Marshfield Hills, Mass.)

Mains Model 48A a.c./d c. table radio, 4 tubes. (Steve Konon, 416 Maple Ave., Uniondale, L.I., N.Y. 11553) Deico Model R1118 BC-s.w. receiver, made by United Motor Service Inc. (Harlan H. Schomburg, Route 3, Madison, Wis. 53713)

Zenith Model 6-S-229 6-tube receiver. Covers .55-18 mc. (Danny Wilson, R.R. 2, Manchester, Okla. 73758)

BC-197 receiver, ser. 124, 1934. Tunes 100-1000 kc. Made by Hygrade-Sylvania Corp. for Signal Corps. (Fred Marx. 251 W. 74 St., New York 23, N.Y.)

Schuttig & Co. Model RCP s.w. receiver ser. 310, made for CAA. Tunes 0.2-30.0 mc. (D. F. Clark, 85 Fifth St., Gilroy, Calif.)

1P-94/APA-17 radar Indicator. (Terry L. Prajsner, 9217 Schrier Rd., Rossford, Ohio 43460)

Eagle neutrodyne receiver, about 1923. Has five 201-A tubes. (Merideth Funk, 1619 Howe Ave., Apt. C, Sacramento. Calif.)

Arborphone Model 27 TRF receiver, circa 1926. (Michael K. Dunn, Route 1, Box 398, Chippewa Falls, Wis.)

Crosley Model 51 two-tube receiver, about 1925, ser. 37201E. (G. Barber, 18 Landis Dr., Las Vegas, Nev. 89110)

RCA Radiola Model AR920 receiver. Has 8 tubes, is battery-operated. (Howard C. Fisher, R.D. #6, Washington, Pa.)

United American Bosch Model 470 Vibro-power receiver. Has 7 tubes, 4 bands. (Willie Stockton, Jr., Box 11, Elgin, Texas 78621)

Special Data or Parts

Radio City Products Model 322 tube tester. Tube chart and manual needed. (E. W. Usakowski, 9820 Flatlands Ave., Brooklyn 36, N.Y.)

Supreme Model 599A tube tester. Tube settings wanted and info for making adapters 3742-9545X, 9544. (Leo G. Smith, R.D. =1, Box 375B, Sandy, Utah 84070)

Philco 10C853 record player, about 1941, and HR-1 home recording kit (39-7081). Schematic and operating info needed. (Fred Brakeall, 101 Tulip Lane, Dayton, Ohlo 45432)

Magnovox Model D TRF receiver, No. 6064, circa 1925. Schematic, battery connections and voltages, and other info needed. (Bill Verduin, 84 Ridgewood Rd., Chagrin Falls, Ohio)

Philco Model 91 BC receiver, circa 1934. Manual, schematic, and sources for replacement parts wanted. (Keith Thompson, Route 5, State Park Rd., Greenville, S.C. 79609)

Emerson 2-band BC and s.w. 5-tube radio, about 1948. Data and schematic needed. (Frank A. Shevock, Jr., 268 Miller St., Luzerne, Pa. 18709)

BC-654A surplus communications receiver made by Crosley. Tech manual, schematic and equivalents for tubes needed. (John Weaver, 1929 Arnold, Topeka, Kan. 66604)

BC-221-AN frequency meter, ser. 4, made by Allen D. Cardwell Corp. Manual TM 11-300-AN needed. (I. Simmons, Bloom, Ken. 67833)

(Continued on page 34)

NOW IT'S A BREEZE to paint everything you see here including the roomwith the WORLD'S FIRST ROTARY ACTION PAINT GUN!

ONLY THE SLORD ASHLAND ROTARY ACTION PAINT GUN.





over a full foot-and-ahalf swath with one pass ...



caint within inches



Covers 300% more width

Now you can do 100 Sq. ft, of surface in minutes-because you cover three times as much area on each stroke, with the Sloan-Ashland Rotary Paint Gun. You cover a full foot-and-a-half swath with perfect control. Big job or small . . . inside or outside ..., whether you're spraying paint or other fluids - nothing does the work as quickly, as easily as this amazing paint gun!



Oval spray-and wide feathering around eiges make precise work difficult, requires extensive masking

POLISHES AND OTHER LIQUIDS.

- No costly compressors
- · No nozzles, needles, strainers to cloa
- No air hoses to drag
- · No flimsy vibrators
- 2-SPEED OPERATION for perfect control of light and heavy liquids.
- . FINGER-TIP CONTROL OF PAINT FLOW - trigger lets you start and stop spraying instantly
- ADJUSTABLE GATE FOR EX-ACT WIDTH OF SPRAY YOU WANT-from ¼" to 18"-can't ever clog in operation.



in each stroke than a 6" brush or roller ...

Straight line spray and minimum of feathering gives you perfect control for the most precise painting.

Sloan-Ashland Paint San.

All yours with practically NO MISTING - NO OVERSPEAY-CAN'T EVER CLOG IN OPERATION!

CLAMP-ON CAN holds full

- PAINT VOLUME CONTROL lets you deliver just the amount of paint-desired to the working surface
- · For 115V AC operation
- · Fully guaranteed
- ALUMINUM DIE CAST HOUSING for light weight and rugged durability
- . CAN'T EVER CLOG IN OPERATION Powerful GE motor and rotary action spin the paint at a steady 17,000 RPM steady 17,000 RPM actually makes the Sloan-Ashland Paint Gun impossible to clog in operation!
- Reduces misting and overspray to a minimum. Eliminates 90% of usual masking! No more need to cover everything in sight.

AMAZINGLY EASY TO CLEAN OR CHANGE COLORS ... Fill container with water or proper solvent, run gun for a minute or two. That's all there is to it! No mess, no bother!



American Products Division, 589 Broadway, New York 12, N.Y. Send me your new Sloan-Ashland Rotary Paint Gun. I may use it for seven days free, and return it at your expense if I am not fully satisfied.

Also-Send me two free quarts of Spred Satin Paint (worth \$4.30) which I may keep and use whether or not I agree to buy the Sloan-Ashland Rotary Paint Gun.

If I do agree to keep it, I will pay only \$8.50 a month until I've paid the low price of just \$59.95 (plus shipping and handling).

(Please print)

Zone____State___

Name. Street.

City.

Where employed_

Home phone number____

An Important Message for CB'ers



NEW TRANSISTORIZED VIBRATOR For Easy Plug-in Replacement

- Boosts Efficiency
- No Mechanical Noise \$0.95
- No Moving Parts
- 90 Day Guarantee

Available in two types (P or N) to cover all CB makes and models. Your set requires only one. Ask your dealer which type fits your set or write RaeCo direct for complete information.

RaeCo, Inc. Dept. P-8, 1351 Deloss, Indianapolis, Ind. 46203

CIRCLE NO. 39 ON READER SERVICE PAGE

NEW - - by KUHN AM/FM VHF RECEIVER

New model now covers 26-54 and 88-174 MC in eight overlapping calibrated bands with large full vision dial. New circuitry. High sensitivity. Ideal for listening to Aircraft. CB, Police, Fire, Amateur, of other signals as well as regular FM broadcast stations. Complete-ly self-contained with headphone jack for private listening.



FIRE

353B \$59.95 jack for private listening. inc. FET

POLICE



AIRCRAFT



.

Transistorized, directly tuneable converter. Powered with self-contained mercury cell. Excellent sensitivity and stability. Designed for car, home or portable receivers.

water of the second sec

Order today or send for free catalog on full line of converters and receivers for every application.



CIRCLE NO. 17 ON READER SERVICE PAGE

Operation Assist

(Continued from page 32)

Heathkit Model V1 VTVM. Meter replacement needed. (L. J. Leigh, 409 McDonald St., Oconto, Wis.)

GE Model A-82 8-tube, 4-band superhet, table model. Alignment data and schematic needed. (O. Laney, 9008 Eton Rd., Silver Spring, Md. 20901)

Philco Model 90 9-tube superhet, about 1937. Parts source and schematic wanted. (John Liqua, 224-30 Horace Harding Blvd., Bayside 64, N.Y.)

Oregon Electronics Model A2 variable regulated power supply. Parts list and schematic needed. (Kenneth Ogston, Box 441, Boise City, Okla.)

National HRO 9-tube communications receiver, about 1938. Plug-in colls needed for long, medium-, and short-wave bands. (Donald Marcinuk, 524 N. Main St., Southampton, N. Y. 11968)

Magnascriber Modei 160 deluxe wire recorder, made by Standard Business Machines Co. Schematic, adjustment data, and manual needed. (Dallas H. Waltman, 17 E. Mason Ave., Alexandria, Va. 22301)

Geloso G 307/108 AM-FM receiver made in Milan, Italy. Tube replacement numbers wanted. (Robert E. Henning, 110 N. Front St., Darby, Pa.)

Douglas electronic organ. Source of supplies needed. (B. R. Hartz, 45 Vermilion Way, Levittown, Pa. 19054)

RCA Radiola III, Type R1, Model 405965, circa 1924; tunes 220-550 meters. Manual, schematic, battery info and source for WD-11 tubes needed. (Carl Underwood, Meilwood Dr., New Lexington, Ohio)

Col-R-Tel color converter, using color wheel and 7-tube circuit, about 1954. Schematic and installation instruc-tions wanted. (Ken Templin, 738 S. Church, Jacksonville, Ill. 62650)

Atwater Kent TRF receiver, chassis type L, ser. 623147. Tech data, schematic, and PM replacement for original Type N speaker needed. (R. A. Gulifoli, 2353 Larkin St., San Francisco, Calif. 94109)

Westinghouse one-tube (WD-11) receiver, circa 1914. Any data or info will be appreciated. (Ernest Herzog, 1239 Otis Pl., Bethlehem, Pa.)

Heddon Models DC7 and DC8 12-kc. metal detectors, (Frank J. Falkner, 9507 N. 12 St., Phoenix, Ariz. 85020)

Graybar 700 broadcast receiver, 9 tubes, circa 1930-35(?). Schematic and alignment data needed. (Alan E. 35(Frisbie, 161 N. Thompson St., Hemet, Calif. 92343)

Fada Neutro Jr., Model 195-A, about 1923. Battery and hookup info needed. (John P. Brand, Chisago City, Minn.)

RCA "Rider Chanalyst," Models 162 and 162A. Manual, schematic, other technical data needed. (David Earman, 327 Pullega Cir., Staunton, Va. 24401)

Model D-120 depth indicator, about 1955. Sonar Operating manual and schematic needed. (Charles W. Burnham, 789 Jim Isle Dr., Charleston, S.C. 29407)

Hallicrafters S-20R receiver. Service manual needed. (Ing. Roberto Pflucker C., Apartado N. 3126, Lima, Peru)

Meissner Signal Shifter (Model EX), circa 1940. Schematic and modification suggestions wanted. (Dave Mar-tin, K7VOC, 3802 West State Ave., Phoenix, Ariz. 85021)

DuMont Labs Type 274A oscilloscope. Manual needed. (Leonard Rogoza, 1926 W. Cornelia Ave., Chicago, Ill. 60657)

Westinghouse Model TBW-3 transmitter. Manual needed or info on how to operate. (B. R. Adams, West Yadkin School Electronics Club, Hamptonville, N. C. 27020)

Olymple-Opta Type 5146 T/W console with Phillips phono built in, chassis 5700-2987, made in West Ger-many. Schematic and technical data needed. (R. H. Patrick, 2237 Mason Dr., Savannah, Ga.)

Atwater Kent Models 20 and 49, Freshman Master-plece. Info on battery voltages and schematics wanted. (Rod R. Hogg, 715 N. Sheridan, Minneapolis, Kan. 67467)

Harvey-Wells XN-25 transceiver, about 1943. Service manual and schematic wanted plus alignment proce-dure data. (James Sims, Box 68, Hingham, Mass. 02043) -30-

You get two very important benefits from this great new CB transceiver:

Hallicrafters performance standards.
 Change from a \$100 bill.



You also get a flock of other, very useful benefits that help to make the CB-7 the greatest transceiver value in citizens band history.

 New design concepts give you great economy with no sacrifice in performance.

omplete

- Six channel, crystal controlled convenience.
- New all-electronic push-to-talk circuitry.
- Highly compact new size (only 12" x 5" x 7")... same great "drop-down" chassis feature as CB-3 series.
- Nothing else to buy! Ready to operate either base AC or mobile

DC, including all necessary power cords and mounting bracket.

- Standardized channel crystals interchangeable in all Hallicrafters transceivers.
- Accommodates all CB-3 Series accessories: HA-9 S-Meter; HA-11 Noise Eliminator; HA-12 Encoder/ Decoder; HA-13 VFO.
- Full 100% modulation capability; sensitivity 1 μv for 10 db. S + N/N ratio; power input 5 watts, receive output 2 watts.



5th & Kostner Aves., Chicago, Illinols 60624

The new ideas in communications are born at ...

Export: Hallicrafters International Div.; Canada: Gould Sales Co., Montreal, P.Q.

CIRCLE NO. 12 ON READER SERVICE PAGE

new Allen type screwdrivers

work faster, easier ... reach where wrenches won't go



POP'tronics Bookshelf

BEGINNER'S GUIDE TO ELECTRONICS by Terence L. Squires

Although this book may be somewhat difficult to obtain in North America, we suggest that those of our readers who are just starting out in electronics ask for it at their local bookstores. Mr. Squires has covered almost the entire field of electronics with his direct, easily read, non-mathematical text. Scores of line drawings further provide a "short-cut" study (the author's own words) of the field. Recommended.

Published by George Newnes Ltd., Tower House, Southampton St., London W.C.2, England. Hard cover. 196 pages. Price, 15 shillings.

RADIO REGISTRY—INDUSTRIAL RADIO SYSTEMS

Getting fatter year by year is this callbook of VHF and UHF stations licensed by the Federal Communications Commission in the Industrial Service. In this category are stations in the power utility, petroleum and gas, forestry, press, motion picture and VHF maritime fields. Details on frequencies, power, number of mobiles, etc., are included.

Published by Radio Magazines, Inc., Box 629, Mineola, N.Y. \$22 pages. Soft cover. \$8.00.

AUDIO AND ACOUSTICS

by G. A. Briggs

Great Britain's man-of-audio, the irrepressible G.A. Briggs, has favored Americans with another set of his "personalized" facts and opinions on hi-fi. If you are technically oriented and a stereo enthusiast, then Briggs' books are your meat. His style of writing (this is a gratuitous term—the Briggs.

POPULAR ELECTRONICS

fixed handle SCREWDRIVERS 11 hex sizes: .050" to ¼" Precision formed, alloy steel blades Shockproof, breakproof,

amber plastic (UL) handles detachable BLADES

8 hex sizes: ¼" to ¾" Fit all "99" Series handles Available singly as a set of six in free plastic pouch — or in roll kit with handle

XCELITE INC. • 20 BANK ST., ORCHARD PARK, N. Y. Please send free literature N763.

CIRCLE NO. 35 ON READER SERVICE PAGE

state & zone

city



latest addition to a long line of winners

A professional communications mobile microphone that's now available for CB use! It's all new . . . all quality . . . and it goes right at the top of Turner's already fine line of CB microphones.

Be the first in your area to upgrade your present CB equipment, install the new Turner 333. This carefully crafted instrument includes the noise cancelling feature. It's equipped with a shielded Koiled Kord that is so long-lasting that it's used professionally on police cars, taxicabs, etc. The 333 features a rugged, modern design in a high impact cycolac case. Tailored voice response.

THE TURNER MODEL 333...BEST WAY YET TO LEND PROFESSIONAL QUALITY TO YOUR CB RIG.

Send today for TURNER'S Full Line Catalog







MICROPHONE COMPANY 946 17th Street N.E. Cedar Rapids, Iowa

In Canada: Tri-Tel Associates, Ltd., 81 Sheppard Ave. West, Willowdale, Dintario Export: Ad Auriema, Inc., 85 Broad Street, New York 4, N.Y. CIRCLE NO. 33 ON READER SERVICE PAGE

THIS IS THE YEAR OF...



GC Electronics' NEW Globe President VIII is sure to be elected the "chairman communicator of the year"! Plusfeatures include: Maximum 5 watt input...5 tube transmitter performance • 8 crystal controlled channels— Receive and Transmit • 23 channel tunable receiver • Frequency "spot" switch • Adjustable squelch control • Iliuminated "S" meter/modulation indicator • Built-in Public Address system • Press-to-talk relay operated • Tri-purpose power supply: 117 AC—6 and 12 Volts DC • 18 tube performance!

Send for complete specifications. Write to:



Get Neighbors Off the Warpath. A Gavin CB-T Filter stops TVI...gives you top power at your antenna. Reach further. Pamper your neighbors. See your Gavin distributor, or mail wampum (check or m. o.), direct.

only \$9.95



Bookshelf

(Continued from page 36)

books read like a day-to-day diary) is fascinating and lively, full of personal observations and commentary on the hi-fi scene. This book started out to be an updated version of the 1949 *Sound Reproduction*, but to keep it in a semi-popular vein and available at a modest price, facts and opinions, observations and test results are fired at the reader in broadsides. One can't help admiring this stripped-down text. Particularly recommended.

Distributed in U.S.A. by Herman Publishing Service, Inc., Stamford House, Stamford, Conn. 168 pages. Soft cover. \$2.95.



THE STORY OF THE LASER

by John M. Carroll

This is one of the first cracks at what will probably become a popular book topic in the next few years. The laser and its predecessor, the maser, are described in this book in terms that can be understood and appreciated by a non-technical reader. The historical development of both devices is carefully traced, and appropriate credits are given to the inventors and laboratories that have accomplished so much in so few vears. Future uses of the laser are also examined in detail. There are no construction details---in case you should want to build your own-but the book does contain a reasonably good bibliography with which more information can be sought.

Published by E. P. Dutton & Co., Inc., 201 Park Ave. South, New York 3, N. Y. Hard cover, 182 pages, \$3.95.



The second convention of the International Amateur Radio Club, to be held in Geneva Sept. 5-6, will have as its theme "The Future of Amateur Radio." Reservations to attend and requests for a copy of the IARC magazine, "4U1ITU CALLING," should be sent to the Secretary, International Amateur Radio Club, Geneva, Switzerland. Magazine requests should be accompanied by four International Reply Coupons. Established in 1962 at the headquarters of the UN's International Telecommunications Union, the IARC has as its purpose the world-wide encouragement of amateur radio.

38

MOSLEY'S Communication Antennas....

••• Dependable Citizens Band Antennas

MODEL UL-27

An Omni-Directional Vertical Ground Plane Antenna which overshadows all other antennas of similar type available today. This antenna has an extreme low angle radiation and a complete revolutionary matching system. These superior features combined with the world famous Mosley construction assures the CB'er of an out standing antenna for dependable communications.



····Outstanding Short Wave Antennas

In request of further information pretaining to above antennas write for literature code #(2)



MODEL SWL- 7 far 11, 13, 16, 19, 25, 31, and 49 meters.

The SWL-7 is inexpensive 7-band receiving dipole that uses little space yet offers real "DX-Ability". This is a complete antenna which is very easily installed. The SWL-7 is resonant over the full width of each of the seven bands.

Portnonics Inc.

4610 N. Lindbergh Blvd. - Bridgeton, Mo. 63044

August, 1964

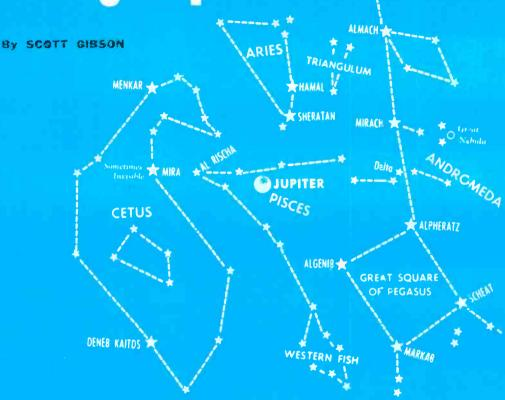
CIRCLE NO. 20 ON READER SERVICE PAGE



CIRCLE NO. 8 ON READER SERVICE PAGE

POPULAR ELECTRONICS

DX'ing Jupiter!



MARFAK

Cluster

Signals from outer space? It wasn't known until recently, but the Giant Planet broadcasts signals any ham or SWL can monitor

ONE EVENING last summer, radio astronomer Dr. Alexander G. Smith of the University of Florida tuned his Japanese pocket BC/SW receiver to 18 megacycles and heard radio signals from the planet Jupiter. He was not surprised; Jupiter's characteristic wide-band, surf-breakingon-the-beach sound is easy to distinguish from the narrow-band, fading-in sound of a distant phone station or the staccato crash of earthmade static.

Dr. Smith has been studying Jupiter's radiations for nine years. He generally uses Collins receivers and directional beam antennas, but on that particular night an unusually severe noise storm in the atmosphere of the giant planet produced signals strong enough to be readily detected even by a pocket radio with a short whip antenna.

YOU can hear radio signals from Jupiter, too—with nothing more than an ordinary amateur or SWL receiver and a good antenna!

It wasn't known until 1955 that Jupiter radiates low-frequency radio signals of considerable intensity. Most radio astronomers search the microwaves with intricate low-noise receivers and elaborate antenna arrays, but Dr. Smith's 23-man research group is able to use conventional communications receivers and familiar-looking beam antennas thanks to the excellent signal strengths and low frequencies involved-5 megacycles and up. In fact, Jupiter's signal strength increases the lower you go in frequency; above 15 mc, the energy falls off as the fifth power of the frequency!

Although Jupiter's signals are heard in the very heart of the short-wave broadcasting bands—Dr. Smith's group is currently observing 5, 10, 15, 16, 18, 20, 22, 27, and 53 mc.—interference from earthside stations is not as serious as you might expect. From 15 mc. up, observations are made at selected hours of the night, usually between midnight and dawn when the sun-made ionosphere has thinned and no longer deflects Jupiter's incoming signals. For the same reason, man-made signals are passed on out into space rather than being reflected back down into the radio astronomer's

These familiar-looking antennas-from left to right, a corner reflector, two four-element yagis mounted at angles, and a fiveelement yagi-point skyward toward Jupiter. antennas. On the lower frequencies, however, the ionosphere never gets sufficiently thin to pass out man-made signals, so the radio astronomers listen in the 10 kc.-wide-guard bands on each side of WWV's carriers. By international agreement these guard bands carry no radio traffic—most of the time, anyway.

Even though QRM can be evaded on the lower frequencies, ionospheric deflection of the incoming signals from Jupiter sets a limit on the lowest frequencies that can be observed; below a critical frequency, the planet's signals are reflected back into space. This critical frequency depends on both the density of the ionosphere and the angle between horizon, receiver, and Jupiter. If Jupiter is close to the horizon, even 18-mc. signals may not get through; but if the planet is straight overhead, much lower frequency signals are passed down to the receiving site.

Sunspots introduce another variable. The sunspots come and go in 11-year cycles. During the sunspot maximum the ionosphere is much denser and the lower frequencies are blocked much more than they are at sunspot minimum. Since the next sunspot minimum will occur in late 1964 or early 1965, conditions are now good—and getting better every day—for studying the lower frequency radiation from Jup ter.

Receiving the Giant Planet. The radio astronomers use ordinary Collins 75S receivers with the a.v.c. cut off. For scientific reasons, three receiving sites are in action at the same time. The main site is on the University of Florida campus and works directly with a second site 35 miles away. In effect, these two



antenna sites contribute to a common received signal. Actualy, the signals are photographed with high-speed cameras simultaneously at both sites, and later the two images are combined from the negatives.


The two sets of antennas behave like segments of a radio telescope 35 miles in diameter. In terms of resolving power, the results are as good as if you had a complete radio telescope of this diameter, although the amount of energy received is much less. The loss of signal is no problem, however, because the signals are very strong—stronger than any other extraterrestrial signals.

As both optical and radio telescopes are increased in diameter, it becomes possible to get finer resolution of details, and Dr. Smith and one of his colleagues, Dr. T. D. Carr, hope to be able to distinguish Jupiter's four separate radio sources which have been predicted by statistical data.

The third station in the chain is located in Chile. In 1959, with the aid of a grant from the National Science Foundation, a field station was built in Santiago at the University of Chile to permit simultaneous observation of Jupiter from both hemispheres. Because interference is not likely to occur in both hemispheres at the same time, wasted observation time is minimized as much as possible, (Continued on page 94)

Collins and Hammarlund gear above—enough to delight any DX'er—is connected to antennas at left for monitoring Jupiter's emissions from 5 to 30 mc.; Halliceafters unit monitors WWV. Other equipment shown: three paper recorders and 'a tape machine, all used to record Jupiter's signals for study.

Right: Dr. Alexander G. Smith of the University of Florida's Radio Astronomy Department adjusts 16mm. moviæ camera used to film Jupiter signals displayed cn scope screen of a pancramic receiver.



"BATTLE OF THE

THE CLOSER we bring our technology to the ultimate, the more vigorous are demands of various countries to have one of their citizens credited with inventions or early developments that first contributed to the state of the art.

A story is whispered behind the Iron Curtain that a Russian peasant was working in a forest and found a wire strung between two trees. On the strength of this discovery, Russia claimed credit for the invention of the telegraph. At about the same time, a peasant in Red China was plowing a rice paddie and did not find any wires, so the Red Chinese government claimed the invention of the wireless!

Everybody knows that Thomas Alva Edison invented the electric light bulb in 1879. Everybody? Not in the town of Springe, Germany! The citizens of Springe are convinced that the light bulb was invented by Heinrich Goebel, born there in 1818. So convinced are the townspeople of Springe that they have erected a memorial to Goebel in the shape of a huge incandescent lamp. On the base of the memorial, a commemorative tablet reads as follows (translated into English):


To the honor of the inventor of the incandescent lamp

HEINRICH GOEBEL


Born April 20, 1818, in Springe Died December 16, 1893, in New York

Erected June 26, 1954, by the Town of Springe on the occasion of the centennial celebration of the invention

Who Invented What? Henry Goebel (he Americanized his name) operated an optics shop in New York City. In 1860,




Here are the first four "electric" lamps made by Goebel 25 years before Edison invented his lamp.





Necessity may be the "mother" of invention but, with many brainchildren, there's a fight about who the "father" is!

By HANS F. KUTSCHBACH



A memorial to Goebel was built at Springe, Germany, in 1954. The Illuminated lamp that tops the stone pillar is used as an airplane beacon at night.

Heinrich Goebel died in 1893 at the age of 75—the same year that an American court acknowledged the priority of his lamp.

according to reliable witnesses, he used an electric lamp which he had made himself to illuminate the store and to attract customers. A cylindrical glass tube closed at the top, it contained a "high vacuum." The light-giving part was of a hairlike thinness and consisted of a carbonized grain.

Goebel wasn't the only one to work on the incandescent lamp. In 1845, two inventors named Starr (an American) and King (an Englishman) experimented with lamps in which thin bars of coal were brought to a glow in a vacuum. In 1878, in Berlin, Alexander Siemens experimented with an electric lamp, and in the same year, J. W. Swan, in Newcastle, England, developed a carbon filament lamp whose filament had a 1-mm. diameter.

How Goebel Made His Lamp. Goebel stripped a piece of bamboo cane between the knots, taking a piece one-inch long. This was ground with planishing rollers to hairlike thinness. After carbonizing the bamboo, the center was moistened, and the filament was bent to a hairpin shape over a hot iron. The piece was held until it cooled, and retained this (Continued on page 100)

MICROPHONES

A MICROPHONE is a transducer—that is, it takes one form of energy (sound energy) and converts it to another form of energy (electrical energy). With this simple statement of fact we define a vast complex of equipment, some of which is so different from other units that not even a vague family resemblance remains.

Microphones have become highly specialized instruments, each category designed for special characteristics, and in truth, every unit within a given group has its own peculiar personality. Entertainers become familiar with microphones to the point where many singers carry their own mikes as a part of the equipment they lug from stage to stage.

You are undoubtedly familiar with the microphones used in the entertainment medium, for you often see them on television, and when an actor who is seated gets quickly to his feet, you see the boom mike. Sometimes, if the actor *doesn't* see it, he gets a crack on the noggin' and sits down again—fast!

People react differently to microphones, and when an individual is brought face to face with these little plastic or metal boxes, he may do some strange things. The most common reaction is to get a stranglehold with one fist on the mike stand. Others start by stretching the stand or lowering it. Perhaps the most common reaction is to blow into the mike. Blowers never blow just once—they blow twice, in rapid succession, sounding somewhat like a locomotive about to work up a full head of steam. Realizing immediately how foolish this must sound, they follow with a question: "Can you hear me?" or a statement such as "One-two-three-four-five." Then, for some reason, the mike gets tapped with the fingers, again, twice.

Crystal and Ceramic Mikes. Perhaps the most common way to convert sound to electricity is to use a crystal mike or its younger offspring, a ceramic mike. Crystal and ceramic mikes depend on flexing a material (crystal or ceramic) to produce, through the piezoelectric effect, an electrical output. By far the most versatile of microphones, crystal and ceramic types are found in the possession of hams, CB'ers, tape recordists, p.a. system operators, and hi-fi fans across the country.

The main reasons for the popularity of crystal and ceramic mikes are: (1) the high output (most are rated between -44 and -55 db by manufacturers); (2) the high impedance which eliminates the need for matching transformers; and (3) the relatively low cost of these mikes. Although they are rarely used where frequency response is critical—in broadcasting, for example they are capable of good response, and can be tailored for uses where a limited response is desirable, as in mobile communications.

Of the two types, the ceramic mike is better in some respects because it can withstand more heat and humidity and general abuse (albeit with slightly lower output in some cases) than the crystal mike.

Carbon Mikes. The old standby, especially in communications

There's a mike for every sound—read how

COVER STORY

to select one designed to fill your needs

work, is the carbon mike. Consisting of carbon granules packed between two electrodes. it is a variable resistor, changing the small d.c. current flowing through it into audio as sound waves strike its movable front electrode. The movement of the electrode causes the packing of the granules to alternately increase and decrease, reducing and increasing the resistance of the mike.

Although the carbon mike has a much higher output than any other type, it has a limited frequency response, and must be used with a battery and matching transformer, or in the cathode of a vacuum-tube amplifier. It will work only with circuits specifically designed to accommodate it.

The Dynamic Microphone. The sine qua non of the serious audiophile, especially those with tape recorders, is the dynamic microphone. Capable of superb frequency response and almost immune to heat, humidity, and damage from falling off the table, the dynamic mike is analogous to a loudspeaker in reverse; that is, it consists of a coil attached to a diaphragm which moves through a magnet assembly to produce an electrical output. Unfortunately for some applications, it is like a loudspeaker in another way: it is a low-impedance device.

Although adding somewhat to the cost of the microphone, the low-impedance output of a dynamic mike can be easily converted to high impedance with a small built-in transformer Many dynamics have this feature along with a switch which cuts out the transformer when the mike is connected to an amplifier with a low-impedance input. The output of most dynamics is somewhat lower than that of high output ceramic and crystal types, usually falling in the -50 to -60 db range. Dynamic mikes, in addition to the applications mentioned above, are used a great ceal for broadcasting and p.a. purposes.

Specialized Microphones. Much used in broadcasting is the ribbon or velocity mike. The condenser mike is an exotic type; very expensive to produce, it finds application in recording studios where the ultimate in frequency response is desired. In communications work, two types of mikes that never quite made it—at least not generally—are the throat mike and the lip mike. The first used an elastic band to press two large microphone buttons to your throat thuggee-style, and the latter hung, like a small moustache, under your nose!

Specialization in terms of the job a microphone must perform brings in a number of considerations. If you are trying to record a group sitting in a circle, a non-directional (or cmnid.rectional) microphone would be used. A single speaker at a podium will want his voice picked up and background noise eliminated, so he will select a mike with a cardioid, or heart-shaped, pattern of pickup. If you have a situation where an audience is to participate, you can prevent having to run to each questioner with a mike by using a highly directional "cannon" mike (see top left and top center color pictures above). Simply aim it at the speaker, and you'll pick up his voice.









Whether you are a salesman on the road, a driver reporting to the home office, or an airport announcer or a radio dispatcher, there's a microphone available to suit your own special requirements.

In automobiles, where you may have a high ambient noise level, a noise-cancelling microphone is used. This has acoustic ports placed in such a way that noise coming from any direction other than from directly in front cancels itself out. Only the speaker's voice gets through to the microphone's diaphragm.

The area of pickup that a microphone has determines its practical application to a large extent. A mike with a large frontal lobe (directional) can also serve as an omnidirectional mike if it is pointed straight upward, and mounted low in relation to a group of speakers or singers. Other microphones may use more than one element to achieve a full omnidirectional pattern.

With stereophonic tape recording in the home coming into its own, cardio'd pattern mikes are being sold in pairs, and are then set up for stereo recording, depending on directionality to cut down (Continued on page 101)

THE MICROPHONES

Front cover (left to right): Telex Magna-Twin Mark III dynamic, \$29.10, for language labs, communications; Electro-Voice Model 664 dynamic, \$49.98, for communications, p.a. systems; Shure Model 578 Omnidyne dynamic, \$49.50, for general hi-fi applications.

Pages 46 and 47. Top row (left to right): Electro-Voice Model 643 Cardiline dynamic, \$936.00, for long-range pickup; Electro-Voice Model 644 dynamic, \$66.00, medium-long ranges, boom mounting; Lafayette PA-104 dynamic, \$9.75, communications, p.a. systems. Middle row (left to right): Shure Bros. Model 201 ceramic, \$10.80, for communications (mobile); LTV University Model 71 dynamic, \$34.25, schools, p.a., home recording; Electro-Voice Model 729SR ceramic, \$15.58, communications use; Turner Model 454, crystal or ceramic, \$12.50, mobile communications. Bottom row (left to right): Sonotone Model CM-17B ceramic, \$14.41, for home recording; Knight KN-4510 ceramic, \$9.50, p.a., recording, paging; Shure Bros. Model 51 Sonodyne, dynamic, \$29.11, generalpurpose mike; Electro-Voice Model 647A dynamic, \$48.51, stage, broadcasting; Shure Bros. Unidyne II, Model 55S, dynamic, \$49.80, stage, recording, fixed station communications.

For less than \$15 you can

build real convenience

into your hi-fi stereo system

IN THIS AGE of automation, it's ridiculous to have to throw more than one switch to accomplish one ultimate function. If, for example, you want to listen to a record, why should you first have to turn on the phonograph, then the amplifier? With the "Hi-Fi Interlock," turning on the phonograph (or the FM tuner or the tape recorder) also turns on the amplifier. An auxiliary benefit accrues in that turning off the primary device also turns off the secondary, or controlled device, preventing the possibility of leaving the amplifier on all night to cook up lots and lots of heat.

How It Works. Diodes D2 and D3 are connected back-to-back in series with sockets SO1 through SO4, and then across the a.c. line. A load applied to these sockets will cause a voltage drop in the diodes, activating the relay-controlling circuit at Q1, and causing relay K1 to pull in and apply full 117-volt a.c. to socket SO5 where the controlled devices are connected.

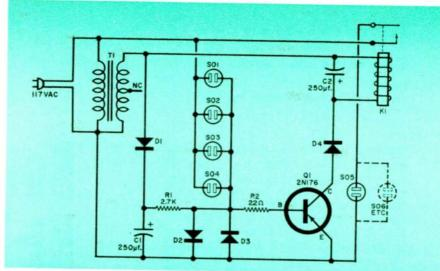
When a load is applied at sockets SO1through SO4, diode D2 or D3 will conduct (one or the other, depending on the a.c. polarity at the time), providing a negative base voltage for transistor Q1. This base is normally held positive by the bias supply formed by diode D1. capacitor C1 and resistor R1. Diode D2limits the voltage to 0.75 volt. Resistor R2 is used to limit base current, and capacitor C2 is used as a filter for the half-wave d.c. that is applied to relay K1 by transistor Q1.

Mounting the Components. All of the components are mounted in a small, openend chassis. While parts placement is not critical, you can obtain a general idea of the arrangement the author used by examining the pictorial diagram on page 51.

Mount the larger components first the transformer, relay, and transistor. Next mount diodes D2 and D3, then the



By CHARLES J. ULRICK



Devices plugged into sockets SO1 through SO4 will control voltage at socket SO5.

PARTS LIST .----

C1, C2-250-µf., 12-volt electrolytic capacitor D1, D4-400-PIV, 750-ma, silicon rectifier D2, D3-200-PIV, 12-amp, silicon rectifier (Allicd Radio Stock No. 39 A 926-D or equivalent) K1--S.p.s.t. relay, 6 volts d.c., 10-amp, contacts (Guardian IR-505-A6 or equivalent) Q1-2N176 transistor R1-2700-ohm. 2-watt resistor

R2-22-ohm, 2-watt resistor SO1-SO5-Chassis-mounting a.c. receptacle T1-Filament transformer: primary, 117 volts a.c.; secondary, 6.3 volts a.c. (a. 6 amp 1-2" x 5" x 7" aluminum chassis 1-134" x 314" x 5" aluminum open-end chassis 14-12" standoff insulators Misc.-A.c. line cord and plug, rubber grommet, assorted wire, hardware, solder, etc.

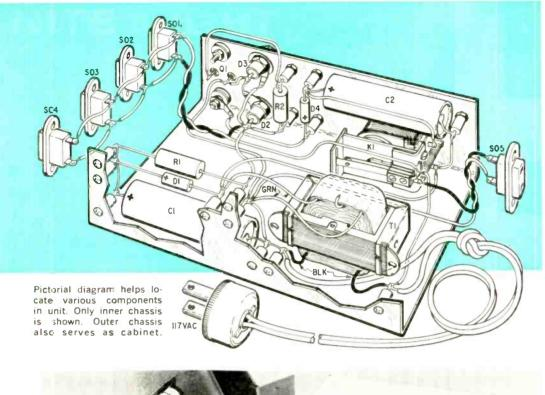
standoff terminals. Transistor Q1 and diodes D2 and D3 should be mounted on the mica forms supplied as mounting kits for these components.


Drill two holes in the base of the open-end chassis in order to mount it on the larger chassis. Use the small chassis as a template to locate the mounting holes in the larger chassis before proceeding with the wiring.

Because transistor Q1 must go on during the negative half-cycles of the a.c. line, the transformer voltage must also be negative at that time to turn it on. To phase the transformer, connect a secondary lead to a primary lead and apply 117 volts a.c. across the primary. Measure the voltage at the open secondary and primary, and if it is higher than the 117 volts, untwist the two transformer leads you connected together, and substitute the other secondary lead. Be sure to remove the primary voltage while making these tests. When the transformer is properly phased-resulting in a voltage lower than the line voltage--solder the leads.

To insulate diodes D2 and D3, drill larger holes than are required for the mounting studs A pair of mica washers above and below the hole will keep the diodes from touching the chassis. Transistor Q1 must also be insulated from the chassis, and in addition to using oversize holes for the two terminals, it will be necessary to insulate the transistor case as well. Toward this end, a mica sheet is placed under the transistor. and fiber shoulder washers are used for the mounting screws. After D2, D3 and Q1 have been mounted, an ohmmeter should be used to check for continuity to the chassis. If such continuity is present, additional adjustments in positioning are indicated.

Drilling and Wiring. The larger chassis also serves as a cabinet for the unit. The two mounting noles that were marked are first drilled, and then additional holes for the line cord and a.c. sockets are marked off. A hand nibbler is a great help in cutting the square-cornered holes for the sockets. Do not mount the sockets or the small chassis until after





After wiring, subchassis (above, left) is installed in larger chassis and fastened in place.

the unit has been tested and is working properly.

Following the schematic diagram, carefully wire the small subchassis, twisting the wires to the sockets before soldering them into place. Before wiring the line cord into place, knot it so it will act as a strain relief.

Be sure to deburr all mounting holes to guarantee proper fit. This can best be accomplished by the judicious use of a $\frac{12^{\prime\prime}}{4^{\prime\prime}}$ or $\frac{34^{\prime\prime}}{4^{\prime\prime}}$ twist drill, gently rotated by hand. Using the Interlock. To install the interlock in a high-fidelity stereo system, plug the various controlling units into sockets SO1 through SO4. The interlock is then plugged into a wall outlet and the unit to be controlled is connected at SO5. If it is necessary to control more than one unit, a cube-tap can be connected to SO5, or more sockets can be added. Other applications for the interlock will be found in the ham or CB shack, or wherever remote or automatic power switching is needed.

ectromic. riime

By DAVID W. MOORE

(With a pol'o gies to McGuffey's Read'er)

Oh see the POPULAR ELECTRONICS read'er. What is the reader do'ing? He is playing with min'i-a-tur-i-za'tion. He is wearing a jew'el-er's loupe. See his fun'ny eyes? See the one-inch square cab'i-net? It is a ra'di-o trans-mit'ter. It is called a "teent'sy-weent'sy" radio transmitter. That is its tech'ni-cal name. People who work with miniaturization also have a technical name. We can'not print that here.

Would you like to help the read'er with his work? Let us all clap hands and help the reader. You may throw away that ti'ny lit'tle scrap of num'ber for'ty wire. Oh no, no, no! You threw away the am'pli-fi-er. See the reader cry. Cry, reader, cry.

Oh see Dick. See Dick talk. Talk, Dick, talk. Talk, talk, talk. Funny, fun'ny Dick. Dick is a CB'er, nat'u-ral-ly. Look at Dick's wall. See the pret'ty cards. They say 2W1111, 2W2222, 2W3333, VE1XX—oops! Shame on Dick! Naugh'ty, naughty Dick.

See Dick's station. See, see, see. It is a nice station. See the re-ceiv'er. See the transmitter. See the lin'e-ar am'pli-fi-er. See the 813's...hmmm.

Lis'ten to the knock'ing on Dick's door. Knock, knock, knock. Guess who's there? Knock, knock, knock. Dick o'pens the door. It is the FCC. They want to see Dick's li'cense. What license?

See the hi-fi buff. See the ex-pen'sive turn'ta-ble. See the pow'er-ful am'pli-fi-er. See the beau'ti-ful pre'amp. See the huge speak'ers. See the piles of rec'ords. See the yards of tape. See the pret'ty L-pad. When the hi-fi buff is in his pad, all L breaks loose.

The hi-fi buff plays his mu'sic loud. He makes the plaster in the wall crack. He broke the win'dows long a-go'. Oh see the settings on his vol'ume con-trol'. They say Loud, Ver'y Loud, and Thresh'old of Pain. Hear the sound of the jet. Hear the train. Hear the an'gry people moving to'ward the door. Gee, that sounds real!

See the rich ex-per'i-ment-er. He has a big spread down south. He calls it U'ru-guay. See him fool with proj'ects to keep himself busy. See him tink'er with moon'bounce (yawn). Watch him dab'ble with ra'dar (ho-hum). See him toy with col'or TV (stretch). The rich ex-per'i-ment-er is bored. He is search'ing for some'thing new. See him try to buy one of the Sand'wich Is'lands. Poor experimenter. Eng'land does not want to break up the set.

See the experimenter's junk box. Back! Back, I say! See the par'a-bol'ic re-flec'tor. See the hun'dred-foot tow'er. See the dis-card'ed TV cam'er-as.

Why does the luck'y experimenter look so sad? He has ev'er-y-thing in the world. Bet you would like to trade places with him, wouldn't you? Bet he would like to trade with you!



A high-gain, lownoixe tranxistor preamp for 6 for just \$7 and 2 hours of labor

By JOSEPH TARTAS, W2YKT

F YOU work 6 meters and can use more r.f. gain on receive along with a reduction in signal-to-noise ratio (and who can't?), the "6 Meter 7 and 2 Preamp" is for you. Heart of this little one-evening project is a new low-noise germanium transistor, the 2N2188, made by Texas Instruments. At 50 mc., the preamp has a measured 6 db noise figure, which represents a maximum sensitivity (the smallest signal it can receive) of about 1.5 μ v. Inserted between the antenna and receiver input, it can boost signal level by at least 12 to 15 db.

Other advantages of the preamp are that it is compact and self-powered—at a battery drain of 4 ma., the battery should last for nearly its shelf life. Although the unit was designed for 50-ohm input and output, it will work well at impedances up to 300 ohms without much deterioration in performance. Lastly, the total cost is only about \$7.00.

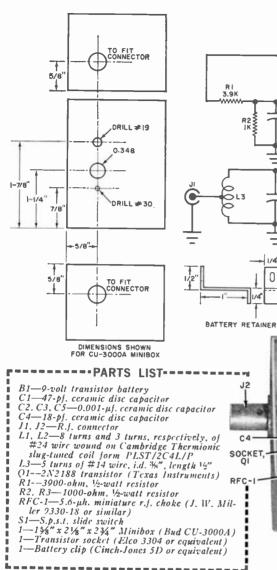
The 6-meter preamp is housed in a

August, 1964

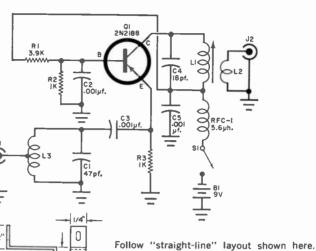
small $15\%'' \ge 25\%'' \ge 25\%''$ Minibox, and straight-line, minimum length leads are employed. Carefully follow the layout as shown in the photos. Drill holes in the box for mounting r.f. connectors J1 and J2 (use the type you presently employ for convenience), the on-off switch S1, the transistor socket, and the output coil form (L1 and L2).

The Coils. Wind input coil L3 with #14 wire; consisting of five turns with an i.d. of $\frac{3}{2}$ ", it should have an approximate length of $\frac{1}{2}$ ". Support it by soldering the center turn directly to the center conductor of the input r.f. connector. The grounded end is connected to a lug held to the chassis with a screw and bolt. The same lug also serves as a ground for the 47-pf. capacitor (C1) and resistors R2 and R3.

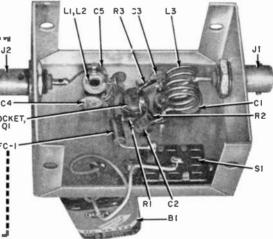
The output coil is wound with the three-turn secondary (L2) at the cold



end of the primary (the end of the coil form closest to the box top). The primary (L1) has eight turns. Wind the coils in the same direction, connecting the top leads to Q1's collector and to J2, respectively. Both are wound on the slug-tuned, 2''-o.d. (coil winding area) coil form given in the Parts List. As specified, this form comes with terminals and slug designed for VHF applications. It is available from suppliers in large cities, or from most parts suppliers on special order. Another source is Newark Electronics Corp., 223 West Madison St., Chicago 6, Ill.



Follow "straight-line" layout shown here. Leads must be kept short for good results. The positive battery terminal is grounded.



Tuning the Preamp. To peak the preamp, simply insert the transistor in the socket—after checking first to make sure battery polarity is correct—and tune the output coil for maximum noise or signal level in the middle of the band. If necessary, the input coil can also be peaked by squeezing the turns together or gently pulling them apart. Since the bandwidth of the preamp is about 2.5 mc., adjustment is not critical. For best results, you may want to peak the unit in the middle of the portion of the 6meter amateur band most used in your own area. -30This one-evening project lights up, sounds off, and is really de-LIGHT-ful


THE neon lamp relaxation oscillator was a pip of a project for many experimenters, and this big-brother version is even better. It lights up, makes noise, uses inexpensive materials that are easily obtainable, and the simple circuit can be wired in one evening. If you *must* have a practical reason to build the "Lamp Lighter," it makes a terrific code practice oscillator!

How It Works. The fluorescent lamp is a glow discharge tube. Its inner wall is coated with a powder that gives off light when activated by ultraviolet energy. The proper voltage at the terminals causes an electron flow from end to end, which causes excitation of the gases in the tube. The resultant ultraviolet radiation acts on the fluorescent powders, making the tube light.

In the unit shown here, a d.c. current is applied across the tube through current limiting resistors R1 and R2. As the current is increased by raising the applied voltage, a

Build the LAMP LIGHTER CPO

By ROY E. PAFENBERG, W4WKM



C1--0.1-µJ., 600-volt paper capacitor J1--Closed-circuit phone jack (key) J2--Open-circuit phone jack (phones) R1--20,000-ohm, 5-watt wire-wound resistor R2--100,000-ohm, 5-watt wire-wound potentiometer (Centralab WW-104 or equivalent) 1--Fluorescent lamp (GE T-8 recommended) 2--Fluorescent lamp (tombstone" connectors 1--1½" x 2¼" x 4¼" aluminum Minibox 2--Insulated binding posts

······ PARTS LIST ·····

1-1" x 4" x 24" white pinc wood base Misc.—Hardware. staples, insulators, wire, solder, knob, etc.

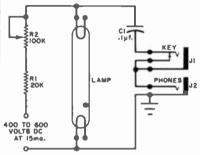
solder, knob, eic.

self-maintaining glow discharge occurs. As the voltage is increased further, a point is reached where the current decreases, and beyond this point, the conduction again alters, and increased voltage produces increased current. It is in the negative resistance region—the point where an *increase* in voltage produces a *decrease* in current—that oscillation takes place. This region is broad, and oscillation can be heard over the entire range of R2. The output is connected through headphones and a key with d.c. blocking capacitor C1.

The "Lamp Lighter" can be powered by any supply furnishing 400-600 volts d.c. at between 10 and 15 ma.—any bench or junk TV supply will do. Keep in mind that many lower-voltage supplies will deliver in excess of 400 volts at this low current.

Building the Lamp Lighter. The over-all size of the unit is determined by the lamp selected. Various brands of lamps ranging from 8 to 40 watts, in lengths of from 12" to 48", were tested. While every Keep all wiring as short and direct as possible, with all connections well insulated from the metal chassis and from each other. Wires to lamp sockets go under board.

> Only one terminal at each end of fluorescent lamp is used, as lamp's heaters are not employed in this unit.



lamp oscillated, the GE 15-watt T-8, which is one-inch in diameter and 18" long, was found to be the most practical.

The base is made of 24 inches of $1" \times 4"$ white pine. The "tombstone" sockets for the lamp are mounted so that the lamp will be close to one end of the board. Clearance holes are drilled under the sockets to pass the wires beneath the board, and furniture glides keep the board and wires away from the surface on which the unit is used. The underside of the Minibox is mounted to the board with wood screws, and a clearance hole is drilled through the wood base and aluminum cover for the lamp wires.

Binding posts are used to connect the CPO to the power supply, and are mounted with insulating washers to prevent shorting to the metal case. Note also that the key jack is mounted on insulated shoulder washers. As the lamp heaters are not used, connection to only one terminal need be made at each socket. The wires beneath the board can be secured with insulated staples.

Be careful in handling the unit, for high voltages are present. It was designed as a demonstration of the unusual characteristics of glow discharge tubes, rather than strictly as a code practice oscillator, but it will perform this function and also serve as a wonderful conversation piece.

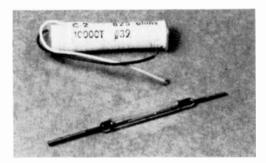
X-LINE NITE LIGHT

Prepackaged components are easily assembled into an automatic low-wattage night lighter for your home

By L. F. HUDSON

W HILE you're away on vacation, the "X-Line Nite Light" will automatically turn a lamp on when night falls, and turn it off again at dawn. Or if you just like to see a light burning in the window when you return home after dark, the Nite Light will take care of it for you. Built around the GE "Experimenter Line" X-7 magnetic reed switch and X-6 photoconductive cell, it's both compact and inexpensive.

How It Works. Resistor R3 and coil L1 are wired in series, and are in parallel with photocell PC1. As night falls, the light striking the sensitive surface of PC1 decreases, increasing the resistance




Magnetic reed switch (above) slips into center of the coil which applies electromagnetic force to operate the switch. of the cell and thereby reducing its shunting effect on L1, causing more current to flow through it. When the light level is sufficiently low, the field generated by L1 becomes strong enough to cause switch S1 to close as the magnetic switch is mounted in the coil. When the switch operates, it closes the 117-volt circuit to the socket, turning on a small lamp that's plugged in.*

Conversely, an increase in ambient light will decrease the current drawn through coil L1, deactivate the switch, and cause the circuit to open.


The power circuit is a simple halfwave rectifier that provides d.c. voltage to the electromagnetic coil. The nominal value of capacitor C1 is 4 μ f., although a greater value can be used if convenient. Less capacity might cause chattering of the switch.

Assembling the Nite Light. Wiring is not at all critical, and the author assembled all components on a terminal board, except for *PC1*. The photocell is mounted

*The GE X-7 reed switch is a 15-watt unit. A 50-watter is being added to the line, and may be available when you read this article.



Unit is shown open at right, with back of terminal board. Angle bracket supports board, resistor R2 mounts on reverse.



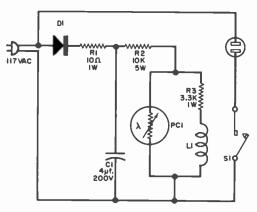
Parts location of author's "Nite Light" is shown above. Mounting poard sets at angle.

······PARTS LIST ······ C1-4-8 µf., 200-volt electrolytic capacitor D1-GE 504 diode or equivalent L1-10,000 turns of #39 enameled wire on 1/4" form 2" long or GE reed switch coil C-2 PC1—Photoconductive cell (GE X-6 or equivalent) R1--10-ohm, 1-watt carbon resistor R2--10,000-ohm, 5-watt carbon resistor R3---3300-ohm, 1-watt carbon resistor S1-Magnetic reed switch (GE X-7 or equivalent) 1-15%" x 21/8" x 31/4" aluminum Minibox Misc .-- Line cord, a.c. receptacle, terminal board, cable clamp, grommet, hardware, wire, solder

to the Minibox through a rubber grommet. As resistor R2 dissipates quite a bit of heat, it should be mounted away from PC1. Mount the terminal board securely inside the metal box, making certain that no connections touch the box.

The coil is available from GE distributors as "GE Reed Switch Coil C-2". However, if you prefer, you can wind your own on the form supplied with the X-7 switch. You will have to wind on 10,000 turns of #39 magnet wire, with the aid of a small winding jig and a drill. The coil wire is very fine, however, and care should be taken to avoid kinks or breaks.


When the coil is completely wound, terminate the lead wires by soldering a length of hookup wire to each of the two coil wires, and carefully tape the entire



Switch S1 is glass-encapsulated reed type.

body of the coil to prevent unraveling. Then place the reed switch inside the coil (use a heat sink when soldering to it), and mount the coil assembly in place, holding it firmly with a plastic cable clamp.

Testing and Use. Carefully check the wiring visually for errors, then plug the unit into a convenient outlet. Plug a small lamp (not over 15 watts) into the socket; with light falling on PC1, the lamp should go out. Cover the photocell with your finger to simulate darkness, and the lamp will go on. Now place the unit in a window, and let night fall! -50-



CB BUYER'S GUIDE

THE GROWTH of the Citizens Radio Service (popularly referred to as CB) continues at an undiminished rate. Approximately 115,000 new CB station licenses were issued in the year since our August 1963 CB Equipment Buyer's Guide went into print. At the end of May, 1964, the grand total of CB licenses had climbed to 650,000 with no end in sight!

This year the POPULAR ELECTRONICS CB Buyer's Guide has a new format. It is no longer a catalog of products, but a combination of text, photos, and a comprehensive transceiver table to assist you in comparing CB equipment. The following text has been written to inform interested purchasers of some of the features to look for and how they are used in CB gear. The "quick scan" table of transceivers usable under Part 95 of the CB Rules and Regulations starts on page 64. Practically every transceiver that can be bought has been carefully analyzed and the more important features noted in the various columns in this table.

Accessories, including new microphones, selective calling systems, test equipment and antennas are discussed on the following pages. Readers are urged to obtain more information on products that suit







1 Regency's "Range Gain" is one of the two CB transceivers with DSB. 2 A sure winner for Lafayette is the new "HB-222." 3 Just announced by Mark Products is a 23-channel AM transceiver called the "Cobra." 4 In the medium price range is the new Hallicrafters "CB-9." 5 The new Knight-Kit "C-560" (Allied) will feature a preassembled front end. 6 New from Regency is a straight AM transceiver called the "Romper." 7 Top item in the new Allied Radio line is the "KN-2565." 8 Selling under \$100 is the 6-channel Hallicrafters "CB-7." 9 Johnson's "Messenger III" can be purchased as a complete portable field pack; included are accessory cables for 12-volt car operation, 4-foot antenna, battery metering, and rechargeable nickel-cadmium batteries. 10 Looking roughly the same as last year's model, but very definitely updated, is the new "Mark Nine" from RCA,



POPULAR ELECTRONICS

their interests by writing directly to the manufacturers. Addresses and a breakdown of products being manufactured appear at intervals throughout the text.

1963-64: What Happened? In preparing the 1963 Buyer's Guide, we broke our necks to announce the new B&K/Mark "Sidewinder" transceiver-the first CB unit featuring single-sideband reception and transmission. While the more technically minded CB'er does not argue about the merits of SSB (it would increase range and effectively double the number of useful channels if everyone used it), there is no denying the fact that numerous technical problems have not been unraveled as quickly as had been anticipated. B&K/Mark has taken a giant step in getting this first SSB transceiver on the market-although this company is apparently alone in its strong belief in the future of SSB.

Of course, the other manufacturers are not turning their backs on SSB-in fact, *Utica* has put SSB receiving facilities in its "Town & Country III"—but are watching it closely, waiting to see if it will catch the public's fancy.

Enhanced speech power through reducing the CB carrier strength (total r.f. power input is always limited to 5 watts) and packing more punch into the all-important intelligence-carrying sidebands has faired better than SSB. This form of modulation enhancement goes under a variety of nicknames and titles, but technically—for purposes of consistency—we refer to it as "double sideband with reduced carrier" (DSB) in our transceiver table.

The first manufacturer (Regency) to introduce this form of modulation is selling every transceiver that can be produced. This company is also "branding" similar transceivers with more or less the same features as its own "Range Gain" through Olson Electronics, Inc. Oddly enough, DSB seems to be used only in transceivers featuring 23channel operation, thus leaving open the question of whether the buyer wants DSB first and 23-channel operation second, or vice versa. Possibly in 1964-65 we will see a limited number of crystal-controlled channels (say 6 or 8) in a transceiver employing DSB modulation.

Transistors have been slowly gaining a foothold in the bigger (5-watt input) transceivers. POPULAR ELECTRONICS thinks that the principal inroads are made through mothers and housewives who like the smaller size of the completely transistorized CB units. The average transistorized transceiver measures only $2^{\prime\prime} \times 6^{\prime\prime} \times 8^{\prime\prime}$, and fits comfortably in any size automobile. Most transistorized equipment is designed for operation directly from the 12-volt car

battery; 117-volt a.c. power supplies are generally optional extras.

During the past year Osborne (a pioneer in transistorized equipment) was bought by *Polytronics*, and a whole new line is now being produced. The *E.F. Johnson* "Messenger III" received an enthusiastic welcome and has been selling like hot cakes. Another pioneer, *Hallicratters*, is miniaturizing a new model (tentatively called the "CB-11" and not shown in our transceiver table) which will be just barely smaller than the "Messenger III" and "Osborne 320." A newcomer in this miniaturized field is *Pace*, with its new Model "5000."

The Selectivity Situation. How to improve selectivity and reject adjacent channel interference are problems now uppermost in the minds of metropolitan CB'ers. Channel density (the number of stations per channel per square mile) is increasing and the chance of another CB'er moving into your city block is getting that much greater. Even if the "new" CB'er operates on a channel 60 or 80 kc. away, you are likely to find his signal breaking through your squelch unless your transceiver has the best possible selectivity characteristics.

The need for better selectivity brought on the demise of the superregenerative CB receiver with its inherently broadband characteristics.* In its place, superheterodyne receivers reign supreme.

Insofar as selectivity is concerned, there are a few basic "truths" about superhets that the CB'er should consider:

(1) When properly designed, two stages of intermediate frequency (i.f.) amplification are much better than one, and three stages are slightly better than two.

(2) The lower the intermediate frequency (i.f.), the greater the selectivity. If the number of i.f. stages are equal, two stages with an i.f. at 455 kc. should give more adjacent channel selectivity than two stages at 1650 kc.

(3) An r.f. stage (signal amplification before first detection) does not necessarily improve selectivity, but does help discriminate against interference from other services which operate outside of the Citizens Band.

As the need for more and more selectivity became obvious to CB equipment manufacturers, many companies began offering transceivers of the "dual" or "double" conversion superhet variety. This type of unit requires additional circuitry, and as a general rule you will find double-conversion


^{*}As this Buyer's Guide was being prepared, we could find no transceivers with superregenerative receivers, although two such units were still being sold only two years ago.





4





1 Newcomer to the CB field is Midland's Model "13-160" selling at \$109.95. 2 Brand-new from Utica is the "T&C III" featuring SSB reception as well as regular AM. 3 A "Metro-Comet" from Metrotek is favored by many CB'ers. 4 The Tram "TR-70C" features 23-channel operation and a tunable receiver. 5 Many CB'ers ask if the Mark Products singlesideband transceiver, the "Sidewinder," is a vision of the future; if everyone went to SSB, the number of channels would go from 23 to 46 overnight. 6 Selectivity in this Heath "MW-33" is the product of a special crystal filter-one of the very few used in CB equipment. 7 Another attack on the problem of selectivity is offered in the Polytronics "Pro"-easily the most selective unit on the market. 8 The Pearce-Simpson "Escort" (corrosion-proof) is a great performer in humid or salt-spray climates. 9 Top member of the Sonar line is the new "FS-23" featuring an outboard VOX control system as an optional extra.









superhets \$25 to \$50 more expensive than a comparable transceiver with a single-conversion receiver.

The double-conversion superhet changes the incoming signal first to one intermediate frequency, than to a second, lower one. In so doing, it is able to very effectively discriminate against adjacent channel and other types of interference. It is not uncommon to find the second i.f. amplifying the signal at about 260 kc. See point (2) on page 61. There are several tricks possible in the design of simple superhets to vastly improve selectivity. One transceiver (the *Heathkit* "MW-33") uses a crystal lattice filtering network and achieves a remarkable degree of adjacent channel rejection. The Q-multiplier is another circuit which improves selectivity, but is used only in the *Hammarlund* "HQ-105 TRS" and the *Polytronics* "Pro"-which is really gilding the lily since the "Pro" is a double-conversion superhet to begin with!

Microphones & Speech Accessories

PRACTICALLY every 5-watt input CB transceiver is sold with a microphone. To some extent this is as it should be because a few transceivers can only be operated with specific types of microphones (*Raytheon, Webster*, etc., transceivers can only be used with carbon mikes, for example). Other manufacturers eliminate a microphone socket and connector (*Allied Radio* "C-22," E. F. Johnson "Messenger III," Pearce-Simpson "Companion," etc.) to keep costs down and to insure that an improper microphone is not accidentally connected to the transceiver. Of course, in the latter case, a mike can be changed by altering the internal wiring, but this is not recommended practice.

The large majority of CB transceiver manufacturers, however, do use a microphone socket and connector, permitting microphone substitutions. Such substitutions should be made with care-replace a ceramic cartridge mike with another ceramic, not with a dynamic or carbon type-and for valid reasons. For example, in mobile use you may find the push-to-talk lever on one manufacturer's mike easier to handle than on another manufacturer's mike. If the ceramic elements and output ratings (expressed in db) are reasonably similar, there is no reason why a substitution should not be attempted. Mobile microphones are also subject to hard use, and when your base station reports a deterioration in speech quality and modulation level, the mike should be one of the first things to inspect for possible damage.

The frequency response of microphones for mobile use should be limited to the speech frequencies—200 to 4000 cycles. Full range response is unnecessary and if the audio frequency response is too great, your voice may be blotted out by extraneous road and mobile noises. Several manufacturers (particularly *Electro-Voice* and *Shure*) offer mobile mikes with built-in noise-cancellation, meaning that noise which approaches the mike from the back or sides is greatly reduced or cancelled out. Microphones are generally not sold with a connector—remember this when buying a replacement. Some minor soldering is called for, but all manufacturers of mikes will include a wiring diagram to enable the user to distinguish the color-coded wires.

Lastly, if your wife has a color preference, investigate the blues, greys, beiges, and black plastic housings of the various mobile mikes. Or, a very popular feature is the magnetic catch introduced in the Sonotone line which enables the mike to hang almost anywhere on the metallic dash panel of your auto.

MOBILE MICROPHONE MANUFACTURERS
American Microphone Co., Buchanan, Mich. Electro-Voice, Buchanan, Mich.
Euphonics Acoustics. Inc., Guaynabo, Puerto Rico LTV University, Oklahoma City, Okla. Shure Brothers, Inc., 222 Hartrey Ave., Evans- ton, III.
Sonotone Corp., Elm sford, N. Y. Turner Microphone Co., 909 17th St., N.E., Cedar Rapids, Iowa

Base station microphones can, of course, be the same style and type as mobile mikes, but many CB'ers prefer something better. Because of the lower household noise level, the frequency response can be considerably greater without signal deterioration. Also, the sensitivity may be greater since the user doesn't need to clasp the mike close to his lips to put out an intelligible signal-he can be more relaxed and speak at the mike from 8" to 12" away.

A current fancy in base station mikes is to have one on a stand with the push-to-talk switch built into the upright portion of the stand (*Electro-Voice* and *Shure*) or as part of the mike base plate (*Turner*).

Base station microphones should have a mechanism to tie down the push-to-talk switch in order to leave the carrier on the (Continued on page 72) Specifications: 1964-65 CB Transceivers

This is a "Quick-Scan" Table itemizing the principal characteristics of those Citizens Radio Service (CB) transceivers which meet the requirements of part 95 of the FCC Rules and Regulations. An interpretation of the columnar listings is given here. Type of Signal: Although the overwhelming majority of CB transceivers broadcast a straight amplitude modulated (AM) signal, several models reduce the strength of the carrier and pack slightly more power into the sidebands—which contain the all-important modulation components. The latter signals are referred to in the Table starting on the next page as "DSB" (double-sideband with reduced carrier). At least one manufacturer is offering a single-sideband su "SSB." (SSB.") Final Input: Under Part 95 of the FCC Rules and Regulations governing the CB service, the maximum power delivered to the final amplifier of the transmitting section of the transceiver cannot exceed 5 watts. The power output rating varies from manufacturer to manufacturer, but is generally between 2.5 and 3.5 watts. Readers will note that a variety of transistorized CB transceivers are also available with input power ratings of 1 or 2 watts; these can only be used by appropriately licenset are not to be considered in the class of the licenseare not to be considered in the class of the licensewatts or less. No. of Transmitting Channels: All Class D stations have permission to operate on any one of 23 channels in the CB 11-meter band. Transmission must be crystal-controlled and the tolerances of the crystals must be better than 0.005% in frequency devitalon. Although most transceivers are driven directly by crystals that resonate at one-half or one-third the

transmitted frequency, a system of frequency synthesis is becoming common. This system permits generation of all 23 channels through the use of from 6 to 10 crystals.

No. of Xtal Receive Channels: A majority of CB transceivers incorporate some crystal-controlled receiving channels-although alternative "spotting" methods are just as satisfactory, if not as convenient. Transceivers with frequency synthesis automatically provide the identical number of transmitting and receiving channels-all crystal-controlled. If the numeral in this column is followed by a "plus" sign and the "Accessory Notes" column contains the figure "8," the transceiver has an additional transmitting crystal socket on the front panel. Tunable Receiver: A means of keeping the cost of a CB transceiver down while adding convenience is to make the receiver tunable (rather than crystal-controlled) with a modest number of crystal-controlled transmitting channels. This arrangement permits cross-channel operation when the base and mobile are transmitting and receiving on different channels. In this column of the Table below, the frequency synthesis transceivers are all runsidered to have tunable receivers. Jathough strictly speaking the circuitry is crystal-controlled Power Supply: In this Table the household a.c. line voltage has been "standardized" at 117 volts. Various manufacturers use 110. 115, or 117 volts in their literature, but we have stuck with the latter since it is closer to the true line voltage throughout most of North America. Many transceivers have circuitry permitting operation from 12-volt automobile batteries. In the Table, the expression "and" means that the transceiver contains some sort of universal

power supply permitting operation from any of the input voltages shown. The expression "or" means that the transceiver contains one power supply and that the supply itself must be changed to switch from base station (117 volts) to mobile (12 or 6 volts).

Receiver Circuit: There are only two types of receiver circuits now appearing in CB transceivers. They are related and are either straight superherodynes, or double (sometimes called "dual") conversion superhets. The latter is generally much more selective and able to cope with interference from adjacent channels or other CB'ers with transceivers operating within one-quarter to one-half mile away. Attention should be paid to the possibility that a simple superhet circuit may include a crystal filter to provide selectivity comparable to that of a double superhet. Meters: Approximately 50% of the CB transceivers are now available with S-meters to indicate the strength of incoming signals. Many manufacturers take advantage of the presence of this meter to add simple switching arrangements so that power input or modulation percentage can also be read from the front panel. No provision has been made in this CB Buyer's Guide to distinguish between the variety of methods that can be used to approximate "Output." In the Table, the "S" refers to S-meter, and "out, put" to meter circuitry which measures watts output, voltage/current input, etc. Price: No attempt has been made to differentiate between so-called ''list' prices and the usual CB'er ''net'' prices in the Table. Many manufacturers supplied list prices for inclusion in this Buyer's Guide leaving the discounting of price to the individual dealer and purchaser. Readers are urged to shop around and compare prices after selecting transceivers that best suit their individual requirements.

Price	\$ 69.95 (kit) \$ 89.95 (kit) \$ 59.95 (kit)	\$169.95 \$109.95	\$260.00 \$359.00 (transmitter available for \$225.00 and receiver available for \$155.00)	\$ 99.95 \$189.95 (d.c. only model available at \$169.95)	\$180.00	\$ 69.95 \$ 99.95 (kit) (wired) \$ 99.95 \$149.95 (kit) (wired)	\$229.00 \$159.95	\$169.50
Accessory Notes	1,2 1,2,7,19 1,2,3,6,20	1,2,12,11, 15,19 1,2,7, 12,19	1,2, 10,11,12, 15,23,24 1.2,7,13, 20,25,26	1,2,3,6 1,2,3,10	1,2,7,24	1,2,17	1,2,7,17 1,2	1,2,7,8,15
M <mark>et</mark> ers	S and output	S and output S and output	S and output	I I	S	1 00	s I	S and output
Receiver Circuit	superhet superhet superhet	n.a. superhet	double superhet superhet superhet	superhet double superhet	double superhet	double superhet	double superhet double superhet	
Power Supply (volts)	117 and 12 117 and 12 batteries self-	contained 117 and 12 117 and 12	12 117	batteries self- contained 117 and 12	12	117 and 12 117 and 12 and 6	117 and 12 or 117 and 6 117 and 12 or 117 and	6 117 and 12 and 6
Tunable Receiver	yes yes no	yes yes	yes yes	no yes	yes	yes yes	yes no	yes
No. of Xtal Receive Channels	ויי עי <u>מ</u> ו	23 8	23 23	α D	4	1	11 5	80
No. of Transmit Channels	•• ••	8 53	23 23	N IO	23	4 0	11 5	+83
Final Input (watts)	- 2 2	<u>م</u> م	വ	Q H	2 N	າ ເ	n n	ŝ
1ype of Signat	AM AM	AM	AM AM	AM AM	AM	A M	AM	AM
Model	C-22 C-560 KG-4000A	KN-2565 KN-2580	Drake Eagle	C-75 510-A	Travelier	772 777	Globe Master Globe Star	Precident
Manufacturer	Allied Radio Corp. 100 N. Westwin Ave. Chicago 80, 111.		Browning Laboratories, Inc. 100 Union Ave Laconia, N.H.	Cadre Industries Corp. 20 Valley St. Endicott, N.Y.	Demco Electronics Inc. Bristol, Ind.	EICO Electronic Instrument Co., 131-01 39th Ave., Flushing, N.Y. 11352	GC Electronics Co. 400 S. Wyman St. Rockford, III.	

August, 1964

Specific	Sific	atio	suc	: 19	cations: 1964-65	65	E C B	Traı	JSC	Transceivers	ŝ
Manufacturer	Model	Type of Signal	Final Input (watts)	No. of Transmit Channels	No. of Xtal Receive Channels	Tunable Receiver	Power Supply (volts)	Receiver Circuit	Meters	Accessory Notes	Price
General Radiotelephone Co. 3501 W. Burbank Blvd., Burbank, Calif.	MC-6 VS-4	AM	ى ي	7 + 5	5 4	yes no	117 and 12 and 6 117 and 12 or 117 and 6	superhet	S and output	1,2,8,15, 20 1,2,15,20	\$199.95 \$149.95
Hallicrafters 5th and Kostner, Chicago 24, 111.	CB-3A CB-5 Mark II	AM	പറ	ω ω	Q Q	8 8	117 and 12 or 117 and 6 12	double superliet double	1 1	1,2,10,23	\$159.95 \$179.95
	CB-7 CB-8 CB-8 CB-8	AM AM AM	5 I 2	e ve	Q 19 Q	no Yes	117 and 12 batteries self- contained 117 and 12	superhet double superhet superhet	o ا	1,2,10,23 1,2,3,6 1,2,7,10	\$ 99.95 \$ 99.50 \$129.95
Hallmark Instruments 2620 Freewood Dallas, Texas 75220	512 1250	AM AM	ى ي	12 12	1 2 12	5 5	117 and 12 117 and 12	superhet	ი ი	1,2 1,2	\$149.50 \$169.50
Hammarlund Mfg. Co. 53 West 23rd St. New York 10, N.Y.	CB·Six HQ·105 TRS	AM AM	ى ى م	6 1+	9	no	117 and 12 117	double superhet superhet	l o	1,2,10,12 1,2,8,12, 21,30,31	\$179.50 \$224.50
Heath Company Benton Harbor, Mich.	GW-11 GW-12	AM	ວ ວ	€ Π	1	yes no	117 or 12 or 6 117 or	superhet	S)	1,2 1,2,22	\$ 69.95 (kit) \$ 39.95 \$ 44.95
	GW-22 GW-32	AM	പറ	വവ	പറ	on on	12 of 6 117 or 12 or 6 117 or	superhet	T 1	1,2,22 1,2,22	(a.c. kit) (a.c. kit) \$ 59.95 \$ 64.95 (a.c. kit) (d.c. kit) \$ 84.95 \$ 89.95 \$ 89.95
	GW-42 GW-52	AM	1 2	10 ~	н ц	yes	12 and 6 12 and 6 battery self- contained	superhet	S and output battery	1,2,5 1,2,3,6	(act. My) (urt. My) \$119.95 (kit) \$74.95 (kit)
		1									

66

POPULAR ELECTRONICS

ų	95	0	5	ų	ð	0	0	20	0	15	05	0	0 0	<u>г</u>
\$ 89.95 (kit)	\$109.95	\$299.50	\$114.95	\$169.95	\$189,95	\$129.50	\$194.50	\$229.50	\$199.00	\$ 79.95	\$129.50	\$ 64.50 (a.c. only)	\$169.50	\$209.50
1,2,4	1,2,3,6	1,2,11,13,	1,2,10,13	1,2,10,13	1, 2 ,3,10, 13,24	1,2,3,6	1,2,7,10	1,2,7,8,10	1,2,9	1,2,3,6	1,2,7,10,19	1,2,22	1,2,10,11,	1,2,10,11, 12,13
S and output	I	co	P	1	ŧ	1	S	S	S	modulation and battery	S and		S and	S and output
superhet	superhet	double superhet	superhet	superhet	double superhet	superhet	superhet	superhet	superhet	superhet	double	superhet	double	double
117and 12and6	battery self- contained	117 and 12 and 6	117 and 12 or 117 and 6	117 and 12 or 117 and 6	12	batteries self- contained	117 and 12 or 117 and	117 and 12 or 117 and	117 or 12 or 6	battery self-	contained 117 and 12	117 or 12	117 and 12	117 and 12
yes	2	yes	2	yes	2	2	2	yes	Q	2	yes	yes	yes	yes
cu .	2	23	ß	10	Ξ	1	20	œ	4	2	00	J	23	23
â	2	23	ß	10	11	1	œ	~	4	N	00	80	23	23
۵ı	1	л.	ß	ß	<mark>م</mark>	1.5	ß	ß	ß	1	2	ŝ	2	ß
AM	AM	AM	WV	WY	AM	AM	W	W	W	AM	AM	AM	AM	AM
MW-33	Cipher 1000	Executive 750-H	Mess- enger	Mess- enger Two	Mess- enger	Personal Mess- enger	D 333	D333B	TR327A	HA-150	HB-111	HB-115A	HB-222	HB-333
	Inter-Mark Corp. 29 West 36th St. New York 18, N.Y.	International Crystal Mfg. Co., Inc. 18 North Lee, Oklahoma City, Okla.	E. F. Johnson Co. Waseca, Minn.				Kaar Englneering Corp. 2989 Middleffeld Road			Lafayette Radio 111 Jericho Turnpike	Syosset, L.I., N.Y.			

ModelTypeFinal InputNo. of AttansmitNo. of AttansmitsHE-ZOCAM588HE-ZOCAM588HE-ZOCAM111HE-ZOCAM588HE-ZOCAM588HE-ZOCAM52323Side:SSB-Z7AM523Side:SSB-Z7AM53Side:SSB-Z7AM53Metro:AM588Side:AM588Side:AM588Side:AM588Side:AM588Side:AM52323Side:AM52323StationAM52323StationAM52323StationAM52323StationAM52323StationAM52323StationAM52323StationAM555StationAM52323StationAM555StationAM555StationAM555StationAM555StationAM555 <th>Specifi</th> <th>ions</th> <th>:: 19</th> <th>cations: 1964-65</th> <th>65</th> <th>C C</th> <th>Tran</th> <th>JSC</th> <th>Transceivers</th> <th>LS S</th>	Specifi	ions	:: 19	cations: 1964-65	65	C C	Tran	JSC	Transceivers	LS S
Offwrite IN,Y, IN,Y, IN,Y, IN,Y, IN,Y, IN,Y, IN,Y, IN, IN, IN, IN, IN, IN, IN, IN, IN, IN			No. of Transmît Channels	No. of Xtal Receive Channels	Tunable Receiver	Power Supply (volts)	Receiver Circuit	Meters	Accessory Notes	Price
HE-75 AM 1 1 1 1 Cobra AM 5 23 23 Side: SSB 10 5 23 23 Side: SSB.27 AM 5 23 23 Side: SSB.27 AM 5 3 23 Radio- AM 5 3 3 3 Radio- AM 5 3 3 3 Metro: AM 5 8 8 8 Star AM 1 2 5 5 Metro: AM 5 5 5 5 Station AM 5 5 5 5 J3-160 AM 5 5 5 5 Station AM 5 5 5 5 CD:5A AM 5 5 5 5 CD:7 AM 5 5 5 5 5	urnpike N.Y.	Ŋ	œ	8	yes	117 and 12 or 117 and	superhet	S and output	1,2,10	\$109.50
Cobra AM 5 23 23 Side: SSB 10 5 5 5 Side: SSB:27 AM 5 5 5 Radio- AM 5 3 3 3 Radio- AM 5 3 3 3 Metro- AM 5 8 8 8 Metro- AM 5 8 8 8 Metro- AM 5 8 8 8 Station AM 1 2 2 2 J3-J33 AM 1 2 5 5 Station AM 5 8 8 8 J3-J33 AM 1 2 2 2 5 J3-J33 AM 5 8 8 8 8 8 8 5 5 5 5 5 5 5 5 5 <td< th=""><th></th><td>-</td><td>1</td><td>1</td><td>0</td><td>battery self- contained</td><td>superhet</td><td>ł</td><td>1,2,3,17</td><td>\$ 66.50</td></td<>		-	1	1	0	battery self- contained	superhet	ł	1,2,3,17	\$ 66.50
Side: SSB 10 5<	e Plaine Ave.	ß	23	23	yes	117 and 12	superhet	S and output	1.2.11.12.	\$214.95
Radio- Comt AM 5 3 3 Metro- Contet AM 5 5 5 5 Metro- Station AM 5 8 8 8 Metro- Station AM 5 8 8 8 J3-133 AM 1 2 5 5 5 J3-133 AM 1 2 5 5 5 5 J3-133 AM 1 2 5 5 5 5 J3-133 AM 1 2 2 2 2 5 5 J3-1560 AM 5 8 8 8 8 8 J3-160 AM 5 2 3 2 3 2 3 3 Ctit-Fone AM 5 5 5 5 5 5 5 5 5 5 5 5 5 5 5 5 5		10 PEP	ŝ	Ŋ	ou	12	SSB with product detector		4,12,17,21, 24,25	\$299.50
Metro- Comet AM 5 <		ы С	en.	ę	e	117 or 12 or 6	superhet	I	1,2,22	\$159.50
Metro- Star AM 5 8 8 8 Star AM 5 5 5 5 5 Station AM 5 5 5 5 5 5 Station AM 1 2 2 2 5 5 13-133 AM 1 2 8 8 8 8 13-160 AM 5 8 8 8 8 8 Citi-Fone AM 5 23 23 23 5 5 CD-5A AM 5 5 5 5 5 5 CD-5 AM 5 5 5 5 5 5		2	ŝ	ŝ	yes	117 and 12	superhet	s	1,2	\$129.95
Space AM 5 5 5 5 5 13-133 AM 1 2 2 2 2 1 13-133 AM 1 2 2 2 2 2 13-133 AM 1 2 2 2 2 2 2 13-160 AM 5 8 8 8 8 2 2 2 2 2 2 2 2 2 2 3 5 <td< th=""><th></th><td>ß</td><td>60</td><td>00</td><td>yes</td><td>117 and 12</td><td>double</td><td>S and</td><td>1.2,10.15</td><td>\$169.95</td></td<>		ß	60	00	yes	117 and 12	double	S and	1.2,10.15	\$169.95
13-133 AM 1 2 2 13-160 AM 5 8 8 13-160 AM 5 23 23 Cth:Fone AM 5 23 23 CD:5A AM 5 5 5 CD:7 AM 5 5+ 5	Spac	ŝ	S	ß	yes	117	superhet	S	1,2,10,13	\$199.95
I3-160 AM 5 8 8 13-160 AM 5 23 23 cliti-fone AM 5 23 23 cliti-fone AM 5 5 5		1	5	2	2	batteries self- contained	superhet	Эř	1,2,3,6	\$ 99.95
e, 48237 CD:5A AM 55 23 23 23 SS 48237 CD:5A AM 55 55 55 55 55 55 55 55 55 55 55 55 55	13-16	ŝ	00	ω	yes	117 and 12	superhet	S and output	1,2,7,10	\$109.95
CD-5A AM 55 55 55 55 55 55 55 55 55 55 55 55 55	e,	ŝ	23	23	yes	117 and 12	superhet	S and	1.2,10,11.	\$169.50
AM 5 5+ 5		Ŋ	S	Ŋ	e e	117 and 12 or 117 and 6	superhet		1,2,10	\$139.50
	CD-7	ß	5+	2J	yes	d 12 and	superhet	S and output	1,2,7,8	\$189.50

POPULAR ELECTRONICS

\$214.95 \$119.95 \$139.95	\$221.00	\$189.50 \$229.50	\$249.50 \$379.95 (senior) \$349.50 (senior less note 4) \$329.45 (less note 5) \$229.45 (less note 5) \$229.45 (less note 4) \$219.45 (with note 4) \$219.45 (with note 4) \$219.45 (with note 4) \$219.50 (without note 4) \$269.50	\$134.75
1,2,11,12 1,2,7,8,29 1,2,7,13,15	1,2,3,14,17	1,2,8,17, 23 1,2,7,8	1,2,3,15,22 1,2,4,5,11, 1,2,4,10,17 1,2,4,10,17 1,2,4,10,17 1,2,4,10,17	1,2,7,22
3 and output (2) 5 and output 5 and output	ł	- S and output	S and output	S and output
double superhet superhet superhet	double superhet	superhet superhet	double superhet double superhet double superhet double superhet	superhet
117 and 12 117 and 12 and 6 117 and 12	117 or 12 or 6	117 and 12 117 and 12	117 and 12 117 and 12 or 117 and 12 or 117 and 12 or 117 and 12 or 117 and 12 117 and 12	117
yes yes	ou	yes	ro ro yes	yes
ω I <u>3</u> 3	Q	ഹര	2 <mark>3 4 8</mark> 23	б
23 12+ 23	Ø	+ + 10 60	4 23 8 4 23+	5
പ വ വ	ß	പറ	വ വ വ	Ω
DSB AM AM	AM	AM	AM AM AM	AM
Side Bander Spotter 2 23	5000	Compan- ion Escort	Osborne 320 Poly- Comm N N N-4 N-4 N-4 N-4 N-4	Mark Nine
Olsun Electronics, Inc. 260 S. Forge St. Akron 8, Ohio	Pace Communications Corp. 520 West 182nd St. Gardena, Calif.	Pearce-Simpson, Inc. 2295 N.W. 14th St. Miami 35, Fla.	Polytronics Labs, Inc. 88 Clinton Road West Caldwell, N.J.	Radio Corporation of America Harrison, N.J. 07029

	Model	Type ef Signal	Final Input (watts)	No. of Transmit Channels	No. of Xtal Receive Channels	Tunable Receiver	Power Supply (volts)	Receiver Circuit	Meters	Accessory Notes	Price
Radio Shack Corp.	TRC-X23	AM	ß	23	23	Ves	117 and 12	double	one o		
Boston 17, Mass.	TRC.5	AM.	Ŀ	L				superhet	output	15.19	\$169.95
	TRC-27A	W	o uo	n m	⊣ m	yes No	117 and 12	superhet	t i	1,2,22,	5 49.90
Regency Electronics Inc.	Range	DSB	5	23	23	ves	117 and 12	double	0	212	C.S. 50 4
7900 Pendleton Pike	Gain					3		superhet	output	1,2,11,12	\$269.95
10704	Romper	W	ιΩ	+ 00	00	yes	117 and 12	superhet	S and output	1.2,7,8,10	\$179.95
Sonar Radio Corp. 73 Wortman Ave. Brooklyn 7, N.Y.	ш	WW	ŝ	00	00	yes	117 and 12 or 117 and	superhet	1	1,2,23	\$179.50
	FS-23	AM	S	23	23	yes	117 and 12	double	Sand	1.2.1011	\$200 GE
	U	AM	ы	80	00	yes	117 and 12	superhet double superhet	output S and output	12,27 1.2,7	\$229.50
Tecraft Sales Corp. P.O. Box 84 South Hackensack, N.J.	Mark V	W	n	ŝ	1	yes	117and12 and 6	double superhet	S and output	1.2.16	\$189.95
Tram Electronics Inc.	TR-27E	AM	LO LO	23	-	aev.	117	danihla			
Winnisquam, N. H.						2		superhet	output	1,2.7,13	\$328.00 (8-channel model
	1R-70C	W	n	23	1	yes	12 and 6	double superhet	S and output	a 1.2,7,13, 24,29 av	avallable for \$273.00) \$288.00 (8-channel model available for \$246.50)
Utica Communications Corp., 2917 W. Irving Park Rd.	MC-27	WW	ŝ	9	9	RO 1	117 and 12	double	1	1.2,10	\$142.50
Chicago, III, 60618	T&C II	AM	ß	6+	Q	yes	117 and 12	superhet	S and	1,2,8,10	\$162.50
	T&C III	W	ы	23	23	yes	117 and 12	superhet double superhet	output S and output (2)	1,2,10,11. 12,15,18, 21	\$259.95

POPULAR ELECTRONICS

\$199.50 \$189.50	\$199.50	\$174.50	\$219.50	\$119.50	\$119.95
1,2,3,8,12, 14 1,2,12,19	1,2,3,6,9,	1,2,8,10, 17	. 1,2,28.	1,2,3,6, 13	1,2,7, 29
S and output	output	S and output	Sand	battery voltage	S and output
double superhet double	superhet double supernet	double superhet	double	superhet	double superhat
 117 and 12 double superhet 117 and 12 double	battery self- contained	117 and 12 double superhel	117 and 12	batteries self- contained	117 and 12 and 6
yes Ng	yes	01	.yes	02	yes
10 00	4	+ 2	10.	2	1
مع م د	4	ы +	10 -	N	12 +
ານ ເນ ອ	1 4	5 5		2	5 12 +
	AM 1 4		10		
ມ	AM 1	ŝ	. 440 . AM . 5 . 10	2	ŝ

Accessory Notes

- I-Receiver has adjustable squeich circuitry with 12 panel control
 - 2-Receiver has noise limiting circultry
- 3. Transceiver circuitry is completely transistor. 5. 1566. 5. 1566.
 - 4-Receiver has crystal filter circuitry to provide improved selectivity and rejection of adjacent channel interference
- 5-- Transceiver is sold with a built-in selective calling system
 - 6-Transceiver has input jack or socket for use with external power supply
- 7-Receiver circuitry includes "spotting" switch to cue receiver to transmit crystal-controlled ohannol
- 8-Transmitter has crystal socket on panel to permit optional channel exclusive of internal crystal switching
- 3—Receiver includes bandswitch to permit reception of AM standard bradcast band signals to of AM standard bradcast band signals to connect a selective calling system without connect a selective calling system without
- additional wiring changes 11-Transceiver uses special frequency synthesis to receive and transmit on all 23 channels

- 12-Receiver has vernier tuning (generally about plus or minus 3 kc.) in addition to frequencysunthesis circuitry
- 13—Transmitter modulator includes speech compression or special Altering for enhanced "talk power"
- 14-Transceiver is constructed in modules for easy servicing
 - 15-Transmitter modulator has switching provisions to smable it to be used as a public ad-
- dress system 16-Receiver includes special noise eliminating circuitry referred to as "TNS"
 - 17—17 remember of the second states of the second s
- ing the transmitter had amplifier for lock 18-Transcriper has master switch with key lock
 - to prohibit illegal use of equipment 13-Transceiver is sold with a special noise-can-
- celling microphone "local-distant" switching
 - circuitry for better automatic volume control (a.v.c.) action 21-Receiver has beat frequency oscillator for car-
- rier insertion to receive 88B signals 22-A.c. model supplied, but d.c. voltages from

- car batteries may be used with this transceiver via special cords or cables, and/or external power supply
- 23--5-meter is available from manufacturer as optional extra, requires no internal wiring for connection
- 21-D.c. model supplied, but a.c. power supply available as optional extra
 - 25-Receiver has adjustable selectivity controlled from from from tone
- 26-Transmitter metering also reads standing wave ratio
 - 27-Transmitter has provisions for VOX (volceoperated transmissions), eliminating the necessity for on-off switching
- 28-Special frequency-synthesis circuit uses one crystal per channel for receiving and transmitting
- 29-Receiver circuit includes audio tone for "spotting" transmitter crystal frequencies
- 30-Additional 1.1. selectivity through the use of a Q-multiplier circuit
- 31—Transceiver (s built into short-wave communications receiver

71









1 A very popular kit offering quality performance in a small package is the EICO Model "777"; wired versions of this unit are also available. 2 Top of the Polytronics line is the "Poly-Comm 23"; shown in this photo is the model which is sold without the selective calling, listening and ringing features. 3 New from GC Electronics is the "President" with 8-plus transmitting channels and tri-purpose power supply arrangement. 4 Top of the line from Lafayette is the "HB-333," a straight AM transceiver, although special circuitry is used to add speech compression to the modulator.

Microphones and Speech Accessories

air when you take your hands off the mike. This particular gadget is not as important for mobile use (it may even be a deficit) as it is around the base station.

BASE STATION MICROPHONE MANUFACTURERS

American Microphone Co., Buchanan, Mich. Electro-Voice, Buchanan, Mich. LTV University, Oklahoma City, Okla. Shure Brothers, Inc., 222 Hartrey Ave., Evanston, III. Sonotone Corp., Elmsford, N. Y. Turner Microphone Co., 909 17th St., Cedar Rapids, Iowa

(continued from page 63)

There are numerous arguments pro and con regarding the use of "outboard" speech compressors or limiters. The philosophy behind the design of such devices is to pack more speech power into the 3 watts output of the typical CB transceiver. It is a known electronic fact that the human voice can be compressed (even though some distortion is thereby introduced) and the average modulation level of the transceiver increased from 50% to 75-80%. At a distant point (15-25 miles), this can make a weak signal somewhat more readable, and to nearby stations a signal may actually sound "louder" than it really is. Use of a speech compressor or limiter is not all gravy-for every advantage, there appears to be a compensating disadvantage. For one thing, there is an unfortunate tendency among CB'ers to put too much modulation on the carrier; this results in splattering and interference to stations operating on adjacent channels. Distortion is another problem, and the use of a compressor must be a compromise between the highest modulation level possible (100%) and keeping the signal intelligible.

No discussion of this topic would be complete without recognizing that most CB equipment manufacturers initially build into their equipment the capability of 100 per cent modulation. Adding compressed audio from an outboard source for greater intelligibility defeats the manufacturer's design -unless it is done wisely and with caution.

SPEECH COMPRESSOR MANUFACTURERS

Demco Electronics Co., Bristol, Ind.

- Holstrom Associates, P. O. Box 8640, Sacramento, Calif. 95822
- Instruments and Communications, Inc., 33 Danbury Rd., Wilton, Conn.
- Smea Engineering, 123 East Washington, Tipton, Ind.

Stoner Electronics, Box 7388, Alta Loma, Calif.

Selective Calling Systems

A SK any CB'er what he feels is the principal disadvantage of Citizens Band operation and he'll probably tell you that it's "listening to the useless chatter on my channel." If his mobile is in operation away from the base station, he thinks he has to leave the volume control and squelch set so that every station on the channel can be heard. But is this really necessary? Not if he installs some form of a selective calling system.

Selective calling, or tone signaling, has been used by the commercial business radio services for some 25 years. Here's how it works. The transmitting station operator (either mobile or base) flicks a switch or lever to broadcast one, two, or three audio tone signals for 8-10 seconds. If the base or mobile station of the licensee is on the air, these tone signals activate relays and turn on the speaker—which has hitherto been silent, although the receiver has been in operation. In other words, business on the channel goes on as usual, but the receiver speaker remains off until triggered by the appropriate tone signal combination.

Even though it's remarkably simple, selective calling has not been fully exploited by CB'ers. Initially-even two or three years ago-calling system equipment was expensive and had to be wired into transceivers by a technician. Now, in 1964, a large number of manufacturers offer selective calling systems as optional extras with either mobile or base station transceivers. Most of these same manufacturers have provided outlets on the rear skirt of their transceivers to permit such a system to be plugged in without tearing apart the innards of the transceiver. In the table on pages 64-71 note particularly those units which have a "10" in the "Accessory Notes" column.

Don't forget, in looking for a selective calling system, that you need both the

"encoder" (to transmit the tones) and the "decoder" (to receive the tones). Many manufacturers offer both items in the same package so that they may be used interchangeably, while other companies sell encoders and decoders separately.

Just in case you're wondering, most selective calling systems have a provision for altering the tone signals so that several different stations can use the same channel with the same manufacturer's system without interference or false "openings." A few manufacturers are adding a new

A few manufacturers are adding a new feature to selective calling-a system of "latching" or turning on a signal light indicating that the transceiver has been called during the operator's absence. Such systems have an obvious value and are available from E. F. Johnson ("Tone Alert"), Polytronics ("Poly-Call"), Reach ("Page Alarm"), and Raytheon/Webster ("Trans Pager"), etc.

SELECTIVE CALLING SYSTEM MANUFACTURERS

- Allied Radio Corp., 100 N. Western Ave., Chicago 80, III.
- Cadre Industries Corp., 20 Valley St., Endicott, N. Y.
- Hallicrafters Co., 5th & Kostner, Chicago 24, III. Heath Company, Benton Harbor, Mich.
- International Crystal Mig. Co., Inc., 18 N. Lee, Oklahoma City, Okla.
- E. F. Johnson Co., Waseca, Minn.
- Lafayette Radio Electronics, 111 Jericho Turnpike, Syosset, L.I., N. Y.
- Metrotek Electronics, Inc., 205 W. Cabarrus St., Raleigh, N. C.
- Multi-Elmac Co., 21470 Coolidge, Oak Park, Mich. 48237
- Polytronics, 80 Clinton Rd., West Caldwell, N. J. Reach Electronics, Inc., Airport Park, P. O. Box 308, Lexington, Nebr.
- Webster Manufacturing, 317 Roebling Rd., South San Francisco, Calif.

Test Equipment

SERVICING CB transceivers could have become a complex problem were it not for the ingenuity of several manufacturers. The FCC Rules governing CB'ers explicitly prohibit work on the transmitter-predicated on the possibility that operation off-frequency, over-modulation, or operation with excess power input may result. Since many CB'ers are not technically proficient, this is a valid assumption-whether most CB'ers like it or not.

To circumvent this problem, a new breed of test instruments has been developed. Generally speaking, a number of test functions have been wrapped up in one small package. Power output in actual watts can be checked; the activity of a suspected weak crystal can be checked; the VSWR of the transmission line to the antenna can be measured for possible defects, etc. Up to ten different functions can be tested on some of these units, which are available at surprisingly attractive prices.

TEST EQUIPMENT MANUFACTURERS
 Allied Radio Corp., 100 N. Western Ave., Chicago 80, III. GC Electronics, Rockford, III. Hallmark Instruments, 2620 Freewood Drive, Dallas, Texas 75220 Seco Electronics, Inc., 1201 S. Clover Drive,
Minneapolis, Minn.

Antennas—Base and Mobile

THERE IS little doubt that we are seeing the gradual demise of the "ground-plane" antenna with its quarter-wave radiator and three or four quarter-wave radials. The anxiety of every CB'er to put as much signal on the air as possible has brought forth a variety of non-directional, vertically polarized antennas that have some signal gain above that of the older ground-plane. This gain may not be much, but at least it's something for nothing-and after all, just how far can 5 watts input expect to go?

Within the past year practically every antenna manufacturer concentrated on improving base station antennas. An 0.68-wavelength (19' 8" high) base station antenna called the "Pro-27" was brought out by New-Tronics; a "Uni-Linear" was announced by Mosley; the collinear gain antenna "Mark V" was improved by B&K/Mark; and Hy-Gain added new refinements to the popular "CLR-2." Still leading the parade of the most base station antennas up in the air was the Antenna Specialist Co. and its "Magnum 27." Any one of these antennas can add more punch to your CB signal, and if you want maximum range within the limits established by Part 95 of the FCC Rules, your best bet is a collinear.

Beam antennas consisting of a radiator and one or more directors, plus a reflector, are still offered by several manufacturers. Unfortunately, the combination of size and the necessity for vertical polarization has not made them very popular. Nevertheless, if you have the room and need the extra signal out beyond a nominal 20-mile range, a beam antenna is always worth serious investigation. Probably the most novel approach to hit the base station antenna market in the past year was that incorporated in the *Hy-Gain* "Co-Phaser." Consisting of two independently mounted "CLR-2" antennas, the array's feedlines are connected to a phasing network that shifts the radiation pattern around to provide either cardioid or figure-8 coverage.

BASE STATION ANTENNA MANUFAC	TURERS
Antenna Specialist Co., 12435 Euclid / land 6, Ohio	Ave., Cleve-
B&K/Mark, 1801 W. Belle Plaine Ave 13, III.	e., Chicago
Columbia Products Co., RFD 3, Colun Cubex Company, 373 Parkman St., Calif.	nbia, S.C. Altadena,
GC Electronics Co., 400 S. Wyman St., III.	Rockford,
Francis Industries, Pataskala, Ohio	
Hy-Gain Antenna Products, N.E. Higl Stevens Creek, Lincoln, Nebr, 68501	
Mosley Electronics, Inc., 4610 N. Blvd., Bridgeton, Mo. 63044	Lindbergh
New-Tronics Corp., 3455 Vega Ave., Ohio 44113	-
Telrex Laboratories, Asbury Park 80, 1 Utica Communications Corp., 2917 Park Rd., Chicago 18, III.	N. J. W. Trving

Not only is the ground-plane antenna gradually disappearing from base stations, but more and more mobile CB'ers are discarding the quarter-wave whip. Shortened antennas serving a dual purpose for CB and AM broadcast reception are being cowlmounted. These shortened antennas are reasonably effective within 5-10 miles of a base station, and to perform efficiently they need only a signal splicer, such as the *B&K/Mark* "CBC-1," *GC Electronics*' "29-824," *Hy-Gain*'s "Duo-Topper," or the *Ozco* "1-10'er." A base-loaded, center-loaded, or even a top-loaded whip of from 35″ to 50″ in height can be cowl-mounted. Also gaining some acceptance are shortened antennas (less than 3' high) mounted in the center of a sedan or station wagon metal roof.

The steel and fiberglass quarter-wave whip is still a good antenna for cars which have a very large steel body, but compact cars require an antenna that is more independent of the sheet metal ground-plane effects. Gaining increasing acceptance for mobile use are the "Heliwhip" (B&K/Mark); "The Criterion" (Columbia); "Buster" (Master Mobile); "Hustler" (New-Tronics); "Topper (Hy-Gain); and the "Q-top" (Webster).

MOBILE ANTENNA MANUFACTURERS

- Antenna Specialist Co., 12435 Euclid Ave., Cleveland 6, Ohio
- B&K/Mark, 1801 W. Belle Plaine Ave., Chicago 13, III.
- Columbia Products Co., RFD #3, Columbia, S.C.
- GC Electronics Co., 400 S. Wyman St., Rockford, III.
- Hy-Gain Antenna Products, N.E. Highway 6 at Stevens Creek, Lincoln, Nebr. 68501
- Master Mobile Mounts, 4125 W. Jefferson Blvd., Los Angeles, Calif. 90016
- Mosley Electronics, Inc., 4610 N. Lindberg Blvd., Bridgeton, Mo. 63044
- New-Tronics Corp., 3455 Vega Ave., Cleveland, Ohio 44113
- Ozco Sales, Granite Ave. Extension, Canaan, Conn.
- Utica Communications Corp., 2917 W. Irving Park Rd., Chicago 18, III.

Ignition Noise Elimination

A LTHOUGH the average mobile CB transceiver is equipped with a good noise limiter, you can get ahead of the game by suppressing the ignition, regulator, or alternator interference in your vehicle. Several kits are now being sold that provide all of the components to shield, bypass, or otherwise eliminate or suppress such interference. Each kit has its own particular set of advantages and some are designed for use with specific cars or even medium-size power boats. Investigate them all by obtaining more information from a local dealer, or by writing directly to the manufacturer.

NOISE SUPPRESSION KIT MANUFACTURERS E. F. Johnson Co., Waseca, Minn. Sprague Products Co., North Adams, Mass. Webster Mfg., 317 Roebling Rd., South San Francisco, Calif.

Unique Accessories

IN PREPARING this CB Buyer's Guide, the Editors encountered numerous gadgets and accessories that did not fit in any one of the classifications already covered. Some of these accessories are particularly novel and deserve editorial mention.

We were impressed by the "Quietron" (*RaeCo*, 1351 Deloss, Indianapolis, Ind.) which is a take-off on POPULAR ELECTRONICS' feature construction article on eliminating vibrator hash through the use of transistors (December, 1963, page 41). This eliminator works like a charm and generally puts 20-30 volts more into the transmitter than reed-type vibrators.

A tunable outboard filter to curb channel 2 TV interference is sold by Gavin, Depot Square and Division St., Somerville, N. J., and is an extraordinarily worthwhile investment-even though many transceiver manufacturers claim to have eliminated TVI. It is called the "CB-T" and is available at scores of radio parts stores. Several interesting CB accessories are offered by Business Radio, Inc., Box 368, Osseo, Minn., including the "S-Master" which is an outboard calibrated S-meter that is connected to the transceiver with only two wires, and the "Noistop"--a twotube combination squelch and ignition noise eliminator. The "Noistop" is similar in circuitry to the famous "TNS" noise eliminator used by radio hams throughout the world.

If you think your receiver is lacking in sensitivity, you can easily try hopping it up with a nuvistor r.f. preamp sold by World Radio Labs, 3415 W. Broadway, Council Bluffs, Iowa 51504. Or, if you would like to try listening to CB on your car radio without worrying about transmitting facilities, try a Model 65C "Crowne Converter" (Aquaspace Development, Inc., Box 586, Canoga Park, Calif.). The preamp is sold for \$11.95 and the converter for \$19.95-both via mail order only.

August, 1964

Webster Mfg., 317 Roebling Rd., South San Francisco, Calif.



Transistor Topics

By LOU GARNER, Semiconductor Editor

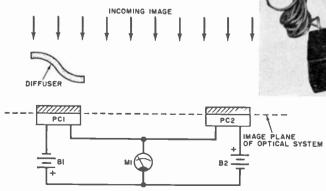
SEMICONDUCTOR devices have been employed in the photographic field for many years. First used in exposure (or light) meters, this is perhaps their best known application. Essentially a very simple instrument, the basic light meter consists of a photovoltaic (self-generating) cell connected directly to a suitably calibrated microammeter.

The next major step forward came with the invention of the transistor. Inserted between the photocell and the meter, transistor amplifiers not only increased over-all sensitivity but also permitted use of less costly and more rugged meter movements.

Later, modern semiconductor components and refined circuit design techniques led to the development of fully automatic cameras-units which combine the functions of a light meter and camera in a single instrument. In these cameras, the shutter speed and/or iris opening is set automatically by the lighting of the scene to be photographed.

Semiconductors have also been used in photographic lighting control, with photocells, light-activated switches, and transistors employed in a variety of remote "slave" flash units. These "slaves" serve to provide back, side, or supplemental lighting by firing a flash bulb or strobe when triggered by light from the main flash.

Until recently, semiconductor applications in photography were confined principally to light measurement and control. Within the



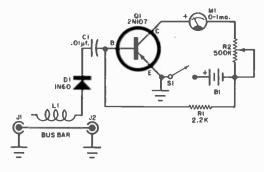
past year, however, at least one firm has introduced an electronic focusing meter. Dubbed a "Focatron" by its manufacturer, LogEtronics, Inc. (500 East Monroe Ave., Alexandria, Va.), the new instrument permits, for the first time, a direct measurement of image sharpness. Previously, proper focusing was achieved primarily by visual observation. In contrast, using the Focatron is analogous to using a thermometer to measure, say, bath temperature as compared to dipping a finger or hand in the water and guessing at the degree of warmth.

The instrument's basic design is illustrated in Fig. 1. In its simplest form, the Focatron employs two photoconductive cells, PCI and PC2, two batteries, BI and B2, and a microammeter (MI) arranged in a modified bridge circuit. The photocells, usually cadmium sulphide types, are aligned in the image plane of the optical system.

In operation, the light reaching PC1 first passes through a diffusion plate so that only a defocused image appears on its surface. The light path in front of PC2, on the other hand, is clear, permitting either



Fig. 1. The diagram shows the basic design of LogEtronics' "Focatron" electronic focusing meter for photographic use. Two models are available: a professional/industrial unit (at left, above), and a moderately priced semipro/advanced amateur unit (right).



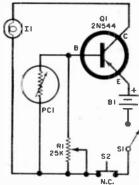
a defocused or sharp image to be received, depending on the adjustment of the optical system. At best focus, the brightness difference between light and dark areas will reach a maximum. Since the photocells have a nonlinear response characteristic, PC2's resistance will be different from that of PC1 as focus sharpens, causing an unbalance in the bridge and a resulting up-scale meter reading. The bridge unbalance—and hence the meter reading—reaches a maximum at sharpest focus.

Currently, the Focatron is available in two models—a moderately priced unit designed for amateur and semiprofessional use with enlargers, and a more expensive commercial/industrial model suitable for use with view, copy. process or microfilm cameras as well as enlargers (see photo). The latter version employs a separate (accessory) light probe, with the type determined by the intended application.

Readers' Circuits. Suitable for use by both hams and CB'ers, the *transmitter tuneup meter* shown schematically in Fig. 2 was submitted by William C. Halleron (2707 Cleveland Blvd., Louisville, Ky.). Reader Halleron is, in one sense, an "old hand," for this is his third contribution to "Transistor Topics." His previous most recent contribution, a general-purpose CPO, appeared in the January, 1964, column.

Referring to Fig. 2, a "sample" of the r.f. energy furnished to the transmitting antenna is picked up by coil L1 and coupled through diode detector D1 and isolating capacitor C1 to a single-stage commonemitter amplifier, Q1. The transistor, in turn, drives the milliammeter (M1) which serves as its collector load. Transistor Q1's base bias is supplied through resistor R1, while potentiometer R2, in series with M1, is used as a calibration control. Operating power is furnished by B1, controlled by s.p.st. switch S1.

The components are all readily available. Diode D1 is a 1N60, while Q1 is a generalpurpose pnp transistor—such as a 2N107. Resistor R1 is a $\frac{1}{2}$ -watt unit and R2 is a small 500,000-ohm potentiometer. Capacitor C1 can be a ceramic or mica capacitor—its Fig. 2. The transmitter tune-up meter circuit submitted by reader William Halleron can be connected "in-line" between any low- or medium-power transmitter and antenna.



Kunnemund's magic "electronic" candle goes on only when "lit" with a match. voltage rating is not critical. An 0-1 milli-

Fig. 3. Reader Bob

ammeter (M1) is used as Q1's load. Jacks J1 and J2 are r.f. coaxials chosen to match the transmitter's output connectors. The power switch, S1, can be a toggle, slide, or rotary type, as preferred, while the power supply, B1, is made up of two penlight cells connected in series to supply three volts.

Although layout is not overly critical, good wiring practice should be observed. William suggests that the circuit be assembled in a shielded case, such as a small Minibox. Jacks J1 and J2 should be mounted as close together as is practicable, with their "hot" center terminals connected by a short length of moderately heavy bus bar (such as ± 12 tinned wire). The pickup "coil," L1, consists of 10 turns of insulated hookup wire.

Intended for use with low- to mediumpower transmitters, the tune-up meter is connected "in-line" between the transmitter and its antenna. Jack JI is connected to the transmitter's output jack with a short length of coaxial cable, while J2 is connected to the antenna or dummy load again, through a suitable cable. In practice, as few turns as necessary for a good tuning indication should be used for pickup coil LI.

Whether or not amateur magic is one of your hobbies, you should be interested in the circuit given in Fig. 3 if you enjoy fooling your friends. Robert Kuhnemund (Yarmouth Rd., White Plains, N. Y.), who submitted the circuit, has dubbed his design an "electronic" candle, for it is an electric lamp which (apparently) can be turned on only when "lit" with a match.

The circuit's basic operation is relatively simple. Transistor Q1 is used as a directcoupled amplifier to furnish power to a small lamp bulb, I1. The collector current

77

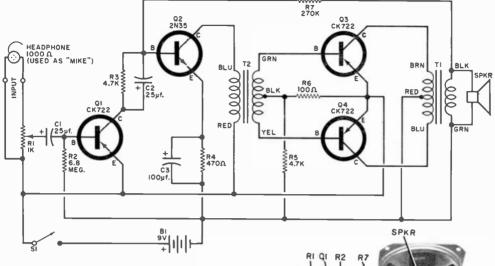


Fig. 4. A typical audio amplifier circuit for demonstration purposes. Breadboarded version appears at the right. See Transitips for details.


of Q1 is determined by its base bias, furnished partially through sensitivity control R1 and partially through a photoconductive cell, PC1. The photocell, in turn, is mounted in such a way that it is illuminated by light from the lamp bulb. Circuit power is sup-

plied by B1, controlled by a pair of seriesconnected s.p.s.t. switches, S1 and S2.

In operation, Q1's steady collector current, established by R1's setting, is not sufficient to light I1. When a lighted match (or other source of light) is brought near PC1, the cell's resistance decreases, increasing Q1's base bias and causing a corresponding increase in collector current. Lamp I1 lights and, afterwards, serves as a source of light for PC1. The lamp then stays "on" until circuit power is interrupted by opening one of the power switches.

Standard parts are used in the circuit. Transistor QI is a 2N544 power unit, PCIan RCA 7163, and II a GE 123 lamp bulb. The sensitivity control, RI, is a small 25,-000-ohm potentiometer. Switch SI is an s.p.s.t. toggle, slide or rotary switch, while S2 is a normally-closed, momentary-contact push-button switch. Power supply BI consists of two size "D" flashlight cells connected in series.

Since neither layout nor lead dress is critical, the "electronic" candle can be assembled in almost any type of case. For



best "magical" effect, however, the photocell should be shielded from overhead light and, preferably, mounted right against one side of the lamp bulb. In addition, the push-button power switch (S2) should be concealed in some fashion, permitting the operator to "light" the lamp with a match and "blow" it out (secretly depressing S2 at the same time).

Transitips. Many readers seem to be interested in circuits intended either for bench study or for group demonstrations—as in a science fair project. Although, theoretically, almost any standard circuit can be used for such applications, there are basic rules which should be followed in order to obtain best results.

First, the circuit chosen should be suitable for open breadboard assembly. Circuits requiring extensive shielding, special layouts or lead dress should be avoided.

Second, the circuit should be a typical rather than an "off-beat" design, especially when used for educational purposes. Steer (Continued on page 92)



FAMILY MESSAGE CENTER

No more need for chalk boards or note pads when you've got this efficient little secretary working at home

By HOMER L. DAVIDSON

THERE'S NO LONGER ANY NEED to hastily scrawl a note on a scrap of paper and hope that the member of the family to whom it is addressed will see it! With this device, you actually "talk" the note into a repeating tape recorder, and switch a small light on to tell the others in the household that the note is waiting to be "read."

Design Notes. The unit is built around the "Min-Corder," an inexpensive (\$8.99) little tape repeater available from Mission Liquidators, 735 Celis St., San Fernando, Calif. It uses an endless Mobius tape loop, coated with oxide on both sides, and the cartridge remains permanently in place. Adding additional tape would be a mistake as this would overload the motor. There is no rewind position on the machine, but as the total tape time is on the order of 20 seconds, this is not required.

A nine-volt battery operates the

built-in transistor amplifier, and a 1%-volt flashlight battery powers the motor.

Erasure of the tape is accomplished by a small magnet that moves into the erase position whenever the lever is moved to record. Full erasure of the tape can be done in 20 seconds by holding the lever in the record position. If you are able to locate the tape splice, this will serve as an excellent reference point for start and finish.

Building The Unit. Construction is mostly a matter of installing the components in a usable metal container and effecting some small improvements.

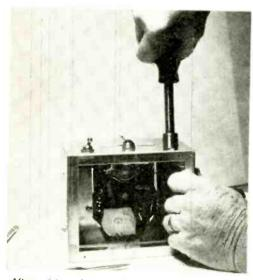
The Min-Corder is mounted in a 4" x 5" x 6" aluminum utility box. The bottom of the box is removed, and $\frac{1}{4}$ " is cut from the 5" dimension so it will fit inside the box. Cut the two tape recorder mounting brackets from the cover as shown in the drawing, laying out $\frac{1}{4}$ " lips to be bent up for flanges.

The Min-Corder comes assembled and ready to put into the cabinet. It uses a continuous loop of tape with oxide on both sides.

> MIN-CORDER ASSEMBLY


> > 83 9V


BLK RED



After wiring, fasten all components in place.

Large screws underneath top plate hold handle.





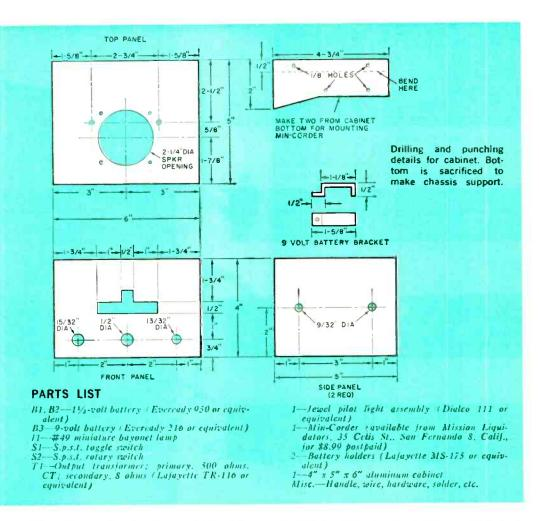
BRN

2-1/2 SPK

Drill the required mounting holes as shown. Bend the flanges and try the Min-Corder on the mounts for size. Drill the remaining cabinet holes according to the layout, and then cut the front control slot with a hand nibbler. This tool can be used to cut the hole for the speaker on the top plate if a circle cutter isn't available.

Mount all the components in place, and the unit is ready to wire.

Wiring The Device. The black wire from the Min-Corder motor goes to the negative side of B2 and also to the positive terminal of B1. The positive side of B2goes to the red motor lead and to one side of the message light, 11. Battery B1's negative terminal goes to toggle switch S1, which goes to the other terminal of 11. This effectively provides $1\frac{1}{2}$ volts for the Min-Corder motor, and 3



volts for the light. Connect the black primary lead and green secondary lead of T1 together and to ground. Connect the hot speaker terminal to switch S2's wiper with shielded wire, and the Min-Corder signal lead to one switch terminal along with the brown secondary lead from T1. The primary green lead from T1 goes to the other position of S2.

Testing. Insert the batteries in the battery holder, and place the 9-volt battery in its clip. With switch S2 (the right-hand switch in the photo) in the *Talk* position, slide the control to *Talk* and hold it while you speak into the loudspeaker. Place S2 in *Listen* and you will hear the message repeated in the speaker. This control lever—part of the Min-Corder—moves the erase magnet closer to or further from the tape, and also controls the motor operation. The recorder will repeat at 20 second intervals until you erase by switching to record. At the same time, you can try the message light by throwing toggle switch S1 to the message position.

If everything performs satisfactorily, button 'er up. Explain the operation of the unit to the various members of the family, and leave the device where all can get at it. Nobody will be able to resist using the system, and everyone will be far less apt to forget to leave a spoken note than the more tedious written kind. The unit will also find application wherever repeated spoken messages are used. Storekeepers can use it to announce sales, and the 20-second interval is just right to catch the attention of a shopper. The recorded material can be changed as often as you like by erasing and re-recording. -30-

. 81

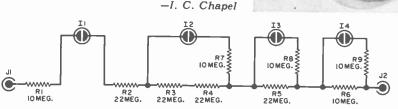
HI! VOLTS, THAT IS

F YOU EVER need a quick means of testing un-known high voltages, such as those that appear at the secondaries of unmarked transformers, this gadget will give you a pretty good indication. It is also useful for constant monitoring of high peak voltages such as appear in photographers' strobes or in Geiger counters.

There are no scales to read or needles to follow. You simply count the number of neon lamps that are lit. One neon glows at 150 volts, two at 350, three at 550, and if all four light, the voltage is 750 or more. Mount the resistors and neon lamps on a Micarta disc, cut to fit a plastic box such as a typewriter ribbon comes in. The components can be soldered to eyelets attached to this disc. Another disc serves as a panel, and is appropriately marked. A nut, bolt and spacer hold the assembly together.

The resistance values indicated below are for d.c. or peak a.c. You can tell which type of current is being applied to J1 and J2, for on d.c. only one element in the NE-2P (high intensity neon) lamps will glow. After wiring the base board, clean it with carbon tet or trichlorethylene to remove excess flux or grease which may cause leakage paths.





II, I2, I3, I4-NE2P NEON LAMPS ALL RESISTORS 1/2 WATT



OLT

THE 1N21, 1N23, 1N34, and other "ceramic cartridge" diodes are readily and inexpensively available on the surplus market. While they would scrve well as detectors in crystal radios and undoubtedly have numerous other applications, they are unwieldy to work with. These diodes are extremely sensitive to heat, and soldering directly to them is completely out of the question. But the cartridge diodes fit nicely into standard phone jacks. A simple adjustment of the tip contact of a jack can be made with long-nose pliers to bring it into contact with the diode. After installing the cartridge diode in a modified phone jack, it can be held in place with a dynamotor brush cap. The jack can be insulated from the mounting panel if desired. -Walt Boyd, K6DZY





Monthly Short-Wave Report

By HANK BENNETT, W2PNA/WPE2FT Short-Wave Editor

BLACKBALLING IRON CURTAIN COUNTRIES-RIGHT OR WRONG?

FOR the past several years one of the well-known European short-wave clubs has been advocating the blackballing of those countries that resort to the operation of jamming transmitters. The blackballing was to take the form of withholding reception reports from all of the stations in the "offending" countries. For the most part, these countries are behind the Iron Curtain.

As a companion measure to the ban on reports, the foreign club has also attempted to persuade radio clubs and organizations the world over to join them in refusing to publish any information whatever pertaining to reception of the stations in question -including miscellaneous reception items as well as full operating schedules. This campaign has not been heartily endorsed by many organizations so far as we can tell.

Your Short-Wave Editor has tried to analyze this situation carefully for many months in an effort to come to a personal conclusion as to whether these two forms of blackballing have anything to recommend them, and to find out whether the stations in the countries concerned have suffered to any extent from a loss of reception reports. As might be expected, we were unable to gain any useful information from the stations involved—if there has been a decline in the number of reports they are receiving, they aren't admitting it.

We are definitely in agreement with the motives behind the plan advocated by the European club but we do not entirely agree with the plan itself. Your Short-Wave Editor does not believe that individual reports (or the lack of them) are of great concern to the stations in these "jamming" countries. It is fairly obvious that many of the foreign governments have their own paid monitors in our country who regularly report to them on reception conditions.

As a Short-Wave Editor, I have always taken the stand that my chief duty is to publish news about stations regardless of the propaganda policies of the governments of the countries in which they are located. Every reporter has a right to be heard and to have his report published whether his report covers stations in Africa, America, Asia, or any other country or territory. We try to maintain that policy within the space allotted for this column.

We personally feel that it is in order for an SWL to report to *any* station that he may hear if he wishes to do so. It would be another matter if we all *believed* what



Old-timer Frederic Waite (above), of Rowley, Mass., has 60 countries verified—his best verie is from 6KW in Tuinucu, Cuba. Fred, WPE1AFP, has been DX'ing for 28 years. His receivers are a National NC-190 and a NC-57B plus a Hallicrafters S-22R. The shack of Robert Mladenka, otherwise known as WPE5DIW, is located in Flatonia, Texas. Bob DX'es with a Hallicrafters S-38 receiver backed up by a Lafayette "Explor-Air." He also owns a surplus BC-455 Command unit which covers 6000 to 9100 kc.



August, 1964



John Ophaug (WPEØDSR) and friend hail from Wayzata, Minn. To date John has 53 countries heard with 23 verifications. His receiver is a Hallicrafters SX-99, his antenna a 40-foot vertical; he also uses a Continental tape recorder. From all appearances, shooting would seem to be another of John's hobbies. we hear at times. but from the purely technical standpoint of listening and reporting in an effort to add a verification to the collection, we do not think that anyone should feel it imprudent to ask for a QSL.


Incidentally, one of the aftereffects of reporting to Iron Curtain countries is that you may receive literature from them periodically. This is part of their well-known propaganda campaign. Once you are on their mailing list, it is next to impossible to have your name removed. However, this material can always be thrown out or refused. Of course, if you happen to be a stamp collector as well as an SWL, you'll have a new source of choice items.

(Continued on page 102)

ENGLISH-LANGUAGE NEWSCASTS TO NORTH AMERICA

All of the stations below specifically beam English-language newscasts to the U.S.A. The times may vary a few minutes from day to day.

COUNTRY	STATION	FREQUENCY (kc.)	TIMES (EST)
Argentina	Buenos Aires	11,780, 9690, 6090	2200, 0100 (MonFri.)
Australia	Melbourne	17,840, 15,220	2030, 2130, 2230
Bulgaria	0.0	9580	0745
Duigaria	Sofia	6070 (and/or 9700)	1900, 2000, 2300
Canada	Manhaal	7290	1630
ounaud	Montreal	15,190, 11,760, 9585	1800 (Caribbean)
East Congo	Leopoldville	9625, 5970	0215, 0300 (W. Coast)
Czechoslovakia	Prague	11,755	1630, 2100, 2230
	1 ague	11,990, 9795, 9550, 7345	2030, 2230
		(also 15,285 at 2030;	
Denmark	Copenhagen	11,990 at 2230) 15,165	0700
		9520	0700
Finland	Helsinki	15,185	2100 1520 (Man. Eri)
West Germany	Cologne	11,945, 11,795, 9735	1530 (MonFri.) 1010
	-	9545, 6075	2035
		9735, 9575, 6145, 6075	0000
Hungary	Budapest	9833, 7215, 6234	1930, 2030, 2200,
		• • • • • •	2330
Italy	Rome	9575, 5960	1930, 2205
Japan Labar ar	Tokyo	15,285, 15,135, 11,780	1900
Lebanon Netherlands	Beirut	11,890	1630
reciteriands	Hilversum	17,810, 15,445	1030 (Tues., Fri.)
		11,950, 9590	1415 (Tues., Fri.)
		7125, 6085	1630 (exc. Sun.)
Portugal	Lisbon	6035, 5985	2030 (exc. Sun.)
Rumania	Bucharest	6185, 6025	2105, 2245
	oucharest	11,810, 9510, 7225, 7195,	1730
Spain	Madrid	6190, 5990 9360, 6130	001-
Sweden	Stockholm	15.240	2215, 2315, 0015
		9660	0900
		5990	2215
Switzerland	Berne	11,865, 9655, 9535	2045
		15,315	2015, 2315 0950
U.S.S.R.	Moscow	9740, 9730, 9700, 9680,	1730, 1900, 2000.
		9660, 9650, 9620, 9610,	2100, 2300, 0040
		9570, 7320, 7310, 7240.	2:00, 2000, 0040
		7200, 7150 (may not all	
Intinen Othe		be in use at any one time)	
/atican City	Vatican City	9645, 7250, 6145	1950



Across the Ham Bands

By HERB S. BRIER, W9EGQ Amateur Radio Editor

A QUICK LOOK AT THE HEATHKIT SB-300 RECEIVER

THE NEW SB-300 eleven-tube communications receiver for the amateur bands between 3.5 and 30 mc., manufactured by the Heath Company, Benton Harbor, Mich., incorporates several interesting design features: a crystal-controlled front end and BFO for maximum frequency stability; separate i.f. crystal filters with selectivity characteristics specifically tailored for AM, c.w., and SSB reception; highly accurate dial calibration; and ease of tuning in all modes.

Assembly. Many hams shy away from communications receiver kits because they are supposed to be so complicated. But anyone who is adept with a small soldering iron or soldering gun and with simple tools like a screwdriver and a pair of pliers should have no trouble assembling the SB-300-if he has the patience and willingness to follow the precise, step-by-step instructions.

It took your Amateur Radio Editor approximately 60 hours (spread over a twoweek period) to assemble the kit. Step for step, the task was no more difficult than the assembly of a number of Novice transmitter kits now on the market. The reason the job took so much time is that there are quite a few more steps to complete than one finds in the average kit.

Contributing to the relative ease of construction are the high-quality printed-circuit boards used in the critical r.f. and i.f. sections of the receiver. We completed them




both during the course of a single evening. The average ham should be able to align the SB-300 in less than two hours, using either the built-in 100-kc. crystal calibrator or a standard signal generator as the signal source. Also required is a vacuum-tube voltmeter to measure the crystal-oscillator d.c. grid voltage (at a test point) in the preliminary oscillator adjustment.

Evaluation. The measured selectivity of the SB-300 was 2.1 kc. with the SSB filter furnished, 400 cycles with the optional c.w. filter, and 3.75 kc. with the optional AM filter-just as the instruction manual stated. It also met its sensitivity specs handily. And in side-by-side comparisons with other communications receivers, the SB-300 held its own.

On the minus side, the SB-300 does not contain a noise limiter. This is no disadvantage on SSB or c.w., where the normal noise limiter doesn't work anyway, but it could be a minor disadvantage in AM phone operation in a noisy location.

At approximately \$265 in kit form (less the optional c.w. and AM filters, both of which carry a \$19.95 price tag), the Heath-



Inside and outside views of the Heathkit SB-300 receiver. Although there are more steps to complete than with the average kit-type unit, the SB-300 is not difficult to assemble. Printed-circuit boards are used in the critical r.f. and i.f. sections.

August, 1964

Novice Station of the Month

With a Johnson "Ranger" transmitter and a Hallicrafters SX-117 receiver, Mike Stenstrom, WN4OIX, Hendersonville, N.C., has worked 40 states and eight countries. His antennas are a multiband "trap" dipole and a rotary 15-meter dipole. Mike will receive a free one-year subscription for submitting the winning photo in our Novice Station of the Month contest for August. To enter the contest, send in a picture of yourself at the controls of your station, along with some information about your equipment and operating achievements. Entries go to Herb S. Brier, Amateur Radio Editor, POPULAR ELECTRONICS, Box 678, Gary, Indiana.

kit SB-300 compares very favorably with preassembled, ham-band-only receivers in the \$500-plus class.

CLASSIC HAM CIRCUITS

Way back in 1921. E. H. Armstrong first described the superheterodyne receiver in the "Proceedings of the I.R.E." And by the mid 1930's, the superheterodyne had become the accepted receiver in progressive ham shacks.

Superhet Operation. Reviewing briefly the theory of superheterodyne operation. when two r.f. signals are fed simultaneously into a mixer or converter circuit, a multitude of signals are produced at the mixer output terminals. In receiver applications, the most important of these output signals has a frequency equal to the difference in frequency of the two input signals.

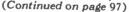
In a superhet receiver, one of the input signals is normally a radio signal picked up by the receiving antenna, and the other signal is generated by a local heterodyne oscillator in the receiver. In a conventional superheterodyne receiver. the oscillator is

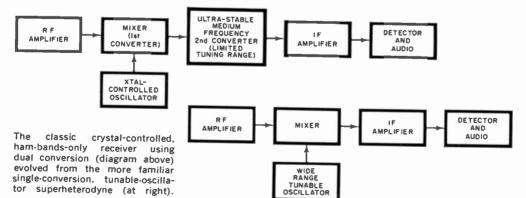


always tuned the same number of kilocycles -say 465 kc.- away from the desired broadcast signal. As a result, the mixer output frequency is always the same: 465 kc. in our example. Thus, it is possible to design an efficient, intermediate-frequency (i.f.) amplifier to select and amplify the desired incoming signals before delivering them eventually to the loudspeaker.

High-Frequency Oscillator. Obviously, the over-all performance of a superheterodyne receiver depends largely on the stability of its high-frequency oscillator. If its frequency drifts or varies, the signal fed to the i.f. amplifier varies exactly the same amount. Unfortunately, the higher the frequency of operation, the more difficult it becomes to build a really stable, tunable oscillator.

In fact, serious VHF/UHF workers long ago discovered that it was virtually impossible to build a tunable oscillator which was stable enough to use as the heterodyne oscillator in a selective superheterodyne receiver for frequencies above 50 mc. Obviously, this imposed quite a problem, as a really selective receiver is required to take






Some plain talk from Eastman Kodak about tape: surface smoothness and sound brilliance



inch wide. Now thread it into your in fact, can be handled like our tape recorder and run it awhile. "R-type" binder. This means that Devastating thought? Sure is. Some Eastman tape gives you a smoother, Just to make certain that everything poorly made tapes are just about more friction-free surface to begin that can be going for us is . . . we like that. Here's the story: Iron with. oxide is actually harder than many types of sand. And each particle of finicky bunch that we are, we go a bet in terms of quality and or this destructively hard material even further. To make certain that performance. For example: we incan exert thousands of pounds of pressure, cutting a recorder head kindly treatment, we have taken magnetic coating. And we lubrican': happen here.



The entire story becomes dramatically clear when we compare heavily worn head (lower) with new one. Note how abrasive tapes have worn down the head, widened recording gap. Uneven wear characteristics are caused by improperly slit tape. Note, too, the accumulation of oxide in the gain and around the head. This head is useless!

And for two good reasons. The first is our "R-type" binder. This resinous material has a number of unique advantages. For example, like steak. Pretty tough to hit on P105-so thin you get 3600 feet it covers each particle of iron oxide the first try. After a few thousand on a 7-inch reel! EASTMAN Sound thoroughly, and because the binder tries, however, we did hit it, and Recording Tapes are available at can be critically controlled, the got some pretty big rewards in your local electronic dealer's and iron oxide can be coated to a glass- terms of performance.

Visualize a roll of sandpaper 1/4 - like smoothness. No other binder,

your recorder heads will get tender, corporate our lubricants into the brutally. Luckily, that sort of thing the extra precaution of lubricating cate the base as well. In that way, the entire thickness of the binder. all bets are covered. You might Not just any lubricant, but a very have noticed from time to time how special one. One that is exclusively some tapes smear their lubricants ours. Why a special one? Well, all over your equipment. You'll here's the story. Out of the thou- never get that sort of "gunking" sands of materials available as from an Eastman tape because our lubricants, only a few are suitable lubricants are stable. for use with tape surfaces. The rest aren't good for lubricating anything other than lawn mowers.

A lubricant must lubricate. but not too well.

Here are the requirements. Tape must slip over heads (and pressure pads if your recorder has them) but there must be no slippage at all over the capstan. Otherwise, constant speed will suffer. In other words, the ideal lubricant has a combination of characteristics that allows it to glide friction-free (rela- Choose EASTMAN Sound Recording tively, of course) in certain places Tape, Type A303, for all generaltrying to bake a cake that tastes play applications choose Type

We never take chances with lubrication.


make use of our lubricants in every But because we are the pesky, way possible so that we never miss



and hold fast in others. Designing purpose applications. Choose Type lubricants that give this sort of A304 wherever high output charperformance is something akin to acteristics are called for. For longother tape outlets.

Castman Koslak Company, MCMLXI

EASTMAN KODAK COMPANY, Rochester, N.Y. CIRCLE NO. 9 ON READER SERVICE PAGE



ZENER RECEIVER MUTER


Two inexpensive diodes and a capacitor add up to a highly effective, useful device

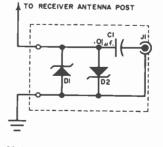
ZENER DIODES, by virtue of their unique ability to shortcircuit high voltages while presenting a high resistance to low voltages, can easily be used to mute an amateur receiver while transmitting or to ground out high level atmospherics without affecting normal reception. All this can be done with no modifications to the receiver and with a few inexpensive components thanks to the increasing availability of low-priced zeners.

As shown in the schematic diagram, diodes D1 and D2(International Rectifier Z-1100's, Hoffman HB1's, or equivalents) are connected in opposite directions between the receiver antenna post and ground in a shielded enclosure which is simply the can from an old fluorescent lamp starter. A phono pin jack (J1)fits neatly in the end of this can; it is connected to a $.01-\mu f.$, 200-volt miniature Mylar capacitor (C1). Mount the diodes on a piece of Formica or similar insulating material, and connect all grounds to the starter can. Add a ground strap around the can and a lead with a lug on it to connect to the receiver antenna terminal, and you have a zener muter.

To test the gadget, simply tune your VFO to the receiver frequency. Key the transmitter while using a dummy load—you'll note that the signal silences the receiver, leaving only a slight power hum. If you use a separate receiving antenna, leave it connected while transmitting. The microsecond recovery time of the muter will give you break-in operation.

-I. C. Chapel





Muter mounts neatly to receiver terminals as shown in top photo. Author attached a piece of insulating material to J1 (photo at left) and used it to hold C1, D1, and D2. Connection to receiver antenna is brought out through grommet in top of can.

This New Heathkit[®]FM Stereo Tuner At \$49.95...



Plus ... This Heathkit[®] 16-Watt Stereo Amp At \$39.95...



Equals Complete Stereo Electronics For \$89.90!

Start With The New Heathkit AJ-13 Stereo Tuner! First you'll like the case with which it operates... just three controls—On Off-FM-Stereo Selector... a Tuning Control... and AFC On-Off switch. What could be simpler?

And yet, you enjoy a host of maximum performance features like the built-in stereo converter...automatic frequency control that locks-in all stations for quiet, drift-free reception...a stereo indicator light that silently signals when stereo is being broadcast ...large edge-lighted slide-rule dial for easy station reading...easy flywheel tuning...external antenna terminals...plus point-to-point wiring and a preassembled, prealigned "front-end" for fast, simple assembly! Goes together in a couple of evenings! You'll Like The Modern Color Styling, Too!...

moch a brown & beige steel cabinet with midnigh black trim accents.

Now Add The Heathkit AA-32 16-Watt Stereo Amplifier with its 4 stereo inputs...mag. phono, ceramic phono, tuner & auxiliary. Its clean, pure power response of ± 1 db from 30 to 30.000 cps at 8 watts per channel! Its full complement of controls ...mono stereo switch; a dual-concentric volume control for adjusting both channels simultancoustv or individually; full-range tandem-type tone controls for simultaneous adjustment of bass or treble. Its 7-tube amplifying circuit with 2 fourstage preamps, and 2 push-pull power output stages. Its complete transformer operated full-wave silicondiode circuit. Its simple fast point-to-point wiring ... beginners finish in just a few hours! Its attractive styling ... matches the AJ-13 Tuner. Its low, low price ... \$39.95!

Now Settle Back & Listen! The sound's superb... the operation simple..., the styling handsome... the savings big! Discover why more people rely on Heath to take the high cost out of quality. Use the handy coupon & choose both units now!

Kit AJ-13, FM Stereo Tuner, 13 lbs.\$49.95 Kit AA-32, 16-Watt Stereo Amp, 15 lbs.\$39.95

	FREE 1964 HEATHKIT CATALOG See these and over 250 other exciting Heathkits available in easy-to-build kit form. Save 50% or more by doing the easy assembly yourself! Send for your free catalog today!
6	HEATHKIT
	TH COMPANY, Dept. 10-8-1 on Harbor, Michigan 49023
	lis \$, plus postage, Please del(s),
	and my Free 1964 Heathkit Catalog.
Name	(Please Prmt)
Address	(1 10000 1 1 1 1 1 1 1 1 1 1 1 1 1 1 1 1
	StateZip

CIRCLE NO. 14 ON READER SERVICE CARD

Back Issues	-1964 OTCB JAMBOREE CALENDAR-
	Planning a jamboree, get-together, banquet or picnic? Send the details to: 1964 OTCB Jam
Available	boree Calendar, POPULAR ELECTRONICS, One Park Avenue, New York, N. Y. 10016. For more
210000000	information on the jamborees below, contact the clubs or club representatives listed.
Use this coupon to order back	Decatur, Ga. August 1-2
issues of POPULAR ELECTRONICS	Event: Georgia CB Radio Council Jamboree, Lo-
We have a limited supply of back issues that can be	cation: Atop Stone Mountain. Contact: Dixie Com- munications Club, Box 136, Decatur.
ordered on a first-come, first-served basis. Just fill in the coupon below, enclose your remittance in the	Marshalltown, Iowa August 8-9 Location: Izaak Walton League, 11/2 miles from
amount of 50¢ each and mail.	Location: Izaak Walton League, 1½ miles from Highway 30 on South 12th, Sponsor: Corn Belt CB Radio Club of Marshaltown. Contact: Al Polley,
	1608 E. Nevada St., Marshalltown.
ZIFF-DAVIS SERVICE DIVISION Dept. BCPE 589 Broadway	Sponsor: Silver State CB Association (Reno- Sparks), 1549 Prospect Ave., Sparks, Nevada.
New York 12, New York	Plaistow, N. H. August 8-9
Please send the following back issues of POPULAR ELECTRONICS.	Event: Interstate (Mass. & N. H.) Jamboree. Loca- tion: American Legion Farm, Haverhill, Mass.
	Sponsor: CB Socialities, Box 336, Plaistow. New Waterford, Ohio August 9
1 am enclosing to cover cost of the magazine, shipping and handling.	Event: Picnic, Location: New Waterford Fish &
Month Year	Game Park. Sponsor: Penova CB Club. Contact: Virginia Craig, Box 606, East Liverpool, Ohio.
Month Year	Washington, Mich. August 15-16 Location: Green Acres Recreation Area. Sponsor:
Month	Oakland Social CB's. Contact: CB Jamboree Infor- mation, 2280 Maple Crest, Pontiac, Mich.
Name	Event: Second Annual SWOCBA Nationwide Jam- boree, Location: Warren County Fairgrounds.
Address	Sponsor: Southwestern Ohio Citizens Band Assn., Box 231, Mason, Ohio.
City Zone State	Chattanooga, Tenn. August 22 Event: Annual Barbecue, Location: Hamilton
No charge or C.O.D. orders plasse. PE	County Park, Sponsor: Volunteer State CB Radio Club, Inc. Contact: Garland Freeman, 546 Alex-
	ander Drive, Chattanooga.
NATION - WIDE TUBE CO.	Norwalk, Ohio August 22-23 Event: Second Annual Week End for CB'ers. Loca-
MATION WIDE TUBE COL	tion: Huron County Fairgrounds. Sponsor: Sheriff's Huron County Emergency Net, Box 201, Norwalk.
	Norfolk, Va. August 22-23 Event: Convention and Trade Show. Location:
1A7 6AQ5 6J5 7A5 12A47 1B3 6AU4 6J6 7A7 12A47 1M5 6AU6 6M6 7B6 12BA6 1K3 6AV6 6M6 7B6 12BA6	Monticello Hotel. Sponsor: Virginia State Citizens Band Radio Assn., Inc., Ruckersville, Va.
11.6 6AV6 65C7 7C5 12807	Enon Valley, Pa. August 30
10/5 6AX4 6587 726 12877 185 6AX4 6507 7F7 12C3 155 6BA6 6547 707 12C3 10/5 6B25 65J7 7Y4 12L6	Event: Picnic, Location: Brady's Run Park, Spon- sor: Sociable 5 Watts CB Club, Contact: Roy
2CW4 68H6 FREE WITH AD 128A7	Shetler, Enon Valley. Dalton, Ga. September 4-7
	Location: Abertson Midget Lakes. Sponsor: North Georgia CB Radio Club, Inc.
4807 6807 0 8006 18FX6 5ATB 6C4 58MT 58MT 22DE4	Crisfield, Md. September 5-6
5J6 6CB6 6517 8C37 2516 5U4 6CD6 65N7 9AU7 2526 5Y3 6CG7 6507 100E7 3217 6A7 6CM7 6U5 11CY7 50A5	Event: Labor Day Week End Jamboree, Location: Crisfield Derby Grounds, Sponsor: Chesapeake CB'ers, Contact: Ruth Brown, Manokin, Md.
5AB4 6CT5 6U8 12AD6 50C5	Lynwood, Calif. September 11-13
6AH4 6D06 000 12000 11123	Event: Second Annual Home Show & Radio Com- munications Jamboree Location: Bateman Hall
TIDEC 6AMB 6DS4 25¢ SPECIAL NO limit on this list	Lynwood Community Center, Sponsor: Southern California Radio Assistance Unit, Contact: Jim
Order any quantity	Servi, Box 127, La Mirada, Calif.
185 35 75 1J6 39/44 76	Event: Picnic, Location: White Swan Park, Spon-
AN1 TICTED MAY ALSO	sor: Five Eleven CB Radio Club, 868 Glass Run Rd. Fort Wayne, Ind. September 20
RE ORDERED AV	Event: Fall Roundup. Location: Memorial Coli- seum. Sponsor: Maumee Valley CB Radio Club.
33¢ each. (\$30 per 100) Rer on the for handling on orders under \$3, Send 25% deposit on COD orders. Send 25% deposit on COD orders. Send approx.	Contact: Mort Knott, Box 1031, Fort Wayne.
HUNDER Postage on Canadian & for-	Albany, N. Y. September 27 Event: Tri-Club Chicken Barbecue Jamboree, Lo-
1-YEAR GUARANTEE ON ALL TUDE	cation: Halfmoon Beach, Crescent, N. Y. Sponsors: Troy Area CB Club, Schenectady Electric City CB'ers, Saratoga Spa Ten-Fourers. Contact: Ste-
Individual OBES Onds are so marked	phen Stracher, Box 299, Lans. Station, Troy.
CODE DATED BRANDED	Bristol, Conn. October 11 Location: Lake Compounce. Sponsor: Bell City
NATION WIDE TUBE CU.	Citizens Band Radio Club. Contact: John P. Dempsey, 163 High St., Bristol.
CIRCLE NO. 22 ON READER SERVICE PAGE	
90	

Heathkit's great base station deserves



an equally fine working partner!



In a two-way radio communications system, overall performance is only as good as it's weakest link. The deluxe Heathkit GW-42 "Master Station" CB Transceiver teamed up with the powerful GW-52 1-watt "Walkie-Talkie" brings you Citizen's Band radio facilities of outstanding capability with complete freedom and mobility of operations. Check and compare the many features offered in Heathkit equipment with any other...see why Heathkit is your best buy in CB!

"Master Station" CB Transceiver

 5 Crystal-controlled transmit & receive channels • Built-in 3-way power supply • Built-in 4-tone selective call circuitry • All-channel receiver tuning • Built-in tuning meter • Adjustable squelch control • Switchable automatic noise limiter • Push-to-talk microphone • Beautifully styled • Easy-to-build.

Kit GW-42	23	<i>lbs</i>		 \$119.95
Assembled	GWW-	4222	? Ibs	 \$189.95

1 Watt Walkie-Talkie

• Rugged 10-transistor, 2-diode circuit • Long-range transmitter—1-watt input • Sensitive superheterodyne receiver with RF stage • Adjustable squelch control • Automatic noise limiter • Crystal-controlled transmit & receive channels • \$20 rechargeable battery included • Built-in 117 v. AC battery charger • Built-in battery condition meter • Easy circuit board assembly.

Kit GW-52....4 lbs.......\$ 74.95 Assembled GWW-52....4 lbs......\$124.95



CIRCLE NO. 14 ON READER SERVICE PAGE

Transistor Topics

(Continued from page 78)

clear of "gimmick" circuits or those requiring unusual or special components.

Third, the circuit should not use dangerously high voltages and, preferably, should be battery-powered rather than line-powered to minimize the dangers of accidental shock or blown line fuses.

Fourth, power levels should be kept to a minimum, both to conserve battery life and to prevent interference with the work of other experimenters. If ten lab groups, for example, should all attempt to test, say, 20watt amplifiers at the same time, the result could be deafening. Similarly, a student might have trouble aligning a small receiver if another worker on the opposite side of the bench tried to tune a 100-watt transmitter at the same time.

A typical demonstration audio amplifier circuit is shown in Fig. 4. This design incorporates all the basic features of amplifiers used in phonographs, intercoms, hi-fi installations and p.a. systems, yet can be breadboarded quite easily, uses standard, low-cost parts, and has a power output in the milliwatt range. A wired version of the circuit is shown in the photo.

Referring to Fig. 4, the amplifier uses common-emitter stages throughout. A preamp (Q1) is complementary-coupled to a driver stage (Q2) which, in turn, is transformer-coupled to a Class AB push-pull output amplifier (Q3-Q4). Operating power is furnished by a 9-volt battery made up of six penlight cells connected in series.

In operation, an audio signal obtained from a standard 1000-ohm headphone (used as a microphone) is applied across gain control R1. A portion of this signal, depending on R1's adjustment, is applied through d.c. blocking capacitor C1 to Q1's base-emitter circuit. Transistor Q1's base bias is furnished through R2. The amplified signal is applied to the driver stage, Q2, through coupling capacitor C2. Transistor Q1's collector load includes R3, R7 and Q2's base-emitter circuit.

The driver stage (Q2) obtains its base bias through a voltage divider which includes R3, R7 and Q1's emitter-collector circuit. Emitter resistor R4, bypassed by C3, provides bias stabilization. Resistor R7, part of Q1's load and Q2's bias network, also provides a small amount of negative feedback across the driver and output stages.

Interstage impedance-matching transformer T2 couples Q2's output signal to the push-pull power amplifier, Q3-Q4. Another step-down transformer, T1, couples the power amplifier, in turn, to the loudspeaker's voice coil. The base bias for Q3-Q4 is supplied through voltage divider R5-R6.

Parts needed for the assembly of this circuit are readily available. Transistors Q1, Q3 and Q4 are CK722's or similar generalpurpose pnp units and Q2 is a 2N35. Capacitors C1, C2 and C3 are 12-volt electrolytics. Potentiometer RI is a 1000-ohm unit, while R2, R3, R4, R5, R6 and R7 are all half-watt resistors. Transformer T1 should have a 500-ohm. CT. primary, and a 3.2-ohm secondary (Argonne AR-119 or equivalent), while T_2 has a 10.000-ohm primary and a 2000-ohm, CT, secondary (Argonne AR-109 or equivalent). The speaker can be any standard 4" to 8" type with a 3- to 4-ohm voice coil. Finally, S1 is an s.p.s.t. toggle or slide switch.

With neither layout nor lead dress critical, the individual builder can follow his own preferences on these points, taking care simply to provide adequate separation between the input and output circuits to prevent feedback. All d.c. polarities and transformer color codes should be observed, of course. The model shown in the photo was assembled on a piece of pegboard.

Component News. Nine high-power, encapsulated "sticks" capable of handling peak reverse voltages from 2 kv. to 75 kv. and output currents from 0.2 to 3 amperes have been introduced by the International Rectifier Corporation (233 Kansas St., El Segundo, Calif.). They can be used in a variety of applications requiring high d.c. voltages at moderate currents.

The Tung-Sol Electric Co., Inc. recently introduced three circuit components called "Barretters" which provide protection for power transistors against damaging current surges or overloads. Made with tungsten filaments chosen for a positive temperature coefficient of resistivity, these new units are designed to be used in series with a transistor emitter. Acting like a variable resistor, they offset any increase in transistor collector current by a corresponding increase in their resistance.

Two silicon transistors have been introduced by RCA (Harrison, N. J.). The 2N3229 is a *pnp* planar type designed for r.f. power applications; with a 17.5-watt dissipation rating, it can deliver as much as 15 watts at 50 mc. or 5 watts at 150 mc. The 2N3262 is a high-voltage, high-frequency, triple-diffused *npn* type; although designed primarily for military and industrial use, it could be of value to hams planning high-quality medium-power transmitters.

It's closing time once again, fellows. Keep cool!

-Lou

Coming up in September

POPULAR ELECTRONICS

1/Elin

Transmitting on "Ultrasonics"

Would you be interested in a secret form of voice communications that no one can intercept—unless they have a special receiver? It requires no license, does not use radio waves, and the transmitter is smaller than any 100-milliwatt CB transceiver. What is it? An Ultrasonic Transmitter that broadcasts either voice or tone modulated signals within line of sight. Detailed construction plans (using a printed-circuit board and five moderately priced transistors) appear in our September issue.

The Fabulous Fuel Cell

You already know about the "Biocell" (February 1964 issue), but have you heard that scientists are now working on electric cars powered by Fuel Cells? The possibility is not as remote as you might think. Read how this amazing device, the most efficient generator of electricity known, will be used to power manned flights to the moon, to provide silent, readily available sources of power on the batt lefield, and, ultimately, to furnish power for conventional uses.

The 6-Meter Companion Transmitter

Whether or not you built the "Simple Superhet for 6" (April, 1963), you'll want to try your hand at this ingenious little transmitter. Both inexpensive and easy to build, the "Companion Transmitter" gives you a quality 6-watt-input phone signal on 6 meters—all with two tubes exclusive of rectifier.



"Spooking Light"

Get a head start on Halloween with this solid-state oscillator that makes a 60watt electric bulb act like a candle flame. Just the gadget for developing eerie lighting effects for your kids.

DX'ing Jupiter!

(Continued from page 43)

and if there is a question as to whether a given signal is from Jupiter or just similar sounding interference, the answer can usually be found by comparing records.

It is also possible that there are certain modifications in Jupiter's radiations which might be caused by the earth's ionosphere and magnetic field; since the earth's magnetic field is opposite in the two hemispheres, these effects can be sorted out and it becomes possible to tell which are due to the radiation of the planet and which are due to the earth's ionosphere and magnetic field. Because of more favorable atmospheric conditions and less man-made interference, signals as low as 5 mc. can be observed in Chile.

What **Causes** Radiation? Since the earth's ionosphere is so reluctant to admit incoming low-frequency signals, Dr. Smith has asked NASA to orbit a lowfrequency receiver. This receiver, circling high above the ionosphere, could record Jupiter signals that never reach the earth's surface. An orbiting receiver might also tell us if radio-frequency radiations are generated in the earth's own Van Allen radiation belts. Because the earth's magnetic field is relatively weak. it is believed that any such radiations would again be of too low a frequency to be passed through the ionosphere.

The stronger the magnetic field around a planet, the higher the frequency of planetary radiations. On this basis, Jupiter's magnetic field is calculated to be ten times as strong as the earth's. Study of the polarization of the received signals tends to confirm this deduction.

Jupiter's radiations are far stronger than those of any other source except occasional outbursts from the sun. Although Saturn is roughly the same size as Jupiter, it is not yet certain that Saturn radiates at all in the short-wave bands; in any event, the signals must be far weaker and less frequent. This lack of signals is possibly due to Saturn's famous rings. They lie in the central plane of the probable magnetic field and would tend to prevent the pole-topole circulation of particles, as must occur in a radiation belt.


What causes this radio radiation and what significance does it have for us? Although the exact cause is unknown, it is believed that the radio signals are the result of "cyclotron radiation" emitted by solar particles trapped in Jupiter's powerful magnetic field and spiraling back and forth just like the particles in the Van Allen radiation belts around earth. These particles are spit out by the sun, part of the outward flowing solar plasma. If this is true, then there must be powerful and dangerous radiation belts around Jupiter just as there are around the earth, and space explorers will have to be wary when in the vicinity of the planet.

The Jupiter signals may serve as guidance beacons some day. So far it has been difficult to hit even the moon with a ballistic missile, demonstrating a great need for guidance. Interplanetary explorers could use Jupiter's radio signals as a huge radio beacon. Although the planet is not always "on the air," the transmissions are frequent enough to be very useful as a means of correcting course during a long flight.

Solar flares are one of the gravest dangers to space travelers. These are great outbursts of radiation from the sun-unpredictable and extremely dangerous. If some way could be found to predict the occurrence of these deadly radiation storms, space travel would be much safer, just as ocean travel is much safer now that meteorologists are able to predict the birth and movement of storms. There is evidence of a correlation between solar flares and radio noise from Jupiter, and there is also a correlation between the number of sunspots and radiation from Jupiter. Thus, there seems to be some connection between solar phenomena and Jupiter's radio signals, so perhaps the latter may be used as a means of predicting solar flares, just as approaching terrestrial storms may be heralded by changes in atmospheric pressure.

Future research will include a study of the polarization of the Jupiter signals which should give more information on the planet's magnetic field and the particles it contains, plus an investigation of

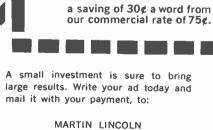




The 420,000 Live Wires who buy POPULAR ELECTRONICS each month will make it worth your while to place a classified ad at the low personal rate of only 45¢ a word.

This, the largest readership in its field in the world, offers the perfect market for making contacts. It's possible a great many of these readers are practically neighbors of yours, yet it is only through the medium of our classified columns that your mutual needs may be met.

Take advantage of our special personal rate of 45¢ a word (including name and address) NO MINIMUM REQUIRED



Classified Advertising Manager POPULAR ELECTRONICS One Park Ave., New York, N. Y. 10016

OCTOBER ISSUE CLOSES AUGUST 5TH


the curious spitting and popping signals occasionally heard. These signals sound like the loud popping you hear when someone dials a telephone in the next room and you have your receiver r.f. gain turned up high, and may be due to the effect of our own ionosphere. A space satellite to be launched in the near future will carry a transmitter radiating a 20-mc. c.w. signal. This known steady signal will be compared with the Jupiter signal to see if the satellite signal is broken up in the same way as the planet's signals occasionally are, thus giving a clue to the effect of our own ionosphere on Jupiter's signal.

Interplanetary SWL'ing. If you would like to do a little interplanetary DX'ing, all you need is a reasonably good communications receiver and a good antenna. An existing 14- or 21-mc, beam would be ideal, although a dipole will do, and even a long-wire will bring in this DX when the signals are strong. You can readily identify the Jupiter signals as described at the beginning of this article, and if you happen to have a panoramic adapter, their 2- to 3-mc. wide envelope is easily distinguished from the "spikes" of earthly radio signals.

Remember to consult your newspaper or almanac to learn approximately where in the sky Jupiter is at the time. The higher overhead it is, the lower will be the frequency of the signals coming through. The planet does not radiate continuously, but only when one of its several noise sources is turned toward the earth, so a little patience may be reauired.

The lower the frequency monitored, the more likely you are to hear Jupiter, for both signal strength and rate of occurrence of outbursts are greater on the lower frequencies.

Good DX!



"It's a one-farad capacitor!"

Across the Ham Bands

(Continued from page 86)

full advantage of the DX capabilities of the VHF/UHF bands. Good communications receivers for the lower frequency amateur bands already had the desired selectivity and stability built into them. If there were only some way that they could be made to tune VHF/UHF without losing their stability, the problem would be solved.

The solution was to connect a VHF/UHF converter, employing a crystal-controlled oscillator, ahead of the receiver. For example, if you had a converter for the 50mc. amateur band with a 43-mc. crystalcontrolled oscillator, a 50-mc. input signal would produce a 7-mc. output signal, a 50.1-mc. signal would produce a 7.1-mc. output signal, a 50.2-mc. signal would produce a 7.2-mc. output signal, and so forth. Thus, such a crystal-controlled converter would make a good 7-mc. communications receiver into an equally good 50-mc. receiver.

From these beginnings, receiver design engineers began asking themselves why they couldn't design ultra-stable receivers for the low-frequency amateur bands by utilizing crystal-controlled converters in them.

Multiband Crystal Control. The first step was to build a de luxe superheterodyne receiver with optimum selectivity, stability, and other desirable characteristics for only a single, limited frequency range—say 2500 to 3000 kc. The next step was to build a crystal-controlled converter in front of this optimized receiver; and, by switching in separate crystals and tuned circuits for each amateur band (or other frequency segment), a multiband, tunable, crystalcontrolled receiver was born.

ntrolled receiver was born. The first commercial version of the re- So

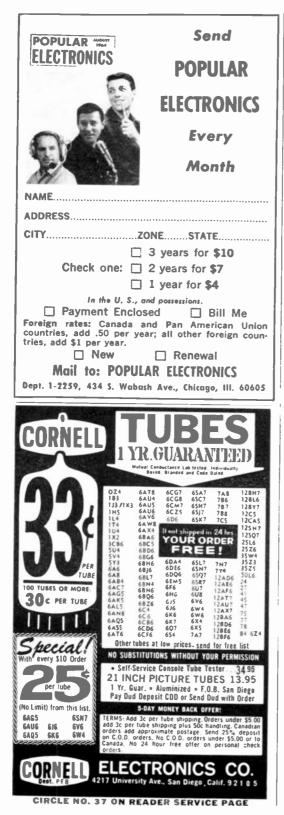
ceiver was the Collins 75A-1 introduced shortly after World War II. For about ten years, the Collins 75A series of amateur receivers were in a class by themselves. Today, however, the requirements of high stability and ease of tuning imposed on ham receivers by SSB, etc., has resulted in a number of other manufacturers announcing amateur receivers and transceivers (and even transmitters) which use a single. limited-range, tunable oscillator in conjunction with crystal-controlled converters to determine their operating frequencies. Unfortunately, equipment of this type is not cheap; but, on a cost-vs.-performance basis, it is not over-priced.

News and Views

Frank C. Meduna, WAØAHX, 2607 White Bear Ave., St. Paul, Minn., is one of those Novices who continue to prove that It's possible to run up a good contact total with modest equipment. His crystal-controlled EICO 723 transmitter, Hallicrafters S-38A receiver, and 40-meter inverted- ∇ antenna have put 45 states, four Canadian provinces, and Venezuela in his worked list. He also has 300 U.S. counties. In the works is a cathode modulator to put the 723 on 15-meter phone . . . Rob Wolos, WB2HYO, 70 Ave. "F," Lodi, N.J., parlayed his P.E. SWL registration (WPE2IKX) into a General Class ticket in two years. His Knight-Kit T-60 transmitter and Drake 2-B receiver combined with a Mosley TA-33 beam to put 30 states and nine countries in his logbook on 15-meter phone. Unfortunately, the beam played "Gone With the Wind" and went during an Easter storm. Rob and WB2KKS would like to start a local radio club; suggestions and members are both welcome . . . Mike Ford, WN9KFQ, 3502 Oliver St., Fort Wayne, Ind., is looking for Alaska and Hawaii--what Novice isn't? Mike sticks to 40 meters, where his Knight-Kit T-60 transmitter pushes educated electrons into a dipole anterna 30' high. A Gonset GR-91 is the receiver. The score is 34 states, Canada, Guantanamo Bay, Panama Canal Zone, and Mexico.

Chuck Stigberg, WN4QIT, 142 Findley Square, Hampton, Va., didn't mention his





receiver, but he transmits on a Heathkit DX-60 via a 40-meter vertical or 120' inverted-V antenna. On the 80-, 40-, and 15meter Novice bands, Chuck has worked 45 states and 13 different countries while making 500 contacts ... Steven Roberts, WN4QXH, 807 13th Ave., Decatur, Ala., can work 80, 40, and 15 meters. His favorite, however, is 40. An EICO 720 transmitter and a new Hammarlund HQ-170 receiver do the inside job, and a 40-meter dipole or a Gotham V-80 antenna do the outside job; 23 states worked are the result . . . Joseph Berry, WN6HKK, 1349 N. Gardner, Los Angeles, Calif., and his brother Bill, WN6HKJ, share a Knight-Kit T-60 transmitter and a "vintage" Hallicraft-ers SX-25 receiver. They have worked 16 states and three countries with the help of a 40-meter dipole.

Joseph A. Jones, WN8KNF, 3557 Panama Dr., Westerville, Ohio, has exchanged reports with 42 states, including Hawaii, Canada, and Venezuela. A Globe Chief 90A, exciting a 40-meter dipole and a home-built 15-meter beam, and a Hammarlund HQ-129A receiver are Joe's tools of achievement. A Heathkit "Two-er" keeps him in touch with the local 2-meter gang . . . VETAAG is the call of the Victoria High School Amateur Radio Club, Victoria, B.C., Canada. Founded in 1956, this club is the oldest of its kind in Canada; it has 20 members, seven of them licensed and the rest studying for their licenses. Among the club's activities is handling most of the radio communications for the annual yacht race in the Victoria harbor. Our thanks to Jim Taylor, VE7BML, president, for the above data

... If you haven't already worked the New York World's Fair, keep your ear open for **K2US** operating from the Coca Cola Pavilion. This station is active on all the popular ham bands. And if you visit the fair, you can have the thrill of operating K2US yourself if you have your ham ticket with you.

Need Nevada? Ron Pollock, KN7ZBW, 929 Mezpah, Las Vegas (who may be a K7 by the time you read this), will sked anyone needing a Nevada contact and a QSL card. Ron uses a Heathkit DX-60 transmitter to feed either an 80-meter inverted-V antenna or a Mosley vertical; a Hallicrafters SX-111 does the receiving. KN7ZBW has worked 27 states. Canada, and Puerto Rico-so he should be able to work you . . . If you need Delaware, John Low, K3YHR, 6 Westmont Ave., Wilming-ton. Del., is your man. He operates on all ham bands from 80 through 2 meters and has worked 45 states and eight different countries. John's "equipment catalog" lists a "High-Performance Transmitter" (P.E., January, 1962, p. 76); a Knight T-50; a homebrew 6-meter transmitter; a Heathkit "Two-er"; a Heathkit "Mohawk" receiver; a homebrew, 6-meter receiver (P.E., April, 1963, p. 58); and an AMECO converter. His antennas range from a 40-meter dipole to a 7-element, 2-meter beam.

Will we see your "News and Views" or picture in these pages next month? The first step is mailing them to: Herb S. Brier, W9EGQ, Amateur Radio Editor, POPULAR ELECTRONICS, P.O. Box 678, Gary, Ind. 46401. 73,

Herb; W9EGQ



Why We Make the Model 211 Available Now

Atthough there are many stereo test records on the market today, most critical checks on existing test records have to be made with expensive test equipment.

Realizing this, HiFi/STEREO REVIEW decided to produce a record that allows you to check your stereo rig, accurately and completely, just by listening! A record that would be precise enough for technicians to use in the laboratory-and versatile enough for you to use in your home.

The result: the HiFi/STEREO REVIEW Model 211 Stereo Test Record!

Stereo Checks That Can Be Made With the Model 211

Frequency response — a direct check of eighteen sections of the frequency spectrum, from 20 to 20,000 cps.

Pickup tracking - the most sensitive tests ever available to the amateur for checking cartridge, stylus, and tone arm.

Hum and rumble — foolproof tests that help you evaluate the actual audible levels of rumble and hum in your system.

Flutter-a test to check whether your turntable's flutter is low, moderate, or high.

Channel balance — two white-noise signals that allow you to match your system's stereo channels for level and tonal characteristics.

Separation-an ingenious means of checking the stereo separation at seven different parts of the musical spectrum-from mid-bass to high treble.

Stereo Spread

Speaker Phasing

Channel Identification

PLUS SUPER FIDELITY MUSIC!

The non-test side of this record consists of music recorded directly on the master disc, without going through the usual tape process. It's a superb damonstration of flawless recording technique. A demonstration that will amaze and entertain you and your friends.

NOW...GET THE FINEST STEREO TEST RECORD ever produced for just....\$4.98

Featuring Tests Never Before Available To The Hobbyist

> UNIQUE FEATURES OF HIFI/STEREO REVIEW'S MODEL 211 STEREO TEST RECORD

• Warble tones to minimize the distorting effects of room acoustics when making frequency-response checks.

 White-noise signals to allow the stereo channels to be matched in level and in tonal characteristics.

Four specially designed tests to check distortion in stereo cartridges.

 Open-air recording of moving snare drums to minimize reverberation when checking stereo spread.

All Tests Can Be Made By Ear

HIFI/STEREO REVIEW'S Model 211 Stereo Test Record will give you immediate answers to all of the questions you have about your stereo system. It's the most complete test record of its kind-contains the widest range of check-points ever included on one test disc! And you need no expensive test equipment. All checks can be made by ear! Note to professionals: The Model 211 can be used as a highly efficient design and measurement tool. Recorded levels, frequencies, etc. have been controlled to very close tolerances - affarding accurate numerical evaluation when used with test instruments.

DON'T MISS OUT-ORDER NOW

The Model 211 Stereo Test Record is a disc that has set the new standard for stereo test recording. There is an overwhelming demand for this record and orders will be filled by POPULAR ELECTRONICS on a first come, first serve basis. At the low price of \$4.98, this is a value you won't want to miss. Make sure you fill in and mail the coupon together with your check (\$4.98 per record) today.

FILL IN AND MAIL IODAY!
Stereo Test Record Popular Electronics—Dept. SD One Park Ave., New York 16, N.Y.
Please send metest records at \$4.98 each. My check (or money order) for \$is enclosed. I understand that you will pay the postage. (Orders from outside the U.S.A. add 50c to partially detray postage and handling costs.)
Name (Please Print) a
Address

i			i
ł.	City	ZoneState	
1	ony	Sorry-No charges or C.O.D. orders!	PE84
9			1

ALSO:



Battle of the Bulbs

(Continued from page 45)

shape. Many of these filaments were packed into a gas-coal mold, forming a packing of bituminous coal. Wires were fastened to the lower ends of the bamboo fibers, and these were packed with wood shavings. The whole was then packed with more powdered gas-coal and the airtight assembly was heated for an entire night. The next morning it was allowed to cool, it was opened, and the filament was ready for use.

Edison vs. Goebel. The Goebel lamp operated from batteries and had a limited life because of the current drain required from the batteries. The Edison lamp used dynamo power and wasn't affected by current drain.

The Edison Company brought suit against the firms making Goebel lamps in 1893. Goebel introduced proof that his invention was prior to Edison's, and among others, a professor of physics and chemistry and the president of the Electric Company of New York testified that he had indeed seen the Goebel lamp in 1860, and the court did indeed acknowledge the priority of Goebel's invention.

In the same year, at the age of 75, Goebel passed away. His heirs let the matter drop, and this decided the case. If they had continued the fight in court to its end, there's no telling how it would have been resolved. -30-



Re "Not Cricket, Caroline!" (July, 1964), correspondent Max Pooley reports that another pirate radio ship has taken to the seas off Great Britain and is airing commercially sponsored programs in defiance of Britain's BBC government broadcasting monopoly. *Radio Atlanta*, which has been using 1495 kc. and 1516 kc., and *Radio Caroline*, 1508 kc., are stirring up a storm in the press, with some people suggesting that land-based commercial radio might be a good thing as an alternative to the pirates. Since the British government's recent decision not to take direct action against the pirates, some 100 commercial radio companies are preparing to ring Her Majesty's coasts with "pop" (for popular music) vessels. Our correspondent speculates about the mysterious departure of several announcers from the BBC. If the pirates continue, the missing announcers may be found shortly—aboard ship.

• • • • • • • • •

Also on the pirate scene, the R.E.M. Company of Holland is planning to broadcast commercial TV programs from an artificial island to be anchored in the North Sea eight miles off the Dutch coast. The "island" has just been completed by an Irish shipyard, and will include transmitting and power equipment, living quarters for a staff of twelve, and a 260-foot transmitting tower.

• • • • • • • • • •

Another handy SWL, CB, and ham operating aid has just been released by Electro-Voice. Patterned after E-V's popular "Second OP," this new aid—called the "Q-Dial" —was developed by ARRL Sweepstakes



winner W9IOP. The "Q-Dial" is a circular slide rule with information on Q signals, 10code signals, call letters by districts (ham), CB call areas, time conversions, state capitols, common abbreviations, WWV schedules, modes

of transmission, international Morse code, and much more. The "Q-Dial" is sold for \$1 at most parts distributors, or it may be ordered directly from Electro-Voice, Buchanan, Mich.

Microphones

(Continued from page 48)

on crosstalk. Other microphones, designed especially for stereo, consist of two opposed elements, insulated with acoustic material from each other, mounted in one housing. The home stereo recordist will also find an accessory stand being sold which consists of a single stand with two microphone mounts, separated by an acoustic wall.

Using A Mike. It's simple-just talk. Oh, yeah? There's much more to it than that, as any professional announcer can tell you. Certain critical factors can only be determined by test. For example, labial sounds-those noises which are not normally a part of speech but which occur when the speech organs are usedare annoying if pieked up. They come through as sputters, clicks and pops. To eliminate most of them, you just move further away from the mike. With some mikes, especially mobile types, you must speak across the mike rather than into it. If you need to be close to the mike for the type of pickup you desire but haven't the time or inclination to worry about the minor points, you can fit a wind screen over the mike.

Microphones are sensitive, for the most part, to changes in level. To secure the best results, you should speak in an even voice, using tonal inflections for emphasis rather than level changes. This takes a bit of practice, but is well worth the effort.



Short-Wave Report

(Continued from page 84)

The following is a resume of current reports. At time of compilation all reports are as accurate as possible, but stations may change frequency and/or schedule with little or no advance notice. All times shown are Eastern Standard and the 24-hour system is used. Reports should be sent to P.O. Box 254, Haddonfield, N.J., 08033, in time to reach your Short-Wave Editor by the eighth of each month; be sure to include your WPE Monitor Registration and the make and model number of your receiver. We regret that we are unable to use all of the reports received each month, due to space limitations, but we are grateful to everyone who contributes to this column.

Aden—The S. Arabian B/C Service, Aden, has been noted on 5060 kc. from 2237 to 2300 with Arabic music and language. This station is very close in frequency to that of a New York City telephone station.

Angola—R. Clube da Huila, CR6RH, Sa da Bandeira, 5024 kc., has non-stop Portuguese music from 1645 to as late as 1800.

Antigua—The Antigua and Barbuda B/C Service is heard only on 644 kc. Try for it around 1900 when it carries the Londonrelayed "Caribbean Magazine."

Australia-Melbourne's complete Eng. schedule reads as follows: to N.A. at 0715-0815 on 9580 kc. and at 2000-2300 on 15,220 and 17,840 kc.; to Africa at 2329-0045 on 15,220 and 17,820 kc.; to the British Isles and Europe at 0130-0230 on 9570 and 11,710 kc.; to the Mid-Pacific Islands at 2129-0145 on 15,240 kc., at 0159-0712 on 7190 kc., and at 1500-1700 on 15,315 kc.; to the South Pacific Islands at 0100-0415 on 9570 and 11,710 kc. and at 1500-1700 on 11.840 kc.; to Indonesia, Malaysia, S., S. E., & S. W. Asia at 1714-1815 on 15,330 kc., at 1714-2000 on 15,220 kc., at 1845-0430 on 17.870 kc., at 2000-0300 on 21,540 kc., at 0330-0430 on 15,220 kc., at 0330-0945 on 11,880 kc., at 0429-1230 on 9570 kc., and at 0930-1230 on 7220 kc.; to East Asia & N. W. Pacific Islands at 0359-0500 and 0600-0712 on 11,810 kc., at 0600-0712 on 9580 kc., and at 1559-1745 and 1845-1915 on 15.240 kc.

A letter from Perth reveals that VLX has increased power to 50 kw. This station provides service for "out back listeners" in the far north and northeastern areas of Western Australia. The programs, basically intended for country listeners, originate in the Perth studios of VLX and VLW and are sent out on two s.w. channels and seven medium-wave outlets, designated as "The Third Network." Station officials claim that a single station ID is rarely given. The xmtr is at Wanneroo.

Bechuanaland—An overseas source lists ZND, Lobatsi, as having returned to the air on 3356 kc. where it is scheduled from Monday to Friday from 1030 to 1130 s/off.

Bolivia-Station CP70, R. Grigota, Santa

-Latest DX Country Awards Presented!-

To be eligible for one of the DX Country Awards designed for WPE Monitor Certificate holders, you must have verified stations in 25, 50, 75, 100, or 150 different countries. The following DX'ers recently received their awards.

One Hundred Countries Verified Harold E. Schrock (WPE9AKF), Paxton, III. Bo Yeargan (WPE4DVU), Rome, Ga.

Secenty-Fice Countries Verified Jack Winther (WPE6BJD), Moraga, Calif.

Fifty Countries Verified

John E. Fagyas (WPE2IQM), Buffalo, N. Y. Walter T. Grubb (WPEØČSG), Dubuque, Iowa Bob Zulinski (WPE8FAV), Berkley, Mich. Dennis Rodman (WPE2IKN), Brooklyn, N. Y. Larry Thompson (WPE8EKM), Cincinnati, Ohio Wayne Benkinney (WPE8EEI), Flint, Mich. Noel G. Harrison (VK3PEIH), Victoria, Australia Ovide M. Brudo (WPE1EX), Ware, Mass.

Twenty-Five Countries Verified

Tom White (WPE6EPB), Hollywood, Calif. Leo Fleury (WPE2KUR), New York, N. Y. James R. Wylder (WPE6FCL), Redding, Calif. Tom Norman (WPE4GXY), Florence, S. C. Dick Schier (WPE4HIO), Chattanooga, Tenn. Robert Schultze (WPE9GOU), Whiting, Ind. Edward Braytenbah (WPE3FLC), Kensington, Md. John Sweeney (WPE8GDV), Drayton Plains, Mich. Jim Martin (WPEØDJO), Minneapolis, Minn. Kevin E. Roosa (WPE2KNZ), Saugerties, N. Y. N. H. Lederman (WPE1EBZ), Dorchester, Mass. Jay Bondell (WPE2LLS), N. Bellmore, N. Y. James Boileau (WPE2LND), Maplewood, N. J. Norman Kiel (WPE2LON), Bronx, N. Y. Jonathon Hoyt (WPE1DRY), Clinton, Conn. Frank Scolaro (WPE2LUZ), Yonkers, N. Y. Thomas Giacopelli (WPE2KOQ), Tuckahoe, N. Y. James J. Tutak (WPE2KRE), Jersey City, N. J. Louis Diagle (VE2PE1GK), Laval Surlelac, Ouebec Canada

Quebec, Canada Gordon G. Cash (WPE4HFF), St. Petersburg, Fla. Charles A. Dobbins (WPE8EV), Detroit, Mich. Joe Johnson (WPE8FVN), Cincinnati, Ohio Bruce D. Drewett (WPE4FCM), Marietta, Ohio Edward Jacobson (WPE2JEL), Westbury, N. Y. Tom Palmer (WPE4GEL), Sanford, Fla. David Leiboritz (WPE3FCM), Bronx, N. Y. Steven Russell (WPE3FCM), Wayne, Pa. Julian Jorstad (WPE3FGX), Wayne, Pa. Julian Jorstad (WPE3GDG), Seaside, Calif. David Hoopman (WPE9GJT), Fond du Lac, Wis. Richard Williams (WPE2JP), Far Hills, N. J. Stephen Hawley (WPE4GXJ), Central City, Ky. Charles S. Wackerman (WPE4HJI), Pollocksville, N. C.

N.C. William H. Osha (WPE9GQP), Fort Wayne, Ind. Edwin Bolton (WPE2KWQ), Wayne, N. J. Wayne Visocsky (WPE0DLW), Leavenworth, Kan. Bill Pardue (WPE4FTL), Moravian Falls, N. C. Thumper Peniston (WPE2LYS), Chester, N. J.

THE UNIQUE PUBLICATION THAT IS OUT OF THIS WORLD-



Here's the most comprehensive handbook ever published in the field of specialized radio communications. Four big sections, a total of 148 pages, cover in depth each of the main branches of communications: Citizens Band Short-Wave Listening Ham Radio Business Radio/Telephone. Plus these special features: Up-tothe-mirute Space Data Latest U.S. and Canadian License Requirements A Build-it-yourself World Time Calculator Dozens of valuable charts, graphs and tables.

THE 1964 COMMUNICATIONS

HANDBOOK is now on sale. Pick up your copy at newsstands or electronics parts stores. Or use the handy coupon for ordering today!

Price, only \$1.00.

Ziff-Davis Service Division, Dept. CH 589 Broadway, New York 12, New York	PE84
Please send mecopies of COMMUNICATI HANDBOOK, at \$1.00 each-plus 15¢ mailing and dling charge on each. (Canada and Overseas: \$1.25 25¢ for postage.)	han-
I enclose	
NAME	
ADDRESS	
CITYZONESTATE	

August, 1964

DX STATES AWARD RULES

Are you eligible to apply for a 20, 30, 40, or 50 States Verified Award? Here is a brief resume of the rules and regulations.

(1) You must be a registered WPE Short-Wave Monitor and show your call on your application.

(2) You must submit a list of stations (any frequency or service) for which you have received verifications, one for each state heard. You must also supply the following information in tabular form: (a) state heard; (b) callsign or name of station heard and location; (c) frequency; (d) date the station was heard; (e) date of verification; (f) whether broadcast was a normal transmission for the class of station received, or a test. All of the above information should be copied from the station's verification. Do not list any verifications you cannot supply for authentication on demand. Do not send any verifications at this time. Should any verifications need to be sent in for checking, we will notify you and give you instructions on how to send them.

(3) A fee of 50 cents (U.S. coin) must accompany the application to cover the costs of printing, handling, and mailing. This fee will be returned in the event an applicant is found to be ineligible. Applicants in countries other than the U.S. may send the equivalent of 60 cents (U.S.) in coins of their own country if they wish. Please do not send International Reply Coupons (IRC's) when applying for an award.

(4) Apply for the highest DX award for which you are eligible. If, at a later date, you are eligible for a higher award, then apply for that award.

(5) Send your application, verification list, and fee to: Hank Bennett, Short-Wave Editor, P. O. Box 254, Haddonfield, N. J. 08033. Do not include an application for a Short-Wave Monitor Certificate (you are not eligible for any of the awards until you have a Short-Wave Monitor Certificate in your possession). Reports, news items, or questions should be mailed in a separate envelope.

Cruz de la Sierra, 4823 kc., has been heard after a one-year silence from 2030 to 2200 or later with Latin American vocals, time checks, and ID's.

Brazil—*R. Alvorada*, Londrina, is a new station on 3345 kc. Programs feature long non-stop musical periods, and they request reports. The s/off is 2200. Other stations currently reported include *R. Record.* Sao Paulo, 11,965 kc., around 1950 with records; *R. Bandeirantes.* Sao Paulo, 11,925 kc., at 2000 with Latin American music; and *R. Nacional Brasilia.* Brasilia, 11,720 kc., at 1915 with classical music.

Brunei—*R. Brunei* has been testing on 4865 kc. and requesting that reports be sent to the chief engineer. The station verified by airmail and said that the use of 4865 kc. would continue after the testing was completed. The best signals are from 0700 to 0930 s/off.

Burma-Rangoon is heard on 5045 kc. from 0915 with news. The schedule reads 0900-1100. Canada-The Dominion Observatory sta-

tion, CHU, Ottawa, is now giving the voice

announcements in Eng. and French. The station operates on 3330, 7335, and 14,670 kc.

Chile—Station CE595, *Emisorus Nuevo Mundo*. Santiago de Chile, is a new outlet on 5950 kc. with a reported s/on at 0956.

R. Presidente Balmaceda operates CE960, 9600 kc., 10 kw.; CE597, 5975 kc., 1 kw.; and CE130, 1300 kc., 10 kw. Reports are appreciated and should go to Calle Nueva York 53, 7th Floor, or to P. O. Box 13650, Santiago. Daily s/on is at 0500; there is an Eng. ID just prior to 0000 s/off.

Colombia—*R.* Horizonte, Emisora Colombiana, Bogota, 5970 and 540 kc., operates at 0530-0000 with an Eng. newscast at 1745 and 2345, daily except Sunday. Also recently logged: *R. TV Nacional de Colombia*, Bogota, 4945 kc., from 1945 to 2322 s/off with news and classical music, all-Spanish; *R. Santa Fe*, Bogota, 4965 kc., at 2323-0100 with pop Latin American music; *R. El Sol*, Cali, formerly on 6115 kc. and now in the 5100-5150 kc. area, heard weakly at 2020-2102.

Costa Rica—R. Popular. San Jose, 6220 kc. (varies to 6252 kc.) is a new outlet of Sistema HB which includes R. Reloj on 6206 kc. They are heard to 0000 s/off with music and sports programs and a time check every five minutes.

Cuba—Havana was noted on 8460 kc. from 1320 to 1332 s/off with talks and request for reports.

Ecoador-Stations recently heard include: HCBJ2, R. El Mundo, Guayaquil, 4747 kc., at 2100-2300 with music and ads; HCRI1, Centro Radiofonico de Imbabura, Ibarra, 5053 kc., at 0200 with special festival program; HCOB5, R. Ondas Azules, Cuenca, 5105 kc., with music and anmts to 0153 s/off, returning to the air at 0700; and HCDF1, Radiodifusora La Voz del Norte, Ibarra, 5850 kc., usually good from 2000 to 2300 s/off with music, returning at 0630. All of the above programs were in Spanish.

France—If you haven't received a verification from Paris, send your report to this address: Radiodiffusion-Television Francaise, 116 Avenue du President Kennedy, Paris 16eme, France.

Germany (East)—R. Berlin International has been testing on 9600 kc. at 2000-2130 and on 6080 and 9560 kc. at 1445-1545. Other reports indicate still another test xmsn on 9620 kc. around 2315, dual to 6080 and 5970 kc.

Ghana—Accra is noted in Eng. at 1550-1635 on 11.800 kc., at 1635-1655 on 9545 kc., and at 1650-1715 on 6070 kc.

QSL	. Cards For \	 /ou?
USL cards for If your WPE rej stamped, self-a Waite, 39 Han	the following gistration is list ddressed envelo num St., Balls	WPE Monitors. WPE Monitors. ed here, send a pe to Mr. LeRoy ton Spa, N. Y. I be forwarded
WPE3AT WPE3CCM WPE3CIM WPE3CQF WPE3FFJ	WPE3FHG WPE3UY WPE4CIA WPE4CVN	WPE4EEJ WPE4FJT WPE4FUM WPE4GXJ WPE4RX

Gilbert & Ellice Islands-Station VRTW2, Tarawa, is operating on 6055 kc. at 2330-0130 daily except Wednesdays and Fridays in native languages, and at 0230-0530 Thursdays in English.

Guatemala-Station TGRY, La Voz de San Raymundo, 4920 kc., is particularly anxious to receive reports. If you can write your report in Spanish, all the better. Send it to: Senor Victor Manuel Garcia Rojas, TGRY, San Raymundo. This station is heard best around 2300-0100.

lvory Coast-Abidjan, now on a new frequency of 3243 kc., is strong from 0100 s/on

Beacon Stations

There has been a marked increase in the number of reports being received on the beacon stations in the 1500-1700 kc. range. During this period of low sunspot activity, we will list a number of these stations that you may be able to log with careful tuning and patience. For the most part, they are low-powered and do not operate continuously. They identify in slow-speed Morse code by call-sign. The listing below is by frequency in kilocycles, and it includes stations in Central and South America; additional stations will be listed next month.

- 1600 ASC, Ascension, Bolivia, 300 watts SLSU, Sucre, Bolivia, 200 watts
- 1620 CEP, Concepcion, Bolivia, 350 watts
- 1630 APB, Apolo, Bolivia, 100 watts
- 1638 IAC, La Quiaca, Argentina, 250 watts PRN, Tapurucuara, Brazil
- ZYL, Labrea, Brazil 1640 JSE, San Jose, Bolivia, 350 watts
- 1648 PUI, Tefe, Brazil, 75 watts
- 1688 PRJ, Benjamin Constant, Brazil, 50 watts PUD, Eirunepe, Brazil PVG, Cucui, Brazil
 - PVN, Porto Velho, Brazil, 75 watts
- 1708 PUB, Carauari, Brazil PVK, Altamua, Brazil
- 1710 SNG, San Ignacio, Bolivia, 350 watts

to past 0200; there is a newscast in French at 0145. The 11,820-kc. outlet has been noted from 1845 to 1900 with a news period in French at 1855.

Korea (South)-Station HLK55, Seoul, is noted on 11,950 kc. in Spanish to Latin America at 2330-0000 and in Eng. in the General Service at 0230-0300. News is aired at 0230.

Malaysia--R. Malaysia, Singapore, 11,940 kc., is heard at 1000-1130 in Eng. with news at 1030 and 1100. Another Eng. xmsn is noted at 1730 and the dual channel for both xmsns is 4985 kc. Another outlet on 9740 kc. is heard at 0854-1000 in English.

Mauretania-A new QSL card from R. Mauretanie. Nouakchott, lists this schedule: (weekdays) 3222 kc. at 0130-0300 and 1300-1730; 6035 and 9610 kc. at 0700-1000; Sundays at 0230-1800; Saturdays to 1830. The 4855-kc. channel is no longer used.

Mozambique-Rarely heard is CR7BX, R. Clube de Mocambique. 7210 kc., at 0630-0705. No positive ID has been logged. The program





Tuned IF's • Triple Tuned RF • AC/DC Voltage Doubler Power Supply
Microphone Preamp
'Dual' Function Panel Meter


Illuminated Meter and Channel Selector • Pulse Tuned ANL

Tone Alert Connector Compact 8" x 11" x 4¼" ● Complete, Ready to Operate.

WRITE, WIRE or PHONE TODAY FOR COMPLETE INFORMATION

MULTI-ELMAC COMPANY 21470 COOLIDGE HIGHWAY OAK PARK 37, MICHIGAN
Name
Address
City Zone State

CIRCLE NO. 21 ON READER SERVICE PAGE





Dept. E-864

DIGICATOR I-COMPUTER DIGICATOR 1-COMPUTER LOGIC KIT—teaches the fundamen-rals behind EXCITING field of COM-PUTER design. Includes REAL com-puter parts for building TRANSIS-TOR circuits. Easy to understand manual BULD and LEARN circuits used in today's computers. DIGICATOR I for fun and future. ordernow. ONLY 59.95 pp. Money back guar.

83 Concord St., Framingham, Mass.





If you like the challenge of working on your own construction projects, this is the publication for you! It's chock full of projects, detailed charts, circuit diagrams, cutaways, and photographs—all in one handy, compact 164-page magazine. Your copy of ELECTRONIC EX-PERIMENTER'S HANDBOOK offers you hours and hours of enjoyment while you build fascinating projects like these:

• BC Photoflash • Thermistor Fish Finder • Silent Hi-Fi Listening • In-Flight Eavesdropper • Wired Wireless for Colleges • CB/Ham Crystal Test Set...plus many more!

The 1964 edition of ELECTRONIC EXPERIMENTER'S HANDBOOK

now on sale – Get your copy at your favorite newsstand or send in this coupon and we will mail your copy to you.

	Ziff-Davis Service Division, Dept. EEH 589 Broadway, New York 12. New York Please send mecopies of the 1964 ELECTRONIC EXPERIMENTER'S HANDBOOK, at \$1.00 each plus 15¢ han- dling charge per HANDBOOK.
	Name I
i	Address
i B	CityZoneState

consists mostly of Portuguese operatic and classical guitar music.

New Zealand—Wellington has Eng. to the Pacific Islands at 0100-0345 on 9540 and 11,780 kc.; to Australia at 0400-0645 on 9540 and 6080 kc.; and to Antartica on Sundays only at 0315-0345 on 6080 kc. Reports go to P. O. Box 2396, Wellington.

Niger R. Niger, Niamey, 3260 kc., opens at 0030 with a chant. A newscast in French is

2 mmmmmmmm n mm r mm r mm	
SHORT-W	AVE ABBREVIATIONS
anmtAnnouncemer B/CBroadcasting EngEnglish IDIdentification kcKilocycles kwKilocycles N.ANorth Americ QRMStation inte ference	terference OSLVerification R,Radio s/offSign-off s'onSign-on VOAVoice of America

given at 0100. The dual channel is 5020 kc. The 6060-kc. outlet has finally been verified after six attempts; it can be heard on Sundays with native music from 0200.

Paraguay—R. Paraguay, Asuncion, is heard often on 6015 kc. from 0457 s/on to past 0545; news in Spanish is given at 0500, and there may be a VOA newscast at 0515 some days. R. Encarnacion, Encarnacion, 11,947 kc., has news in Spanish at 1900-1910, "Noches en Paraguay" at 2030-2100, and a national news bulletin at 2100-2110.

Peru—R. Nacional del Peru, Iquitos, has moved from 9610 kc. to 9855 kc. and is "rough copy" from 1900 to 2300. Station OCX4M, R. Pasco, Cerro de Pasco, 6128 kc., operates all night with music of the Andes and many dedications. Rarely heard and always weak is OAX7T, R. Sicuani, Sicuani, 4836 kc.; it was picked up at 2150-2235 with Spanish request music.

Ruanda—The schedule for *Deutsche Welle*'s relay station in Kigali is as follows: 7225 kc. at 2330-0000 in Eng., at 0000-0100 in French, at 0105-0135 in Eng., at 0135-0150 in Hausa, at 0150-0225 in French, at 0455-0555 in Swahili, and at 0600-0700 in Banrya-Rwanda; 7260 kc. at 1055-1115 in Swahili, at 1115-1210 in Eng., at 1215-1515 in German, at 1520-1550 in Eng., and at 1550-1650 in French.

Surinam—Overseas reports claim that the license of AVROS, Paramaribo, 15,406 kc., was withdrawn for unknown reasons and that the station now buys time from other stations. Paramaribo has been noted on 15,450 kc. at 0725 with what seemed to be a commercial-type program beamed to Curacao.

Switzerland—Rarely heard is Berne's 6050kc. outlet, HEI22. It was picked up recently at 2228 with Spanish to Central America.

Turkey—Some changes in Ankara's schedule: Eng. is now broadcast to S. & S. E. Asia at 0915-0945 on 17,820 kc. and to England and Europe at 1700-1730 on 15,160 kc. French is now broadcast at 1430-1445 and German at 1300-1315 on 15,160 kc.

U.S.A.—The VOA says that the test stations operating in Yuma, Ariz., and Dallas, Texas (KK2XEZ) were portable stations being checked out before shipment to overseas

points. The Yuma equipment is now operating in Monrovia, Liberia.

U.S.S.R.—R. Minsk opens in Byelorussian at 1630 on 5940 and 5970 kc.; s/off is at 1730. Kiev operates in Eng. to N.A. on Mondays, Thursdays, and Saturdays from 2140 on 7180. 7210, 9660, 11,680, and 11,960 kc., and from 2310 on 7180, 7210, and 11,910 kc.; the xmsns are usually 20 minutes in length. Yerevan operates in Eng. only at 1520-1525 on 9725 kc.; the station opens at 1430 with chimes, and except for the short Eng. xmsn, the program is in Armenian.

Clandestine-The "Kiss Me Honey" station has been noted in New England areas around 1030 on 11,695 kc. R. Peyk-e-Iran, last reported as being on 11,400 and 11,695 kc. around 0930-1030 is now noted on 11,410, 9560, and 11,695 kc. around 0930-1310 in French or Persian. Voice of Free Africa (reported in Cairo) has been heard announcing as Sawti ya Africa Hurru during the 1200-1240 xmsn on 17.805 kc.

Unidentified—A station is being reported on 2910 kc. at 0230-0345 in Eng. with pop music and jazz to 0300; news bulletins to 0305; more music to 0330; talks and music to 0345. At 0330, the time was given as "5:30." Heavy QRM and QRN prevented any chance for an identification. -30-

SHORT-WAVE CONTRIBUTORS

SHORT-WAVE CONTRIBUTORS Francis Welch, Jr. (WPE1CRV), Rochdale, Mass. William Chapman (WPE1CRV), Niddletown, Conn, Dave Woody (WPE1F1A), Woodbridge, Con., Gerry Minck (WPE2F1H), Buffalo, N.Y. Henry Marbach (WPE2F1H), White Plains, N.Y. Bill Van Alstyne (WPE2G1A), Webster, N.Y. Sheldon Klink (WPE2G1A), Buffalo, N.Y. William Graham (WPE2G1A), Binghamton, N.Y. Frank Mather (WPE2G1A), Buffalo, N.Y. Tra Stoler (WPE2TAM), Buffalo, N.Y. Norman Styer (WPE3FAA), Columbus, Ga. Ronald Shopinski (WPE3DAA), Mt. Columbus, Ga. Grady Ferguson (WPE3FAA), Stoler, N.Y. Norman Styer (WPE3FAA), Columbus, Ga. Grady Ferguson (WPE3FAA), Charlotte, N.C. Shonald Shopinski (WPE3FAA), Charlotte, N.C. Shonald Shopinski (WPE3FAA), Stoler, N.C. Shonald Shopinski, GWPE3FAA), Stoler, N.C. Shonald Shopinski, GWPE3FAA), Mt. Columbus, Ga. Grady Ferguson (WPE3FAA), Stoler, N.C. Shonald Shopinski, GWPE3FAA), Stoler, N.C. Shonald Shopinski, GWPE3FAA), Mt. Chardin, Faa Grady Ferguson (WPE3FAA), Mt. Columbus, Ga. Grady Ferguson (WPE3FAA), Mt. Chardin, Faa Grady Ferguson (WPE3FAA), Mt. Chardin, Faa Grady Ferguson (WPE3FAA), Mt. Chardin, Guber, Mt. Millam Gena (WPE5AFA), Beaumont, Teas Joseph Adler (WPE5BAC), Beaumont, Teas Joseph Adler (WPE5BAC), Shower, He. Millam Osha (WPE5AFA), Beaumont, Teas Joseph Adler, (WPE5BAC), Beaumont, Teas Joseph Adler, (WPE5BAC), Beaumont, Teas Joseph Adler, (WPE5BAC), Shower, He. William Osha (WPE5AFA), Sao Paulo, Chardin, Hillen, Ghardin, Jose WHE6D, J.Y. (WPE6DDA), Shoke, J.H. William Osha (WPE7AFA), Sao Paulo, Mt., Canada Milliam Osha (WPE7AFA), Saint John, N.B., Canada Mt. McCartney, J., Charayt, J., Kanada, Mt., Canada Mt., McCartney, Y.E. (WPE6DA), Mt.L., Canada Mt., Mtose (WPE7AFA), Canada Grant Cooper (1'P9PE1G), Smiths Parish, Bermuda Trev Clegg, Fresno, Calif. Lawrence Edler, Daly City, Calif. Joe Esser, New Kensington, Pa. John Fournelle, Bethesda, Md. Bruce Horlick, Los Angeles, Calif. Joseph Misinski, Irvington, N. J. Bill Peace Waltham Mass Bill Peace, Waltham, Mass. Joe Piechuta, Meriden, Conn. David Thompson, Suisun, Calif, Jim Wedewer, Dyersville, Iowa

DO YOU SAVE YOUR COPIES OF

POPULAR **ELECTRONICS**?



Make sure they're kept neat and always handy for instant reference-with a handsome file that's designed to hold a full year's copies!

• washable Kivar cover creates a leather-like appearance.

 available in maroon backing with black sides or black with maroon

 24-carat solid gold leaf embossed lettering for magazine's name

 attractively priced at only \$2.95 each, 3 for \$8.00, 6 for \$15.00

· files are shipped to you prepaid and are fully guaranteed

NOTE: these special-quantity prices apply for any combina-tion of titles, so you can have them for all your favorite magazines.

Order several today-for all the Ziff-Davis magazines: Popu-lar Photography, Modern Bride, HiFi/Stereo Review, Electronics World, Popular Electronics, Flying, Car and Driver, Popular Boating, Amazing, and Fantastic, and for your other favorite publications, as well. (Ziff-Davis magazines available in colors of your choice as noted in coupon. Other publications will be shipped in standard colors available.)

Jesse Jones Box Corp., Dept. P.E. Box 5120 Philadelphia 41, Pa.

Please send me: (Fill in title, quantity and check appropriate column for color desired)

MAGAZINE TITLE	QUANTITY	BACK	DON	BACKING/
Popular Electron	nics			
\$2.95 each, 3 prepaid—fully f		6 for	\$15.0	 DO—shipped
Total amount	enclosed			
Name				
a data a s				
Address				

Sweden Calling DX'ers Bulletin

COMMERCIAL RATE: For firms or individuals offering commercial products or services. 75¢ per word (including name and address). Minimum order \$7.50, Payment must accompany copy except when ads are placed by accredited advertising agencies. Frequency discount: 5% for 6 months; 10% for 12 months paid in advance. **READER RATE:** For individuals with a personal item to buy or sell. 45¢ per word (including name and address). No Minimum! Payment must accompany copy.

CLASSIFIED MARKET PLACE

GENERAL INFORMATION: First word in all ads set in bold caps at no extra charge. Additional words may be set in bold caps at 10¢ extra per word. All copy subject to publisher's approval. Closing Date: 5th of the 2nd preceding month (for example, March issue closes January 5th). Send order and remittance to: Martin Lincoln, POPULAR ELECTRONICS, One Park Avenue, New York, New York 10016.

=

FOR SALE

ē

Ē Ξ Ē

FREE! Giant bargain catalog on transistors, diodes, rectifiers, components. Poly Paks, P.O. Box 942, Lynnfield, Mace

GOVERNMENT Surplus Receivers, Transmitters, Snooperscopes, Parabolic Reflectors, Picture Catalog 10¢. Meshna, Nahant, Mass.

14 Weather Instrument Plans \$1.00. Saco, Box 2513B. South Bend, Indiana.

TRANS-NITION electronic ignition parts kit. Negative ground \$20.00. Coil, Manual special \$8.50. Manual \$2.00. Anderson Engineering, Wrentham, Massachusetts,

DIAGRAMS for repairing Radios \$1.00. Television \$2.50. Give make model. Diagram Service, Box 1151 PE, Manchester, Connecticut 06042.

ROCKETS: Ideal for miniature transmitter tests, New illustrated catalog, 25¢. Single and multistage kits, cones, engines, launchers, trackers, technical information, etc. Fast service. Estes Industries, Penrose 18, Colorado.

CB WPE QSL Cards, Samples Free. Radio Press, Box 24, Pittstown, New Jersey.

"SPECIAL! WPE-SWL-CB-QSL cards, 3 colors, \$2.50 per 100-Free Samples, Garth, Jutland, New Jersey.

TRANSISTORIZED Products Importers catalog, \$1.00, Intercontinental, CPO 1717, Tokyo, Japan.

CANADIANS-GIANT Surplus Bargain Packed Catalogs. Electronics, Hi-Fi, Shortwave, Amateur, Citizens Radio. Rush \$1.00 (Refunded). ETCO, Dept Z., Box 741, Montreal. CANADA.

SENSITIVE, Reliable Switches for Alarms, Remote Control, Temperature, etc. DODSON'S, 206 E. Main, Post, Texas.

WPE-CB-QSL cards-Brownie-W3CJI-3111A Lehigh, Allentown, Pa. 18103. Catalogue with samples 25¢.

INVESTIGATORS, free brochure, latest subminiature electronic surveillance equipment. Ace Electronics, 11500-L NW 7th Ave., Miami 50, Fla.

BUY direct from the manufacturer and save! Test instruments, cabinets, radios. Free catalog. Tattershall Manufacturing Co., Hamilton, Mo.

RECEIVE telephone calls in your car. 30 mile range. No FCC approval necessary. Easily built for few dollars. Attaches to car radio antenna, Plans \$2.00. Deeco, Box 7263-AD, Houston 8, Texas.

\$100.00 WEEKLY Spare Time Selling Banshee TS-30 Transistor ignition systems and coils. Big demand. Free money making brochure. Slep Electronics, Drawer 178ZD, Ellenton, Florida 33532.

TRANSISTOR ignition described June and October Popular Electronics, "Operation Pickup." Complete kit finest components quickly assembled. Guaranteed. Negative ground kits \$14.95 Postpaid. Positive ground \$19.95 Postpaid, Specify 6 or 12 volt when ordering. Electromart, 1616 S. 81st St., Milwaukee, Wis.

CONVERT any television to sensitive, big-screen oscilloscope. Only minor changes required. No electronic experience necessary. Illustrated plans, \$2.00. Relco Industries, Box 10563, Houston 18, Texas.

IGNITION! Transistor. Coil, ballast \$7.95. Free Parts Lists, Transfire, Carlisle 40, Mass.

COMPLETE KNIFE catalog 25¢. Hunting, Pocket, Utility. Heartstone, Dept. ZD, Seneca Falls, New York 13148.

TRANSISTORIZED Treasure detector finds buried gold, silver, coins. \$19.95 up. Kits available. Free catalog. Relico, Box 10563, Houston 18, Texas.

BUY From Factories! Appliances, cameras, watches, etc! Free details! Cam Company, 436PH Bloomfield Ave., Verona, N. J.

PRINTED CIRCUIT BOARDS. Hams, Experimenters, Cata-log 10¢. P/M Electronics, Box 6288, Seattle, Wash. 98188. MEN ONLY-Surprise Package \$1.00. Enterprises, Box 266-D. Spring Valley, New York 10977.

FREE Catalog, Electronic Parts Bargains, Franklin Electronics, Box 51a, Brentwood, N.Y. 11717.

RAY GUN-Want to build a Laser? Complete set of instructions tell you everything. Shoots a pencil-thin beam of light. Burns, instantly, anything in its path. Really a fabulous item! A must for every science fiction buff or science experimenter. \$9.95 ppd. Exacto Supply Co., 1091/2 W. 5th, Pittsburg, Kansas.

ELECTRONIC ORGANS tuned with record player, DIF-FROSTROBE disc and instructions \$1.00, Pulford Greaves, Box 33, Dearborn, Mich.

HEAR AIRCRAFT, TOWER EMERGENCIES, WEATHER! POCKET, TRANSISTORIZED VHF RECEIVER \$9.95 POST-PAID. FREE DETAILS. TRANSCO, BOX 13482 NORTH COUNTY STATION, ST. LOUIS 38, MO.

MAGNETIC engine novelty, 4000 rpm, 10 parts, Assemble one yourself from our guaranteed kit, Mail \$1.00 now! Pontin Products, 3234 S. Hudson, Seattle 8, Wash. WORLD Trade Inquiries. Electronics contacts Worldwide. 25¢ stamp brings sample copy. World Traders, Box 6266, Spokane 28, Wash.

CB QSL-WPE-SWL Cards-Attractive 2 colors, glossy white. Biggest selection of novelties. Call record books. Plastic card holders, Warning, Gag, Call letter signs, Decals, Identification badges, etc. NEW CATALOG No. 106 FREE! WOODY, 2611 Shenandoah, St. Louis, Mo. 63104. TRANSISTORS, SCR's diodes, Nickel Cadmium batteries,

meters, crystals, Components. Quality Guaranteed. Send 10¢ for Catalog. Electronic Components Co., P. O. Box 2902A, Baton Rouge, La. 70821.

POWER transistor: 2N155, 8.5 watts. Excellent for amplifiers. \$1.00 Free catalog. Western Components, Box 2581, El Cajon, Calif.

15 DISTANCE One-tube plans-25¢; One-tube Handbook-50¢. Includes Transistor experiments, catalog. Laboratories, 1131-L Valota, Redwood City, Calif.

TV CAMERAS, transmitters, converters, etc. Lowest factory prices. Catalog 10¢. Vanguard, 190-48 99th Ave., Hollis, N.Y. 11423.

CIRCUIT BOARDS, build your "Poptronics" projects the modern space age way. Makes construction simpler, neater. Free catalogue. IRVING ELECTRONICS, BOX 9222, SAN ANTONIO, TEXAS 78204.

110VAC 60 cy from car generator. Powers lights, refrigerator, transmitter, receiver etc. Simple, easy to convert. Plans \$2.00. Tedco, Box 12098, Houston 17, Texas.

INVISIBLE beam transistorized burglar alarm. Complete Plans-\$2.00. Beck, 777 Ruth Drive, Newbury Park. Calif.

TV CAMERA under \$40.00-Completely transistorized space age flying spot scanner-Schematics, Photographs, Plans-\$3.00. Transistorized shocking canesimple complete schematic-Plans-\$1.00. Beck, 777 Ruth Drive, Newbury Park, Calif.

FIVE Pieces Test Equipment, 115 Sams, tubes, Miscellaneous Components, \$400.00. Ted Hiles, 502 Riverside, Clare, Mich.

TELEPHONE Voice Switch: (LS-500). Actuates automatically and unattended any tape or wire recorder. Pictorial installation instructions included. \$23.75. Post Paid USA, WJS Electronics, 1525 No. Hudson, Hollywood, Calif. 90028.

POLICE RADAR DETECTOR plus legal Jammer. Stop before Radar Speed Traps. Build for less than \$10; used with Car Radio. Complete Construction Details \$3.00. Don Britton Enterprises, 7906 Santa Monica Blvd., Hollywood 46, Calif.

ULTRASONIC DISHWASHER. Cleans in seconds. Build for \$40.00. Plans \$4.75. Don Britton Enterprises, 7906 Santa Monica Blvd., Hollywood 46, Calif.

JUNK YOUR Distributor and Voltage Regulator. Improve automobile mileage and performance. Construction details for transistorized distributor and regulator \$4.75. No Moving Parts. Don Britton Enterprises, 7906 Santa Monica Blvd., Hollywood 46, Calif.

COLOR TV. Convert your black and white TV to color. Completely Electronic. No Mechanical Gadgets. Costs about \$35. Construction Details \$4.75. Don Britton Enterprises, 7906 Santa Monica Blvd., Hollywood 46, Calif. TELEPHONE EXTENSION IN YOUR CAR. Answer your home telephone by radio from your car. Complete diagrams and instructions \$3.00. Don Britton Enterprises, 7906 Santa Monica Blvd., Hollywood 46, Calif.

RECORD TV Programs at home. Easy to construct. Watch your favorite TV Shows whenever you wish. Complete Construction Details \$4.75. Don Britton Enterprises, 7906 Santa Monica Blvd., Hollywood 46, Calif.

SPEAKERPHONE. Bell System Type. Amplifies in both directions. Will not squeal. Plans \$4.75. Don Britton Enterprises, 7906 Santa Monica Blvd., Hollywood 46, Calif.

TAIL TRANSMITTER, TINY Transistorized Transmitter for the Private Eye. Signals its location for miles. Construction Details \$4.75. Don Britton Enterprises, 7906 Santa Monica Blvd., Hollywood 46, Calif.

TV CAMERA. Build for less than \$50. Construction details \$4.75. Don Britton Enterprises, 7906 Santa Monica Blvd., Hollywood 46, Calif.

ANSAPHONE. Automatic Telephone Answering Machine delivers and takes messages. Build for under \$40, Plans \$4.75. Don Britton Enterprises, 7906 Santa Monica Blvd., Hollywood 46, Calif.

3DTV from normal telecasts. Construction details \$4.75. Don Britton Enterprises, 7906 Santa Monica Blvd., Hollywood 46, Calif.

WIRELESS Front Door Bell and Intercom. Answer from Bath, Bedroom, Etc. Even opens door on command. Transistorized pocket sized. Construction Plans \$4.75. Don Britton Enterprises, 7906 Santa Monica Blvd., Hollywood 46, Calif.

FREE Super Catalog of Electronic Projects. Don Britton Enterprises, 7906 Santa Monica Blvd., Hollywood 46, Calif.

LEGAL Telephone Connector. Add many extensions. Device built for under \$10.00. Plans \$4.75. Don Britton Enterprises, 7906 Santa Monica Blvd., Hollywood 46, Calif. WIDER audio frequency response and less distortion from your ac/dc radio thru inverse feedback. (No battery sets). Diagram \$1.00. C.H.C. Electronics, 544 West 147th Street, New York, N.Y. 10031.

CBers; Measure output power. WATTMETERS, 10 watts, Accurate, \$9.95, Postage. INDELEC, 4308 Almeda, Houston, Texas.

YOU Can buy from "Uncle Sam" All methods procedures required \$1.00. Ibex Information, Box 311, Pontiac, Michigan.

SEMICONDUCTORS – CAPACITORS – MINIATURE ELEC-TRONIC PARTS, FREE CATALOG. COMPONENTS, P.O. BOX 1432, PLAINFIELD, N.J.

RADIO DIAGRAMS 1919 TO 1955. \$1.00 EACH, Give model. Diagrams, Box 55, Williamsport, Pa.

QSL'S \$1.75/100 up. New catalogue-samples 10¢. Longbrook, Box 393-Y, Quakertown, N.J.

LASER: Hobbyists, experimenters, amateur scientists. Build your own coherent-light optical laser. Complete instructions, schematic diagrams and parts list, \$6.00, Same as above, diode laser, \$3.00, Technical Writers Group, Box 5501, State College Station, Raleigh, N.C.

CANADIANS FIRST GRADE transistors and components. Free catalogue includes reference data on over 200 transistors. J. & J. Electronics, Box 1437. Winnipeg, Manitoba.

QSL-CB-SWL Cards Printed. Samples 10¢. Martin, 828-D Schuylkill Avenue, Reading, Pa. 19601.

TRANSISTOR CIRCUITS 25 selected circuits with parts lists. RF, IF, Audio amplifiers, multivibrators, etc. only \$2.00. H. Smith. Box 822, Palm Bay, Fla.

SELLING your personal electronic equipment? To get fast results at exceptionally low cost, why not try a personal classified ad in POPULAR ELECTRONICS' CLAS-SIFIED MARKET PLACE? For just 45¢ a word (including name and address)--NO MINIMUM-you can reach over 400,000 potential buyers each month. The October issue closes August 5th, so to be certain of insertion, fill in the order form found in this section and mail it with your payment today to: Martin Lincoln, POPULAR ELEC-TRONICS, 1 Park Avenue, New York, New York 10016.

HAM EQUIPMENT

MOBILE transistorized power supply. A proven buy! Input: 12 to 14 volts dc. Output: 275 vdc at 100 milliamperes. Order direct from manufacturer! Wired and tested. Guaranteed! For negative ground only. Price \$18.88. Postpaid in USA! Technical Equipment Products Co., 106 Lynn St., Tullahoma, Tennessee.

BUY, Sell, Trade. Details 10¢ WA2NHH, 1225 Hillside, North Bergen, N.J. 07047.

CBER'S, HAMS, SWL'S! Clipper-filter kit, \$12.49; wired \$14.99. Many other bargains. Free catalog. Holstrom Associates, P. O. Box 8640 E, Sacramento. Calif. 95822.

HIGH FIDELITY

"LOW, Low quotes: all components and recorders. HiFi, Roslyn 9, Penna."

HI-FI Components, Tape Recorders, at guaranteed "We Will Not Be Undersold" prices. 15-day money-back guarantee. Two-year warranty. No Catalog. Quotations Free. Hi-Fidelity Center, 1797 (P) 1st Avenue, New York, N. Y. 10028.

FREE! Send for money saving stereo catalog **#P8E** and lowest quotations on your individual component, tape recorder, or system requirements. Electronic Values, Inc., 200 W. 20th St., New York, N.Y. 10011.

WANTED

CASH Paid! Unused tubes, electronic equipment. Barry, 512 Broadway, N.Y.C. 12.

QUICKSILVER, Platinum, Silver, Gold. Ores Analyzed. Free Circular. Mercury Terminal, Norwood, Mass.

TUBES

BEFORE You Buy Receiving Tubes, Test Equipment, Hifi Components, Kits, Parts, etc. . . , send for your Giant Free Zalytron Current Catalog, featuring Standard Brand Tubes: RCA, GE, etc.—all Brand new Premium Quality Individually Boxed, One Year Guarantee—all at Biggest Discounts in America! We serve professional servicemen, hobbyists, experimenters, engineers, technicians. Why Pay More? Zalytron Tube Corp., 469-E Jericho Turnpike, Mineola, N. Y.

TUBE Headquarters of the World! Free Catalog (tubes, electronic equipment) write! Barry, 512 Broadway, N.Y.C. 12.

BRAND New Tubes. World's lowest prices on Radio, TVindustrial-special purpose tubes. Write for free parts catalog. United Radio, Newark, N.J.

7" TV test tube-\$6.99. Tubes-6146-\$2.95; 6211 (12AU7 equiv.) 39¢, 3 for \$1. Germanium diodes, tested, equiv. 1N34, 1N60 etc., 30 for \$1. Tophat silicon rectifiers, 750 MA-1000 piv 75¢. Transistors, tubes, resistors, condensers etc., bargain priced. Free catalog. Arcturus Electronics, Dept. ZD, 502-22nd St., Union City, N.J. 07087.

RADIO & T.V. Tubes-33¢ each. Send for free list. Cornell, 4213 University, San Diego, California 92105.

TAPE AND RECORDERS

TAPE Recorders, Hi-Fi, components, Sleep Learning Equipment, tapes. Unusual Values Free Catalog. Dressner, 1523PE, Jericho Turnpike, New Hyde Park 11, N. Y. TAPE Recorder Sale. Latest models \$10.00 above cost. Arkay Sales, 22-31 Riverside Ave., Medford 55, Mass. SAVE 30-60% Stereo music on tape. Free bargain catalog/blank tape/recorders/Norelco speakers. Saxitone, 1776 Columbia Road, Washington, D. C.

RENT Stereo Tapes-over 2,500 different-all major labels-free brochure. Stereo-Parti, 1616-PE Terrace Way, Santa Rosa, California.

TAPEMATËS MAKES AVAILABLE TO YOU-ALL 4-TRACK STEREO TAPES-ALL LABELS-POSTPAID TO YOUR DOOR-AT 40% COMBINED SAVINGS. FOR FREE BRO-CHURE WRITE TAPEMATES CLUB, 5280-P. W. PICO BLVD., LOS ANGELES, CALIF. 90019.

SELF-Hypnosis may help you many ways. New Tape or LP-record teaches you quickly, easily! Free literature. McKinley Company, Box 3038, San Bernardino, California. WINDSOR Tape Club members HEAR BEFORE THEY BUY. Free "samplers" of new releases. Save on tape purchases-all major labels. Free brochure-Windsor Tape Club, Dept. F, Windsor, Calif.

3 MOTOR 3 head recorders, New condition \$500. Value, \$350. Legacy, Apt. 9, 1333 Kansas City St., Rapid City, So. Dak.

TAPE, recorders, hifi, CB-no matter what kind of electronic product you have to offer you'll find a buyer in the rapidly growing POPULAR ELECTRONICS' CLASSI-FIED MARKET PLACE. Prove for yourself that a low cost ad (only 75¢ per word-minimum \$7.50) CAN produce quality results. An order form is found elsewhere in this section. Fill it in today and mail with your payment to Martin Lincoln, Classified Advertising Mgr., POPULAR ELECTRONICS, One Park Avenue, New York, New York, 10016.

RECORDS

DISCOUNT Records, All Labels—Free Details. Write Cliff House, Box 42P, Utica, N.Y.

FORMULAS AND PLANS

BUILD Yourself! Fantastic 200 MPG Carburetor! V-8, Six, Etc! Patent Drawings, Description, \$5.00. FraDor, Lakeville 5, Indiana 46536.

EQUIPMENT

FREE electronics catalog. Tremendous bargains. Electrolabs, Dept. C-623D, Hewlett, N.Y. 11557.

ELECTRONICS

TINY Transistor F-M Transmitter with Microphone. Listen, talk, play records over any F-M receiver 200' or more wirelessly. Complete. \$12.50. Free Details. Transco, Box 13482 North County Station, St. Louis 38, Mo.

REPAIRS AND SERVICES

TV Tuners rebuilt and aligned per manufacturers specification. Only \$9.50. Any make UHF or VHF. We ship COD. Ninety day written guarantee. Ship complete with tubes or write for free mailing kit and dealer brochure. JW Electronics, Box 51C, Bloomington, Indiana.

TELEFIXIT Alltime Bestseller Nontechnical TV Repair Book with Famous Troubleshooting Charts, 60¢ postpaid 2 for \$1.00. Telefixit, Box 714, Manhasset 4, N.Y.

DIAGRAMS: Radio \$1.00. Television \$1.30: Schematic Collector, 618 4th St., Newark, N.J. 07107.

METERS-Multimeters Repaired and calibrated. Free estimates-catalog. Bigelow Electronics, Box 71-E, Bluffton, Ohio.

PLASTICS

NEW Liquid Casting Plastic, clear, colors, Embed real flowers, butterflies, photos, coins. Send 25¢ for two handbooks, "How to Cast Liquid Plastics" and "How to Earn Extra Money at Home." Castolite, Dept. 108-J, Woodstock, Illinois.

PATENTS

INVENTIONS; Ideas developed for Cash/Royalty sales. Raymond Lee, 2104G Bush Building, New York City 36.

INSTRUCTION

LEARN While Asleep, hypnotize with your recorder, phonograph. Astonishing details, sensational catalog free! Sleep-Learning Association, Box 24-ZD, Olympia, Washington.

FCC License in 6 Weeks, First Class Radio telephone. Results Guaranteed. Elkins Radio School, 2603B Inwood, Dallas, Texas. HIGHLY-Effective home study review for FCC commercial phone exams. Free literature! Wallace Cook, P. O. Box 10682, Pittsburgh, Pa. 15235.

TEKTRONIX Troubleshooting Course 80 solid hours on $3\frac{3}{4}$ $1\frac{7}{8}$ Tape By Tek. Engineers, 315 Park End Dr., Dayton, Ohio 45415.

SIGN Painting, Cartooning, Fascinating Courses, 410-PE So. Western, Springfield, Ohio.

PERSONALS

ž

INVESTIGATORS, free brochure, latest subminiature electronic surveillance equipment. Ace Electronics, 11500-K NW 7th Ave., Miami 50, Fla.

"HYPNOTIZE . . One word . . One fingersnap," on stage. Satisfaction-or refund. \$2.00. Hypnomaster, Box 9309-E8, Chicago 90.

VETERANS-WWII Combat Infantryman and Medical Badge holders are entitled to the Bronze Star Medal. Send \$1.00 for particulars. MW Enterprises, 2114 Tower Bldg. Denver, Colorado 80202.

BOOKS

AUTHORSI Learn how to have your book published, promoted, distributed. FREE booklet "ZD," Vantage, 120 West 31 St., New York 1.

TRAIL Of Armageddon (\$4.16) By Billie Sea-Order from Spark and Click Electric Service, Sedro-Woolley, Wash. 98284.

PHOTOGRAPHS

PHOTOGRAPHS and Color Slides Wanted. To \$500.00 each. Free Information. Write Intrephoto, Box 74607, Hollywood 90004.

MAGAZINES

ELECTRONIC back issue magazines sold . . . bought. A. Landa, Clayton, Ga. 30525.

AMERICANS-Subscribe to Canada's Hobby and Service Magazine---"Electron." Exciting Ads, Stimulating articles \$5.00 one year. Box 796, Montreal 3, Canada.

RPX Monthly bargain magazine \$2.00 per year, sample 20¢. Ads 4¢ per word. RPX, Box 8571, Sacramento, Calif. 95822.

ELECTRONIC magazines-Back issues. Alexander, 45-7th Avenue, Roxboro, Quebec, Canada.

EDUCATIONAL OPPORTUNITIES

LEARN While Asleep. Remarkable, Scientific, 92% Effective. Details Free. ASR Foundation, Box 7021, Dept. e.g., Lexington, Kentucky.

INVENTIONS WANTED

INVENTIONS wanted. Patented; unpatented. Global Marketing Service, 2420-P 77th, Oakland 5, Calif.

INVENTORS. We will develop, help sell your idea or invention, patented or unpatented. Our national manufacturer clients are urgently seeking new items for outright cash sale or royalties. Financial assistance available. 10 years proven performance. For free information, write Dept. 41, Wall Street Invention Brokerage, 79 Wall Street, New York 5, N.Y.

STAMPS

TOPS! Free illustrated booklet "How To Collect Coins." Approvals. Littleton Coin Co., Littleton E12, N. H.

CL	ASSIFIED AD	vertising	ORDER FOR	
Please refer to head closing dates, etc.	ing on first page of this	section for complete d	lata concerning terms, f	requency discounts,
1	2	3	4	5
6	7	8	9	10
11	12	13	14	15
16	17	18	19	20
21	22	23	24	25
26	27	28	29	30
31	32	33	34	35
Words) @ 45¢ (Reader Rate)) @ 75¢ (Commercial Ra	te)	= \$	
Insert	time(s)	Total En	closed \$	
NAME				
ADDRESS				
СІТУ		ZONE	STATE	
Code numbers not counte	name and address. Name of e ed. (Publisher reserves right to figures or letters as a word. s.	city (Des Moines) or of stat o omit Zip Code if space of	does not permit.) Count ear	word each. Zone or Zip sh abbreviation, initial.

HISTORY In The Making Issues! 65 different U.S. stamps, including Airmails, Special Delivery, Postage Dues. High Denominations, etc., some over 75 years old! Only 10¢ with approvals. Offer to adults only. Littleton Stamp Co., Littleton B12, N. H.

U.S. STAMPS Plus Complete U.S. Catalog. All for 10¢-Four sensational offers in one: 1. Genuine centennial postage stamp, picturing first U.S.A. (issued 117 years agol) 2. Valuable collection all-different U.S.-Ancient 19th Century, \$1.00 stamp, etc. 3. Collection beautiful commemoratives: American Revolution, Wild West, 1893 Columbian, many others. 4. Collector's Guide; exciting stamp offers for your inspection; Big new U.S. Bargain Catalog. Send only 10¢. Act Now! H. E. Harris, Dept. C-597, Boston 17, Mass.

500 FINE mixed U.S. 15¢. Wright, Box 753-X, Hagerstown, Maryland.

1000 STAMPS \$125, Send 25cts Refundable. M. Davis, 6845 Craig, Forth Worth, Texas.

GOVERNMENT SURPLUS

JEEPS \$64.50, boats \$6.18, typewriters \$4.15, airplanes, electronics equipment, thousands more in your area, typically at up to 98% savings. Complete directory plus sample Surplus Marketletter \$1.00. Surplus Service, Box 820-J, Holland, Michigan.

"GOVERNMENT SELLS".-Surplus Electronics; Oscilloscopes; Transceivers; Test Equipment; Radar; Walkie-Talkies; Boats; Jeeps; Aircrafts; Misc.-Send For-"U.S. Depot Directory-Procedure"-\$1.00-Service, Box 425 (ZE), Nanuet, N.Y.

CONVERT Inexpensive Surplus BC-659 to CB. Step by step plans \$2.00. Jay's CB Service, P.O. Box 173, Citrus Heights, Calif. 95610.

JEEPS-\$62.50, Transmitters-\$6.18, Typewriters-\$4.15, Walkie-Talkies, Oscilloscopes, Multimeters. Typical Surplus Prices. Exciting Details Free. Enterprises, Box 402-B7, Jamaica 30, N.Y.

REAL ESTATE

FREE! Big 152-page CATALOG! Top values coast to coast, 25 states! Farms, Ranches, Homes, Businesses, Waterfront, Recreation, Retirement properties. UNITED FARM AGENCY, 612-B West 47th St., Kansas City, Mo. 64112. PLaza 3-4212.

PHOTOGRAPHY-FILM, EQUIPMENT, SERVICES

MEDICAL Film—Adults Only—"Childbirth"—1 reel 8mm. \$7.50—16mm \$14.95. International-E, Greenvale, L.I., New York.

SCIENCE Bargains—Request Free Giant Catalog "CJ" -148 pages—Astronomical Telescopes, Microscopes, Lenses, Binoculars, Kits, Parts. War surplus bargains. Edmund Scientific Co., Barrington, New Jersey.

IF you want sales results, these columns are for you. For details concerning classified ads write Martin Lincoln, Popular Electronics, 1 Park Ave., N.Y., N.Y. 10016.

BUSINESS OPPORTUNITIES

INVESTIGATE Accidents—Earn \$750 to \$1,000 monthly. Men urgently needed. Car furnished. Business expenses paid. No selling. No college education necessary. Pick own job location. Investigate full time. Or earn \$6.44 hour spare time. Write for Free Literature. No obligation. Universal, CZ-8, 6801 Hillcrest, Dallas 5, Texas. BUY Direct from factories. Appliances, cameras, watches! Free details! Cam Co., 436 PE Bloomfield Ave., Verona, N. J.

VENDING Machines-No Selling. Operate a route of coin machines and earn amazing profits. 32-page catalog free. Parkway Machine Corporation, 715PE Ensor Street, Baltimore 2, Md.

ELECTROPLATING Equipment and supplies. All types for home workshops and industrial. Send \$1.00 (refundable) for equipment guide, formulas, operating data, catalog. HBS Equipment Division 90, 3445 Union Pacific Ave., Los Angeles 23, California.

I MADE \$40,000.00 Year by Mailorder! Helped others make money! Start with \$10.00-Free Proof. Torrey, Box 3566-N, Oklahoma City 6, Oklahoma.

EARN \$2.50 hour assembling our small Lures and Flies for stores. Write: Lures, Lake Village 14, Arkansas. SELL HiFi Components—As distributors handling all major brands of HiFi components, we can now offer dealerships to aggressive people who can sell full or part time. Knox Electronic, Dept. 564, Galesburg, III. 61401.

CASH PROFITS DAILY! Mail letters offering genuine merchandise. Receive \$10 with every order-keep \$8 profit. Orders drop-shipped. Full-spare time. Details free. Modern Merchandising, P.O. Box 357, Oceanside, N.Y. AMAZING MAIL ORDER PROFITS using proven methods. Research, 3207-H Southern Hills, Springfield, Mo. 65804. HOW AND WHERE to Raise Capital. Details Free. Financial, Box 785-H, Springfield, Mo. 65801.

SELL CB Equipment:-Dealerships available to aggressive people who can sell Citizens Band Radio full or part time. Knox Electronic, Dept. 584, Galesburg, III. 61401.

FREE "Franchise Profit Letter" sent to ambitious men who want to operate their own business. Describes wide range of opportunities in expanding franchise field. Write today. National Franchise Reports, PE-528, 333 North Michigan, Chicago 60601.

FREE Book "990 Successful, Little-Known Businesses." Work home! Plymouth-717H, Brooklýn 4, New York.

"HOW To Establish Your Own Successful Mail Order Business," new information packed, 24 page booklet free, Direct Mail Guides, Inc., PE-C8, 4227 Herschel Bldg., Dallas, Texas.

PIANO Tuning learned quickly at home. Tremendous field! Musical knowledge unnecessary. Information free. Empire School of Piano Tuning. Dept. PE, Box 327, Shenandoah Station, Miami, Florida 33145. (Founded 1935.) **IMPROVE YOUR BUSINESS OPPORTUNITIES** by advertising in the CLASSIFIED MARKET PLACE. Our monthly readership of more than 400,000 electronics hobbyists assures you of success-and the low cost of just 75¢ a word requires only a minimum investment. POPULAR ELECTRONICS' CLASSIFIED MARKET PLACE is growing, and you can grow along with us by placing your ad in the next available issue. Send your advertising copy and remittance today to: Martin Lincoln, Classified Advertising Manager, POPULAR ELECTRONICS, One Park Avenue, New York, New York 10016.

MUSIC

SWISS Musical Movements. Electrical, Mechanical. Spielman, 131 West 42nd, N.Y. 10036.

SONGPOEMS Wanted! Collaborate with professional songwriters equally. Share royalties. Songwriters Contact, 1619-K Broadway, New York 19.

COINS

FORTUNES being made. Ordinary coins. Book tells all. Postcard brings information. Stacey. 9212 Judith Court S.W., Tacoma, Washington.

EMPLOYMENT INFORMATION

FOREIGN Employment. Construction, other work projects. Good paying overseas jobs with extras, travel expenses. Write only: Foreign Service Bureau, Dept. D, Bradenton Beach, Florida.

EMPLOYMENT Resumes. Get a better job & earn more! Send only \$2.00 for expert, complete Resume Writing Instructions. J. Ross, 80-34 Kent St., Jamaica 32, N.Y., Dept. PE.

FLORIDA ELECTRONICS, JOBS WAITING, Directory Listing All Florida Electronics, Aircraft, Missile, Scientific Instrument Industries, Firms, Addresses. \$1.00 (\$1.25 AirMail). RESUMES, IBM Copied, PHOTOGRAPH OP-TIONAL, Free Sample. Bay Research, Box 818, Dept. PE, Palm Bay, Fla.

FLORIDA! Bahamas! 500 Listings daily. We can Place you. No fee. \$1.00 for full details. Gold Coast Employment Service, P.O. Box 4473, Miami Beach 41, Fla. RESUMES, Reports, Information, Advice! Our readers are keenly interested in learning about the service YOU offer in the Employment Information field. You can reach over 400,000 alert readers each month by placing your classified advertising in these columns. Cost is low (just 75¢ a word), and results will be gratifying. Use the order form printed in this section to send copy today with your payment to: Martin Lincoln, POPULAR ELECTRONICS, One Park Avenue, New York, New York 10016.

MISCELLANEOUS

HYPNOTIZE UNNOTICED! PATENTED new hand device makes you a Hypnotist first day or refund! Hypnotist's Handbook included! \$2.00. Hypnosis Foundation, Box 487, La Mesa 9, California.

NEW Vortex theory for atoms and elementary particles as a unique and satisfactory structural explanation for the entire Periodic Table. Nuclear theory scrutinized and rejected. 1963 edition. 25¢ postpaid. C. F. Krafft, 4809 Columbia Road, Annandale, Virginia, 22003.

SPANKEE! New Fashioned Shingle! With old Fashion Results! \$1.00 prepaid. Spankee!, Box 466, Salem, Mass.

BUSINESS CARDS \$3.95. Rubber Stamps \$1.00. List Free. Alco, Box 244-Z, Urbana, III.

ORGANIZE National Electronic Experimenters Assn. Many advantages. Beautiful automobile decal, certificate, 1964-65 membership card and comprehensive information. Mail \$1.00 to: Association Councelors, 3675 Centinella, Mar-Vista, Calif, 90066.

BEER, Liquors, Wines! Strong Formulas! Manual, \$2.00. (Supplies, Hydrometers, Barrels, Saccharometers, Prices Included.) Research Enterprises, 29-D Samoset Rd., Woburn, Mass.

"WINEMAKING," BEER, Ale." Strongest methods. Illustrated. \$2.20. (Supplies, Hydrometer Headquarters.) Eaton Company, 543-V, Hopland, Calif.

STAMMER-Stutter-No More. (Dr. Young.) Write: Gaucho, Box 9309-E8, Chicago 90.

LET our more than 400,000 monthly readers learn of the advantages of doing their substantial mail order business with YOU! Your classified advertisement in the CLASSIFIED MARKET PLACE will cost little-only 75¢ per word-but you will be more than satisfiec with the results achieved. New type style makes YOUR advertisement easier to read (thereby allowing you more exposure)-and you may run extra words in all capital letters for just 10¢ a word additional. The next available issue is October, and your payment and copy should be received by August 5th to insure insertion. Use the handy order coupon found in this section and send today to: Martin Lincoln, Classified Advertising Manager, POPU LAR ELECTRONICS, 1 Park Ave., New York, N.Y. 10016.

POPULAR ELECTRONICS August 1964 ADVERTISERS INDEX

	READER RVICE NO, ADVERTISER PAGE NO.
1	Allied Radio
	American Institute of Engineering
	& Technology
2	Antenna Specialists Co., The
42	B&K/Mark 22
3	Bailey Institute of Technology 26
4	Browning Laboratories, Inc
5	Cadre Industries Corp 10
	Capitol Radio Engineering Institute, The 13 Cleveland Institute of Electronics
6	Columbia Products Company
37	Cornell Electronics Co
7	Cousino Electronics Corp
-	Coyne Electronics Institute
	DeVry Technical Institute 5
	Digication Electronics
8	EICO Electronic Instrument Co., Inc 40
9	Eastman Kodak Company 87
10	Electro-Voice, Inc
11	GC Electronics Co
36 12	Gavin Instruments Co
12	Hallicrafters
14	Heath Company
40	Hy-Gain Antenna Products Corp
15	International Crystal Manufacturing Co., Inc. 27
16	Johnson Company, E. F
17	Kuhn Electronics Inc 34
18	Lafayette Radio Electronics
19	Milwaukee School of Engineering
20	Mosley Electronics Inc 39
21	Multi-Elmac Company
22	Nation-Wide Tube Co
	National Radio InstituteSECOND COVER National Technical Schools
	Northridge College of Science & Engineering
23	Olson Electronics Incorporated
24	Pearce-Simpson, Inc
25	Polytronics Laboratories Inc
26	Progressive "Edu-Kits" Inc
27	RCA Electronic Components and Devices 3
	RCA Institutes, Inc II
	Rad-Tel Tube Co
39	RaeCo., Inc
38	Regency Electronics, Inc
28 29	Sams & Co., Inc., Howard W 8 Shur Brothers. Inc
29 30	Sonar Radio Corporation
31	Texas Crystals
32	Tram Electronics, Inc 29
	Tri-State College100
33	Turner Microphone Company, The
41	University Loudspeakers, Inc
34	Valporaiso Technical Institute
34 35	Xcelite, Inc
	ASSIFIED ADVERTISING 108, 109, 110, 111,
11	ASSIFIED ADVERTISING 108, 109, 110, 111, 2, 113

	RAD-TEL'S QUALITY RAND NEW TUBES ONE YEAR GUARANTEE Brd Tel will replace any tube that does not give efficient performance for 1 year from date of purchase. ONE TUBE FREE
HURRY OFFER EXPIRES OCTOBER 31, 1964	IB3-IG3-IK3-IJ3 with the purchase of every 10 Rad-Tel Quality BRAND NEW TUBES
IAX2 62 SATE 63 68A6 50 65C 183 79 SBK7 86 68C5 61 65C 10N5 55 SBK7 86 68C5 61 65C 10N5 55 SBK7 101 68C8 1.04 65C 11J3 79 SBR8 83 68E6 1.65 65C 11K3 79 SCG8 81 68F5 90 65C 11K5 77 SCQ8 84 6666 1.70 60C 11V5 65 S16 72 68H7 .90 65C 11V5 65 S16 72 68H7 .90 65C 2AF4 .90 S16 73 .66C 617 .90 .65C 3AU6 .54 .5V8 .82 6807 .10 .65C 3AU6 .54 .5V3 .46 .6807 .10 .65C	OTHER MAIL ORDER TUBE COMPANY ype Price dty. Type Price <thdty. th="" type<=""> Price dt</thdty.>
	s ori. _25 ea. FREED Send For New Tube & Parts Catalog 2000K Fast, Dependable service — Selling direct by mail for over 16 years RAD-TEL Tube Co. Total Dept. PE Parts 55 Chambers Street Postage No. 193 ENCLOSED IS \$ Ptease rush order. SEND:

In any **CB** application you'll outperform 'em all with a ... TESSENGER.

> More than Citizens Radio... everything for a completely integrated system!

Base Station or Mobile-choose one of these winners!

Superbly engineered -so compact they fit in your hand-so flex-ible and easy to operete they can be used in thousands cf different applications!

11/2 watt and 100 milliwatt

"Personal Messengers"

Rugged and reliable-11 transistors, 4 diodes. Twice the sensitivity and 40% more range than similar units with conventional circuitry-more output than similar units with same ratec inputs! _1/2 watt offers plenty of punch and excellent range for Citizens Band ... 100 milliwatt model is an outstanding performer for unlicensed use.

Cat. No. 242-101	\$10950
100 Milliwatts	Net
Cat. No. 242-102	\$12950 Net



Portable Field Pack delivers the punch of a mobile unit!



anti

faithful voice reproduction, both the "Messenger" and the "Messenger Two" have the high efficiency design that makes full use of maximum allowable legal power! Excellent receiver sensitivity and selectivity-Automatic Volume Control circuit prevents distortion at close range-positive acting "Squelch" control lets you set receiver threshold at best possible point under varying operating conditions. 5 crystal controlled channels on the "Messenger" and 10 crystal controlled channels plus tunable receiver on the "Messenger Two". Just 5%" high,

Known for their penetrating signal and

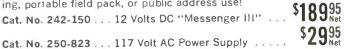
7" wide, and 11%" deep—easy to install anywhere. Equipped with crystals for one channel and push-to-talk microphone

Cat. No. 242-127 "Messenger" 115 VAC/6 VDC	\$11495
Cat. No. 242-128 "Messenger" 115 VAC/12 VDC	Net
Cat. No. 242-162 "Messenger Two" 115 VAC/6VDC	\$16995
Cat. No. 242-163 "Messenger Two" 115 VAC/12 VDC	Net

Everything you've ever wanted in a CB transceiver!

Up-to-the-minute in engineering, 11 channels, 18 transistors and 9 diodes! Tiny, all transistor, it's really quiet, really hot! Interchangeable for base or mobile-use it as a full 5-watt battery powered portable pack set or 3-watt PA system. Double conversion receiver with high 1st IF provides excellent spurious and image rejection. Set-and-forget "Volume" and "Squelch" controls let you work "close-in" or at extended range with initial settings. With crystals for one channel, dynamic microphone with coiled cord and push-to-talk bar. Accessories available for selective calling, portable field pack, or public address use!

Cat. No. 242-150 ... 12 Volts DC "Messenger III" ...



Two popular Johnson accessories that will increase the performance and flexibility of your system!

"TONE ALERT" SELECTIVE CALLING SYSTEM



Plugs into the "Messenger Two"easily attached to "Messenger" or other CB transceivers! Mutes speakers on your units until one calls another-then automatically, your stations hear audio note and indicator light flashes "on", remaining lighted until call is answered.

Cat. No. 250-810 ... For 6 V Filament Circuits \$5995 Cat. No. 250-811 . . . For 12 V Filament Circuits . . . "ELIMINOISE" IGNITION SHIELDING KIT Break the strangle hold ignition noise puts on two-way communications! NOT A SUPPRESSION

KIT-but a complete ignition shielding kit to control both radiated and conducted interference. Easy to install-utilizes shielding techniques and materials used in



"customized" systems by police, taxi and other operators of twoway radio equipped fleets. Cat. No. 250-821-1 6 Cylinder Kit . . \$29.95 Net

Cat. No. 250-821-2 8 Cylinder Kit . . \$38.50 Net

the nation's most popular CB equipment line * •Rated BEST by Distributor Salesmen in National Survey



E. F. JOHNSON COMPANY 2443 Tenth Ave. S.W. . Waseca, Minnesota

MAIL COUPON TODAY

Send for full-color brochure or see your Dealer/Distributor and ask for a demonstration!

INDUSTRIAL RADIO, AMATEUR RADIO, AND RADIO PAGING, TOO! In addition to the CB equipment de-scribed, the E. F. Johnson Co. also manufactures Industrial Radio, Amateur Radio, Radio Paging Equipment. For information, check coupon below.



Please rush me the following literature:

- 20 Page Booklet "All About Two-Way Radio"
- 4-Color Literature, "Messenger" Citizens Radio Equipment
- 4-Color Literature, "Messenger" Industrial Radio Equipment
- Descriptive Literature, "Messenger" Selective Radio Paging Equipment Catalog

I am assigned Amateur Radio License	I am assi Citizens I License	gned	I am assigned
I plan to apply for:			mateur Radio License ndustrial Radio License.

	A	M
A	D	D

ADDRESS		
CITY	ZONE	STATE

Manufacturers of the world's most widely used personal communications transmitters





2443 TENTH AVENUE S. W. WASECA, MINNESOTA

F. JOHNSON COMPANY

0





NEW E-V SONOCASTER™ Indoor/Outdoor High Fidelity Speaker

At last an outdoor speaker with full-sized sound, yet so small and light it goes anywhere connects to any portable radio, TV, console or component highfidelity system!

Use the new E-V Sonocaster at the pool, on the patio, by the barbecue, or at your next beach party or picnic for the finest sound you've ever heard from any portable!

The Sonocaster boasts such true component quality features as an 8-inch die-cast speaker frame, high compliance cone suspension, long-throw voice coil and efficient ceramic magnet. And everything is weatherproof—including the finish. No

rusting, fading, or peeling —attractive Dune Beige color is molded into the unbreakable plastic housing forever!

It costs no more than \$36.00 to add the new E-V Sonocaster to your outdoor living. Or use it the year-round in your recreation room. Set it down or hang it on its wall bracket, as you wish. Pick up a Sonocaster (or a pair for stereo) at your E-V hi-fi showroom today!

SPECIFICATIONS: Frequency Response, 70-13,000 cps; Impedance, 8 ohms; Peak Power Handling, 30 Watts; Dispersion, 120°; Dimensions, 16¼ in. H, 17-in. W, 5¼ in. O; Net Weight 8 Ibs.

ELECTRO-VOICE, INC. Dept. 844P, Buchanan, Michigan 49107

