

# NOW 8 WAYS

To Assure Advancement **Or Turn Your Hobby Into** A New, Profitable Career TRAIN AT HOME WITH THE LEADER



NRI is America's oldest, largest home-study Electronics, Radio-Television school. For nearly half a century NRI has maintained the confidence and respect of students, graduates and the Electronics Industry for constantly providing the best possible home-study training at a cost most everyone can afford. No matter how much or how little education you have, one of NRI's eight courses can help you toward a more interesting, more profitable career. Mail the postage-free card.



BUSINESS REPLY MAIL
NO POSTAGE STAMP NECESSARY IF MAILED IN THE UNITED STATES



# JOIN THE THOUSANDS WHO TRAINED FOR NEW CAREERS WITH NRI

Thousands of NRI graduates throughout the U.S. and Canada are proof that it's practical to train at home. NRI graduates have found success in many kinds of Electronic work: inspectors, maintenance men, research and development, testers, broadcast operators in the fields of communications, Radio TV servicing, or in essential military and government posts. Catalog tells more of what NRI graduates do and earn. Mail postage-free card.



"I want to thank NRI for making it all possible," says Robert L. L'Heureux of Needham, Mass., who sought our job consultant's advice in making applications and is now an Assistant Field Engineer in the DATAmatic Div. of Minneapolis-Honeywell, working on data processing systems. data processing systems.

"Everything I now have is due to my success through NRI training," writes Wallace G. Baptist, who has developed a large and profitable wholesale Radio Electronics business in Jacksonville, III. His business now requires





"If I had failed to enroll with NRI, I may never have gotten anywhere." That's how Van W. Workman, Wauchula, Fla, explains his success in broadcasting. Now an engineer/announcer for WAUC, he was with WHOI when only 19. "I think this is proof for any young man that his future can be secure if he will give a few minutes a day to prepare

"I can recommend the NRI course to anyone who has a desire to get ahead," states Gerald L. Roberts, whose Communications training helped him become an Electronics Technician at the Coordinated Science Laboratory U. of Illinois, working on naval research projects. He also holds a First Class FCC License with Radar Endorsement.



#### Cut Out and Mail NOW 64-PAGE CATALOG

NO STAMP NECESSARY **NRI PAYS POSTAGE** 

**NRI TRAINING** Washington 16, D.C.

**3HD4** 

Please send 64-page catalog on how to train at home for new careers in Electronics. I am interested in course checked below (No representative will call):



	Industrial	Electr	onics
	Radio-Tel	evision	Servici
П	Complete	Commi	unicatio

☐ Marine Communications

Complete	Communications

Ш	Comp	olete	Communicatio
	FCC	Lice	nse

Aviation Communications ☐ Math for Electronics

Name		Age
	(PLEASE PRINT)	

l a	a	-	~	~ 4			
١d	ш	13	157	82	s.		

Zone.

State ACCREDITED MEMBER NATIONAL HOME STUDY COUNCIL

# Where You Train Is As Important As Your **Decision To Train**



Electronics is a growing and expanding industry. That's why so many ambitious men are deciding to train for careers in this exciting field. They recognize the opportunities to advance and prosper. But, where a man trains and how the school of his choice teaches Electronics

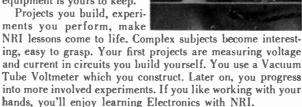
... how it encourages him to reach his goals and realize his ambitions . . . is most important to his success.

This is a fast changing world. A school offering Electronics courses must keep pace. That's why NRI-with nearly 50 years of specialized experience-now offers eight choices of training within the one field of Electronics. Select the course of most interest to you and receive the kind of home-study training that prepares you for a specialized career. NRI's large staff of specialists is always on the job keeping course material up-todate . . . helping you earn your way while training . . . assisting you with job placement when ready. In short, whatever branch of Electronics you select, NRI is qualified through knowledge and experience to help you grow.

#### SPECIAL TRAINING **EQUIPMENT INCLUDED**

NRI "learn by practice" method is the time-proved way to learn easier, faster, better. Most NRI courses include-at no extra cost-special training equipment to give shop and laboratory experience in your own home. All equipment is yours to keep.

Projects you build, experi-



#### THE PROVEN WAY TO BETTER PAY

Best of all, NRI provides training right in your own home and in your spare time. No time wasted getting to school. You fit study hours to your own schedule. You go as fast or as slow as you like. Check the training of most interest to you; cut out and mail the postage-free card now. Read about Electronics opportunities, NRI courses, the NRI trial plan, convenient



America's Oldest and Largest Radio-TV **Electronics Home-Study School** 

# Pick the ELECTRONICS **CAREER You Want**

#### INDUSTRIAL ELECTRONICS

Learn Principles, Practices, Maintenance of Electronic equipment used today in business, industry, defense. Covers Electronic controls and measurement, computers, servos, telemetry, multiplexing, many other sub-

RADIO-TELEVISION SERVICING Learn to service AM-FM Radios, black and white and color TV sets, Stereo Hi-Fi, PA systems, etc. A profitable, interesting field for part-time or full-time business

COMPLETE COMMUNICATIONS A comprehensive training course for men seeking careers operating and maintaining transmitting equipment in Radio-TV Broadcasting or mobile, marine, aviation communications. Prepares you for FCC Li-

**FCC LICENSE** 

Prepares you quickly for First Class License exams. Every communications station must have one or more FCC-licensed operators. Also valuable for Service Technicians. You train at home.

MOBILE COMMUNICATIONS

Training in installation and maintenance of mobile equipment and associated base stations like those used by fire and police, taxi companies, etc. Prepares you for First Class FCC License exams.

MARINE COMMUNICATIONS

Shipboard transmitting equipment, direction finders, depth indicators, radar are all covered in this course, You prepare for your First Class Radiotelephone License with Radar Endorsement.

**AVIATION COMMUNICATIONS** For men who want careers working with and around

planes. Covers direction finders, ranges, markers, loran, shoran, radar, landing systems, transmitters. Prepares you for FCC License exams.

MATH FOR ELECTRONICS

From basic arithmetic review to graphs and electronic formulas in one complete "short course" package of five carefully prepared texts. Quick, complete and low

MAIL POSTAGE-FREE CARD NOW

# CHOOSY!

# There's a Hammarlund CB unit

# **JUST RIGHT FOR YOU**

Fifty years of communications experience backs your choice. From the rugged, hard working commercial/industrial CB-Six to the CB enthusiast's favorite transceiver—the versatile CB-23. Add to this the HQ-105 TRS, designed for the CBer with a Ham ticket and/or short wave listening in mind and you can choose the Quality Hammarlund unit best suited for your needs.

**HQ-105 TRS** 

CB-23

CB-SIX





With one unit you get both Ham and CB coverage-and can listen to short wave stations all over the world. This is a quality communications receiver with a built-in 5 watt transmitter—which can easily be retuned for 10 meter use when you get your Ham ticket. \$22450 Just add an antenna and you're ready to GO! 23 channel Transmit and Receive-crystal controlled. One price buys all-crystals, squelch, noise limiter, S-Meter, plus cables for 12v. DC mobile and 117v. AC base station operation. \$**749**50

NEW

Heavy duty six-channel unit built for rugged commercial/industrial use. ± 3KC vernier tuning control peaks in off-channel signals for maximum reception. Built-in power supply furnishes 12v. DC mobile or 117v. AC for base station use. \$17950

Includes two crystals



# HAMMARLUND Manufacturing Company

A Giannini Scientific Company - 53 West 23rd Street, New York 10, N. Y.

Please send technical literature on following checked CB units

☐ HQ-105 TRS

NAME

☐ CB-23

CB-Six

CITY & STATE .....

# POPULAR ELECTRONICS



POPULAR ELECTRONICS Is Indexed in the Readers' Guide to Periodical Literature

Cover photo by Bruce Pendleton

**VOLUME 19** 

**AUGUST 1963** 

NUMBER 2

Special Citizens Band Feature	
CB Equipment Buyer's Guide	65
Transmitters and Transceivers	66
Station Accessories	80
Antennas	88
Microphones	90
Hand-Held Transceivers	92
Floatronia Construction Ducineta	
Electronic Construction Projects	
Experiment in Fiber Optics	41
The Code Bander	45
Pickup PranksFred Blechman, K6UGT	60
Lamp Tops Radio	62
Plug-In Transmitter Crystal Switch	94
Amateur and SWL	
FCC Report	_
Across the Ham Bands: Safety in the Ham Station	6 93
Short-Wave Report: The SWL QSL Bureau	99
Short-Wave Broadcast Predictions	
	102
Electronic Features and New Developments	
Electronic Features and New Developments	
	•
TV's Best Guarded Secret.  The Tube Family Tree (Part 3)	49
TV's Best Guarded Secret	49 51
TV's Best Guarded Secret	49 51 57
Electronic Features and New Developments  TV's Best Guarded Secret.  The Tube Family Tree (Part 3).  Electronic Menu Quiz.  Radio Marathon Broadcasts Truth to Cuba.  Transistorized VTVM Kit.  Transistor Topics.  Louis E. Garner, Jr.  William I. Orr  Louis E. Garner, Jr.  Louis E. Garne	49 51 57 58 63 96
TV's Best Guarded Secret	49 51 57 58 63 96
Electronic Features and New Developments  TV's Best Guarded Secret.  The Tube Family Tree (Part 3).  Electronic Menu Quiz.  Radio Marathon Broadcasts Truth to Cuba.  Transistorized VTVM Kit.  Transistor Topics.  Louis E. Garner, Jr.  William I. Orr  Louis E. Garner, Jr.  Louis E. Garne	49 51 57 58 63 96
Electronic Features and New Developments  TV's Best Guarded Secret. Lewis A. Harlow The Tube Family Tree (Part 3). Louis E. Garner, Jr.  Electronic Menu Quiz. Robert P. Balin Radio Marathon Broadcasts Truth to Cuba. William I. Orr  Transistorized VTVM Kit.  Transistor Topics. Lou Garner Sonar Sleuthing (a Carl and Jerry Adventure). John T. Frye, W9EGV  Departments	49 51 57 58 63 96 104
Electronic Features and New Developments  TV's Best Guarded Secret. Lewis A. Harlow The Tube Family Tree (Part 3)	49 51 57 58 63 96
Electronic Features and New Developments  TV's Best Guarded Secret. Lewis A. Harlow The Tube Family Tree (Part 3). Louis E. Garner, Jr.  Electronic Menu Quiz. Robert P. Balin Radio Marathon Broadcasts Truth to Cuba. William 1. Orr  Transistorized VTVM Kit.  Transistor Topics. Lou Garner Sonar Sleuthing (a Carl and Jerry Adventure). John T. Frye, W9EGV  Departments  Letter Tray.	49 51 57 58 63 96 104
Electronic Features and New Developments  TV's Best Guarded Secret. Lewis A. Harlow The Tube Family Tree (Part 3). Louis E. Garner, Jr.  Electronic Menu Quiz. Robert P. Balin Radio Marathon Broadcasts Truth to Cuba. William I. Orr  Transistorized VTVM Kit.  Transistor Topics. Lou Garner Sonar Sleuthing (a Carl and Jerry Adventure). John T. Frye, W9EGV  Departments  Letter Tray Out of Tune.	49 51 57 58 63 96 104
Electronic Features and New Developments  TV's Best Guarded Secret. Lewis A. Harlow The Tube Family Tree (Part 3). Louis E. Garner, Jr.  Electronic Menu Quiz. Robert P. Balin Radio Marathon Broadcasts Truth to Cuba. William I. Orr  Transistorized VTVM Kit.  Transistor Topics. Lou Garner Sonar Sleuthing (a Carl and Jerry Adventure). John T. Frye, W9EGV  Departments  Letter Tray  Out of Tune.  Operation "Assist"	49 51 57 58 63 96 104
Electronic Features and New Developments  TV's Best Guarded Secret. Lewis A. Harlow The Tube Family Tree (Part 3). Louis E. Garner, Jr.  Electronic Menu Quiz. Robert P. Balin Radio Marathon Broadcasts Truth to Cuba. William I. Orr  Transistorized VTVM Kit.  Transistor Topics. Lou Garner Sonar Sleuthing (a Carl and Jerry Adventure). John T. Frye, W9EGV  Departments  Letter Tray Out of Tune.  Operation "Assist"  Tips and Techniques.	49 51 57 58 63 96 104 12 16 20 26 32

Copyright © 1963 by ZIFF-DAVIS PUBLISHING COMPANY. All rights reserved.

men **17-55**  JOB OPPORTUNITIES! EXCITEMENT! MONEY!

All this

can he

Yours as a trained

# Electronics

Thousands of companies in the United States and Canada who have employed DeVry Tech men prove two most important facts: (1) Electronics is one of the biggest, fastest growing opportunity fields of our time; and (2) DeVry Tech graduates are "WANTED" MEN.

Whether DeVry Tech prepares you in spare time at home or in its modern Chicago or Toronto Laboratories, your training is designed to get you ready to meet the exacting standards of industry. You get practical training that not only helps to fit you for a job or a service shop of your own—but also gives you a foundation for a career that can be profitable the rest of your life.

You work over 300 learn-by-doing experiments at home, using DeVry Tech's exclusive Electro-Lab method. You build and KEEP valuable equipment. With another DeVry Tech exclusive, you have the benefit of training movies that you can show over and over until basic points are crystal clear. Special texts guide you every step of the way as well.

#### HOW DEVRY TECH CAN "BLUEPRINT" YOUR CAREER!

DeVry's faculty not only know how to teach Electronics, but they also understand men. They most likely know the type of problems you face. From this staff you get help, advice and understanding. It is this "human" slde of DeVry's program that has caused many of our graduates to say. "DeVry Tech not only trains you for a job, they actually help you blueprint a profitable future!"

#### NO ADVANCED EDUCATION NEEDED!

Why don't you write for FREE FACTS today? Learn how you TOO can be a member of the great fraternity of DeVry Tech graduates across the continent . . men who were properly trained, encouraged, appreciated and understood! SEND IN COUPON NOW!

#### ECTIVE EMPLOYMENT SERVICE

DeVry Tech's effective Employment Service is available to all graduates without additional cost.

#### 2 FREE BOOKLETS Send Coupon TODAY!

of North America's Foremost Electronics Training Centers"



CHICAGO . TORONTO



PACE TRAVEL



TELEVISION




**COMPUTERS** 





BROADCASTING

LET DeVRY HELF YOU PREPARE AND BLUEPRINT A SOLID CAREER IN THIS FAST-GROWING FIELD!



MAIL TODAY FOR FREE FACTS!

DeVRY TECHNICAL INSTITUTE 4141 Belmont Ave., Chicago #1, Ill., Dept. PE-8-T

Please give me your 2 FREE BOOKLETS, "Packet Guide to Real Earnings" and "Electronics in Space Travel;" also include details on how to prepare for a career in one or more branches of Electronics.

Name	PLEASE PRINT	
Street		A.pt
City	Zone	State

SUBSCRIPTION SERVICE: All subscription correspondence should be addressed to POPULAR ELECTRONICS, Circulation Department, 434 South Wabash Avenue, Chicago 5, Illinois. Please allow at least six weeks for change of assers. Include your old address as well as new—enclosing if possible an address label from a recent issue.

EDITORIAL CONTRIBUTIONS must be accompanied by return postage and will be handled with reasonable care; however, publisher assumes no responsibility for return or safety of art work, photographs or manuscripts.

POCKET O

Real

**Earnings** 

# "I READ YOU LOUD AND CLEAR"

Concord TG-093 (100 MW) Two-Way Radio Transceiver

- Exclusive built-in loading coil
   antenna allows 20% greater range
   Base station operation
- available with special AC-2 adaptor
  - Crystal controlled transmit and receive (27.065 MC)
    - Crystal change without realignment

ANTENNA TELESCOPES TO OVER FOUR FEET

- Superhet receiving circuit
   Die cast metal case
  - 9 transistors, 2 diodes



CONCORD ELECTRONICS CORPORATION

809 North Cahuenga Boulevard, Dept. 25, Los Angeles 38, Calif.
In Canada: Regal Industries Ltd., Montreal
Champagne Enterprises Ltd., Toronto

# POPULAR ELECTRONICS

World's Largest-Selling Electronics Magazine

Publisher PHILLIP T. HEFFERNAN Editor OLIVER P. FERRELL

Feature Editor W. STEVE BACON, W2CJR

Technical Editor L. JEROME STANTON, W2WHM

Art Editor JAMES A. ROTH

Associate Editor MARGARET MAGNA

Technical Illustrator ANDRE DUZANT

Amateur Radio Editor H. S. BRIER, W9EGQ CB Editor M. P. SPINELLO, 18W4689 Semiconductor Editor L. E. GARNER, JR. Short-Waye Editor H. BENNETT, W2PNA

Contributing Editor J. T. FRYE, W9EGV

Radio Propagation Editor STANLEY LEINWOLL Editorial Consultant OLIVER READ, W4TWV

Advertising Manager WILLIAM G. McROY, 2W4144
Advertising Service Manager ARDYS C. MORAN

ZIFF-DAVIS PUBLISHING COMPANY
Editarial and Executive Offices (ORegon 9-7200)
One Park Avenue, New York 16, New York

William B. Ziff, Chairman of the Board (1946-1953)
William Ziff, President

W. Bradford Briggs, Executive Vice President Hershel B. Sarbin, Vice President and General Manager

M. T. Birmingham, Jr., Vice President and Treasurer Robert P. Breeding, Circulation Director Charles Housman, Financial Vice President Stanley R. Greenfield, Vice President Phillip T. Heffernan, Vice President

Midwestern and Circulation Office (WAbash 2-4911) 434 South Wabash Avenue, Chicago 5, Illinois Midwestern Advertising Manager JAMES WEAKLEY

Western Office (CRestview 4-0265) 9025 Wilshire Boulevard, Beverly Hills, California Western Advertising Manager, WILLIAM J. RYAN, 11Q3002

Foreign Advertising Representative D. A. Goodall Ltd., Landan, England




Member Audit Bureau of Circulations



POPULAR ELECTRONICS is published monthly by Ziff-Davis Publishing Company at 434 South Wabash Avenue, Chicago 5, Illinois. August, 1963, Volume 19. Number 2. (Ziff-Davis also publishes Popular Photography. Electronics World, HiFf/Stereo Review, Popular Boating, Car and Driver, Flying, Modern Bride, Amazing, and Fantastic.) Subscription Rates: One year United States and possessions, \$4.00; Canada and Pan American Union Countries, \$4.50; all other foreign countries, \$5.00. Second Class postage paid at Chicago, Illinois, and at additional maling offices. Authorized as second class mail by the Post Office Department, Ottawa, Canada, and for payment of postage in cash.

PAYMENT MAY ALSO BE REMITTED in the following foreign currencies for a one-year subscription: Australian pounds (2/6/10): Belgian francs (260); Danish kroner (36); English pounds (1/17/6); French francs (26), Dutch guilders (19); Indian rupees (26); Italian lire (3300); Japanese yen (1750); Norwegian kroner (38); Philippine pesos (21); South African rands (3.80); Swedish kronor (28); Swiss francs (23); or West German marks (21).



That's up to you. Everyone knows education is what pays off in electronics. Keep learning and your job is a starting point—stop and it's the end of the road. Sure, going to school may be impossible. But you can continue your education and put yourself in line for a better job through a CREI Home Study Program in Electronic Engineering Technology. You're eligible if you work in electronics and have a high school education. If your knowledge of fundamentals is rusty, CREI's refresher course

ACCREDITED MEMBER OF THE NATIONAL HOME STUDY COUNCIL



will take care of that problem. Our free book gives all the facts—mail coupon or write: CREI, Dept. 1208A, 3224 Sixteenth St., N.W., Washington 10, D.C.

#### SEND FOR FREE BOOK

The Cap	bitol Radio Engineering Institute. Dept. 1208A, 3224 Sixteenth St., N. W. Washington 10, D.C.				
	Please send me FREE book de- scribing CREI Programs in Elec- tronics and Nuclear Engineering Technology. I am employed in electronics and have a high school education.				
Name	Age				
Address					
City	ZoneState				
Employed by_					
Type of Prese	Type of Present Work				
Check: Ho	me Study 🔲 Residence School 🔲 G.I. BIII PE-11				

carries a whisper ... yet cuts out background noise



#### the exciting new Hot Head

The new Hot Head is the highest output ceramic microphone available. Transmits voice sharply and clearly in the noisiest areas where other microphones fail. Average level: -48 DB, twice the output of conventional ceramic mikes. Response: 300-4000 cps. Polar Pattern. differential to 600 cps; cardioid, 600-4000 cps. Covers a host of applications; CB, Ham, Radio, Marine and Commercial. Heavy duty, DBDT push-to-talk switch can be re-wired for special applications. Has Cycolac, hi-impact, take-apart case, With nickel-plated brass hardware, 3conductor neoprene coil cord and spring hang-up clip. Model C47D Hot Head List Price \$14.00

#### **EUPHONICS C47** MICROPHONE

A new general-purpose ceramic mike, same as the C47D except for noise-cancelling feature. Polar Pattern, essentially nondirectional. Provides high level response curve for maximum intelligibility in all voice communication.

Model C47 Hot Head ALL AMERICAN

MADE

List Price

\$12.50

See your distributor



© 1963, EUPHONICS CORP.



# FCC Report

**By ROBERT E. TALL** Washington Correspondent

WITH nineteen volumes of comments on the Federal Communications Commission's proposed Citizens Band rule changes undergoing analysis by the agency's staff, there is little likelihood that the Commission will take further action on these changes until after its customary August recess. Licensing of CB equipment, which fell off sharply when the Commission first released its proposals for drastic curbs and substantial rearrangement of the regulations for the service, soared to record figures again during the spring, and by the beginning of summer was rolling along as if CB'ers had never heard of the FCC's proposed cutbacks.

More than a few CB'ers, however, became aware that the Commission was not whistling in the dark, as the late spring and summer saw dozens of them get hit with the new "small forfeiture" authority of the agency. This permits the FCC to issue a "notice of apparent liability" to radio licensees for repeated or willful violations of its rules, and then collect fines ranging from \$100 to \$500 from the licensees.

Efforts To Band Users Together. Keeping pace with the increased tempo of FCC action were several major efforts around the country to mount stepped-up campaigns to get the Congress, the Commission, the nonbroadcast radio users as a whole, and the public generally, to wake up to the fact that mobile radio, including CB, needs more sympathetic treatment at the hands of the government than it has received in the past. FCC Commissioner Robert E. Lee, for one, took the bit in his teeth at a mid-June meeting of a radio user association by stating that "Everyone concerned is interested in some action that will spread the use of nonbroadcast radio to as many people and legitimate pursuits in our country as possible." He called for a meeting of all user organization representatives to sit down together and talk over the situation.

"Radio is a tool of industry as much as the shovel, the die and the crane," Mr. Lee declared, and the government must "give prompt attention" to its needs. According to the Commissioner, the main problem seems to be that under present conditions "we are party-lining the mobile radio users to the

Always say you saw it in-POPULAR ELECTRONICS

#### Pick the course for your career...

#### **Electronics Technology**



A comprehensive program covering Automation, Communications, Computers, Industrial Controls, Television, Transistors, and preparation for a 1st Class FCC License.

#### **Electronic Communications**



Mobile Radio, Microwave and 2nd Class FCC Preparation are just a few of the topics covered in this "compact" program . . . . Carrier Telephony too, if you so desire.

#### First Class FCC License



If you want a 1st Class FCC ticket quickly, this streamlined program will do the trick and enable you to maintain and service all types of transmitting equipment.

#### **Broadcast Engineering**



Here's an excellent studio engineering program which will get you a 1st Class FCC License and teach you all about Program Transmission and Broadcast Transmitters.

# Get A Commercial FCC License ...Or Your Money Back!

A Commercial FCC License is proof of electronics skill and knowledge. Many top jobs require it . . . every employer understands its significance. In your possession, an FCC Commercial Ticket stamps you as a man who knows and understands electronics theory . . . a man who's ready for the high-paid, more challenging positions.

Cleveland Institute home study is far and away the quickest, most economical way to prepare for the FCC License examination. And that's why we can make this exclusive statement:

The training programs described above will prepare you for the FCC License specified. Should you fail to pass the FCC examination after completing the course, we will refund all tuition payments. You get an FCC License . . . or your money back!

Before you turn this page, select the program that fits your career objective. Then, mark your selection on the

# Cleveland Institute of Electronics

1776 E. 17th Street, Dept. PE-7 Cleveland 14. Ohio



Accredited Member

coupon below and mail it to us today. We'll send you... without obligation... complete details on our effective Cleveland Institute home study. Act NOW... and insure your future in electronics.

Mail Coupon TODAY For FREE Catalog

Cleveland 14, Ohio  Please send FREE Career It tion prepared to help me get a  Electronics, without further obl  CHECK AREA OF MODINTEREST—  Electronics Technology Industrial Electronics Broadcast Engineering	head in in Electronics
Your present occupation	
Name	Age

Approved for Veteran's Training under Korean GI Bill. PE-7

\_State

### FCC Report

(Continued from page 6)

extent that the radio systems are becoming nearly valueless in some services in some areas, and our growth indicators tell us that the situation is quickly worsening."

Commissioner Lee proposed that a government-industry advisory committee be formed for nonbroadcast radio, with functions similar to those of one the FCC sponsored to spur the development of UHF television, and he called for the assistance of all radio user organizations in its establishment. He suggested that a meeting be held in early fall, following preparatory work, and urged all radio organizations represented at the meeting "to be prepared to state the areas of possible scrutiny" which could lead to meaningful improvements for nonbroadcast radio.

"I would not expect that all of the problems of the land mobile radio field can be taken care of by the joint governmentindustry committee before it is dissolved." he noted. "However, I can certainly see-if the results of the committee's work are as worthwhile as I expect them to be-that the user groups would have become accustomed to working together more closely than has been the case in the past and would want to continue some form of central committee among themselves."

Henry Succeeds Minow. The nonbroadcast radio field as a whole took heart from President Kennedy's naming of Commissioner E. William Henry as chairman of the FCC following the resignation of Newton N. Minow. While Mr. Minow's two years at the helm of the Commission endeared him to the general public, even though his strong policies disturbed the broadcast station and network ranks at times, he had shown little interest in the land mobile communications field. Commissioner Henry, on the other hand, during the relatively few months he has been a member of the FCC, has stated several times that he considers the mobile radio field "one of the most important" areas faced by the Commission, and has pledged himself to work for improvements in it.

"Filing Fee" Situation At A Boil. No sooner had the FCC announced its "final" plan to charge people for filing applications for radio licenses, among other things, than work began among the various radio organizations-including those in the citizens and amateur radio fields-to have the plan scuttled either by Congress or by the courts.



MORE FEATURES—MORE RELIABILITY—MORE RANGE—MORE RUGGED—MORE OF EVERYTHING YOU WANT IN A CB TRANSCEIVER!

- 6 channels—6th crystal position on front panel.
- Receiver fixed/tune switch.
- Exclusive receiver fine tuning. Single squelch and sensitivity control Relative field strength, RF power and frequency spotting panel meter.
- 23 channel tuning.
- 3-stage AGC completely eliminates blasting and fading.
- Transistorized power supply-low power drain. Transistorized double conversion superheterodyne receiver with no adjacent channel interference.
- Transmitter provides 3 full watts output with 100% modulation.

Write for complete details


VOCALINE COMPANY OF AMERICA, INC.

80 Coulter St., Old Saybrook, Conn.

# A NEW WORLD OF OPPORTUNITY AWAITS YOU WITH N.T.S. ALL-PHASE HOME TRAINING IN ELECTRONICS



You can install and maintain electronic circuitry in missiles and rockets ... specialize in micro-waves, radar and sonar.



You can succeed in TV-Radio Communications . . . prepare for F.C.C. License, service advanced satellites for industry and defense.



You can service and repair the electronic "brains" of industry - computers, data processing, and other automation equipment.



You can become a highly-paid TV-Radio Technician, an electronics field engineer, or succeed in your own sales & service business.

#### The N.T.S. Master Course enables you to do more, earn more in **ELECTRONICS • TELEVISION • RADIO**

Yet N.T.S. Training costs no more than other courses far less complete

There's a good reason why N.T.S. Master-Training opens a wide new world of opportunity for you in Electronics, Television, Radio.

Everything you learn, from start to finish, can be applied directly to all phases of the Electronics Industry.

As a result, the N.T.S.-Trained Technician can move ahead taster, in any direction - from TV-Servicing to Radio Communications to Space-Missile Electronics and Automation for industry and defense. You can go wherever pay is highest and opportunity unlimited.

Electronic circuitry, for example, is one of science's miracles that is basic to the entire field of Electronics. It is used in satellites, computers and space capsules as well as in today's television sets and high fidelity equipment. N.T.S. shows you how to service and repair electronic circuitry for all electronic applications.

#### YOU WORK ON MANY PRACTICAL JOB PROJECTS.

You build a short-wave, long-wave superhet receiver, plus a largescreen television set from the ground up. N.T.S. training kits contain all the parts you need, at no extra cost. (See box at right.) You also receive a professional Multitester to use during training and on the job.

ONE LOW TUITION. You need training related to all phases of Electronics. Industry demands it. Only N.T.S. provides it...in ONE Master Course at ONE low tuition

#### RESIDENT TRAINING AT LOS ANGELES

If you wish to take your Electronics-TV-Radlo training in our famous Resident School in Los Angeles - the oldest and largest school of its kind in the world write for special Resident School catalog and information, or check coupon,



NATIONAL TECHNICAL SCHOOLS WORLD-WIDE TRAINING SINCE 1905

Accredited

YOU ENROLL BY MAIL AND SAVE MONEY. No salesmen means lower costs for us, lower tuition for you.

START NOW. A whole new world of opportunity awaits the man with Electronic Home Training from National Technical Schools - a recognized leader in technical training for 58 years.





#### MAIL COUPON NOW FOR FREE **BOOK AND ACTUAL LESSON!**

NO OBLIGATION. NO SALESMAN WILL CALL.

WORLD-WIDE TRAINING SINCE 1905

National Technical Schools, Dept. R2G-83 4000 S. Figueroa St., Los Angeles 37, Calif.

Please Rush FREE Electronics-TV-Radio "Opportunity" Book and Actual Lesson. No Salesman Will Call.

Address

Check if interested ONLY in Resident Training at L.A.

ligh school home study courses also offered. Check for free catalog.

# SONY CB-901 with SEPARATE MICROPHONE and SPEAKER...



# INSURES BETTER RECEPTION CLEANER TRANSMISSION

SONY quality, plus thoughtful design, are the keys to making the SONY CB-901 transceiver the finest on the market. With 9 transistors and pressionable to-talk keying, the 1-lb. unit uses a separate microphone and speaker to assure noticeably cleaner transmission. Crystal controlled and powered by 8 penlight batteries, the CB-901 has a range of up to 6 miles depending on terrain. In gray only, with batteries, earphone and carrying case. \$149.95 per pair.



Also see a demonstration of world famous SONY
Micro-TV and all transistorized radios.

SONY CORPORATION OF AMERICA 580 Fifth Avenue, New York 36, N.Y.

### **FCC Report**

(Continued from page 8)

Each CB application filed with the Commission after Jan. 1, 1964, under the FCC's announced plan, would have to be accompanied by a payment of \$8.00; amateur applications would cost \$4.00; and applications in other radio services administered by the Commission would range from \$10.00 to \$100.00—the latter for new TV broadcast stations. These figures would cover initial licenses only, with modifications in some cases costing less. The fees would be charged by the Commission at the time the applications were filed, whether the applications were eventually granted or not.

At this writing, formal petitions to the FCC for reconsideration of its action in adopting the "filing fee" plan were expected, followed by appeal to the courts if the agency refused to take such a step. Simultaneous efforts to have the appropriate Congressional committees look into the matter were also under way, and appeared to be the best possibility for stopping the Commission's program. About ten years ago the Senate Commerce Committee stopped a similar plan of the FCC when it adopted a resolution asking the Commission to hold up on the matter.



When it came time to photograph the August cover, we sent a few representative CB sets to the photography studio. Reading from the top, they are: (A) EICO 100-milliwatt Model 740; (B) Hallicrafters transistorized mobile Model CB-5; (C) Utica Model T&C II; (D) Pearce-Simpson "Companion"; (E) Sonar Model G; (F) Metrotek "Metrostar"; and (G) Regency "Range Gain." Details on all of these sets, plus scores of others, start on page 66 of this issue.

# LET'S CONSIDER YOUR FUTURE IN ELECTRONICS



ELECTRONICS THE BEST AND FAST-EST WAY TO AN INTERESTING AND PROFITABLE CAREER IN THIS FIELD

If you are within commuting distance of any of the areas below you can remain fully employed while training, as R.E.T.S. has developed a specialized training program in BASIC ELECTRONICS— TV SERVICING—INDUSTRIAL ELEC-TRONICS (AUTOMATION) where you attend practical lab classes only one evening or morning each week in addition to study of theory at home.

#### COMPLETE TRAINING ALL PHASES OF ELECTRONICS

# **ELECTRONIC SCHOOLS**

#### LOCATION OF R.E.T.S. RESIDENT TRAINING LABORATORIES

CALIFORNIA:

433-20th Street, Oakland

FLORIDA:

215 N. E. 15th Street, Miami

ILLINOIS:

Citizen's Building, 225 Main St., Peorla

INDIANA:

5719 Calumet Avenue,

Hammond 150 South Senate Street, Indianapolis 734 South Michigan Street, South Bend

MARYLAND:

107 Market Place, Baltimore

MASSACHUSETTS:

1088 Boylston Street, Boston

MICHIGAN:

1625 East Grand Boulevard, Detroit 4900 N. Saginaw Street, Flint 44 Ionia Street, Grand Rapids

NEW JERSEY: 265 Passaic Avenue, Kearny

2044 Florence Avenue, Cincinnati 894 West Broad Street, Columbus 136 N. St. Clair Street, Dayton 622 Summit Street, Toledo

PENNSYLVANIA:

214 South 69th St., Upper Darby (Philadelphia)

CANADA:

8607 St. Laurent Boulevard, Montreal, Quibec 807 Bathurst Street, Toronto, Ontario

For complete information and our booklet "NEW FUTURES IN ELECTRONICS" write—visit—or phone the R.E.T.S. laboratory nearest you or mail coupon below to International Headquarters, 1625 East Grand Boulevard, Detroit 11, Michigan.

1625 East Grand Boulevard Detrolt 11, Michigan
NAME
ADDRESS
CITY



# Letter Tray

Address correspondence for this department to: Letters Editor, POPULAR ELECTRONICS One Park Avenue, New York 16, N. Y.

#### BCB DX'ers Speak Up

■ I enjoyed reading your article on "DX'ing the Broadcast Band" (February, 1962, page 69). I have been monitoring broadcast stations since the fall of 1961, and have logged 322 stations with QSL's from KFI, Los Angeles, and KOA, Denver. My biggest accomplishment is bagging every clear-channel station in the U.S. (32 states and also Canada, Cuba, Mexico, and the controversial Radio Americas). I would like to hear from fellow BCB DX'ers in the New Jersey area and in neighboring states.

RUSSELL EDMUNDS Little Silver, N. J.

■ Of all the radio bands, I find the BCB the most interesting, and have logged 117 stations in North America and the Caribbean with my Hallicrafters

S-120 receiver. The Medium-Wave report in the March, 1963, issue was very helpful ("Short-Wave Report," page 110). How about a regular column of information submitted by BCB DX'ers as to what time local stations and clear channel stations sign off, and what stations are audible when they do? When questions such as the location of Radio Americas come up, I am sure there would be many BCB DX'ers eager to report their findings.

LEONARD GOLDBERG Brooklyn, N. Y.

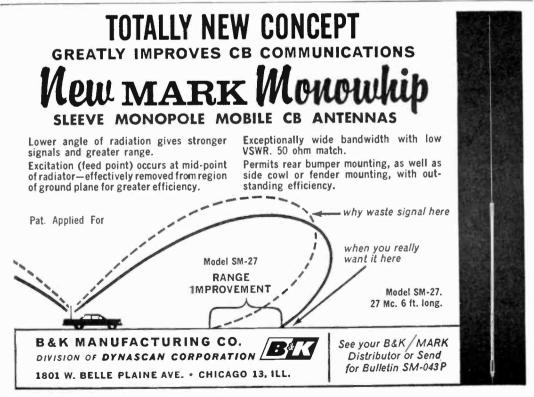
Thank you for the letters. A column for broadcast band listeners may be considered if a substantial number of readers are interested.

#### Plaudits for Projects

■ I think P.E. gives a very complete and detailed description of each of its featured projects, and



I'm sure that anything that goes into print is carefully examined. Everyone is human, and a few errors are bound to show up once in a while,



# RCA introduces a new easy way to learn electronics at home

Learn faster, remember more with this revolutionary new "learning method". And RCA Institutes, Inc. is first to bring it to you!

Forget all your old ideas about learning! The newest method, RCA "Autotext", uses the latest scientific development in the field of home training! RCA "Autotext" is a system of programmed instruction, accurately planned so that as you read a series of statements, questions, and answers, you learn almost without realizing it! It's fun to learn this new RCA way!

We'll prove it to you! .... RCA Institutes now offers you a complete Home Training Course using RCA "Autotext" called "Introduction to Electronics." In addition, you get a complete set of experiment lessons, service practice lessons, and all the kits you need. You learn electronics theory faster with less effort.

#### FREE OFFER!

We'll send you complete information on the amazing new RCA "Autotext", along with a FREE SAMPLE of a Home Training lesson to prove to you how easy it is to learn this new way. Check "Autotext", and information will be rushed to you.

#### RCA INSTITUTES, INC., Dept. PE-83

A Service of Radio Corporation of America 350 West 4th St., New York 14, N. Y. Pacific Electric Bldg., 610 S. Main St., Los Angeles 14, Calif.



The Most Trusted Name in Electronics

WIDE CHOICE OF HOME TRAINING COURSES: In addition to Introduction to Electronics, RCA Institutes offers this complete selection of Home Training Courses:

- TV Servicing
- Color TV Transistors
- Electronic Drafting
- Electronics Fundamentals\* Communications Electronics
  - FCC License Preparation
  - Mobile Communications
  - Automation Electronics
  - Computer Programming


\*Also available in Spanish

All RCA Institutes Home Training Courses are complete step by step easy-to-understand units. You get prime quality equipment in the kits furnished to you to keep and use on the job. In addition, RCA's liberal tuition plan affords you the most economical possible method of home study training. You pay for lessons only as you order them. If you should wish to interrupt your training for any reason, you do not owe one cent. Licensed by the N.Y. State Department of Education, Approved for Veterans,

CLASSROOM TRAINING AVAILABLE IN NEW YORK CITY, LOS ANGELES. AND CHERRY HILL (NEAR CAMDEN) NEW JERSEY. For information on Classroom Training see our ad on page 107

RCA Institutes, Inc. Dept. PE- 350 West 4th St., New York 14 Pacific Electric Bldg., 610 S. N Please rush me FREE illustrat	∄ain St., Los A≀ led book with	information checked
below. No obligation. No sale		Ι,
"Autotext"Home Train	iing	
Classroom Training (choice of	city)	
Name		Age
Address		
City	Zone	State
CANADIANS: Take advantage of at no additional cost. No post	age, no custor	CA Institutes Courses ns, no delay. Fill out

to: RCA Victor Ltd., 5581 Royal Mount Ave., Montreal 9. Queber.



# Kerchunk! new sound of safety

Kerchunk is the sound made by the heavy duty magnet on the back of a Sonotone CB Ceramike as it mounts firmly, securely to your car's dashboard.

securely to your car's dashboard.

Kerchunk says: "Message to base completed easily, safely."

Kerchunk means no more groping when you return your mike to its dashboard mounting bracket—no need to take your eves off the road.

Responsible for this boon to those who rely on CB or mobile communication, from car or truck, is an important Sonotone development called "Magnet Mount," A heavy duty magnet on the back of Sonotone Ceramike mobile communications Models "CM-30M" and "CM-31M" lets you place the mike almost anywhere on or around the dashboard. Further, Magnet Mount eliminates the need to drill holes for dashboard mounting brackets,

Sonotone Ceramikes have far more to recommend them than just this amazing mounting device. The quality-engineered mobile communications models, "CM-30M" and "CM-31M" provide loud and clear reception. Inherently immune to extremes of temperature and humidity, they will operate even if immersed in water. Neoprene encased transducers render them shock and impact-proof.

CERAMIKE "CM-30M" — Intelligibility unsurpassed. High sensitivity from -49 db from 60 to 7000 cps. Lightweight, shatterproof plastic case. Convenient "Push-to-Talk" button. Spring-spiraled, 4-conductor shielded cable—list \$16.50 With dashboard mounting bracket instead of Magnet Mount. Model "CM-30"—list \$14.00

CERAMIKE "CM-31M" — Budget-priced communications model in shatterproof plastic case features excellent intelligibility in 60 to 7000 cps at -49 db sensitivity. 2-conductor coil cable, no switch, list \$16.00. With dashboard mounting bracket instead of "Magnet Mount." "CM-31"—list \$13.50



# SEE SONOTONE CB CERAMIKES FEATURING MAGNET MOUNT

Sonotone® Corp. • Electronic Applications Div. • Elmsford, N.Y. Cartridges • Speakers • Tape Heads • Mikes • Electron Tubes • Batteries • Hearing Aids

### **Letter Tray**

(Continued from page 12)

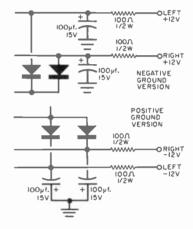
but all of the P.E. projects I have built have worked well.

Randy Ajax, WV6ZSN La Mirada, Calif.

Thanks, Randy. We'll continue to try to do the kind of job you and other P.E. readers expect.

#### Eliminating "Blinker Minder" Hash

■ Some readers have experienced difficulty with generator hash noise after construction and installation of "The Blinker Minder" (March, 1963, page 61). Some autos with worn commutators will cause a harsh, raspy note in the speaker when the



engine is running. A remedy is to add two RC filters to the device to filter out such "hash" as shown in the diagram.

Frederick J. Haines Syracuse, N. Y.

#### The Case of the Mystery Project?

■ What project do the three sentences behind the "Letter Tray" title refer to? One reads as follows: "... we changed L2 to 7 or 8 turns of #22..."

JOHN REID Winchester, Mass.


The sentences, as far as we can determine, John, are nonsense, and were composed especially for the "Letter Tray" logo. You will note that this month's column sports a new head.

#### Operation "Assist" Gets Results

■ Thank you for helping me locate a copy of the schematic and operating instructions for my Silver Vomax vacuum-tube voltmeter through the "Operation 'Assist'" column. The response was most gratifying—I had replies from POP'tronics readers from British Columbia to Florida.

Paul E. Klein River Edge, N. J.

(Continued on page 16)



## **NEW CADRE C-75 CB TRANSCEIVER**

The new Cadre C-75 1.5-watt. 2-channel transceiver is 15 times too powerful for youngsters (under 18 years of age) to operate, according to FCC regulations. Clearly, it's not a toy. It's designed for serious CBers who need 'big set' performance that can be used conveniently anywhere.

The new C-75, weighing less than 2 lbs; provides clear. reliable 2-way communications up to 5 miles and more. All solid state design creates an extremely rugged transceiver to absorb rough handling, stays on frequency. Two crystal-controlled channels spell perfect communications contact everytime. Sensitive superhet receiver (1 µv for 10 db S/N ratio) brings in signals in poor reception areas. Powerful transmitter has one watt output to the antenna. Adjustable squelch silences receiver during standby. AGC assures proper listening level. In a word, the C-75 has all the features you'd look for in a quality full size CB unit.

The C-75 has all the portable conveniences you'd want, too: operates on alkaline or mercury penlite cells (8-hour rechargeable nickel-cadmium battery available); earphone and antenna jacks; built-in retractable antenna; jack for base operation while recharging. Use the Cadre C-75 anywhere in the field, for vehicle, office, boat or plane. Use it constantly too, because its all-transistor modular circuit (11 transistors and 2 diodes) is virtually maintenance free. \$109.95. Recharger and 2 nickelcadmium batteries \$31.85.

#### FOUR CADRE 5-WATT ALL-TRANSISTOR TRANSCRIVERS



5 crystal-controlled transmit and receive positions: automatic gain control. maximum receiver sensitivity; built-in squelch and noise

limiting are just a few of the features.


CADRE 510 Features variable tuning in addition to crystal control. Power supply for 110 AC and 12 volt DC. \$209.95 CADRE 515 Has a power supply for 110 volt AC and 12 volt DC. 5 crystal-controlled channels. \$194.50

CAORE 520 For DC mobile operation and fleet use. \$187.50 CADRE 525 In portable case with built in battery power supply, recharger, AC cord, telescoping antenna. \$269.95 Ready for CB? It makes sense to go CB with Cadre. See

your Cadre distributor or write:

🔼 🗀 🥽 🔚 INDUSTRIES CORP. 🛘 COMMERCIAL PRODUCTS DIVISION 🗎 ENDICOTT, NEW YORK 🗎 AREA CODE 607, 748-3373 Canada: Tri-Tel Assoc., Ltd., 81 Sheppard Ave. West, Willowdale, Ont. Export: Morhan Exporting Corp., 458 Breadway, New York 13, N. Y.

August, 1963



#### THIS IS COLLEGE ... AT NORTHROP TECH

Take a look at the schematic on the board. Lay down your slide rule. So much for the theory; now put it to work. Watch the scope face as you adjust the sweep. All of a sudden you really understand the theory you just studied. Interesting way to learn, isn't it? Northrop Tech students think so! They call it "Action-Learning," and it's the way you earn your B.S. degree in engineering at Northrop Institute of Technology. 

Northrop Tech is truly a Space Age College. It's located in the heart of the aerospace industry, in sunny Southern California, where big things are happening! It has close relationships with America's leading technological industries for the placement of graduates. In fact, most Northrop Tech men have exciting engineering positions waiting for them the day they are graduated! The demand for engineers is increasing, too: in 1965, there will be only 32,000 engineering graduates to fill 48,000 jobs.\* If you want to get your degree in an exciting, unusual way, send in the coupon today for complete information about this unique college. Free lifetime placement service, part-time jobs, financial aid, individual counseling, NASA and FAA co-operative work-study programs, accreditation.

#### NORTHROP INSTITUTE OF TECHNOLOGY

1103 W. Arbor Vitae St., Inglewood, California A nonprofit, four-year college of engineering—accredited by Western College Association as a specialized Institution to confer the B.S. degree.



Northrop Institute of Techno Street, Inglewood, California. Tech catalog and information career in:	Please send me the Northrop
Aeronautical and Astronautical Engineering Electronic Engineering	☐ Aircraft Maintenance Engineering ☐ Airframe & Powerplant Maintenance
☐ Mechanical Engineering	☐ Jet Engine Maintenance
Name	Age
(please	e print)
Address	
City	one State
*Source: Survey by Engineering Manpowe	r Commission of Engineers Joint Council

### **Letter Tray**

(Continued from page 14)

Within a month after my request for a schematic for a Belmont Model 525 receiver appeared in "Operation 'Assist,'" I had received 14 replies with the schematic or advice on where to get it. The letters came from all over the U.S. and Canada. I would like to take this opportunity to thank all those who offered assistance.

Paul J. Montle Arlington, Mass.

#### **Electronics Correspondents Wanted**

■ I would appreciate it if you would help me find pen friends in my field of interest—radio, television, and electronics. I will reply promptly to all letters received by me. Thank you for your help.

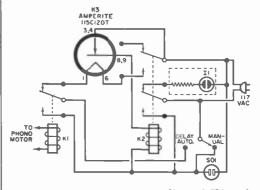
K. C. CHANDA
Electricity Department (Construction)
Damodar Valley Corporation
Anderson House, Alipore
Calcutta 27, India

# Out of Tune

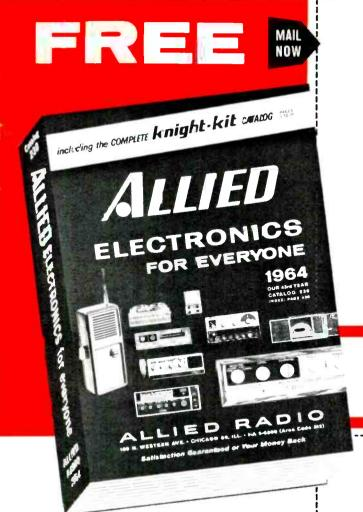


On the Beat Electronically (May, 1963, page 60). In the schematic diagram, the short bar for the negative plate of the last battery cell was left out. If you connected the negative terminal of the battery to ground, and the positive to Q2's emitter, the unit should operate properly.

Hi-Fi Shutoff (June, 1963, page 51). Substitute a s.p.d.t. toggle switch for S1 and rewire the unit as shown here. The original



circuit causes constant recycling of K2 and K3 with the switch in manual position.



Name\_
PLEASE PRINT
Address\_\_\_\_\_\_Zone

Stat

E



YOUR FREE
ALLIED
1964 CATALOG

send for your money-saving



#### **WORLD'S LARGEST ELECTRONICS CATALOG**

BIGGEST SELECTION · BIGGEST SAVINGS!

satisfaction guaranteed or your money back


NO MONEY DOWN: NOW! MORE BUYING POWER WITH YOUR ALLIED CREDIT FUND PLAN!

SEE OTHER SIDE For your FREE 1964 ALLIED Catalog, fill in card, detach and mail. (Please give other card to an interested friend.) SEND CARD TODAY



YOUR FREE
ALLIED
1964 CATALOG

Name PLEASE PRINT



Zone.

40,0

# -------

CHICAGO 80, ILLINOIS ALLIED RADIO

To

STAMP HERE PLACE

ALLIED RADIO

CHICAGO 80, ILLINOIS

To:

HERE STAMP PLACE MAIL NOW ELECTRONICE LLIED RADIO

SEND TODAY FOR YOUR

1964 CATALOG

WORLD'S LARGEST • BIGGEST SELECTION • BIGGEST SAVINGS



#### 1964 knight-kits®

Over 100 great build your own kits: Hi-Fi, Hobby, Citizens Band, Intercom, Amateur, Test Instrumentsavings up to 50%.



#### Stereo Hi-Fi

Complete selection of components and systems; latest all-transistor hi-fi; super-value Knight® hi-fi; all the famous makes-save most!



#### Citizens Band Radio

Latest 2-way radio - no exam required-complete selection of top-value CB equipment, including Walkie-Talkies.



#### Tape Recording

Largest selection of tape recorders, tape decks, preamps and accessories; quality recording tapes at biggest savings



#### FM-AM & AM Radios

Best buys in all types of compact transistor radios. including quality FM-AM portables - big money-saving selection.



#### Phonographs, Accessories

Top values in phonographs: latest Stereo portables; full selection of phono accessories.



#### **Ham Station Equipment**

Largest selection of receivers, transmitters, antennas everything in Ham station gear at substantial savings.





#### Test Instruments

Save on every type of instrument for home or professional use—all leading makes in stock.

• PA Systems & Intercoms • Big Buys in Tools & Hardware PLUS • PA Systems & Interesting - Parts, Tubes, Transistors, Books

satisfaction guaranteed or your money back

NO MONEY DOWN: Now! More Buying Power with Your Allied Credit Fund Plan!



SEND CARD TODAY FOR your 1964 Allied Catalog

AND GIVE ONE CARD TO AN INTERESTED FRIEND

# SHURE MICROPHONES

# for maximum voice punch!



Gets the message through where other mikes can't. "Shaped" frequency response cuts off below 300 cps, above 3000 cps—with specially developed "rising" characteristic from 1000 to 3000... cuts through QRM, assures top intelligibility and maximum range. Touch-to-talk switch (with built-in switch provision for instant change to VOX or normal operation). Adjustable height stand minimizes operator fatigue. Dozens of other features. Only \$25.50 net.



The low-cost hand-microphone with the "pro" features. "Shaped" response curve patterned after professional mobile and SSB amateur response curves. Virtually indestructible "Armo-Dur" case... shock-, corrosion-, and weather-proof. Long-life switch guaranteed full year. Kink-proof, peel-proof cord. "Lifetime" hang-up bracket. Only \$10.80 net.

### SHURE MICROPHONES

the CB improvement you can hear!

SEND FOR FREE SIGNAL CARD—Most popular "10" signals Shure Brothers, Inc., 222 Hartrey Ave., Evanston, Illinois

# LATEST SAMS BOOKS FOR EVERYONE IN ELECTRONICS

#### · USE THIS HANDY ORDER FORM • ABC's of Electronic Test Instruments. A complete introduction to the uses, functions, and operating principles of all the major test instruments: The Meter; VOM; VTVM; Diode, Transistor, and Battery Testers; Tube Testers; Signal Tracer; Oscilloscope; Battery Eliminator; Signal Generator, Order STE-1, only ......\$1.95 Color TV Servicing Made Easy. Helps you get into this fast-growing service field. Full explanations of color circuitry, adjustments, troubleshooting procedures, alignment, antenna requirements—takes the mystery out of color TV servicing. Order CSL-1, only ..... Broadcast Engineering Notebooks, Vol. 3. AM-FM BROADCAST MAINTENANCE. Provides a complete understanding of the operating principles, applications, and maintenance of major equipment AM-FM stations. Order BEN-3, only......\$5.95 Marine Electronics Handbook (Revised). Completely updated information on equipment ranging from radiotelephone and CB gear to sonar and radar. Includes operating procedures, regulations, and service tips. Maps show shore-based marine transmitting facilities. Order MES-2, only . . . . . \$3.95 Essentials of Vector & Phase Analysis. Explains the principles so essential to an understanding of AC circuit operation. Covers AC and Phase, Angular Measurements, Vectors, Complex Numbers, AC Network Calculations, Miscellaneous Vector Applications, Valuable reference for students, technicians, engineers. Order VEC-1, only.....\$2.95 How To Read Schematic Diagrams. Not only shows you how to read and interpret diagrams, but analyzes each component, its construction, and its circuit purpose. Order RSD-1, only.....\$1.50 Basic Electronics Series: Radio Circuits. Dynamic new approach to the explanation of the actions of all circuits, through the use of unique 4-color diagrams which show you what takes place every moment of circuit operation. Order BER-1, only . \$2.95 Previous 4 vols. Save \$1.85! Order BEL-40, only \$9.95 International Code Training System, CTG-1. \$8.95 Handbook of Electronic Tables & Formulas, HTF-2. 1.50 Modern Dictionary of Electronics, DIC-1. 6.95 ABC's of Short-Wave Listening, SWL-1. 1.95 TV Servicing Guide, SGS-1. 2.06 Radio Receiver Servicing, RS-2. 2.95 Transistor Substitution Handbook, SSH-4. 1.59 ABC's of Citizens Band Radio, ACR-1. 1.95 FREE! Ask for the Sams Booklist, describing over 200 important books. FREE Index to Photofact, world's finest circuit data on 53,000 TV & radio models. **HOWARD W. SAMS & CO., INC.** Order from any Electronic Parts Distributor or mail to Howard W. Sams & Co., Inc., Dept. H-93 4300 W. 62nd St., Indianapolis 6, Ind. Send books checked above, \$ \_enclosed. Send Photofact Index. □ Send FREE Booklist. Address \_Zone\_\_State\_ City

n minima IN CANADA: A. C. Simmonds & Sons, Ltd:, Toronto 7

### **Operation Assist**



THIS column is the forum where our experimenter readers can meet to give or get information on those ancient or oddball pieces of electronic gear, when the regular sources of such data fail. Here's how it works: Check the items below to see if you can help out a fellow reader with information on the set or gadget that's got him stumped. If you can help, write him directly and give him the information or advice he needs. On the other hand, if you need help, mail a postcard or letter to OPERATION "ASSIST." POPULAR ELECTRONICS, One Park Avenue, New York 16. N.Y. State the type of set (broadcast receiver, military surplus transmitter, etc.), the maker's name, the model name or number, the serial number, approximate date of manufacture, and any other particulars that will help other readers identify the unit. It's better to give too much information than not enough. Also, carefully print or type your name and mailing address.

Because of your overwhelming response to the OPERATION "ASSIST" idea, it is impossible to print all the appeals for information we receive. The Editors therefore must reserve the right to select the more unusual and interesting requests, and those for which normal sources of technical information have failed.

#### **Schematic Diagrams**

G.E. Model A-75 superhet, chassis No. 7-12694, 540 to 19,500 kc. (Elmer J. Seibert, 5708 W. Greenfield Ave., West Allis 14, Wis.)

Atwater Kent Model 55C, 7-tube radio, type F-4 speaker. (L. J. Potter, 660 Union, N.E., Salem, Ore.)

RCA Radiola 20, floor model; also UX-199 and UX-120 tubes needed. (Lance Lee, Hendrum, Minn.)

Philco Model 38-3 console radio. (Harry W. Bratton, 15311 E. 44th Terr., Independence, Mo.)

Beam Industries (Chicago) Mark 1 recorder; also recording head needed. (R. E. Howard, 604 S. Vernon St., Dallas 8, Texas.)

BC-312-N receiver, (part of SCR-193); also manual TM-11-850. (C. L. Beardsley, Rte. #3, Jackson, Tenn.) (part of SCR-193); also manual


Metz (German??) Type 402 EKP KW 5-tube superhet, 1600 kc. to 23 mc.; parts info also needed. (Gerald Smith, 216 Old Hope Rd., Kingston 6, Jamaica, W.I.)

McMurdo Silver Model 906 signal generator; operating instructions also needed. (Elmer S. Hummel, Box 182, Fernley, Nev.)

Stromberg Carlson (radio?), chassis No. 112022. (David Haas, 6232 Chickasaw Dr., Westminister, Calif.) Navy TBY transmitter-receiver, Type CRI-43007, and power unit type CLG-20206, made by Westinghouse, 1941; operating and maintenance data also needed. H. H. Halperin, 9712 South Merrion Ave., Chicago 17,

III.)

(Continued on page 22)









Monocall Encoder \$39.95 Monocall Encoder-Decoder \$79.95





# METROTEK has them all!

Power-packed citizens band equipment for every purse and purpose:

- DeVille the ultimate 23 or 12 crystal controlled transceiver - only ONE crystal controls BOTH transmit and receive on each channel - 100% modulation - trunk mount and remote head available.
- Starfire most performance per dollar in Metrotek line - power packed 5 watt input - 5 crystal controlled transmit and receive - superhetrodyne tunable receiver.
- 3. Metrostar a double conversion unit built in mobile power supply S meter tenable receiver 8 position crystal controlled transmit and receive.
- 4. Space Station superb modern styling in walnut cabinet for 110 volt instalation. Desk mike - S-meter - 5 transmit - 5 receive - plus tunable.
- Monocall your individual selective squich system no personal channel monitoring - dependable unique dual tone operation - can be adapted to your present unit, Patent pending.
- 6. Metrotek 66 new six meter transceiver highly sensitive double conversion 25 watt unit input minimum 13 watt output with built in mobile power supply crystal controlled or tunable functions.

#### METROTEK ELECTRONICS.

205 W. Cabarrus St. Raleigh, N. C. INC.



I	would	like	more	information on
N.	AME			
ΑI	DDRESS			
CI	TY			STATE

#### **Operation Assist**

(Continued from page 20)

Majestic Model 50 screen grid superhet, and Pfanstiel Model 10, 6-tuber ('OlA's) dating from 1920's. (V. E. Lingbloom, Elsie, Nebr.)

Crosley Showbox Model 706-60, 8-tube neutrodyne receiver. (Fred Richardson, 600 Cypress St., Susanville, Calif.)

Telecraft Model 6 six-meter converter, No. 10035. (Harry Abell, 4405 Carlyle, Tampa, 3, Fla.)

Navy surplus transmitter T-350-XM; instruction manuals or any other information also requested. (Roger White, 428 West Sale Rd., Lake Charles, La.)

Army surplus BC 624A, BC 966A. Detrola Model 938 receiver; operating and service data also needed. (Larry Spann, 359 Flint St., Mobile 19, Ala.)

Army Signal Corps receiver BC 624A, transmitter BC 625A; modification data for amateur use also needed. (Edward Rymarz, WSTVP, 5446 Chase Rd., Dearborn 2, Mich.)

Zenith Model 128T 925-E, No. G-25283. (Lyle Johnson, 1461 Norman Ave., San Jose 25, Calif.)

Hallicrafters SX-28 receiver; tips to improve performance also needed. Jackson Model 652 audio oscillator; calibration data also needed. Precision Model 9120 tube tester; data for adding European 8-pin sidelock, and noval sockets also needed. (Ramesh B. Parikh, 10 Phirozshah St., Santacruz West, Bombay 54, India)

Atwater Kent Model 447, about 1938; book also needed. (William J. Bender, 6613A Lucas St., Ft. Sill, Okla.)

Triumph Model 841 oscillograph ('scope?). (David Horn, 2400 Storey Ave., W. Midland, Texas)

Sonora electric organ, Model 200-400; service information also needed. (Wm. C. Rivers, 5411 Pembroke Ave., Baltimore 7, Md.)

E. H. Scott Labs receiver. Model SLR-M, a.c.-d.c. (G. H. Stetler, K4OIG, Box 1106, Lake Alfred, Fla.)

Philco Model 46-1203 radio-phonograph combination. (Scot Van Horn, Box 46, Delong, Ind.)

Sparton receiver, 6-tubes, BC and s.w. bands, about 1940. (A. A. Stephansky, 1069 Franklin Ave., Baden, Pa.)

Philco Model 37-630 receiver, BC and s.w., about 1940. (Mike Hintz, Rte. 1, Box 39, Grafton, Wis.)

Philco Model 40-180, radio with phono amp. Zenith Model 9-8-262, 8-tuber, motorized tuning. Hallicrafters Model EC713, 6-tubes, BC and s.w., "Echophone." (Charles T. Huth, 146 Schonhardt St., Tiffin, Ohio)

Silvertone 3-band receiver, chassis No. 101-653, about 1943. (E. E. Marz, Sr., 406 N. Schoenbeck Rd., Prospect Heights, Ill.)

Philco Model 826-62. (Larry Flagg, 404 W. 18th, Ft. Scott, Kan.)

Sparton phono oscillator and turntable, about 1939. (Mike Vanacore, 1211 26 Ave., Tampa 5, Fla.)

Triumph oscilloscope, Type CTU-60018, No. 1866; also Model 830 oscillograph wobbulator. (R. W. Walker, Rte. 1, Box 422C, Eureka, Calif.)

RCA marine receiver, Type RC 415-D1, issue 114-8T3B. (Pete Henricke, 200 Casserly Rd., Watsonville, Calif.)

Philco Model 38-8, code 121, about 1938; also need alignment data. (Al Carmenini, 52 Davis Ave., White Plains, N.Y.)

Kolster Model K-22 receiver (by Brandes), made in 1928. (Clyde Douglass, 8017 Takoma Ave., Silver Spring, Md.)

Zenith Model 1005, 10-tuber, BC and s.w. (Leland Bunch, Route 2, Wilder, Idaho)

Philco Model 37-610 receiver. (Willis Barta, Brownlee Stn., Star Route, Homestead, Ore.)

Silvertone Model 110.466-1 radio-phono-wire recorder; also need recording wire and service data. (George Weber, 1405 E. Polk, Harlingen, Texas)

(Continued on page 24)



# H Au-gain does it again...

# the new GLR II BASE STATION ANTENNA FOR CITIZENS BAND

- 8db Gain in All Directions
- Large Signal Capture Aperture
- Rugged Double Grip Mast Bracket
- Unique Static Arrestor
- Taper Swaged Seamless
   Aluminum Tubing
- Quickly and Easily Installed

#### **NEW MECHANICAL SUPERIORITY**

Structurally the CLR II is rugged. Every component part has been subjected to exhaustive and exacting lateratory and field testing to insure maximum durability.





Heavy gauge mast bracket binds the CLR II solidly to the mast. Provides two separate points of support to bottom 12" of the radiator and top 12" of the mast. Locks CLR II in erect position at all times.

#### TAPER SWAGED SEAMLESS ALUMINUM TUBING

Ness engineering design tapers tubing diameter abuptly with strategically located swagings. Decreases wind load and gives added strength to the antenna. CLR II will stand gale-force winds.

COMPARATIVE PERFORMANCE CHARTS DOCUMENT THE PERFORMANCE SUPERIORITY OF THE CLR II!

Write for yours today.

Only **\$29.95** CB Net

# HY-GAIN ANTENNA PRODUCTS CORPORATION

World's Largest Manufacturer of Communications Antennas

8452 N.E. Highway 6 Lincoln, Nebraska

#### NEW ELECTRICAL SUPERIORITY

Performance-wise the CLR II delivers an unparalleled 8db of omni-directional gain—doubles the effective radiated power of the antenna.

#### 3.4db OMNI-DIRECTIONAL GAIN

3.4db of omni-directional gain in measured field strength intensity is achieved through using maximum legal aperture (greatest possible signal capture area). By using maximum legal height for the radiator (1910'), the radiator is electrically extended to % wave length. Full ¼ wave length (9') horizontal radials provice a ground plane system. The % wave length radiator working against the ¼ wave ground plane system produces the lowest possible angle of radiation—directs a maximum amount of energy along the borizon for greatest possible range.

#### 6db CIRCUIT GAIN

6db gain in improved signal-tonoise ratio is accomplished with Hy-Gain's unique built-in static arrestor. Reduces atmospheric noises—prevents static build-up, heduction in static build-up results in gains in signal-tr-noise ratic of 6 to 20db while minimizing lightning nazard to your equipment.

#### **NEW' SOLID STATE MATCHER**

New Solid State Matcher's permanently weather protected. Recessed 52 ohm coax connector, imbedded in moisturesafe housing, insures at ainst electrical failure. SWR is less than 1.2:1.





To guide you to a successful future in

# ELECTRONICS RADIO-TV COMPUTERS ELECTRICAL ENGINEERING

This interesting pictorial booklet tells you how you can prepare for a dynamic career as an Electrical Engineer or Engineering Technician in many exciting, growing fields:

MISSILES · AVIONICS · AUTOMATION
SALES · DEVELOPMENT
ELECTRICAL POWER · ROCKETRY
RADAR · RESEARCH

Get all the facts about job opportunities, length of study, courses offered, degrees you can earn, scholarships, part-time work — as well as pictures of the Milwaukee School of Engineering's educational and recreational facilities. No obligation — it's yours free.

#### MILWAUKEE SCHOOL OF ENGINEERING

MAIL COUPON TODAY!
Milwaukee School of Engineering
Dept. PE-863, 1025 N. Milwaukee St., Milwaukee, Wis. Please send FREE "Your Career" booklet I'm interested in
☐ Electronics ☐ Radio-TV ☐ Computers ☐ Electroical Engineering ☐ Mechanical Engineering
Name Age PRINT
Address
City ZoneState  □ I'm eligible for veterans education benefits.  Discharge date MS-117

#### **Operation Assist**

(Continued from page 22)

Dumont Type 208-B oscilloscope, No. 5270, (Mariano E. Masicampo, 94752 Kaakoa Pl., Waipahu, Hawaii)

Zenith Model 108669 BC and s.w. receiver, about 1937, (L. J. Laurer, 405 Utica Rd., Utica, N.Y.)

Zenith Model 98214 BC and s.w. receiver, 8 tubes, 1935. (Geo. Livingstone, 401 S. Colorado, Plainville, Kan.)

RCA Radiola 17: also manual for BC-348-Q. (Erik J. Thoresen, K10GF, 28 Lookout Ave., Natick, Mass.)

Zenith BC and s.w. receiver, 7 tubes, serial No. T916070 (model number unknown), about 1940. (David Adcock, 2512 Humble, Midland, Texas)

Fairchild Compander kit, Model 510 (auto, sensing device). (S. S. Dowgiala, 141 Hopkins Ave., Jersey City 6, N.J.)

Howard Model 435, 7-tube communications receiver. (Barry Craps. 23 Gillis Rd., Portsmouth, Va.)

Philco Model 18-1282 (console), and Model F-15-10 (car) radios; also G.E. Model C-404B receiver. (Mike Zuhajewski, c/o Adam Zuhajewski, Paw Paw, Mich.)

Harvey Wells Model MTR 2532 marine radiotelephone, age unknown. (James Pate, 2401 Frances St., Oakland, Calif.)

RCA Radiola 18, Model AR-936. (Jim Perrin, Rte. 1, Defiance, Ohio)

Philco Model 610 receiver, (Lloyd D. Keilers, Rte. 2, Box 5, Flatonia, Texas)

Silvertone BC and s.w. to 17 mc., 8 tubes, 6K7G's, etc. (model unknown). (Carl Harriman, 8955 Beatty St., N. W., Massillon, Ohio)

Millivac Model MV 25-8 d.c. millivoltmeter. (R. C. Britton, 43 Landers Rd., E. Hartford, Conn.)

Capehart-Farnsworth Model 3001. (Lester Lamborn, Jr., Box 204, Clay Creek Rd., Avondale, Pa.)

Hudson American Model I-130-A signal generator. (Larry A. Wheelock, Crane, Ind.)

RCA AUT-15 transmitter; also conversion data. (Steve Ray, WA4DBS. Rte. 1, Box 133, Rockford. Ala.)

Atwater Kent Model 86F, BC superhet. (Wayne N. Lemcke, County Line Road, Hamlin, N.Y.)

E. H. Scott Model U-607 superhet. 23 tubes, about 1936. (C. W. Haussman, 1556 Brown St., Martinez, Calif.)

Supreme Model 570 signal generator; also manual. (J. O. Bonedeaux, 2921 Sumter Ave., S., Minneapolis 26, Minn.)

Philco Model 42-1013, radio-phono combination, 1942. (Howard L. Streit, 18603 Warrington, Detroit 26, Mich.)

Crosley Model 56, ECA 5992. (Leroy Humphries, 214 Cherry St., Bethel, Ohio

Philco Model 70 superheterodyne. (Edwin Smith, 101 Morewood Ave., Blairsville, Pa.)

Howard Communications Co. Model 435 receiver. (Donald Dresser, 927 Paulding St., Peekskill, N.Y.)

Radio City Products Co., Inc. (Models 447, 480) multitesters made in New York. (C. J. W. Smith, 725 Croton Ave., New Castle. Pa.)

Military equipment made by Westinghouse, High-freq. xmitter (CAY-52239); intermediate-freq. xmitter (CAY-52238); and rectrier and modulator (CAY-20084); all of W.W. II vintage, (West Yadkin High Electronics Club, c/o Mr. White, Hamtonville, N.C.)

Supreme Model AE volt-ohm-milliammeter. (Robert Ulschmid, 71-21 66th St., Glendale 27, N.Y.)

Duvox 1-tube a.c.-d.e. radio using 12AU6, 12AT6, 50C5, 35W1; no model or chassis no. (Alex Zeitlin, 88 Harriet St., Bridgeport, Conn.)

Triumph Chicago Model 841 oscilloscope used by the Army. (Wm. Freitag. 20023 Englehardt, St. Clair Shores, Mich.)

RCA radio marine receiver (Model AR 8503 C.R.M. 46092, No. 91949, Serial No. 11-301). Preselector (Model AR 8503, Serial 338). (H. Williamson, 3918 Imlay, Toledo 12, Ohio)

"HR" Model AMM 1 modulation monitor. (Frank Privette, Box 53, Zebulon, N.C.)

### The three biggest names in CB microphones are

# TURNER, TURNER and TURNER

(ONLY THE MODEL NUMBERS ARE DIFFERENT TO PREVENT CONFUSION)

#### THE TURNER MODEL 355C

The newest addition to the fine Turner line of top performing CB microphones. Turner's all new hand-ease switch is ideal for mobile rig mounting — comfortable to hold, convenient to operate. The 355C comes complete with hanger button and standard dash bracket for easy mounting. Equipped with an 11" retracted, five foot extended, rubberjacketed, coiled cord, wired for relay operation. Smooth response from 80 to 7000 cps. Output level: —50db.





#### ▲ THE TURNER MODEL 254C

The matched companion to the fine Turner mobile microphones. You get the same Turner quality, performance and dependability in a base-station mike. Same performance specifications as 350C, but with an on-off push-to-talk and lock switch and 7 foot cable, three conductor (one shielded), wired for relay operation.

#### THE TURNER MODEL 350C

More Turner 350C's are used as original equipment in CB than any other microphone. There are three excellent reasons: top Turner performance, quality Turner sound reproduction and rugged Turner dependability.



#### MICROPHONE COMPANY

946 17th Street NE Cedar Rapids, lowa

#### IN CANADA:

Tri-Tel Associates, Ltd. 81 Sheppard Avenue West Willowdale, Ontario

#### EXPORT:

Ad Auriema, Ing. 85 Broad Street New York 4, New York




## EMERGENCY ANTENNA INSULATORS

Here's a type of insulator that's widely available, inexpensive, easy to put up, weatherproof, and adjustable to cope with any practical voltage. In addition, such insulators make it easy to hang up an emergency or Field Day antenna quickly and without partially grounding the ends. Just cut off two suitable lengths of nylon or Dacron fish line of adequate breaking strength for the weight of the antenna, tie them onto the ends of the wire, and hang the antenna up. These synthetic lines have excellent insulating properties, and negligible moisture absorption. —Walter Peter

# EMERGENCY UNIVERSAL JOINT

Where the torque to be transmitted is small, you can improvise a universal joint quickly and easily with rubber suction cups. Use suction cups with holes in the ends so that they can be pushed over the ends of the shafts that you want to connect. Fasten the two suction faces together as shown by coating them with rubber cement, letting it dry thoroughly, and then pressing




the two suction cups tightly together. Even shafts that are badly misaligned can be coupled with these quick universal joints.

— John A. Comstock

# DRESS UP THAT SLOPPY WIRING WITH "TWIST-EMS"

Loose wires flopping around inside a chassis not only look messy, but can cause real





Tape used with modern recorders must be flawless-from one end of the reel to the other. Even the subtlest defects (microscopic edge burrs, skew, cupping or curling) will prevent intimate contact between the tape's narrow tracks and the recording head. The result: unsatisfactory performance. Soundcraft Recording Tape is flawlessly made. Your guarantee that it has met the most painstaking magnetic and physical standards is the quality control number marked on every reel. It is your complete assurance of superior tape recordings. Note to our engineering-minded friends: Mail us the tab showing the quality control number of your reel of Soundcraft Tape. We'll send you its rigid specifications. Write for free Soundcraft Literature.


#### REEVES SOUNDCRAFT

Division of Reeves Industries, Inc., Danbury, Conn. New York - Chicago - Los Angeles - Foreign Division: 25 Warren St., N.Y.C. - Canadian Reps: Vancouver - Toronto


# Now! With Tunable Receiver and 10-Channel Crystal Control!

# **MESSENGER TWO**





AT LEFT—Illuminated indicator and selector knob for crystal control. AT RIGHT—Illuminated indicator and knob for tunable channel selection.



SLIDE SWITCH for selection of either crystal o tunable receiver control.



ACCESSORY SOCKET on rear panel (above power cord receptable) for instant attachment of "Tone Alert".

High efficiency noise limiter-Excellent sensitivity! High adjacent channel rejection!

# Everything you've ever wanted in a CB transceiver!



## "TONE ALERT" SELECTIVE CALLING SYSTEM

Mutes speakers until one unit calls another—then automatically your stations receive audio note and indicatal light flashes "on", remaining lighted until call is answered. Not a kit, ready to go! Plugs into "Messenger Two", fast hook-up to other transceivers!

Sharp selectivity guards against annoying random triggering. Wide range of tones permits 37 different systems to operate on same channel without overlap. Only 1½" x 4" x 7½"—wired and tested.

Cat. No. 250-810 115 VAC and 6 VDC Cat. No. 250-811 115 VAC and 12 VDC

\$5995 NET Available now—the new version of the popular "Messenger Two"! Pick any one of 10 channels for crystal controlled "transmit" or "receive"—instantly switch to all-channel tunable "receive" with handy slide switch. Channel indicators illuminate for either "crystal" or "tunable" settings—also serve as "offon" indicators! Highly efficient circuit design makes full use of maximum legal power . . . delivers a penetrating signal that "outperforms 'em all!" Looking for maximum receiver sensitivity? This unit is hot—pulls in signals you wouldn't know were around with less sensitive equipment! New noise limiter circuit in the "Messenger Two" lets you know what QUIET really means in a CB rig! Positive acting "squelch" and automatic volume control circuits—push-to-talk microphone—crysta s for 1 channel. 5% x 7" x 11%", installs anywhere.

Cat. No. 242-162 ... 115 VAC and 6 VDC \$169 95 NET


NEW! 4-color BROCHURE. Write for your free copy today!





E. F. JUHNSON COMPANY 2401 10th AVE. S.W. • WASECA, MINNESOTA

MANUFACTURERS OF THE WORLD'S MOST WIDELY USED PERSONAL COMMUNICATIONS TRANSMITTERS



Increase your business efficiency, safety and pleasure!

#### KAAR CB RADIO



Universal power supply / Snap-in, snap-out mountings / Plug-in portability / Dust protection / Time-proven reliability.

- TR327B—Tops for CB enthusiasts.
  All 23 CB channels tuneable!
- TR327—Ideal for Industrial Use.
  Exclusive front panel loading control!
- TR327A—Best for Boating, Sports Cars.
  CB plus standard AM broadcast band!




Write for FREE Business and Citizens Comprehensive Frequency Chart.

KAAR ENGINEERING CORP. 2990 MIDDLEFIELD ROAD PALO ALTO, CALIFORNIA

### Tips

(Continued from page 26)

trouble if the equipment must withstand vibration, or must work in several positions. When dressing leads together to form cables, you can save yourself the trouble of doing a cord-lacing job, but still get many of the benefits of such a job by using the little wire-reinforced paper or plastic "Twist-Ems" sold in dime stores and supermarkets. These are meant for closing plastic bags, tying plants to garden stakes, and the like,



but will hold wire bundles just as readily. You can even color-code bundles if you wish. Be sure not to tie unshielded signal lines with other wires, and never cable the input and output leads of a stage or set together.

—Louis E. Garner, Jr.

# BATTERY CLAMP SERVES AS SELF-GRIPPING PLIERS

A large battery clamp can be a handy tool for turning TV lead-in stand-off insulators; as a bonus, it will hang onto the stand-off if you have to let go. Such a clamp can also help in turning wing-nuts and thumb-screws, and in getting those pesky caps off



bottles of coil dope and speaker cement.

And as a "third hand" for holding together two parts to be soldered, it's hard to beat.

—Jerome Cunningham

# PANEL LABEL FROM MAGAZINE COVER

Unable to find a decal for a completed construction project? You can get around this problem by cutting the name of the unit out of the article title on the magazine cover, and sticking it on the panel under a strip of cellophane tape. Use a little rubber cement on the back of the trimmed "name



1ANZ	1AX2 1B3			.87	6K6	-63	12CU5 .5
1BB3	1B3		6AU8				
IDNS				.41			
103		.79	6AW8	.90	65A7GT	.99	12CX6 .5
103	1DN5	55		66	CSM7	1.02	
11/3							
1K3							
185	1J3	.79	6BA6	.50	6SK7GT		12DL8 .1
185		.79		.61	6SL7GT	.84	
1155		.73				CE	
1174 72 6BF5 90 6T4 99 12DT7 7: 1175 65 6BF6 44 6T8 85 12DT8 7: 1172 8 82 6BG6 1.70 6U8 83 12DW8 8.8 22AF4 96 6BH8 98 6V6GT 54 12DE8 6: 3ALS 46 6BJ6 6.5 6W4 61 12ED5 6: 3AU6 54 6BJ7 .79 6W6 7:1 12EG6 6: 3AU6 54 6BJ7 .79 6W6 7:1 12EG6 6: 3BC5 63 6BK7 85 6X4 41 12EK6 6: 3BC5 63 6BK7 1.09 6X8 80 12EL6 5: 3BU8 78 6BG6 1.12 7AU7 65 12F8 6: 3BU8 78 6BG6 1.12 7AU7 65 12F8 6: 3BV6 58 6BV7 1.00 7EY6 .75 12F8 6: 3BC6 56 6BW7 70 7Y4 59 12F8 6: 3BC6 56 6BV7 1.11 8AU8 90 12FR8 .9 3CS6 58 6BC6 .55 8AW8 93 12FX8 9: 3DG4 85 6BC7 1.03 8BGS 6:0 12GG6 1.03 3DG4 85 6BC7 1.03 8BGS 6:0 12GG6 1.03 3DG6 6:0 6C4 .45 8CG7 63 12J8 8: 3DT6 54 6CB6 55 .8CM7 .70 12K5 .9 3GK5 99 6CD6 1.51 8CS7 .74 12SF7 6: 3S4 .75 6CC8 80 888 888 94 12SK7GT 9: 3V4 .63 6CL8 79 8FG7 .55 12ST7 .9 4BG7 1.01 6CM7 .69 9CL8 .79 12SQT 6: 4GM6 .60 6CR6 .60 12AB5 .60 12V6 .6 5AM8 .79 6CS6 .75 12AD6 .57 12X4 .4 5BG7 .55 6CG8 .90 12AA .60 12U7 .5 5AN8 .90 .6CS7 .69 12AD6 .57 12X4 .4 5BG7 .51 12FR .60 12V6 .5 5AN8 .79 6CS6 .57 12AD6 .57 12X4 .4 5BG7 .50 6CG8 .55 12AB6 .57 12BC .57 1		.//					
1   1   1   1   1   1   1   1   1   1	1\$5	.75	6BE6		GSQ7GT	.94	12DT5 .7
1   1   1   1   1   1   1   1   1   1	1T4	.72	SRES	.90	6T4	.99	12DT7 .
1 X2B					CTO	95	
2AF4							
3AL5							
3AL5	2AF4	.96	6BH8	.98	6V6GT	.54	12D26 .6
3AUG	2015		CRIC		GWA		12EDS
3AV6							
3BCS .63							
3BN6	3AV6	.42	6BK7	.85	6X4	.41	12EK6 .
3BN6	2805	63	6917	1.09	SYB	80	12F16
38U8 .78		7.5		7.0			
38Y6		./5					
38Z6 .56 68U8 .70 .7Y4 .69 .12FM6 .5 3C86 .58 68Z7 1.11 8AU8 .90 .12FM8 .9 3CS6 .58 68Z6 .55 8AW8 .93 .12FX8 .9 3DQ4 .85 68Z7 1.03 .98Q5 .60 .12GC6 1.0 3DK6 .80 .6C4 .45 .9CG7 .63 .12J8 .8 3DT6 .54 6.6E6 .55 .8CM7 .70 .12K5 .7 3GK5 .99 .6CD6 1.51 .8CS7 .74 .12SF7 .6 3S4 .75 .6CG8 .80 .98E8 .94 .12SF7GT .9 3Y4 .63 .6CL8 .79 .9FQ7 .56 .12SL7 .8 48Q7 1.01 .6CM7 .69 .9CL8 .79 .12SN7 .6 4CS6 .61 .6CN7 .70 .11CV7 .75 .12SQ7GT .9 4QT6 .55 .6CQ8 .92 .12A4 .60 .12V6 .6 5AM8 .79 .6CS6 .55 .12AC6 .55 .12W6 .7 5AN8 .90 .6CS7 .69 .12AD6 .57 .12X4 .4  RAD-TEL TUBE CO. NOT AFFILIATED WITH ANY OTHER MAIL ORDER TUBE COMPANY  SAQ5 .54 .6CUS .58 .12AE6 .50 .17AX4 .6 5BK7 .86 .6CV5 .70 .12AE7 .73 .18FW6 .5 5BK8 .83 .6CU6 .1.08 .12AE7 .74 .19AU4 .8 5CG8 .81 .6DE6 .51 .12AL5 .67 .18FX6 .5 5CG8 .81 .6DE6 .51 .12AL5 .67 .18FX6 .5 5CU8 .80 .6DK6 .59 .12AC6 .55 .19BG .1 5CU8 .80 .6DK6 .59 .12AC6 .55 .19BG .1 5CU8 .80 .6DK6 .59 .12AT7 .76 .22EXX .75 5SU4 .60 .6DK6 .59 .12AT7 .75 .5 5CU8 .80 .6DK6 .59 .12AT6 .50 .19AU4 .8 5CU8 .80 .6DK6 .59 .12AT6 .50 .19EA8 .7 5CU8 .80 .6DK6 .59 .12BK7 .7 5CU8 .70 .50CK7 .7 5CU8 .70 .70 .12AT7 .7 5CU8 .70 .70 .70 .70 .70 .70 .70 .70	3BU8	.78	6BQ6	1.12	7AU7	.65	12FB .
38Z6 .56 68U8 .70 .7Y4 .69 .12FM6 .5 3C86 .58 68Z7 1.11 8AU8 .90 .12FM8 .9 3CS6 .58 68Z6 .55 8AW8 .93 .12FX8 .9 3DQ4 .85 68Z7 1.03 .98Q5 .60 .12GC6 1.0 3DK6 .80 .6C4 .45 .9CG7 .63 .12J8 .8 3DT6 .54 6.6E6 .55 .8CM7 .70 .12K5 .7 3GK5 .99 .6CD6 1.51 .8CS7 .74 .12SF7 .6 3S4 .75 .6CG8 .80 .98E8 .94 .12SF7GT .9 3Y4 .63 .6CL8 .79 .9FQ7 .56 .12SL7 .8 48Q7 1.01 .6CM7 .69 .9CL8 .79 .12SN7 .6 4CS6 .61 .6CN7 .70 .11CV7 .75 .12SQ7GT .9 4QT6 .55 .6CQ8 .92 .12A4 .60 .12V6 .6 5AM8 .79 .6CS6 .55 .12AC6 .55 .12W6 .7 5AN8 .90 .6CS7 .69 .12AD6 .57 .12X4 .4  RAD-TEL TUBE CO. NOT AFFILIATED WITH ANY OTHER MAIL ORDER TUBE COMPANY  SAQ5 .54 .6CUS .58 .12AE6 .50 .17AX4 .6 5BK7 .86 .6CV5 .70 .12AE7 .73 .18FW6 .5 5BK8 .83 .6CU6 .1.08 .12AE7 .74 .19AU4 .8 5CG8 .81 .6DE6 .51 .12AL5 .67 .18FX6 .5 5CG8 .81 .6DE6 .51 .12AL5 .67 .18FX6 .5 5CU8 .80 .6DK6 .59 .12AC6 .55 .19BG .1 5CU8 .80 .6DK6 .59 .12AC6 .55 .19BG .1 5CU8 .80 .6DK6 .59 .12AT7 .76 .22EXX .75 5SU4 .60 .6DK6 .59 .12AT7 .75 .5 5CU8 .80 .6DK6 .59 .12AT6 .50 .19AU4 .8 5CU8 .80 .6DK6 .59 .12AT6 .50 .19EA8 .7 5CU8 .80 .6DK6 .59 .12BK7 .7 5CU8 .70 .50CK7 .7 5CU8 .70 .70 .12AT7 .7 5CU8 .70 .70 .70 .70 .70 .70 .70 .70	3BY6	.58	6897	1.00	7EY6	.75	12FA6 .
3086 .58 6877 1.11 8AU8 .90 12FR8 .9 30C4 .85 58BZ6 .55 8AW8 .93 12FX8 .9 30C4 .85 68Z7 1.03 .98Q5 .60 12GC6 1.0 30K6 .80 .604 .45 .80C7 .63 12J8 .8 30T6 .54 6C86 .55 .8CM7 .70 12K5 .7 3GK5 .99 .6C06 1.51 .8CS7 .74 12SF7 .6 3GK5 .99 .6C06 1.51 .8CS7 .74 12SF7 .6 3S4 .75 6CG8 .80 .8E88 .94 12SK7GT .9 4BQ7 1.01 .6CM7 .69 .9CL8 .79 12SN7 .6 4CS6 .61 .6CN7 .70 .11CV7 .75 12SQTGT .9 4UT6 .55 .6CQ8 .92 12A4 .60 12U7 .6 4GM6 .60 .6CK8 .60 .12AB5 .60 12V6 .6 5AM8 .79 .6CS8 .57 12AC6 .55 12W6 .7 5AN8 .90 .6CS7 .69 .12AB5 .60 .12V6 .6 5AM8 .79 .6CS8 .57 12AC6 .55 12W6 .7 5AN8 .90 .6CS7 .70 .12CY .75 12XG .4 4CM6 .60 .6CT .70 .70 .10CY .75 12SQTGT .9 5AN8 .90 .6CS7 .70 .12AB5 .60 .12V6 .55 .7 5AN8 .90 .6CS7 .70 .12AB5 .60 .12V6 .55 .7 5AN8 .90 .6CS7 .70 .12AB5 .60 .12V6 .55 .7 5BR8 .83 .6CU6 .108 .12AB5 .60 .12AB5 .60 .12 5BR7 .86 .6CY5 .70 .12AB7 .73 .18FW6 .4 5BR7 .86 .6CY5 .70 .12AB7 .73 .18FW6 .5 5BR8 .83 .6DA4 .68 .12AB5 .60 .19BQ4 .55 .60 .18FY6 .5 5BR8 .83 .6DA4 .68 .12AB5 .60 .9 5CU8 .84 .6DB8 .12 .12AE6 .50 .19BA4 .8 5CU8 .84 .6DB8 .12 .12AE6 .50 .19BA4 .6 5CU8 .84 .6DB8 .12 .12AE6 .50 .19BA4 .6 5CU8 .84 .6DB8 .12 .12AE6 .50 .19BA4 .5 5CU8 .84 .6DB8 .12 .12AE6 .50 .19BA4 .5 5CU8 .84 .6DB8 .12 .12AE6 .50 .19BA4 .6 5CU8 .84 .6DB8 .12 .12AE6 .50 .19BA4 .7 5CU8 .84 .6DB8 .12 .12AE6 .50 .19BA4 .7 5CU8 .85 .50 .60 .60 .80 .80 .12AB5 .50 .19BA4 .7 5CU8 .84 .6DB8 .83 .6DB4 .68 .12AB6 .50 .19BA4 .7 5CU8 .75 .75 .12BE6 .50 .30CB .1 5CU8 .85 .75 .12BE6 .50 .30CB .1 5CU8 .86 .6DB6 .50 .12BE6 .50 .30CB .1 5CU8 .86 .6DB6		-					
3086 .58 6877 1.11 8AU8 .90 12FR8 .9 30C4 .85 58BZ6 .55 8AW8 .93 12FX8 .9 30C4 .85 68Z7 1.03 .98Q5 .60 12GC6 1.0 30K6 .80 .604 .45 .80C7 .63 12J8 .8 30T6 .54 6C86 .55 .8CM7 .70 12K5 .7 3GK5 .99 .6C06 1.51 .8CS7 .74 12SF7 .6 3GK5 .99 .6C06 1.51 .8CS7 .74 12SF7 .6 3S4 .75 6CG8 .80 .8E88 .94 12SK7GT .9 4BQ7 1.01 .6CM7 .69 .9CL8 .79 12SN7 .6 4CS6 .61 .6CN7 .70 .11CV7 .75 12SQTGT .9 4UT6 .55 .6CQ8 .92 12A4 .60 12U7 .6 4GM6 .60 .6CK8 .60 .12AB5 .60 12V6 .6 5AM8 .79 .6CS8 .57 12AC6 .55 12W6 .7 5AN8 .90 .6CS7 .69 .12AB5 .60 .12V6 .6 5AM8 .79 .6CS8 .57 12AC6 .55 12W6 .7 5AN8 .90 .6CS7 .70 .12CY .75 12XG .4 4CM6 .60 .6CT .70 .70 .10CY .75 12SQTGT .9 5AN8 .90 .6CS7 .70 .12AB5 .60 .12V6 .55 .7 5AN8 .90 .6CS7 .70 .12AB5 .60 .12V6 .55 .7 5AN8 .90 .6CS7 .70 .12AB5 .60 .12V6 .55 .7 5BR8 .83 .6CU6 .108 .12AB5 .60 .12AB5 .60 .12 5BR7 .86 .6CY5 .70 .12AB7 .73 .18FW6 .4 5BR7 .86 .6CY5 .70 .12AB7 .73 .18FW6 .5 5BR8 .83 .6DA4 .68 .12AB5 .60 .19BQ4 .55 .60 .18FY6 .5 5BR8 .83 .6DA4 .68 .12AB5 .60 .9 5CU8 .84 .6DB8 .12 .12AE6 .50 .19BA4 .8 5CU8 .84 .6DB8 .12 .12AE6 .50 .19BA4 .6 5CU8 .84 .6DB8 .12 .12AE6 .50 .19BA4 .6 5CU8 .84 .6DB8 .12 .12AE6 .50 .19BA4 .5 5CU8 .84 .6DB8 .12 .12AE6 .50 .19BA4 .5 5CU8 .84 .6DB8 .12 .12AE6 .50 .19BA4 .6 5CU8 .84 .6DB8 .12 .12AE6 .50 .19BA4 .7 5CU8 .84 .6DB8 .12 .12AE6 .50 .19BA4 .7 5CU8 .85 .50 .60 .60 .80 .80 .12AB5 .50 .19BA4 .7 5CU8 .84 .6DB8 .83 .6DB4 .68 .12AB6 .50 .19BA4 .7 5CU8 .75 .75 .12BE6 .50 .30CB .1 5CU8 .85 .75 .12BE6 .50 .30CB .1 5CU8 .86 .6DB6 .50 .12BE6 .50 .30CB .1 5CU8 .86 .6DB6	2070	EC	CDITO	70	774	CO	125146
30C6							
30C4	3CB6						
30C4	3056	.58	6BZ6	.55	BAWB	,93	12FXB
3016   60   662   45   86G7   63   12J8   8   3016   54   65G8   55   86M7   70   12K5   77   3045   99   65C6   1.51   86N7   .97   12L6   .7   304   6.3   65C67   .61   86C87   .74   12SF7   .6   334   .63   65C67   .61   86C87   .74   12SF7   .6   32V4   .63   66C8   .80   8EB8   .94   12SK7GT   .8   8EG7   .74   12SF7   .6   .6   .6   .6   .79   .8   .79   .75   .							
30T6							
3GKS		1					
30K5 .99 .6C06 1.51 8CN7 .97 .12L6 .7 304 .63 .6C07 .51 8CN7 .74 .12SF7 .6 354 .75 .6CG8 .80 .8888 .94 .12SK7GT.9 3V4 .63 .6CU8 .79 .8FB8 .94 .12SK7GT.9 4BQ7 1.01 .6CM7 .70 .11CV7 .75 .12SQTGT.9 4CS6 .61 .6CM7 .70 .11CV7 .75 .12SQTGT.9 4UT6 .55 .6CQ8 .92 .12A4 .60 .12V6 .6 5AM8 .79 .6CS6 .57 .12AC6 .55 .12W6 .7 5AN8 .90 .6CS7 .69 .12AB5 .60 .12V6 .6 5AM8 .90 .6CS7 .69 .12AB6 .57 .12X4 .4  RAD-TEL TUBE CO. NOT AFFILIATED WITH ANY OTHER MAIL ORDER TUBE COMPANY  5AQ5 .54 .6CU5 .58 .12AE6 .50 .17AX4 .6 5AX8 .83 .6CU6 1.08 .12AE7 .94 .17DQ6 1.0 5BK7 .86 .6CY5 .70 .12AE7 .73 .18FW6 .4 5BQ7 1.01 .6CY7 .71 .12AF6 .67 .18FX6 .5 5CG8 .81 .6DE6 .51 .12AL5 .47 .19AU4 .8 5CU8 .83 .6DA4 .68 .12AI6 .62 .18FY6 .5 5CU8 .76 .8DG6 .52 .12AL8 .95 .19BG6 1.3 5CQ8 .84 .6DJ8 .12 .12AL5 .47 .19AU4 .8 5EU8 .80 .6DK6 .59 .12AT6 .50 .19EA .8 5EU8 .80 .6DK6 .59 .12AK6 .41 .22SCA5 .5 5U8 .84 .60 .50 .50 .50 .50 .50 .50 .50 .50 .50	3DT6	.54	6CB6		8CM7		
304 63 6CG7 .51 9CS7 .74 12SF7 6 334 .63 6CL8 .79 8EQ7 .56 12SL7 .9 3V4 .63 6CL8 .79 8EQ7 .56 12SL7 .9 4BQ7 1.01 6CM7 .69 9CL8 .79 12SN7 .6 4CS6 .61 6CN7 .70 11CV7 .75 12SQ7GT .9 4DT6 .55 6CQ8 .92 12A4 .60 12V7 .6 4DT6 .55 6CQ8 .92 12A4 .60 12V7 .6 5AM8 .79 6CS6 .57 12AG5 .55 12V6 .7 5AM8 .79 6CS6 .57 12AG5 .55 12V6 .7 5AM8 .90 6CS7 .69 12AD6 .57 12X4 .4  RAD-TEL TUBE CO. NOT AFFILIATED WITH ANY OTHER MAIL ORDER TUBE COMPANY  SAQ5 .54 6CUS .58 12AE5 .50 17AX4 .6 5AX8 .83 6CU6 1.08 12AE7 .94 17DQ6 1.0 5BK7 .86 6CV5 .70 12AE7 .73 18FW6 .4 5SBR7 .81 6CY7 .71 12AF6 .57 18FX6 .5 5GR8 .81 6DE6 .51 12AL5 .47 19AU4 .8 5CC8 .81 6DE6 .51 12AL5 .47 19AU4 .8 5CC8 .84 6CDB .57 12AE6 .50 19EA8 .7 5CQ8 .84 6CDB .57 12AE6 .50 19EA8 .7 5CQ8 .84 6CDB .57 12AE6 .50 19EA8 .7 5SCG8 .80 6DK6 .59 12AT6 .50 19EA8 .7 5SCG8 .80 6DK6 .59 12AT7 .76 .22EX6 1.4 5SCG8 .80 6DK6 .59 12AK9 .60 .50 .50 .50 .50 .50 .50 .50 .50 .50 .5			6006	1.51	BCN7	97	1216
354 .75 .6CGB .80 .8EBB .34 .12SK7GT.9 .3V4 .63 .6CLB .79 .8FQ7 .56 .12SLT .8B .48 .48 .48 .48 .48 .48 .48 .48 .48 .48				1.01			
3V4 63 6CL8 79 8FQ7 55 12SLT 8 48Q7 1.01 6CM7 .69 9CL8 .79 12SN7 .6 4CS6 .61 6CN7 .70 11CY7 .75 12SQ7GT 9 4DT6 .55 6CQ8 .92 12A4 .60 12V7 .6 4DT6 .55 6CQ8 .92 12A4 .60 12V7 .6 5AM8 .79 6CS6 .57 12AC6 .55 12V6 .7 5AN8 .90 6CS7 .69 12AD6 .57 12XG .7  FAD-TEL TUBE CO. NOT AFFILIATED WITH ANY OTHER MAIL ORDER TUBE COMPANY  SAQ5 .54 6CUS .58 12AE5 .50 17AX4 .6 5AX8 .83 6CUG 1.08 12AE7 .94 17DQG 1.0 5BK7 .86 6CV5 .70 12AE7 .73 18FW6 .4 5BR7 .86 6CV5 .70 12AE7 .73 18FW6 .5 5BR8 .83 6DA4 .68 12AF3 .73 18FW6 .5 5CU8 .81 6DE6 .61 12AL5 .47 19AU4 .8 5CUB .76 6DG6 .52 12ALB .95 19BG6 1.3 5CUB .84 6DJB 1.21 12AU5 .60 19EAB .7 5EAB .80 .6DK6 .59 12AT6 .50 19TB .8 5CUB .80 .6DK6 .59 12AT7 .76 .21EX6 .7 5TB .86 6CDT5 .70 12AU7 .60 19EAB .7 5TB .86 6CDT5 .70 12AU7 .60 19EAB .7 5TB .86 6CDT5 .70 12AU7 .70 .70 .70 .70 .70 .70 .70 .70 .70 .7							
ABRO7		.75					
ABRO7	3V4	.63	6CL8	.79	8FQ7		
4056 .61							
40T6 .55 .6C08 .92 .12A4 .60 .12V7 .6 5AM8 .79 .6CS6 .60 .12AB5 .60 .12V6 .6 5AM8 .79 .6CS6 .57 .12AC6 .55 .12W6 .7 5AN8 .90 .6CS7 .59 .12AD6 .55 .12W6 .7 5AN8 .90 .6CS7 .59 .12AD6 .55 .12W6 .7  FRAD-TEL TUBE CO. NOT AFFILIATED WITH ANY OTHER MAIL ORDER TUBE COMPANY							
AGM6	4CS6	.61	6CN7	.70	11677		
46M6 60 6CR6 .60 12AB5 60 12V6 6 5AM8 .79 6CS6 .57 12AB5 60 12W6 .7 5AN8 .90 6CS7 .59 12AB6 .57 12X4 .4  RAD-TEL TUBE CO. NOT AFFILIATED WITH ANY OTHER MAIL ORDER TUBE COMPANY	4DT6	.55	6008	.92	12A4	.60	12U7 .
SAMB	4CM6				12485	60	1276
SANB   .90   .6CS7   .69   .12AD6   .57   .12X4   .4							1270
### RAD-TEL TUBE CO. NOT AFFILIATED WITH ANY OTHER MAIL ORDER TUBE COMPANY    SADS							
SAQS	SANB	.90	6CS7	.69	12AD6	.57	12X4 .
SAQS		W-12	CHINE CO.		A COLUMN TAX	F 6 11	CELL AND
SAQS	RAL						
5AQ5         .54         _6CUS         .58         _12AEE         .50         _17AX4         .6         _5AX8         .83         _6CUG         1.08         _12AET         .94         _17DQG         1.0         _5BX7         .94         _17DQG         1.0         _12AET         .94         _17DQG         1.0         _12AET         .94         _17DQG         1.0         _18FXG         .5         _5BR8         .6CY5         .70         _12AE7         .73         _18FXG         .5         _5BR8         .80         .6DA7         .71         _12AE6         .67         _18FXG         .5         _5BR8         .80         .6DA6         .60         _12AL6         .62         _12AL6         .62         _12AL6         .62         _12AL6         .62         _12AL6         .62         _12AL6         .55         _19BG6         1.3         _12AL6         .60         _19EA8         .73         _19BG6         1.3         _12AL6         .60         _19EA8         .73         _12AT6         .50         _19EA8         .73         _12AT6         .50         _19EA8         .73         _12AT6         .50         _19EA8         .73         _12AT6         .50         _19EA8         .73         _12AU6         .51		OTH	IER MAIL	ORDE	R TUBE C	OMP/	ANY
SAT8	0.00		-	of the last	فالمستخلاط		ALC: YES
SAT8	5405	54	SCUS.	5.8	12AF6	50	170X4
SBK7							
5807         1.01         6CY7         .71         12AF6         .67         19FX6         .5           5878         .83         .6DA4         .68         12A16         .62         18FX6         .5           5CG8         .81         .6DE6         .61         12AL5         .47         .19AU4         .8           5CQ8         .84         .6DB6         .62         12AL8         .95         .19BG6         1.3           5EU8         .80         .6DK6         .59         .12AT6         .50         .19EA8         .7           5JB         .72         .6DQ6         1.10         .12AU5         .51         .23AX4         .7           5JB         .72         .6DQ6         1.10         .12AU5         .51         .23AX4         .7           5V4         .60         .6DT5         .81         .12AU7         .61         .25C5         .5           5U8         .80         .6DT6         .53         .12AV7         .82         .25C06         .5           5U4         .60         .6DT6         .53         .12AV7         .82         .25C06         .5           5U8         .84         .6DT8         .79				1,00			
SBRB   83	5BK7	.86		.70		.73	
SBRB   83	5807	1.01	6CY7	.71	12AF6	.67	18FX6 .
SCG8							
SCL8							
SCO8	5CG8	.81	6DE6	.61	12AL5	.47	19AU4 .
5CQ8         .84         .6DJ8         1.21         12AQS         60         19EA8         7.         5EA8         .5DK6         59         12AT6         50         1978         8.         5EU8         .80         .6DK6         59         12AT6         50         1978         8.         1978         8.         5EU8         .80         .6DN6         1.55         .12AT7         .76         .21EX6         1.4         .51         .25X44         .7         .25CD4         1.7         .51         .25X44         .7         .25CD5         1.5         .5U         .60         .6DT5         .81         .12AU7         .61         .25CD5         1.5         .5U         .50         .6EA8         .79         .12AW7         .82         .25CD6         1.5         .5V         .5V         .56         .6EA8         .79         .12AW7         .82         .25CD6         1.5         .5X         .82         .6EB5         .73         .12AW7         .63         .25DN6         1.4         .5X         .25CM6         1.4         .5X         .25CM6         1.5         .5X         .82         .6EB5         .73         .12AW7         1.44         .25EH5         .5         .5X         .6AB4         .46	5CL8	.76	6DG6	.62	12AL8	.95	19BG6 1.
SEAB         .80         .6DK6         .59         .12ATE         50         .19T8         .8           SEUB         .80         .6DN6         1.55         .12AT7         .76         .21EX6         1.4           516         .72         .6DQ6         1.10         .12AU7         .51         .25AX4         .7           5T8         .86         .6DT5         .81         .12AU7         .61         .25C5         .5           5UB         .84         .6DT8         .34         .12AV7         .82         .25CD6         1.5           5V6         .56         .6EAB         .94         .12AV7         .82         .25CD6         1.5           5X8         .82         .6EB5         .73         .12AX7         .63         .25DN6         1.4           5Y3         .46         .6EB8         .94         .12AY7         .44         .25EH5         .5           6AB4         .46         .6EM8         .77         .12AZ7         .66         .25M4         .6           6AC7         .96         .6EM7         .72         .12B4         .68         .25W4         .6         .25W4         .6         .25W4         .6         .25W4							
SEU8							
516							
5T8         .86         .6DT5         .81         12AUT         .61         2SC5         .5           5U8         .84         .6DT6         .53         12AV6         .41         2SC5         .5           5V6         .56         .6EAR         .79         .12AV7         .82         .2SCD6         1.5           .5X8         .82         .6EB5         .73         .12AV7         .63         .2SDN6         1.4           .5Y3         .46         .6EB8         .94         .12AY7         .1.44         .2SEH5         .5           .6AB4         .46         .6EM5         .77         .12AZ7         .86         .25L6         .5           .6AF4         1.01         .6EW8         .79         .12BA         .68         .25V4         .6           .6AF4         1.01         .6EW8         .79         .12BB6         .50         .32ET5         .5           .6AH4         .81         .6EW6         .57         .12BF6         .60         .3SL6         .6           .6AH5         .95         .6FG7         .69         .12BK5         .10         .3SZ55         .5           .6AK5         .95         .6FG7         .79	5EU8						
5T8         .86         .6DT5         .81         12AUT         .61         2SC5         .5           5U8         .84         .6DT6         .53         12AV6         .41         2SC5         .5           5V6         .56         .6EAR         .79         .12AV7         .82         .2SCD6         1.5           .5X8         .82         .6EB5         .73         .12AV7         .63         .2SDN6         1.4           .5Y3         .46         .6EB8         .94         .12AY7         .1.44         .2SEH5         .5           .6AB4         .46         .6EM5         .77         .12AZ7         .86         .25L6         .5           .6AF4         1.01         .6EW8         .79         .12BA         .68         .25V4         .6           .6AF4         1.01         .6EW8         .79         .12BB6         .50         .32ET5         .5           .6AH4         .81         .6EW6         .57         .12BF6         .60         .3SL6         .6           .6AH5         .95         .6FG7         .69         .12BK5         .10         .3SZ55         .5           .6AK5         .95         .6FG7         .79	516	.72	6006	1.10	124116	51	25AX4 .
SU4			CDYE			0.1	DECE
5U8         .84         GDT8         .94         12AV7         .82         _2SCD6         1.5           5V6         .56         .6EA8         .79         12AX4         .67         .2SCD6         1.1           5X8         .82         .6EB5         .73         12AV7         .63         .2SDN6         1.4           .5Y3         .46         .6EB8         .94         12AY7         1.44         .2SEH5         .5           .6AB4         .46         .6EM5         .77         .12AZ7         .86         .25L6         .5           .6AF4         1.01         .6EU8         .79         .12BD4         .68         .25W4         .6           .6AF3         7.0         .6EV5         .75         .12BE6         .50         .32ET5         .5           .6AH4         .81         .6EV5         .75         .12BF6         .60         .35L6         .5           .6AH6         1.10         .6EY6         .75         .12BH7         .77         .3SW4         .4           .6AK5         .95         .6FG7         .99         .12BK5         .1.00         .3SZ5         .6           .6AL5         .47         .6FV8         .79 </td <td></td> <td></td> <td></td> <td></td> <td></td> <td></td> <td></td>							
5V6         .56         .6EAB         .79         .12AX4         .67         .2SCU6         1.1           .5X8         .82         .6EBB         .79         .12AX7         .63         .25DN6         1.4           .5Y3         .46         .6EBB         .94         .12AY7         .1.44         .25L6         .5           .6AB4         .46         .6EMB         .77         .12AZ7         .86         .25L6         .5           .6AF4         1.01         .6EUS         .79         .12BB6         .50         .32ET5         .5           .6AA5         .70         .6EVS         .75         .12BE6         .50         .33C55         .5           .6AH4         .81         .6EW6         .75         .12BF6         .60         .35L6         .6           .6AK5         .95         .6FG7         .69         .12BK5         .10         .35Z5         .6           .6AL5         .47         .6FV8         .79         .12BL6         .56         .36AM3         .3           .6AM5         .53         .6GK5         .79         .12BL6         .56         .36AM3         .3           .6AM5         .53         .6GK5 <td< td=""><td></td><td></td><td></td><td>.53</td><td></td><td></td><td></td></td<>				.53			
5V6         .56         .6EAB         .79         .12AX4         .67         .2SCU6         1.1           5X8         .82         .6EBB         .79         .12AX7         .63         .25DN6         1.4           5Y3         .46         .6EBB         .94         .12AY7         .1.44         .25EB5         .5           6AB4         .46         .6EMB         .77         .12AZ7         .86         .25L6         .5           6AF4         1.01         .6EUS         .79         .12BB6         .50         .32ET5         .5           6AH4         .81         .6EW6         .75         .12BE6         .50         .33EC5         .5           6AH4         .81         .6EW6         .75         .12BH7         .77         .35V4         .4           6AH5         .95         .6FG7         .69         .12BK5         .100         .3525         .6           6AL5         .47         .6FW8         .79         .12BL6         .56         .36AM3         .3           6AAS         .60         .6GK6         .79         .12BU7         .74         .50E5         .6           6AS         .60         .6GK6         .79	5U8	.84	6DT8	.94	12AV7	.82	25CD6 1.
5X8         .82         .6EBS         .73         .12AX7         .63         .25DN6         1.4           5V3         .46         .6EBS         .94         .12AY7         1.44         .25EHS         .5           6AB4         .46         .6EMS         .77         .12AZ7         .86         .25L6         .5           6AC7         .96         .6EWS         .79         .12BG         .50         .32ETS         .5           6AG5         .70         .6EVS         .75         .12BE6         .50         .32ETS         .5           6AH4         .81         .6EW6         .57         .12BF6         .60         .35L6         .6           6AH6         1.10         .6EY6         .75         .12BH7         .77         .35W4         .4           6AL5         .47         .6FV8         .79         .12BL5         .56         .36AM3         .3           6AAD         .53         .6GK5         .61         .12BK7         .74         .50E5         .5           6AS         .53         .6GK5         .61         .12BK7         .74         .50E5         .5           6AL5         .47         .6FW8         .79	EVE	5.0	CEAR	7.0			
SY3 .46 .6EBB .94 .12AY7 1.44 .25EH5 .5. 6AB4 .46 .6EM5 .77 .12AZ7 .86 .25L6 .5. 6AC7 .96 .6EM7 .82 .12BZ .86 .25L6 .5. 6AC7 .96 .6EW5 .79 .12BC6 .50 .32ET5 .5. 6AG5 .70 .6EV5 .75 .12BE6 .53 .3SC5 .5. 6AH4 .81 .6EW6 .57 .12BE6 .53 .3SC5 .5. 6AH6 .1.10 .6EV6 .75 .12BH7 .77 .3SW4 .4. 6AC5 .95 .6FG7 .69 .12BK5 1.00 .3S25 .6. 6AC5 .47 .6FV8 .79 .12BL6 .56 .36AM3 .3. 6AM8 .78 .6GH8 .80 .12BG6 1.16 .50B5 .6. 6AC5 .53 .6GK5 .79 .12BY7 .74 .50C5 .56 6AC5 .49 .6GK6 .79 .12BY7 .75 .50EH5 .5 6AC6 .49 .6GK6 .79 .12BY7 .75 .50EH5 .5 6AC7 .49 .6GK8 .80 .12BY7 .77 .50L6 .6. 6AC7 .49 .6GK8 .50 .12BZ7 .86 .70L7 .9. 6AC8 .86 .6H6 .56 .5BZ7 .96 .70L7 .9.				773			
6AB4         .46         .6EM\$5         .77         .12AZ7         .86         .25L6         .5           6AC7         .96         .6EM7         .82         .12B4         .68         .25W4         .6           6AF4         1.01         .6EU8         .79         .12BE6         .50         .32ET5         .5           6AH4         .81         .6EW6         .75         .12BE6         .50         .3SL6         .5           .6AH6         1.10         .6EV6         .75         .12BH7         .77         .3SW4         .4           .6AK5         .95         .6FG7         .69         .12BK5         1.00         .3SZ5         .6           .6AM8         .78         .6GH8         .80         .12BG6         1.16         .50B5         .6           .6AQ5         .53         .6GK5         .61         .12BR7         .74         .50C5         .6           .6AX6         .49         .6GK6         .79         .12BV7         .76         .50EH5         .5           .6AX6         .49         .6GK6         .79         .12BV7         .77         .50L6         .6           .6AX8         .49         .6GK9         .94<	5X8	.82	PFB2	./3	12AX7	.63	25DN6 1.
6AB4         .46         .6EM\$5         .77         .12AZ7         .86         .25L6         .5           6AC\$7         .96         .6EW\$7         .82         .12B4         .68         .25W4         .6           6AF4         1.01         .6EU8         .79         .12BE6         .50         .32ET5         .5           6AH4         .81         .6EW6         .75         .12BE6         .50         .3SL6         .5           6AH6         1.10         .6EV6         .75         .12BH7         .77         .3SW4         .4           6AK5         .95         .6FG7         .99         .12BK5         1.00         .3SZ5         .6           6AL5         .47         .6FW8         .79         .12BL6         .56         .36AM3         .3           6AM8         .78         .6GH8         .80         .12BG6         1.16         .50B5         .6           6AS         .60         .6GK6         .79         .12BV7         .74         .50C5         .5           6AS         .60         .6GK6         .79         .12BV7         .76         .50E5         .5           6AS         .49         .6GK6         .79							
GAC7	5Y3	.46					25EH5
GAC7 .96 .6EM7 .82 .1284 .68 .25W4 .6. GAF4 1.01 .6EU8 .79 .128D6 .50 .32ET5 .5. GAG5 .70 .6EV5 .75 .128E6 .53 .35C5 .5. GAH4 .81 .6EW6 .57 .128F6 .60 .35L6 .6. GAH5 .10 .6EY6 .75 .128H7 .77 .35W4 .6. GAK5 .95 .6FG7 .69 .128K5 1.00 .35Z5 .6. GAK5 .95 .6FG7 .69 .128K5 1.00 .35Z5 .6. GAM5 .78 .6GH8 .80 .128G6 1.16 .50B5 .6. GAG5 .53 .6GK5 .51 .128F7 .74 .50C5 .5. GAS5 .60 .6GK6 .79 .128W7 .76 .50EH5 .5. GAT6 .49 .6GN8 .94 .128Y7 .77 .50L6 .6. GAT8 .86 .6H6 .58 .128Z7 .86 .70L7 .9. GAT8 .86 .6H6 .58 .128Z7 .86 .70L7 .9. GAU8 .85 .6JGGT .51 .122K7 .56 .117Z3 .88	GAR4	,46	6EM\$	.77	12AZ7	.86	25L6
GAF4							
GAH4 81 GEWG .57 128FG .60 35L6 .6 GAH6 1.10 .6EY6 .75 128H7 .77 .35W4 .4 SAK5 .95 .6FG7 .69 128K5 1.00 35Z5 .6 GAL5 .47 .6FV8 .79 128L6 .56 36AM3 .3 GAM8 .78 .6GH8 .80 128Q6 1.16 .5085 .6 GAA5 .53 .6GK5 .61 128R7 .74 50C5 .5 GAS5 .60 .6GK6 .79 128V7 .76 50EH5 .5 GAT6 .49 .6GN8 .94 128V7 .77 50L6 .6 GAT8 .86 .6H6 .58 128Z7 .86 .70L7 .9 GAU8 .85 .6JGGT .51 128Z7 .86 .70L7 .9							
6AH4         .81         _6EW6         .57         _12BF6         60         .35L6         .6           6AH6         1.10         _6EY6         .75         _12BH7         .77         .35W4         .6           6AK5         .95         _6FC7         .69         _12BK5         1.00         .35Z5         .6           6AAL5         .47         _6FV8         .79         _12BL6         .56         .36AM3         .3           6AAD5         .53         _6GK5         .61         _12BR7         .74         .50E5         .5           6AS5         .60         _6GK5         .79         _12BV7         .76         _50EH5         .5           6AT6         .49         _6GN8         .94         _12BV7         .77         _50L6         .6           6AUB         .86         _6H6         .58         _12BV7         .77         _50L6         .6           6AUB         .86         _6H6         .58         _12BV7         .77         _50L6         .6           6AUB         .86         _6H6         .58         _12BV7         .76         _50EH5         .5           6AUB         .85         _6J5GT         51	6AG5	.70	6EV5	.75	12BE6	.53	35C5
GAH6 1.10 .6EY6 .75 12BH7 .77 35W4 .4 .6AK5 .95 .6FG7 .69 12BK5 1.00 3525 .6 .6AL5 .47 .6FV8 .79 12BL6 .56 .36AM3 .78 .6AM8 .78 .6GH8 .80 12BQ6 1.16 50B5 .6 .6AQ5 .53 .6GK5 .61 12BR7 .74 50C5 .5 .6AS5 .60 .6GK6 .79 12BV7 .76 50EH5 .5 .6AT6 .49 .6GN8 .94 12BY7 .77 50L6 .6 .6AT8 .86 .6H6 .58 12BZ7 .66 .70L7 .9 .6AU8 .85 .6JSGT .51 12BZ7 .65 .70L7 .9			SEWE				
GAK5 .95 .6FG7 .69 .128K5 1.00 3525 .6 GAL5 .47 .6FV8 .79 .128L6 .56 .36AM3 .3 GAM8 .78 .6GH8 .80 .128L6 1.16 .50B5 .6 GAQ5 .53 .6GK5 .51 .128R7 .74 .50C5 .5 GAS5 .60 .6GK6 .79 .128V7 .76 .50EH5 .5 GAT6 .49 .6GN8 .94 .128Y7 .77 .50L6 .6 GAT8 .86 .6H6 .58 .128Z7 .86 .70L7 .9 GAU8 .85 .6JSGT .51 .12CN5 .56 .11723 .8							
6AL5 476FV8 .7912BL6 .56 .36AM3 .3 6AM8 .78 .6GH8 .80 .12BQ6 1.16 .50B5 .6 6AQS .53 .6GK5 .61 .12BR7 .74 .50C5 .5 6AS5 .60 .6GK6 .79 .12BV7 .76 .50EH5 .5 6AT6 .49 .6GN8 .94 .12BV7 .77 .50L6 .6 6AT8 .86 .6H6 .58 .12BZ7 .86 .70L7 .9 6AU8 .85 .6JSGT .51 .12CN5 .56 .11723 .8							
GAL5 .47GFV8 .79 .128L6 .56 .36AM3 .3 GAMB .78 .6GH8 .80 .128D6 1.16 .5085 .6 GAQS .53 .6GK5 .61 .128R7 .74 .50C5 .5 GAS5 .60 .6GK6 .79 .128V7 .76 .50EH5 .5 GAT6 .49 .6GN8 .94 .128V7 .77 .50L6 .6 GAT8 .86 .6H6 .58 .128Z7 .86 .70L7 .9 GAU8 .85 .6JSGT .51 .12CN5 .56 .11723 .8		.95			12BK5		3525 .
GAM8 .78			- GEVR	.79	12BL6		
GAQS .53	6AK5						
GASS .60	6AK5	7.5					
GASS .60 GGK6 .79 128V7 .76 50EH5 .5 GAT6 .49 .6GN8 .94 128V7 .77 50L6 .6 GAT8 .86 _GH6 .58 128Z7 .86 _70L7 .9 GAU4 .85 _GISGT .51 12CN5 .56 11723 .8	6AK5 6AL5 6AM8	1. 4		61	12887	.74	
GAT6 .49 .6GN8 .94 .12BY7 .77 .50L6 .6 GAT8 .86 .6H6 .58 .12BZ7 .86 .70L7 .9 GAU4 .85 .6JSGT .51 .12CN5 .56 .11723 .8	6AK5 6AL5 6AM8 6AQ5	1. 4					
GATB	6AK5 6AL5 6AM8 6AQ5	.53			12BV7		
6AU4	6AK5 6AL5 6AM8 6AQ5 6AS5	.53	6GK6	.79	12BV7	.76	
6AU4	6AK5 6AL5 6AM8 6AQ5 6AS5	.53 .60 .49	6GK6	.79 .94	12BV7	.76 .77	
6AU6 .526J6 .7112CR6 .67807 .7	GAK5 GAL5 GAM8 GAQ5 GAS5 GAT6	.53 .60 .49	6GK6	.79 .94	12BV7 12BY7 12BZ7	.76 .77	
00010. 070111. 010120, 00711	GAK5 GAL5 GAM8 GAQ5 GAS5 GAT6	.53 .60 .49	6GK6 6GN8 6H6	.79 .94 .58	12BV7 12BY7 12BZ7	.76 .77 .86	70L7 .
	GAK5 GAL5 GAM8 GAQ5 GAS5 GAT6 GAT8	.53 .60 .49 .86	6GK6 6H6 6J5GT	.79 .94 .58	12BV7 12BY7 12BZ7 12CN5	.76 .77 .86	70L7 . 117Z3
ODDED FORM A MAIL TODAY	6AK5 6AL5 6AM8 6AQ5 6AS5	.53	6GK6	.79	12BV7	.76	2 102
	6AK5 6AL5 6AM8 6AQ5 6AS5 6AT6 6AT8	.53 .60 .49 .86 .85	616 66 K6 66 K6 615 GT	.79 .94 .58 .51	12BV7 12BY7 12BZ7 12CN5 12CR6	.76 .77 .86 .56	70L7 117Z3 807 .
	6AK5 6AL5 6AM8 6AQ5 6AS5 6AT6 6AT8	.53 .60 .49 .86 .85	616 66 K6 66 K6 615 GT	.79 .94 .58	12BV7 12BY7 12BZ7 12CN5 12CR6	.76 .77 .86 .56	70L7 117Z3 807 .
DAD TEL Tubo Co. Total	GAK5 GAM8 GAQ5 GAS5 GAS6 GAT6 GAT8 GAU4	.53 .60 .49 .86 .85	GGK6 GGN8 GH6 GJ5GT GJ6  OROER F	.79 .94 .58 .51	12BV7 12BY7 12BZ7 12CN5 12CR6 MAIL T	.76 .77 .86 .56 .67	70L7 117Z3 807 .
	GAK5 GAM8 GAQ5 GAS5 GAS6 GAT6 GAT8 GAU4	.53 .60 .49 .86 .85	GGK6 GGN8 GH6 GJ5GT GJ6  OROER F	.79 .94 .58 .51	12BV7 12BY7 12BZ7 12CN5 12CR6 MAIL T	.76 .77 .86 .56 .67	70L7 117Z3 807 .
RAO-TEL Tube Co. Total Tubes \$	6AK5 6AL5 6AM8 6AQ5 6AS5 6AT6 6AT8 6AU4 6AU6	.53 .60 .49 .86 .85 .52	GGK6 GGN8 GH6 GJ5GT GJ6  OROER F	.79 .94 .58 .51	12BV7 12BY7 12BZ7 12CN5 12CR6	.76 .77 .86 .56 .67	70L7 117Z3 807 .
RAO-TEL Tube Co. Total Tubes S	6AK5 6AL5 6AM8 6AQ5 6AS5 6AT6 6AT8 6AU4 6AU6	.53 .60 .49 .86 .85 .52	GGK6 GGN8 GH6 GJ5GT GJ6  OROER F	.79 .94 .58 .51	12BV7 12BY7 12BZ7 12CN5 12CR6 MAIL TO Total Tube:	.76 .77 .86 .56 .67	70L7 117Z3 807 .
RAO-TEL Tube Co.         Total Tubes State           Dept. PE-8         Total Part(s)	GAK5 GAM5 GAM5 GAM5 GAQ5 GAS5 GAT6 GAT8 GAU4 GAU4	.53 .60 .49 .86 .85 .52 EL Tul	GGK6 GGN8 GH6 GJ5GT GJ6 ORDER F	.79 .94 .58 .51	12BV7 12BY7 12BZ7 12CN5 12CR6 MAIL T Total Tuber Total Part (	.76 .77 .86 .56 .67 DOAY	70L7 117Z3 807 .
RAO-TEL Tube Co.         Total Tubes State           Dept. PE-8         Total Part(s)	GAK5 GAM5 GAM5 GAM5 GAQ5 GAS5 GAT6 GAT8 GAU4 GAU4	.53 .60 .49 .86 .85 .52 EL Tul	GGK6 GGN8 GH6 GJ5GT GJ6 ORDER F	.79 .94 .58 .51	12BV7 12BY7 12BZ7 12CN5 12CR6 MAIL T Total Tuber Total Part (	.76 .77 .86 .56 .67 DOAY	70L7 117Z3 807 .
RAO-TEL Tube Co.         Total Tubes           Dept. PE-8         Total Tubes           55 Chambers Street         Postage	GAKS GALS GAMB GAQS GASS GATS GATB GAU4 GAU6  RAO-T Dept. F	.53 .60 .49 .86 .85 .52 EL Tul	GGK6 GGN8 GH6 GJ5GT GJ6 ORDER F6 be Co.	.79 .94 .58 .51	12BV7 12BY7 12BY7 12CN5 12CR6  MAIL Total Tubes Total Part( Posta	.76 .77 .86 .56 .67 OOAY	70L7 117Z3 807 .
RAO-TEL Tube Co.         Total Tubes           Dept. PE-8         Total Tubes           55 Chambers Street         Postage           Newark 5, New Jersey         Grand	GAKS GALS GAMB GAQS GASS GATS GATB GAU4 GAU6  RAO-T Dept. F	.53 .60 .49 .86 .85 .52 EL Tul	GGK6 GGN8 GH6 GJ5GT GJ6 ORDER F6 be Co.	.79 .94 .58 .51	12BV7 12BV7 12BZ7 12CN5 12CR6 MAIL Ti Total Tubes Total Part( Posta	.76 .77 .86 .56 .67 DOAY	70L7 117Z3 807 .
RAO-TEL Tube Co.         Total Tubes           Dept. PE-8         Total Part(s)           55 Chambers Street         Postage           Newark 5, New Jersey         Grand Total S.	GAKS GALS GAMB GAQS GASS GAT6 GAT8 GAU4 GAU6  RAO-T Dept. F 55 Cha	.53 .60 .49 .86 .85 .52 EL TU	GGK6 GGN8 GH6 GISGT GJ6 ORDER F6 be Co.  S Street ew Jersey	.79 .94 .58 .51	12BV7 12BY7 12BZ7 12CN5 12CR6 MAIL Ti Total Tubes Total Part( Postal Grand	.76 .77 .86 .56 .67 OOAY	70L7 117Z3. 807
RAO-TEL Tube Co. Total Tubes S	GAKS GALS GAMB GAQS GASS GAT6 GAT8 GAU4 GAU6  RAO-T Dept. F 55 Cha	.53 .60 .49 .86 .85 .52 EL TU	GGK6 GGN8 GH6 GISGT GJ6 ORDER F6 be Co.  S Street ew Jersey	.79 .94 .58 .51	12BV7 12BY7 12BZ7 12CN5 12CR6 MAIL Ti Total Tubes Total Part( Postal Grand	.76 .77 .86 .56 .67 OOAY	70L7 117Z3. 807
Total   Tubes   Total   Tubes   Total   Tubes   Total   Tubes   Total   Part(s)   S   Total   Part(s)   S   Total   Tubes   Total   Total   Total   Total   S   Total   Total   S   Tota	GAKS GALS GAMB GASS GATG GATB GAU4 GAUG  RAO-T Dept. F 55 Cha Newari	.53 .60 .49 .86 .85 .52 EL Tul PE-8 ambers k 5, No	GGK6 GGN8 GH6 GJSGT GJS ORDER F be Co.  s Street ew Jersey	.79 .94 .58 .51 .71	128V7 128Y7 128Z7 12CN5 12CN5 12CN5 Total Tubes Total Part( Posta Grann Total Pleas	.76 .77 .86 .56 .67 DOAY s \$. s) \$. ge \$. d	70L7 117Z3. 807
Total	GAKS GALS GAMB GASS GATG GATB GAU4 GAUG  RAO-T Dept. F 55 Cha Newari	.53 .60 .49 .86 .85 .52 EL Tul PE-8 ambers k 5, No	GGK6 GGN8 GH6 GJ5GT GJ6 ORDER F6 be Co.  S Street ew Jersey S Book(s) Be	.79 .94 .58 .51 .71 ORM	128V7 128Y7 128Z7 12CN5 12CR6 MAIL Ti Total Tube: Total Part( Posta Grant Total Pleas	.76 .77 .86 .56 .67 DOAY s \$ s) \$ se se rus	70L7 117Z3. 80 7

EACH TUBE ATTRACTIVELY BOXED & BRANDED RAD-TEL

Qty. Type

Price

Qty. Type

Price

Price

Qty. Type

Price

Qty. Type

• FREE! Send For New Tube & Parts Catalog • Send For Trouble Shooting Guide
Be your own TELEVISION REPAIRMAN
The Original NOW YOU CAN
FIX YOUR OWN TV SET BOOK
You can fix your own TV if you have TV Fixit  Book because 80% of troubles are caused
by tubes. This book explains, illustrates trouble and what tubes cause this trouble. Pinpoints in
over 3000 layouts by model number, position and type tube causing trouble.
No. 170
For the selection
CHEATER CURD set while panel is off.
6 ft., No. 154 29 € ea. Lots of 3 – 25 € ea.
RAD-TEL TUBE CO. TV, RADIO
Dept. PE-8 55 CHAMBERS STREET, NEWARK 5, NEW JERSEY
TERMS: 25% deposit must accompany all orders, balance C.O.D. Orders under \$5 add \$1 handling choage plus postage. Orders over \$5 plus postage. Approx. 8 tube per 1 lb. Subject to prior sale. No C.O.D.'s outside continental U.S.A.





"Velvet-smooth" tunable receiver.

RECEIVER AND RAZOR SHARP SELECTIVITY

- "Q" multiplier at 455 KC IF input for razor-sharp selectivity with separate "peak" and "null" controls.
- Spotting/Public Address/Modulation control switch on front panel.
- Silicon diode power supply for improved regulation.
- Quality engineered 20 tube performance including 5 Nuvistors and 7 diodes.
- .1 μν for 6 db S/N sensitivity.
   \$269<sup>50</sup>

WRITE FOR "SPEC" SHEET.



LABORATORIES, INC.

388 GETTY AVENUE, CLIFTON, N. J.

### Tips

(Continued from page 28)

plate" and put it in position first; after it has dried, cover it with the tape. As a final touch, you can cover the tape edges with a thin coat of clear fingernail polish.

-P. C. Walton

# CHANGING PANEL DECALS WITHOUT TEARS

Ever wish you could change some of those decals you put on the panels of your homebrewed electronic masterpieces? It happens to all of us when we modify a unit, or think of a better name. If this is your problem,

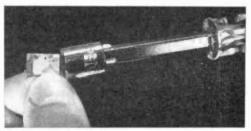


place a strip of fresh cellophane tape over the decal and stick it down well, leaving one end free. Then remove the old decal by pulling the tape directly out and away from the panel. It may take two or three pieces of tape to remove stubborn old decals completely.

—Stanley E. Bammel

## EMERGENCY OR SPECIAL SCREWDRIVERS

If you carry a screwdriver to fit every width and length of screw-slot you encounter, you'll find that they can crowd other items out of the tool box. Here's a way to obtain those special sizes you need without having them bulge over the sides of your tool kit. Cut some short driver blades from 16.



steel and grind the opposite edges parallel so that each blade is a snug push-fit in one of your hex-nut drivers. Then grind the end to leave  $\frac{1}{8}$ " to  $\frac{3}{16}$ " projecting. Finally, grind the tip to the thickness you need for those special narrow or broad screw-slots.

—Ken Murray

one way or the other, you gain the most with antenna specialists'

"Match-Maker"

Vertical/Horizontal Beam Antenna

Now you can instantly match up your base antenna to work mobile and vertical bases or horizontal base beams by simply switching from vertical to horizontal polarization through separate coax feeders. The dual-direction versatility of the "Match-Maker" will give you a powerful 7 db. vertical forward gain. Switch to the horizontal beam and you get a 6 db. forward gain. Either way, you get a 15 db. front to back ratio.

Everything about the "Match-Maker" is rugged. Sturdy, heat-treated aluminum boom and elements plus oversize clamps to hold elements firmly in place give it the structural strength to withstand 100 mph winds. Only 12½' high with a boom length of 10', it weighs an easy-to-handle 24 lbs. If you're interested in VSWR, it's 1.5:1 or less, either horizontally or vertically. 50 ohms, gamma matched. All components are color-coded for simple, fast, accurate assembly.

the antenna specialists co.

Antenna Division,

12435 Euclid Ave., Cleveland 6, Ohio Manufacturers of Antenna Specialists

Manufacturers of Antenna Specialists brand base and mobile antennas for ameteur, professional and CB. Custom design broadcast and professional installations.

Holy smokes! we almost forgot the ZEUS!

The portable power generator with only one moving part. Alternator principle. 1000, 1250, 3000 watt models. Write for complete information.






A) UTICA'S DUO-BAND FM RECEIVER for low (30-50 Mc's) band and high (152-174 Mc's) band monitoring of police, fire and business mobile telephone frequencies. Xtal controlled positions for high and low bands, illuminated tuneable slide rule dial, dual conversion superhet receiver, squelch, tuned RF stage, xtal controlled 2nd oscillator and is temperature compensated for drift control.

110 V. AC only.....

Durable Chrome Steel Cabinet......\$164.95 Accessory Speaker, Chrome Steel Cabinet...... \$ 12.95



B) For the ultimate in CB performance the T&C II features dual conversion 6 channel xtal controlled superhet transceiver with tunable receiver. S meter and signal strength output indicator, external xtal socket, auxiliary speaker terminal and universal power supply in Deluxe Chrome Cabinet.....

C) The ruggedly handsome MC-27 is a dual conversion 6 channel xtal controlled superhet transceiver with superior squelch circuit, automatic volume control and universal power supply in a Deluxe Chrome Cabinet. \$179.50

FREE	LITERATURE
Please send free informa	
Name	***************************************
Address	*************
   City	State
UTICA COM 2917 W. IRVING PARK RD.,	MUNICATIONS CORP.

# New **Products**

#### PORTABLE ANTENNA SYSTEM

Vacationing hams and CB'ers now have a solution to the antenna problem thanks to "The Vacationer," a portable antenna recently introduced by D P Z Corporation.



The antenna operates on six different bands-2, 6, 11. 10, 15, and 20 meters-by virtue of a shorting bar for 2 and 6 meters. and small interchangeable coils for the other bands. Rated at 175 watts PEP and 100 watts for AM, the antenna extends to 60 inches. Included in the package are 10 feet of RG-58A/U transmission line,

heavy-duty plastic base, coils and shorting bar, 15 feet of counterpoise with alligator clip, and a special aluminum window mount. A low SWR is claimed on all frequencies. Price, \$22.50. (D P Z Corporation, 30 Broad St., New York 4, N.Y.)

#### COMPACT SCREWDRIVER KIT

A compact, convertible all-screwdriver tool kit is currently being offered by Xcelite.

The PS88 set includes five slot-tip screwdrivers (342" through 1/4"), three Phillips screwdrivers (#0, #1, and #2), and a special hollow "torque ampli-



fier" handle. The tools are housed in a plastic pocket case. (Xcelite Inc., Orchard Park, N.Y.)

(Continued on page 34)

# How can you be sure the speaker you own is really well-made?



# **Build it yourself!**

(with the new KS-2 StrataKit)

NOT CONTENT with developing the world's first true slim-line speaker system in kit form (the KS-1), Fisher now presents the KS-2, the newest, most advanced 3-way slim-line speaker system available in any form at anywhere near the price.

By simply installing the drivers, connecting the crossover network and completing the preassembled cabinet, you'll be well on your way

to hearing why.

The KS-2 features a 12" free piston woofer with a half-roll cotton surround, massive 6 lb. magnet structure, and a free-air resonance of 25 cycles. The 5" mid-range has a butyl-coated surround and is sealed off in back to avoid interaction with the woofer and tweeter. The 3" cone-type tweeter is a hemispherical dome bonded directly to a 1" voice coil with a big 2 lb. magnet structure. Highs are silky smooth and widely dispersed.

The full 3-way inductance-capacitance network crosses over at 1200 and 2800 cycles and has a continuously variable tweeter level con-

trol to compensate for room acoustics and variations in pickup characteristics.

Measuring 20" wide x 25" high and only 6½" deep, the completely sealed, fiberglass-packed cabinet weighs 35 lbs. when assembled

Response of the KS-2 is 35 cycles to well beyond audibility. It requires as little as 10 watts of power and will handle up to 60 watts. Price, in unfinished sanded birch. \$89.50\*.

The Fisher

IN UNFINISHED WALNUT, \$94.50, FACTORY ASSEMBLED, IN SANDED AND FINISHED BIRCH, \$114.50; IN DILED WALNUT, \$119.50. PRICES SLIGHTLY HIGHER IN THE FAR WIST, EXPORT, FISHER RADIO INTERNATIONAL, INC., LONG ISLAND CITY 1, N.Y. CANADA: FRI TE\_ASSICIATES, L'O., WILLOWDALE, ONT.





COLUMBIA PRODUCTS COMPANY SHAKESPEARE CO. SUBSIDIARY, COLUMBIA, S. C.

#### **New Products**

(Continued from page 32)

#### GENERAL-PURPOSE OSCILLOSCOPE

Kit builders who would like to put an oscilloscope together will be interested in EICO's general-purpose 3" unit, the Model 430. Vertical frequency response is flat




from 2 cps to 500 kc., and horizontal response from 2 cps to 300 kc. Vertical sensitivity is 25 millivolts per centimeter, and the horizontal sensitivity is .25 volt r.m.s. per centimeter. Synchronization is fully automatic on all ranges from 10 cps to 100 kc. Special features of the lightweight unit (11 pounds) include

easy, direct connection to the vertical deflection plates (for modulation monitoring, for example) by simply plugging test leads into rear jacks and switching from "Amplifier" to "Direct Plates," and a regulated power supply for stable, drift-free operation. Price, \$65.95 (kit); \$99.95 (wired). (EICO Electronic Instrument Co. Inc., 33-00 Northern Blvd., L.I. City 1. N.Y.)

#### POLE-MOUNTED SPEAKER ENCLOSURE

A unique solution to the problem of "where to put the speaker" has been incorporated

in the pole-mounted "Stereo Master" enclosure currently being manufactured by Wald, Inc. Internal capacity of the 101/4" x 11" x 40" speaker enclosure is about 4620 cubic inches: acoustic lining is employed to prevent bass reverberation. Speaker hardware includes a Jensen 8" extended range woofer. 31/2" tweeter. and precision cross-



over network. The spring-loaded top section of the pole keeps the enclosure, which is finished on all four sides, in place. Price, \$66.90. (Wald, Inc., 119 Prospect Ave., Burbank, Calif.)


# FEATURE FOR FEATURE — DOLLAR FOR DOLLAR YOUR BEST BUY IN CB RADIO

# THE NEW RCA **Mark VIII**

27-Mc CITIZENS BAND 2-WAY RADIDPHONE

CONVENIENT ACCESS TO CRYSTALS FOR QUICK CHANGING.

UP TO 9 FIXED, CRYSTAL-CONTROLLED TRANSMIT-AND-RECEIVE CHANNELS. PLUS ALL-CHANNEL TUNABLE RECEIVER.




PUSH-TO-TALK CERAMIC MICROPHONE with colled cord.

EXCELLENT VOICE REPRODUCTION-high intelligibility.

EXCELLENT TRANSMITTER
MODULATION CHARACTERISTICS

IMPROVED AUTOMATIC NOISE LIMITER reduces effects of Ignition and similar interference.

COMPACT AND LIGHTWEIGHT 31/2" high, 9 pounds. Fits easily under any auto dashboard.



Continuously tunable receiver picks up any of the 23 C-B channels. Tunes either by channel number or frequency.



Illuminated working channel.
Pilot lamps behind the fixedchannel dials show the channels being worked.



Separate mobile power supply. (Optional) 6- or 12-volt, for car or boat. All units contain AC power supply.



Channel-marker kit. Select channels best for your area, then mark them with the selfadhering labels included.

ONLY \$14950\*

\*OPTIONAL LIST PRICE



Get all the Facts Before You Buy.
Mail Coupon Today. Paste on 4¢ Post-Card.

# RCA ELECTRONIC COMPONENTS AND DEVICES

Commercial Engineering Dept. H-133R 415 South Fifth Street, Harrison, N. J.

Please send more information on the RCA Mark VIII C-B Radiophone

Name

Address

City\_\_\_\_\_State\_\_\_

# NEW-TRONICS PHANTOM

TUNEABLE CB ANTENNA
COPPER-SHEATHED
FIBREGLASS

# **MOST DURABLE!**

FIRST AND ONLY fibreglass antenna sheathed in copper braid and water-proofed with gray plastic sheath. Repeated striking of obstructions will not harm it. Bending of 90° will not crack or break it. Has all the electrical efficiency possible only with an all metal antenna.

# **MOST VERSATILE!**

Mounts in any convenient location on car or truck. Only 48" high. Concept of center loading for maximum performance on 23 channels, Tuneable. Low SWR. Maximum range. Model FG-27 antenna has 3-24 base stud. Model FGB-27 includes universal auto mount and lead with PL-259 connector.

# MOST ECONOMICAL!

With all its exclusive features, the PHANTOM is priced lower than similar purpose antennas with inferior performance.

Model FG-27 antenna with %-24 stud . . . . . . List \$7.95 Model FGB-27 antenna, swivel base and lead . . . . . List \$9.95

See the new PHANTOM at your dealer or write for literature describing our entire line of CB antennas and accessories.

Pat. Pend.

NEW-TRONICS CORP. 3455 Vega Ave., Cleveland 13, Ohio Dept. P.



# Pop'tronics Bookshelf

# BASIC INDUSTRIAL ELECTRONICS COURSE

by Alfred Haas

This is another in a series of books put on paper by the Gernsback Library that might be characterized as a "state-of-the-art" report. (The objective in these course books is to offer the reader a how-and-why understanding of complex apparatus and techniques. The current contribution by author Alfred Haas is his second; the first, on "Oscilloscope Techniques," was very well received, and this one should be equally successful. Although industrial electronics is an amazingly complicated and diversified field, it is part of tube and solid-state electronics at the hi-fi amplifier, ham transmitter, and power rectifier level of understanding. If you "savvy" these three categories, industrial electronics will be equally clear to you after you read this book.

Published by Gernsback Library, Inc., 154 West 14th St., New York 11, N.Y. Hard cover, \$5.95; soft cover, \$4.10.

# 

BASIC SERVOMECHANISMS

by Ed Bukstein

Your reviewer particularly appreciated the very first sentence in this book: "The servomechanism is a self-correcting control system." It was a statement that laid the foundation for what followed-the explanation of a somewhat difficult subject without the use of mathematics. Of course, author Bukstein's magazine articles and other books on equally tacky topics have led us to expect a good job from him. This book is intended for the electronics technician who wants or needs an understanding of servos, amplidynes, choppers, saturable reactors, etc. It covers the subject of basic servomechanisms thoroughly, is well illustrated, and logically arranged. To test the reader's ability to absorb the subject, a

# ILD 20 RA

# **CIRCUITS AT HOME**

with the New

PROGRESSIVE RADIO "EDU-KIT"®

# A Practical Home Radio Course

# Now Includes

- \* 12 RECEIVERS
- TRANSMITTERS
- SQ. WAVE GENERATOR SIGNAL TRACER
- AMPLIFIER
- SIGNAL INJECTOR CODE OSCILLATOR

# YOU DON'T HAVE TO SPEND HUNDREDS OF DOLLARS FOR A RADIO COURSE

The "Edu-Kit" offers you an outstanding PRACTICAL HOME RADIO COURSE at a Tock-bottom price. Our Kit is designed to train Radio & Electronics Technicians, making use of the most modern methods of home training. You will learn radio theory, construction practice and servicing. This is A COMPLETE RADIO COURSE IN EVERY DETAIL. TO will learn how to build radios, using regular schematics; how to wire and solder punched metal chassis as well as the land of the property of the price circuit chassis. You will learn the basic principles of radio. You will construct, study and work with RF and AF amplifiers and oscillators, detectors, rectireits, test equipment. You will learn and practice trouble-shooting, using the Progressive Signal Tracer. Progressive Signal injector. Progressive Dynamic Radio & Electronics Tester, Square Wave Generator and the accompany-ling instructional materials of the Novice, Technician and General Classes of F.C.C. Radio Amasteur Licenses. You will build 20 Receiver, Transmitter, Square Wave Generator, Code Oscillator, Signal Tracer and Signal Injector circuits, and learn how to operate them. You will receive an excellent background for television, Mi-Fi and Electronics.

Absolutely no previous knowledge of radio or science is required. The "Edu-Kit" is the product of many years of teaching and engineering experience. The "Edu-Kit" is the product of many years of teaching and engineering experience. The "Edu-Kit" is the product of with a basic education in Electronics and Radio, worth more than the price of the entire Kit.

# THE KIT FOR EVERYONE

You do not need the slightest background in radio or science. Whether you are interested in Radio & Electronics because you want an interesting hobby, a well paying business or a job with a future, you will find the "Edu-Kit" a worth-while investment. Many thousands of all individuals of all

ages and backgrounds have successfully used the "Edu-Kit" in more than 79 countries of the world, The "Edu-Kit" has been carefully designed, step by step, so that you cannot make a mistake. The "Edu-Kit" allows yos to teach yourself at your own rate. No mistructor is necessary.

# PROGRESSIVE TEACHING METHOD

The Progressive Radio "Edu-Kit" is the foremost educational radio Rit in the world, and is universally accepted as the standard in the field of electronics training. The "Edu-Rit" uses the modern educational principle of "Learn by Doing." Therefore you construct, learn schematics, study theory, practice trouble shooting—all in a closely integrated progressive manner, and in a closely integrated progressive manner, and accommodate and integrated progressive manner, and all progressive manner, and at your own rate, you will enjoy listening to regular broadcast stations, learn theory, practice testing and trouble-shooting. Then you build a smole radio. With this first set you will enjoy listening to regular broadcast stations, learn theory, practice testing and trouble-shooting. Then you build a more advanced radio, learn more advanced theory and techniques. Gradually, in a progressive manner, and at your own rate, you will professional Radio Techniciae advanced multi-tube radio circuits, and doing work like a fincluded in the "Edu-Rit" course are twenty Receiver, Transmitter, Code Oscillator, Signal Tracer, Square Wave Generator and Signal injector Circuits. These are not unprofessional wiring and soldering on metal chassis, plus the new method of radio construction known as "Printed Circuitry." These circuits operate on your regular AC or DC house current.

The "EDU-KIT" IS COMPLETE

You will receive all parts and instruction necessary to build 20 different radio and electronics circuits, each guaranteed to operate. Our Kits contain tubes, tube sockets, variable, electrolytic, mica, ceramic and paper dielectric condensers, resistors, tie strips, colis, hardware, tubing, punched metal chassis, instruction Manuals, hook-up wire, solder, and addition, you receive Printed Circuit materials, including Printed Circuit chassis, post-up also receive a useful set of tools, as professional electric soldering iron, and a self-powered Dynamic Radio and Electronics Tester. The "Edu-Kit" also includes Code instructions and the Progressive Code Oscillator, in addition to F.C.C.-type Questions and Answers for Radio Amateur License training. You will also receive lessons for servicing with the Progressive Signal Tracer and the Progressive Code Oscillator, and the Progressive Signal Tracer and the Progressive Code Oscillator, as the Fidelity duide and a Quiz Book. You receive Membership in Privileges.

# PRINTED CIRCUITRY

At no increase in price, the "Edu-Kit" now includes Printed Circuitry. You build a Printed Circuit Signal Injector, a unique servicing instrument that can detect many Radio and TV troubles. This revolutionary new technique of radio construction is now becoming popular in commercial radio and TV sets. A Printed Circuit is a special insulated chassis on which has been deposited a conducting material which takes the place of wiring. The various parts are merely plugged in and soldered to terminals.

minals, Printed Circuitry is the basis of mod-ern Automation Electronics. A knowledge of this subject is a necessity today for anyone interested in Electronics.

★ No Knowledge of Radio Necessary

- ★ No Additional Parts or Tools Needed
- \* EXCELLENT BACKGROUND FOR TV
- \* School Inquiries Invited
- \* Sold in 79 Countries

# Training Electronics Technicians Since 1946 FREE EXTRAS

Reg. U. S.

Pat. Off.

# • SET OF TOOLS

- SOLDERING IRON

- SOLDERING IRON

  FLECTRONICS TESTER

  PLIERS-CUTTERS

  ALIGNMENT TOOL

  WRENCH SET

  CARTERIOR OF MERITA

  CERTIFICATE OF MERITA

  HIGH FIDELITY GUIDE @ QUIZZES

  TELEVISION BOOK @ RADIO
  TROUBLE-SHOOTING BOOK

  MEMBERSHIP IN RADIO-TY CLUB:
  CONSULTATION SERVICE @ FCC

  PRINTED CIRCUITRY

# SERVICING LESSONS

You will learn trouble-shooting and servicing in a progressive manner. You will practice repairs on the sets that you construct. You will learn symptoms and causes of trouble in home, portable and car radios. You will learn how to use the professional Signal Traitment of the professional Signal Traitment (Radio & Electronics Tester. While you will be able to do many a repair lob for your friends and neighbors, and charge fees which will far exceed the price of will help you will you

# FROM OUR MAIL BAG

J. Straitie, of 25 Popiar Pl., Waterbury, Conn., writes: "I have repaired several cets for my friends, and made money. The "Edu-Kit" paid for itself. I was ready to spend \$240 for a Course, but I found your ad and sent for your Kil Ben Valerio, P. O. Box 21, Magna, Utah: "The Edu-Kits are wonderful. Here I am sending you the questions and also the answers for them. I have been in Radio for the last seven years, but like build have been in Radio for the last seven years, but like build have been in Radio for the last seven years, but like build have been in Radio for the last seven years, but like build have been in Radio for the last seven years, but like following the last seven years, but like following the last like to let you know that I fract works time. Also like to let you know that I fract works time. Also like to let you know that I fradort V Club." "Signal Tracer works time. Also like to let you know that I readort V Club." "I start works to say that I readort V Club." "I shall be to let you know that I readort V Club." "I shall be to let you know that I readort V Club." "I shall be to let you know that I readort V Club." "I shall be to let you know that I readort V Club." "I shall be to let you know that I readort V Club." "I shall be to let you know that I readort V Club." "I shall be to let you know that I readort V Club." "I shall be to let you know that I readort V Club." "I shall be to let you know that I readort V Club." "I shall be to let you know that I readort V Club." "I shall be to let you know that I readort V Club." "I shall be to let you know that I readort V Club." "I shall be to let you know that I readort V Club." "I shall be to let you know that I readort V Club." "I shall be to let you know that I readort V Club." "I shall be to let you know that I readort V Club." "I shall be to let you know that I readort V Club." "I shall be to let you know that I readort V Club." "I shall be to let you know that I readort V club." "I shall be to let you know that I readort V club." "I shall be

**UNCONDITIONAL MONEY-BACK GUARANTEE** 

ORDER DIR	CT FR	OM	AD-	RE	CEIVE	FREE	ВО	NUS
RESISTOR	AND	CON	IDENS	ER	KITS	WOR	TH	\$7


Send	"Edu-Kit"	postpaid.	1	enclose	full	payment	οř	\$26.95
------	-----------	-----------	---	---------	------	---------	----	---------

- ☐ Send "Edu-Kit" C.O.D. I will pay \$26.95 plus postage. Rush me FREE descriptive literature concerning "Edu-Kit."

# PROGRESSIVE "EDU-KITS" INC.

1186 Broadway, Dept. 607D, Hewlett, N. Y.

# add this





you'll be amazed at the improved performance\*

# BLONDER-TONGUE B-24c INDOOR BOOSTER

Some people think a booster is only for use with outdoor antennas. Not so. In many cases, the new Blonder-Tongue B-24c indoor TV FM booster produces a dramatic improvment in reception when used with an indoor antenna. Simply add it to any garden variety indoor antenna, and you get up to 12 db gain in signal strength—enough to turn your indoor antenna into a powerful antenna system.

The Blonder-Tongue B-24c is easy to install anywhere in the home—patented, stripless screws eliminate the need to cut and twist twin lead. It can be used to amplify signals from any indoor or outdoor antenna. It's an excellent solution where you can't, or don't want to, utilize an outdoor antenna. Hook up a B-24c and see how much sharper and clearer it makes the picture. What's more, you can operate extra TV or FM sets from single indoor antennas—up to 4.

In very difficult reception areas an outdoor antenna is necessary because it delivers a better signal-to-noise ratio than an indoor antenna. In that case you still can use a B-24c indoor booster, or any one of the indoor or outdoor boosters in the Blonder-Tongue line. Blonder-Tongue boosters perform best. Try them today.

\*especially effective in improving color TV

engineered and manufactured by
BLONDER TONGUE

9 Alling St., Newerk, 2 N. J.

Canadian Division: Benco Television Assoc., Ltd., Toronto, Ontario
heme TV accessories • clased circuit TV • community TV • UHF converters • master TV

# **Bookshelf**

(Continued from page 18)

number of questions appear at the end of each chapter.

Published by Holt, Rinehart and Winston, Inc., 383 Madison Ave., New York 17, N.Y. 190 pages. Hard cover. \$5.25.

# **MICROWAVE SYSTEMS FUNDAMENTALS**

by F. Jonathan Mivec

To most electronics experimenters, the world of microwave techniques is shrouded in mystery. In this part of the spectrum, the everyday vacuum tube and transistor give way to klystrons, magnetrons, and wave guide plumbing. Septums, splash plates, and slots are a few of the terms one encounters in the discussion of antennas, for example. How can you find your way around this maze? Try reading Microwave Systems Fundamentals with its easy-to-understand, non-mathematical approach. It makes both a handy pocket guide and ready reference volume. It has our highest recommendation.

Published by Howard W. Sams & Co., 4300 West 62nd St., Indianapolis 6, Ind. Soft cover. 288 pages. \$5.95.

# COMING NEXT MONTH



Look what they're doing to electronic components! POPULAR ELECTRONICS goes behind the scenes to see how miniaturization will affect experimenters and do-it-yourself fans.

ON SALE AUGUST 27

ELECTRONIC STOPWATCH

Reading down to tenths of a second, this stopwatch operates courtesy of the 60-cycle house current. It has varied uses, is easily constructed.

144-MC. SUPERHET
Remember the "Sim

Remember the "Simple Superhet for 6" published in the April, 1963, issue? Take the identical chassis layout, change a few of the parts values, and it becomes—a superhet on 2!



# EXECUTIVE REMOTE CONSOLE

for International Model 50 and Model 100 Citizens Band transceivers



A brand new compact control unit that permits the installation of transceivers in the automobile trunk or other out-of-the way space. Unit mounts under auto dashboard and gives you complete remote control of transceiver.



- MOBILE OR BASE STATION OPERATION
- **EASY INSTALLATION**
- TURNS TRANSCEIVER ON AND OFF
- SWITCHES TRANSMIT AND RECEIVE CHANNELS
- ILLUMINATED DIAL
- DIMENSIONS: 21/2" H x 7" W x 5" D
- **RUGGED CONSTRUCTION**

# SPECIFICATIONS:

The International Executive Remote Console is designed as a companion accessory for remote operation of the Model 50 and Model 100 transceivers. The console contains the receiver/converter stages (uses the printed circuit board from your present Executive) plus a new transmitter oscillator. The attractive console blends with and compliments your auto instrument panel. Console panel includes illuminated dial, On-Off switch, volume control, squelch, transmit and receive indicator lights, push-to-talk microphone socket.

# TWO MODELS TO CHOOSE FROM

SEE THE EXECUTIVE REMOTE CONSOLE AT YOUR INTERNATIONAL DEALER . . TODAY!



Let's start with scopes—essential for the experimenter. EICO has an excellent variety to choose from. The new full performance 430 General Purpose compact with 3" flat-face CRT; the 427 General Purpose DC scope; and one of the best thought of scopes in the DC wide band field, the 5" CRT 460. If you work with transistor circuits, EICO has the team for

If you work with transistor circuits, EICO has the team for you: the 1020 Power and Bias Supply with 0.005% ripple; and the 680 Transistor & Circuit Tester which combines translstor parameter measurements with a 20kg/V multimeter for dc voltage (to 50v) and resistor measurements.

If you're interested in RF you'll need a good, wide coverage RF signal generator with built-in audio modulation such as the EICO 324 (150 kc-435 mc), and a good VTVM such as the EICO 222 or peak-to-peak VTVM the 232. Use either one with RF VTVM probe PRF-11.

If you're interested in audio, EICO has an excellent Sine and Square Wave Audio Generator ranging from 20 cps to 200 kc, the 377. You'll also need an AC VTVM. The 12-range EICO 250 (measures 100  $\mu{\rm V}$  to 300V) is an excellent choice. It has a panel switch that converts it to a broadband amplifier with 60 db gain and over 5V undistorted output. The EICO 261 AC VTVM and Wattmeter has 11 ranges (measures 1 mv to 1000V) and it includes a tapped 4, 8, 16 and 600 ohms power resistor handling up to 80 watts as well as load compensated wattmeter ranges. In general you will need an EICO 222 or 232 VTVM as well, for measuring up to 1500 VDC or AC, and for resistance measurements.

If you like to draw materials from a "junk" box, you'll need a Resistance-Capacitance Bridge, EICO 950B, which measures capacity from  $10~\mu\mu f$  to  $5000~\mu f$ , resistance from 0.5 ohm to 500~meg., and contains a continuously variable 0-500~VDC

supply for a sensitive capacitor leakage test. Complementing it is the 955 for in-circuit capacitor short—open testing, and capacity measurements with unlque shunt resistance balancing.

For trouble shooting audio, IF, and RF circuits, the 147A Multi-Signal Tracer has both RF & audio inputs with demod & direct probes, noise locator circuit, wattmeter, substitution tests, & eye-tube and speaker monitors. And for testing tubes nothing beats the economical EICO 628 Emission Type Tube tester. The new 667 Dynamic Conductance Tube and Transistor Tester is the best in the field. Both test all the new tube types including Nuvistor, Novar, 10-pin, Compactrons, etc.

Other handy items are EICO substitution and decade boxes: EICO 1100 covers EIA resistance values from 15 ohms to 10 meg; the 1120 EIA capacitance values from 100 mmf to 0.22 mf. The 1140 combines both 1100 and 1120 in one box and permits series or parallel combinations as desired. The 1171, a Precision Decade Resistance Box, covers 1 to 99,999 ohms in 1-ohm steps; and EICO 1180, a precision Capacitance Decade Box, covers 100 mmf to 0.111 mf in 100 mmf steps. If you want to know how a circuit performs with varying line voltage, or to correct for varying line voltage during an experiment, the EICO 1078 Metered Variable Auto-Transformer AC Bench Supply provides 0-140 VAC continuously variable, from 120 VAC line input with a 7½ amp. current rating. Output current and voltage are separately metered. If you're an experimenter or technician, you'll find that EICO test equipment can make any job easier. You can also be sure, that when you select EICO instruments, as a kit or factory-wired, you get the most performance for your dollar. See the most complete line of test instruments (kit and factory-wired) at your distributor.





# An Experiment in FIBER OPTICS

By Roy E. Pafenberg

Fiber optics—the transmission of optical images through thin glass fibers—is one of the most intriguing techniques used in modern electronics. This versatile new development has applications in just about every piece of equipment where optical images must be generated or processed. When a large number of fine glass fibers are properly



aligned in a bundle, they can be used to transfer an optical image—element by element—from one end to the other. If a glass fiber is coated with a thin layer of glass with a lower index of refraction, light entering into one end of the fiber travels down the length of it by means of a series of reflections from the walls

Both flexible and inflexible fiber optic elements are being made. Small diameter flexible units for medical purposes may be used for viewing a patient's stomach, or even—with a new technique—inside a patient's heart! Flexible elements will permit engineers to observe the internal functioning of engines and other machines.

These versatile devices are made by enclosing a bundle of aligned fibers in a flexible plastic jacket and potting the ends in highly polished clear plastic for good light transmission.


For other applications, the aligned glass fibers are fused into a solid mass. Examples of dramatic new developments resulting from this technique are high-resolution, fiber optic cathode-ray tube face plates and various types of image pickup tubes—all with extremely high efficiencies. The image on a fiber optic face plate is about 40 times brighter than with a conventional cathode-ray tube since the image is formed on one surface and transmitted, with very little loss, to the other surface.

While the fiber optic element—a solid type—used in this experiment depends on a series of internal reflections to transmit light, suitably proportioned fibers perform in the visible spectrum exactly as do wave guides at microwave radio frequencies. In combination with laser beams with extremely wide usable bandwidths, fiber optic wave guides point to future communications systems with fantastic capacity. A single fiber optic "pipe" could easily carry a billion phone calls!

A Practical Experiment. Images can be transmitted through a fiber optic element by placing an illuminated object in direct contact with the polished ends of the fibers, or by optically focusing an image on this surface. The transmitted image can be directly viewed on the other end of the fiber optic element or may be projected—using conventional lenses—onto a viewing screen.

The setup used in this experiment is shown in detail in Fig. 1. The image from a 35-mm, photographic slide is

A 35-mm. slide projector is used to focus an image on the end of a 6" fiber optic element. Lens mounted on third panel projects the transmitted image on a small screen mounted at the end of the baseboard.





projected—in reduced size—onto the polished end of a glass rod fiber optic element. The image is transmitted through the 6" fiber optic path and then projected through an enlarging lens onto a small viewing screen.

The fiber optic element is "Image Conduit," made by the American Optical Company, and consists of 73,000 twelve-micron (.0005") fibers fused together to form a hexagonal-shaped, ½"-diameter rigid rod. Image Conduit is available in 6" and 12" lengths from Allied Electronics, a subsidiary of Allied Radio, 100 North Western Ave., Chicago 80, Ill. The 6" length, Type 1C-1-6, is

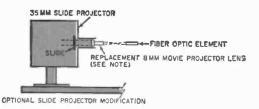


Fig. 2. Two methods can be used to modify a slide projector for the experiment. Use a mailing tube as in Fig. 1 below, or mount a replacement 8-mm. lens in the slide projector barrel as shown above.

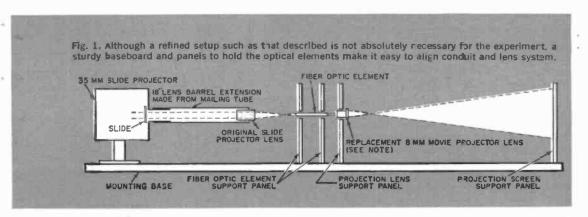
An image transmitted via Image Conduit and projected on small screen (left) reveals in outline fibrous structure of the 73,000-fiber optic element.


available under Allied catalog number 4E450 at \$6.25. The 12" element, Type 1C-1-12, catalog number 4E451, sells for \$11.00.

An Image Source. The image source used in this setup is an ordinary 35-mm. slide projector. Since projectors are designed to throw enlarged images on a screen some distance away, a different lens or lens-spacing system is necessary to get a reduced image which can be focused on the end of a fiber optic element.

The easiest way to modify the projector is to remove the lens and slide an 18" length of tight-fitting mailing tube over the lens barrel (see Fig. 1). Secure the mailing tube in place with friction tape; also use tape to build up the size of the projector lens so it fits snugly in the tube's other end.

Fire up the projector and insert a slide. Move a white card back and forth in front of the lens. At a distance of a few inches, depending on the focal length of the lens, a very small, intense,





Lenses, a bent 12" optical conduit, and pipe adapter used to mount the projection lens are shown at left. The 12" element, bent as described in the text, provides an excellent demonstration of image transmission through a fiber optic path.

in-focus image will be observed. Make a note of this distance; the end of the fiber optic element will later be mounted exactly at this point.

A second method of modifying a projector involves replacing the original long-focal-length projection lens with one of a shorter focal length (see Fig. 2). Suitable lenses can be obtained from junked 8-mm. movie cameras and projectors, and most camera dealers will sell them at a very low price. Alternately, a replacement 8-mm. projector lens can be purchased reasonably.

Two Lafayette Radio 8-mm. movie projector zoom lenses were used in the setup shown in the photos, one for the projector image-reducing lens and the other for projecting the fiber-transmitted image on a screen. Each has an adjustable focal length of 15 to 25 mm.

Mounting the replacement lens in the projector barrel (in reversed position) takes a little ingenuity. The author used a military surplus electrical connector clamp bushed out with electrical tape.

As described before, find the best position for the end of the fiber optic element by determining where a sharp image falls with the lens in place.

Construction. A permanent setup (not absolutely necessary) was constructed by the author, and consists of a baseboard and four panels. The slide projector was mounted at one end of a 40" x 8" x 1" white pine board; a 58" long board should be substituted if the original lens is used with an extension tube. Four 6" x 8" panels of 1/4" tempered

Masonite were used to mount the fiber optic element, the projection lens, and the projection screen.


Using machine screws and nuts, mount two  $1\frac{1}{2}$ " brass angle brackets on one 6" side of each Masonite panel. Cement a 5" x 7" white card to the center of the mounting bracket side of one of the panels. Using wood screws, mount this panel in the center of one end of the board as shown in the photographs. Center the modified slide projector at the other end of the board and mount it.

Adjusting the Panels. Turn on the slide projector and adjust its mounting so that it projects a beam parallel with and down the center of the base. Center one of the Masonite panels on the board in front of the slide projector lens and mark the center of the projected image. Drill a 1/4" hole at exactly the same spot in each of the three remaining panels. Then install 1/4" rubber grommets in two of the panels to hold the fiber optic element. Mount one of the panels 1" farther from the lens than the optimum focus point which you found earlier and mount the second panel 4" beyond the first.

Now install the fiber optic element in the grommets, and adjust it so that a sharp image from the projector falls on its end.

The Projection Lens. The mounting position of the projection lens depends on its focal length. A short-focal-length lens such as one salvaged from an 8-mm. movie camera or projector should

(Continued on page 117)



This stable "front-end" BFO makes CW and SSB sets out of marginal receivers

By HARTLAND B. SMITH, W8VVD

Despite the well-deserved popularity of c.w. and single-sideband among radio amateurs, both modes of operation—and especially sideband (SSB)—can create some annoying problems on the receiving end. They can't be copied on a receiver which lacks a beat frequency oscillator (BFO). Without some means for generating a stable local carrier (the function of a BFO), the prospective Novice finds it impossible to practice code reception, and the curious SWL has a hard time deciphering sideband QSO's. Furthermore, many inexpensive or elderly ham receivers, even when equipped with BFO's, drift so badly that the operator must constantly retune to keep from losing the desired signal.

Luckily, there is now a simple answer to these problems—an amazingly stable, simple gadget called the "Code Bander." This easily constructed receiver accessory will enable you to copy code and sideband on any receiver

August, 1963 45



that covers the amateur frequencies. If you're presently DX'ing with a broadcast/short-wave combination that lacks a BFO, or if you're struggling along with a simple regenerative set or a communications receiver that drifts badly, this useful little device will greatly im-

prove your receiving capabilities.

How It Works. Unlike ordinary BFO's, the Code Bander does not operate at the receiver's intermediate frequency. Instead, it produces r.f. energy on or near the frequency of the desired station. It will turn a quacking sideband signal into easily understood AM phone, and will also supply a beat note for effective code reception. Designed for connection to the set's antenna terminals, it can be installed without tearing into your receiver's vitals.

The Code Bander contains two inexpensive transistors: Q1, which serves as a highly stable oscillator, and Q2, which acts as an r.f. amplifier. The oscillator can be tuned to any frequency in the 3.5 to 4 mc. amateur band by adjusting the coarse tuning capacitor, C2. Vernier capacitor C1 provides the extreme bandspread required to accurately zero on a specific signal.

Both the fundamental and harmonics of the oscillator frequency are present at jack 11. Thus, the Code Bander can be used not only on 80 meters, but on 40,

# PARTS LIST

B1-9-volt transistor battery (Burgess 2U6 or

equivalent)
C1-15-μμj, variable capacitor (Hammarlund
HF-15-X or equivalent)

C2-140-µµj. variable capacitor (Hammarlund

MC-140-S or equivalent)

C3-39-441. NPO ceramic capacitor (Centralab TCZ-39 or equivalent)

C4, C5 560-μμj. silver mica capacitor (Elmenco CM-20-D-561) or equivalent)

C6, C7, C9—0047-µl. disc capacitor C8—2-µµl. tubular ceramic capacitor (Erie CC20-CK-020C or equivalent)

C10-30-uuf disc ceramic capacitor (Centralab

DD-300 or equivalent)

11—Shielded phono jack
L1—22 turns of Barker and Williamson 3014
coil stock tapped 2 turns and 15 turns from the ground end

Q1. Q2-2N1180 transistor

R1-1500 ohms R2-47,000 ohms

R3-270.000 ohms

R4-6800 ohms R5-560 ohms

R6-100,000 ohms

R7-10,000 ohms

R8-470 ohms

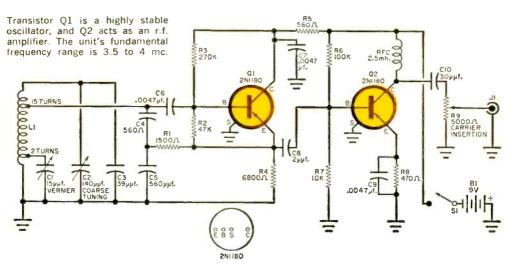
R9—5000-ohm potentiometer with switch S1 RFC—2.5-mh. r.j. choke S1—S.p.d.t. switch (part of R9)


51-5.p.d.l. switch 'part of Ry)
2-Transistor sockets
1-3" x 5" x 4" aluminum utility cabinet (Bud
AU-1028-H.G. or equivalent)
1-3" x 34" x 14" (approx.) aluminum chassis
1-Transistor battery connector—see text
Misc.—One- and two-terminal tie strips, solder
that this paic batterage knobs effe

All resistors

1/2-watt, 10%

lugs, wire, hardware, knobs, etc.





20, and 15 as well. Control R9 adjusts the output so that optimum balance between the received signal and locally generated carrier can be achieved.

Oscillator stability is enhanced by tapping the base connection of Q1 down from the top of L1, and by using high capacity at C4 and C5 to swamp out capacitance changes in Q1. A very low value coupling capacitor, C8, minimizes instability resulting from amplifier loading.

**Construction.** Putting the Code Bander together will be easier if you install C1, C2, C3, L1, and R9 after wiring the other parts. A one-terminal tie strip supports the junction of R5, R6, and the r.f. choke (RFC). A two-terminal strip supports C4 and one end of C5.

Most chassis grounds are made to solder lugs located under the nuts which

### SINGLE SIDEBAND

Single sideband (SSB) is basically a way of reducing the bandwidth an AM signal occupies, and increasing its effectiveness per watt of power radiated. A conventional AM signal has 50 percent of the power in the carrier and 25 percent in each sideband when 100 percent modulated. An SSB signal has all the radiated power in one sideband. Since a carrier of the correct frequency and amplitude is required for recovery of the modulation signal at the receiving end, it must be supplied in the receiver. The Code Bander is a low-cost device for providing this carrier to receivers lacking an adequate BFO or any BFO whatsoever for receiving both c.w. and SSB.

hold the chassis to the front panel. Exceptions are the grounded end of C5 which goes to the ground terminal of J1, and the cold ends of L1 and R9 which go to a lug bolted to the front panel midway between R9 and C1. (The head of this bolt is visible in the top photo on page 47 behind R9's knob.) Trim resistor and capacitor leads so they are just long enough to connect to the terminals.

The connector for B1 was salvaged from the top of a discarded 9-volt transistor battery. Solder one terminal of this connector to a ground lug and run a wire from the other terminal, through a hole in the chassis, to switch S1 (a part of R9). Since the drain is less than 2 ma., the battery will last indefinitely.

Mechanical Stability. A number of precautions must be observed to insure ruggedness. Beef up the 3" x 5" x 4" aluminum utility cabinet by installing extra sheet metal screws around the edges of both front and rear panels. Most components are mounted on a small aluminum chassis which is bolted to the front panel and, after installation in the cabinet, fastened to the rear panel with two sheet metal screws.

Solid support must be provided for L1. Cut three %'' lengths of %''-diameter polystyrene rod and cement them between the coil and the bodies of C2 and R9. These plastic braces are visible in

the bottom photo on page 47.

Code Bander Operation. To copy c.w., tune the receiver until you come across the familiar thump and hiss which denotes a code signal. Turn R9 to midrange, and adjust C2 until the Code Bander's carrier beats against the signal to produce a whistle each time code is sent. You can vary the pitch of the beat note by tuning C1. Finally, adjust R9 for the best ratio between the signal and the locally generated carrier.


If R9 is set too high, the c.w. station will be smothered. On the other hand, too low a setting of the injection control will cause the beat note to weaken

or disappear entirely.

Copying Sideband. For sideband reception, tune the receiver until the incoming garbled speech is loudest. If you're using a regenerative set, turn down its regeneration to drop the detector out of oscillation. Run C2 back and forth until the local carrier can be heard on top of the incoming signal. Slowly tune C1 for normal sounding speech. Set R9 just above the point where the signal tends to distort.

Although at first glance these instructions may appear complicated, once you're accustomed to operating the Code Bander, you'll find it easy to quickly tune in either a c.w. or sideband signal. If there is too much output with R9 at minimum, connect a twisted wire gimmick in the lead to the receiver (a gimmick is two short pieces of insulated wire twisted together to form a small capacitance). The gimmick arrangement may be needed with some receivers on 80 meters.

One final tip: if Q1 should refuse to oscillate, move the base tap on L1 up a turn or two.



In the chart on page 50 is the answer to TV's best guarded secret-the electronically right length for rabbit ears. Measurements to a small fraction of an inch may seem like lintpicking if you're entirely happy about the picture quality you are getting by adjusting your ears "esthetically." If, however, you're fighting to get a good picture out of a troublesome channel, exact-length rabbit ears will improve things. Measure with a steel tape or that cloth tape in the sewing basket, starting where the ears come out of the base. Small reference scratches can be made on each ear with a file so

# "TV'S BEST GUARDED SECRET = = "

By LEWIS A. HARLOW

WHEN you took your original rabbit ears out of the box in which they came to you, it's almost certain that you did not find adequate instructions for their use. All of the manufacturers of rabbit ears, having built a very fine product, seem to have agreed that you must learn about it the hard way. So, they tell you nothing, or next to nothing, and your only recourse is to regard the adjustment of your ears as another of the "pleasant" mysteries of television.

Perhaps you have decided, after much experimenting, that you get best results with a long ear pointed at Chillicothe, Ohio, and a short ear pointed at the moon. Now this is all wrong—for several dull scientific reasons which can quickly be passed by. However, since the manipulation of rabbit ears is quite critical, producing either (and usually unexpectedly) a shocking improvement or degeneration in picture quality, a few helpful comments are in order.

As on the rabbit, the ears should be the same length, and if you need utmost sensitivity from your antenna, this length should be changed every time you switch channels. that you can quickly retune them for best results on any channel.

Wide or Narrow Ears? There's a catch to the problem of adjusting rabbit ears. They do not do their best when pointed up in a wide or tight V—they should be extended out to the sides! Unfortunately, this introduces a situation which is socially impractical, and one which has an element of danger. An unsuspecting guest may back into a rabbit ear point and impale himself upon it.

What happens, you ask, when rabbit ears are turned up into a V position? How long should they be? The arithmetic for this can get very complicated because everything changes a little every time you change the angle of the V.

In general, when using rabbit ears in this unscientific position, they should be slightly longer (maybe 10 percent) than the exact figures given for horizontal ears in the chart. They should be as



widely spread as possible, and, of course, they should be the same length as one another.

Different Types of Ears. In addition to the ordinary, garden-variety rabbit ears, other types available include exact replacements for those built into portable TV sets (sold through electronics supply houses), and at least a dozen models that include a switching arrangement in addition to the basic adjustment of the ears. These switches, which perform a variety of matching and orienting functions, may have as few as three positions or as many as twelve, depending, seemingly, upon whim.

If the switch positions correspond to Channels 2-13, fine. If, however, the positions are numbered 1-12 or, as in



one case, 1-9 followed by A, B, and C, the contribution of the switch is far more subtle, and the best position can be found only by "cut-and-try."

Guaranteed Method. Here is a threestep experiment that will guarantee absolute maximum performance with switches. Before starting, adjust the ears to exact length, and provide room to swing them around. It is necessary to carry out the steps in the order indicated, since you are dealing with three variables which are inter-related; if your method lacks scientific orderliness, your results will be confusing.

Step One: Set the rabbit ears selector switch to its lowest position.

Step Two: Swing the ears in a circle to get the best picture. You are trying to do two unrelated things—strengthen the incoming signal and, secondly, eliminate "ghosts." If the main signal is strong enough so that the rabbit ears


Channel	Inches	Channel	Inches
2	50 1/8	8	151/2
3	45 1/8	9	15 ~
4	413/4	10	141/2
5	363/8	11	141/8
6	333/4	12	135/8
7	16	13	131/4

do not need to be positioned critically, the ears can then be set to reject ghosts. A compromise may be necessary.

Step Three: After obtaining the best possible results with the above steps, adjust the TV set's fine tuning control. Now move the selector switch on the rabbit ears to its next position, and repeat Steps Two and Three. And so on, ad nauseam.

The Rabbit Ears Test. Although rabbit ears tuning perfection is not recommended as standard practice, it is extremely useful in determining whether your present antenna and your use of it are as good as they could be. Rabbit ears can serve as a standard against which other antennas may be compared. By quickly connecting a pair of ears, you can determine if your roof antenna is pulling in a good signal or if it, or the TV lead-in, is defective.

Yours for the better picture. -3



# THE TUBE FAMILY TREE

PART 3

By LOUIS E. GARNER, Jr.

Tubes amplify weak signals, but they also do many other cital electronic jobs, as this final Part shows

WHAT ABOUT THE FUTURE of the vacuum tube? Will designers continue to develop tubes based on new principles, and improve tubes employing already-known ones? The answer to this question is probably "yes," and a good look at the types discussed in this final portion of the tube "family tree" should convince anyone that the end is certainly not in sight. The family history of the cathode-ray tube alone ably illustrates how present-day tubes are built on past developments and discoveries. The first ancestor of the CRT was in actual operation in 1897, nine years before De Forest's triode put amplification into the hands of electronic researchers. Even so, practical television had to await development of more sophisticated CRT's, and particularly that much more unprecedented invention, the camera tube.

August, 1963 51



Camera Tubes. Used in television cameras, these tubes produce a video signal corresponding to the light image of a picture or scene which is to be televised. recorded on tape, or transmitted over a wired installation. In general, camera tubes consist of an electron gun assembly, a means for deflecting the electron beam in a regular pattern, and a photosensitive target assembly of some type which can convert light patterns into electrical charges or signals when struck by the electron beam. The electron guns and deflection techniques used with camera tubes are basically like those used with display-type CRT's.

The *iconoscope* was, for a number of years, the most practical type of camera tube. The heart of this device is a sensitized target on which the scene to be televised is focused by a lens system. The target is of sandwich-like construction and consists of a conductive coating or *signal plate*, a layer of insulation, usually mica, and a mosaic pattern of tiny photoemissive globules. Each globule acts somewhat like a miniature photocell.

When light strikes a globule, it emits electrons to a greater or lesser extent depending on the intensity of the light. These electrons are picked up by a collector ring in front of the *photo-mosaic*, leaving a greater or lesser positive charge on each globule. The globules

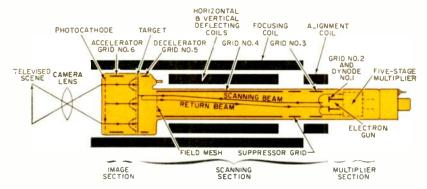
# THE TUBE FAMILY TREE

and the insulated signal plate behind them thus act as a capacitor. As the beam from the iconoscope's electron gun strikes each globule, it restores the electrons lost by photoemission, and, in effect, discharges the capacitor, developing an output signal at the signal plate. The signal corresponds to the image of the scene being televised.

The Image Orthicon. Today, the most sensitive and widely used type of camera tube is the image orthicon. It is made up of three principal parts: an image section; a scanning section; and an electron multiplier. The image section of the tube contains a semitransparent photocathode on the inside of the glass faceplate, an accelerating grid (No. 6), and a target which consists of a thin glass disc with a fine mesh collector screen positioned very close to it on the photocathode (front) side. Focusing is accomplished by means of a magnetic field produced by an external coil and by the proper selection of photocathode and accelerating grid voltages.

In operation, the scene to be televised is focused on the photocathode, which emits electrons proportional to the intensity of the light striking each of its areas. The electron streams are focused on the target and cause secondary electrons to be emitted by the glass disc. These secondary electrons are collected by the adjacent wire mesh, leaving the photocathode side of the disc with a pattern of positive charges corresponding exactly to the image being televised. Since the glass is quite thin, a similar charge pattern is set up on its opposite side.

The glass is scanned by a low-velocity electron beam produced by an electron gun and deflected by external electromagnetic coils. This beam is made to decelerate and to approach the glass vertically at essentially zero velocity by the potentials applied to the decelerator grid (No. 5) and the field mesh. Some of the electrons are deposited on the glass to neutralize its positive charge while others are repelled to form a return beam. The return electron beam, then, is modulated by the positive



The image orthicon is one of the most complex, precise vacuum tubes in common use.

charge pattern on the target and hence in accordance with the original light image.

On coming back to the electron gun area, the return beam passes through a five-stage electron multiplier similar to that employed in photomultiplier tubes, developing an output video signal. The dynodes in the multiplier section may amplify the modulated beam by 500 times or more, with the result that the image orthicon is basically more sensitive than the human eye in picking up faint light images.

The monoscope is a special type of camera tube. Its basic principle of operation is similar to that of other CRT's, for it incorporates essentially the same type of electron gun and deflection systems. However, it is fitted with a permanently installed fixed pattern—such as a TV test pattern—and develops only a repetitive video signal.

Special CRT's. In addition to the cathode-ray tubes we've discussed, there are a number of special types which depend on electron beams for their operation. Among these are a variety of discharge and demonstration tubes used for classroom study and laboratory experiments, but by far the most common type is the X-ray tube.

The basic X-ray tube consists of two principal electrodes: an electron source (cathode), and a target anode. The anode is of dense metal and set at an angle with respect to the electron source. In operation, extremely high voltages are applied to the two electrodes, accelerating the electron stream to tremendous velocities. On striking the target anode, the electron beam excites the

metal atoms, causing them to emit ultrashort electromagnetic radiation—X rays. Since the target is set at an angle, the X rays are radiated out through the side of the tube's glass envelope, where they can be photographed and used to trace in outline the interior make-up of solid matter.

UHF Tubes. Conventional receiving and transmitting electron tubes cannot be used effectively at ultra-high and super-high radio frequencies, that is, from five hundred to tens of thousands megacycles. At these frequencies, short lead lengths begin to have considerable inductive reactance and act like coils or even r.f. chokes, minute interelectrode capacities become short circuits, and even the time required for an electron to move from a cathode to a plate may represent several cycles of the frequency to be handled. When even higher frequencies are considered, familiar tuned circuits cannot be used and are replaced by resonant carities essentially hollow, metal-enclosed spaces which behave like tuned circuits.

Tube manufacturers have designed a number of special tubes for use at extremely high frequencies. In general, these tubes have close electrode spacing to reduce electron transit time and, often, disc-shaped electrodes to reduce terminal lead inductance. Interelectrode capacities are minimized by keeping electrode supports small and shaping them for maximum spacing with respect to other tube elements. Due to their construction, many UHF tubes take on strange and unusual shapes, and are often named after their physical appearance. Thus, one firm may offer long,

# THE TUBE FAMILY TREE

slim "pencil" tubes, while others produce stepped tower-like "light-house" tubes, and so on. Quite frequently, the tubes are manufactured with resonant cavities as an integral part of their structure.

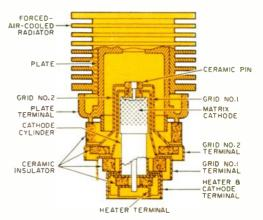
One pencil-type triode oscillator tube, the RCA 7533, is made with two built-in resonant cavities, one between grid and cathode and another between grid and plate. The tube looks very much like a small can. Designed for use as an oscillator in the 1660-1700 mc. band, the 7533 has a plate dissipation rating of 3.6 watts and can deliver approximately 500 milliwatts.

Another interesting UHF tube is the RCA 7457, a beam power type which can be used at frequencies up to 2000 mc. With a maximum plate dissipation rating of 115 watts, it can handle input powers as high as 180 watts up to 1215 mc. Used as a class C amplifier with 900 volts on its plate, it can deliver approximately 40 watts at 1215 mc. It is designed for forced-air cooling and has a built-in finned radiator. In general, the 7457 is used with external cavities, coaxial-cylinder, or parallel line circuits.

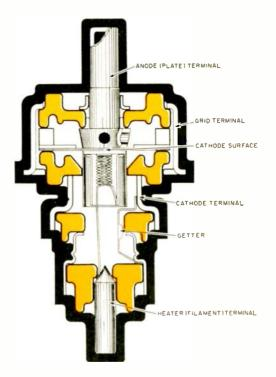
The GE GL-6299 is a co-planar triode suitable for use as an amplifier at frequencies as high as 3000 mc. Designed for use in receivers, it has an extremely low noise rating. As a rule, it is used with external cavities or coaxial circuits. Of ceramic construction, the GL-6299 generally resembles the "light-house" tube of a few years ago.

The UHF tubes we've just examined, as well as many similar types, operate on the same principles as more conventional electron tubes, except for their frequency of operation and the types of tuned circuits with which they are used. In addition, however, there is a group of high-frequency tubes which operate on entirely different principles: magnetrons, klystrons, traveling-wave tubes, and related types. We'll examine these next.

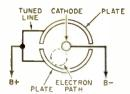
The Magnetron. Although used extensively since World War II as high-power oscillators in radar transmitters and other types of ultra-high frequency equipment, the *magnetron* is basically a diode. In its common form, it consists



The light-house design raises the upper frequency limit for conventional negative-grid vacuum-tube amplifiers.



High transconductance, close element spacing, and very low lead inductance are the design factors responsible for the good performance of the light-house tube at frequencies up to 3000 mc.



Magnetron operation depends upon interaction between the electron stream and a strong, constant magnetic field.

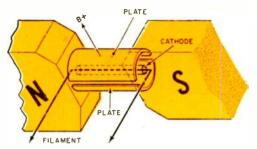
of a coaxial cathode and a circular anode (or plate) which may, or may not, be split into two or more segments. This assembly is placed between the poles of a powerful permanent or electromagnet and aligned so that the magnetic field is coaxial with the cathode and plate.

In operation, a high positive voltage is applied to the magnetron's plate. If it were not for the magnetic field, the electrons emitted by the cathode would travel in a straight, radial line directly to the plate. The magnetic field, however, forces the electrons to travel in a spiral or circular path; and if the field is made strong enough, most of the electrons swing in complete circles, returning to the cathode. These high-speed electrons, whizzing by the plate structure, induce high-frequency currents. To obtain oscillation, then, a proper balance between anode voltage and magnetic field strength is needed, for the electron resonance must approximate that of the resonant cavity formed by the plate structure.

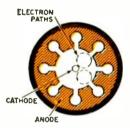
A split-anode magnetron can be made to oscillate at frequencies much below the natural electron resonant frequency by connecting the segments to a tuned circuit, such as a tuned line. In higher frequency types, the tuned circuit may be little more than a heavy bar of metal connecting the segments together to form a simple closed loop. Split-anode magnetrons need not be limited to two segments; four, six, eight, or more segments may be used.

A different type of magnetron employs a solid anode in which small resonant cavities have been formed. The high-speed electrons moving past the cavity openings shock the cavities into oscillation. The action is somewhat analogous to what happens when a person blows sharply across the open end of a small closed tube to produce a whistle.

Commercially available magnetrons



For efficient magnetron operation, a definite relationship between plate voltage and magnetic field strength in the interaction space must always be maintained.



The multi-cavity magnetion has advantages that are important in practical radar applications.

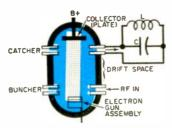
operate at frequencies from a few hundred to as high as 30,000 mc. and can deliver peak output powers ranging up to 2000 kw. (2 megawatts!) when used as pulse generators, or hundreds of watts when used as c.w. sources.

The Klystron. In one sense a special type of cathode-ray tube, for it utilizes an electron gun and a stream of electrons for its operation, the klystron can be used as an ultra-high frequency oscillator or amplifier. When first invented, the device was originally dubbed a rhumbatron, for the electrons were said to be made to "dance the rhumba" within the tube, since they were relocity-modulated.

The components of the basic klystron tube include an electron gun assembly, a pair of closely spaced grids called a "buncher," another pair of grids called a "catcher," and an anode or plate called, in this case, a "collector," since it receives the electron stream sent down the tube by the gun assembly. There is a narrow "drift space" between the buncher and catcher grid assemblies.

In operation, the electron beam is aimed down the tube by the electron gun, and an r.f. voltage is applied to the buncher grid. As the electrons approach the buncher and pass through it, they

# THE TUBE FAMILY TREE

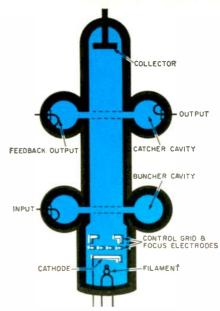


Bunching of groups of electrons as they move through tube is the basic principle of the klystron.

are alternately slowed and speeded up, that is, velocity-modulated. To visualize how this occurs, consider that the first buncher grid is momentarily negative and the second positive. Those electrons which are approaching the first grid are repelled and slowed down. Those which are between the first and second grids are repelled by the first and attracted to the second and hence speeded up. Those which have passed the second grid are attracted "backwards" and hence slowed down. On the next r.f. half-cycle, when the first grid is positive and the second negative, the action is reversed.

Thus, the net result is that the electron stream is separated into tiny bunches corresponding to the applied r.f. frequency. As the velocity-modulated stream moves along the drift space, the faster moving electrons in each bunch (or bundle, if you prefer) overtake the slower moving ones and the bunch, in one sense, becomes "stronger," for a greater number of electrons are compacted together. When these bunches pass the catcher grid assembly, they give up most of their energy, shockexciting the tuned circuit into oscillation. Afterwards, the spent electrons are accumulated by the positive-charged collector.

In practice, klystrons are operated at such high frequencies that resonant cavities, rather than conventional tuned circuits, are used to tune the buncher and catcher grids. The electron stream is generally focused by a strong permanent magnet or electromagnet placed on the outside of the tube. A tunable klystron can be assembled by using a bellows-like arrangement for the cavities, permitting



Klystron plate voltage must be accurate and have good regulation for efficiency.

the cavity size to be reduced (to increase frequency) or expanded (to reduce frequency).

Since the output signal is much greater than the input signal applied to the buncher, due to the electron concentration which takes place in the drift space, the klystron may be used as an amplifier. It can also be used as an oscillator by coupling the catcher cavity back to the buncher.

While the two-cavity klystron is basic, it is not the only type produced. A single-cavity type, called a reflex klystron, uses the same cavity as both a buncher and catcher; here, a negative voltage is applied to the collector, repelling the electron stream back on itself so that it passes the double-grid assembly both "coming" and "going." More recently, a three-cavity electrostatically focused klystron has been developed.

Commercially available klystrons operate at frequencies from a few hundred to over 120,000 mc. (120 gigacycles), delivering output powers from less than a milliwatt (for receiver applications) to many watts (for transmitters).

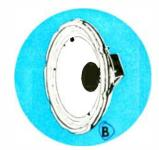
Traveling-Wave Tubes. Utilizing some of the basic operating principles of both magnetrons and klystrons, traveling-

(Continued on page 110)

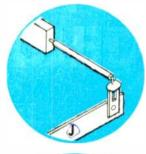
# **ELECTRONIC MENU QUIZ**

By ROBERT P. BALIN



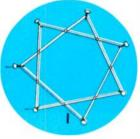





















(Answers on page 108)

1 Spaghetti J 2 Ham C 3 Link 4 Acorn 5 Prune 5

\_\_\_\_ 7 Honey\_\_\_\_ 8 Pie\_\_\_\_\_ 9 Cone\_\_\_\_\_ 10 Salt\_\_\_\_

# RADIO MARATHON BROADCASTS



58 POPULAR ELECTRONICS

# TRUTH TO CUBA!



Three towers (one is shown above with its transmission line) are used in the highly directional Radlo Marathon antenna array. Signal in U.S. is weak.

A way had to be found to get through.

This is the story of the unusual radio station that's doing it

By WILLIAM I. ORR

the chain barrier. Returning to his car, he carefully drives down the dusty, windswept road and draws to a halt in front of a group of three large trailers elevated off their wheels in the sandy soil at the roadside. Ahead of him and to the side is the ocean, normally a bright blue, but now a dull red from the increasing glare of the early sun. Outlined against the sky are three huge steel antenna towers, forming a line to the south like accusing fingers

Now inside the first trailer, the man snaps on the lights and busies himself with the intricate electronic apparatus. He is adjusting a huge, portable radio transmitter, cleverly built into the two adjoining trailers. The transmitter is in stand-by condition, the mercury rectifiers humming a 120-cycle tune. Within a few moments the carrier is on the air, and at 1100 hours GMT, the powerful radio transmitter springs to life, transmitting across 100 miles of ocean a program to the island of Cuba that originates a thousand miles away in Washington, D.C.

This is the Voice of America station at Marathon, Florida. The lowering pro-

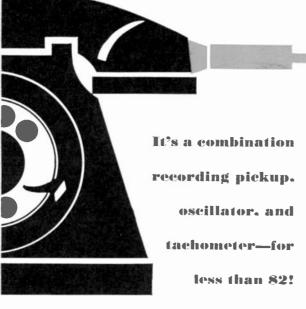
gram is in the Spanish language


Birth of "Radio Marathon." Shortly after the U.S. blockade of Cuban waters and the subsequent removal of Soviet offensive missiles from that island, it was decided at the highest level in the United States Government that the whole story of the Soviet subversion of Cuba should be presented to the Cuban peoples in the Spanish language, and in depth. This task was assigned to the U.S. Information Agency, to be carried out by the facilities of the Voice of America.

The existing powerful shortwave transmitters of the far-flung VOA network did not adequately cover Cuba, mainly because of the close proximity of that island to the United States. The usual short-wave broadcast channels in use by the VOA, intended for long distance communication with far-off lands, did not offer maximum reliability in an all-out communication effort aimed at a point only 100 miles off the Florida coast. Therefore, the "Voice" engineers decided that an operation of this nature called for a clear-channel transmit of

(Clour must on page 125)

# PICKUP





Two types of pickups are shown above. To couple to a radio, simply place a pickup in the strong inductive field of the speaker or the audio output transformer.

NE OF THE MOST fascinating and useful electronic gadgets in existence consists, quite simply, of several thousand turns of fine wire enclosed in a small plastic shell. Its price is low—under \$2. What is this miracle item? As the illustrations reveal, it's the telephone pickup.

This flexible pickup can be used to make "clean" tape recordings from your radio or phonograph without any wiring changes or other alterations, to construct an inexpensive meter-readout tachometer, or an audible code-practice oscillator.


Two types of pickups are shown in the photographs—one is the flat, rectangular type which can be placed on top of a unit or under a telephone (Lafayette Radio MS-16 at \$1.95 is one of these). The other kind of pickup is in the form of a small cylinder with a suction cup attached to one end (Allied Radio 59R047 at \$1.50).

Basic Uses. When a pickup is mounted on the receiver end of a telephone hand-set (or, if it's the flat type, placed underneath), it picks up the telephone signals by induction. The output of the pickup depends on the strength of the


inductive field it is in, and is quite low when used to pick up telephone conversations. However, almost any amplifier or tape recorder has sufficient gain to produce a good output. (Be sure to check federal, state, and telephone company regulations before recording telephone conversations; in many cases, it is illegal.)

The impedance of the pickup is several thousand ohms, and it can be connected directly to a hi-fi amplifier or simple transistor amplifier for group listening to long-distance family calls or business "conference" calls. The Lafayette Radio PK-543 transistor amplifier (\$4.95) will provide sufficient gain with the pickup (100 mw.) to drive a speaker. If you have a tape recorder with a "monitor" function, it can also be used.

Tape Recording Techniques. Since the pickup is really nothing more than an "inductive sensor," why not use it to "sense" the inductive field of a speaker coil? This is very easy to do: The speaker field is so strong that it's not even necessary for the pickup to be in close proximity—the speaker grille of a radio or phonograph is usually close enough.



A tachometer based on a pickup is easy to construct following the information in the text. Either the relative or—with calibration—actual rpm can be read.

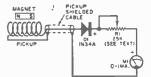


Flat type pickups can be placed under a telephone as above. By connecting the pickup to an amplifier, you can monitor family, business conference calls.

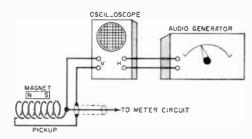
Just place the pickup against the speaker grille. plug the cable into the microphone jack of the recorder, and adjust speaker and recorder volume as desired. Unlike a microphone, the pickup will not record speaker distortion and room noise; this setup also allows you to monitor while recording.

The "Induc-Tach." It is very often desirable to know the speed of a motor or engine. "Go-Kart." quarter-midget racer, and hot-rod competitors, for example, need a means of determining whether a given engine modification results in higher engine speed or acceleration. The pickup, especially with magneto-operated engines, provides a simple, inexpensive way to read relative engine rpm, and, with a little extra trouble, can be calibrated to read actual rpm.

The photo above shows a pickup attached to a lawn mower magneto engine in such a position that the magnets on the flywheel pass by the pickup on each revolution. Relative rpm can be read by connecting a diode rectifier, potentiometer, and 0-1 ma. meter as shown in the schematic. The reading will depend on meter sensitivity, magnet strength, pickup proximity and orientation, rpm,



A circuit for reading relative rpm is shown at the left. A signal is picked up from rotating magnets on the engine or the motor.



A pickup tachometer can be calibrated with an oscilloscope and audio generator. With a bit of work, a meter scale can be drawn which shows actual rpm.

and the value of the potentiometer (R1). For slow speeds and small magnets,

R1 may not be needed. If required, R1 should be adjusted to full scale at maximum rpm; it can be replaced with a fixed, ½-watt resistor if desired.

For spark engines or motors, it is necessary to place a magnet on the shaft (Continued on page 113)



9-1/2"HARP (FOR SHADE -8"HIGH AND 12"WIDE AT BOTTOM

1/8-PIPE THREADS

PIPE 3/8"0.D.

LOCK NUT

LAMP CORD

CONNECT LEADS TO HT VOLT

RADIO CABINET

THIS IDEA can best be called a "space saver." It all started when I began to wonder why an AM radio and a bedside lamp both had to take up valuable space on a night table. Wasn't there some way they could be combined without destroying the usefulness of either object?

The answer turned out to be quite simple, as the photo shows. I took a 6½" length of a square walnut wood post that I had lying around my workshop, drilled a hole through the center, and pushed a threaded brass rod into the hole so that portions of it extended from either end. (This brass tubing—cut to certain lengths

# LAMP TOPS RADIO

and already threaded—is available from practically any electrical supply house, and at a very reasonable price.) Then I cut a square of "Non-Skid" (an "under-the-rug" rubbery material) for use as a "washer" between the bottom of the post and the top of the plastic radio cabinet.

Before you "top" your radio with a lamp, check the thickness of the cabinet. If it's quite thin, it might be advisable to put a piece of Masonite under the metal washer inside the cabinet. This will relieve the strain on the cabinet in case someone should bump into the lamp.

The lamp is wired to the a.c. input of the radio and controlled by its own on/off switch. To eliminate a possible shock hazard, there should be no contact between the "harp" of the lamp and the radio chassis.

—Art Trauffer

Drill a hole through a wood post to hold the lamp the desired distance above the radio cabinet. Buy the brass pipe first, since every length may not be stocked at your local electrical supply house. The pipe is already threaded to fit the lamp socket, so you will only need one extra nut and metal washer.

STANDARD LAMP SOCKET WITH SWITCH

WALNUT POST

2"x 2"x 6-1/2

SQUARE SOFT WASHER

1-1/2"DIA METAL WASHER

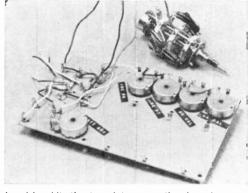


Something new in a "vacuum-tube" voltmeter—battery operation permits complete freedom from power cord connection to 117 volts a.c.

A NEW instrument, which combines the sensitivity of a VTVM with the operational advantages of a conventional VOM, has been introduced by the Product Research Division of DeVry Technical Institute (4141 Belmont Ave., Chicago 41, Ill.). Known as a TRVM (transistorized voltmeter), the unit features compact size, complete portability and freedom from 117-volt a.c. lines, and an input resistance close to 10 megohms. Weighing only  $4\frac{1}{2}$  pounds, the TRVM is small  $(7\frac{3}{4}$ " x  $5\frac{1}{2}$ " x  $4\frac{1}{2}$ ") and will operate from its self-contained battery pack up to 1000 hours.

When used as an a.c. voltmeter, the TRVM has a response within 1.5 db from 10 cycles to 500 kilocycles. The a.c. ranges include 0-5, 0-50, 0-500, and 0-1000 volts; d.c. full-scale ranges are 1, 10, 100, and 1000 volts. Current-measuring (d.c.) capabilities are 0-50, 0-500, 0-5000, and 0-50,000 microamperes. External accessory shunts permit full-scale current readings of 500 milliamperes and 5 amperes.

On the a.c. voltage scale the input impedance is 650,000 ohms (5-volt scale) and 2.0 megohms (all other scales).




In wiring kit, the transistor mounting board comes first, then the Range and Battery Off switches.

The d.c. input resistance is about 10 megohms on all scales except the 1-volt range where it is 920,000 ohms.


As an ohmmeter, the TRVM has ranges of 0-10,000 and 0-100,000 ohms, and 0-1 megohm and 0-10 megohms.

The Circuit. The TRVM has a unique circuit that provides burn-out protection for the meter movement. High-quality silicon transistors are used in a temperature-compensated differential




Although this behind-the-panel view makes the TRVM look like a hodgepodge, the kit goes together smoothly, with no problems.

If you have a Dymo tape imprinter, you can put it to work keeping track of the rear panel calibration adjustment holes.



The small size of the DeVry TRVM can be realized by comparing it with an ordinary wrist watch. Test lead input jacks are mounted just below the Function and Zero Adjust knobs.



amplifier arrangement. Each "side" of the amplifier utilizes two transistors a common-emitter stage direct-coupled to, and driving, an emitter-follower. Adequate inverse feedback insures stable operation and good frequency response. Precision resistors are used in the voltage divider and calibration networks.

Kit or Wired. The TRVM is sold completely wired and tested for \$89.50, but those who like to build equipment can save themselves \$25.00 by investing in the kit version at \$64.50. Two manuals accompany the kit: a carefully detailed "Assembly Manual," and a very useful "Operational Manual."

The kit is easily assembled in about six hours. Calibration is particularly important, and the builder should expect to spend at least an hour double-checking each step in the calibration procedure to insure accuracy. A TRVM

built in the POPULAR ELECTRONICS lab was assembled in 5¼ hours while 45 minutes were spent in calibration. Its accuracy was comparable to a factorywired VTVM selling at the kit price.

Applications. From the experimenter's viewpoint, the TRVM is ideal for general bench and service work. The meter is large, while the instrument itself is remarkably small. Complete freedom from 117-volt a.c. lines means operation in field, including on-the-spot tests of mobile radio equipment (CB or ham); shipboard installations, including marine radios, depth finders, etc.; and ordinary AM and FM auto radios.

Ease of operation is assured by only four front panel controls. The "Ohms Adjust" is coaxially mounted with the "Range" switch. The "Zero Adjust" control is coaxially mounted with the "Function" switch. A single pair of color-coded leads is used for all measurements, permitting switching of mode of operation with an absolute minimum of bother.

If you're thinking of replacing that VOM, or looking for a portable VTVM, the DeVry TRVM is worthy of your serious consideration.



EVERAL years ago, POPULAR ELECTRONICS' Editors decided to devote a part of each August issue to a directory of CB equipment. Throughout the intervening years, it has been fascinating to watch the rapid succession of technical improvement in CB geat. Despite the criticism leveled at CB today (sour grapes variety), its radio gear is somewhat more advanced technically than that of most other communications services. Since our last directory was published, great strides have been made in the use of selective calling, double-sideband with reduced carrier, and even single-sideband suppressed carrier. Receiver selectivity is being improved and antennas are more efficient. Cost has been held down and in some areas slightly reduced. In the following pages is a product-by-product listing of every item of interest to a CB'er—we hope you find it of value.



# TRANSMITTERS AND TRANSCEIVERS

Equipment that may be licensed under Part 19 of the Federal Communications Commission's Rules and Regulations (more than 100 milliwatts input, but less than 5 watts input)

# **ALLIED RADIO CORPORATION**

100 N. Western Ave., Chicago 80, Ill.



Model C-22 (Knight-Kit)

\$69.95 (kif, less crystals)

5-channel, crystal-controlled transmit and receive plus tunable receiver; universal power supply (117- and 12-volt); 9-tube performance superhet (no r.f. stoge, 2 1650-kc. l.f. stages); series noise limiter; adjustable squelch; ceramic mike; pi-network output;  $10\frac{3}{4} \times 10\frac{1}{2} \times 4\frac{1}{2}$ ; 12 lb.; available with only 117-volt power supply for \$64.95; numerous accessories available.

Model KG-4000 (Knight-Kit)

\$59.95 (kit)



I-chonnel, crystal-controlled fransmit and receive; 1-watt input; transistorized (9 transistors and 3 diades); battery operated with 8 easily obtainable "C" cells (or rechargeable substitutions); superhell receiver (1 r.f. and 2 455-kc. i.f. stages); noise limiter; adjustable squelch; receiver has 'Local-Distance' switching to adjust sensitivity; 103/g x 3/g x 4/2; about 13/g lb. Accessories; additional plug-in crystals and rechargeable batteries.

Knight KN-2550

\$99.95

6-channel; crystal-controlled transmit and receive plus panel-mounted crystal socket for extra transmit channel plus tunable receiver; 117-volt power supply; 10-tube performance superhet with 3 i.f. stages; Nuvistor r.f. stage; series noise limiter; adjustable squelch; ceramic mike; no relays—electronic switching; combination S-meter and output indicator;  $5 \times 111/2 \times 6/6$ , 14 lb.; mobile 12- or 6-volt power supplies available for \$11.95 (each).



Knight KN-2560

(not illustrated)

\$219.95

23-channel, crystal-controlled (frequency synthesis) transmit and receive; universal power supply (either 117- and 12-volt, or 117- and 6-volt); double-conversion superhet with crystal filter to achieve maximum selectivity; adjustable squelch; noise limiter; noise concelling ceramic mike; transmitter is double-sideband with reduced carrier radioting equivalent of 10 worths PEP (peak-envelope-power); S-meter and switching to read voltage and current to final amplifier in transmitter;  $51/2 \times 111/2 \times 93/4$ ; 15 lb.

### APELCO COMPANY

213 E. Grand Ave., So. San Francisco, Calif.



Model AR-10

\$219.50

10-channel, crystal-controlled (frequency synthesis) transmit and receive plus tunable receiver; universal power supply (117-and 12-volt); 11-tube perfarmance double-conversion superhet (1 r.f. stage, 1650-kc. conversion, 250-kc. conversion plus 1 i.f. stage); adjustable squelch (called "gate"); noise timiter; 5-meter and modulation indicator; pi-network output; ceramic mike; 9/2 x 51/4 x 111/2; 18 lb.

# B & K/MARK

1801 W. Belle Plaine, Chicago 13, III.



Model SSB-27 ("Sidewinder")

price n.a.

This is a single-sideband suppressed-carrier transmitter; up to 5 of the 46 possible SSB channels may be selected; all frequency-controlling crystals are in a temperature-regulated oven—long term stability better then 0.00015%; undesired sideband is more than 40 db down; crystal lattice filter for 35 db carrier suppression; receiver has 3-kc. selectivity; "Voice Lock" control on panel allows plus or minus 200-cycle variation for precise SSB netting; 117- or 12-volt power supply.

# BIGGS ELECTRONICS, INC.

1328 Pulaski St., Peru, III.

La Salle Model LA-101-AN

\$164.95 (net)

5-channel, crystal-controlled transmit and receive; universal

(117-, 12-, or 6-volt) pawer supply; 13-tube performance superhet (2 r.f. and 2 455-kc. i.f. stages) with Nuvistor front end; series noise limiter; adjustable squelch; ceramic mike; link-caupled output; 6 x 13 x 6.



A. J. BRISKIN, INC.

3252 F Street, San Diega 2, Calif.




# Tele-Mate 500

price n.a.

5-channel, crystal-controlled transmit and receive; 12-volt power supply (117-volt supply ovailable as Model Tele-Mate 500P); completely transistorized receiver and transmitter; receiver has r.f. stage and 3 455-kc. ceromic-filter i.f. stages; adjustable squelch; noise limiter always in circuit; pi-network output; ceramic mike.

# BROWNING LABORATORIES, INC.

100 Union Ave., Laconia, N. H.



# Compact (transmitter only)

\$84.50 (net)

11 crystal-controlled channels including special crystal socket an front panel permitting easy crystal change; 4 tubes; pinetwork output; neon output indicator; ceramic mike; moy only be used with units having "transmit" switching facilities;  $7 \times 5 \frac{1}{2} \times 9\frac{1}{2}$ ; 15 lb.



Model M-523 ("Drake")

\$260.00 (net)

23-channel, frequency-synthesis transmit and receive, also available as Model M-506 with 6 channels for \$199.50; separate unit (not shown) 12-volt power supply for mobile use, buyer may substitute 117-valt base station supply, or buy as extra unit for \$20.00; 13-tube performance double conversion superhet (cascade r.f. stage; 4.2-mc. conversion, 455-kc. canversion and 2 455-kc. i.f. stages); odjustable squelch; noise

limiter always in circuit; tone control on speaker box (separate unit, not shown); pi-network autput; TVI trap; ceramic mike;  $3 \times 37/8 \times 91/2$ .



Model R-2700A (receiver only)

\$149.00 (net)

All-channel bandspread receiver calibrated in frequencies and channel numbers plus 5 crystal-controlled channels; 117 volts only; 15-tube performance double-canversion superhet; adjustable series noise limiter; adjustable squelch; S-meter; delayed a.v.c.; antenna tuning adjustment on front panel; 7 x 15½ x 9½; 25 lb.



Model 23 Over S9 (transmitter anly) \$144.00 with 1 crystal to \$189.00 with all 23 crystals (net)

Provisions for 23-channel operation; 5 tubes, plus silicon rectifiers; metered for modulation percentage and SWR; "spotting" switch; speech clipper and splatter filter; ceramic mlke; "on-the-air" indicator; 7 x 9½ x 9½; 20 lb.

### CADRE INDUSTRIES CORP.

20 Valley St., Endicatt, N.Y.



### \$109.95 (suggested retail)

2-channel, crystal-controlled transmit and receive; rechorgeable battery power supply; 1 0-wott output; 11 transistors and 2 diodes; noise limiter; adjustable squelch; 2 lb.; numerous occessories avoilable including carrying strap, battery charger, special ontennos, etc.



Model 510

\$219.95 (suggested retail)

5-channel, crystal-controlled transmit and receive, plus tunoble receiver (also available as Model 515 without tunoble receiver feature for \$199.50); salid-state \$117- and \$12-volt power supply (2 watts drain on receive and 8 watts drain on transmit), also available as Model 520 (\$12-volt power supply only at \$187.50); NO tubes; \$19 transistors and 8 diodes; double-conversion superhet; series naise limiter; adjustable squelch; pi-network autput; \$TV\$ trap; ceromic mike; \$4 x \$12 x \$6; \$6\$ lb; accessory power pack with recharging network and carrying handle available as Model 500-1 (\$34.95); batteries are \$21.90, extro.



# COMMAND ELECTRONICS MFG. CO.

3256 N. Pulaski Road, Chicago 41, Illinois

This company manufactures and distributes a wide variety of moderately-priced items. Included in their most recent product announcements were noise suppressors, channel selectors, antennas, body mounts, etc. Write the address above for details.

### DAVIS MANUFACTURING CO.

2072 La Jolla Drive, Stockton, Calif.



Model 5W6

\$229.50 (list)

6-channel, crystal-controlled transmit and receive; universal power supply (either 117-, 12, or 6-volt); 10-tube performance superher (1 r.f. stage and 1 455-kc. double-tuned i.f. stage); series gate noise limiter; adjustable squelch; carbon mike; pi-network output; modulation clipper and filter built-in;  $51/_2 \times 93/_4 \times 103/_4$ .

# DEMCO ELECTRONICS, INC.

Bristol, Ind.



# Travelier

Price n.a.

23-channel, crystal-controlled transmit; 4-channel crystal-controlled receive, plus tunable receiver; 12-volt power supply (117-volt supply avoilable as an accessory item); 14-tube perfarmance double-conversion superhet (1 r.f. stage, 3.5-mc. conversion, 600-kc. conversion, plus 2 i.f. stages); receiver has "calibration control" automatic noise limiter always in circuit; adjustable squelch; 5-meter; link-caupled output; 9½ x 5% x  $10\%_2$ .

# Satellite

Price n.a.

Identical to Sampson Model CB1A.

# DeWALD (United Scientific Labs., Inc.)

35-15 37th Ave., Long Island City 1, N. Y.



Model S-1050

\$119.95 (list)

6-channel, crystal-contro-led transmit and receive, plus tunable receiver; 117-volt power supply; 10-tube performance superhet with 3 i.f. stages and Nuvistor r.f. stage; series noise limiter; adjustable squelch; ceramic mike; S-meter and r.f. output meter; 6- and 12-volt power supplies are available (\$19.95 list).



Model TR-910 B ("Radio-Phone")

\$99.95 (list)

5-channel transmit; 117-volt supply; 10-tube performance, tunable superhet receiver (1 r.f. stage and 1 1750-kc. i.f. stage); series noise limiter; 5-meter; adjustable squelch; ceramic mike; link-coupled output; plate current meter; TVI trap;  $43_4$  x  $101_4$  x  $63_6$ ; 9 lb. Accessories: 6- or 12-volt mobile power supply (\$19.95 list).

# ECHO COMMUNICATIONS, INC.

Box 223, Cedarburg, Wisc.



Echo 880

\$139.00 (list)

12-channel crystal-controlled transmit (including 1 externally-mounted crystal socket); tunable receiver with "spotting" circuit; universal power supply (117-, 12- and 6-volt); 13-tube performance double-conversation superhet (1 r.f. stage, 3.5-mc. conversion, 595-kc. conversion and 2 i.f. stages); adjustable squelch; S-meter; noise clipper always in circuit; ceramic mike; link-coupled output; modulation indicator; 5 x 7 x 12; 9 lb.



# EICO (Electronic Instrument Co., Inc.)

33-00 Northern Blvd., Long Island City 1, N. Y.

Aodel 770/771/772

Model 770: \$79.95 (kit) and \$109.95 (wired). Others: \$89.95 (kit) and \$119.95 (wired)

4-channel, crystal-controlled transmit; 1-channel crystal-controlled receive, plus tunable receiver; 117-volt power supply; 10-tube performance superhet (1 r.f. and 2 1750-kc. i.f. stages); series noise limiter; adjustable squelch; ceramic mike; neon output indicator; pi-network output; 6 x 8½ x 9; 10 lb. Model 771 has 117- and 6-volt power supply. Madel 772 has 117- and 12-volt power supply.



# Model 777

Price n.a.

4-channel, crystal-controlled transmit and receive plus tunable receiver with spotting switch; universal power supply (117-, 12- and 6-volt); 10-tube perfarmance double-conversion (1 r.f. stage, 1750-kc. conversion, plus 262-kc. conversion) superhet; series noise limiter, adjustable squelch; pi-network output; 5-meter; ceramic mike.

# ELECTRONICS COMMUNICATIONS INC. (e.c.i.)

325 Na. Macquesten Pkwy., Mt. Vernan, N. Y.



Courier 1M

\$229,50

12-channel, crystal controlled transmit; 4-channel fixed receive (no crystals) plus tunable receiver; 117- and 12-volt power supply; 15-tube performance triple-conversion superhet (1 r.f. stage, 10-.4-mc. conversion, 1505-kc. conversion, 2 262-kc. i.f. stages); r.f. gain control; series noise limiter; adjustable squelch; S-meter and autput indicator; ceramic mike; 4¾ x 14¼ x 7½; 14 lb. Accessories: 23 position crystal switch for transmit, base station mike.



Fleet Courier

\$159.50

5-channel, crystal-controlled transmit and receive; 11-tube performance superhet (2 r.f. stages and 2 455-kc. i.f. stages); universal power supply (117- and 12-volt); noise clipper; adjustable squelch; ceramic mike;  $4 V_2 \times 8 V_4 \times 11$ .

### GC ELECTRONICS CO.

400 South Wyman St., Rockford, III.

Globe Master

\$229.95 (net)



11-channel, crystal-controlled transmit and receive plus tunable receiver; "spotling" switch; universal power supply (either 117- and 12-valt, or 117- and 6-valt ovoilable at the same price); 14-tube performance double-conversion superhet; series noise limiter; adjustable squelch; ceramic mike; speech clipping and filtering for effective modulation; pi-network output; S-meter; 11½ x 4½ x 10; 16 lb.



### Globe Star

\$159.95 (net)

5-channel, crystal-controlled transmit and receive; universal power supply (either 117- and 12-volt, or 117- and 6-volt available at the same price); 11-tube performance double-conversion superhet (1 r.f. stage, 1680-kc. canversion, and 1 262-kc. i.f. stage); series gate noise limiter; adjustable squelch; ceramic mike; pi-netwark output,  $_{\rm a}V_2 \times 9 \times 9V_2$ ; 13½ lb.

# GENERAL RADIOTELEPHONE CO.

3501 Burbank Blvd., Burbank, Calif.



# Model MC-5

\$199.95 (net)

6-channel transmit plus front panel connection for 7th crystal; 4 crystal-controlled receive channels plus tunable receiver; universal (117-, 12- and 6-valt) power supply; 10-tube performance superhet (2 r.f. and 2 452-kc. i.f. stages) including special crystal mixer; series noise limiter; adjustable squelch; ceramic mike; pi-network output, metered output indicator; autput jack to remote speaker; sliding variable tone generator for "calling"; "Local-Dist" switch reduces receiver sensitivity; 4½ x 8½ x 10½; 15 lb. Accessories: 12- or 6-valt power cables (\$4.451).

# Model MC5-SB

\$229.95 (net)

Similar to obove, but capable of receiving SSB signals; no transmitting facilities other than regular AM; squelch control replaced by r.f. gain control; separate switch on front panel re-inserts carrier for SSB reception.



### **GEM ELECTRONICS**

34 Hempstead Tpke., Farmingdale, L.I., N.Y.

Manhattan

\$124.95

Identical to Echa Model 880.

# GONSET

801 South Main St., Burbank, Calif.



Model G-14

\$149.50 (net)

4-channel, crystal-controlled transmit and receive; universal power supply (117 and 12 volts, but may be internally modified for 6-volt operation); 11-tube performance double-conversion superhet (1 r.f. stage, 1650-kc. conversion, and 2 455-kc. i.f. stages); series gate noise limiter; adjustable squelch; ceramic mike; pi-network output; TVI filter; output indicator; 4 x 7 x 11<sup>1</sup>/<sub>4</sub>; 11 lb.



Model G-15

\$199.50 (net)

4-chennel, crystal-controlled transmit and receive, plus tunable receiver; built-in "spotting" switch; universal power supply (117 and 12 volts, but may be internally modified for 6-volt operation); 12-tube performance double-conversion superhet (1 r.f. stage, 1650-kc. conversion, and 2 455-kc. i.f. stages); series gate noise limiter; adjustable squelch; voltage regulator tube; ceromic mike; pi-network output; TVI filter; 5-meter and output indicator; 4 x 7 x 111/4; 11 lb.

# HALLICRAFTERS CO.

5th and Kastner Avenues, Chicago 24, 111.



### Model CB-3A

\$159.50

8-channel, crystal-controlled transmit and receive; universal power supply (either 117- and 12-volt, or 117- and 6-volt); 10-tube performance double conversion superhet (1 r.f. stage, 1650-kc. conversion, 1 262-kc. i.f. stage); series noise limiter, adjustable squelch; ceramic mike; S-meter is optional extra at \$8.95; pi-network output; TVI filter; neon bulb output indicator;  $5 \times 12 \times 8$ ; 13 lb.



Model CB-5

\$199.95

6-channel, crystol-controlled transmit and receive; 12-volt d.c. power supply only (optional a.c. power supply ond base station pedestal is \$49.95!, 15-transistors in receiver section; 3 low drain tubes in transmitter section; double-conversion superhet (1650-kc. ond 455-kc. i.f. stages); automatic noise clipping; adjustable squelch; ceromic mike; pi-network output; accessories include partable battery pack and tane-coded squelch;  $10/4 \times 3/4 \times 8/4$ ; 63/4 lb.

# HALLMARK INSTRUMENTS

6612 Denton Drive, Dallas, Texas

Hallmark 512

\$149.50 (list)



12-channel, crystal-controlled transmit and receive; universal power supply (117- and 12-volf); 10-tube performance superhet (1 r.f. stage and 1 455-kc. i.f. stage); noise limiter, adjustable squelch; ceramic mike; pi-network output; S-meter;  $12 \times 7 \times 5\%$ ; 15 lb.

# HAMMARLUND MFG. CO.

53 West 23rd St., New York 10, N. Y.



Model CB-Six

\$179.50

6-channel, crystal-controlled transmit and receive; superhet receiver with plus or minus 3-kc. vernier tuning adjustment an front ponel; other details not released at press time.

Model CB-23

\$249.50

23-channel, crystal-controlled transmit and receive using special crystal-fixed circuitry; universal power supply (117 and 12 volts); 11-tube performance double-conversion superhet (1 r.f. stage; 1650-kc. conversion, 1 262-kc. i.f. stage); series noise limiter; adjustable squelch; ceramic mike; 5-meter and output indicator; headphone lack on front panel; plus or minus 3-kc. vernier tuning control on receive.



Model HQ-105 TRS

\$224.50 (built-in speaker)

1-channel transmit (see below); tunable communications-style receiver covering 540 kc. to 30.0 mc. (identical to standard receivers in the Hammarlund line), including bandspread, O-multiplier, S-meter, noise limiter, etc. This model has builtin speaker (also available without); 9 7/16 x 16½ x 9½; 30 lb. Accessories: see separate listing for OCT-X 8-channel crystal selector (\$15.95), external speaker (\$14.95), clack timer (\$9.95).



HEATH CO.

Benton Harbor, Mich.



#### Model GW-11A

\$69.95 (kit)

3-channel transmit and 1-channel crystal-control receive plus tunable receiver; 117-volt power supply (available for either 12- or 6-volts at same price); 9-tube performance superhet (no r.f. stage, 1 455-kc. i.f. stage); series noise limiter; adjustable squelch; ceramic mike; link-coupled output; transmit indicator; S-meter; 41/2 x 131/2 x 53/4; 73/4 lb., available completely wired for \$99.95 (117-volt power supply) or \$104.93 (12- or 6-volt power supply).



Model GW-12A

\$39.95 (kit)

1-channel, crystal-controlled transmit and receive; 117-volt power supply (available for 117-volts only at this price; 117-, 12- and 6-volt version casts \$44.95—unassembled kit); superhet receiver; series gate noise limiter; adjustable squelch; ceramic mike; 53% x 8 x 8; 71% lb.; available campletely wired for \$79.95 [117-volt power supply] and \$84.95 12- and 6-volt power supply].

Model GW-22A

\$59.95 (kit) \$99.95 (assembled)

5-channel, crystal-controlled transmit and receive; 117-volt power supply (available far either 12- or 6-volts at \$89.95); 10-tube performance superhet (1 r.f. stage and 1 455-kc. 1.f. stage); adjustable squelch; noise limiter always in circuit; link-coupled output; ceramic mike;  $91/4 \times 61/4 \times 91/2$ ; 10 lb.; available with built-in selective calling for \$84.95 (kit); or \$136.95 (assembled). Appearance similar to GW-12A.



Model GW-42A

\$119.95 (kit) \$189.95 (assembled)

5-channel, crystal-contralled transmit and receive, plus tunable receiver; universal power supply (117-, 12-, and 6-volt); 11-tube performance superhet (1 r.f. stage and 2 455-kc. i.f. stages); built-in tone squelch system with 4 front-panel selected tenes; noise limiter; adjustable squelch; ceramic mike; link-coupled output; 5-meter and modulation indicator; 5% x 17% x 10%; 22 lb.

Model GW-52 \$74.95 (kit)

1-channel, crystal-controlled transmit and receive; rechargeable battery power supply; superhet receiver (transistorizzd); adjustable squelch; 1-watt input to transmitter; earphone jack; TVI trap; 10 15/16 x 3½ x 1 11/16; 2½ lb.





Model MW-33 ("Marine")

\$89.95 (kit)

5-channel transmit and receive plus tunable receiver; universal power supply (117-, 12-, or 6-volt); 9-tube performance superhet (1 r.f. and 1 455-kc i.f. stage); series noise limiter; adjustable squelch; 5-meter or modulation indicator; link-coupled output; 4% x 113% x 11;  $141/_2$  lb

#### INTER-MARK CORPORATION

80-00 Cooper Ave., Brooklyn 27, N. Y.



(specs overleaf)



#### Cipher 1000

2-channel, crystal-cantralled transmit and receive; battery power supply (12 ''D'' cells—life about 120 hours); superhet receiver; adjustable squelch; naise limiter; 1-watt input to transmitter; ceramic mike;  $5V_2 \times 9 \times 3V_4$ ; 7 lb.

#### INTERNATIONAL CRYSTAL MFG. CO., INC.

18 North Lee, Oklahama City, Okla.



#### Model 10

\$79.50 (net)

3-channel, crystal-controlled transmit, plus tumable receiver; power supply sold separately for \$19.50 (specify 117, 12 or 6 volts when ordering); 10-tube performance superhet; series noise limiter; squelch attachment sold separately for \$4.95; ceramic mike; external speaker;  $3Y_6 \times 8 \times 7$ ; 5 b. Accessories: see text above, plus crystals, antennas, mounts, etc.



#### Model 50

\$159.50 (net)

3-channel, crystal-controlled transmit and 2-channel, crystal-controlled receive, plus tunable receiver; universal power supply (117, 12 and 6 volts); 12-tube performance double-conversion superhet; series naise limiter; adjustable squelch; ceramic mike; pi-network autput; modulation indicator;  $51/2 \times 81/2 \times 9$ ; 12 lb. Accessories: crystals, antennas, mounts, etc.



#### Model 100-C

\$209.50 (net)

12-channel, crystal-controlled transmit and 2-channel, crystol-controlled receive, plus tunable receiver; universal solid-state power supply (117-, 12- and 6-volt); 13-tube performance double-conversion superhet (1 r.f. stage), 10-mc. conversion, 455-kc. conversion, 1 455-kc. i.f. stage); special a.v.c. circuit (called A.S.C.); crystal filter on receive; audio filter; series noise limiter; adjustable squelch; ceramic mike; pi-network

output; built-in "calibrate" circuit;  $51/2 \times 81/2 \times 9$ ; 12 lb.; numerous accessaries.

#### Model 100-D

\$239.50 (net)

Similar in mast respects to Model 100-C, except far speech filtering and clipping an transmit; illuminated dial far ease of channel identification.

## INTERNATIONAL TELEPHONE AND TELEGRAPH CORP.

Bax 99, Lodi, New Jersey



#### Model 320

\$199.95 (list)

5-channel, crystal-cantrolled transmit and receive; universal power supply (117- and 12-valt); NO tubes; 17 transistars and 8 diades; double-canversian superhet (1 r.f. stage, 1680-kc. canversian, 455-kc. i.f. stages); adjustable squelch; noise clipper in circuit at all times; ceramic mike; pi-network output; TVI trap;  $11\frac{1}{6}$  x  $3\frac{1}{6}$  x  $5\frac{1}{6}$ ; 6 lb.

#### E. F. JOHNSON CO.

Waseca, Minn.



#### Viking Messenger

\$139.95

5-channel, crystal-controlled transmit and receive; available in a variety of power supply arrangements for 230, 117, 24, 12, or 6 volts; 9-tube performance superhet {1 r.f. and 1 455-kc. i.f. stage}; series noise limiter; adjustable squelch; ceramic mike; pi-network output; modulation indicator;  $5\frac{5}{8}$  x 7 x 11 $\frac{3}{8}$ ; 12 lb.; numerous accessories available.



Messenger Two

\$169.95

10-chonnel, crystal-controlled transmit and receive; available with either 117- and 12-volt, or 117- and 6-volt power supply; 9-tube performance superhet (1 r.f. and 1 455-kc. i.f. stage); series noise limiter; adjustable squelch; ceramic mike; pi-network output; modulation indicator; 5% x 7 x 11%; 12 lb.; numerous accessories available.

#### Personal Messenger

\$129.50

1-channel, crystal-controlled transmit and receive; bottery power supply (penlight cells



may be replaced with nickelcadmium battery at extra charge); superhet receiver; l-watt input to transmitter; noise limiter; adjustable squelch (labeled "Quiet" cantrol); provisions to connect to external antenna; headphone jack; numerous accessories are available.

#### KAAR ENGINEERING CORP.

2995 Middlefield Rd., Pala Alto, Calil.



#### Model TR-327

\$179.00 (FOB, Palo Alto)

4-channel, crystal-controlled transmit and receive, universal (117., 12- or 6-volt) pawer supply, 14-tube perfarmance superhet (1 r.f. and 2 455-kc. i.f. stoges); series natise limiter; adjustable squelch; ceramic mike; pi-network output; TVI trap; "Power" tuning control on front panel used to tune transmitter to maximum output; S-meter; special 2-tube a.v.c. circuit varies gain of receiver to minimize effects of noise and interference; 53% x 101/4 x 81/2; 16 lb. Accessaries: mounting hood (\$3.90) and various antennas.



#### Model TR-327A & B

\$199.00 (FOB, Palo Alto)

Similar to above, but Model A will tune standard AM broadcast in addition to 4-channel crystal-contralled transmit and receive. Model B (sold for \$189.00) has 5-channel, crystalcontrolled transmit and 2-channel, crystal-controlled receive, plus tunable receiver.

#### KELTNER ELECTRONICS, INC.

1045 W. Hampden, Englewood, Colo.



Model 500

\$249.95 (list)

5-channel, crystal-controlled transmit and receive; 12-volt power supply (only); all transistor, superhet receiver {1 r.f. stages}; adjustable squetch, S-meter; noise limiter always in circuit; pi-netwark autput; ceramic mike; electranic switching—ne relays;  $2\frac{1}{2}$  x 6 x  $5\frac{1}{2}$ ;  $4\frac{1}{2}$  lb.; same unit, but with built-in batteries and battery charger available for \$299.95 (list).

#### LAFAYETTE RADIO ELECTRONICS CORP.

111 Jericha Turnpike, Syasset, L. I., N. Y.



#### Model HE-15B

\$54.50 (net)

8-channel transmit; 117-volt supply; 8-tube performance superhet (1 r.f. and 1 1750-kc. i.f. stoge); odjustable series noise limiter; no squelch; ceramic mike (no push-to-tolk); link-coupled output; neon tube output iedicator; TVI trap; cathode current of transmitter metered from front panel jack;  $51/2 \times 101/4 \times 63/8$ ; 9 lb. Accessories: mabile power supplies for either 6 or 12 valts (\$10.95) and various antennas.



Model HE-20C

\$109.50 (net)

8-channel, crystal-controlled transmit and receive plus tunable receiver; universal (117- and 12-volt) power supply; 10-tube performance superhet (1 r.f. and 2 1650-kc. i.f. stages); series noise limiter; adjustable squelch; built-in selective call circuitry; "spotting" switch; ceramic mike; link-coupled output; TVI trap; output indicator; S-meter, 5½ x 12½ x 8; 14 lb.; numerous accessories available.

Model HE-75

\$66.50 (net)

1-channel, crystal-controlled transmit and receive; battery power supply (penlight cells may be replaced with nickel-cadmium battery at extra charge); superhet receiver; 1-watt input to transmitter; has "local-Distance" switch to conserve pawer; noise limiter; adjustable squelch; earphone jack; 3 x 8 x 2; sold with earphone and carrying case.



Model HE-90 (pl

(photo overleaf)

\$94.50 (net)

6-channel, crystal-cantrolled transmit and receive plus tunable receiver; 117-volt power supply (12-volt power supply available for \$11.50); superhet receiver with 2 i.f. stages; Nuvistor r.f. stage; noise limiter; adjustable squelch; S-meter; "spotting" switch on front panel; pi-network output; TVI trap; panel jack for plate current metering; ceramic mike; 11 $V_2 \times 5 \times 65\%$ ; 14 lb.; numerows accessories available.





#### MAXWELL ELECTRONICS CORP.

229 Garvon St., Garland, Texas



Model 27 C-3

\$159.50 (net) or \$149.50 (net) for single-channel model

3-channel, crystal-controlled transmit and receive; 117-volt power supply (other models available for 12 or 6 volts at same price); 13-tube performance superhet (2 high-gain r.f. and 1 455-kc. i.f. stage); noise clipper and series roise limiter; adjustable squelch; dynamic mike; link-coupled output;  $3\frac{1}{2} \times 7\frac{1}{6} \times 11\frac{1}{4}$ ; 6 lb. Accessories: battery eliminator converting 12-volt model to 117 volts (\$29.95) and various antennas.

#### MESUR-MATIC ELECTRONICS CORP.

Warner, New Hampshire



Saturn CBX 15

\$229.99

8-channel, crystal-controlled transmit and receive plus tunable receiver; universal power supply (117-, 12- and 6-volt); 11-tube performance double-conversion superhet (1 r.f. stage, 1650-kc. conversion, 1 262-kc. i.f. stage); rf. gain control; noise limiter; adjustable squelch; "spotting" control; earphone jock on front panel; S-meter; modulation meter; power autput meter; pi-network output; ceramic mike.

#### METROTEK ELECTRONICS, INC.

205 W. Cabarrus St., Raleigh, N. C.

Metrostar

\$169.95

8-channel, crystal-controlled transmit and receive plus tunable




receiver; universal power supply (117- and 12-volt); 9-tube performance double-conversion superhet (1 r.f. stage), 1650-kc. conversion, 455-kc. conversion and i.f. stage); crystal-controlled second oscillator; gated-audio noise-limiting squelch system; 5-meter; ceramic mike, pi-network output; no relays—electronic switching; 12 3/16 x 5/g x 9 7/16; 13 lb.



Space Station

Price n.a.

5-channel, crystal-controlled transmit and receive, plus tunable receiver; 117-volt power supply; superhet receiver; S-meter; accessory socket for plug-in Monocall Selective Call System; adjustable squelch; electronic switching—no relays; ceramic desk mike; 12 lb.



Starfire

\$124.95

5-channel, crystal-cantrolled transmit and receive plus tunable receiver; 117-volt power supply (12-volt mobile supply is available for \$18.00; 6- and 12-volt supply is \$22.70); 9-tube performance superhet (1 r.f. and 1 455-kc. i.f. stage); series noise limiter; adjustable squelch; pi-network output; ceramic mike; no relays—electronic switching; 11 3/16 x 63/4 x 83/4; 83/4 lb.

#### MIRATEL, INC.

Richardson St., New Brighton 12, Minn.



Madel C/R-117

\$198.50 (suggested retail)

5-channel, crystal-controlled transmit and receive; universal solid-state power supply (117-, 12-, or 6-volt); 12-tube performance superhet (1 r.f. and 2 455-kc. i.f. stages); series noise limiter; adjustable squelch; ceramic mike; pi-network output with TVI trap; metered to read percentage of modulation and corrier output; 5-meter; 5½ x 10½ x 10; 18 lb.

#### MULTI-ELMAC


21470 Coolidge Highway, Oak Park 37, Mich.



#### Model CD-5 ("Citi-fone")

\$134.50 (suggested retail)

5-channel, crystal-controlled transmit and receive; universal (117- and 12-, or 117- and 6-volt) power supply; 10-tube performance superhet (1 r.f. and 2 455-kc, i.f. stages); series noise limiter; adjustable "noise immune" squelch; ceramic mike; pi-network output; TVI trap; 4½ x 8 x 11; 15 lb. Accessories: various antennas.



#### Model CD-7 ("Citi-fone")

\$189.50 (suggested retail)

5-channel, crystal-controlled transmit and receive, plus tunable receiver; universal power supply (117- and 12-voll); superhet receiver; series noise limiter; adjustable "noise immune" squelch; ceramic mike; pi-network output; TVI trop; jock for external speaker or headphones; 5-meter and output indicator.

#### OLSON ELECTRONICS, INC.

840 S. Forge St., Akron 8, Ohio




#### Audio-Visual Spotter (Model RA-520)

\$119.95

12-channel crystal-controlled transmit (including 1 panet-mounted crystal sacket); 23-channel tunable receive featuring special "spotting" circuitry; universal power supply (117-, 12- and 6-volt); 13-tube performance dauble-conversion super-het (1 r.f. stages); adjustable squelch; 5-meter; noise clipper al-ways in circuit; ceramic mike; link-coupled autput; modulation indicator; 12- or 6-volt battery cables are \$2.95 extras; 5 x 7 x 12; 9 Lb.

#### PEARCE-SIMPSON, INC.

1385 N.W. 27th Ave., Miami 35, Fla.



#### Companion

\$189.50 (FOB, Miami)

5-channel, crystal-controlled transmit with extra crystal socket on front panel for 6th channel; 5-channel, crystal-controlled receiver, plus tunoble receiver; universal transistorized power supply (117 and 12 volts); 11-tube performance superhet (11 r.f. stage and 2 455-kc. i.f. stages); preset noise limiter; adjustable squelch; carban mike, transmit indicator light; link-coupled with reactance "tune-out" adjustment; durable plastic cabinet; 5 x 83/4 x 12/4; 81/4; 1b.



#### Escort

\$229.95 (tentative)

8-channel, crystal-controlled transmit and receive plus tunable receiver; universal power supply (#17- and 12-volt); 11-tube performance superhet; adjustable squelch; noise limiter; "spotting" switch; S-meter; pi-network output; ceramic mike; 111/2 x 4/4 x 9/12; 15 lb.

#### POLYTRONICS LAB, INC.

388 Getty Ave., Clifton, N. J.



#### Poly-Compact

\$149.95 (net)

4-channel, crystal-controlled transmit and receive; universal power supply; superhet receiver; noise limiter; adjustable squelch; 5-meter; electronic switchiag—no reloys;  $5 \times 6^{1}/x \times 11$ .



Poly-Comm "N"

\$189.50 (net)

4-channel, crystal-controlled transmit and receive; universal power supply (117, 12 and 6 valits), 12-tube performance double-conversion superhet (1 Nuvistor r.f. stage, 6.0-mc. conversion, 3 455-kc. i.f. stages); series gate noise limiter; adjustable squelch; ceramic mike; pi-network output; pital bubb autput indicator; TVI trap; extra rugged construction; 5 x 11 x  $7V_2$ ; 12½ lb.; also available with 8-channel, crystal-controlled transmit and receive for \$199.50.

#### Poly-Comm "Pro"

\$269.50 (net)

24-channel (1 channel for CAP), crystal-controlled transmit and receive; universal power supply; double-conversion superhet (1 r.f. stage, 6.0-mc. conversion, 455-kc. conversion, plus i.f. stages); built-in Q-Multiplier; adjustable squelch; naise limiter; S-meter and output indicator; pi-network output; ceramic mike; may be used for public address.







Poly-Comm Senior "23"

\$349.50 (net)

23-channel, crystal-controlled frequency-synthesis transmit and receive; vernier tuning on receive; universal power supply (117- and 12-volt); 14-tube double-conversion upperhet (1 r.f. stage, 6.0-mc. conversion, 455-kc. conversion and 2 i.f. stages); series gate noise limiter; adjustable squelch ceramic mike; pi-network output; 5-meter and output adiactor; electronic switching—no relays; built-in tone filter and selective calling system; message light; may be used as α public address system; 4½ x 12 x 8½; 14 lb.

#### RADIO CORPORATION OF AMERICA

Harrison, N. J.



Mark VIII

\$149.50 (list)

9-channel, crystal-contralled transmit and receive plus tunable receiver; 117-volt power supply (12- and 6-volt power supplies available as separate units for \$19.95); 9-tube performance superhet (1 r.f. and 2 i.f. stages); series noise limiter; adjustable squelch; TVI trap, ceramic mike; no relays—electronic switching; 31/2 x 111/4 x 8; 9 lb.

#### RADIO SHACK CORP.

730 Commonwealth Ave., Boston 17, Mass.

Model TRC-27A

\$89.95 (net)



3-channel, crystol-controlled transmit and receive; universal (117- and 12-volt) transistorized power supply; 11-tube performance superhet (1 r.f. and 2 455-kc. i.f. stages); series noise limiter; adjustable squelch; ceramic mike; pi-network output. Accessories: field strength meter (\$6.95) and various



Model TRC-5

\$69.95 (net)

5-channel, crystol-controlled transmit; 1-channel crystal-controlled receive, plus tunable receiver; 117-volt power supply (see below); superhet receiver; noise limiter; adjustable squelch; ceramic mike; no relays—electronic switching; 10 lb.; 12-volt pawer supply available for \$14.95.



Model TRC-8

\$109.95 (kit net)

8-channel, crystal-cantrolled transmit and receive, plus tunable receiver; universal power supply (117- and 12-volt); 9-tube performance double-canversion superhet (1 r.f. stage), 1650-kc. conversion, 455-kc. conversion, plus 1 i.f. stage); adjustable squelch; naise limiter always in circuit; S-meter and power input meter; pi-network output, ceramic mike; 4½, x 12 x 8½; 12 lb.; avoilable as a completely wired unit for \$139.95.

#### RAYTHEON COMPANY

213 East Grand Ave., So. San Francisco, Calif.



10-channel, crystal-controlled (frequency synthesis) transmit and receive, plus tunable receiver; universal pawer supply (117- or 12-volt); double-conversion superhet (1 r.f. stage, 1650-kc. conversion plus 1 i.f. stage); noise limiter; adjustable squelch; carbon mike; pi-network output; 5-meter and modulation indicator; 101/<sub>8</sub> x 51/<sub>8</sub> x 107/<sub>8</sub>; 18 1b.

#### RAYTHEON COMPANY

Westwood, Mass.

Ray-Tel TWR-3 (appearance same as RayCom II)

\$219.95 (list)

10-channel, crystal-controlled (frequency synthesis) transmit and receive plus tunable receiver; universal power supply superhet (1 r.f. stage, 1650-kc. conversion, 250-kc. conversion (117- and 12-volt); 11-tube performance double-conversion plus 1 i.f. stage); adjustable squelch; noise limiter; S-meter and modulation indicator; pi-network autput; ceramic mike;  $12 \times 6 \times 107/8$ ; 18 lb.



Ray-Tel TWR-2

\$159.95 (list)

5-channel, crystal-controlled transmit and receive; universal power supply (117 and 12 volts); 10-tube performance double-conversion superhet; series noise limiter; adjustable squelch; special carbon mike; pi-network output; pilot-bulb output indicator; transmitter filaments may be switched off at front panel during "standby" periods; no relays—electronic switching; auxiliary speaker connections; 5 x 9½ x 8¼; 12½ lb.

#### REGENCY ELECTRONICS, INC.

7900 Pendleton Pike, Indianapolis 26, Ind.



Model CB-27

\$124.95 (12- and 6-volt units available at same price)

2-channel transmit; tunable receiver; 117-volt pewer supply (other models available); 9-tube performance double-conversion superhet; series noise limiter; adjustable squelch; ceramic mike; pi-network output; neon-bulb output indicator; 4½ x 6½ x 8¾; 8¾ lb. Accessory: Model CS-6 crystal switch adds 5 more channels (\$119.95, list).



August, 1963

#### Range Gain

23-channel, crystal-controlled (frequency synthesis) transmit and receive with 3.5-kc. vernier tuning control on front panel; universal power supply (117- and 12-volt, or 117- and 6-volt); double-conversion superhet (1 r.f. stage; 7.5-mc. conversion; 260-kc. conversion, plus 2 i.f. stages, plus crystal filter in first conversion stage); adjustable squel-h; adjustable noise limiter; 5-meter; double-sideband seduced carrier transmitter (approximately 6 db down); voltage and current to final amplifier read from panel meter, final tuning control of transmitter on front panel; pi-L network output; about 10 watts peak-envelope-power (P.E.P.) output; ceramic mike; 11½ x 5½ x 9¾;

#### ROSS LABORATORIES, INC.

124 Lakeside Ave., Seattle 22, Wash.

Model 400

1-channel, crystal-controlled transmit and receive; hand-held battery-oerated transceiver with 1.5 watts input; superhet receiver; automatic noise limiter; adjustable squelch; may be used with penlight cells; may be used to be used.

alkaline pattery pack (\$4.00).



\$164.50 (net)

#### SAMPSON CCMPANY

2244 S. Western Ave., Chicago 8, III.





Transmitter

Model CB1A \$377.80 (complete station)

Base station; transmitter is 23-charmel, crystal-controlled; 117-volf power supply; external crystal socket for test purposes; pi-network output; plate current and voltage meter; modulation indicator; 6 x 11 x 71/4; (may be purchased separately for \$159.95). Receiver (separate unit) has 5-channel, crystal-controlled plus tunable receive; 117-volt power supply; 14-tube performance double-conversion superhet [2 r.f. stages, 10.7-mc. conversion, 2 455-kc. i.f. stages); series gate noise limiter; adjustable squelch; "Local-Distant" sensitivity switch; 6 x 11 x 71/4 (may be purchased separately for \$159.95). Power-VSWR meter sits atop separate speaker (\$15.95); measures power output into dummy load; measures VSWR (directly); available for \$41.95.



Fonet 102B

1 channel, crystal-controlled tronsmit and receive; battery power supply (6 penlight cells); superhet receiver; battery life indicator; earphone jock; 240 milliwatts input to transmitter; sold with carrying case and strap; 19 oz.



#### SONAR RADIO CORP.

3050 West 21st St., Broaklyn 24, N. Y.



Model "E"

\$179.50 (net)

8-channel, crystal-controlled transmit and receive plus tunable receiver; universal (117-, 12- and 6-volt) power supply; 11-tube performance superhet (1 r.f. and 2 455-kc. i.f. stages); series noise limiter; adjustable squelch; ceramic mike; pi-network output; pilot-bulb output indicator;  $43\frac{4}{4} \times 91/2 \times 11/4;$  9 lb. Accessories: 5-meter (\$17.95) and various antennas.



Model "G"

\$229.50 (net)

8-chonnel, crystal-controlled transmit and receive, plus tunable receiver; universal power supply (either 117 and 12, or 117 and 6 volts); 10-tube performance double-conversion superhet; series noise limiter; adjustable squetch; transmit "spotting" switch on front panel; 5-meter and output indicator; ceramic mike, pi-network output; TVI filtered; 43½ x 91½ x 111½; 9 lb. Accessories: antennas, noise suppression kits and mounts.

#### TECRAFT SALES CORP.

Box 84 South Hackensack, N. I.




#### Folcon Rodiophone Mk V

\$169.95

5-channel transmit with tunable receiver, plus 1 crystal-controlled receive channel; universal (117-, 12- and 6-volt) power supply; 13-tube performance double-conversion superhet; series noise limiter; adjustable squelch; ceromic mike; pi-network output; plate current metered in transmitter; r.f. gain control may be purchased with special "TNS" noise-eliminating and squelch circuit built in (\$20.00);  $5\frac{1}{2} \times 11\frac{1}{4} \times 9\frac{3}{2}$ ; 12 lb.

#### TRAM ELECTRONICS, INC.

Box 187, Winnisquam, N. H.



#### Model TR-27B

\$265.00

8-channel, crystal-controlled transmit and receive, plus tunable receiver; 117-volt power supply; 14-tube performance double-conversion superhet (2 r.f. stages, 4.5-mc. conversion, 2 455-kc. i.f. stages); series noise limiter; adjustable squelch; ceramic mike; pi-network output; 5-meter and modulation indicator; TVI trap; "spotting" switch; built-in speech compression; external speaker connections; 71/4 x 151/2 x 93/4; 23 lb.

#### Model TR-27C

\$320.00

23-channel, crystal-controlled transmit; 1-channel crystal-controlled receive using panel-mounted sacket; otherwise same as Model TR-27B.



#### Model TR-70B

\$246.50

8-channel, crystal-controlled transmit including 1 channel through panel mounted external socket; 8-channel crystal-controlled receive plus tunable receiver; solid-state power supply for either 12 or 6 valts, positive or negative ground; 14-tube performance double-conversion superhet (2 r.f. stages, 4.5-mc. conversion, 2 455-kc. i.f. stages); noise limiter; adjustable squelch; ceramic microphone; pi-network output; 5-meter; modulation indicator; TVI trap; 5% x 11 x 9; 17 lb.


#### Model TR-70C

\$288.00

23-channel, crystal-controlled transmit, 1-channel crystal-controlled receive using panel-mounted socket, otherwise some as Model TR-70B.

#### UTICA COMMUNICATIONS CORP.

2917 W. Irving Park Rd., Chicago 18, III.



Model MC-27

\$179.50

6-chonnel, crystal-controlled transmit and receive; universal power supply (117, 12 and 6 volts); 10-tube performance double-conversion superhet (1 r.f. stage, 1680-xc. conversion, 1 266-kc. i.f. stage); noise limiter; adjustable squeich; ceramic mike; link-coupled output; 4 x 117/6 x 7; 11 lb. Accessories: antennas (see separate listing), mounting brackets (\$4.95) and power cables (\$4.80, each).



Model T&C II

\$199.95

6-channel, crystal-controlled transmit (1 channel is a spare socket on the front panel) and receive, plus tueable receiver; universal power supply (117, 12 and 6 volts); 13-tube-and-transistor performance double-conversion superhet (1 r.f. stage, 1680-kc. conversion, 1 266-kc. i.f. stage); noise limiter; odjustable squetch; 5-meter and output indicator; link-coupled output; 4 x 13 x 7; 12 lb.

#### VOCALINE COMPANY OF AMERICA, INC.


Old Saybrook, Conn.



Model ED-276

\$249.95 (list)

6-channel, crystal-controlled transmit (1 channel is a socket on the front ponel) and receive, plus tunable receiver; universal solid-state power supply (117 and 12 volts); transistorized double-conversion receiver; noise limiter and combined adjustable squelch and sensitivity; receiver has fine-tuning front-ponel adjustment when used for "Crystal Receive"; tubes used in transmitter section;  $53/8 \times 93/8 \times 93/8 : 143/2$  lb.



Model ED-27M

\$189.50 (list)

4-channel, crystal-controlled transmit and receive; universal transistorized power supply (117, 12, and 6 volts); 12-tube performance double-conversion superhet (1 r.f. stage, 4.0-mc. conversion, 1 455-kc. i.f. stage); noise pulse suppressor; patented "Vocatron" noise-immune adjustable squelch; ceramic mike; pi-network output; pilot-bulb output indicator;  $51/4 \times 91/4 \times 81/4$ ; 11 lb



Model PT-27 ("Commaire")

\$199.95 (list)

4-channel, crystal-controlled transmit and receive—plus tunable CB receiver—plus standard broadcast-band AM reception; rechargeable dry-battery power supply; transistorized double-conversion superhet receiver; 2-tube transmitter with about 1-watt input; noise limiter; squelth switched "ini" or "out"; ceramic mike; p'-network output; crystal diode rectifier operates special power meter oftached to antenna circuit; built-in flashlight; 9 x 4 x 11; 111/2 lb.

#### WEBSTER MANUFACTURING


317 Roebling Rd., South Son Francisco, Calif.



Model "411"

\$169.95 (list)

4-channel, crystal-controlled transmit and receive; universal (117- and 12-volt) power supply; 9-tube performance superhet (1 r.f. and 1 455-kc. i f. stage); series noise limiter; adjustable squelch; carbon mike; pi-metwork output; pilot-bulb output indicator; 5 x 9½ x 8½; 12½ lb. Accessories: various antennas.



Model 412

\$174.50 (list)

6-channel, crystal-controlled transmit and receive, including 1 channel crystal socket (transmit and receive) on front ponel; universal power supply (117- and 12-volt); superhet receiver; noise limiter; adjustable squelcr; pre-wired to accept monufacturers selective calling system; S-meter; restricted oudio response on transmit; pi-network output;  $9\frac{7}{8} \times 5\frac{1}{4} \times 11\frac{1}{2}$ ;  $12\frac{1}{2}$  15

Model "440"

\$219.50 (list)

10-channel, crystal-controlled transmit and receive, plus tunable receiver; universal (117- and 12-volt) power supply; double-conversion superhet (1-r,f, stage; 1650-kc, conversion, 1-250-kc, i.f. stage); naise limiter; adjustable squelch; carbon



mike; pi-network autput; S-meter and power output indicator; requires only 1 crystal per channel since unit has built-in "frequency synthesizing" circuit.



#### **CB STATION ACCESSORIES**

Included in this section of the Buyer's Guide are test instruments, selective-calling attachments, speech filters and compressors, etc. All product descriptions are necessarily short and the reader is urged to write the manufacturer for more detailed specifications.

#### ALLIED RADIO

100 N. Western Ave., Chicago 80, III.



Model Ten-2 (Knight-Kit)

\$29.95 (kit)

Measures true power output to 5 watts (direct readings) with 50-ohm load; measures VSWR (direct readings), measures percentoges of positive and negative modulation; with built-in antenna can be used as relative field strength meter; checks crystal activity; can be used as signal monitor, audia generator and code practice oscillator.

#### AQUASPACE DEVELOPMENT

Box 586, Canoga Park, Calif.

Citizen Converter (Model 6c)

\$19.95



For mobile use; converts CB band to AM auto radio band (840-1100 kc.); self-contained mercury battery power supply; uses auta radia antenna.

#### BIGGS ELECTRONICS, INC.

1328 Pulaski St., Peru, III.



Standing Wave-Power-Meter

\$24.05 (00)

Measures VSWR (direct readings) and when terminated with non-inductive load will read power output in wotts. Must be connected to transmitter with very short (not over 1 foot) piece of coax cable. May be left in tronsmission line at all times without ill effects.

#### BUSINESS RADIO CO., INC.

P.O. Box 5652, Minneapalis 17, Minn.



Noistop (Model 612)

\$16.95 (net)

Special noise-eliminating and squelch circuit mounted in  $1\frac{1}{2} \times 2\frac{1}{2} \times 4$  box; may be attached to any single- or double-conversion superhet (wiring instructions supplied for 18 different CB sets); ideal for mobile use; printed-circuit board, circuit is variation of famous TNS (Twin Noise Squetcher).



Patch-a-Coll

\$74.95 (net)

Autamatic, tronsistarized voice-operated phone patch; powered by 117-volt line; incoming voice activates transmitter—pauses make base station go back to receive; auxiliary speaker permits phone monitoring by base station operator; sold with camplete wiring and installation instructions.



S-Master \$11.95

Transistorized outboard meter to be connected to a.v.c. bus in tronsceiver; gives accurate proportional reading of incoming signal strength; internal battery (NEDA-1064) has 9-12 month operational life.

#### COMMAND ELECTRONICS MFG. CO.

3256 N. Pulaski Road, Chicago 41, III.

This company manufactures and distributes a wide variety of moderately-priced items. Included in their most recent product announcements were noise suppressors, channel selectors, antennas, body maunts, etc. Write the address above for details.

#### COMTRAN ASSOCIATES INC.

2847 Cropsey Ave., Brooklyn 14, N.Y.



Comtron C-11

\$29.95

Transistorized audio compression amplifier; self-contained; battery operated; gain control permits setting up for 100% modulation; frequency response 300-2000 cycles.

#### CONTINENTAL ELECTRONICS & SOUND CO.

6151 Dayton Liberty Road, Dayton 18, Ohio



CB-52-T

CESCO CB-52-C

\$19.95

Measures power output to 52-ohm load; may be used to approximate antenna feedline mismatch; this model sold with coaxial connectors, Model CB-52-S available for \$18.95 has Motorola-type spade connectors.

CESCO CB-52-T

\$24.9

Measures VSWR (direct readings) at power levels up to 5 watts output; reads output power in watts; may be used as field strength meter; Model CB-75-T available at same price for 75-ohm coax lines; coaxial cannectors.

ELECTRONICS COMMUNICATIONS INC. (a.c.i.)

325 No. Macquesten Pkwy., Mt. Vernon, N. Y.



Port-a-Lab

\$44.95

Measures VSWR (direct readings); measures true power output (0-10 and 0-50 wott scales); measures percentage of modulation and provides aural test of modulation quality; may be used as relative field strength meter.



T-P-S

\$21.00

Vibrator substitute; may be plugged into vibrator socket of numerous transceivers to eliminate vibrator hash and improve voltage regulation; reduces battery current drain; 6- or 12volts.

#### ELECTRO-VOICE, INC.

Buchanan, Mich.



Cammunications Loudspeaker (Madel PA-15)

\$18.00 (net)

Rugged outdoor-type speaker suitable for an extension or in areas where projection of sound is required; emphasizes voice frequencies by cutting off below 350 cycles; swivel base; diecast construction; 8-ohm voice coil impedance;  $9 \times 6 \times 9 \frac{1}{2}$ ;  $4\frac{1}{2}$  lb. A model PA-7 is available made of Cycolac plastic for \$27.00 (list).

#### GC ELECTRONICS CO.

400 S. Wyman St., Rockford, III.



Speech Booster

81



Model 65-419 ("Speech Booster")

\$24.95 (net)

Low-gain compressor omplifier with limited bandpass characteristics (300-2500 cycles); clips and filters speech frequencies exceeding preset amplitude level; must be adapted to CB equipment; requires 400-volt d.c. supply at 5 ma. and 6.3 volts a.c. at 0.6 ampere.



Model 65-512 ("Tenna-Meter")

\$15.95 (net)

Inserted in coax line to measure relative power output and to assist in tune-up of transmitter.



Model 65-518 ("Signal Optimizer")

\$47.50 (net)

Measures VSWR (direct readings); measures power output in watts (direct readings); checks crystal activity; can be used as field strength meter (built-in telescaping antenna); plug-in headphones permit check on modulation quality.

#### GAVIN INSTRUMENTS, INC.

Depat Square, Somerville, N. J.



Model CB-T

\$9.95 (net)

TVI filter; inserted in caax transmission line; provides 30 db attenuation above 28 mc.; only 1 db insertion loss; eliminates TV channel 2 interference.

#### GENERAL RADIOTELEPHONE CO.

3501 Burbank Blvd., Burbank, Calif.



Model SBT-3 ("Sidebond Generator")

\$99.95 (net)

Converts AM output af 5-watt input transceiver to double sideband with suppressed carrier; 117-volt power supply only; no connection to modulator required; effectively increases "talk power."



Model 615 ("SWR Bridge")

\$39.95 (net)

Measures VSWR (direct readings) up to 54 mc.; measures true power output to 52-ohm load (self-contained) in two ranges—0.5.0 and 0.25.0 watts; measures relative field strength using attachable telescoping antenna; may be left permanently in coox line; adapter cables for connecting to Motorolo plugs available at \$1.95 each.

#### HALLICRAFTERS, INC.

Fifth & Kostner Avenues, Chicago 24, 111.



Model HA-12 ("Encoder/Decoder")

\$79.95

Selective calling system using 2-tane signolling; designed for use with manufacturers model CB-3A, but may be adapted to other transceivers; no power supply; requires high voltage from transceiver; automotically resets after 10 seconds; 6 possible codes; has call light feature; use on both transmit and receive;  $2\% \times 33\% \times 5\%$ ; 1% lb.



Model HA-12A ("Encoder")

\$44.95

Selective calling system using 2-tone signalling; designed for

mobile use; transmitting only (no receiving features); 6 possible tone codes;  $2\frac{7}{6} \times 3\frac{3}{6} \times 4\frac{1}{2}$ ; 1 lb.

#### HAMMARIJIND MEG CO

53 West 23rd St. New York 10, N. Y.



OCT-X Selector (8 chonnel)

\$15.95 (net less crystals)

Push-button switch designed for use with Hammarlund HQ-105 TRS transmitter/communications receiver; plugs into existing crystal socket—8 new crystals plug into back of selector.

#### HEATH COMPANY

Benton Harbor, Mich.



Tone Squelch (Kit GD-162A)

\$33 95 (kit only)

Selective calling system; one of 4 different audio tones chosen by front panel switch; voriable "hold" adjustment; 117-volt, self-contained power supply; incoming call indicator; external connections to alarm devices provided at rear of chassis; each unit is complete tone generator as well as monitar with resonant-read relay; 12-volt d.c. kit available (§37.95).

#### HOLSTROM ASSOCIATES

P.O. Box 8640, Sacramento 22, Calif.



Model AAA-1 ("Audio-Aid-All")

\$10.99 (kir)

Speech clipper and filter; restricts audio passband to 500-2500 cycles; uses zener diodes; must be connected internally to modulation circuit of transceiver; derives power from transceiver; improves "talk power" and percentage of modulation.



August, 1963

#### Model DP-2 (Coupler-Duplexer)

\$4.99 (kit)

Coupling network permitting use of CB antenna for regular AM broadcast reception through auto radio; complete with coax connectors; funed circuit isolates BC receiver from CB trans-

#### INSTRUMENTS & COMMUNICATIONS, INC.

33 Danbury Road, Wilton, Conn.



SpeakEasy

\$34.75 (net)

Audio compressor to increase so-called "Talk Power"; ovailable for either 117- and 12-volt, or 117- and 6-volt operation; variable modulation control; easily attached to any CB transceiver; has front panel meter to show percentage of modulation

#### INTERNATIONAL CRYSTAL MFG. CO., INC.


18 North Lee, Oklahema City, Okla.



Executive S/Meter Speaker

\$49.50 (net)

Designed especially for use with manufacturers Model 100 transceiver; YTVM circuit (3 ranges) for accurate S-meter readings; oudio passband of speaker restricted to mest useful voice frequencies.



International Speech Clipper/Filter

\$17.95 (net)

Audio filter restricts voice range to 300-2500 cycles; timits modulation peaks; increases percentage of modulation; designed for internal wiring ta most CB transceivers, or specifically to all of manufacturers models except 100-D (has this circuit built-in).





**Executive Speech Filter** 

\$36,50 (net)

Designed especially for use with manufacturers Model 100 transceiver; speech compressor and filter; limits voice range to 300-2500 cycles; increases percentage of modulation; increases "talk power."

#### E.E. JOHNSON COMPANY

Waseca, Minn.

Eliminoise (not illustrated)

\$11.50

Kit of parts to suppress interference created by automotive generator-regulator, or alternator-regulator; includes spark plug shielding, distributor cap shielding, etc.

Tone Alert


\$59.95 (net)



Selective calling system; may be attached to most CB transceivers; self-contained power supply; each unit is both tone generator and monitor with resonant-reed relay; indicator call light stays on after proper incoming rone signal is received; 37 possible tones available; either 117- and 12-volt, or 117- ond 6-volt models.

#### KAVIN ENGINEERING CO.

89 West Main St., Penacook, N. H.



23-Channel Switch

\$32.50 (FOB)

Rotory switch with bank of crystal sockets around perimeter; double-pole switching for crystal isolation; dial markings can be applied as crystals are purchased and installed; simple connection to most transceivers not using frequency synthesis.

#### LAFAYETTE RADIO ELECTRONICS CORP.

111 Jericha Turnpike, Syosset, L. I., N. Y.

Field Strength Meter (Model TM-16A) \$15.95 (net

Transistorized design permits sensitive tune-up of CB equipment; bottery-operated (1.5-volt flashlight cell); has earphone jack for monitoring output modulation quality of transmitter; available with 3 ranges; external telescoping antenna.





Priva-Cam (Madel HA-100)

\$32.50 (net)

Selective calling system (both transmit and receive); 6 possible tone signal combinations; indicator light activated if call is unheeded; designed for use with manufacturers models HE-15, HE-20, or HE-90; may be adapted to any push-to-talk transceiver;  $35\% \times 31/4 \times 51/8$ .



Squelcher (Model HE-55)

\$10.95 (net)

Ignition or pulse-type noise eliminator with built-in squelch control; based on famous TNS circuit; 2 tubes; requires external filament and B-plus voltages; easily installed; sold with complete wiring instructions.

#### LAMPKIN LABORATORIES, INC.

Bradenton, Fla.



Frequency Meter (Model 105-B)

\$260.00

Professional-style frequency meter; conservatively guaranteed to be better than 0.0025% in accuracy; available without built-in crystal calibrator for \$215.00; may be used to determine any transmitter frequency between 100 kc. and 175 mc.; higher range multipliers to 450 mc. are available as accessary items.

#### MARK HELIWHIP

1801 W. Belle Plaine Ave., Chicaga 13, Ill.



CB-AM Rodio Coupler (Model CBC-1)

\$8.95 (net)

Signal splitter enabling use of cowl-type CB antenna for regular AM auto radio reception; minimum signal loss; uses coax connector to transceiver; Motorola-type connector to duta radio.

#### METROTEK ELECTRONICS, INC.

205 W. Cabarrus St., Raleigh, N. C.



Monocall

\$79.95

Selective calling system using 2-tone method; mechanical reeds with 6 possible code combinations; used both on transmit and receive; has 10-second "hold"; requires B-plus voltage only from transceiver;  $2\frac{1}{4}$  x  $3\frac{1}{4}$  x  $5\frac{1}{4}$ ; 12 az; also available as "encoder" for \$39.95 (no receiving functions).

#### MICROWAVE DEVICES, INC.

Farmington, Conn.



Model 290 ("Micro-Motch")

\$26.50

Measures VSWR (direct readings); measures true power output to 52-ohm load up to 4 worts; may be left in coax line; r.f. load resistor available (\$2.95) and cable assembly for connecting to transceiver (\$2.45).

#### MIRATEL ELECTRONICS, INC.

Richardson St., New Brighton 12, Minn.



Selectro

\$29.50 (Model "C") and \$59.50 (Model "D")

Selective calling system; transistorized in 2 separate packages; Model "C" Coder has 9 tone channel possibilities; Model "D"

is decoder for base station use (also requires 12 volts e.c. or d.c.); system operates by pressing ''Call'' button or ''C'' Coder for 3 seconds.

#### **OZCO SALES**

Granite Ave Extension, Ianaan, Conn.



1-10'er

\$6.95 (net)

Coupling network permitting use of the cowl-type CB antenna as auto AM radio antenna; completely outomatic—no switching; supplied with 2' output cables; peaked for operation near channel 11.

#### POLYTRONICS LABORATORIES INC.

388 Getty Ave., Clitton, N. J.



Poly-Coll

Price n.a.

Selective calling system; plugs into manufacturers models N, N-8, Pro, or Compact; spare relay contacts to control external devices; no wiring requirec by installer.



Poly-Tuner

\$34.95 (net)

Outboard accessory to provide 22-channel reception to owners of manufacturers' Poly-Comm N or Poly-Comm 11G CB transceivers; also contains S-meter (illuminated model 5-meter available at slightly extra cost).

#### SAMPSON COMPANY

2244 S. Western Ave., Chicago 8, Ill.

Power Modulotor (Model VM12 120)

\$49.95

Compressor/amplifier connected between microphone and transceiver; timits frequency response of audio system; clos and filters to build up overall modulation level; available with 117- and 12-volt power supply.





SECO ELECTRONICS, INC.

1201 S. Clover Dr., Minneapolis 20, Minn.



#### Antenna Tester (Model 520A)

\$49.95 (net)

Measures VSWR (direct readings) up to 180 mc.; measures true power output to 50-ohm load up to 1000 watts—reads on 3 scales (0-10, 0-100, and 0-1000); may be left in coax line; scale especially divided in Good-Poor ranges to assist novice in obtaining peak results with equipment; does not require external shunts or correction charts.



#### C/B Transmitter Tester (Madel 510B)

\$48.95 (net)

Measures power output to 5 watts (direct readings with 50-ohm load); measures relative power output of 100 milliwath handheld transceivers; measures percentage of modulation (positive and negative); may also be used as field strength meter and remote r.f. indicator; optional accessory is attenuator to enable measurements with transmitters up to 50 watts output (§15.95).

#### CRYSTalignMETER (Model 500)

\$36.95 (net)

Valuable instrument for checking crystal activity; checks all crystal oscillating modes; transistorized with self-contained



battery supply; can be used as crystal-controlled signal generator with tone modulation; built-in loop will detect r.f. fields near base of antenna; cable connections permit use as remote r.f. indicator; may also be used to check modulation; plate current, etc.



#### Crystal Test Set (Madel 500A)

Price n.a.


Improved version of the above; may be used to compare activity of low frequency crystals; when used with r.f. probe (Model 502) this set will measure r.f. volts and power output (separate meter scales); does not have built-in loop.



"S" Meter (Model 540)

\$15.88 (net)

Transistorized meter circuit easily connected to a.v.c. bus in any superhet; self-contained; battery-operated (standard 9 volts); 2 controls—sensitivity and zero set; size matches that of Model 540 Signal Filter.



#### Signal Filter (Model 530)

\$15.88 (not)

Pulse and ignition noise eliminator; odjustable squelch control; seems to be based on famous TNS circuit; requires filament and B-plus voltage connections to transceiver; easily wired into most superhet receivers; instructions supplied by manufacturer; 2 tubes; very rugged design.

#### SIMPSON ELECTRONICS, INC.

4212 Ponce de Leon, Coral Gables 46, Fla.



#### ELDECO Part-O-Gen

\$14.95

Transistorized battery-operated oscillator for checking crystal activity; may be used for "spotting" and alignment; tane modulated; accepts large and small pin crysta's.

#### SMEA ENGINEERING

123 East Washington, Tipton, Ind.



Pow-R-Mike

\$39.95 (net)

Speech compressor to increase so-called "Talk Power"; 117-valt power supply built in; ceramic microphone mounted in front panel; can be made extremely sensitive and will pick up voices 25-50 feet away from mike; variable compression;  $3\frac{1}{2}$  x 8 x 5;  $2\frac{1}{4}$  lb.



#### Mobileer (Model R)

\$39.95 (net)

Similar circuit to above; sald with noise cancelling mike (or Model RJ far \$29.95 without microphone); powered from 12-volt car battery, no other connections but mike cable to transceiver; manufacturer claims 30% increase in madulation.

#### SPRAGUE PRODUCTS CO.

North Adams, Mass.

Suppressikit SK-1 (not illustrated)

\$17.85 (net)

Easily installed kit of 5 basic parts to suppress radio interference from generator, distributor, voltage regulator and high-voltage coil; uses well-known "Thru-Pass" Sprague capacitors; liberal use of shielded cabling.

#### STONER ELECTRONICS

Box 7388, Alta Loma, Calif.

Auto-Patch (Model SE-104)

\$14.95 (net)

Connects telephone line to CB transceiver; requires connections



to microphone, speaker and telephone lines—can be done in about 5 minutes; fully automatic ance installed; modulation level setting on rear apron of Auto-Patch.



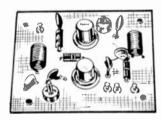
Audio Ram (Model SE-100)

\$34.95 (net)

Transistorized low-gain audio cmplifier/compressor/speech clipper; operates from self-contained battery supply; deluxe model has VU meter and level control; also available in economy version (Model SE-101) without metering and level control for \$24.95; also ovailable as kit (Model SE-101K) for \$14.95; provides about 12 db compression; increases so-called "falk power."

#### WORLD RADIO LABORATORIES

Council Bluffs, Iowa



#### CB Preomplifier (Model NA-27)

\$11.95

R.f. preamplifier fixed-tuned (but sufficiently broad-bonded) to 27-mc.; uses 2 Nuvistor tubes; printed-circuit wiring; easily installed—requires filament and row B-plus voltage; manufacturer claims gain of 20 db.; usable with either superhet or superregen receivers; manufacturer supplies wiring instructions.

#### Editor's Note

In preparing the above catalog section, every possible effort has been made to itemize representative CB products, or accessories especially designed for the CB operator. There are obviously a number of products in the ham radio field that can also be used for CB. The equipment above does not include such things as signal generators, tube testers, etc., that are of equal importance to the CB'er, the ham, SWL, and radio serviceman. Nor does it include crystals; CB crystals of uniform tolerance and quality are being supplied to almost every radio parts jobber and distributor throughout the country, and a listing of the crystal manufacturers would be superfluous.

Webster 317 Roebling Rd. S. San Francisco, Calif.	Ward Products Corp. Amsterdam, N.Y.	Utica Communications Corp. 2917 W. Irving Park Rd. Chicago 18, III.	Telrex Laboratories Asbury Park 80, N. J.	New-Tronics Corp. 3455 Vega Ave. Cleveland 13, Ohio	Mosley Electronics, Inc. 4610 N. Lindbergh Blvd. Bridgeton, Mo.	Master Mobile Mounts, Inc. 4125 W. Jefferson Blvd. Los Angeles 16, Calif.	Mark Heliwhip 1801 W. Belle Plaine Ave. Chicago 13, Ill.	Hy-Gain Antenna Products 8450 N.E. Highway 6 Lincoln, Nebr.	Herb Kreckman Co. Cresco, Pa.	
		7	7		7	7		7	7	
7			7			7		7	7	
					7	7	7	7		
		7	7		7	7		7		
			7		7			7		
		7	7		7			7		
7				7		7	7	7		
7		7				7				
				2		7	7			
7	7			7						1 -
7						7	7	7		
				A 5	= 1		7			
	7	7		7			7	7		
7	7	7		7		7	7	7		

(all antennas	Base
vertically	Stati
polarized)	on

# **Mobile Station**

(all antennas vertically polarized)

## Manufacturer

12435 Euclid Ave. Cleveland 6, Ohio	Antenna Specialists
	Co.

ontinental Electronics
ontinental Flectronics
Control of the Contro
151 Dayton Liberty Rd

# Browr 100 Uni Laconia Contin 6151 De Dayton Colum RFD #3 Columb

200	$\subseteq$	п
#5	=	П
-	3	в
	~	п
	bia	
	0	В
	22	В
	P	٦
	-	- 1
	0	-1
	ŏ	- [
	ш.	- 1
	$\boldsymbol{c}$	4
	0	-1
	oducts	
	VI.	-1
	0	-1
	6.3	-1
	0	J
		-
		-1
		-1
		- 1
		-1
		- 1

	 3
	nbia
7	Ω
)	Products
	Co.

ia, S.	bia
S	Ω
C	Products
	Co.

adena, Calif.	2 Tonia Ave.	bex Company	
			н

	Altadena, Calif.	3322 Tonia Ave.	Conca Company
ı.			

621 Hayward St.	Cush Craft	Altadena, Calif.	3322 Ionia Ave.

-	621 Hayward St. Manchester, N. H.	Cush Craft

0.4	1 -
GC E	Man Man
GC Electronics 400 S. Wyman St.	Manchester, N. H.
Co.	

R 4 0	Ma
GC Elec 400 S. W. Rockford,	3 -
Electronics S. Wyman St. ford, III.	chester, N. h
ectronic Wyman S rd, III.	er, 7
n St.	1. H
S	

GC Electronics Co.
400 S. Wyman St.

11719 E. Washington Blvd. Whittier, Calif. **General Electromagnetics** 

	Manchester, N. H.	621 Hayward St.	Cush Craft
ı			

Utadena, Calif.	322 Tonia Ave	Cubex (	
Colif.	a Ave.	Company	

2	<u>ο</u> .
0	Products
	Co.

- ω	3	ŀ
	nbia I	ı
,	-	I
)	7	ĺ
	ď	ı
	Product	l
	W	
	Co.	1
		ı
		1
		1
		-1

ā.	,8
Products	Ohio
Co.	

a Products	, Ohio
ts Co.	

oia Products Co.	yton Liberty Rd. 8, Ohio
	1

a Products Co.	on Liberty Rd. Ohio	tal Electronics
----------------	------------------------	-----------------

on Liberty Rd.
----------------

ntal Electronics	
ton Liberty Rd.	
, Ohio	

<b>al Electronics</b> n.Liberty Rd. Ohio
--

al Electronics Liberty Rd. Dhio
---------------------------------------

( )	Ohio	on Liberty Rd.	rtal Electronics

ntal Electronics
ton Liberty Rd.
Ohio

Ohio	n.Liberty Rd.	tal Electronics

n 18, Ohio	Dayton Liberty Rd.	inental Electronics

I Elect	
Dayton Liberty Rd.	
on 18, Ohio	

Electronics Liberty Rd. hio

ntal Electronics
ton Liberty Rd. ), Ohio

8,0	†on	nrai
hio		
	erty	lec
	Rd.	Electronics
		בות
		S

=	ntal Electronics
---	------------------

ental	Electronics
yton.Li	Liberty Rd.
18, Ohi	nio

8, Ohio	rton Liberty Rd.	ntal Electronics

inental Electronics	
Dayton Liberty Rd.	
n 18, Ohio	

Dayto	inental	100
Dayton Liberty Rd.	al Electronics	
٥.	onics	

onia, N. H.	Union Ave.	ALILIA FO
		FUDOIDIO

8	Q	0
ž	$\subseteq$	5
Ω.	ī	_
7	Ξ.	=
$\overline{}$	ž	3
-	-	Ð
$\blacksquare$	7	_
	é	
		ab
		0
		0
		=
		<u>u</u>

,	_	~
	$\supset$	-
	Ξ.	=.
_	2	=
_	_	-
	D	9
С	Ave	_
_	m	-
		Ω.
		Lab
		~
		07
		-
		Ω
		-
		0
		-

		Ŧ
		Ave.
es, inc.	caporarories,	Labo

ental	n Ave. N. H.
ental Electronics	•

on Lib	tal E	
berty Rd.	lectronics	

ntinental	Onion Ave.
Electron	

ia,	nior	nir
<u>.</u> H	Ave	ng Li
		abo
		rate
		$\stackrel{\sim}{=}$

OD	÷	
2	2	
2	1	
2	2	
9	9	
7	•	
Ξ	5	
	9	
	diones, inc.	ratories, Inc.

L ve.	Labora
	tories,
	Inc.

	D	9
L	Ave.	-
		Ω
		Lab
		0
		ora
		0
		⊇.
		ories
		Ź.
		=
		2

Special Beam An	eam
Quarter. Steel W.	

	Vari
-	Sto er.
1	Steel Whip
	Steel Whip Quarter Wave Fiberglass Wave
	Firter
	Fiberglass Wave
	C 9/90 00
	551

	Carlo
7	Short Whip
	Base Whip
-	Cre Co P

## Vhip Short Whip oading) (Center Loading)

## Short Whip (Top Loading) Special Marin Aeronaut

Special Automotive
10/A/11
Automotionoti
Automotive Marine M
Le Vi

ı	Auto
	Mamori
ı	Morine Moun
	Moun
1	100

## 



#### **MICROPHONES**

Although microphones now supplied with transceivers have improved in quality, many CB'ers require different features—noise cancellation, base station with pedestal, more or less frequency response, etc. This listing should enable the CB'er to determine the characteristics of the microphones that are available.

#### AMERICAN MICROPHONE CO.

Galien, Mich.

Model B208S

\$13.95 (list)

Ceramic element; rated output level -58 db; 50-8000 cycle response; 5' coiled cord; available without coiled cord for \$1.45 less; has 'Slide-Lock' d.p.s.t. switch; molded case.



Model B213S

\$16.75 (tist)

Ceramic element; rated output at -58 db; 50.8000 cycle response; 5' coiled neoprene cord; available with or without d.p.s.t. switch; also available with crystal element for \$2.50 less; sold with dosh bracket; hi-impact Implex case.

#### ASTATIC CORP.

Conneaut, Ohio

Model 511

\$19.95 (list)

Ceramic element; rated output level  $-50~\rm{db};~200\text{-}4000~\rm{re}$ -sponse not given;  $51/2^{\prime}$  coiled cord; press-to-talk leaf-type d.p.s.t. switch; plastic case with spun-aluminum grill.





513

#### Model 513

\$34.50 (list)

Dynamic element; rated output level—50 db; 200-9000 respanse not given;  $5\frac{1}{2}$  coiled cord; press-to-talk leaf-type d.p.s.t. switch; plastic case with spun-aluminum grill.

#### ELECTRO-VOICE, INC.

Buchanan, Mich.

Model 600E/602E

Model 600E: \$39.00 (list) Model 602E: \$57.50 (list)

Dynamic element; rated output level -55 db; 100-7000 cycle response; 6' coiled cord; available in hi-Z or lo-Z; d.p.s.t. switch; groy plastic finish; mounting bracket. Model 602E has the same response, but incorporates a noise-cancelling aperture to permit close-talking where high ambient noise is encountered.





Model 641/634

Model 641: \$35.00 (list) Model 634: \$31.50 (list)

Dynamic element; rated output level-57 db; 70-10,000 cycle response; 6' cord (base station mike); hi-Z or balanced 150 ohms; chrome case; Model 634 is furnished without fixed-tilt stand coupler; both models have on-off switch. Model pictured above is the 641 with 418-5 stand (\$15.00 list, extra).

#### Model 714SR

\$19.50 (list)

Ceramic element; roted output level-55 db; 60-7000 cycle response; 5' coiled cord; d.p.d.t. switch; gray finish with Cycolac plastic body; supplied with hang-up bracket.





Model 717

Ceramic element; rated output level-55 db; 100-7000 cycle response; 5' coiled cord; cardioid pattern; noise cancellation as high as 67% from back of microphone; d.p.d.t. switch; blue-gray finish with Cycolac plastic body; supplied with hangup bracket.

Model 727

Model 727: \$18.00 (list); Model 727SR: \$20.00 (list) Model 729: \$24.50 (list); Model 7295R: \$26.50 (list)

Ceramic element, rated output level -55 db; 60-8000 cycle response; 81/2' cord (base station mike); supplied with slip-in die-cost desk stand plus floor stand adapter; Model 7275R has d.p.d.t. leaf-type switch, gray finish; some mike with cardioid pattern called Model 729.



#### EUPHONICS CORP.

Guaynabo, Puerto Rico

#### Model C47 ("Hotheod")

\$16.00 (list)

Ceramic element; rated output -48 db; 300-4000 cycle response; 6' coiled cord; press-to-talk d.p.d.t. switch; Model C47D available for same price has differential to 600 cycles and cardioid pattern to 4000 cycles supplied with hang-up bracket.

#### INSTRUMENTS AND COMMUNICATIONS, INC.

33 Danbury Road, Wilton, Conn.

Mark I "Big Mike"

\$33.50 (net)

Dynamic element with built-in transistor amplifier (mercury battery power supply); rated output level adjustable from zero to —39 db; variable frequency respanse; 5' coiled cord; d.p.d.t. switch; hangup bracket.



#### SHURE BROTHERS, INC.

222 Hartrey Ave., Evanston, III.

Model 201/401

Madel 201: \$18.00 (list) Madel 4C1: \$22.00 (list)

Ceramic element; rated output level —55 db; 200-4000 cycle response; 5' coiled cord; d.p.d.t. switch; supplied with mounting bracket; blue finish, plastic "Armo-Dur" case; Model 401 is similar, but has dynamic element and —49 db response.

Model 275SK

\$16.50 (list)

Ceramic element; rated output level —59.5 db; 40-10,000 cycle response; 5' coiled cord; s.p.d.t. switch; supplied with mounting bracket; black finish, plastic "Armo-Dur" case; desk stand optional accessory.

Model 444

\$42.50 (list)

Dynamic element; rated autput —52.5 db; 300-3000 cycle response; 7' cord (uncoiled); base statian microphone with adjustable height stand; d.p.d.t. switching with locking feature; gray finish; Model 460 "Dispatcher" similar in appearance, but has 100-9000 cycle response; available after August 1.



275

#### Model 488 Sonobor

\$57.50 (list)

Controlled reluctance with noise-cancelling features; rated output level —58 db; 200-4000 cycle response; 5½° cailed cord; dp.d.t. switch; hi-Z or lo-Z models available; gray finish with lip guard; plastic "Armo-Dur" (ase.

#### SONOTONE CORPORATION

Elmsford, N. Y.

Model CM-30/CM-31

Madel CM-30: \$14.00; Model CM-30M: \$16.50 Model CM-31: \$13.50; Model CM-31M: \$15.00.

Ceramic element; rated output level —49 db; 90-7000 cycle response; 6' coiled card; lightweight plastic case; d.p.s.t. switch; Model 31 does not have switch; either model available with magnetic dashboard mount (add letter "M") in place of brackel.



TURNER MICROPHONE CO. 909 17th St., N.E., Cedar Rapids, Iowa

Model 254C

\$23.50 (list)

Ceramic element; rated output level --54 db; 80-7000 cycle response; base station mike with fixed desk stand; touch bor on-off switch and lever-lock switch; 7' cable; also available with a dynamic or crystal element.

Model 350C

\$12.50 (list)

Ceramic element; rated autput level —54 db; 80-7000 cycle response; d.p.s.t. switch; 5' coiled cord; groy finish, polystrene case; supplied mounting brocket. A special combination of the 254C and 330C are sald in one package for \$40.30 (list).

Model 355C

\$12.50 (list)

Ceramic element; rated output level -50 db; 80-7000 cycle response; d.p.s.t. switch; 5' coiled cord; heavy-duty plastic case; mounting bracket supplies.

(Continued overleaf)




#### UNIVERSITY LOUDSPEAKERS, INC.

80 S. Kensico Ave., White Plains, N. Y.

Model 61/61HF

Model 61: \$24.95 (net) Model 61HF: \$27.95 (net)


Dynamic element; roted output level -55 db; 95-9500 cycle response (Model 61HF has a response of 70-14,000 cycles); 6' coiled cord; d.p.s.t. switch; gray finish; heavy-duty plastic.





## HAND-HELD TRANSCEIVERS

MANUFACTURER	MODEL	TYPE	WEIGHT	PRICE
Allied Radio Corp. 100 North Western Ave. Chicago 80, III.	Knight-Kit C-100 Knight-Kit C-555 Lincoln Walkie-Talkie	Superregen Superhet Superhet	9 oz. 16 oz. 24 oz.	\$9.95 \$19.95 \$32.50
J. Briskin Inc. 14827 Ventura Blvd. Sherman Oaks, Calif.	Tele-Mate 200	Superhet	14 oz.	\$99.50 (list
Concord Electronics Corp. 809 North Cahuenga Blvd. Los Angeles 38, Calif.	TG-093	Superhet	15 oz.	under \$60
E I C O 33-00 Northern Blvd. Long Island City, N.Y.	740	Superhet	19 oz.	\$54.95 (kit) \$79.95 (wired
Electra International 1348 Foothill Blvd. LaCanada, Calif.	Miniphone 100 Miniphone 400 Mk. IA Miniphone 400 Mk. II Miniphone 600	Superhet Superhet Superhet Superhet	10 oz. 12 oz. 10 oz. 12 oz.	\$39.95 (pair) \$69.95 (pair) \$149.95 (pair) \$99.50 (net)
Electrosolids Corp. 12740 San Fernando Rd.No. Sylmar, Calif.	S-2100 S-2200 S-2300	Superregen Superhet Superregen	8 oz. 12 oz. 6 oz.	\$9.95 (list) \$32.95 (list) \$19.95 (Retai
Fanon-Electronic Industries, Inc. 439 Frelinghuysen Ave. Newark 14, N. J.	Fanon-Masco FCB-9A Fanon-Masco RCB-10	Superhet Superhet	14 oz. 16 oz.	\$67.40 (list) \$74.95 (list)
GC Electronics Co. Rockford, III.	Pocketphone	Superhet	14 oz.	\$125.00 (net)
General Radiotelephone Co 3501 Burbank Blvd. Burbank, Calif.	Fieldmaster	Superhet	24 oz.	\$39.95
Hallicrafters Co. 4401 West Fifth Ave. Chicago 24, III.	CB-6	Superhet	20 oz.	\$59.95



## Across the Ham Bands

By HERB S. BRIER, W9EGO Amateur Radio Editor

#### SAFETY IN THE HAM STATION

WHAT'S WRONG with this little episode?

One of my friends marched proudly into my shack the other day carrying a new communications receiver. "Hi, Herb," he said. "Give a listen to my new receiver." Carefully placing it on the table, he unwound its power cord and inserted the plug in a nearby 117-volt, a.c. socket. Then he transferred the antenna lead-in from my receiver to his. Next, he connected the loudspeaker. "I don't think we'll need your ground wire," he said as he turned the receiver power switch on. In a half minute, signals began pouring out of the speaker.

Nothing wrong? Think again. The flaw in the above story is that my friend carelessly violated two elementary safety rules when he hooked up his receiver,

just as many licensed amateurs, SWL's, and CB operators do every day.

Let's take a real hard look at the dangerous habit of working on electrical apparatus with the power plug inserted in the wall socket. Obviously when you do so, you may be betting your life on a bit of insulation and a small spring in a switch—even if the power switch is in the off position. Also, while leaning over gear to work on it, your clothing could hook the switch and turn it on accidentally, maybe when your hands are in firm contact with a high-voltage point. These possibilities present no danger if you make sure that the power plug is out of the socket before you start to work.

Good Ground Connections. In modern electronic equipment, the 117-volt primary circuit is almost always bypassed to the metal chassis with capacitors of values between .001 and .01  $\mu f$ . rated at 400 to 600 volts. This is done to prevent

## Novice Station of the Month

We are pleased to award a one-year subscription to Don Hutchins, of West Point, N.Y., (WN2CDV), for submitting the winning photo in our August contest. A Heathkit DX-35 transmitter, long-wire antenna, and Lafayette KT-320 receiver are Don's ham tools; with them, he has contacted 20 states, 3 Canadian provinces, and the Panama Canal, all on 80 meters. If you want to try for a similar award, send us a picture of your station-preferably showing you at the controlswith some information about yourself, your equipment and activities. All entries should go to Herb S. Brier, POPULAR ELECTRONICS, P. O. Box 678, in Gary, Indiana.





John Sanders, WV6YXT, Sunnyvale, Calif., operates mostly on 40 and 15 meters. John has made over 350 contacts in 33 states with equipment shown.

unwanted r.f. signals picked up by the power line from getting into the equipment, or vice versa.

Naturally, a little 60-cycle current flows through these capacitors, but, if the chassis is properly grounded, this current flows harmlessly to ground. If the ground is omitted, however, the current will flow through you if you touch any metal part of the unit and some grounded metal object (such as your transmitter, the microphone, or the key) at the same time. This will give you an annoying and painful electric shock.

What happens if one of the bypass capacitors connected between the transformer primary and the chassis of a piece of equipment shorts out? A sudden surge of voltage on the power line—due, perhaps, to lightning striking it, or just to poor regulation—can easily jump the bypass capacitors. The end result is that one side of the power line is connected directly to the chassis.

If the equipment is properly grounded, this will immediately blow the line fuse and warn you that something is amiss. But if the ground connection is missing, your first clue that anything is wrong may be getting the full line voltage across your body. This warning may be too late!

Installing a Safety Ground. An easily-installed "safety" ground can make your radio shack the safest room in the house. Run a heavy copper wire (at least #12) or better still a length of copper shielding braid from your operating desk to the nearest cold water pipe, connecting the wire or braid to the pipe with a standard ground clamp. Then bond the ground terminals of all your equipment to this grounding bus. If the run to a

Tom Moore, WN9CLI, of Anderson, Ind., had worked 31 states when the picture below was taken; he expected to add to that total on his summer vacation.



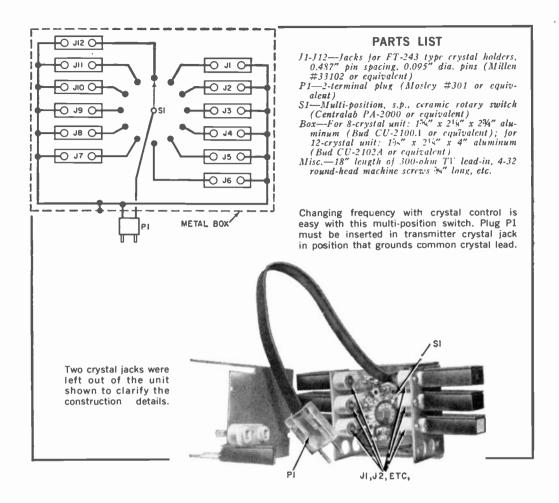
cold water pipe is long, you may find that the steam pipe feeding a radiator is well grounded and, therefore, usable, but don't ground to it unless a test proves that this is true. Your ground bus may be insulated or bare, but either way it is most important that it be installed so that it can't be accidentally broken or disconnected.

A "safety" ground does not replace any external signal ground system designed to improve the operation of your antenna or to protect it from lightning, but you can tie the two ground systems together.

Communications Handbook, 1963. We at Popular Electronics are proud of our new Communications Handbook. If you want to learn about short-wave listening, Citizens Band radio, business radio, or amateur radio, and how to get started in any of these branches of electronic communications, this handbook is you. Hank Bennett, W2PNA/ WPE2FT, Matt P. Spinello, 18W4689. and Robert E. Tall, all did outstanding jobs in their sections of the handbook, and we attempted to cover many of the facets of ham radio that newcomers and old-timers alike frequently ask about. You can pick up a copy of the 1963 Communications Handbook for \$1.00 from most dealers that sell POPULAR ELEC-TRONICS, or by mail from Ziff-Davis Publishing Company, Dept. CH3, One Park Avenue, New York 16, N.Y. If you order by mail, add 25 cents extra for postage.

#### PLUG-IN TRANSMITTER CRYSTAL SWITCH

A sharp Novice operator soon recognizes the advantages of changing his



transmitter crystal to get out from under a strong interfering signal, or to move closer in frequency to a station he wishes to work. Unfortunately, even when the crystal socket is mounted on the transmitter front panel, it is not always easy to change crystals in a hurry, and when the crystal socket is recessed inside the transmitter, it is practically impossible. But by adding crystal switching to your transmitter, you can change crystals effortlessly.

The plug-in unit in the photograph will accommodate up to eight crystals, and by using the larger box specified in the Parts List and adding four more crystal sockets, 12 crystals can be accommodated.

Construction. Clearances are quite limited (unless you decide to mount the crystal sockets externally); therefore,

be extra careful to mount the switch S1 in the exact center of the box. Position the crystal sockets flush with the rear of the box, and space them approximately \%6" apart, center to center. The \%" mounting holes are \\$\\$2\%2" apart, and the \%6" holes to accommodate the crystal holder prongs are centered \%6" from the adjacent mounting hole. Place an extra panel nut on the switch bushing before mounting the selector switch; adjust this nut to position the switch wafer between the terminals on the crystal sockets.

Wiring. Connect together the front terminals of all crystal sockets, and connect the rear terminal of each socket to the corresponding fixed terminal of the selector switch. Use a length of standard 300-ohm TV lead-in for the

(Continued on page 114)



## **Transistor Topics**

By LOU GARNER, Semiconductor Editor

TODAY, with transistor radio receivers in the hands of nearly every teenager, with transistorized ignition about to become a standard feature in many new cars, and with transistorized controls used throughout industry, it is interesting to pause and look back over the developments of the past fifteen years.

If you're under twenty, chances are you don't remember the announcement of a new kind of amplifying device the transistor-invented by scientists of the Bell Telephone Laboratories, Doctors Shockley. Brattain and Bardeen. That announcement was made in the summer of 1948 and was received at the time, with mixed emotions. Some engineers and scientists considered the new device little more than a laboratory curiosity-interesting, but not to be taken seriously. Others woefully predicted that the transistor would "kill" both the vacuum tube and vast industry based on it. Still others looked on it as a device that would supplement, rather than supplant, the tube.

In actual fact, all three predictions came true to some extent: The transistor was a laboratory curiosity for some

time, it has "killed" some sections of the vacuum tube market, and, today, it does supplement the tube in many applications.


The first transistors were point-contact devices, and it was from these that the basic electrode names were taken. Each consisted of a small cube-like "base" of semiconductor material upon which rested two fine cat-whisker wire electrodes, one of which was said to "emit" current carriers into the base, while the other "collected" them. Three electrode names, base, emitter, and collector, were derived from this terminology.

These early devices had tremendously high gain, so high, in fact, that they were stable as amplifiers only when used in the grounded-base (or common-base) configuration (see Fig. 1). With this arrangement, the unit was not a current amplifier in the generally accepted sense. Rather, it amplified signals by virtue of the difference between its low input and high output impedances (or resistances), and it was from this fact that the transistor derived its name—a coined word from the expression "trans-



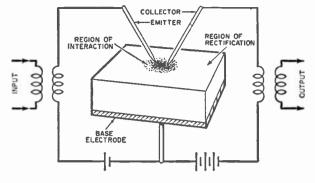
At left: The three inventors of the transistor, Drs. William Shockley, Walter H. Brattain, and John Bardeen, at the time the "new" device was announced by Bell Telephone Laboratories.

At right: A "cutaway" photograph of one of the original point-contact transistors shown with paper clip for size comparison.



POPULAR ELECTRONICS

Fig. 1. Drawing used to explain action of the first point-contact transistor. A germanium wafer, which depended on ultra-purifying techniques developed by Bell for efficiency, was its "heart."



fer resistor." At the time, many engineers considered the transistor as simply a special version of such resistor-like devices as the *thermistor* and *varistor*.

Old-timers and those who have been interested in radio for a number of years will remember the first stir that the transistor caused among hobbyists, and may even recall when "low-cost" experimenter's transistors sold for fifty dollars each, and when Raytheon announced its first truly low-cost unit, the now famous CK722, at only \$7.50.

The photographs shown here are of historical significance, and you may wish to save them for your scrapbook, for they were sent out with the very first news releases which announced the invention of the transistor.

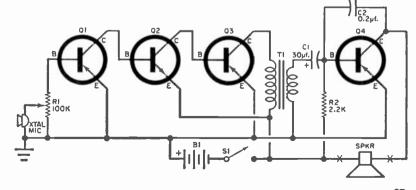
Readers' Circuits. Many readers are fascinated by direct-coupled circuits. There are probably several reasons for this popularity. Such circuits are quite simple when compared to corresponding vacuum tube designs, and relatively few components are needed for multi-stage, direct-coupled projects. Direct-coupled circuits offer a means for achieving the

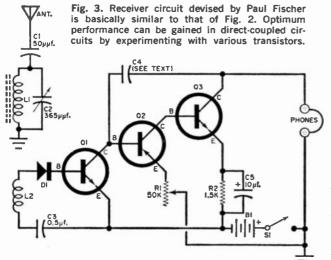
experimenter's ultimate goal—maximum performance with minimum complexity and cost. This month we are featuring two direct-coupled projects which are based on a basic circuit described in this column some time ago.

The high gain audio amplifier illustrated in Fig. 2 was submitted by Edmund J. Burke (354 Darwin Drive, Snyder, N. Y.). He constructed the device by simply combining a basic direct-coupled circuit described several years ago (January, 1959) with a booster amplifier described in the December, 1962 issue.

Referring to the schematic diagram, a crystal microphone cartridge (XTAL MIC) serves as the primary signal source. The signal from the microphone is applied to the 100,000-ohm gain control (R1) and, from there, to a three-stage direct-coupled complementary amplifier, Q1-Q2-Q3. The amplified output signal from Q3 is transformer-coupled to the power amplifier, Q4, by T1. Capacitor C1 serves as a d.c. blocking capacitor to prevent a short of Q4's bias (furnished through R2) by T1's secondary winding, while C2 provides inverse

Fig. 2. High-gain audio amplifier circuit submitted by reader Edmund Burke utilizes direct coupling. If a transformer is used, center tap and primary winding are connected at the "X" points in the diagram.





feedback to minimize harmonic distortion in the output stage. A loudspeaker voice coil serves as Q4's collector load. Operating power is supplied by B1, controlled by single-pole, single-throw switch S1.

Standard, readily available parts are used. Both Q1 and Q3 are type 2N107's, Q2 a type 2N170, and Q4 a Lafayette type SP-147 (although any standard power transistor should work here with R2's value readjusted accordingly). Resistor R1 is a conventional volume control with on-off switch (S1) attached, while R2 is a half-watt resistor. Capacitor C1 is a 30- to  $50-\mu f$ ., 20-volt electrolytic, and C2 a 0.2  $\mu$ f. paper or ceramic capacitor. The coupling transformer, T1, may be any output type with a 1000- to 4000-ohm primary and a 3.2- to 8-ohm secondary. A 6-volt battery (B1) is used, and may be made up of four flashlight cells connected in series.

The loudspeaker should have a voice coil impedance of from 3.2 to 8 ohms. For lower distortion at the same or greater output, insert an output transformer between Q4 and the speaker voice coil. Connect the center tap and one end of the primary winding of the transformer (Lafayette AR-503 or AR-167 can be used) at the points marked "X" in the schematic. Connect the speaker voice coil to the transformer secondary, matching impedances.

The receiver circuit illustrated in Fig. 3 is basically similar to Edmund's

audio amplifier, except that the microphone has been replaced by a tuned circuit (L1-C2), coupling coil (L2), and diode detector (D1), while the transformer-coupled power output stage has been replaced by a pair of moderate-impedance (2000-ohm) headphones. The reader who submitted the circuit, Paul Fischer, was inspired by a Carl and Jerry story which appeared in a recent issue of POPULAR ELECTRONICS.

In operation, signals picked up by the antenna (ANT) are coupled through C1 to the selective tuned circuit L1-C2. The selected signal is picked up by L2 and applied to the diode detector (D1), and then to the three-stage, direct-coupled amplifier, Q1-Q2-Q3. Resistor R1 provides an adjustable bias for optimum performance, and serves a secondary role as a gain control, while R2, bypassed by C5, provides a stabilizing bias for the output stage. Capacitor C4 is an optional component, serving to provide feedback around the last two stages.

Again, inexpensive, readily available components are used. Transistors Q1 and Q3 are 2N170's, while Q2 is type 2N107. Capacitor C1 is a small ceramic, C2 a 365  $\mu\mu$ f. variable, C3 a 0.5  $\mu$ f. ceramic or paper unit, and C5 a 10-µf., 10-volt electrolytic. Capacitor C4's value is determined experimentally. Start with .001  $\mu$ f. ceramic, and try smaller values if oscillation occurs. Resistor R1 is a 50,000-ohm volume control, and R2a half-watt resistor. The tuning coil is a Superex ferrite loopstick (L1), while the coupling coil (L2) consists of four turns of #25 double cotton-covered wire wound over L1 in the same direction as the original coil. Diode D1 may be type 1N54 or 1N60. Operating power is supplied by a 3-volt battery (B1), controlled by a single-pole, single-throw toggle or slide switch (S1).

Either project may be assembled in (Continued on page 118)



## Monthly Short-Wave Report

By HANK BENNETT, W2PNA/WPE2FT Short-Wave Editor

#### THE SWL QSL BUREAU

ALTHOUGH much has been written from time to time on the subject of reporting to stations for verification purposes, little mention has been made of one important point: the return address.

There is an increasing tendency among many reporters, especially amateur radio monitors, to include the notation "QSL via ARRL" in their reports. For the uninitiated, this term simply means that the foreign station is asked to send a verification to WPE such-and-such in care of the American Radio Relay League, West Hartford, Conn.

The ARRL is the headquarters of the amateur fraternity in the United States, and, with the help of hams in all districts, acts as a clearing house for QSL's from foreign lands. Many American ham operators ask foreign stations to "QSL via ARRL" for the sake of convenience, especially if poor conditions are making reception difficult. The term "QSL via ARRL" is readily understood the world over, and is far simpler to send over the air than an address.

American hams who are members of the ARRL and who take advantage of the QSL Bureau are expected to comply with certain rules, such as keeping the Bureau supplied with a number of "SASE's" (self-addressed, stamped envelopes). When cards arrive, they are forwarded to the addressee in one of the SASE's.

WPE registration holders who have been including the "QSL via ARRL" notation in their reports should realize that they may not be complying with ARRL rules, especially that one covering SASE's. Many WPE monitors are not even ARRL members.

Although the ARRL would be quite within its rights in destroying foreign QSL's addressed to WPE registration holders, the organization has continually bent over backwards in an effort to get the cards to their rightful owners. We should be most grateful to them for their assistance.

But, let's not overdo this thing. The ARRL Bureau is set up purely for amateur radio QSL's and not for those of the SWL.

The ARRL periodically forwards quantities of cards which are bound for WPE registration holders (and other SWL's as well) to Roy Waite, 39 Hannum Street, Ballston Spa, N. Y. Roy has, for several years, been operating a QSL-SWL bureau as an unofficial part of his duties as amateur editor for the Newark News Radio Club. His services

Tom Reitze, WPE9EDO, does his logging in Evanston, III., using a National NC-125 receiver and a Wollensak tape recorder. His antenna is 75' long. His record: 18 countries verified. Note the neat-looking wallboard in Tom's shack which holds a map, QSL's, and WPE monitor certificate.



99



Official verification card of Radio Australia. The bird depicted is the kookaburra, whose laugh is heard at the beginning of all Radio Australia programs.

are available to anyone holding a WPE registration, and to other SWL's as well. He operates his bureau on a strictly nonprofit basis, and we know from personal contact with Roy that he often digs into his own pocket to keep the cards going out.

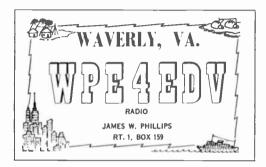
From time to time Roy publishes a list of WPE registrations for whom he has cards but no addresses. Many readers keep a few SASE's on hand at the

#### ENGLISH-LANGUAGE NEWSCASTS TO NORTH AMERICA

All of the stations below specifically beam English-language newscasts to the U.S.A. The times may vary a few minutes from day to day.

COUNTRY	STATION	FREQUENCY (kc.)	TIMES (EST)
Australia	Melbourne	17,840, 15,315, 9580	2030, 2130, 2230, 0745
Bulgaria	Sofia	6070	1900, 2000, 2300
Canada	Montreal	15,190, 11,720, 9625	1800 (Caribbean)
East Congo	Leopoldville	11,755	1630, 2100, 2230
West Congo	Brazzaville	11,725	2015
Czechoslovakia	Prague	11,990, 9795, 9550, 7345, 5930	2030, 2330
Denmark	Copenhagen	9520	2100, 2230
West Germany	Cologne	15,405, 11,795	1010
		9640, 6160	2035
		11,795, 9735, 6145	0000
Hungary	Budapest	11,890, 9833, 7220	1900
		9833, 7220, 5960	2230
Italy	Rome	9575, 5960	1930, 2205
Netherlands	Hilversum	15,445, 11,950	1030 (Tues., Fri.)
		17,810, 15,445	1415 (Tues., Fri.)
		15,445, 9715	1630 (exc. Sun.)
Destrue	f to home	9590, 5985	2030 (exc. Sun.)
Portugal	Lisbon	6185, 6025 (may use 9740)	2105, 2305
Spain	Madrid	9360, 6130	2215, 2315, 0015
Sweden	Stockholm	17,840	0900
		11,805	2045, 2215
U.S.S.R.	Moscow	(announced) 9650, 9570,	1700, 1900, 2000,
		7320, 7250, 7150,	2100, 2300, 0000
		7130; (also monitored on	0040
		7230, 7200, 7110,	
Votices City	Madiana Otto	7070, 7030)	
Vatican City	Vatican City	9645, 7250	1950

Short-wave monitor card (below) is that of WPE4EDV. It's owner, Jim Philhips, of Waverly, Va., DX'es with two recivers: a Heath GR-91 and a General Electric J-620 (right).



QSL-SWL bureau in the event that cards come in for them.

It might be a good move on the part of WPE monitors, especially those who may have requested foreign stations to "QSL via ARRL," to check and see if Roy is holding any QSL cards. We would suggest that you include return postage in order to keep his expenses to a minimum. Write directly to him at the Ballston Spa, N. Y., address given above. And if you are a ham radio monitor and in the habit of sending reports to foreign hams, you might send an SASE or two to Roy to expedite the forwarding of cards to you in the future.

Please bear in mind that Roy Waite is doing this work on his own—a little help and cooperation on your end of the line will go a long way toward improving the SWL-QSL service.

Obituary. Just as we went to press we learned of the death of one of our veteran DX'ers, Anson Boice, WPE1BD, New Britain, Conn. "Ans" was an expert in DX'ing before yours truly even heard of it. Those who knew him will miss him—those who didn't know him will no longer be able to profit by his periodic reports: 30, Anson.

(Continued on page 121)



#### - DX Awards Presented -

Qualifying for awards this month (25, 50, and 75 countries verified) are the DX'ers listed below. Congratulations, and welcome to the Awards List!

#### Twenty-Five Countries

Mark Holton (VE2PE6Z), Drummondville, Quebec S. C. Piersimoni (WPE2GAW), Bronx, N. Y. Robert McCauley (WPE2HKL), Little Falls, N. Y. Jack Warner (WPE9CML), So. Milwaukee, Wisc. Marc Perlin (WPE1EFP), Mattapan, Mass. Bruce Scott (WPE2HYD), Orchard Park, N. Y. W. J. Dwyer (WPE3CKC), Little Silver, N. J. Alan Imprescia (WPE2HUH), New York, N. Y. Michael Flomp (WPE2IXH), Valley Stream, N. Y. Richard McGlew (WPE6ACE), San Francisco, Calif.

Paul Cherry (WPE3AUM). Philadelphia, Pa. H. N. Heydon (VE3PE1VK), Brampton, Ont. Franck Lynch (WPE2GLW), Cape May Court House, N. J.

Colin Forbes (ZS5PE1DA), Durban, South Africa

#### Fifty Countries

Frank Diehl (WPE2GUJ), Buffalo, N. Y. Danny Caplan (WPE4BXG), Atlanta, Ga. Chuck Edwards (WPE4BNK), Fort Lauderdale, Fla.

James Whitworth (WPEØBZQ), Colorado Springs, Colo.

Lenny Olans (WPE1CMG), Dorchester, Mass. Paul Harig (WPE2GCX), Auburn, N. Y. Nick Vrettos (WPEØCEP), Fort Leonard Wood,

Robert Eddy (WPE8EQW), Newport, Ohio David Skinner (WPE2GHO), Belleville, N. J. Fred Essenwein (WPE2DVS), Mineola, N. Y. Stanley Penc (WPE2HA), Utica, N. Y. William Lund (WPE6CJ), Manhattan Beach, Calif.

#### Seventy-Five Countries

Richard Davis (WPEØARK), Denver, Colo.
Dave Listort (WPE2FGX), Elmont, N. Y.
T/Sgt. William R. Gardiner (WPE5BXB), Roswell,
N. M.



# Short-Wave Broadcast Predictions

By STANLEY LEINWOLL

Radio Propagation Editor

#### **AUGUST 1963**

AN ENGLISH-language program of particular interest to hams and SWL's, "The VOA Amateur Radio Program" is still popular. If it's new to you, it consists of 15-minute segments featuring interviews, propagation forecasts, general gossip, and news of recent developments. A special QSL card is available to listeners of the program which is written and announced by Bill Leonard, W2SKE, who is also a prominent newscaster for CBS. Broadcast times (GMT) include: Sunday at 0730, 0845, 2230, and Monday at 0330. Since the program is carried on a world-wide basis, frequencies range from 49 to 13 meters, depending on time and transmitter site. In general, the 0330 GMT (1130 EDST) program is most likely to be heard by domestic listeners from transmitters in the U.S. on the 49-, 31-, and 25-meter bands. Specific frequencies can be obtained by writing Amateur Radio, Box 922, Washington 4, D.C.

	TIME (EST)											
Between Eastern USA and:	00 0	2 0	4 0	6 0	8 1	0 1	2 1	4 1	6 1	8 2	0 22	2 24
Western Europe	_ 7	7	9	11	11	15	15	15	15	15	11	9
Eastern Europe	_ 7	9	9	11	11	11	15	15	15	11	11	9
South & Central America	11	9	7	11	17	17	17	17	17	17	15	11
Near East	7	7	7	11	11	11	15	15	15	15	11	9
North Africa	9	7	9	11	15	15	15	15	15	15	11	9
South & Central Africa	7	9	11	15	15	15	17	15	11	11	9	7
Australia & New Zealand	11	11	9	9	9	7	*	15	17	17	17	17

		_		de Parista		IME	(CS)		15.0	ACCOUNT.	100	1000
Between Central USA and:	00 0	2_0	4 0	6 0	8 1	0 1	2 1	4 1	6 1	8 2	0 22	24
Western Europe	7	7	9	11	11	11	15	15	15	11	9	9
Eastern Europe	7	7	9	11	11	11	11	15	11	11	11	11
South & Central America	9	7	9	15	17	17	17	17	17	15	11	11
North Africa	7	7	9	11	11	15	15	15	15	11	9	9
South & Central Africa	7	7	9	11	15	15	15	15	15	11	9	7
Far East	11	7	7	9	11	11	11	11	11	15	15	11
Australia & New Zealand	11	9	9	9	9	9	*	17	17	17	17	15

BATCAS SET SELECTION OF THE SECOND SE	ALC: NO	1552	COLUMN 2	1000	-	IME	(P\$1	)	A 5016	THE RES	10.00	NAME OF TAXABLE PARTY.
Between Western USA and:	00 0	2 0	4 0	6 0	8 1	0 1	2 1	4 1	6 1	8 2	0 22	2 24
Western Europe	7	7	9	11	11	11	11	11	11	11	9	9
Eastern Europe	7	7	9	11	11	11	11	11	11	11	11	11
South & Central America	6	7	9	15	15	17	17	17	17	15	11	9
Africa	9	9	11	15	15	15	11	11	11	9	7	9
Far East	11	7	9	11	11	11	11	11	15	15	15	15
South Asia	11	9	9	9	11	11	11	11	11	15	15	15
Australia & New Zealand	111	9	9	9	9	11	15	17	21	21	21	15

To determine the frequencies and times for best short-wave reception in the United States, select the table for the area you are located in, read down the left-hand column to the region you want to hear, then follow the line to the right until you are under the figures indicating your approximate local time. The boxed numbers will tell you the frequency band (on megacites) to listen to during any 2-hour interval. Asterisk (\*) indicates that signals will probably not be heard.

## SIDEBAND ON CB!!

## THE WORLD'S MOST ADVANCED 11-METER TWO-WAY RADIO

3.25 watts minimum output • High level modulation transformer for unparalleled talk power • New High-Level Tone Segnal • Illuminated "S" Meter • 6V, 12V, 115V operation • 15 Watt construction. Net price including microphone, crystal, 115V cord: \$199.95 • 6V or 12V cord ea \$4.95. Crystal T or R, ea \$2.95, 90 day warranty. F.O.B. Burbank, California.



General MG5



General US2

## THE WORLD'S MOST ADVANCED COMMERCIAL & INDUSTRIAL RADIOTELEPHONE

Transistorized power with automatic short circuit protection. Electronic switching-eliminates relay problems. Microphone with coil cord and moisture proof cartridge. 115V & 12V operation. 15 Watt Construction: General's VS2, because of its Vibration Rated Service, will meet every outdoor requirement and can be used with utmost confidence on jeeps, tractors, fork lifts or on any type equipment demanding tugged dependability. Net price including microphone, crystals for one channel and 115V cord: only \$139.95 12V ccrd, \$2.95 (Specify neg. or pos. and.)

\*Under present rules part 19.32 the FCC does not provide for more than 5 (5) watt input in the Citizens Radio Service (26.965-27.225 MC Band)

FREE - Write for schematic and complete technical manual #P83 on all equipment shown:



General's Model 615 Multifunction Bridge. The only single precision instrument that measures True Power, Standing Wave Ratio, Relative Field Strength \$2.00.\$39.95.

Go Sideband with General! Simply plug the SBT-3 into the MC-5 or any CB transmitter. Automatically generates double sideband signal for greater range . . \$99.95 each.



For free, complete technical information see your General dealer or write:


#### GENERAL RADIOTELEPHONE COMPANY

3501 West Burbank Boulevard, Burbank, California

Phone: 849-6891 Area Code: 213

## **SONAR SLEUTHING**

Jerry inched forward slowly, keeping his depth . . . suddenly the end of the sonar unit bumped into a large object in the water.



P PERISCOPE!" Jerry called to Carl, and the latter released the large cylindrical object he had been holding on the bottom of Jerry's full bathtub and watched it slowly rise to the surface.

The youths were checking out their latest "invention," a hand-held portable sonar unit for use in scuba diving. Actually it was just a crude copy of the Hydro Probe manufactured and sold by the Raymond Development Company of Watertown, Massachusetts. While the unit the boys had made was much larger and clumsier than the commercial version, it operated on the same general principle.

They had simply installed inside a large paint bucket a flashing-light type transistorized depth-finder. The depth-finder was the same kind they had used at Parvoo University to locate a metal plaque at the bottom of the river. A five-inch diameter circle had been cut from the center of the airtight lid, and a heavy sheet of Plexiglass had been cemented over this opening so that the depth-finder dial mounted just behind it could be seen. The transducer had been fastened to the outside bottom of the can, and the cable from it led inside through a waterproof seal.

Finally, the on-off/sensitivity control

was connected through a speed-reducing gear train to a tiny permanent magnet reversible electric motor. The motor, in turn, was controlled by a spring-loaded, normally-off, double-pole, double-throw toggle switch mounted on the side of the paint bucket. An unpierced nursing bottle nipple, with its rim cemented to the bucket, slipped over the bat handle of this switch, and permitted control of the sonar device inside its waterproof seal.

"That does it," Carl said, lifting the dripping unit from the bathtub and holding it in front of his face by means of the two strong handles soldered to the sides of the can. "It barely floats, so it should be easy to maneuver under water, and it doesn't leak a drop. Let's take it to the old quarry and try it out."

"O. K.," Jerry agreed. "You load the scuba gear in the car while I dry this thing off. Mom'll kill us if we drip water on her floors."

A HALF HOUR LATER the boys left the highway and traveled a short distance along a side road until they reached the abandoned quarry. They were just getting out of their car when they were surprised by the voice of the county sheriff.

"Over here, fellows," he called, emerging from the undergrowth. They could

## A Carl and Jerry Adventure in Electronics

see the sheriff's car parked behind some bushes growing between the road and the edge of the steep-sided quarry.

He was an old friend, and Carl did not hesitate to ask, "Hey, what are you hid-

ing from?"

"Remember that branch-bank holdup at the shopping center a little over a year ago?" he asked. "The two men we think did the job ran through a roadblock and came out on the highway with the state troopers on their tail. They took off on this road and lost the state police for a few minutes—about fifteen. The police closed in from both ends of this short road and took them not a quarter of a mile from here, but none of the bank loot was on them."

"We searched every inch of the road and a hundred yards either side," the sheriff continued. "The prosecutor didn't have enough on them to try them for the bank job, but they both did a year in the pen for possession of a stolen car. Their sentences were up last week, and I'm staked out here on a hunch those two birds stashed the dough away, and will try to come back for it."

"Maybe they threw the money in the

quarry," Carl suggested.

"We thought of that, and state police divers spent two whole days exploring the bottom, yard by yard. They had to do most of their searching by touch because working of the sand pits along the little creek feeding into the quarry keeps the water riled up so you can't see more than a foot or so in front of you. The divers found old tires, empty beer cans, rolls of rusty fence wire, baby buggies—everything but money. But what devilment are you two . . ."

Before he could finish his question, an emergency call tripped the squelch of the radio installed in his car. The city police had just received a telephoned tip that a supermarket on the other side of town was to be held up, and the dispatcher relayed the information along with the message that all mobile units in the county were ordered to converge on the spot.

"Stick around, I'll be back," the sheriff said as he headed for the highway.

CARL AND JERRY walked down a slope to the edge of the quarry. Across and to the right, the sheer walls of the large pit went almost straight down to the surface of the muddy water some thirty feet below. Where they were standing, a thick curtain of vines grew over the edge and cascaded down until the vine ends trailed in the water. Over to the left, however, a steep path zigzagged down to a narrow ledge running around the cuarry a foot or so above the water.

They lugged their gear down this path, and Carl helped Jerry put on the scuba outfit. In practically every other physical endeavor, Carl was easily Jerry's superior; but in swimming, the chubby youth was as much at home in the water as an otter. "Blubber floats better than muscle," was Carl's succinct and disparaging explanation.

With the diving equipment in place and checked out, Jerry picked up the portable sonar and slid beneath the murky water. Going down a few feet, he worked the rubber-covered switch handle to turn the unit on and adjust the sensitivity.

The two glowing spots of neon light on the dial of the depth-sounder were easily seen when the Plexiglass disk was held close to his eyes, and he was delighted to find the crude affair working exactly as anticipated. Not only did it indicate how far the bottom was beneath him, but the stone walls of the quarry also returned sharp echoes to indicate their distance from his location. Moreover, when he turned on his back and pointed the instrument straight up, an echo was returned from the air-water



interface that indicated how deep he was swimming.

He played with the instrument for several minutes, trying it out at different depths and "swimming blind" with only the sonar ranging indication of the instrument to tell him how deep he was swimming and to warn him when he approached the bottom or sides of the quarry. While he was swimming some fifteen feet below the surface toward the vine-covered wall of the pit, the distance-indicating spot of light suddenly jumped counterclockwise from the tenfoot to the five-foot position. Swinging the instrument slightly to either side or up or down returned the spot of light to the more distant indication.

Keeping his depth, Jerry inched slowly forward until the front end of his paint bucket bumped into something suspended in the water. Inspection with his hands revealed it was a large metal container of the kind pressure-gungrease is kept in at a filling station. A thin wire led straight up from the bail, and Jerry followed this upward with his hands until he came to the surface.

He discovered he was behind the screen of vines and that the thin strand of steel piano wire ran up through these vines to the top of the quarry. He was about to call to Carl, whom he could see through the leaves, when he was stopped by the sound of a man's voice above him yelling at Carl.

"Just stay where you are and keep your mouth shut, buddy, and you won't get hurt. My friend, Chauncey, and I just want to pick up something we left here a while back. When we get it, we'll go our way and you can go yours."

"Go on and pull up that grease bucket, Bert." Jerry heard another voice say. "I'll keep the gun on him. I can't wait to get my hands into that lovely green grease. You know, I'll bet that tricky sheriff was hiding out, waiting on us. Man, he was really flying low when we met him on the highway. That phony tip of yours was a real smart idea."

VERY QUIETLY Jerry eased himself up on the rock ledge. Then, after a short search, he picked up a piece of broken broom handle floating near his feet and twisted it in the piano wire so that a couple of turns went around it. A few seconds later he felt the man above fumbling and tugging at the wire.

"Come here and help me, Chauncey. The wire must be tangled in the leaves or something, and the footing ain't very good on this slope. I sure don't want to drop the end of the wire. That kid can't go anywhere with us watching him. Take hold of that side of the stick and help me pull."

A stronger tug came on the wire, and Jerry slowly rose to his feet, giving slack. Then, grasping the piece of broom handle with both hands, he leaped from the ledge throwing his full weight onto the wire. The result was startling. Two bodies came hurtling down from above and hit the water with great splashes. A third smaller splash was made by the revolver.

When Jerry surfaced, he saw Carl leaping up the steep path as if he were a mountain goat. Listening to the men behind him spluttering and cursing as they clawed their way up on the ledge, Jerry decided Carl had a good idea; he swam quickly to the foot of the path and climbed out of the water.

The two men were starting toward him along the ledge, and he didn't even take time to remove his air tanks or swimming fins as he started a clumsy ascent up the path. Carl said afterward, that, as he watched Jerry frantically slipping and floundering on the path, all he could think of was a circus seal climbing up a stepladder to get a fish.

When the two men started to follow Jerry, Carl pelted them with stones. Jerry struggled out of the diving equipment and joined the fight at the top of the path. Using only jagged chunks of rock for weapons, the two of them easily held the men at bay until the sheriff came back a half hour later.

After the boys had explained the situation and the law officer had Chauncey and Bert safely handcuffed to the steering wheel of his car, Jerry dove down and brought up both the revolver and the end of the piano wire. The grease bucket was hauled to the surface and opened. Inside, lying on sand used for ballast, were several neat packages of currency.

"Every dollar is here," the sheriff announced when he finished counting it. "All the time those police divers were

# Study for a profitable career ...in the place you like best!

LET RCA TRAIN YOU IN ELECTRONICS





Prepare yourself for a profitable future in the ever-growing field of electronics while enjoying the advantage of the city you prefer. Whether you study at the RCA Institutes in Los Angeles or in New York City, you'll be getting the finest of training in electronics. RCA Institutes is recognized throughout the United States as a leading technical institute devoted exclusively to electronics. You have a broad selection of courses to choose from ... each one the finest of its kind ... each one preparing you for an exciting career in the fascinating field of electronics.

Coeducational day and evening courses start 4 times each year

#### SEND COUPON FOR FREE RESIDENT SCHOOL CATALOG

Home Study Courses also available. Catalog free on request. For further information see our Home Study ad on Page 13



RCA INSTITUTES, INC.

A Service of Radio Corporation of America

The Most Trusted Name in Electronics

For Los Angeles School send this coupon. The For New York School s



610 S. Main St. Los Angeles 1	
Please send mocourses.	e your FREE catalog of Resident School
Name	plance point)
Address	please print)

For New	York School send this coupon.	
	st 4th St., Dept. PER-83 ork 14, N. Y.	
courses		
Name_	(please print)	
Address		
City	ZoneState	

August, 1963 107



### Citizen Band Class "D" Crystals

3rd overtone — .005% tolerance — to meet all FCC requirements, Hermetically sealed HC6/U holders. ½" pin spacing, .050 pins. (Add 15c per crystal for .093 pins)

#### RADIO CONTROL CRYSTALS

IN HC6/U HOLDERS-SIX FREQUENCIES in HC6/U HOLDERS—JIX PREQUENCIES
In stock for immediate delivery (frequencies listed in megacycles): tolerance .005%. 1/2" pin spacing. .030 pin diameter.
(.093 pins available .add 156 per crystal.) Specify frequency.
26.995, 27.045, 27.095, 27.145, \$295
27.195, 27.255

[add &s are crystal for nostage and handling)

(add 5¢ per crystal for postage and handling) ENGINEERING SAMPLES and small quantities for prototypes now made at either Chicago or Fort Myers plants with 24 hour service. IN CHICAGO, PHONE GLadstone 3-3555

IF YOUR PARTS DEALER DOESN'T STOCK Texas Crystals, order direct and send us his name RUSH YOUR ORDER NOW TO

Div. of Whitehall Electronics Corp 1000 Crystal Drive, Fort Myers, Florida Dept. P-83 Phone WE 6-2100

FOR SHIPMENT VIA FIRST CLASS MAIL AT NO EXTRA COST ATTACH THIS ADVT. TO YOUR ORDER!

### ARN Electronics Engineering

Electronics

You can earn an A.S.E.E. degree at home. College level HOME. STUDY courses taught so you can understand them. Continue your education, earn more in the highly paid electronics industry. Missiles, computers, transistors, automation, complete electronics, Over 27.000 graduates now employed. Resident school available at our Chicago campus—Founded 1934. Send for free catalog.

AMERICAN INSTITUTE OF ENGINEERING & TECHNOLOGY 1137 West Fullerton Parkway, Chicago 14, III.



# GET ELECTRONICS

V.T.1. training leads to success as technicians, field engineers, specialists in communications, guided missiles, computers, radar, automation. Basic & advanced courses. Electronic Engineering Technology, an ECCPD accredited Technical Institute of the Course of the Co

VALPARAISO TECHNICAL INSTITUTE DEPARTMENT PE, VALPARAISO, INDIANA



groping around on the bottom, the money was hanging right over their heads waiting to be found by a gadget like that one of yours. Those two had this planned right from the start. Instead of taking off down this road to get away from the troopers, they were heading for this quarry to hide the dough. Well, boys, that little electronic doodad of yours sure did well by you today. The insurance company has a pretty good reward out for the recovery of this money, and it's all yours."

"How about you?" Carl demanded. "You should get a third of it. We would have been sunk if you hadn't come back when you did."

"Nope. A sheriff in this state can't accept a reward in cases like this. It's reward enough for me to see those two clowns get what's coming to them."

He paused while his eyes roved from the homemade sonar rig to the empty grease bucket. A mischievous grin spread over his face as he concluded: "So help me, when I write up my report, I'm going to call this The Case of the Two Buckets!"

#### Menu Quiz Answers

(Quiz on page 57)

- SPAGHETT! is the slip-on sleeving used to insulate bare wiring.
- A HAM is a radio operator who has been granted an FCC amateur radio license and call letters.
- 3 G The part of a fuse that melts when the rated current is exceeded is the LINK.
- The ACORN is a type of vacuum tube for UHF applications, which has no base, and has its pins brought out through the sides of the glass envelope.
- 5 H To PRUNE a coil means to adjust the spacing between turns or to remove turns to alter its inductance.
- 6 F A BANANA plug has a segmented springy metal prong that maintains a low-resistance contact in the mating socket.
- A HONEYcomb coil has a pattern in which the position of adjacent turns is continuously shifted to minimize distributed capacitance.
- 8 D The PIEcrust effect is a kind of TV picture distortion due to a hunting action in the horizontal automatic frequency control circuit.
- A CONE is the conical paper diaphragm in a loudspeaker.
- Rochelle SALT crystals having the chem-10 - E ical name sodium potassium tartrate are used in phonograph cartridges.

# NEV **ALL-TRANSISTOR**



## new Heathkit AM-FM-STEREO transistor tuner kit \$1



#### THE LATEST IN FEATURES:

THE LATEST IN PEATURES:

-24 transistors, 9 diodes - Built-in stereo circuitry - Automatic stereo indicator - Automatic switching to eliminate manual switching to receive stereo - Built-in Automatic Frequency Control and Automatic Gain Control - Adjustable FM squelch - Stereo phase control - Filtered stereo tape recorder outputs - Built-in AM & FM antennas - Separate AM & FM tuning meters - Lighted slide-rule dial - Flywheel tuning - Regulated power supply • Factory assembled FM tuning unit and 4-stage IF circuit board • Concealed secondary controls behind hinged lower front panel

It's new, it's deluxe, and it's all transistor! That's the Heathkit AJ-43 Transistor Tuner featuring the very latest in solid-state circuitry for more features, greater listening pleasure. Sensitive, automatic, and ready to capture any broadcast your choose . . . up-to-the-minute AM . . . beautifully quiet FM . . . and thrilling, natural FM Stereo! Truly deluxe . . . styled in tasteful tan vinylclad steel to complement any decor, quietly . . . to match other deluxe Heathkit stereo equipment. If you prefer the finer things, the latest in the state of the art you'll love the Heathkit AJ-43!

Kit AJ-43, 18 lbs., no money down, \$11 mo....

#### Matching All-Transistor Stereo Amplifier

For balanced performance and appearance, choose the Heathkit AA-21 . . . 28 transistors, 10 diodes, 70 waits! 28 lbs. Krt AA-21, \$13 mo. \$139.95

Assembled AAW-21, \$16 mo. \$167.95





☐ Enclosed is \$\_ \_plus postage, please send Model AJ-43 Transistor Tuner

☐ Enclosed is \$\_\_\_\_plus post-age, please send Model AA-21 Transistor Amplifier

☐ Please send FREE 100 page Heathkit Catalog

#### **HEATH COMPANY**

Benton Harbor 10, Michigan

Street State

109 August, 1963

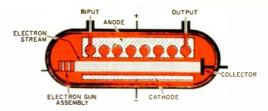
### THE TUBE FAMILY TREE

(Continued from page 56)

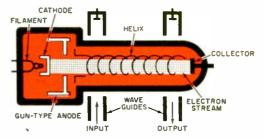
wave tubes (or, simply TWT's) may be used both as amplifiers and oscillators. Like the magnetron, these tubes depend on the interaction between moving electrons and a magnetic field, and, like the klystron, they employ the principle of velocity-modulation.

The traveling-wave magnetron is one type. Consider the multi-cavity magnetron in the drawing on page 55. Suppose the circular anode were split at one point and "straightened out." The result would be a multi-cavity anode similar to the tube shown on this page (top). To this we add a plane electrode to serve as a cathode plate, an electron gun, and a collector, plus a focusing magnetic field (not shown) to keep the electron stream projected by the gun from actually touching either the anode or cathode. The anode and plane cathode form a wave guide. If an r.f. signal is introduced at one end, it will travel to the other end. Now, if the velocity of the electron stream is adjusted to match the phase velocity (speed at which a constant phase progresses) of the electromagnetic wave moving down the tuned wave guide, the electron stream will be velocity-modulated and will transfer some of its energy to the traveling wave. The result, then, is that the output wave collected at the far end is stronger than the input signal, thus fulfilling the basic condition for amplification.

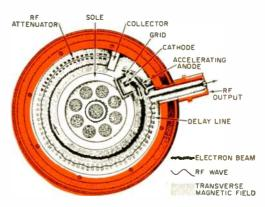
A different type of TWT consists of an electron gun, a wire helix, and a collector. A tube connects the input and output wave guides at each end of the helix. In operation, a stream of electrons is sent down the axis of the helix and the input signal is fed in. The helix, acting as a coiled transmission line, transmits the input signal to its far end at an axial velocity determined by the ratio of the pitch to the circumference of the helix. If the electron stream velocity matches the traveling wave's axial velocity, there is an interaction between the wave and electrons, transferring energy from the electron stream to the wave and thus amplifying it. Since the currents induced in the helix are displacement currents, the



The traveling-wave magnetron combines functional principles of traveling-wave tube and a magnetron.



Traveling-wave tube provides broadband amplification in the 3000 to 50,000 mc. frequency range.



Wave motion in the backward-wave oscillator is in the opposite direction to wave motion in other traveling-wave tubes, but the principle is the same.

electron stream need not actually touch the helix and hence a strong magnetic field is generally used to focus the electron stream and to keep it from diverging over its relatively long path.

The backward-wave oscillator tube (or BWO) operates on general principles similar to those employed in conventional TWT's except that the traveling wave moves in a direction opposite to that of the electron stream (hence the name). In one sense, the tube serves to supply its own "input" signal. Sometimes, a strong transverse magnetic field is used to bend the electron stream in a



# Why We Make the Model 211 Available Now

Although there are many stereo test records on the market today, most critical checks on existing test records have to be made with expensive test equipment.

Realizing this, HiFi STEREO REVIEW decided to produce a record that allows you to check your stereo rig, accurately and completely, just by listening! A record that would be precise enough for technicians to use in the laboratory—and versatile enough for you to use in your home.

The result: the HiFi STEREO REVIEW Model 211 Stereo Test Record!

# Stereo Checks That Can Be Made With the Model 211

- Frequency response a direct check of eighteen sections of the frequency spectrum, from 20 to 20,000 cps.
- Pickup tracking the most sensitive tests ever available to the amateur for checking cartridge, stylus, and tone arm.
- Hum and rumble foolproof tests that help you evaluate the actual audible levels of rumble and hum in your system.
- Flutter—a test to check whether your turntable's flutter is low, moderate, or high.
- Channel balance two white-noise signals that allow you to match your system's stereo channels for level and tonal characteristics.
- Separation—an ingenious means of checking the stereo separation at seven different parts of the musical spectrum—from mid-bass to high treble.

ALSO:

Stereo Spread

Speaker Phasing

Channel Identification

#### PLUS SUPER FIDELITY MUSIC!

The non-test side of this record consists of music recorded directly on the master disc, without going through the usual tape process. It's a superb demonstration of flawless recording technique. A demonstration that will amaze and entertain you and your friends.

# NOW...GET THE FINEST STEREO TEST RECORD ever produced

for just ... \$4.98

# Featuring Tests Never Before Available To The Hobbyist

### UNIQUE FEATURES OF HIFI/STEREO REVIEW'S MODEL 211 STEREO TEST RECORD

- Warble tones to minimize the distorting effects of room acoustics when making frequency-response checks.
- White-noise signals to allow the stereo channels to be matched in level and in tonal characteristics.
- Four specially designed tests to check distortion in stereo cartridges.
- Open-air recording of moving snare drums to minimize reverberation when checking stereo spread.

#### All Tests Can Be Made By Ear

HiFi/STEREO REVIEW's Model 211 Stereo Test Record will give you immediate answers to all of the questions you have about your stereo system. It's the most complete test record of its kind—contains the widest range of check-points ever included on one test disc! And you need no expensive test equipment. All checks can be made by ear!

Note to professionals: The Model 211 can be used as a highly efficiency.

Note to professionals: The Model 211 can be used as a highly efficient design and measurement toof. Recorded levels, frequencies, etc. have been controlled to very close tolerances— affording accurate numerical evaluation when used with test instruments.

#### DON'T MISS OUT—SUPPLY LIMITED

The Model 211 Stereo Test Record is a disc that has set the new standard for stereo test recording. Due to the overwhelming demand for this record, only a limited number are still available thru this magazine. They will be sold by POPULAR ELECTRONICS on a first comerifiest serve basis. At the low price of \$4.58, this is a value you won't want to miss. Make sure you fill in and mail the coupon together with your check (\$4.98 per record) today.

#### FILL IN AND MAIL TODAY!

Popular Electronics—D One Park Ave New Yo	
(or money order) for \$	test records at \$4.98 each. My check is enclosed. I understand that and that each record is fully guaranteed.
At a constant	
Name	(Please Print
Name	(Please Print
Address	(Please Print

August, 1963

circular path and thus to reduce the over-all size of the tube.

Modified versions of magnetrons, klystrons, TWT's and BWO's are made by a number of manufacturers under special trade names, such as "Amplitron" and "Stabilotron."

Special-Purpose Tubes. In addition to the basic electron tube types we've discussed, the tube "family tree" has one branch which is literally "loaded" with twigs. These are the special-purpose tubes—those types designed for one or more specific functions and, therefore, of limited general application. A prime example is the electronic flash tube used in photographic equipment, essentially a gas-filled triode with a trigger electrode. A mere description of all the various special-purpose tubes would fill a book, so we'll just examine a few representative types.

The voltage-regulator (or VR) tube is a diode filled with an inert gas having a specific ionizing potential, such as neon, argon or krypton. In operation, this tube acts like an open circuit until sufficient

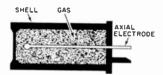


The gas-filled regulator has a constant voltage drop between anode and cathode.

voltage is applied to ionize its gas. At this point, it "fires" and maintains a constant voltage drop, drawing a greater or lesser current (within its rated limits) as the applied voltage varies. The purpose is to hold the output or resultant voltage constant.

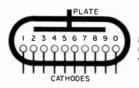
Used in radiation detectors, the Geiger counter tube is also a gas-filled diode. Generally, the tube is a thin metal shell with a coaxial wire or rod-like electrode. In use, a high d.c. voltage is applied to the two electrodes. If an alpha or beta particle or a gamma ray enters the tube,

The gas-filled radiation detector tube depends on ionization of gas by high-velocity atomic particles.



the gas is ionized momentarily, permitting conduction to take place and delivering a pulse of current. Each time another radioactive particle enters, the tube delivers another pulse. These pulses can be amplified and used to drive a loud-speaker or headphones or, if preferred, fed to an electronic counting circuit. The number of pulses in a given period of time (that is, the pulse rate) is proportional to the number of radioactive particles or rays which enter the tube, and hence to the intensity of the radioactivity measured.

There are a variety of *indicator* tubes, with the simple neon bulb being a prime example. Another type is the *Nixie* tube. A cold-cathode gas-filled type, this tube is equipped with a number of cathodes, each shaped to represent a numeral from



Nixie indicators are gas-filled tubes having cathodes that glow when passing current.

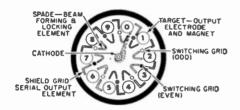
0 to 9. When an ionizing voltage is applied between one of the cathodes and the common plate, that cathode glows, rendering the numeral visible. *Nixies* are used as read-out devices in computers and counters.

The famous tuning-eye tube is another type of indicator tube. In its basic form, it consists of a cathode, control electrode, and fluorescent screen to which a positive voltage is applied. The electrons leaving the cathode are attracted to the fluorescent target, causing it to glow. When a negative voltage is applied to the control electrode, it repels these electrons, leaving a "shadow" on the target, with the shadow area proportional to the amplitude of the applied d.c. voltage. Sometimes, a tuning-eye type indicator tube and triode are combined in one envelope.

Used in computers, counters and similar equipment, the beam-switching tube is made up of a cathode, beam forming and holding spades, shield grids, switching grids, output (target) electrodes, and rod-type permanent magnets. In operation, the electrons emitted by the cathode are formed into a narrow beam

by a combination of magnetic and electrostatic fields. This beam is held in a fixed position by the potentials applied to the various electrodes, but can be switched from one target electrode to another, in rotation, by applying suitable voltages to the switching grids.

Other special-purpose tubes include ionization and thermocouple-type vac-



In the beam-switching type of indicator tube, deflector electrodes direct the electron beam to the desired target anode. Such tubes may have 20 or more anodes.

uum-gauge tubes; tubes in which one of the control elements is mechanically linked to an external pressure button so that the tube can be used as a mechanoelectronic transducer; types with built-in fixed resistors used as ballast tubes; special T-R (transmit-receive) tubes to prevent the application of transmitter power to a receiver when both units share the same antenna system; and many, many other kinds.

The Future. Electron tube manufacturers are constantly seeking ways to improve their tubes and to develop new types to meet the needs of equipment designers and manufacturers. Great efforts are being expended in the development of UHF and microwave tubes. Several firms are working on tubes requiring low operating voltages which will be competitive with the transistor. One firm has developed a tube without a filament -it's designed to be used in an environment so hot that the cathode requires no additional heating. And an envelope-less tube has been developed for use in the vacuum of outer space.

How will the tube "family tree" branch out in the future? Even an educated guess is likely to be wrong. Only two things are certain: There will be many new types of tubes introduced in the next several years, and the "tree" will keep right on growing!

#### Pickup Pranks

(Continued from page 61)

or other rotating member that can be reached with the pickup. The magnet need not be large—a more sensitive meter can be used if the signal is low. Care should be taken to anchor the magnet firmly as near as practical to the axis of rotation, since the centrifugal force developed at high speed could cause the magnet to break loose with consequent damage. Any clamps used to hold the magnet or pickup should be made from nonmagnetic aluminum.

Calibration. If you're interested in actual rpm rather than relative speed, calibration can be accomplished with an oscilloscope and audio generator hooked up as indicated on page 61. With the motor running at low speed, adjust the frequency of the audio generator until a single trace appears on the oscilloscope screen. Read the generator frequency and multiply by 60 to convert to rpm.


Increase engine speed and repeat for several readings: plotting the results should give you a "scatter" of points that fall on both sides of a straight line. The graph thus plotted may be used to convert any meter reading to rpm, or a new meter scale may be made to overlay the existing scale.

Code Practice Oscillator. Oscillation requires positive feedback. By placing the pickup in the inductive field of its own amplifier, oscillation will result and can clearly be heard through the speaker. By putting a key in series with the pickup, dots and dashes can be made. Here again, the transistor amplifier with its relatively low impedance requirement does a better job than a typical radio audio amplifier. It may be necessary to couple to the back of the speaker for better sensitivity. Also, changing the position of the pickup will very often change the pitch of the oscillation.

A pickup can also be used as a humfinder. Simply connect it to a high-gain amplifier and use it to trace a.c.-carrying circuits.

There are, no doubt, many other practical applications for this simple inductive coil, and the price is low!

113



Actually gives you 110 volt, 60 cycle A.C. from your 6 or 12 volt D.C. batteryl Plug inverter into cigarette lighter, and operate lights, electric shavers, record players, tape recorders, electric tools, portable TV, radios, testing equipment, etc. Frequency will not change with

change in load or input voltage.

Models from 15 to 300 S watts, priced as low as



# by KUHN

AM/FM VHF RECEIVER

Covers 26-54 and 108-174 MC in six calibrated bands with excellent sensi tivity. Ideal for rapid scanning for CB. Amateur. Aircraft, or FM Police, Fire, etc. signals with controllable selectivity.

353-A \$48,70



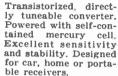
#### AIRCRAFT POLICE



348A Complete **\$**34.95

315-B 5-54 MC \$17.95





Converts home or car radios to receive Ffre. Police Aircraft, CB, SW, etc. Exceptional sensitivity on High and Low Bands. High Band type adjusts to bracket 115-160 MC. Low Band type should be ordered for 33-47 MC, 40-52 MC, 26-30 MC, 9-12 MC, etc. May be adapted for transistorized car radios.

Order today or send for free catalog on full line of converters and receivers for every application.



OHIO

#### Across the Ham Bands

(Continued from page 95)

connection to plug P1. Solder one conductor to the common crystal socket terminals, and connect the other conductor to the terminal for the switch rotor. Make the lead long enough to permit you to insert plug P1 into the transmitter crystal socket when the unit is conveniently placed near the transmitter. Don't make the lead excessively long, however. Although length is not critical, too long a lead might make the transmitter operate erratically.

Operation. Transmitter operation should remain essentially the same except for the added convenience of crystal switching. In addition, if you tune the transmitter to a frequency near the center of the 80-, 40-, or 15-meter Novice bands, it probably won't be necessary to retune the buffer and final stages of the transmitter to operate on any other frequency within that Novice band. However, for best keying with some crystals, you may wish to touch up the oscillator tuning.

Warning. The distributed capacitances. etc., of the crystal switch may change the actual oscillating frequency of some crystals as much as 100 cycles or so from their marked values. This possibility is of no importance for normal Novice operation, but it is illegal for a CB operator to make any changes that will affect the output frequency. Therefore, the switch is not suitable for CB use.

#### **News and Views**

Roger B. Hallen, WN6BOW/WB6BOW, 7736 Day St., Tujunga, Calif., has his radio shack located in a guest house in the back yardmost convenient for cutting down on XYL interference. Rog works 80 meters with a Knight-Kit T-60 transmitter, R-55 receiver, and a Gotham vertical antenna; he has a total of 12 states. Rog also works 6-meter phone with his Technician license, but didn't mention his equipment . . . Ray Thornton, RFD #2, Lisbon, Conn., started his radio career as WPEICYR, advanced to KNIYFF, and is now KIYFF. As a Novice, Ray racked up 34 confirmed states using an EICO 723 transmitter and Lafayette KT-320 receiver. As a General, he works phone and c.w. on 80 through 10 meters with the same equipment, plus the modulator described in "Across the Ham Bands" some time ago. His states total

is up to 40; he has also worked England, Puerto Rico, and Canada . . . Gary Boyles, WN4MCY, 331 Lindsey St., Fayette, Alabama, runs 15 watts to an AMECO AC-1 transmitter feeding a three-band doublet antenna 30' high; he receives with a Hallicrafters S-38. Gary worked five states his first week on the air.

Marvin Born, WASCKN, Reedsville, W. Va., worked 25 states as a Novice on 80 meters using a 75-watt, home-built transmitter to feed an inverted-V antenna. A Hammarlund HQ-145X receiver did the rest. Marv now works SSB with a Johnson Invader-200 . . . Tom Hall, WA6YYQ, 2020 Yosemite St., Seaside, Calif., celebrated the arrival of his hard-earned Conditional license by writing us a letter. Tom feeds a dipole antenna with a Knight-Kit T-60 transmitter and receives on a Knight-Kit R-55 receiver. This equipment, plus several of the items described in our construction projects, has given him 32 states, Canada, and Japan.

Keith Moe, KN7VRS, 2038 W. Monte Vista, Phoenix 9, Ariz., has a word of warning to prospective hams. Don't do as he did and neglect your code practice after passing your examination and while waiting for your license to come. As a result, Keith had to relearn the code before he could get on the air and work anyone. But now his Heathkit DX-60 transmitter. Heathkit GR-91 receiver. and the shortened vertical antenna, described in the October, 1962 column, keep him on 80 meters almost every night, where he likes to ragchew rather than chase DX . . . S. Sgt. Richard W. Lewis, Co. B, 10th Special Svc. Group, APO 108, New York, N. Y., is KIQFA when he is home in Springfield, Mass., but for the past three years he has been DIAHN stationed in Germany. His receiver is a German "lightweight," the Blaupunkt FE-52. which totals up to a mere 350 pounds! His transmitter is a homemade SSB 50-watter for 80 and 20 meters built mostly from scrounged parts; it feeds a 300' end-fed antenna, which puts a strong signal into the States. He has also worked all continents. . Harold King, WN4JOB, 268 Rockyford Rd., N.E., Atlanta 17, Ga., has two horizontal 40meter dipoles and a vertical on his antenna farm. He drives them with an EICO-723 transmitter and receives on a Hallicrafters



Keith Moe, KN7VRS, has something valuable to say to would-be amateurs in text at left.

SX-99 aided with a Heathkit Q-Multiplier. Twenty-seven states (25 confirmed) and Canada are listed in Hal's log; he QSL's 100 percent and averages an 80 percent return. Hal pays for his equipment with the proceeds of his paper route.

Richard Alter, WN2ERE/WPE2KCO, 178 Main St., Fort Plain, N.Y., runs 50 watts input to a Heathkit DX-20 transmitter to feed an 80-meter dipole antenna 55' high. Rich uses a Hammarlund HQ-129X receiver for ham work and SWL's with a Heathkit AR-3. Besides having 20 states confirmed out of 20 worked, Rich lists a 10-wpm code certificate. being the net control station for a net, and working a YL in Delaware on his "brag" list . . . Terry Hackworth, WNØDOR, 115 West Rogers St., Clinton, Mo., figures he wasted four months of his Novice time; he ordered a certain transmitter, and, after waiting four months for delivery, he canceled the order and got a WRL SB-175. With it, an RME-4300 receiver, and a Hornet vertical antenna, Terry has worked 34 states and several Canadians, mostly on 40 meters, his favorite band.

Will we soon see your "News and Views" or picture in this space? The first step is up to you, you know. Send your letters, etc., to Herb S. Brier, W9EGQ. Amateur Radio Editor, POPULAR ELECTRONICS, P. O. Box 678, Gary, Indiana. 73,

Herb, W9EGQ



#### HAND-HELD TRANSCEIVERS (Continued from page 92)

MANUFACTURER	MODEL	TYPE	WEIGHT	PRICE
Heath Co. Benton Harbor, Mich.	GW-21 GW-31	Superhet Superhet	32 oz.	\$44.95 (kit) \$71.95 (wired' \$19.95 (kit) \$29.95 (wired'
International Crystal 18 North Lee Oklahoma City, Okla. This is a special unit de	Executive 1500 scribed in POPULAR ELEC	Superhet	IIY 1963	\$299.50
Keltner Electronics 1045 W. Hampden Englewood, Calif.	HT-2	Superregen	12 oz.	\$59.95 (list)
Lafayette Electronics Corp. 111 Jericho Turnpike Syosset, L.I., N.Y.	HA-60 HE-82 HE-100	Superhet Superhet Superhet	20 oz. 12 oz. 21 oz.	\$33.95 \$19.95 \$39.95
Monarch Electronics, Inc. North Hollywood, Calif.	TC-900B	Superhet	14 oz.	\$39.95
Radio Shack Corp. 730 Commonwealth Ave. Boston 17, Mass.	TRC-2	Superhet	32 oz.	\$34.95 (net)
R. C. A. Electron Tube Div. Harrison, N. J.	Personal- Com 300	Superhet	16 oz.	\$99.50 (list)
The Sampson Company Communications Equip. Div. Chicago 8, III.	Fonet 101	Superhet	19 oz.	\$63.50 (per pair)
Sony Corp. of America 580 Fifth Ave. New York 36, N.Y.	Sony 9	Superhet	16 oz.	\$149.95 (list per pair)
Standard Radio Corp. 350 Broadway New York 13, N.Y.	SR-Q10X	Superhet	28 oz.	\$149.95 (per pair)
Vanguard Electronic Labs. 190-48 99th Ave. Hollis 23, N.Y.	Mark I Mark II	Superregen Superhet	48 oz. 52 oz.	\$59.98 (net) \$79.98 (net)

### ALL TAPE HEADS WEAR OUT! HERE'S HOW AND WHY!

Magnetic tape itself is the real cause of head wear—its abrasive action as it passes over the head face gradually wears away the depth of metal (see at right). Wear is nearly always uneven with craters or ripples forming on the face making it impossible to achieve good contact between the head gap and signal recorded on the tape! Severe high frequency losses and erratic output result from such poor tape-to-gap contact—the outstanding fidelity of tape reproduction is lost!

Head wear should not be permitted to reach this point—much less go beyond it to the limit where the gap actually begins to open up.

Examine your heads for wear or have your Hi Fi dealer, Radio/TV serviceman or camera store check them. Insist on Nortronics replacement heads and "Quik-Kit" mounting hardware; both correctly matched to your recorder.

Write for FREE NORTRONICS Tape Head Replacement Guide



"Music sounds best on tape— Tape sounds best with Nortronics heads"



8135 10th Ave., N. • Minneapolis 27, Minn.

#### Fiber Optics

(Continued from page 44)

be used to get a reasonably large image on the screen. The Lafavette Radio zoom lens described previously is ideal since it allows adjustment of the size of the projected image.

How you mount the projection lens in its Masonite panel will depend on its dimensions, but the mounting used should both support it firmly and allow for easy focus adjustment. Enlarge the 1/1" hole in the panel as necessary.

In the author's unit, the Lafayette lens was mounted in a 1" plastic-tostandard pipe adapter. The inside of the adapter was filed out slightly to accept the barrel of the lens.

When the lens is mounted, set the focus adjustment in the center, and position the assembled panel between the end of the fiber optic element and the viewing screen. Move the panel back and forth for optimum focus of the projected image and mount it in the best position.

Making a Bent Element. Although this basic unit (which uses a straight 6" fiber optic element) gives a dramatic demonstration of the principles of fiber optics, an even more startling show can be put on by replacing the straight element with a formed one like that in the photo on page 44.

To keep its end-to-end length the same as that of a 6" element, a 12" element is bent at four points to form a square  $1\frac{1}{2}$ " on a side. By keeping the ends aligned, the formed 12" element can be substituted directly for the 6" ele-

Mark points on the 12" rod for bending with a pencil, and very carefully heat it at these points, and carefully make the required 90-degree bends. Heat the rod only as much as is absolutely necessary to avoid complete fusing of the fiber bundle.

The project described here is relatively simple, and many variations are possible. Whether you are a serious experimenter, a science fair entrant, or just a tinkerer, you'll find these fiber optic elements fascinating to work with. -30-



# NFW 40 WATT STEREO AMPLIFIER W/PRE-AMPS



WILLIAMSON TYPE 20-20.000 CPS MAGNETIC INPUTS \$49<sup>95</sup>

5% higher W. of Rockies.

MANY MERRELL KITS FROM \$19.95. FREE. Write for Brochure MERRELL KITS, 519-E Hendrix St., Brooklyn 7, N. Y.

#### SW INDEX

At Last! A Complete Card Index of English Language

Short Wave Broadcasts:

—By Hour
LISTS FREQUENCIES, NEWSCASTS, PROGRAMS The Expert Way to Really Enjoy Short Wave \$1 POSTPAID (15c extra in Canada)

SW INDEX Dept. P Box 30 New York 34, N.Y.

### electronics degree in 27 months

Enjoy higher income . . . advancement. Major corporations visit us regularly to interview and employ seniors. BACHELOR OF SCIENCE DEGREE IN 27 MONTHS in Electrical Engineering (Electronics or Power major). Mechanical, Aeronautical, Chemical, Civil Engineering (IN 38 MONTHS a B.S. begge in Business Administration. One year Urafting-Design Certificate Program. Small classes. More professional class hours. Well-enginged labs, Campus. Dorms. New library, Moderate roots, Founded 1884. Enter Sept. Jan., Mar., Junc. Write J. D. McCarthy for Catalogs and "Tour Carrer" Book.

TRI-STATE COLLEGE

3683 College Ave. Angola, Indiana

# NEVER FAIL-

#### ZONE

### YOUR MAIL

The Post Office has divided 106 cities into postal delivery zones to speed mail delivery. Be sure to include zone number when writing to these cities; be sure to include your zone number in your return address-after the city, before the state.

# ELECTRIC \$3 TO \$5 AN HOUR

PREE BOOK tells about it. Our complete, easy profitable spare-time or course trains you for top full-time business that earnings. At no extra pays \$3-\$5 hour — right at charge you get time-sav-home! 400 MILLION Applances now in use, People need them fixed, YOU make good money doing now.

	FR	
F	FRE	

NATIONAL RADIO INSTITUTE, Appliance Div. Dept. D4H3, Washington 16, D. C. Send Free Book, Free Appliance Repair Course Lesson (No Salesman Will Call.)

City.....Zone....State......

**Transistor Topics** 

(Continued from page 98)

a small plastic, metal, or wooden case. Neither lead dress nor layout are critical, but good wiring practice should be followed with all signal leads kept short and direct. As is common with directcoupled circuits, transistor leakage is important, and it may be necessary to experimentally select transistors for ontimum performance.

Transitips. Push-pull amplifiers are extremely popular for audio output applications. Although simple and efficient, they can still present problems, even to

experienced hobbyists.

A typical push-pull circuit is illustrated in Fig. 4. The stage is driven by T1. Base bias for the push-pull transistors, Q1-Q2, is supplied by voltage divider R1-R2, with the stage matched to its load (typically, a loudspeaker) by output transformer T2. Capacitor C1, an optional component, is used as a high frequency bypass and thus serves to reduce the effects of harmonic distortion.

Perhaps the most critical single factor in push-pull amplifier performance is the class of operation. Three principal classes are used: Class A, where a moderate bias is applied and the entire input signal is amplified by both transistors; Class AB, where a small bias is used, and where slightly more than half the applied signal is amplified by each transistor (one handles positive halfcycles, the other negative half-cycles); and, finally, Class B, where cut-off bias is used and where each transistor responds to only half the input signal.

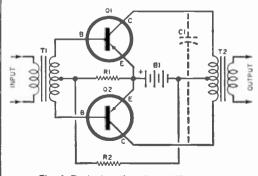


Fig. 4. Typical push-pull amplifier stage.

Of these, Class A delivers the "cleanest" signal (least distortion) but is the least efficient and most easily overloaded. Class B is the most efficient, can deliver greater power output, but tends to introduce more distortion. Class B is also the most critical as far as transistor characteristics are concerned. Class AB operation has performance characteristics falling between those of Class A and Class B and, in general, is the most popular class.

When the stage is operated Class A, R1 and R2 are chosen to deliver a moderate base bias. Since both transistors amplify the entire signal, they need not be matched closely, and either will deliver a fairly "clean" output even if the other transistor opens—although at reduced power. The stage has a fairly low input impedance.

With either Class AB or Class B operation, the stage has a much higher input impedance, and T1 must be chosen accordingly to provide a proper match. Resistors R1 and R2 are chosen to deliver a small (or zero) bias. And, for

best performance, the two transistors

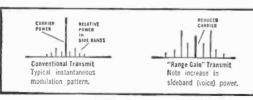
must be matched as far as both leakage and gain are concerned. If either transistor fails, the output signal will become weak and distorted.

If, for one reason or another, it is impossible to obtain matched pairs for use in Class AB or B stages, several alternate techniques may be employed. The most common is to connect small resistors in series with *each* emitter lead. These may range in value from a fraction of an ohm for power transistors to 100 ohms or more for small-signal types. The best values to use in a particular case can be determined experimentally.

Inverse feedback will help improve the performance of a Class AB or B stage in many cases. This can be introduced by using a resistor and coupling capacitor in series between T2's secondary and T1's primary or by changing the bias method, removing R2 and using resistors between each transistor's collector and base electrodes—but don't cross-couple. Again, determine the best values to use by experimenting.

If trouble is encountered with a pushpull stage, first check base bias (as well

# DOUBLE SIDE-BAND POWER



# NEW Kegency

#### RANGE GAIN TRANSCEIVER

- Complete, ready to operate on all 23 channels—nothing else to buy
- Full 12-month written warranty on unit and crystals
- 4-way illuminated meter with 2 scales
- Free call letters furnished
- Compatible with existing CB rigs without need for auxiliary equipment

Sugg. retail **\$269.95**Write for specifications to:

# gives you up to 4 times more coverage! Complete, ready to operate on all 23 channels—nothing extra to buy!



tegency ELECTRONICS, INC.

7900 PENDLETON PIKE, INDIANAPOLIS 26, IND.

# MoVING?

#### ATTACH LABEL HERE


If you ve recently changed your address or plan to in the near future, be sure to notify us at once. Place magazine address label here and print your new address below.

#### **NEW ADDRESS:**

Name
PLEASE PRINT
Address
City Zone State
•
PLEASE FILL IN MOVING DATE BELOW

If you have any other questions
about your subscription
be sure to include
your magazine address label
when writing us.

Mail to: POPULAR ELECTRONICS, 434 So. Wabash Ave., Chicago 5, III.



Two new products: Astro-Dynamics' Model 27C4 heat sink (top), and Motorola's low-cost silicon controlled rectifier, both of which are discussed in text.



as collector voltage). Then make sure that the two transistors are matched with respect to gain and leakage. Finally, check the remaining components: C1, T1 and T2.

**Product News.** Our news this month is concerned primarily with new components and semiconductor devices. Here's a quick review.

- Astro Dynamics, Inc. (Second Ave., Northwest Industrial Park, Burlington, Mass.) has introduced a new printed circuit board transistor heat sink. Identified as Model 2704, the unit will accommodate both TO-5 and TO-9 cases.
- General Electric (West Genesee St., Auburn, N. Y.) is now producing a series of 300-ampere silicon controlled rectifiers. Known as the 6RW71 series, the new units are available with peak reverse ratings from 50 to 400 volts.
- Motorola, Inc. (5005 East Mc-Dowell Rd., Phoenix 8, Ariz.) has introduced a series of low-cost SCR's intended for consumer applications; type numbers range from MCR 808-1 to MCR 808-6, depending on voltage ratings. Also from Motorola comes news of a new power transistor specifically designed for use in low-voltage, high-current power converters: type number 2N2728.
- Siliconix, Inc. (1140 West Evelyn Ave., Sunnyvale, Calif.) has developed a line of unipolar field-effect transistors suitable for 3- to 6-volt battery operation (in contrast to earlier units, which required relatively high voltages). Types numbers range from U-106 to U-109. All are P-channel planar diffused types.

That closes the book for now, fellows —back next month,

-Lou

#### **Short-Wave Report**

(Continued from page 101)

#### **Current Station Reports**

The following is a résumé of current reports. At time of compilation all reports are as accurate as possible, but stations may change frequency and/or schedule with little or no advance notice. All times shown are Eastern Standard and the 24-hour system is used. Reports should be sent to P.O. Box 254, Haddonfield, N.J., in time to reach your Short-Wave Editor by the eighth of each month; be sure to include your WPE Monitor Registration and the make and model number of your receiver. We regret that we are unable to use all of the reports received each month, due to space limitations, but we are grateful to everyone who contributes to this column.

Algeria—According to a verification letter, the current schedule of the *Radio-Tele Algerienne* is as follows: 0130-0430, 0630-0930, and 1230-1600 on 9685 and 11,835 kc., and 0130-0400, 0700-1000, and 1300-1600 on 6160 kc.

Angola—Stations noted in Brazil: CR6RD, R. Clube do Huambo, Nova Lisboa, 5060 kc., at 1615-1632 s/off; CR6RI, R. Diamang, Dundo, 9612 kc., at 1401-1431 closing with nonstop music; CR6RN, R. Clube da Angola, Luanda, 4869 kc., at 1640-1702 s/off; and CR6RV, R. Clube do Moxico, Luso, 5137 kc., at 1550-1604 s/off and from 0029 s/on. Portuguese is noted on all stations.

Australia—Melbourne has made some changes: 11,740 kc. replaces 11,835 kc. for transmissions to Indonesia at 0430-0600 and for the Chinese program that follows; Eng. to Africa at 1200-1400 has moved up to 9600 kc. The dual 11,955 kc. outlet remains as is. Eng. to S. E. Asia on 11,880 kc. has been extended one hour and now is heard at 0330-0900. Other xmsns noted: to N.A. at 0714-0815 on 9580 kc. and 1955-2300 on 17,840 and 15,220 kc.

Austria—Vienna has an xmsn to Japan on Mondays, Wednesdays and Fridays only at 0700-0730 on 15,155 kc. The N.A. xmsn is aired at 1700-2300 on 6155 kc. and 1900-2100 on 9770 kc., the S. A. xmsn at 1800-2100 on 11,785 kc.

Bolivia—CP75, La Cruz del Sur, La Paz, 4985 kc., reportedly has an Eng. xmsn daily at 2130 parallel to CP39, 11,765 kc.

R. Nacional Lab, Cochabamba, 5025 kc., has been testing in Spanish around 2100 with closing at 2120 or later. CP38, R. Altiplano, La Paz, 9505 kc., opened last March and can be heard at times around 2000 when R. Record is off.

Brazil—PRL7, R. Nacional, Rio de Janeiro, 9720 kc., has been tuned at 0215-0330 with continuous music. The normal s/on time is 0250; whether this earlier xmsn is a s/on schedule change or a test xmsn is not yet known.

Cambodia—According to R. Australia, R. Phnom-Penh operates at 1800-2100 and 2300-0300 on 3241 kc. (1 kw.) and 1900-1915 on 4907 kc.

Canada—CKFX, Vancouver, 6080 kc., with only ten watts is noted in Alaska from 0300-





# CITIZENS BAND TRANSCEIVER

Dual conversion, superhetrodyne circuitry super sensitivity, superb selectivity, a whisper quiet squelch circuit, spot switch for "zero beating" and many more fea tures add up to the greatest CB Transceiver on the market An excellent base station unit, a brilliant mobile performer See it today and let your eyes and ears be the judge

Model No 65-220 — 110 V AC. 12 V DC CB Net 229.95



# POPULAR ELECTRONICS

**Every Month** 

NAME
ADDRESS.
CITYZONESTATE
Check one:  3 years for \$10  2 years for \$7  1 year for \$4
in the U.S. and possessions.
☐ Payment Enclosed ☐ Bill Me
Foreign rates: Canada and Pan American Union countries, add .50 per year; all other foreign countries, add \$1 per year.
☐ New ☐ Renewal
Mail to:
POPULAR ELECTRONICS
Dept. 1-8609, 434 S. Wabash Ave.

Chicago 5, III.

0330 with a weak to fair signal and recorded music and commercials.

Ceylon-The Commercial Service of R. Ceylon. Colombo, can be heard on 9560 kc. from 0740 to past 0930 in all Eng. A London news relay is given at 0800; otherwise mostly popmusic

China—Here is a listing of Chinese native language stations: Amoy, 4835 kc. (5 kw.), Canton, 2360, 3205. and 5050 kc. (all 50 kw.), Changsha, 2420 kc. (5 kw.). Chungking, 2330 kc. (10 kw.) and 3250 kc. (5 kw.). Foochow, 3375 kc. (1 kw.), Kiungshan. 3315 kc. (5 kw.), Kunming, 2390, 3232, and 4770 kc. (all 20 kw.), Kweiyang, 3385 kc. (5 kw.). Nanchang. 2460 kc. (1 kw.), Nanning, 5030 kc. (20 kw.). Sichang, 2480 kc. (1 kw.), and Yungning. 2310 and 3268 kc. (both 20 kw.). Possible new channels for Peking include 5320 kc., noted in Eng. to 0730, and 8265 kc. (dual to 7480 kc.) with Eng. news at 0700-0721.

Dahomey—A recent verification lists this schedule for *R. Cotonou*: Monday to Friday at 0015-0145, 0615-0730 (Thursdays to 0800) and 1200-1700; Saturdays 0015-0145 and 0700-1800; Sundays 0200-1700: all on 4870 kc.

Ecuador HCJB, Quito, is back on air after a recent storm in which lightning reportedly destroyed its antennas.

England - The first commercial station in England, R. Manx. has been granted a license to operate on either 980 or 1180 kc. Operations may already have commenced.

Ethiopia—Addis Ababa has been noted on two new channels: 11,765 kc. at 1510-1520 with Eng. news; to 1530 with native music; to 1540 with pop music and French announcements; to 1550 s/off with French news; and on 15,228 kc. with apparently the same programming. The latter is a move from 15,240 kc.

Federation of Rhodesia and Nyasaland—The Gwelo station is scheduled as follows: 2425 kc. (2.5 kw.) in Commercial and General Service Monday thru Friday at 1120-1605 (Saturdays to 1700, Sundays to 1515); 3396 kc. (20 kw.) Monday through Fridays at 2255-0045 and 1000-1605 (Saturdays to 1700), Sundays 0900-1515; on 6020 kc. (20 kw.) Monday through Friday at 0045-0700 (Saturdays to 1000), Sundays 0055-0700 (to 0900 on the first Sunday of each month); 9505 kc. (2.5 kw.) Monday through Friday at 0045-0700 and 1000-1115. Saturdays 0045-1115, Sundays 0055-0700 and 0900-1115 (0055-1115 on the first Sunday of each month); 3306 kc. (10 kw.) with the African "C" program Monday through Saturday at 2300-0110 and 1035-1500 (Sundays 1035-1500 only); and on 5975 kc. (10 kw.) Monday through Saturday at 0500-1030 (Sundays 0557-1030). The Zomba station is listed for 3955 kc. (10 kw.) for the African "D" program broadcast to Nyasaland daily at 0900-1500.

Formosa—Voice of Free China, New Park, Taipei, has Eng. daily at 0510-0555; Japanese from 0555; Eng. again noted 0720-0800 on 11,860, 9720, 7130, and 6095 kc.

Germany (East)—R. Berlin International has Eng. to Africa daily at 0730-0800 with a mailbag on Sunday; on 11,795 kc. at 0430-0450 in Eng. to Africa; on 6060 and 9730 kc. from 1700-1745 in Eng.; on 9560 kc. at 2030 and 2100 in Eng.; and to N.A. at 2000-2100 in Eng. on 6080 kc.

#### SHORT-WAVE ABBREVIATIONS

anmt Announcement Eng.—English 1D.—Identification kc.—Kilocycles kw.—Kilowatts N.A.—North America R.--Radio S.A.--South America s/off--Sign-off s/on--Sign-on VOA--Voice of America xmsn--Transmission

Germany (West)—Deutsche Welle has a new xmsn to Indonesia daily at 0745-0825 on 17.815 and 15.405 kc.

Greece—We have just received this schedule from one of the men aboard the U.S. Coast Guard Cutter Courier, the VOA station located at Rhodes: 0100-0230 on 6185 and 7130 kc., 0900-0930 on 9530 and 7130 kc., 1100-1130 and 1600-1745 on 6015 and 7130 kc. The "Amateur Notebook" program is aired Sundays only at 1730-1745.

Honduras—Eadio 1 de Mayo. Tela. a new station, has been found on 4790 kc. at 1920 with news. R. Juventud. Tela, was noted in the 11-megacycle band (frequency not otherwise given) with tests at 2020-2028. Apparently a low-powered xmtr, it quickly faded out. This one has a dual outlet on 4995 kc.. rated at 500 watts. Further details requested.

Hong Kong—ZEN41. Cable and Wireless, Ltd., will verify correct reports by letter for their 9244 kc. outlet.

Italy—Rome has an Italian xmsn beamed to the Near East and Africa at 0735-0755 on 17,800 kc. Eng. xmsns, mostly unchanged, remain as follows: to N.A. at 1930-1950 and to United Kingdom and Ireland at 1420-1440, both on 9575 and 5960 kc.

Korea (North)—R. Pyronyyany is scheduled to broadcast to the Near East at 1500-1600 on 7225 and 9752 kc., to Europe at 2200-2300 on 15,240 and 9725 kc., and to S. E. Asia at 0700-0900 on 9752 and 5044 kc. The latter xmsn (0700-0800, at least) is in Eng. and heard well on the West Coast on 5044 kc.

Luxembourg—The Station of the Stars. R. Luxembourg. is noted from 1645-1730 with popmusic, ads, and ID's each 15 minutes on 6090

Malayan at 1830 with ID and a world news bulletin. Eng. is given from 1930.

Morocco—Rabat has been found on 15.408 kc. from 1540-1556 with Eng. ID and music.

Nepal—R. Nepal. Kathmandu, broadcasts in the Home Service three xmsns in Hindi and Gorkhali on 4800 kc. at 2120-2320 0220-0420, and 0820-1020. There is an Eng. newscast at 2200.

Netherlands—The current schedule from R. Nederland. Hilversum, to N.A. in Eng. reads: 1030-1045 on 15.445 and 11.950 kc. (Tuesdays and Fridays only), 1415-1430 on 17.810 and 15.445 kc. (Tuesdays and Fridays only), 1625-1720 on 15.445 and 9715 kc. (excluding Sundays), and 2025-2120 on 9590 and 5985 kc. (excluding Sundays). R. Nederland recently used the article "Look How They're Packaging Power" which appeared in the Dec., 1962 POP'tronics.

New Guinea—VLT9, Port Moresby, operates on 9520 kc. at 1815-0245; VLT6, 6130 kc., is noted from 0315-0415 with ship and weather

# NEW 4-WAY POCKET TOOL

a real "working partner" for removing backs of



XCELITE, INC., 20 Bank St., Orchard Park, N. Y. See "No. 600" next time you pick up parts.

#### B. S. DEGREE IN 36 MONTHS

INDUSTRY AND GOVERNMENT NEED 50,000 NEW ENGINEERS EACH YEAR! Accelerated year-sound program puts you in the job-market a whole year-searly! Accredited, Aerospace, Chemical, Civil. Picetrical, Mechanical, Electronics; Math. Chemistry. Hyssics, Also diploma in Engineering in 77 months, Quality Instruction; widely recognized, Graduates employed from coast to coast, Seif-help program, Moderate rate, Start Sept., Jan., Warch, June. Catalog; 1614 E. Washington Blvd., Fort Wavne 2, Indiana.

Indiana Institute of Technology

formerly Indiana Technical College

# FLFGIRUNGS

Train in the new shop-lebs of the world famous

OVNE ELECTRICAL SCHOOL on a
quarter of a million dollars
worth of equipment. Est. 1859—Non-Profit Institute.
Courses: Electronics • Electricity • TV-Radio.

"YOUR	e this coupon to get of OPPORTUNITIES IN LECTRICAL SCHOOL Ed gress Parkway, Chicago 7, 11	uc. Serv. Dept. C3-M
NAME		-
ADDRESS		
CITY	STATE	

reports, time checks, sports, and, at 0400, a London news relay. This is all in Eng.

Norway-R. Norway, Oslo, has a new xmsn to N.A. and the Caribbean area at 1000-1130 on 15,175, 11,850 and 9610 kc. The remainder of the summer schedule reads thusly: 0100-0135 (Sun. 0200-0230) to Europe, Africa, and Middle East on 17,850, 15,175, 11,850, and 6130 kc.; 0525-0535 weekdays to North and Middle Atlantic on 17,825, 15,175, 11,850, and 9610 kc.; 0600-0730 to Far East; N.Z., E. Australia, and Europe, 0800-0930 to India, Indonesia, W. Australia, and Europe, both on 15,175, 11,850, and 9610 kc.; 1200-1330 to Africa, Madagascar, and Europe and 1400-1530 to Middle and W. Africa, Middle and S. Atlantic, and Europe. both on 21,730, 17,825, 15,175, 11,850, and 6130 kc.; at 1800-1930 to S. A., Middle and S. Atlantic on 15,175, 11,850, and 6130 kc.; 2000-2130 to N.A., North Atlantic, and Caribbean and 2300-0030 to N.A. (West Coast), Pacific areas, and E. Africa, both on 11,850, 9610, and 6130 kc. "Norway This Week" is presented at 0700, 0900, 1100, 1300, 1500, 1800, and 2100 on Sundays and at 0000 on Mondays in the above mentioned xmsns.

Spain—Madrid is well heard on 9360 kc. at 2215-2300 to Atlantic Coast, 2315-0000 to Pacific Coast, and 0015-0100 in General service. A Spanish xmsn to the Canary Islands is noted at 1525-1550 on 9370 kc.

Sweden—Stockholm's summer schedule includes these changes: to the Far East at 0730-0845 on 9620 kc. (replacing 11,805 kc.), and 17,845 kc.; to Europe in French at 1530-1600, Spanish, French and Portuguese at 1715-1845 on 5990 kc. (replacing 6095 kc.); and to the Americas at 2000-2115, 2130-2245, and 2300-2330 on 11,805 kc. (replacing 7270 kc.).

Turk Islands—DX'ers needing this country should try for VSI on 4560 kc. They operate daily (excluding Sunday) at 1600 with local

news, shipping and weather information. Reports are welcomed and should be sent to British Cable & Wireless Co., Ltd., Grand Turk.

U.S.A.—The RCA point to point telephone station at Kahuku Point, Hawaii, specifically states that they are *not* interested in reception reports and will not verify. This one is noted afternoons on approximately 16,050 kc.

USSR-Here is a list of definitely identified Siberian stations: Khabarovsk on 9750, 9377. 7210, 6195, and 4090 kc. The 4010 kc. channel seems to be inactive. Magadan is on 9500, 5940. and 4995 kc. Vladivostok is on 5015 kc. Blagoveshchensk is on 6005, 6115, and 4050 kc. Moscow (via Komsomolsk) is on 6020 and 6050 kc. Relays from Khabarovsk, Blagoveshchensk, and Magadan are heard mostly between 0300 and 0700. Ulan Bator, 5067 kc., is noted with native music to 0815; from 0815 to 0855 with a Moscow relay dual to 5960 kc. Kiev reports a change in their Eng. to N.A. with the schedule now reading Monday. Thursday, and Saturday at 2150 on 9650, 9710. 11,790, and 11,960 kc., and 0450 on 9710, 11,790, and 11,960 kc. Alma Ata, 10,530 kc., can be heard at 1930-2030 in Russian and Kazakh.

Vatican City—The Vatican's N.A. xmsn at 1950-2010 on 9645 and 7250 kc. is also reported as being on 6450 kc., although this is unconfirmed. The 9645 kc. outlet, according to a late report, has moved up to 9675 kc. The Eng. xmsn to Australia and N.Z. can be well heard at 1700-1718 on 11,740 and 9645 kc., on Mondays, Wednesdays, and Fridays only.

Yemen—R. Sama is operating on 15,725 kc. (15,560 and 15,700 kc. as alternates) at 2300-0100, 0600-1000, and 1100-1530. The power seems to be in the 100 kw. range. Noted on 15,720 kc. at 1100, 15,785 kc. dual to 5955 kc. at 1100; and 15,780 kc. at 1310 in Arabic to 1602 s/off.

#### SHORT-WAVE CONTRIBUTORS

David Goodwin (WPEIDXG), Lawrence, Mass. Jim Howard (WPEIEFO), Wellesley, Mass. Thomas Walsh (WPEIEFO), Wellesley, Mass. Thomas Walsh (WPEIEGZ), Quincy, Mass. William Bibeau (WPEIEJZ), Somerset, Mass. Paul Brenner (WPEIEMD), Chestnut Hill, Mass. Irwin Belofsky (WPEIBYZ), Brooklyn, N. Y. Michael Leff (WPEIHMF), Toms River, N. J. Alfred Algeria (WPEIMF), Toms River, N. J. Robert De Masi, Jr. (WPEIMF), Harrison, N. Y. Bruce Telzer (WPEIEME), Long Beach, N. Y. Albert Quagberi (WPEIKMI), Albany, N. Y. Albert Quagberi (WPEIKMI), Albany, N. Y. Albert Quagberi (WPEIKMI), Albany, N. Y. Albon Rasmussen (WPEIDGU), Kennett Square, Pa. Charles Zapi (WPEIBEDGU), Washington, D. C. Louis Tureikas (WPEIEM), Harrisburg, Pa. John McKillop (WPEIEM), Harrisburg, Pa. P. G. Miller (WPEIEMO), Fullerton, Pa. Grady Ferguson (WPEIBHO), Fullerton, Pa. Richard Beatie (WPEIEMO), Fort Lauderdale, Fla. Bruce Orcutt (WPEIEMO), Brandon, Fla. James Hawkins (WPEIFF), Huntsville, Ala. Kenneth Alyta (WPEIFF), Bellmead, Texas Charles Bennett (WPEISW), Sumerall, Miss. John Sheedy (WPEIBF), Encinitas, Calif. Bill Lund (WPEIBCI), Manhattan Beach, Calif. Walter Home II (WPEIBER), Seattle, Wash.

Louis Stober (WPE3OD), Tigard, Oregon (XPE3D), Wellesley, Mass. (ZL), Quincy, Mass. (ZL), Somerset, Mass. (ZL)

#### Radio Marathon

(Continued from page 59)

operating in the standard broadcast band which would be located at a suitable site in Southern Florida and equipped with a highly directional antenna array. Once the necessary formalities had been completed and a suitable site located, the brand-new portable "Voice" transmitter, operating on a frequency of 1180 kc., was placed on the air in the record-breaking time of 12 days.

The portable VOA Marathon relay station consists of a Gates Radio 50,000-watt transmitter suitably modified for portable operation and built into airconditioned trailers. Power is obtained from a temporary power line, with two 250-kilowatt stand-by generators at hand. A three-element vertical directional antenna array fed by an open wire coaxial line beams the signal at the "Pearl of the Antilles."

Goal for BCB DX'ers. And here is your challenge! Can you hear "Radio Marathon"? This DX catch of the year is on the air daily, from 6 a.m. to 9 a.m., and from 5:30 p.m. to 11:30 p.m. EST. By special arrangement with the Federal "Radio Communications Commission. Marathon" operates on the same channel as WHAM in Rochester, N.Y., and protects the coverage of that station by virtue of the highly directional antenna array which aims over 99 percent of the radiated power at Cuba. As a result of of the extremely high concentration of "fire power," the signal of "Radio Marathon" is very weak in the continental United States.

Another rare catch for the DX'er is provided by a second VOA station operating on 1040 kc. and located on a Florida key in the same area as "Radio Marathon." Also radiating 50,000 watts into a directional antenna, the second station operates in parallel with the Marathon installation.

Transmitting entirely in the Spanish language except for "station break" announcements in English, these two unusual portable stations are an example of modern technology used to carry the message of freedom and democracy. —30—

# POPULAR ELECTRONICS August 1963

Advertisers Index

Advertisers mack
ADVERTISER PAGE NO.
Allied Radio17, 18
American Institute of Engineering & Technology108
Antenna Specialists Company, The
B & K Manufacturing Co
Blonder-Tongue
Burstein-Applebee Co
Cadre Industries Corp
Capitol Radie Engineering Institute. The
Cleveland Institute of Electronics
Columbia Products Company
Concord Electronics Corporation
Coyne Electrical School123
DeVry Technical Institute
EICO Electronic Instrument Co., Inc
Electro-Voice, IncFOURTH COVER
Euphonics Corporation 6
Fisher Radio Corporation 33
GC Electronics Co121
General Radiotelephone Company103
HallicraftersTHIRD COVER
Hammarlund Manufacturing Company I
Heath Company109
Hy-Gain Antenna Products Corp
Indiana Institute of Technology123
International Crystal Mfg. Co., Inc 39
Johnson Company, E.F 27
Kaar Engineering Corp 28
Kuhn Electronics Inc114
Lafayette Radio Electronics130
Merrell Kits117
Metrotek Electronics, Inc
Milwaukee School of Engineering 24
Milwaukee School of Engineering
Milwaukee School of Engineering 24
Milwaukee School of Engineering
Milwaukee School of Engineering         24           National Radio Company, Inc         117           National Radio Institute         SECOND COVER, III           National Technical Schools         9           New-Tronics Corp         36           Northrop Institute of Technology         16           Nortronlcs         116           Pearce-Simpson inc         22           Polytronics Labs., Inc         30           Progressive "Edu-Kits" inc         37           RCA Institutes, Inc         13, 107           R.E.T.S. Electronic Schools         11           Rad-Tel Tube Co         29           Radio Corporation of America         35           Reeyees Soundcraft Corp         26           Regency Electronics, Inc         119           S W Index         117
Milwaukee School of Engineering         24           National Radio Company, Inc         117           National Radio Institute         SECOND COVER, 118           National Technical Schools         9           New-Tronics Corp         36           Northrop Institute of Technology         16           Nortronics         116           Pearce-Simpson Inc         22           Polytronics Labs., Inc         30           Progressive "Edu-Kits" Inc         37           RCA Institutes, Inc         13, 107           R.E.T.S. Electronic Schools         11           Radio Corporation of America         35           Reeves Soundcraft Corp         26           Regency Electronics, Inc         119
Milwaukee School of Engineering         24           National Radio Company, Inc         117           National Radio Institute         SECOND COVER, III           National Technical Schools         9           New-Tronics Corp         36           Northrop Institute of Technology         16           Nortronlcs         116           Pearce-Simpson inc         22           Polytronics Labs., Inc         30           Progressive "Edu-Kits" inc         37           RCA Institutes, Inc         13, 107           R.E.T.S. Electronic Schools         11           Rad-Tel Tube Co         29           Radio Corporation of America         35           Reeyees Soundcraft Corp         26           Regency Electronics, Inc         119           S W Index         117
Milwaukee School of Engineering         24           National Radio Company, Inc         117           National Radio Institute         SECOND COVER, 118           National Technical Schools         9           New-Tronics Corp         36           Northrop Institute of Technology         16           Nortronics         116           Pearce-Simpson inc         22           Polytronics Labs., Inc         30           Progressive "Edu-Kits" inc         37           RCA Institutes, Inc         13, 107           R.E.T.S. Electronic Schools         11           Rad-Tel Tube Co         29           Radio Corporation of America         35           Reeves Sounderaft Corp         26           Regency Electronics, Inc         119           S W Index         117           Sams & Co., Inc., Howard W         20
Milwaukee School of Engineering         24           National Radio Company, Inc         117           National Radio Institute         SECOND COVER, 118           National Technical Schools         9           New-Tronics Corp         36           Northrop Institute of Technology         16           Nortronics         116           Pearce-Simpson Inc         22           Polytronics Labs., Inc         30           Progressive "Edu-Kits" Inc         37           RCA Institutes, Inc         13, 107           R.E.T.S. Electronic Schools         11           Rad-Tel Tube Co         29           Radio Corporation of America         35           Reeves Soundcraft Corp         26           Regency Electronics, Inc         119           S W Index         117           Sams & Co., Inc., Howard W         20           Scott Inc., H.H.         121
Milwaukee School of Engineering         24           National Radio Company, Inc         117           National Radio Institute         SECOND COVER, 118           National Technical Schools         9           New-Tronics Corp         36           Northrop Institute of Technology         16           Nortronics         116           Pearce-Simpson Inc         22           Polytronics Labs., Inc         30           Progressive "Edu-Kits" Inc         37           RCA Institutes, Inc         13, 107           R.E.T.S. Electronic Schools         11           Rad-Tel Tube Co         29           Radio Corporation of America         35           Reeves Soundcraft Corp         26           Regency Electronics, Inc         119           S W Index         117           Sams & Co., Inc., Howard W         20           Scott Inc., H.H.         121           Security Devices Laboratory         28
Milwaukee School of Engineering         24           National Radio Company, Inc         117           National Radio Institute         SECOND COVER, 118           National Technical Schools         9           New-Tronics Corp         36           Northrop Institute of Technology         16           Nortronics         116           Pearce-Simpson Inc         22           Polytronics Labs., Inc         30           Progressive "Edu-Kits" Inc         37           RCA Institutes, Inc         13, 107           R.E.T.S. Electronic Schools         11           Rad-Tel Tube Co         29           Radio Corporation of America         35           Reeves Soundcraft Corp         26           Regency Electronics, Inc         119           S W Index         117           Sams & Co., Inc., Howard W         20           Scott Inc., H.H.         121           Security Devices Laboratory         28           Shure Brothers, Inc.         19           Sonotone Corp         14
Milwaukee School of Engineering         24           National Radio Company, Inc         117           National Radio Institute         SECOND COVER, 118           National Technical Schools         9           New-Tronics Corp         36           Northrop Institute of Technology         16           Nortronics         116           Pearce-Simpson Inc         22           Polytronics Labs., Inc         30           Progressive "Edu-Kits" Inc         37           RCA Institutes, Inc         13, 107           R.E.T.S. Electronic Schools         11           Rad-Tel Tube Co         29           Radio Corporation of America         35           Reeves Soundcraft Corp         26           Regency Electronics, Inc         119           S W Index         117           Sams & Co., Inc., Howard W         20           Scott Inc., H.H.         121           Security Devices Laboratory         28           Shure Brothers, Inc.         19           Sonar Radio Corporation         115           Sony Corporation of America         10
Milwaukee School of Engineering         24           National Radio Company, Inc         117           National Radio Institute         SECOND COVER, 118           National Technical Schools         9           New-Tronics Corp         36           Northrop Institute of Technology         16           Nortronics         116           Pearce-Simpson Inc         22           Polytronics Labs., Inc         30           Progressive "Edu-Kits" Inc         37           RCA Institutes, Inc         13, 107           R.E.T.S. Electronic Schools         11           Rad-Tel Tube Co         29           Radio Corporation of America         35           Reeves Soundcraft Corp         26           Regency Electronics, Inc         119           S W Index         117           Sams & Co., Inc., Howard W         20           Scott Inc., H.H.         121           Security Devices Laboratory         28           Shure Brothers, Inc.         19           Sonar Radio Corporation         115           Sonotone Corp         14           Sony Corporation of America         10           Terado Corporation         114
Milwaukee School of Engineering         24           National Radio Company, Inc         117           National Radio Institute         SECOND COVER, 118           National Technical Schools         9           New-Tronics Corp         36           Northrop Institute of Technology         16           Nortronics         116           Pearce-Simpson Inc         22           Polytronics Labs., Inc         30           Progressive "Edu-Kits" Inc         37           RCA Institutes, Inc         13, 107           R.E.T.S. Electronic Schools         11           Rad-Tel Tube Co         29           Radio Corporation of America         35           Reeves Soundcraft Corp         26           Regency Electronics, Inc         119           S W Index         117           Sams & Co., Inc., Howard W         20           Scott Inc., H.H.         121           Security Devices Laboratory         28           Shure Brothers, Inc.         19           Sonar Radio Corporation         115           Sonotone Corp         14           Sony Corporation of America         10           Terado Corporation         114           Texas Crystals
Milwaukee School of Engineering         24           National Radio Company, Inc         117           National Radio Institute         SECOND COVER, 118           National Technical Schools         9           New-Tronics Corp         36           Northrop Institute of Technology         16           Nortronics         116           Pearce-Simpson inc         22           Polytronics Labs., Inc         30           Progressive "Edu-Kits" inc         37           RCA Institutes, Inc         13, 107           R.E.T.S. Electronic Schools         11           Rad-Tel Tube Co         29           Radio Corporation of America         35           Reeves Sounderaft Corp         26           Regency Electronics, Inc         119           S W Index         117           Sams & Co., Inc., Howard W         20           Scott Inc., H.H.         121           Security Devices Laboratory         28           Shure Brothers, Inc.         19           Sonar Radio Corporation         115           Sonotone Corp         14           Sony Corporation of America         10           Terado Corporation         114           Texas Crystals
Milwaukee School of Engineering         24           National Radio Company, Inc         117           National Radio Institute         SECOND COVER, 118           National Technical Schools         9           New-Tronics Corp         36           Northrop Institute of Technology         16           Nortronics         116           Pearce-Simpson Inc         22           Polytronics Labs., Inc         30           Progressive "Edu-Kits" Inc         37           RCA Institutes, Inc         13, 107           R.E.T.S. Electronic Schools         11           Rad-Tel Tube Co         29           Radio Corporation of America         35           Reeves Soundcraft Corp         26           Regency Electronics, Inc         119           S W Index         117           Sams & Co., Inc., Howard W         20           Scott Inc., H.H.         121           Security Devices Laboratory         28           Shure Brothers, Inc.         19           Sonar Radio Corporation         115           Sonotone Corp         14           Sony Corporation of America         10           Terado Corporation         114           Texas Crystals
Milwaukee School of Engineering         24           National Radio Company, Inc         117           National Radio Institute         SECOND COVER, 118           National Technical Schools         9           New-Tronics Corp         36           Northrop Institute of Technology         16           Nortronics         116           Pearce-Simpson Inc         22           Polytronics Labs., Inc         30           Progressive "Edu-Kits" Inc         37           RCA Institutes, Inc         13, 107           R.E.T.S. Electronic Schools         11           Rad-Tel Tube Co         29           Radio Corporation of America         35           Reeves Soundcraft Corp         26           Regency Electronics, Inc         119           S W Index         117           Sams & Co., Inc., Howard W         20           Scott Inc., H.H.         121           Security Devices Laboratory         28           Shure Brothers, Inc.         19           Sonar Radio Corporation         115           Sony Corporation of America         10           Terado Corporation         114           Texas Crystals         108           Tri-State College
Milwaukee School of Engineering         24           National Radio Company, Inc         117           National Radio Institute         SECOND COVER, 118           National Technical Schools         9           New-Tronics Corp         36           Northrop Institute of Technology         16           Nortronics         116           Pearce-Simpson Inc         22           Polytronics Labs., Inc         30           Progressive "Edu-Kits" Inc         37           RCA Institutes, Inc         13, 107           R.E.T.S. Electronic Schools         11           Rad-Tel Tube Co         29           Radio Corporation of America         35           Reeves Soundcraft Corp         26           Regency Electronics, Inc         119           S W Index         117           Sams & Co., Inc., Howard W         20           Scott Inc., H.H.         121           Security Devices Laboratory         28           Shure Brothers, Inc.         19           Sonar Radio Corporation         115           Sonotone Corp         14           Sony Corporation of America         10           Terado Corporation         114           Texas Crystals
Milwaukee School of Engineering         24           National Radio Company, Inc         117           National Radio Institute         SECOND COVER, 118           National Technical Schools         9           New-Tronics Corp         36           Northrop Institute of Technology         16           Nortronics         116           Pearce-Simpson inc         22           Polytronics Labs., Inc         30           Progressive "Edu-Kits" inc         37           RCA Institutes, Inc         13, 107           R.E.T.S. Electronic Schools         11           Rad-Tel Tube Co         29           Radio Corporation of America         35           Reeves Sounderaft Corp         26           Regency Electronics, Inc         119           S W Index         117           Sams & Co., Inc., Howard W         20           Scott Inc., H.H.         121           Security Devices Laboratory         28           Shure Brothers, Inc.         19           Sonar Radio Corporation         115           Sonotone Corp         14           Sony Corporation of America         10           Terado Corporation         114           Torner Microphone Company,
Milwaukee School of Engineering         24           National Radio Company, Inc         117           National Radio Institute         SECOND COVER, 118           National Technical Schools         9           New-Tronics Corp         36           Northrop Institute of Technology         16           Nortronics         116           Pearce-Simpson Inc         22           Polytronics Labs., Inc         30           Progressive "Edu-Kits" Inc         37           RCA Institutes, Inc         13, 107           R.E.T.S. Electronic Schools         11           Rad-Tel Tube Co         29           Radio Corporation of America         35           Reeves Soundcraft Corp         26           Regency Electronics, Inc         119           S W Index         117           Sams & Co., Inc., Howard W         20           Scott Inc., H.H.         121           Security Devices Laboratory         28           Shure Brothers, Inc.         19           Sonar Radio Corporation         115           Sonotone Corp         14           Sony Corporation of America         10           Terado Corporation         114           Texas Crystals
Milwaukee School of Engineering         24           National Radio Company, Inc         117           National Radio Institute         SECOND COVER, 118           National Technical Schools         9           New-Tronics Corp         36           Northrop Institute of Technology         16           Nortronics         116           Pearce-Simpson inc         22           Polytronics Labs., Inc         30           Progressive "Edu-Kits" inc         37           RCA Institutes, Inc         13, 107           R.E.T.S. Electronic Schools         11           Rad-Tel Tube Co         29           Radio Corporation of America         35           Reeves Sounderaft Corp         26           Regency Electronics, Inc         119           S W Index         117           Sams & Co., Inc., Howard W         20           Scott Inc., H.H.         121           Security Devices Laboratory         28           Shure Brothers, Inc.         19           Sonar Radio Corporation         115           Sonotone Corp         14           Sony Corporation of America         10           Terado Corporation         114           Torner Microphone Company,

### **ELECTRONICS MARKET PLACE**

RATE 60¢ per word. Minimum 10 words prepaid. October issue closes August 5th, Send order and remittance to Martin Lincoln. POPULAR ELECTRONICS, I Park Ave., New York 16, N. Y.

#### FOR SALE

TV Tuners—Rebuilt or Exchanged \$9.95 complete—all types—fast, guaranteed service. Send tuner with all parts to: L.A. Tuner Exchange, 4611 West Jefferson Blvd., Los Angeles 16, California.

GOVERNMENT Surplus Receivers, Transmitters, Snooperscopes, Parabolic Reflectors, Picture Catalog 10¢. Meshna, Malden 48, Mass.

WPE-CB-QSL cards—Brownie-W3CJI—3110A Lehigh, Allentown, Pa. Catalogue with samples 25¢.

CB WPE QSL Cards, Samples Free. Radio Press, Box 24, Pittstown, New Jersey.

"SPECIAL! WPE-SWL-CB-QSL cards, 3 colors, \$2.50 per 100—Free Samples, Garth, Jutland, New Jersey."

SAVE dollars on radio, TV-tubes, parts at less than manufacturer's cost. 100% guaranteed! No rebrands, pulls. Request Bargain Bulletin. United Radio, 1000-E, Newark, N. J.

TRANSISTORIZED Products Importers catalog, \$1.00, Intercontinental, CPO, 1717, Tokyo, Japan.

INVESTIGATORS, free brochure, latest subminiature electronic listening devices. Ace Electronics, 11500-L NW 7th Ave., Miami 50, Fla.

CANADIANS—GIANT Surplus Bargain Packed Catalogs. Electronics, Hi-Fi, Shortwave, Amateur, Citizens Radio. Rush \$1.00 (Refunded). ETCO, Dept. Z., Box 741, Montreal, CANADA.

TELEPHONE Voice Switch (LS-500). Actuates automatically and unattended any tape or wire recorder. Pictorial installation instructions included. \$23.75. Post Paid US WJS Electronics, 1525 No. Hudson, Hollywood 28, Calif.

TV Camera. Build for less than \$50. Construction details \$4.75. DB Enterprises, 8959 Wonderland Ave., Hollywood 46, Calif.

COLOR TV. Convert your black and white TV to color. Completely Electronic. No mechanical gadgets. Costs about \$3.5. Complete construction details \$4.75. DB Enterprises, 8959 Wonderland Ave., Hollywood 46, Calif.

RECORD TV Programs at home. Easy to construct. Watch your favorite TV Shows whenever you wish. Complete construction details \$4.75. DB Enterprises, 8959 Wonderland Ave., Hollywood 46, Calif.

CONVERT any television to sensitive, big-screen oscilloscope. Only minor changes required. No electronic experience necessary. Illustrated plans, \$2.00. Relco Industries, Box 10563, Houston 18, Texas.

BE a spy. Correspondence course on wire tapping, bugging, telescopic sound pickup, recording techniques, microphotography, and invisible photography. Lessons in surveillance, tailing, and use of equipment. Complete course \$22.50. C. Carrier Co., 6311 Yucca St., Hollywood 28, Calif.

CB-QSL Cards-45 Designs, Free Brochure. Woody, 2611 Shenandoah, St. Louis 4, Mo.

GOVERNMENT Sells Surplus: Electronics; Oscilloscopes; Transceivers; Test Equipment; Radar; Sonar; Walkie-Talkies; Boats; Jeeps; Aircrafts; M'sc.—Send for "U.S. Depot Directory & Procedures"- \$1.00—Brody, Box 425(PE), Nanuet, New York.

INVESTIGATORS! Do your own sound work. Send \$1.00 for brochure of latest electronic equipment. WJS Electronics, 1525 No. Hudson, Hollywood 28, Calif. TRANS-NITION elec onic ignition parts kit. Negative ground \$25.00. Coil, Manual special \$8.50. Manual \$2.00. Anderson Engineering, Wrentham, Massachusetts.

TRANSISTORIZED treasure finder kits, assembled models from \$19.95. Free catalog. Relico, Box 10563, Houston 18, Texas.

14 Weather instrument Plans \$1.00. Saco, Box 2513B, South Bend, Indiana.

MILITARY Discount—Name Brands Free Recording Tape and Stereo Handbook, Include Rank and Serial Number. Electronics International Inc. Box 3066, Charlottesville, Virginia.

FREE literature keeping you informed on the latest work-saving, money-making test equipment. Learn how Easy Budget Payment Plan lets you pay out of increased earnings. Top engineered test instruments are priced for tremendous value. Write today. Century Electronics, 352 Maple Ave., Westbury, N.Y.

SUPERSENSITIVE directional microphone picks up faint sounds at 300 feet. Detects sound through ordinary walls. Easily built for \$7.00. No electronic Experience necessary. Plans, \$2.00. Dee Company, Box 7263-F, Houston 8, Texas.

CB-QSL-SWL cards. Samples 10¢. Include your personal picture on cards. No extra Cost. Signal, Adams County, Manchester, Ohio.

TRANSISTORS—brand new, NPN units that can be used as the basis for many experiments and transistorized projects. Similar in specifications to the 2N229, these transistors are not seconds or pulls but fully tested and guaranteed units fresh from the factory. Will replace any general purpose NPN or PNP transistor. Order several at five for only \$1. Baker Electronics, R.R. 1, Greencastle, Indiana.

"LISTEN-in-coil" picks up any telephone conversation in vicinity. No connection to telephone necessary. Easily concealed. \$2.98 compelete. United Acoustics, 1302F Washington St., Hoboken, N. J.

15 Distance One tube plans—25¢; One tube Handbook—50¢. Includes Transistor experiments, catalog. Laboratories, 1131-L Valota, Redwood City, California.

CB-WPE-QSL's, New Designs, Free catalogue, Longbrook, Box 393, Quakertown, New Jersey.

PARTS and accessories for transistor ignition systems. Build your own for peak performance. Catalogue available. Write: Al-Mar Associates, 73 Constant St., Manchester, N. H.

WANT Color TV? Attaches in seconds, complete package with instructions only \$2.98. Delecto Electronics, 4725 45th N.E., Seattle 5, Wash.

PLANS—Transister radio signal booster—unique but simple to build. Also plans for general purpose antenna tuner. All for 50¢. Ritronex, Box 328, Canonsburg, Pennsylvania.

QSL's CB or Ham Glossy, two colors. \$2.00 per 100 postpaid. Free sample. Hobby Print Shop, Umatilla, Fla.

TELEPHONE Extension in your car. Answer your home telephone by radio from your car. Complete diagrams and instructions \$2.75. C. Carrier Co., 6311 Yucca St., Hollywood 28, Calif.

EAVESDROP with a pack of cigarettes. Miniature transistorized FM Radio Transmitter. Complete diagrams and instructions \$2.75. C. Carrier Co., 6311 Yucca St., Hollywood 28, Calif.

POLICE Radar Detector plus legal Jammer. Stop before Radar Speed Traps. Build for less than \$10.; used with Car Radio. Complete construction details, \$3.75. C. Carrier Co., 6311 Yucca St., Hollywood 28, Calif.

ANSAPHONE. Automatic Telephone Answering Machine delivers and takes messages. Build under \$40. Plans \$4.75. Seaway Electronics, 6311 Yucca St., Hollywood 28, Calif.

AUTOMOBILE Tail Radar. Detects Cars on your tail. Spot danger before it's too late. Plans \$4.75. Seaway Electronics, 6311 Yucca St., Hollywood 28, Calif.

ELECTRONIC Speedometer: Gives accuracy of road speed to .1%. Plans \$4.75. Seaway Electronics, 6311 Yucca St., Hollywood 28, Calif.

AUTOMOBILE Air Conditioner. Build for under \$50. Plans \$4.75. DB Enterprises, 8959 Wonderland Ave., Hollywood 46, Calif.

TRANSISTOR Radio with speaker \$4.95. Delivery in 4 weeks. Radios, 914 South Texella Court, Anaheim, Calif. CAR-Call AM-FM frequency converter. Monitor police and fire calls—receive your base transmissions on auto radio. Plug-in installation. Crystal-controlled single frequency no-drift reception. State frequency. \$29.95 each Penna. residents 5% sales tax. Send check with order (we pay postage) or we'll ship C. O. D. Car-Call unconditionally guaranteed. Electrosonics, Dept. PE, 150 Burnside Street, Philadelphia 27, Penna.

"MANY transistor radios, better distance reception, details 50¢ coin. Lindle, Box 1093, Abilene, Texas."

FREE electronics parts catalog. Lowest prices anywhere. Knapp, 3174E 8th Ave. S.W., Largo, Florida.

BATTERIES. 9 volt rechargeable equivalent to Eveready 216 includes charge, \$3.95. Importations Distributors, 425 Excelsior Avenue West, Hopkins, Minn.

BATTERY Eliminator for transistor radio. Battery charger for 9 volt battery. Complete kit \$3.25. Lieman Distributors Inc., Box 147. Brooklyn 18, N. Y.

DIAGRAM, one transistor, 5:1 ratio sweep frequency oscillator, \$1.00. Number 3, 3101 East Adams. Cudahy, Wisconsin

JAPAN & Hong Kong Electronics Directory. Products, components, supplies. 50 firms—just \$1.00 today. Ippan Kaisha Ltd. Box 3066, Seattle 4, Washington.

CB transmitters \$6.00. Other bargains, send 10¢ for list. Vanguard, 190-48 99th Ave., Hollis 23, N. Y.

TRANSISTORIZED Wireless Broadcast Microphone \$9.00, Save \$10.00. Auto Burglar Alarm \$5.00. Postal Sales, 23 E. Oaks, St. Paul 10, Minn.

5000mfd, 35vdc \$1.25 ea. 3 watt Transistor Amplifier operates on 10 to 20 vdc. \$6.95, Code Oscillator \$15.95. All items Postpaid in U.S.A. Write your needs in Electronic Parts. Everetts Electronics, 2729 E. Colorado St., Pasadena, Calif. 91107.

#### HAM EQUIPMENT

CBER'S, Hams: Compact AAA-1 Clipper-Filter kit triples talk-power, fits any CB transceiver, improves selectivity; \$10.99. Double reception with SK-3 Preselector for GW-10, GW-11, SK-4 Preselector fits GW-12 internally Kit, \$8.99; wired, \$11.99, SK-20 Preselector, tunable 3.5-30 megacycles, kit \$18.98. Noisejector, NJ-7, \$4.49. Prices Postpaid! (Free kit, antenna list.) Holstrom Associates, P.O. Box 8640-E. Sacramento 22, California.

BARGAINS! Ham transmitters, receivers. Interesting lists 10¢. Brand's, Sycamore, Illinois.

CBER'S, Hams: Tone Squelch for private listening on crowded channels—instructions, schematic, parts list, \$1.00. Circuits, 248 Lycoming Rd., Rochester 23, New York.

HAM Buergers Used equipment. Money back guarantee. Hallicrafters SX115 Mint Condition \$489.95, Trades. Write for free list. Ham Buergers, Wyncote, Pa., CA 4-1740.

IF you have something to sell, let the readers of Popular Electronics know about it through the classified advertising columns. It costs very little—only 60¢ a word, including your name and address. Your ad will be seen by more than 400,000 active buyers of electronic gear and components. Act now! Write your classified ad today, enclose payment and mail to: Martin Lincoln, Popular Electronics, One Park Avenue, New York 16, New York. September issue closes July 5th.

#### TAPE AND RECORDERS

TAPE Recorders, Hi-Fi, components. Sleep Learning Equipment, tapes. Unusual Values Free Catalog, Dressner, 1523PE, Jericho Turnpike, New Hyde Park 11, N. Y.

4/TR Stereo Tapes—bought, sold, rented, traded! Bargain closeouts! Catalog/Columbia, 9651 Foxbury, Rivera, California.

SELF-Hypnosis may help you many ways. New Tape or LP-record teaches you quickly, easily! Free literature. McKinley Company, Box 3038, San Bernardino, California.

SAVE 30% Stereo music on tape. Free bargain catalog/ blank tape/recorders/Norelco speakers. Saxitone, 1776 Columbia Road, Washington, D. C. RENT Stereo Tapes—over 2,500 different—all major labels—free catalog. Stereo—Parti, 811-G Centinela Ave., Inglewood 3, California.

RECORDING tape, top quality by major U. S. manufacturer. 1800 feet, 1 mil, 7 inch reel, \$1.95 each, 10 for \$11.70 postpaid. Moneyback guarantee. Western Magnetics, Box 3722, Portland 8, Oregon.

ANY 4-track Stereo Tape at Dealer Cost. Factory-sealed. Discount Tapes, Box 1601-P, Des Moines 6, Iowa.

RECORDING Tapes. Free sample. Mail 25¢ (handling). Towers, Lafayette Hill, Penn.

#### HIGH-FIDELITY

DISGUSTED with "Hi" Hi-Fi Prices? Unusual discounts on your High Fidelity Requirements. Write Key Electronics, 120 Liberty St. New York 6, N. Y. DI 6-4191.
HI-FI Components, Tape Recorders at guaranteed "We Will Not Be Undersold" prices. All brands in Ltock. 15-day money back guarantee 2 year warranty. Write your requirements for quotation. No Catalog. Hi-Fidelity Center, 1797-P 1st Ave., New York 28, N.Y.

"LOW, Low quotes: all components and recorders. HiFi, Roslyn 9, Penna."

RECORDERS, Components. Free wholesale catalogue. Carston, 125-P East 88, N. Y. C. 28.

WRITE for lowest quotations, components, recorders. No Catalogs. Hi-Fidelity Supply, 2817-QC Third, New York City 55.

#### WANTED

CASH Paid! Unused tubes, electronic equipment. Barry, 512 Broadway, N.Y.C. 12.

QUICKSILVER, Platinum, Silver, Gold. Ores Analyzed. Free Circular. Mercury Terminal, Norwood, Mass.

#### TUBES

"FREE Catalog—name brand tubes 65% discount, phono needles 80% or more discourt, phono cartridges, picture tubes 75g inch parts, parts kits, silicon and selenium rectifiers, transmitting tubes, 7" T.V. test tube \$6.99, improved batteries, tube testers, etc. Want to swap or sell tube inventory? Send us your offering. Arcturus Electronics Corp., Dept. Z.D., 502—22nd St., Union City, N. J.

BEFORE You Buy Receiving Tubes, Test Equipment, Hift Components, Kits, Parts, etc. . . . send for your Giant Free Zalytron Current Catalog, featuring Standard Brand Tubes: RCA, GE, etc.—all Brand new Premium Quality Individually Boxed, One Year Guarantee—all at Biggest Discounts in America! We serve professional servicemen, hobbyists, experimenters, engineers, technicians. Why Pay More? Zalytron Tube Corb., 461 Jericho Turnpike, Mineola, N. Y.

TUBE Headquarters of The World! Free Catalog (tubes, electronic equipment) write! Barry, 512 Broadway, N.Y.C. 12.

TV-Radio Tubes—Lowest prices—100% guaranteed. Send for free listing. Tube Mart, 840 Main St., Paterson 3, N. J. RADIO & T.V. Tubes—33¢ each. Send for quantity discounts & free list. Correll, 4213 University, San Diego, California.

#### REPAIRS AND SERVICING

TV Tuners rebuilt and aligned per manufacturers specification. Only \$9.50. Any make UHF or VHF. We ship COD. Ninety day written guarantee. Ship complete with tubes or write for free mailing kit and dealer brochure. JW Electronics, Box 51C, Bloomington, Indiana.

METERS—Multimeters Repaired and calibrated. Free estimates—catalog. Bigelow Electronics, Box 71-E, Bluffton, Ohio.

DIAGRAMS: Radio, Television, HiFi Stereo; \$1.00. State make, model. Schematic Collector, 618 4th St., Newark 7, New Jersey.

TV Tuners Rebuilt and Aligned to Specifications. Guaranteed. All makes, one price. \$9.50 Complete. Plus shipping. Valley Tuners, 5641-D Cahuenga, North Hollywood, Calif.

KITS Wired. All types of kits wired by professional wirers. Reasonable rates—cheaper than factory wired. Write for free details, G & Z Services Co., 155 Washington Avenue. Westwood, New Jersey,

WHATEVER your needs, Popular Electronics classified can solve them. Simply place an ad in these columns and watch your results pour in.

#### TOOLS

CUT Holes Fast With Greenlee Chassis Punches-Make CUT Holes Fast With Greenlee Chassis Punches—Make accurate, finished holes in one and one-half minutes or less in metal, hard rubber, and plastics. No tedious sawing or filing—a few turns of a wrench does the job. All standard sizes . . round, square, key, or "D" shapes for sockets, switches, meters, etc. Available at your electronic parts dealer. Write for free literature. Greenlee Tool Co., 2028C Columbia Avenue, Rockford, Illinois.

RADIO Troubleshooter \$5.95 With Isoprobe, information, and parts, you now can make any radio a complete Signal Tracer-Injector to pinpoint trouble in radios or amplifiers. Easy—Only 2 connections required. Safe—Isoprobe carries only the signal—no voltage. Timesaver—For Hobbyist or Pro. Complete instructions, all parts. Order Isoprobe AM\_#113\_\$5.95—AM/FM\_#213\_\$7.95. Waltronics, 1814 N. 84th, Milwaukee 13, Wisconsin,

#### DO-IT-YOURSELF

EASY To Make Costume Jewelry. Catalog 25¢. Introductory kit including catalog \$1.00. J & M novelties, Dept. G-1. Box 173. Broadview, III.

#### PATENTS

PATENT Searches, \$6.00! Free "Invention Record"/Information.-Miss Hayward, 1029 Vermont, Washington 5,

#### INVENTIONS WANTED

INVENTIONS wanted. Patented; unpatented. Global Marketing Service. 2420-P 77th, Oakland 5, Calif.

#### BOOKS

HORROR books-Buy direct from publishers! Bargains! Free details. Trans-International, P.O. Box 2942, Paterson, N. J.

AUTHORS! Learn how to have your book published, pro moted, distributed, FREE booklet "ZD," Vantage, 120 Vantage, 120 West 31 St., New York 1.

BOOK 200 Electric Stunts \$1.00. Cutziff, 875 Arastradero, Palo Alto, Calif.

BOOKS 15¢, all subjects, catalog free. Cosmic, Clayton R2-1, Ga.

DIGITAL Computers Simplified: Basic, concept level introduction, clearly illustrated. Advent Editions, P. O. Box 124A, Sarasota, Florida. \$3.00. 25¢ postage.

#### GOVERNMENT SURPLUS

GOVERNMENT Surplus direct from Government. Jeeps \$264.00, Radios \$2.53. Typical prices, Guns, Typewriters, Cameras, Tools, thousands more Amazing low prices. How, where to purchase. Merchandise available, etc., Only \$1.00 to: Surplus, P.O. Box 50512, Dept. R, New Orleans 50, Louisiana.

GOVERNMENT Surplus Sales Bulletin—"Directory-Procedure"—50¢—Industrial, Box 770(A), Hoboken, N. J.

JEEPS \$111.68, boats \$6.20, airplanes, recorders, radios, electronics equipment, thousands of items typically at 90% savings or better. For complete information send \$1.00 to Surplus Service, Box 820, Holland 10, Michigan. \$1.00 to Surplus Service, Box 620, nonline 10, micrilgan. JEEPS - \$106.93. Transmitters - \$6.18, Typewriters - \$4.15. Receivers - \$5.65. Oscilloscopes, Multimeters, Speakers, Walkie-Talkies. Typical Government Surplus Prices. Exciting Details Free. N. Y. Enterprises, Box 402-B4. Jamaica 30, New York.

IF you have something to sell, let the readers of Popular Electronics know about it through the classified advertising columns. It costs very little—only 60¢ a word, including your name and address. Your ad will be seen by more than 400.000 active buyers of electronic gear by more than 400,000 active buyers of electronic gear and components. Act now! Write your classified ad today, enclose payment and mail to: Martin Lincoln, Popular Electronics, One Park Avenue, New York 16, New York.

#### PLASTICS

NEW Liquid Casting Plastic, clear, colors. Embed real flowers, butterflies, photos, coins. Send 25¢ for two handbooks, "How to Cast Liquid Plastics" and "How to Make Extra Money at Home". Castolite, Dept. J-108, Woodstock, Illinois.

#### LEATHERCRAFT

"Do-It-Yourself" FREE "Do-It-Yourself" Leathercraft Catalog. To Leather Company Box 791-Q49, Fort Worth, Texas. Tandy

IF you have something to sell, let the readers of Popular If you have something to sell, let the readers of ropular Electronics know about it through the classified advertising columns. It costs very little—only 60¢ a word, including your name and address. Your ad will be seen by more than 400,000 active buyers of electronic gear by more than 400,000 active buyers of electronic gear and components. Act now! Write your classified ad today, enclose payment and mail to: Martin Lincoln, Popular Electronics, One Park Avenue, New York 16, New York.

#### INSTRUCTION

LEARN While Asleep, hypnotize with your recorder, phonograph. Astonishing details, sensational catalog free! Sleep-Learning Association, Box 24-ZD, Olympia, Wash-

FCC License in 6 Weeks, First Class Radio telephone, Results Guaranteed, Elkins Radio School, 2603B Inwood, Dallas, Texas.

HIGHLY-Effective home study review for FCC commercial phone exams. Free literature! Wallace Cook, Box 10634, Jackson 9, Miss.

FCC 2nd Class License. Results Guaranteed. Build your future now. Total cost \$35.00. Write for free information. Federal Electronics, Box 278, Oklahoma City, Okla.

BASIC Mathematics. Algebra, Calculus, Trial first 4 easy lessons \$1. Mathco, Cincinnati 17. Ohio.

#### STAMPS AND COINS

SMASHING Collection Free-Includes Triangles, Farly United States, Rockets, Sports, British Colonies, High Value Pictorials, etc. Complete Collection plus big illustrated Magazines, all free. Send 10¢ for postage. Gray Stamp Co., Dept. Z2, Toronto, Canada.

CURIOUS coins and odd paper money from seven countries! Yours for only 10¢. \$100,000 Confederate "money" facsimile bonus for promptness. Other interesting offers on approval. Littleton Coin Co., Littleton M12, N. H.

100 Foreign coins for \$2.95. Tony's, Box 6350PE, Phoenix Arizona.

20 Different Commemoratives 1893 up 10¢. U.S. Approvals, K & B, Box 70, Brooklyn 23, N. Y.

10 Different Lincolns before 1921 \$1.00. 20 before 1931 \$1.50. Gene Carlton, Chandler, Okla. SOUTH Africa-1,000 mixed \$1.10. Pack, Box 631, Wichita,

Kansas.

300 different Germany 25¢ to approval applicants. Rothschild, 3112-76th Ave.. Washington 28, D. C.

OVER 50 Foreign all different 10¢ with request for our fine U. S. and foreign approvals. Plymouth Specialty Co., P. O. Box 510, Bell, Calif.

#### PHOTOGRAPHY-FILM, EQUIPMENT, SERVICES

MEDICAL Film—Adults Only—"Childbirth"—1 reel 8mm. \$7.50—16mm \$14.95. International, Greenvale, L. I., New York.

SCIENCE Bargains—Request Free Giant Catalog "CJ" –144 pages—Astronomical Telescopes, Microscopes, Lenses, Binoculars, Kits, Parts. War surplus bargains. Edmund Scientific Co., Barrington, New Jersey.

PORTRAITS ENLARGED—Colored 8"x10" only \$6. Send portrait \* hair color. Portraits, 509 Market, Fulton, Missouri.

16MM Sound rentals and sales, Huntoon Rental Service, Bellows Falls, Vermont.

WANT to buy good equipment, and accessories? Place a low-cost classified ad in this space. For information, write: Martin Lincoln, Popular Electronics, One Park Avenue, New York 16, N. Y.

#### EDUCATIONAL OPPORTUNITIES

DETECTIVE Profession. Home Study. Lapel pin, Certificate, Future. Box 41197-AG, Los Angeles 41, Calif.

#### EMPLOYMENT INFORMATION

CAPE Canaveral Area! Job Opportunities! Why wait until you retire to live in the nation's vacationland? Join the Moon Boom. Missile contractors and local industry need skilled people now! Only \$2.00 for list of employers, sample resume and application form instructions. Free information about Cape area included. Satisfaction guaranteed. Send to Missile Center Information Service, P. O. Box 3253, Five Points, Cocoa, Florida.

EMPLOYMENT Resumes. Earn more by presenting your-self to prospective employers effectively. Send only \$2.00 for Resume Writing Instructions. Or send complete job, educational and personal facts plus \$20.00 (cash or money order) for your own complete, personal resume, \$30.00 for 200 copies printed on white bond paper, J. Ross, 63-61 Yellowstone Blvd., Forest Hills 75, New York, Dept. 6J—PE.

#### **BUSINESS OPPORTUNITIES**

INVESTIGATE Accidents—Earn \$750 to \$1,000 monthly. Men urgently needed, Car furnished, Business expenses paid, No selling. No college education necessary. Pick own job location. Investigate full time. Or earn \$6.44 hour spare time. Write for Free Literature. No obligation. Universal, CZ-8, 6801 Hillcrest, Dallas 5, Texas.

BUY Direct from factories. Appliances, cameras, watches! Free details! Cam Co., 436 PE Bloomfield Ave., Verona, N. J.

VENDING Machines—No Selling. Operate a route of coin machines and earn amazing profits. 32-page catalog free. Parkway Machine Corporation, 715PE Ensor Street, Baltimore 2, Md.

ELECTROPLATING equipment and supplies. All types for home work shops. Free Catalog. HBS Equipment Division, 3445 Union Pacific, Los Angeles 23, Calif.

MAKE \$25-\$50 week clipping newspaper items for publishers. Some clippings worth \$5.00 each. Particulars free. National, 81 Knickerbocker Station, New York City. \$100 Weekly possible. Compile Mailing lists and address envelopes for advertisers. Home—spare time. Particulars free. National Service, 81 Knickerbocker Station, New York City.

I MADE \$40,000.00 Year by Mailorder! Helped others make money! Start with \$10.00—Free Proof. Torrey, Box 3566-N, Oklahoma City 6, Oklahoma.

ASSEMBLE artificial lures at home for stores. Materials supplied free. Profitable! Write: Lures, Fort Walton Beach 1, Florida.

PIANO Tuning learned quickly at home. Tremendous field! Musical knowledge unnecessary. Information Free. Empire School of Piano Tuning—PE, Champaign, III. (Founded 1935).

EARN extra money! No investment required. Part-time selling; brand name hi-fi components at discount prices. Exclusive territories. To qualify you must be a hi-fi enthusiast or knowledgeable in field. Give full info. by letter including 3 business refs. & bank. Greatest opportunity for extra earnings ever offered. Write: I F A Electronics, P. O. Box 559, Encino, Calif.

FREE Franchise Profit Letter tells how unique NFR service is helping thousands seeking profitable businesses. Write today. National Franchise Reports, PE-528, 333 North Michigan, Chicago 1.

BIG Money-Operate own fix-it shop. Service household appliances, motors, mowers, saws, skates, etc. Free book, Christy Trades School, A-814, 3214 W. Lawrence, Chicago 25.

ALL rights for new commercial tube tester, for thyratrons. Development completed. Charles Broughton, 1039 Forest Home, St. Louis 37, Mo.

BUY Imports at a fraction of retail, Make big profits. For sample listing and details send \$1.00, GPCO, Dept. 1A, Box 18453, Kearns, Utah.

MAKE durable building plastic easily. Waterproof, fireproof, economical. Bays Laboratory, Cedaredge 10, Colorado.

IF you have something to sell, let the readers of Popular Electronics know about it through the classified advertising columns. It costs very little-only 60¢ a word, including your name and address. Your ad will be seen by more than 400.000 active buyers of electronic gear and components. Act now! Write your classified ad today, enclose payment and mail to: Martin Lincoln, Popular Electronics, One Park Avenue, New York 16, New York. September issue closes July 5th.

#### MISCELLANEOUS

INVESTIGATORS, free brochure, latest subminiature electronic listening devices. Ace Electronics, 11500–K NW 7th Ave., Miami 50, Fla.

INDEPENDENT Thinkers—investigate Humanism, the scientific personal philosophyl Free literature. American Humanist Association, Dept. PE2. Yellow Springs, Ohio. "HOMEBREW Formulas!" Beer, Ale, Liquors, Wines! Easily made! Thousands sold! Manual, \$2.00 postpaid. Research Enterprises, 29-D Samoset Road, Woburn, Massachusetts.

"FAMILY Wine Formulas!"—Elderberry, Concord, Blackberry, others. Manual, \$2.00. Brugenheimer Company, Box 201-3, Lexington, Massachusetts.

NEW Vortex theory with a unique structural explanation for elementary particles and forces. Nuclear theory challenged. New 1963 edition. 25 cents postpaid. C. F. Krafft, 4809 Columbia Road, Annandale, Va.

HYPNOTIZE Unnoticed, quickly, effortlessly, or refund! Thousands delighted! \$2.00. Minter, Box 244-D, Cedarburg, Wisconsin.

HYPNOTIZE unnoticed! Patented new hand device makes you a Hypnotist first day or refund! Hypnotist's handbook included! \$2.00. Hypnosis Foundation, Box 487, La Mesa 9, California.

WE buy and sell old comic books, Science-Fiction, Aviation, Movie Magazines. Ostfeld, 343 N. Clark, Chicago.

**BLACK** Forest cuckoo clocks \$3.95. Allow 4 weeks. Clocks, 914 South Texella Court, Anaheim, Calif.

HOMEBREW at 2¢ a bottle is cheap unless it explodes. Bottling indicator prevents blowups. No wild or flat batches, perfect "head" every time! With complete instructions, \$2.00, no COD. Evinca, Box 382-A, Ann Arbor, Mich

MEXICO: Reliable Services. Remailing \$3.00 monthly. Rancke. Correo Chapalita, Guadalajara, Mexico.

CALL Letter Jewelry. Hams-Cber's. Raised Letters on gold or silver finish. Cuff Links \$1.75. Tie clasp \$2.75 or \$4.25 per set postpaid. Hobby Jewelry, 13407 Shoup Ave., Hawthorne, Calif

IF you have something to sell, let the readers of Popular Electronics know about it through the classified advertising columns. It costs very little-only 60% a word, including your name and address Your ad will be seen by more than 400,000 active buyers of electronic gear and components. Act now! Write your classified ad today, enclose payment and mail to: Martin Lincoln, Popular Electronics, One Park Avenue, New York 16, New York. September issue closes J.ly 5th.

SUPER VALUES



**Complete Portable Communications** for Everyone

NEW! LAFAYETTE

TRANSISTOR CITIZENS BAND

"WALKIE TALKIE"

with SQUELCH

- Separate Microphone and Speaker Fully Transistorized—12 Transistors
- Completely Wired

NFW LAFAYETTE HE-751

TRANSISTOR 1-WATT CB

"WALKIE TALKIE"

2 For 129.00



HE-100L

For 78.88 No Money Down

Complete with Leather Case, Earphone, Antenna, Batter-ies, and Crystal

• 13 Transistors, 3 Diodes, 1 Thermistor • Crystal Controlled Receive and Transmit • Automatic Noise Limiter; Squelch; AVC • Push-Pull Audio Output • Superlative "Talk Power" . Runs on Penlight Cells or optional Nickel Cadmium Rechargeable Battery Pack ● Meets FCC Requirements for Licensed Operation Part 19

LAFAYETTE HE-20C CITIZENS BAND TRANSCEIVER

- Uses Inexpensive Penlight Batteries
- No License, Tests or Age Limits Pocket Size—Only 9Hx3Wx23/4"D

**HOT OFF THE PRESS! AVAILABLE NOW!** 

Get Your FREE

1964 Lafayette Catalog!



MAIL COUPON TODAY!

- 109.50 8 Crystal Controlled
- Transmit Positions plus 8 Crystal Controlled Receive Positions Tuneable over all 23 Channels
- Built-in Power Supply for 110V AC or 12V DC Complete with Matched Crystals for Channel 9

LAFAYETTE RADIO ELECTRONICS DEPT. 1H-3 P.O. Box 10, Syosset, L. I., N. Y.

enclosed for Stock No. shipping charges collect.

Address

City\_

PRINTED IN U.S.A.

Send me the

Free 1964 422-Page

Lafayette Catalog.

## hallicrafters gives you the basic superior performance you need for just \$159.95...

All the gadgets ever invented wouldn't improve the tremendous basic performance and reliability of the CB-3A. You get 8-channel, crystal controlled convenience . . . 100% modulation capability . . . 40 db. min. adjacent channel rejection . . . less than 1 µ v. sensitivity . . . 6 kc. selectivity . . . removable accessory panels and built-in accessory jack-plus a reliability record unequalled in the field.



## ... and lets you decide which extras you want











HA-9 S-Meter Kit, Illuminated. HA-11 Noise Eliminator. "Racket Complete hardware; installs in minutes in removable CB-3A front panel, Universal, \$8.95."

HA-11 Noise Eliminator. "Racket HA-3 Noise Suppression Kit, Pass HA-12 Encoder/Decyder, Full Condensors, ground braid, etc. Miniduplex selective calling system. No 
mize electrical system noise, \$13.48. tubes or transistors. Single switch 
SP-3 spark plug suppressor, \$2.95. encly, \$44.95.

the new ideas in communications



5th and Kostner Avenues . Chicago 24, Il inois

Overseas Sales: International Division, Hallicrafters . Canada: Gould Sales Co., Montreal, P.O.



#### Electro-Voice Model 717 Noise-Cancelling Microphone \$19.50 List (trade discounts)

Plug a new E-V 717 into your transceiver and get up to 15 db more protection against noise pickup. Not just big noise, but every sound that reduces the effectiveness of your signal. Ever the effect of poor acoustics is reduced by the 717.

How does the 717 cut down on lost messages repeated calls and wasted time and money? It has a sound-cancelling port on the back that rejects sound arriving at the rear of the microphone. Random noise pickup is reduced up to 67%.

How does the 7.7 sound? Crisp, smooth and peak-free for highest efficiency and articulation. There's p enty of output for any transceiver or the market. And no noise! But don't take our word for it. Test the new E-V 717 on your r g today. We guarantee you'll I se how you're heard. Electro-Voice, Inc., Dept. 832P, Buchanen, Michigan

#### HERE'S HOW THE 717 STOPS NOISE





Ordinary microphene p ckup pattern

E-V 717 noisecancelling pickup pattern

