You Can Buy a New Robot for \$2500

# POPULAR ELECTRONICS

# Projects to Build:

Color Meter—Multiplex Adapter Emergency Lamp—Induction Pickup Crystal Checker—Hi-Gain Module Metronome—Boost Box for Portables



Part 1 of a New Serial The Vacuum Tube Family Tree (page 45)





# NOW 8 WAYS

To Assure Advancement Or Turn Your Hobby Into A New, Profitable Career TRAIN AT HOME

WITH THE LEADER



NRI is America's oldest, largest home-study Electronics, Radio-Television school. For nearly half a century NRI ras maintained the confidence and respect of students, graduates and the Electronics Industry for constantly providing the best possible home-study training at a cost most everyone can afford. No matter how much or how little education you have, one of NRI's eight courses can help you toward a more interesting, more profitable career. Mail the postage-free card.



BUSINESS REPLY MAIL
HO POSTAGE STAMP NECESSARY IF MAILED IN THE UNITED STATES

POSTAGE WILL

Avenue Washington 16, D.C. Wisconsin 3939

# JOIN THE THOUSANDS WHO TRAINED FOR NEW CAREERS WITH NRI

Thousands of NRI graduates throughout the U.S. and Canada are proof that it's practical to train at home, NRI graduates have found success in many kinds of Electronic work; inspectors, maintenance men, research and development, testers, broadcast operators in the fields of communications, Radio-TV servicing, or in essential military and government posts. Catalog tells more of what NRI graduates do and earn. Mail postage-free card.



"I want to thank NRI for making it all possible," says Robert L. L'Heureux of Need-nam, Mass., who sought our job consultant's advice in making applications and is now an Assistant Field Engineer in the DATAmatic Div. of Minneapolis-Honeywell, working on data processing systems.

"Everything I now have is due to my success through NRI training," writes Wallace G. Baptist, who has developed a large and profitable wholesale Radio Electronics business in Jacksonville, Ill. His business now requires





'If I had failed to enroll with NRI, I may "It had failed to enroll with NKI, I may never have gotten anywhere." That's how Van W. Workman, Wauchula, Fla., explains his success in broadcasting. Now an engineer/announcer for WAUC, he was with WBOB when only 19. "It think this is proof for any young man that his future can be secure if he will give a few minutes a day to prepare

"I can recommend the NRI course to anyone who has a desire to get ahead," states Gerald L. Roberts, whose Communications training helped him become an Electronics Technician at the Coordinated Science Laboratory U. of Illinois, working on naval research projects. He also holds a First Class FCC License with Radar Endorsement.



# **Cut Out and Mail NOW** CATALOG

NO STAMP NECESSAL **NRI PAYS POSTAGE** 

## **NRI TRAINING** Washington 16. D.C.

3E

Please send 64-page catalog on how to tr at home for new careers in Electronic am interested in course checked below representative will call) .

₹Y	The Amazing Field of
D4	Electronics
rain s. I (No	
Mobile	e Communications

☐ Industrial Electronics	☐ Mobile Communications
☐ Radio-Television Servicing	☐ Marine Communications
☐ Complete Communications	☐ Aviation Communications
☐ FCC License	☐ Math for Electronics
Name(PLEASE PRINT	Age
Address	
City	ZoneState

ACCREDITED MEMBER NATIONAL HOME STUDY COUNCIL

# Where You Train Is **As Important As Your Decision To Train**



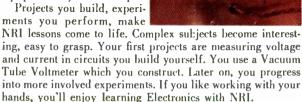
Electronics is a growing and expanding industry. That's why so many ambitious men are deciding to train for careers in this exciting field. They recognize the opportunities to advance and prosper. But, where a man trains and how the school of his choice teaches Electronics

... how it encourages him to reach his goals and realize his ambitions . . . is most important to his success.

This is a fast changing world. A school offering Electronics courses must keep pace. That's why NRI-with nearly 50 years of specialized experience-now offers eight choices of training within the one field of Electronics. Select the course of most interest to you and receive the kind of home-study training that prepares you for a specialized career, NRI's large staff of specialists is always on the job keeping course material up-todate ... helping you earn your way while training ... assisting you with job placement when ready. In short, whatever branch of Electronics you select, NRI is qualified through knowledge and experience to help you grow.

# SPECIAL TRAINING **EQUIPMENT INCLUDED**

NRI "learn by practice" method is the time-proved way to learn easier, faster, better. Most NRI courses include-at no extra cost-special training equipment to give shop and laboratory experience in your own home. All equipment is yours to keep.



#### THE PROVEN WAY TO BETTER PAY

Best of all, NRI provides training right in your own home and in your spare time. No time wasted getting to school. You fit study hours to your own schedule. You go as fast or as slow as you like. Check the training of most interest to you; cut out and mail the postage-free card now. Read about Electronics opportunities, NRI courses, the NRI trial plan, convenient terms.



America's Oldest and Largest Radio-TV **Electronics Home-Study School** 

# Pick the ELECTRONICS **CAREER You Want**

# INDUSTRIAL ELECTRONICS

Learn Principles, Practices, Maintenance of Electronic equipment used today in business, industry, defense. Covers Electronic controls and measurement, computers, servos, telemetry, multiplexing, many other sub-

RADIO-TELEVISION SERVICING Learn to service and maintain AM-FM Radios, TV sets. Stereo Hi-fi, PA systems, etc. A profitable, interesting field for part-time or full-time business of your own.

COMPLETE COMMUNICATIONS A comprehensive training course for men seeking careers operating and maintaining transmitting equipment in Radio-TV Broadcasting or mobile, marine, aviation communications. Prepares you for FCC Li-

**FCC LICENSE** 

Prepares you quickly for First Class License exams. Every communications station must have one or more FCC-licensed operators. Also valuable for Service Technicians. You train at home.

MOBILE COMMUNICATIONS

Training in installation and maintenance of mobile equipment and associated base stations like those used by fire and police, taxi companies, etc. Prepares you for First Class FCC License exams.

MARINE COMMUNICATIONS

Shipboard transmitting equipment, direction finders, depth indicators, radar are all covered in this course. You prepare for your First Class Radiotelephone License with Radar Endorsement.

**AVIATION COMMUNICATIONS** 

For men who want careers working with and around planes. Covers direction finders, ranges, markers, loran, shoran, radar, landing systems, transmitters. Prepares you for FCC License exams.

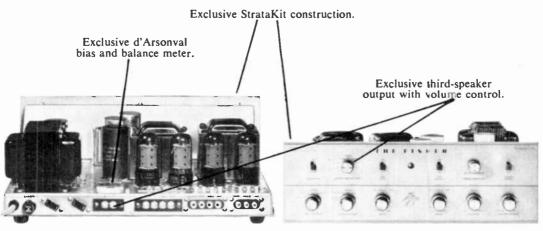
MATH FOR ELECTRONICS

From basic arithmetic review to graphs and electronic formulas in one complete "short course" package of five carefully prepared texts. Quick, complete and low

MAIL POSTAGE-FREE CARD NOW

44 Well worthy of the Fisher name, both in performance and in ease of construction...Beautifully packaged and 'instructed'...Excellent specifications, and the performance equals or exceeds the specs."

-AUDIO MAGAZINE



The Fisher KX-200 StrataKit, the 80-watt stereo control-amplifier kit, \$169.50\*

This is the most powerful and in every way the most advanced single-chassis stereo control-amplifier kit you can buy — and by far the easiest you can build.

The 80-watt music power output (IHFM Standard, both channels) assures peak performance with even the most inefficient speakers. Engineering features never before offered in an integrated control-amplifier kit result in unequaled versatility. And the exclusive Fisher StrataKit method of kit construction makes the technical skill or previous experience of the builder completely unimportant and immaterial.

But the most exclusive thing about the KX-200 is the Fisher name -- your guarantee of a head start in kit building before you even pick up your screwdriver!

Builder's Manual: a new, illustrated Kit B	he uilder' mual
FISHER RADIO CORPORATION 21-52 44th Drive Long Island City 1, N Y.	
Please send me without charge The Kit Build Manual, complete with detailed information on Fisher StrataKits,	er's all
Name	
Address	
City Zone State	1051
	Builder's Manual: a new, illustrated guide to high-fidelity kit construction.  FISHER RADIO CORPORATION 21-52 44th Drive Long Island City 1, N Y.  Please send me without charge The Kit Build Manual, complete with detailed information on Fisher StrataKits.  Name

# POPULAR ELECTRONICS



POPULAR ELECTRONICS is indexed in the Readers' Guide to Periodical Literature

This month's cover photo by Bruce Pendleton

**VOLUME 18** 

**MAY 1963** 

NUMBER 5

Special Feature	
Our Heartless Friends—the Robots	39
Electronic Construction Projects	
Color Matcher	51 55 58 61 69 84
Audio and High Fidelity	
High-Gain, Low-Hum Module	54 60 65 74
Amateur, CB, and SWL	
FCC Report Robert E. Tall Satellites on the Air Equipment Report: CB at a Bargain—Knight-Kit C-22 On the Citizens Band Matt P. Spinello, 18W4689 Across the Ham Bands: Increasing Your QSL Returns Herb S. Brier, W9EGQ DX Awards. Short-Wave Report: Notes from Your Short-Wave Editor's Desk Hank Bennett, W2PNA Short-Wave Broadcast Predictions. Stanley Leinwoll Short-Wave Monitor Certificate Application	6 30 64 77 83 86 87 89
<b>Electronic Features and New Developments</b>	ı
The Tube Family Tree (Part 1)	45 76 80 90
Departments	
Coming Next Month  Letter Tray  New Products  POD'tropics Bookshelf	

Copyright @ 1963 by ZIFF-DAVIS PUBLISHING COMPANY. All rights reserved.

Tips and Techniques......

Operation "Assist".....

26



From the famous Scott engineering laboratories... an amazing low priced \$109.95 higher priced Scott units. All the exclusive Scott features you want and need

are included: "Time-Switching" multiplex circuitry, Wide-Band design, Sonic Monitor stereo indicator. precision tuning indicator, and separate level controls for perfect channel balancing. Scott engineers used new Space-Age compactron circuitry to assure perfect performance at this remarkably low price.

Like all Scott kits the new Model LT-111 comes with an exclusive full-color instruction book to make con-struction absolutely foolproof. The high conductivity copper RF front end is pre-wired and aligned at the factory. All wires are precut and stripped. Scott's

amazing new Align-A-Scope lets you align each section of the tuner perfectly without special instruments

Specifications: Usable Sensitivity 4.0 µv; Signal to Noise Ratio 55 db, Harmonic Distortion 0.8%; Drift 0.02%; Capture Ratlo 6 db; Selectivity 32 db; I.M. Distortion 0.3% (CCIF); Separation (Ikc) over 30 db Dimensions in accessory case 1512 w x 514h x 1314d.

Available early in April

Prices slightly higher west of Rockies. Subject to change without notice.

Imagine! A stereo amplifier kit from Scott, the quality leader . . . at less than \$100! This superb 30-Watt stereo amplifier has all of the most needed Scott features: dual tone

controls, tape monitor, front panel stereo headphone output, derived center channel output, all-aluminum chassis, scratch filter, stereo balancing, and loudnessvolume control. Unique Scott output circuitry delivers full power down to the low frequencies where power is really needed and where most moderately priced amplifiers fail to meet their published specifications. That is why the new Model LK-30 will drive most inefficient speaker systems to full room volume.

Like Scott's new tuner kit, the LK-30 utilizes a full color instruction book, Kit-Pak container, and all the Scott-kit

features the experts recommend so highly. Its performance will astound you!

-	 		_	-
ala I		4		<b>B</b> (1)
	•			
111				

H.	H.	Scott	Inc.,	Dept.52	20-05,1	11 6	owder	mill	Rd.
				sh me c					
bud	iget	price	d FM	Stereo	Tuner	and	30-Wat	tt St	erec
Αm	nlif	ier kits	. 2						

Name		
Address		
City	ZoneState	


Include names of interested friends, we will send them details too

Specifications: Power Rating (IHFM) 30 watts; Power Band (IHFM) 25-19,000 cps. Distortion under 0.8%. Hum and Noise -70 db. Frequency Response (normal listening levels) 20-20,000 cps ± 1 db. Dimensions in accessory case 15½ w x 51/4 h x 131/4 d.

Available early in March

Export: Morhan Exporting Corp., 458 Broadway N.Y.C. Canada: Atlas Radio Corp., 50 Wingold Ave. Toronto.

# powerful and portable



POWERFUL-5-watts, 5-channel crystal-controlled channels, 100% all-transistor, the Cadre series of transceivers can be used in any vehicle, boat or office. They deliver sharp, clear reception over the greatest transmission range possible in the 27 mc citizens band. Five fixed crystal-controlled channels spell accurate, fast communication contact. Sensitive dual superheterodyne circuit responds to weakest signals. Tuned ceramic filters increase selectivity. Reception is clear, free of noise-automatic noise limiter defeats ignition noise; adjustable squelch eliminates annoying background signals. Extended range AGC provides uniform audio output. Solid state circuitry throughout means no heat problems, no tubes to burn out, ability to withstand vibration and shock, negligible current drain, compact size.

Four Cadre 5 wait, 5-channel models — one is best for you. CADRE 515—AC/DC unit for use anywhere, \$194.50

CADRE 510—ac/DC unit. 23 channel manual tuning, \$209.95 NEW! CADRE 520—bc only with bc power cord and mounting kit—ideal for mobile and portable use-operates from 12 volt auto battery or special battery pack. \$187.50

NEW! CADRE 525—for complete field portability. Standard ac cord permits recharging of two built-in nickel-cadmium batteries, telescoping antenna, carrying handle. \$269.95

PORTABLE—Power is only a part of the story with Cadre transceivers. These units go anywhere—operate anywhere. An optional accessory, (Cadre 500-1 Portable Pack) adapts Cadre 510, 515 and 520 for field use. The Portable Pack is a lightweight case which contains rechargeable battery supply (two 500-2 nickel cadmium 6-volt batteries). These units can be used for base or mobile application as well as in the field. Cadre 5-watt models in the Portable Pack weigh less than 9 lbs. Cadre 500-1, \$29.95, Cadre 500-2, \$10.95.

For the finest CB transmission anywhere, rely on Cadre. For literature write:

# **4 CADRE 5-WATT, ALL TRANSISTOR CB RADIOS**



ENDICOTT, NEW YORK AREA CODE 607, 748-3373 Canada: Tri-Tel Assoc., 81 Sheppard Ave. W., Willowdale, Ont, Expert: Morhan Export., B'way, N. Y. 13.

# POPULAR ELECTRONICS

World's Largest-Selling Electronics Magazine

Publisher PHILLIP T. HEFFERNAN
Editor OLIVER P. FERRELL

feature Editor W. STEVE BACON, W2CJR

Art Editor JAMES A. ROTH

Associate Editor MARGARET MAGNA

Technical Illustrator ANDRE DUZANT

Amateur Radio Editor H. S. BRIER, W9EGQ
CB Editor M. P. SPINELLO, 18W4689
Semiconductor Editor L. E. GARNER, JR.
Short-Wave Editar H. BENNETT, W2PNA
Contributing Editor J. T. FRYE, W9EDV
Radio Propagation Editor STANLEY LEINWOLL
Editorial Consultant OLIVER READ, W4TWV

Advertising Manager WILLIAM G. McROY, 2W4144 Advertising Service Manager ARDYS C. MORAN

ZIFF-DAVIS PUBLISHING COMPANY
Editorial and Executive Offices (ORegon 9-7200)
One Park Avenue, New York 16, New York

William B. Ziff, Chairman of the Board (1946-1953)
William Ziff, President

W. Bradford Briggs, Executive Vice President
Hershel B. Sarbin, Vice President and General Manager
M. T. Birmingham, Jr., Vice President and Treasurer
Robert P. Breeding, Circulation Director
Charles Housman, Financial Vice President
Stanley R. Greenfield, Vice President
Phillip T. Heffernan, Vice President

Midwestern and Circulation Office (WAbash 2-4911) 434 Sauth Wabash Avenue, Chicaga 5, Illinois Midwestern Advertising Manager JAMES WEAKLEY

Western Office (CRestview 4-0265)
9025 Wilshire Boulevard, Beverly Hills, California
Western Advertising Manager, WILLIAM J. RYAN, 11Q3602

Foreign Advertising Representative D. A. Goodall Ltd., London, England



Member Audit Bureau af Circulations



POPULAR ELECTRONICS is published monthly by Ziff-Davis Publishing Company at 43-4 South Wabash Avenue, Chicago 5, Illinois May, 1963, Volume 18, Number 5, (Ziff-Davis also publishes Popular Photography, Electronics World, Hi-Fi Stereo Review, Popular Boating, Car and Driver, Flying, Modern Bride, Amazing, and Fantastic.) Subscription Rates: One year United States and possessions, \$4.00; Canada and Pan American Union Countries, \$4.50; all other foreign countries, \$5.00. Second Class postage paid at Chicago, Illinois, and at additional mailing offices, Authorized as second class mail by the Post Office Department, Ottawa, Canada, and for payment of postage in cash.

PAYMENT MAY ALSO BE REMITTED in the following foreign currencies for a one-year subscription: Australian pounds (2,6/10); Belgian francs (260); Danish krone (36); English pounds (1,1,1,1); French francs (26); Danish pounds (1,1,1,1); French francs (26); Danish pounds (1,1,1,1); French francs (26); English pounds (1,1,1,1); French francs (3,1,1,1); Subscription (1,1,1,1); Subscription (1,



Now Prepare for GOOD JOB OPPORTUNITIES IN ELECTRONICS Faster—with

1. METER — Transistorized, Portable, AC-DC Multimeter

2. SCOPE — 5-inch New Streamlined Commercial-Type Oscilloscope

3. ELECTRO-LAB\* - For 3-Dimension Circuit Building

To help you get ready F-A-S-T-E-R ... and THOROUGHLY ... for good-paying job opportunities in the fast growing Electronics field, DeVry Technical Institute now presents the newest and finest training advantages in its over 30 years of experience. Now ... AT HOME ... in your spare time, you prepare with "industry-type" home laboratory equipment. To provide real PRACTICAL EXPERIENCE, you build a quality Transistorized Meter and a 5-inch industrial-type Oscilloscope ... work with small, 3-dimensional circuits on DeVry's new Design Console ... use highly instructive home training movies ... and follow up-to-date lessons with many time-saving fold-out diagram sheets.

Little wonder DeVry men qualify for such fine opportunities in Space-Missile Electronics, Automation, Computer Work, Radio-TV, Industrial Controls, and other fields.

You learn PRACTICAL techniques important in today's Space Age industry, because you build many compact circuits with the streamlined Electro-Lab, using exclusive solderless "modular connectors." You perform over 300 construction and test procedures in all! Your self-built test equipment has function grouped controls, meter scales color-keyed to the panel markings—much like instruments used on today's jobs. What's so important, the home laboratory and the test equipment are YOURS TO KEEP!

# TRAINED MEN

Through this remarkable 3-way method, DeVry Tech has helped thousands of ambitious men prepare for good jobs or their own profitable full-time or part-time service shops. It is the newest in a long serles of PRACTICAL training aids that we have pioneered and developed in more than three decades of experience. Sound Interesting? Then see how DeVry Tech may help YOU. Mail the coupon today.

# From RADIO to SPACE-MISSILE ELECTRONICS

DeVry's training goes all the way from radio repair. to space-missile electronics. That's the range of subjects covered in its programs AT HOME or in its well-equipped training centers in Chicago and Toronto. You learn up-to-date techniques, working with new equipment, modern texts, movies—one of to-day's finest combinations of training equipment . . . geared for RESULTS!

EMPLOYMENT SERVICE When you complete the program, Devry's efficient Employment Service is ready to help you get started. There is no extra charge—ever—for this aid.

ACCREDITED MEMBER, NATIONAL HOME STUDY COUNCIL

Devry TECHNICAL
CHECAGO TORONTO





\* Trademark &

#### MAIL COUPON FOR FREE FACTS

DEVRY TECHNICAL INSTITUTE 4141 Belmont Ave., Chicago 4.	
Earnings" and "Electronics in S	booklets, "Pocket Guide to Real pace Travel"; also include details in Electronics. I am interested in (check one or more):
Space & Missile Electronics Television and Radio Microwaves Radar Automation Electronics	Communications Computers Broadcasting Industrial Electronics
Name	Age
PLEASE P	RINT
Address	Apt
City	ZoneState
Canadian residents: Write	tary service. DeVry Tech of Canada, Ltd. Nest Toronto 19, Ontario



A VIRTUAL TORRENT of last-minute comments on the FCC's proposals to rewrite the Citizens Radio Service (CB) rules is coming into the agency as this column is being written. The wide divergence of views on the rule proposals, along with heavy Congressional interest, make it clear that the FCC staff will give all comments a thorough reading.

The agency's stated intentions to get CB'ers under control again, however, indicate that it will not waste time, and that it will come out with its final rules version—even if revisions from the original proposals are considered in order—as quickly as possible.

New CB License Forms. The FCC has moved into high gear on its program for using electronic data processing equipment in handling CB and amateur radio licensing chores. The first result of the program is a revised CB application Form 505 tailored to EDP procedures.

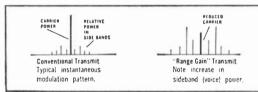
The new forms, the Commission pointed out, are scheduled for distribution by July 1. They are to be used when applying for Class B, C, or D Citizens Radio Service licenses. The agency noted that it will not accept applications submitted on old 505 forms after August 31, and cautioned heavy users of the present form "not to overstock."

Through the end of August, CB applications may be filed on 505 forms dated either April 1962 or October 1962. The new 1963 version of the form can be used "as soon as distribution has been made," the Commission said, "but in no event earlier than July 1."

Data machine processing of license applications has been sought for some time by FCC officials. It reportedly offers much faster license handling, with some predictions even approaching "same-day" granting of applications received.

One internal problem of the FCC occasioned by the switch to EDP is centered around the Gettysburg, Pa., satellite office. The FCC recently transferred the handling

# **DOUBLE SIDE-BAND POWER**



# NEW Regency

# RANGE GAIN TRANSCEIVER

- Complete, ready to operate on all 23 channels—nothing else to buy
- Full 12-month written warranty on unit and crystals
- 4-way illuminated meter with 2 scales
- Free call letters furnished
- Compatible with existing CB rigs without need for auxiliary equipment

For complete specifications, write:

gives you up to 4 times more coverage!



7906 PENDLETON PIKE, INDIANAPOLIS 26, IND.

547



If you are employed in electronics

# WE WANT TO SEND YOU THE FREE BOOK that started this man on the way to a rewarding career

Today Roy A. Reichert has a well-paying, exciting position in space age electronics. But he held a routine job when he sent for our free book, "Your Career in Electronics and Nuclear Engineering Technology".

From this 58-page book, he discovered the real reason why some men move ahead in electronics while others stand still. He learned the vital importance of advanced knowledge of electronics to a man who cannot be satisfied with an uninteresting, low-paying jab. He found out why CREI Home Study Programs are recognized by leading organizations as particularly effective preparation for a career in advanced electronics. Mr. Reichert is just one of thousands of men in every phase of electronics who profited from reading this book. Send for free copy. Use coupon or write: The Capitol Radio Engineering Institute, Dept. 1205A, 3224 16th St., N.W., Washington 10, D. C.

CREI  Accredited Member of the National Home Study Council The Capitol Radio Engineering Institute Dept. 1205A, 3224 16th St., N.W., Washington 10, D. C.
Please send me FREE book describing career opportunities and CREI Programs in advanced electronics, I am employed in electronics and have a high school education.
Name
Address
City Zone State
Employed by
Type of Present Work
Check:  Home Study  Residence School  G. I. Bill

# FCC Report

(Continued from page 6)

of most CB and amateur applications to Gettysburg. Plans now are to close this office, since the data machinery will be located in Washington, D.C.

Changes in amateur application forms and licensing procedures are expected to follow within a month.

Lawyers Urge FCC Reform. Certain to draw Congressional attention before Capitol Hill closes its doors this year are recommendations of a special committee of the Federal Communications Bar Association. Congress and President Kennedy are being urged to take an overall look at the present regulation of the communications field by the FCC, and come up with some sweeping changes to put communications regulation on an upto-date basis.

The FCBA committee suggested even doing away with the Commission as it is presently constituted, if necessary to accomplish needed reforms. And the report, while heavily emphasizing the need for more enlightened regulation of the broadcast field, also included suggestions involving the non-broadcast radio communications field.

The group proposed that the adjudicatory

and administrative functions of the present FCC be assigned to a new Communications Court and a new Communications Administrator, respectively, and suggested retention of a bi-partisan Commission of at least five members for "policy-making and rule-making functions."

Apparently, the theory is that such a split in functions would eliminate the present situation where the FCC is both "judge and jury," and in some cases even "prosecutor," on a given problem. By making the agency stick strictly to policy-making and rulemaking, it was noted, a better job could be done in those areas.

Non-broadcast radio lawyers have also emphasized the need for a more complete division of broadcast vs. non-broadcast considerations, since under the present setup the latter rarely get adequate attention from the FCC Commissioners.

160-Meter Band Changes. A complex rearrangement of amateur radio sharing privileges on frequencies used by the LORAN system of radionavigation in the 1800-2000 kilocycle band, and deletion, at least for the time being, of single-sideband operations in the band, has been ruled by the FCC. This was in partial approval of a request by the American Radio Relay League.

The Commission said that this action in-



# What are you aiming at?

What are your objectives? Big pay? Job security? Sure. All of these. But, these are the rewards of hitting the bull's eye. Can you see the real target? You've got to see it to hit it. And, your efforts might ricochet if "fired" from the wrong training program. Get "on target" with Grantham. Get your F.C.C. license and get it on the first shot. Mail the coupon for details.



Accordited Member of the National Home Study Council

# Grantham Schools

Train through home study or at one of our four convenient resident locations shown below:

1505 W. Western Ave. Les Augnles 27, Calif. (Phone: HO 7-7727) 408 Marion Street Seattle 4, Wash. (Phone: MA 2-7227) 3123 Gillham Ruad Kansas City 9, Mo. (Phone: JE 1-6320) 821 - 19th Street, N.W. Washington 6, D.C. (Phone: ST 3-3614) ALL LA COLOR OF THE COLOR OF TH

AA TOTAL UPOT UT OF

# There is a difference...



SONY

CB-901 Transceiver uses a separate Microphone and Speaker





There's an outstanding difference between the SONY CB-901 Citizens Band transceiver and ordinary sets. The SONY uses a separate microphone and speaker, instead of the customary dualpurpose transducer. Naturally, you get far cleaner transmission and noticeably sharper reception. Garbled messages are a thing of the past. Crystal controlled, of course, with press-to-talk keying and sensitive 9-transistor circuit powered by 8 pen light cells. CB-901, with a range of up to 6 miles or more depending on terrain, lists at \$149.95 per pair, including batteries, earphone, and carrying case.

SONY CORPORATION OF AMERICA . SOO FIFTH AVENUE, NEW YORK 36, M.Y. REGIONAL OFFICES: LOS ANGELES, CALIF. . CNICAGO, HL.

# FCC Report

(Continued from page 8)

creases amateur operating privileges in the 160-meter band "in a majority of the areas concerned," but calls for power reduction in a few areas "where the degree of protection from interference required by LORAN stations in the immediate future cannot otherwise be provided."

The single-sideband prohibition in the band, and the power reductions called for, were scheduled to go into effect the middle of April. The Coast Guard, it is understood, is studying the SSB interference problem, and may in the future change its position to permit resumed SSB operation.

The FCC rule changes make at least 25 kilocycles of additional space available to amateurs in geographical areas where they already had operations; permit access to the band by amateurs in parts of Texas, Louisiana, Mississippi, Alabama, Alaska, Georgia, Florida, Puerto Rico, Virgin Islands, Guam and other possessions, which had been excluded; and provide for power increases in about half of the areas listed in FCC rules covering the subject.

## COMING NEXT MONTH



What's the magic phrase in automotive electronics? "Transistorized ignition," of course! After two years of searching, we've found a system that can be built for under \$20, one which is absolutely foolproof and which—believe it or not—you can install in your car without replacing the ignition coil.

ON SALE

- HI-FI SHUT-OFF
   Automate your stereo setup—with no fuss and feathers—by constructing this practical time delay circuit.
- CONVERTING THE ARC-5
   You've asked for it again and again,
   and have finally beaten us into the
   ground: a photo-caption story on re wiring war-surplus 274N receivers.
- "ZJ" PHOTOFLASH SLAVE
   This handy gadget, aimed at the amateur photographer, uses a brand-new light-sensitive diode as a trigger.

Always say you saw it in-POPULAR ELECTRONICS

# What Job Do You Want In Electronics?

Whatever it is, Cleveland Institute can help you get it!

Yes, whatever your goal is in Electronics, there's a Cleveland Institute program to help you reach it quickly and economically. Here's how: Each CIE program concentrates on electronics theory as applied to the solution of practical, everyday problems. Result . . . as a Cleveland Institute student you will not only learn electronics but develop the ability to use it! This ability makes you eligible for any of the thousands of challenging, high-paying jobs in Electronics. Before you turn this page, select a program to suit your career objective. Then, mark your selection on the coupon below and mail it to us today. We will send you the complete details . . . without obligation . . . if you will act NOW!

#### Flectronics Technology



A comprehensive program covering Automation, Communications, Computers, Industrial Controls, Television, Transistors, and preparation for a 1st Class FCC

# Industrial Electronics & Automation



This exciting program includes many important subjects as Computers. Electronic Heating and Welding, Industrial Controls, Servomechanisms. and Solid State Devices.

# Broadcast Engineering



Here's an excellent studio engineering program which will get you a 1st Class FCC License and teach you all about Program Transmission and Broadcast Trans-

# Cleveland Institute of Electronics

1776 E. 17th St., Dept. PE-4 Cleveland 14, Ohio



#### First Class FCC License



If you want a 1st Class FCC ticket quickly, this streamlined program will do the trick and enable you to maintain and service all types of transmitting equipment.

## **Electronic Communications**



Mobile Radlo, Microwave, and 2nd Class FCC preparation are just a few of the topics covered in this "compact" program . . . Carrier Telephony too, if you so

# Mail Coupon TODAY For FREE Catalog

Cleveland Institute o 1776 E. 17th St., Dept. PE-4	
Cleveland 14, Ohio	How to Succeed
Please send FREE Career Informa- tion prepared to help me get ahead in Electronics, without further obligation, CHECK AREA OF MOST INTEREST—	in Electronics
Electronics Technology Fi	rat Class FCC License
	ectronic Communications
Broadcast Engineering	other

(please prmt)

Approved for Veteran's Training under Korean G1 Bill. PE-4

Address

Address correspondence for this department to: Letters Editor, Popular Electronics One Park Avenue, New York 16, N. Y.

#### Instant Intercom

■ Congratulations to James Fred for his January P.E. article, "Give Your Radio Instant Sound." I installed a 750-ma., 450-PVI diode in a 83Y297 Knight-Kit intercom by bypassing the enclosed switch and adding a s.p.d.t. toggle. This simple modification has saved me about \$20 on the cost of a transistorized intercom with instant "warm-up."

LARRY REID Oakland, Calif.

Our readers who have tube-type intercoms should like this one.

#### Bouquet for "Add-On S-Meter"

■ I find the "Add-On S-Meter" (February, 1963) to be a very satisfactory piece of equipment. This is the first time that I have tried to build anything from your magazine. The time requirement was

about four hours. I would like to congratulate Mr. Winklepleck on his fine design.

STEVEN LAUBER, WPE2JMX Summit, N.I.

#### WPE2 Club Anvone?

■ I noticed the "CQ WPE5's" letter in the February Letter Tray, and wonder if P.E. could help me, too. Would you publish a letter asking all WPE2's who are interested in joining an SWL club to send me their names, addresses, WPE registrations, information on equipment, and any suggestions they may have on joining such a club?

HARVEY KRAMER, WPE2FSR

1253 E. 54 St. Brooklyn 34, N.Y.


Okay, Harvey, there you are. All WPE2's interested in joining a club should contact WPE2FSR at the above address.

#### Project Test Data?

■ Although I've had some success with P.E. projects I've constructed, there have been some problems, too. Why not include a list of tests that can be made—and the proper results—with each project? Probably most P.E. readers have or can borrow basic test equipment.

E. W. AIKENS, JR. Mobile, Ala.

This is a good idea, and P.E. does try to include some tests, especially where adjustments are crit-





Tape used with modern recorders must be flawless-from one end of the reel to the other. Even the subtlest defects (microscopic edge burrs, skew, cupping or curling) will prevent intimate contact between the tape's narrow tracks and the recording head. The result: unsatisfactory performance, Soundcraft Recording Tape is flawlessly made. Your guarantee that it has met the most painstaking magnetic and physical standards is the quality control number marked on every reel. It is your complete assurance of superior tape recordings. Note to our engineering-minded friends: Mail us the tab showing the quality control number of your reel of Soundcraft Tape. We'll send you its rigid specifications. Write for free Soundcraft Literature.

# REEVES SOUNDCRAFT CORP.

Main Office: Great Pasture Road, Danbury, Connecticut • New York: 10 E. 52nd Street • Chicago: 28 E. Jackson Blvd. • Los Angeles: 342 N. LaBrea • Canadian Reps.: Toronto, Vancouver

8



# don't let math be a roadblock to a career in ELECTRONICS!

BASIC MATHEMATICS

by Norman H. Crowhurst 4-volume 'pictured-text' course makes it easier than

course makes it easier than ever before possible to learn all the math you'll need to know to speed your progress in electronics—no short cuts no gimmicks.



This remarkable 4-volume course takes you in easy stages from counting through algebra, geometry, trigonometry to calculus so that you will understand easily, quickly, all the math you will need to get ahead in electronics—regardless of your previous education! It employs an exciting new technique presenting basic mathematics as one continuous development of mathematics. The individual branches of mathematics are not divided into separate and unrelated subjects. Algebra, geometry, trigonometry, calculus are interwoven at progressively rising levels in the different volumes. Each volume reinforces your understanding as you penetrate more deeply into the subjects. Selected illustrations create clear images of mathematical ideas formerly difficult to understand.

A KNOWLEDGE OF MATH SPEEDS YOUR PROGRESS IN ELECTRONICS — No matter what your plans are in electronics — mathematics plays a vital role. The more math you know, the easier it is to learn electronics. And, if you've set your sights on being an advanced technician or an engineer, this course will speed you towards your goal.

Volume I — ARITHMETIC AS AN OUTGROWTH OF LEARNING TO COUNT — You gain the self-confidence you need to master mathematics! You build a solid foundation in mathematics without realizing that you are being introduced to subjects usually considered dry and difficult to master. #268-1, \$3.90

Volume II — INTRODUCING ALGEBRA, GEOMETRY, TRIGO-NOMETRY AS WAYS OF THINKING IN MATHEMATICS — Building on the solid foundation laid in Vol. I., you learn to apply algebra, geometry and trigonometry as better methods of solving a problem when the arithmetic begins to get involved. #268-2, \$3.90

Volume III — DEVELOPING ALGEBRA, GEOMETRY, TRIGO-NOMETRY, CALCULUS AS WORKING METHODS IN MATHE-MATICS — This volume continues the search for new and better methods of calculating, and adds calculus to the group of 'tools' already introduced. #268-3, \$3.90 Volume IV — DEVELOPING ALGEBRA, GEOMETRY, TRIGO-NOMETRY, CALCULUS AS ANALYTICAL METHODS IN MATHEMATICS — Once you've reached volume IV, you're ready to apply all that you've learned in the earlier volumes. You'll be able to find the right approach to each individual problem. You'll be ready for a career in which mathematics play a most important part. #268-4, \$3.90

Available at parts distributors, bookstores, or direct.

ORDER TODAY — 10-DAY MONEY-BACK GUARANTEE
JOHN F. RIDER PUBLISHER INC. A division of Hayden Publishing Co., Inc. 850 Third Avenue, New York 22, N. Y.
Please send these paperback volumes: Basic Mathematics  ☐ Vol. I—\$3.90; ☐ Vol. II—\$3.90; ☐ Vol. III—\$3.90;  ☐ Vol. IV — \$3.90; ☐ 4-Vols. Soft Covers — \$13.75;  ☐ 4-Vols, in one clothbound edition—\$14.50.
NAME
CITYZONESTATE

# Letter Tray

(Continued from page 12)

ical. On the other hand, it would be impossible to list all possible maladies that a certain piece of equipment might suffer from and corresponding tests to correct the trouble. In the final analysis, logic and plain old horse sense must play a big role in any kind of trouble-shooting. We try to see that the projects featured in P.E. never reach the trouble-shooting stage.

# "Variable Voltage . . . " with Relay

■ I have just completed the variable voltage power supply described in the January, 1963, issue, p. 63 ("Variable Voltage—You Pick It"), and am quite pleased with the results. Since I like to experiment, I made some changes in the circuit; in



addition to substituting 40- $\mu$ f, capacitors for C1 and C2, I installed a relay and pilot light circuit to indicate when the B+ is on.

DAVE LITTLEJOHN Apalachin, N. Y.

#### Mail From India

I am 12 years old and would like to correspond with boys my age who are interested in electronics and DX'ing. I would also like to congratulate you on the quality of your magazine, which I have been reading for the past few years. I have made quite a few of the transistor projects you have featured, and would appreciate an article on a two- or three-tube radio, all-wave, using some common valves.

RASHAD MOHAMAD 93 Mowbrays Rd. Madras 18, S. India

Thank you for the comments, Rashad; we're glad to hear that P.E. reaches South India regularly. Perhaps some of our readers would like to exchange schematics and information with you. Or you could try the 6U8A regenerative receiver described in Across the Ham Bands in our March. 1962, issue. More projects of the type you are interested in will be featured in future issues.

#### Hams View CB

■ In reference to the letters in the January Letter Tray from CB'ers Jones and Schulze, I would like to state that the ratio of bad to good hams is insignificant compared to the ratio of bad to good CB'ers. The record of amateur radio throughout the years in things like disaster work and research and development far outweighs the puny efforts of a few "lids" to destroy it. Mr. Jones complained about hams who call CB'ers "lids." The term "lid"



3DG4	.85	6BZ7	1.03	BBQ5	.60	12606	1.06
3DK6	.60	6C4	.45	BCG7	.63	1238	.84
3DT6	.54	6CB6	.55	BCM7	.70	12K5	.75
3GK5	.99	6CD6	1.51	BCN7	.97	12L6	.73
3Q4	.63	6CG7	.61	9CS7	.74	12SF7	.69
354	.75	6CG8	.80	BEB8	.94	125K7G	
3V4	.63	6CL8	.79	BFQ7	.56	125L7	.80
4BQ7	1.01	.6CM7	.69	9CL8	.79	12SN7	.67
4CS6	.61	6CN7	.70	11CY7	.75	125Q7G	
4DT6	.55	6008	.92	12A4	.60	12U7	.62
4GM6	.60	6CR6	.60	_ 12AB5	.60	12V6	.63
5AM8	.79	6CS6	.57	12AC6	.55	12W6	.71
5AN8	.90	6C57	.69	. 12AD6	.57	12X4	.47
RAD	-TEL	TUBE CO	NO	TAFFILIAT	ED W	ITH ANY	
				R TUBE C			
	UIR	EK MAIL	UKDE	K NUBE C	UIIIP		- 5
5AQ5	.54	6CU5	.58	12AE6	.50	17AX4	.67
SATE	.83	6CU6	1.08	12AE7	.94	_17DQ6	1.06
5BK7	.86	6CY5	.70	12AF3	.73	18FW6	.49
5BQ7	1.01	6CY7	.71	12AF6	.67	18FX6	.53
SBRB	.83	6DA4	.68	12AJ6	.62	1BFY6	.50
5CG8	.81	6DE6	.61	12AL5	.47	.19AU4	.87
5CLB	.76	6DG6	.62	12ALB	.95	19BG6	1.39
5008	.84	6018	1.21	12AQ5	.60	19EAB	.79
5EA8	.80	6DK6	.59	12AT6	.50	19T8	.85
5EU8	.80	6DN6	1.55	12AT7	.76	21EX6	1.49
5.16	.72	6DQ6	1,10	12AU6	.51	25AX4	.70
5T8	.86	6DT5	.81	.12AU7	.61	25C5	.53
.5U4	.60	6DT6	.53	12AV6	.41	25CA5	.59
5U8	.84	6DT8	.94	12AV7	.82	25CD6	1.52
5V6	.56	- 6EAB	.79	12AX4	.67	25CU6	1.11
5X8	.82	6EB5	.73	12AX7	.63	25DN6	1.42
640	.46	6EB8	.94	12AY7	1.44	25EH5	.55
5¥3	.46	6EM5	.77	12AZ7	.86	25L6	.57
	.96	6EM7	.82	1284	.68	25W4	.68
6AF4	1.01	6EU8	.79	12806	.50	32ET5	.55
6AG5	.70	6EV5	.75	12BE6	.53	35C5	.51
6AH4	.81	6EW6	.57	12BF6	60	35L6	.60
6AH6	1.10	GEY6	.75	12BH7	.77	35W4	.42
6AK5	.95	6FG7	.69	12BK5	1.00	35Z5	.60
6AL5	.47	6FV8	.79	12BL6	.56	36AM3	.36
6AM8	.78	- 6GH8	.80	12806	1.16	50B5	.69
6AQ5	.53	6GK5	,61	12BR7	.74	50C5	.53
6A55	.60	- 6GK6	.79	12BV7	.76	.50EH5	.55
6AT6	.49	6G N 8	.94	12BY7	.77	50L6	.61
6AT8	.86	6H6	.58	12877	.86	70L7	.97
6AU4	.85	6J5GT	.51	12CN5	.56	11723	.85
6AU6	.52	616	.71	12CR6	.67	807	.75
- 0.00							
		ORDER F	UKM	-			
RAD-T	EL Tu	be Co.		Tota			
				Tube			-
,	Dept. PE-5				(s) \$		
55 Cha	55 Chambers Street				age \$		

Grand Total

Book(s) Be Your Own TV Repairman @ \$1.00 ea. #170

\_\_Cheater Cord 29c ea. Lots of 3 - 25c ea. #154

ZONE.

Orders under \$5.00 - Add \$1.00 handling charge - plus postage.

Send FREE Tube and Parts Catalog

Send FREE Trouble Shooting Guide

Please rush order.

STATE

EACH TUBE ATTRACTIVELY BOXED & BRANDED RAD-TEL Gty Type

6K6

654

65 H 7

6517

£5A7GT .99

65K7GT

ESL7GT

65Q7GT .94

6SN7

БТ4

6T8

6UB

5W4

6W6

SX4

SXB

7A8

7 A L I 7

774

RAUR

BAWS

8895

SVEGT

Price

.87

41

.90

.66

74 .50

61

90

.44

1.70

.98

.65

.79

85

1.09

.74

1 12

1.00

1.11

.55

1.03

1.04

Qty. Type

0Z4

1AX2

1B3

1DN5

1G3

113

1 P 5

155

1115

1 X 2 E

2AF4

3415

3AU6

3AV6

3 RC5

3BN6

38118

38 Y 6

3BZ6

3CB6

3C56

3000

Price

.79

62

.79

70

.79

.79

77

.75

.72

.65

.82

.96

46

.54

42

.63

7.0

.58

.56

.56

.58

Newark 5. New Jersey

ENCLOSED IS 9

FREE!

NAME

ADDRESS

Oty. Type

6AU8

FAVE

6AW8

6AX4

CAVE

6BA6

6BC5

SBCS

6BE6

SRES

6BF6

6866

БВИЯ

6B 16

6BJ7

SBK7

6BL7

6BN6

SBOS

6897

6BU8

6BX7

6BZ6

Price

63

.52

1.02

BR

.95

84

.65

99

83

54

71

.41

68

65

69

.90

60

5.8

.54

.69

.83

.88

76

.79

89

.62

.62

62

.62

.50

.57 .66

.79

50

97

90

120115

12CU6 1.06

12CX6

1204

12DE8

12DL8

12006 1 04

12057

12DT5

12DT7 12DT8

12DWB

12076

12ED5

12EG6

12EK6

12EL6

12F76

12FM6

12FR8

12FX8

12GC6 1.06

12FB 12FA6

# Send For New Tube & Parts Catalog Send For Trouble Shooting Guide

Be your own TELEVIS ON REPARMAN The Original NOW YOU CAN

FIX YOUR OWN TV SET BOOK

You can fix your own Ti if you have TV fixit Book. . . because 80% of troubles are caused by tubes. This book explains, Illustrates trouble and what tubes cause this trouble. Pinpoints In over 3000 layouts by model number, position and type tube causing trouble. \$1.00

No. 170

CHEATER CORD

Easy to work on set while panel is off.

29 ca. Lots of 3 - 25 cea No. 154

TV, RADIO AND HI-FI

55 CHAMBERS STREET, NEWARK 5, NEW JERSEY

25% deposit must accompany all orders, balance C.O.D. Orders under \$5: handling charge plus postage. Orders over \$6: plus postage. Approx. 8 tube: b. Subject to prior sale. No C.O.D.'s outsidt continental U.S.A.



# NEW! Fun-to-Build knight-kit°

# WALKIE-TALKIE

C-100 ALL-TRANSISTOR 2-WAY TRANSCEIVER KIT

Now! Enjoy real on-the-go communication between two or more stations up to 1/4 mile! vou're"on-the-air."No license or exam required, no age limit. Operates up to 75 hours on it. Operates up to 75 hours on low-cost battery. Handsome blue case, only 5% x 2% x 1%"; telescoping 40" antenna. A breeze to build. Includes all parts, solder, wiring instruc-tions (less battery), Wt., 9 oz. 23 Y BMER. Walkie-Talkie Kit. \$095

Fach only 83 Y 013. Leatherette Carrying Case 98c 83 Y 002. 9-Volt Battery

-- ALLIED RADIO -100 N. Western Ave., Chicago 80, III. Ship me: ...... Walkie-Talkie Kit(s) 83 Y 804ER. □...Carrying Case(s) 83 Y 013 □...9 V. Battery(ies) 83 Y 002 \$.....enclosed □ check □ money order Name PLEASE PRINT Ē

Address\_\_ City\_ Zone

# by SHORT WAVE MOBILE CONVERTER

-------

Listen to overseas short wave stations around the world while you drive. Hear news direct from London, Paris, Moscow, Cologne, etc. Covers 19, 25, 31 and 49 Meter Bands plus extra Band for 40 Meters and Canadian Time Signals. Works with any standard 12 volt transistorized car radio Can be installed in minutes. Complete with Mig. bracket. Works with your present antenna. Nothing else to buy.



Ť

#### AIRCRAFT . POLICE FIRE



348A Complete \$34.95

Transistorized, directly tunable Converter, Powered with self-contained mercury cell. Excellent accusitivity and stability, Designed for car., home or portable receivers, Two types available! Aircraft VHF 115-130 MC or 150-162 MC.



345A Complete \$29.95

Crystal controlled Mobile Converter, highly efficient Operates directly from 12 volt auto system. For 150-174 MC or 30-50 MC.

A low cost turntable converter for any 10 MC area of: 26-54 MC, Aircraft VHF, or 150-160 MC. Easily installed. For use with home or auto sets, \$14.95

Tuner same ranges as above but for use with small table model radios 325C

Order today or send for free catalog on full line of converters and receivers for every application.



# Letter Tray

(Continued from page 14)

is reserved for a licensed operator who does not measure up to standards. CB'ers are not "lids" because they are not operators; they are roughly equivalent to users of the common telephone.

CB'ers do not have to pass a test to get on the air. This is only right, for people who have no interest in radio should not be forced to learn about it in order to use it. However, if CB'ers have no interest in radio as a hobby, why do they form clubs, send out OSL cards, and talk about things like "policing our own ranks?" If CB'ers do not consider themselves hams, why then do they act like hams?

MICHAEL A. NAZZARO II. WA2VBX Rocky Point, L.I., N.Y.

I would like to see the Citizens Band straightened out-there is no reason for anyone getting fined or in deep trouble over a little 5 x 7 CB rig. In our area, the Foothills Radio Club holds several code and theory classes, so that anyone who is interested can become a ham. CB should be used for what it was intended. The Citizens Band is for the peoples' benefit—they should take care not to lose it.

CHARLES BAGLEY, K3TIV Greensburg, Pa.

#### Heathkit GW-22 Owners: Take Note

Here's an item of interest for those of your readers who are also Heathkit GW-22 owners. If their sets distort due to overloading when receiving strong local stations, all they need do is connect the a.v.c. voltage to pin 4 of the r.f. interstage transformer. The a.v.c. may be taken from pin 2 of the antenna coil which is close by.

ERNEST Ř. DAVIS, 6W3120 Esom Hill, Ga.

OTHER BUILDING

## CORRECTION NOTICE

Our December, 1962, issue, on pages 61 and 62, contained an article on how to construct a "BLINKY" nite-light blinking bee.

Gold Seal Company of Bismarck, North Dakota, has since informed us that it owns the trademark "BLINKY" for use on toys and has registered "BLINKY" in the United States Patent Office as Registration No. 728,813. Gold Seal Company also advises us that it owns United States Letters Patent No. 2,647,222 covering blinking eyes and other blinking parts in toy animals and other toys.

We have no intention to violate the rights of Gold Seal Company in its "BLINKY" trademark. We call to our readers' attention the claim of Gold Seal Company that its patent rights will be violated by the making of the nite-light blinking bee in accordance with our article. We regret any inconvenience to Gold Seal Company.

na taona a filia di mana manananananananananan a ma a anna da a



## TOP PAY... UNLIMITED OPPORTUNITIES LIFETIME SECURITY CAN BE YOURS!

You are needed in the Television, Radio, and Electronics industry! Trained technicians are in growing demand at excellent pay-in ALL PHASES, including Servicing, Manufacturing, Broadcasting and Communications, Automation, Radar, Government Missile Projects.

SCHOOLS SHOP-METHOD HOME TRAINING, with newly added lessons and equipment, trains you in your spare time at home, for these unlimited opportunities, including many technical jobs leading to supervisory positions.

YOJ LEARN BY BUILDING EQUIPMENT WITH KITS AND PARTS WE SEND YOU. Your National Schools course includes Practical training—YOU LEARN BY DOING! We send you complete stand-ard equipment of professional quality for building various experimental and test

units. You advance step by step, perform more than 100 experiments, and you build a complete TV set from the ground up that is yours to keep! A big, new TV picture tube is included at no extra charge.

EARN AS YOU LEARN, We'll show you how. Many students pay for their course—and more, while studying.

GET THE BENEFIT OF OUR **OVER 55 YEARS EXPERIENCE** 



### YOU GET...

- 19 Big Kits-YOURS TO KEEP!
- Friendly Instruction and Guidance Job Placement Service
- Unlimited Consultation
  Diploma—Recognized by Industry
  EVERYTHING YOU NEED FOR

**IMPORTANT** SEE OTHER SIDE

# THESE TWO FREE **BOOKS TELL HOW**

SEND FOR FREE FULLY-ILLUSTRATED BOCK AND ACTUAL LESSON TODAY. Your own copy of "Your Futuse In Electronics-Television-Radio" will be mailed to yeu at once. No salesman will wall; there is no obligation Cut out card along dotted lines, fill in and mail NO POSTAGE NECESSARY.

# CUT OUT AND MAIL THIS CARD TODAY

Yes, I want to make more money in Electronics-TV-Radio. Send me. your FREE Fully-Illustrated Opportunity Book and Actual Lesson today.

# RUSH TODAY—NO POSTAGE NECESSARY



ACTUAL LESSON

Name		Age
Address		
City	ZoneState	
	ed only in Resident Training at Los A	

NO SALESMAN WILL CALL; NO OBLIGATION ON YOUR PART

Be a MASTER TECHNICIAN

Only N.T.S. offers you ALL 8 PHASES in **ONE MASTER COURSE** 

# SUCCESS IS THEIRS: IT CAN BE YOURS TOO!



I cannot praise N.T.S. enough. I've just gradu. ated and already I have started repair-

ing radios and servicing TV's ... At 53, 1'm starting a new life and my diplama from National Technical Schools is my proudest possession.

William E. Eckenrod





training I am receiving from you I can do my own repairs on our recorders and P.A. systems, besides keeping our radios going. My troining from N.T.S. helps keep us on the air. I feel privileged to be a member of such a fine institution.

Rev. Enoch P. Sanford



Thanks to N.T.S. I have a business of my own right in my home. I have paid for

all my equipment with money earned servicing TV sets. Yes, N.T.S. gave me my start in Louis A. Tabat

SEE OTHER SIDE

1 have a TV-Radio shop in Yorkville, Illinois, about 4 miles from my



doing it full-time. Thanks to

National Technical Schools.

Alvin Spera

# **ALL 8 PHASES IN ONE MASTER COURSE**

TELEVISION INCLUDING COLOR TV 90% of homes have at least one set. Color TV is becoming more popular daily. TV Stations grow in number, need technicians. Maintenance and repair offer big opportunities.

PHASE 2
RADIO—AM & FM
Radios in homes, cars,
schools, all need expert
upkeep. Stations expand as FM becomes popular. Now transistors boom entire field.

PHASE 3 INDUSTRIAL ELECTRONICS Computers, Data-Processing machines, Electronic Controls, Guided Missile Systems are new fields where Electronics play a vital role.

PHASE 4 SOUND SYSTEMS New popularity of Hi-Fi-Stereo, as well as industrial sound systems and business intercoms make this a highly specialized and important field.

PHASE 5 FCC LICENSE PREPARATION FCC License holders have a wide range of top jobs open to them. FCC License now a requirement for most Communication jobs.

PHASE 6 RADAR AND MICROWAVES These are the communications systems of the future, already used in tracking and contacting satellites.

PHASE 7 AUTOMATION & COMPUTERS Automation and Computer electronics are the new tools of industry and commerce. Skilled Technicians in these fields are in great demand at top pay.

PHASE 8 BROADCASTING & COMMUNICATIONS In the entertainment industry, or in commerce, communications and broadcasting have great importance. Installation and maintenance of equipment requires trained technician know-how.

FIRST CLASS Permit Na. 3087

Los Angeles, Calif.

# BUSINESS REPLY MAIL NO POSTAGE STAMP NECESSARY IF MAILED IN THE UNITED STATES

- POSTAGE WILL BE PAID BY -NATIONAL (COMICAL SCHOOLS WORLD-WIDE TRAINING SINCE 1905

4000 So. Figueroa Street Los Angeles 37, California



NATIONAL CONSCHOOLS

Address correspondence to Dept. R2G 4000 So. Figueroa Street

Los Angeles 37, California National Technical Schools also offers Complete Home Study Training Programs in Auto Mechanics & Diesel, Air Conditioning, Refrigeration-Electrical Appliances, and Home Appliances Repair. For information and FREE BOOK write the School, Dept. RDC, stating course desired.



#### "SERVICE BENCH" VTVM

Special features of the new Heathkit IM-13 VTVM include an easy-to-read, 6", 200-μa. meter, and a gimbal bracket which permits bench, shelf, or wall mounting. Thumbwheel nuts on the side of the case hold the meter firmly in any position. The circuit of the IM-13 is the same as that used in the preceding model, the IM-32, plus vernier-driven zero and ohms adjust controls, and a single a.c./ohms/d.c. test probe for operating convenience. Meter voltage



ranges, d.c. and a.c. (r.m.s.), include 0-1.5, 5, 15, 50, 150, 500, and 1500 volts. The unit features seven ohmmeter ranges, and measures up to 1000 megohns with internal battery. The d.c. accuracy is within ±3% of full scale, a.c. accuracy ±5% of full scale. Price, \$32.95. (Heath Company, Benton Harbor, Mich.)

#### PORTABLE TAPE RECORDER

Containing nine transistors, one diode, and a thermistor, the Sony Model 801-A tape recorder operates on 110 volts, 60 cycles, or 220 volts, 50 cycles, a.c.; or on 9 volts d.c. (six size "D" flashlight batteries). The dual track recorder, which accepts up to a 5" reel,



has switchselected speeds of 3% and 1% ips, and a frequency response of 90 -9500 cycles at the higher speed and 90 -5000 cycles at thelower

speed. Weighing only 13 pounds and measuring approximately 13" x 2" x 4", the device has a built-in microphone as well as

# DOUBLEBO FREE POLY PAK

Includes:

Transistors
Diodes
Rectifiers • Knobs
• Condensers
• Coils
• Etc., Etc. Add 25c for handling

FREE: YOUR CHOICE OF ANY \$1 POLY PAK LISTED BELOW FREE

BOTH FREE WITH ANY \$10 ORDER

WORLD FAMOUS POLY PAK KITS—BRAND NEW PARTS

40 DISC CAPACITORS \$1 30 17, PRECISION RE. \$1
20 POWER RESISTORS, \$1 30 -01, PRECISION RE. \$1
30 O'RENBISTOR SOCK. \$1
50 O'RANSISTOR SOCK. \$1
61 SWITCHES, rotary, milero, lorgete, alide, power 4
4 SUN BATTERIES to \$1
60 TIBERSHILLY CHIEFCES, rotary, milero, lorgete, alide, power 4
60 TUBULAR CONDENS—ERS, 0002 to, Imf to 15.V \$1
60 TUBULAR CONDENS. \$1
60 TUBULAR CONDE

GO CERAMIC COND.

Glies, tubulars to .04mf
Glies, power, audio...
Glies,

P. O. BOX 942E So. Lynnfield, Mass.

"Time at a Glance"

Self Starting Electric





Ebony Grev

300-24H Moderne

> plus taxes

Here's the most remarkable clock you've ever used. Outdates all other ways of time telling. Easy-to-read numerals register every second, minute, 10-minute and hour. Plastic case. 33/4" high, 5%" wide, 31/4" deep. Wt. 3 lbs 110V 60 cy. AC. UL approved motor and cord. One Year Guarantee.

At Your Local Dealer or ORDER DIRECT from

PENNWOOD NUMECHRON 7249 FRANKSTOWN AVE., PITTSBURGH 8, CLASSROOM TRAINING COURSES IN LOS ANGELES AND NEW YORK CITY

# START YOUR CAREER IN ELECTRONICS NOW AT RCA INSTITUTES...

# Choose from this list

	Course	Qualifications	Length of Course						
A	Electronics Technology (T-3)	High School Grad, with Algebra, Geometry, Physics or Science	Day 21/4 yrs. (N.Y., L.A.) Eve. 63/4 yrs. (N.Y.)						
В	Industrial and Communications Electronics (V-7)	2 yrs, High School with Algebra, Physics or Science	Day 1½ yrs, (N.Y., L.A.) Eve. 4½ yrs. (N.Y.) Eve. 3 yrs. (L.A.)						
С	Electronics and Television Receivers (V-3)	2 yrs, High School with Algebra, Physics or Science	Day 9 mos. (N.Y., L.A.) Eve. 21/4 yrs. (N.Y.) Eve. 11/2 yrs. (L.A.)						
D	Electronic Drafting (V-11, V-12)	2 yrs, High School with Algebra, Physics or Science	Eve. Basic: 1 yr. (N.Y.) Advanced: 2 yrs. (N.Y.)						
E	Automation Electronics (V-14)	Radio Receiver and Transistor Background	Sat. 44 wks. (N.Y.) Eve. 9 mos. (N.Y.)						
F	Digital Computer Electronics (V-15)	Radio Receiver and Transistor Background	Sat. 30 wks. (N.Y.) Eve. 6 mos. (N.Y.)						
G	Fundamentals of Computer Programming (CP-1)	College Grad, or Industry Sponsored	Sat. 15 wks. (N.Y.) Eve. 3 mos. (N.Y.)						
Н	RCA 301 Computer Programming (CP-2)	CP-1 or Equivalent	Sat. 15 wks. (N.Y.) Eve. 3 mos. (N.Y.)						
1	RCA 501 Computer Programming (CP-4)	CP-1 or Equivalent	Sat. 15 wks. (N.Y.) Eve. 3 mos. (N.Y.)						
J	IBM 1401 Computer Programming (CP-3)	CP-1 or Equivalent	Sat. 15 wks. (N.Y.) Eve. 3 mos. (N.Y.)						
К	Color Television	Television Background	Eve. 3 mos. (N.Y., L.A.)						
L	Transistors	Radio Background	Eve. 3 mos. (N.Y., L.A.)						
М	Technical Writing	Electronics Background	Eve. 3 mos, (N.Y.)						
N	Preparatory (P-1)	1 yr. High School	Day 3 or 6 mos. (N.Y.) Day 3 mos. (L.A.)						
0	Preparatory Mathematics (P-OA)	1 yr. High School	Eve. 3 mos. (N.Y.)						

RCA Institutes is one of the largest technical institutes in the United States devoted exclusively to electronics. Free Placement Service. Applications now being accepted for next term classes in Los Angeles and New York.



The Most Trusted Name in Electronics
RADIO CORPORATION OF AMERICA

- - - Send to the school nearest you - RCA Institutes, Inc. Dept. PER-53

Pacific Electric Building 35.0 West Fourth Street 610 S. Main St., L.A. 14, Calif.
Please send me your FREE catalog. I am Interested in the courses circled below.

Α	В	C	D	E	F	G	Н	1	J	K	Ł	М	N	0
Name_														
Address (please print)														
City		_					_Zon	e	_	_Stat	e			

For Home Study Courses See Ad On Opposite Page

# **Products**

(Continued from page 19)

a jack for an external microphone. Pushbutton controls, a VU meter for recording level and battery condition indication, a built-in 3" x 5" speaker, a footage indicator, and a variable back-spacing lever are some of the other features the Model 801-A has to offer. Price \$250.00; leather carrying case, \$10.00. (Superscope, Inc., 8150 Vineland Ave., Sun Valley, Calif.)

#### TV ANTENNA BOOSTER

A new transistorized antenna amplifier has been announced by The Winegard Com-



pany. Called the ''Red Head," Model RD-300, the amplifier incorporates a high-pass interference filter and a two-set coupler. It is a.c.-powered and recom-

mended for use in areas where all signals are under 20,000 microvolts. Price, \$29.95. (The Wineyard Company, Burlington, Iowa.)

#### "DARK HEATER" TRANSMITTING TUBE

A transmitting tube similar to the popular 6146, but one that can take wide variations in heater voltage, has been announced by Westinghouse. A "dark heater" and an improved cathode in the new tube, the WL-8298, assure dependable operation with a continuous heater supply of 8 volts and an intermittent supply of up to 10 volts. (The "dark heater" operates at about 350°F less than conventional heaters but maintains the same cathode temperature.) Heater current is 1.165 amperes at 6.75 volts. Additional information on the WL-8298 is available from the Westinghouse Electronic Tube Division, Box 284, Elmira, N. Y.

#### RECHARGEABLE HAND LIGHT

Powered by a rechargeable nickel cadmium battery, the Channel Master "Bright-Mite" hand light is as small as a cigarette lighter and weighs only two ounces. The unit has a built-in spare bulb, and will give an hour of bright light or about five hours of soft light before recharging is necessary. The "Bright-Mite" is unconditionally guaranteed for two years. Price, \$4.95; with recharger, \$6.90. (Channel Master Corp., Ellenville, N.Y.)



RCA Institutes, one of the leading technical institutes in the United States devoted exclusively to electronics, offers the finest training-at-home. The very name "RCA" means dependability, integrity, and scientific advance. Practical work with your very first lesson. Pay as you learn. No monthly installment payments. You pay for your next study group only when you order it. Remember, in electronics, the more you know the higher you go! Licensed by the New York State Education Dept.



#### RCA INSTITUTES, INC.,

A Service of Radio Corporation of America 350 West Fourth Street, New York 14, N. Y.

The Most Trusted Name in Electronics

Resident School Courses in Los Angeles and New York City offer comprehensive training in Television and Electronics. Day and Evening classes, Free Placement Service. Catalog free on request,

#### SEND FOR THIS FREE 64-PAGE BOOK TODAY!

RCA INSTITUTES, INC., Home Study School Dept PE-53 350 West Fourth Street, New York 14, N. Y.

Please rush me your FREE illustrated 64-page book describing your electronic training programs. No obligation, No salesman will call.

	Age	
(please print)		
		_
Zone	State	_
		(please print)

Korean Vets: Enter discharge date...

Canadians—Take advantage of these same RCA Institutes courses at no additional cost. No postage, no customs, no delay. Send coupon to: RCA Victor Company, Ltd., 5581 Royalmount Ava., Montreal 9, Quebec

Superior's New Model 820

# TUBE TESTER



TESTS ALL MODERN TUBES
INCLUDING THE NEW

NOVARS

✓ NUVISTORS

✓ 10 PINS
✓ 12 PIN

COMPACTRONS

- Employs new improved emission circuit.
- Tests over 850 tube types.
- Tests 0Z4 and other gas filled tubes.
- Employs new 4" meter with sealed air-damping chamber resulting in accurate vibrationless readings.
- Use of 26 sockets permits testing all popular tube types.
   Dual Scale meter permits testing of low current tubes.
- Out a scale meter permits testing or low current tubes.
- 7 and 9 pin straighteners mounted on panel.
- All sections of multi-element tubes tested simultaneously.
- Ultra-sensitive leakage test circuit will indicate leakage up to 5 megohms.

Model 820 comes complete with tube charts and instructions; \$3850 housed in Nandsame, pertable, Saddle-Stricthed Texes case, Only

# SHIPPED ON APPROVAL NO MONEY WITH ORDER - NO C. O. D.

Try it for 10 days before you buy. If completely satisfied then send 85.00 and pay balance at rate of 85.00 per belance of 858.00 (plus postage) as paid — Hig Interest Triansoc Charges Added! If not completely satisfied, return to we, no explanation necessary.

All prices net, P.O.B., M.Y.C.



STYLE 10

SERIES

# how WONDERSHAFTS beat

"highway waggle"

You've seen it on the car ahead . . . maybe you even own a whip that lashes out like a run-away guillotine as your car reaches road speed. "Highway waggle" produces multiple vibrations, increases road noise — spoils reception.

A WONDERSHAFT whip — Style 10 series — licks this problem with its Shakespeare construction. Inch for inch, fiberglass absorbs more energy — the factor that sets metal whips swaying.

—Besides, there's fewer inches in a WONDERSHAFT than in metal antennas of comparable resonant length.

COLUMBIA PRODUCTS COMPANY SHAKESPEARE CO. SUBSIDIARY, COLUMBIA, S. C.





# TROUBLESHOOTING WITH THE VOM AND VTVM

by Robert G. Middleton

Books written by Bob Middleton on TV servicing are rapidly becoming legion. It is impossible to imagine a black-and-white or color TV problem that this author hasn't discussed in print. In his latest opus (at least, as this is being written), he explains how most TV servicing can be done with only two test instruments. We know it sounds hard to believe, but the "how to" details are all very carefully outlined.

Published by Howard W. Sams & Co., 4300 West 62nd St., Indianapolis 6, Ind. 160 pages. Soft cover. \$2.50.

#### 日日日

# ESSENTIALS OF ELECTRICITY, Third Edition

by W. H. Timbie and A. L. Pike


While it is not usually our custom to review books dealing strictly with electricity-as opposed to electronics—the third edition of Essentials of Electricity merits some words of praise. Professor Timbie, now deceased. originally wrote this valuable classroom text in the late 1920's; the fact that only one other revision has been needed in recent. years is a tribute to his competence and foresight. The extensive overlap between electronics and electricity is clearly visible in this third edition. As the title indicates, electricity (Ohm's law, motors, batteries, etc.) are reviewed in considerable detail. There is no doubt that this will be a popular text for use in schools, and as a refresher for some old-timers.

Published by John Wiley & Sons, Inc., 440 Park Ave. S., New York 16, N.Y. 302 pages. Hard cover. \$5.75.

#### 日日日

#### TUBE AND TRANSISTOR HANDBOOK

If you have occasion to use a tube or transistor manufactured outside of North America, you should have this book. Published for "Radio Bulletin," which is the Netherlands equivalent of POPULAR ELECTRONICS, it supplies easily understood tube and transistor specs—plus circuit diagrams em-



# What does it take to feel like a man?

It takes action to feel like a man. Takes pride, too, and good, skillful training. Join the modern Army's Combat Arms program and you'll have all three.

**Price?** In Combat Arms it makes no difference whether you select Infantry, Armor, or Artillery. You'll be proud of any one of them. And you'll end up proud of yourself, too.

Action? In today's modern Army it's go all the way. Every unit is smooth, fast, and flexible. And every day brings fresh, new challenges. It takes real men to cope with them. **Training?** In today's world nothing but skilled hands and minds will do. The whole Army is like a huge, well-oiled engine—with men and machines closely interlocked. It takes men to fit into this kind of picture. And the Army makes men like this—technically skilled, competent, confident.

If you qualify you can receive extensive training in other areas like: missiles, motor mechanics, electronics, engineering—or any of 150 other fields. Find out how to feel like a man in today's fast-changing world. See your local Army recruiter today!

# BECOME A RADIO TECHNICIAN | Bookshelf For ONLY \$26.95

CIRCUITS AT HOME with the New Progressive Radio "Edu-Kit"® ALL Guaranteed to Work!

#### A COMPLETE HOME RADIO COURSE

#### BUILD

- 12 RECEIVERS
- 3 TRANSMITTERS
- SIGNAL TRACER SIGNAL INJECTOR CODE OSCILLATOR
- SQ. WAVE GENERATOR
- No Knowledge of Radio Necessar No Additional Parts or Tools Needed
   Excellent Background for TV



\$2695

Reg. U.S. Pat. Off.

FREE Set of Tools, Pliers-Cutters, Tester, Soldering Iron, Alignment Tool, Wrench Set.

WHAT THE "EDU-KIT" OFFERS YOU

The "Edu-KIT" offers you an outstanding PRACTICAL HOME
RADIO COURSE as respectively the country of the country

PROGRESSIVE
TEACHING METHOD
The Progressive Raido "EstaKit" is the foremost educations at radio kit in the world, and is universally accepted as the sandard in the field of electronics training. The "Edu-Kit" and off, schools and clubby any remainer, and at your own rate, you construct more advanted theory and learn more advanced to send us their problems, whether related to any of the material covered in the "experiences in the field of electronics."

rivese circuits operate on your author experiences in the field regular AC or DC house current of electronics.

THE "EDU-KIT" IS COMPLETE

You will receive all parts and instructions necessary to build 20 different radio and electronic circuits, each guaranteed to operate. Our kits contain tunes, tube sockets, variable, electrolytic, mica, ceramic and paper dielectric condensers, resistors, tie strips, cults, increased with the condensers, resistors, tie strips, cults, increased with the controls of the control of the control

TROUBLE-SHOOTING LESSONS
You will learn to troubleshout and service radios, us,
the professional Signal Tracer,
the unique Signal Injector, and
the dynamic Radio and Electronic
the unique Professional Signal Proservice will help you with any
technical problems.

technical problems.

FREE EXTRAS

Set of Tools © Radio Book © Radio and Electronics Tester © Electric Soldering Iron © Pilers-Cutters © Alignment Tool © Tester instruction Book © Mi-Fi Book © TV Book © Quiz Book © Membersisii in Radio-TV Club: Consultation Service © FCC Amateur License Training © Printed Circuitry © Certificate of Merit © Valuable Discount Card © Wrench Set

OBDER FROM AR BEGING FROM

	RESISTOR AND			
--	--------------	--	--	--

ĺ		Ser	du du id	· K	it	1	FI	P C RI	. (	D.	p. D	a i	d di	i	W	n li	P	s ia in	y	) ()	11 52 70	ul 26 1a	1	9: 9:	aı S	p	n ii de	15	Cr	Pit	) \$	ta	\$ 2 ag R	2 €	1	9 :	5 . Ju	-0	Ç i	ŧ.	
ĺ	Na	me								,															,																 
	Ad																																								

PROGRESSIVE "EDU-KITS" INC.

1186 Broadway Dept. 604D Hewlett, N. Y.

(Continued from page 22)

ploying the tube or transistor, with typical parts values. The presentation is very colorful. In the tube section, orange pages are diodes, green pages are triodes, yellow are tetrodes, purple are cathode-ray tubes, etc. In the transistor section, green stands for audio-frequency types, red for power output transistors, and the frequency converters are gray. American units are also included.

Available in U.S.A. from Continental Dynamics, P.O. Box 3125, Beaumont, Texas. 504 pages, 4\%" x 8\\2". Plastic cover, \$3.75.

#### HOW TO DETECT AND MEASURE RADIATION

by Harold S. Renne

The "staffers" at POPULAR ELECTRONICS have a fond spot for Harold Renne, since it wasn't too many years ago that he spent a short term as our Technical Editor. Since then, Harold has gone on to bigger and better things, including this up-to-the-minute book on nuclear radiation. The seven chapters are packed with photos, wiring diagrams, and all sorts of valuable information on counters, dosimeters, solid-state detectors, etc. Space age applications, radiation effects, and nuclear standards are covered in a succinct writing style so that they may be appreciated by the non-nuclear technician. One chapter, on homemade counters, includes complete building instructions.

Published by Howard W. Sams & Co., 4300 West 62nd St., Indianapolis 6, Ind. 160 pages. Soft cover, \$3.95.

# Capsule Reviews

ELECTRONIC CONSTRUCTION PRACTICES by Robert Lewis. Dealing mostly with metalworking, finishing, shielding, and component assembly, this is a very practical book for the newcomer who wants to build his own. The tightly written text and superb photos make it a good workbench library addition. Published by Radio Publications, Inc., Wilton, Conn. 136 pages. Soft cover. \$2.95. . . . . 11,000 TUBE SUBSTITUTES by H. G. Cisin. Here's a handy item for your tube caddy -the book title tells the story. Receiving tubes, TV picture tubes, and even crystal diodes and transistors are itemized. Published by Harry G. Cisin, Amagansett, L.I., N.Y. 72 pages, Soft cover, \$1.25.

# the challenging field of communications

GETTING LICENSE REQUIREMENTS GETTING A LICENSE SWL EQUIPMENT IDENTIFYING RADIO SIGNALS FREQUENCIES & TIME ZONE TABLES CB IN CIVIL DEFENSE

QSL BUREAUS AROUND THE WORLD THE SWITCH FROM CB TO HAM RADIO

LICENSE QUALIFICATIONS REQUIRED EQUIPMENT SER

FCC TESTS

completely covered in this unique, new publication

# 1963 COMMUNICATIONS HANDBOOK

- 164 pages of comprehensive information
- 4 big sections covering each of the main branches of communications
- illustrative graphs, charts and tables

The 1963 COMMUNICATIONS HANDBOOK is now on sale at your favorite newsstand or electronics parts stores. Or get your copy by using this handy coupon. Just PRINT your name and address clearly and enclose \$1.00, the cost of the HAND-BOOK, plus 15¢ to cover mailing and handling charges (Canada and foreign countries, \$1.25 plus 25¢ postage).



Ziff-Davis Publishing Company Dept. CH3 One Park Avenue New York 16, New York	PE53
NAME(print please)	_
ADDRESS	
CITYZONESTATE_	

May, 1963



8¼" x 3¼" • 18 transistors, 3 instant-heat tubes • Battery drain only .225 amps. on receive standby • Instant warm-up • 6 crystal controlled channels • 100% modulation, 5 watts input • Sensitivity



less than 1 µv for 10 db. S+N/N

Accessories for maximum versatility

AC Pedestal Power Supply Portable Battery Pak Tone-Coded Squelch



\$199.95 optional extra

For complete literature write to



5th and Kostner Aves., Chicago 24, Illinois Dept. 4-E





# CONVERSION: HEAVY-DUTY STAPLES TO PUSH-IN FASTENERS

The little push-in fasteners that are used to hold the backs on small table radios get

lost quite easily, presenting a replacement problem. Keep a few heavy-duty staples around—the kind used on large cartons—and you can make quick, inexpensive replace-

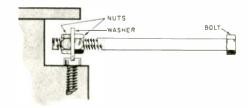


ment fasteners. Just bend the staples so that they look like the ones shown in the lower portion of the photo, and they'll fit right into place.

—Homer L. Davidson

# EMERGENCY OFF-SET SCREW DRIVER

If you don't have an off-set screw driver, you can put one together in about a minute. All you need is a bolt or machine screw, a washer and two small nuts to fit the screw. Sandwich the washer between the two nuts.




a suitable distance from the tip of the bolt or screw, and you'll have your off-set screw driver.

—John A. Comstock

# ALLIGATOR CLIPS ON SHIELDED CABLE

Test leads and other shielded-cable leads terminating in alligator clips can be a bother: the shielded wire frays, breaks, or shorts something out. If this is your problem, cut the shielding as if you were attaching a coaxial connector—leave about 'i" of shielding exposed and fold it back over the



# let the drums roll out

(Audiotape will capture every beat)

Audiotape is discreet. Whether your taste in music runs to drum solos or ocarina improvisations, Audiotape will keep your secret. And it will keep faith with the drum, too... or with an octet or an obce. Whatever you record, Audiotape faithfully captures the highs and the lows and everything in between and reproduces them as naturally as life. Only Audiotape gives you such clarity and range, such freedom from distortion and background noise... such consistent quality reel after reel.

So whether the drums roll out or the trombones twitter or the glockenspiels roar, Audiotape will

capture every note every time. And whether you record on Audiotape for all the world to hear, or enjoy it behind locked doors, you are using the finest (and most trustworthy) tape ever made. There are 8 types, one exactly right for your next recording.



A U D I O D E V I C E S , I N C .

444 Madison Avenue, New York 22. New York
Offices in Los Angeles • Chicago • Washington, D. C.

# LATEST SAMS BOOKS FOR EVERYONE IN ELECTRONICS



#### THIS HANDY ORDER FORM

	Tube Substitution Handbook, 6th Ed. Includes over 1000 new substitutions; lists over 8,800 direct substitu-
	tions. Includes substitutions for receiving, picture tube, subminiature, industrial, and communications types. Order TUB-6, only
	Amateur Radio Station Manual. An all-new log book for Amateurs! 10 Sections with indexed dividers; generous log space permits entries for over 1000 transmissions; space for frequently worked stations, special
	schedules, and records. Order ASM-1, only\$3.95  Practical TV Tuner Repairs. Clearly explains how to solve baffling front-end troubles and how to minimize tuner servicing problems. Practical trouble-
	shooting help. Order TUN-1, only
	electronics, an understanding of components is vital. This clearly written book explains construction, principles of operation and circuit applications of all major components. Order UEC-1, only \$2.95
,	Computer Circuit Projects You Can Build. Starting with a simple flip-flop circuit, this book details the construction of 13 hasic analog and digital computer-circuit projects. You not only learn computer circuitry but build useful devices as well. Order BOC-1, only \$2.95
ı	

- NEW! ENCYCLOPEDIA OF SPACE SCIENCE in 4 beautiful volumes! A complete explanation of the marvelous world of space and space travel, the whole story of the atom, of electronics today (including computers and automation), and the newest developments in science. Hundreds of illustrations, many in full color. Over 1000 pages; 4 big volumes in
- Electronics Data Handbook, Vital interest technical information on receiver circuits, components, tests and measurements, filter design, specialized circuits, etc.
- International Code Training System, CTG-1 \$8,95
  How to Read Schemmatic Diagrams, RSD-1 1.90
  Handbook of Electronic Tables & Formulas, HTF-2 3.95
  Modern Dictionary of Electronics, DIC-1 6.95
  ABC's of Short-Wave Listening, SWL-1 1.95
  TV Servicing Guide, SGS-1 2.90
  Radio Receiver Servicing, RS-2 2.95
  Transistor Substitution Handbook, SSH-4 1.50



Name

FREE! Ask for the Sams Booklist, describing over 200 important books.

FREE! Index to Photofact, world's finest circuit data on 53,000 TV & radio models.

HOWARD W. SAMS & CO., INC.

Order from any Electronic Parts Distributor or mail to Howard W. Sams & Co., Inc., Dept. E-93 4300 W. 62nd St., Indianapolis 6, Ind.

enclosed. Send books checked above. \$.

☐ Send FREE Booklist. ☐ Send Photofact Index.

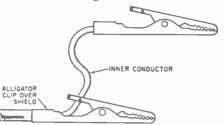
Address State Zone ..

IN CANADA: A. C. Simmonds & Sons, Etd., Toronto 7

# Tips

(Continued from page 26)

outer insulation of the cable. Open up the tabs at the back of an alligator clip, place them around the shield and crimp them closed. To insure good contact, solder can



be applied where the two tabs meet. Attach the clip to the center conductor as you normally would. -Joel Fentin

#### TRACING PAPER KEEPS WORK CLEAN

To keep track of how far you've gone on a construction project, it's a good idea to mark the schematic in some manner. However, this makes for a very messy schematic when the job's finally done. Instead, you can simply place a sheet of tracing paper over the schematic and trace each wire and component as you connect it. When the project is finished, a quick comparison of the traced schematic with the original one will show any omissions, and the original schematic will still be clean and readable.

-J. A. Singer

#### ONE TO NINE VOLTS FOR TRANSISTOR CIRCUITS

Here's a quick, easy, and inexpensive way to have a variety of voltages available for transistor circuits. Just use two "C" batteries like those shown in the photo-their



screw-type terminals eliminate the need for battery holders or soldering. The batteries (Burgess 5360 or equivalent) measure about  $2^{13}'_{32}$ " x 27/32'' x  $2^{21}/32''$  and are readily available-at a cost of about 88 cents each-from most electronic supply houses. There are

three voltages per battery-1.5, 3, and 4.5 volts-and with two batteries, additional voltages of 6, 7.5, and 9 volts are possible.

-Robert E. Kelland



# OTHER OUTSTANDING RCA KIT VALUES



RCA VCLTOHMYST® KIT WV-77E(K) Only 529.95\*

Famous VoitOhmyst® quality and performance ut a low price! Special test features include: ast a low piecer Special test reatures include: beparate 15-volt rms and 4-volt peak-to-peak scales for accurate low AC measurements, Measures AC and DC voltages to 1500 volta, pesistances from 0.2 ohm to 1,000 megohms. Complete with ultra-slim probes, long flexible leads, special holder on handle to store leads.

RCA WV-77E available factory-wired and calibrated: \$43.95\*



RCA WV-38A(K) VOLT-OHM-MILLIAMMETER KIT Only \$29.95\*

The V-O-M with the extras! - 0.25-volt and 1.0-volt DC ranges - Big easy-to-read 51/4" meter - Non-breakable sealed plastic case-no glass to crack or shatter - Jacks located w switches to keep leads out of the way -Spring clips on handle to hold leads . Attractive, scuff resistant, rugged carrying case, only \$4.95° extra.

RCA WV-38A available factory-wired and calibrated: \$43.95°



RCA SUPER-PORTABLE **OSCILLOSCOPE** KIT WO-33A(K) Only \$79.95\*

Now In kit form. A 'scope you can carry anywhere! Rugged and compact, yet weighs only 14 pounds. Just right for in-the-home and shop troubleshooting and servicing of black-andwhite and color TV, radio, hi-fi components, tape recorders, etc. Ample gain and bandwidth leah the troublest light. Scaled could width for the toughest jobs. Scaled graph screen and internal calibrating voltage source for direct reading of peak-to-peak voltage. RCA WO-33A available factory-wired and calibrated: \$129.95\*

Call your Authorized RCA Test Equipment Distributor



RCA ELECTRON TUBE DIVISION, HARRISON, N. J.

The Most Trusted Name in Electronics

\*User Price (Optional)



# OBE SIGNAL OPTIM

7 pieces of test equipment in one compact, portable, handsome 2 pound case, 1. A watt meter 2. Modulation Monitor 3. Flield Strength Meter 4. Antenna Output Meter 5. Checks and Tests Crystals 6. Measures Standing Wave Ratio 7. Measures Base or Mobile Antenna Efficiency. See it at your distributors now there's nothing like it.

No. 65-518 7 in 1 CB Tester

CITIZENS BAND Send me free tester specification sheet SPECIAL C-B BOOK — Over 100 pages on how to use and get the most out af C-B. Regular \$2.00 value now only \$1.00 (Send cash or maney order.) Name Address\_

State City GC ELECTRONICS CO. DIVISION OF TEXTRON ELECTRIC DIVISION OF TEXTRON ELECTRONICS INC



Bargain! 3" Astronomical Telescope See the stars, moon, phases of Venus, planets close up! 60 to 180 power—tamous Mt. Palomet Reflecting type. Unusual Buy! Equipped with Equatorial mount; finder telescope; hardwood triped. Included FREE: "STAR CHART"; 272-page "HANDBOOK OF HEAVENS"; "HOW TO UNE YOUR TELESCOPE" back. \$29.95 pstpd. Stock No. 85.050-AV

NEW! THERMO-PILE KIT! Converts Heat Into Electricity



Solar cell set harnesses



Power of the Sun

Convert smilight into electricity to power small motors, amplifiers, make light meters, densitoring motors, amplifiers, make light meters, densitoring drive cars, power boots, Low price set includes SLIG ON SOLAR CELL and SUN BUTFIEV (POSOLAR PHOTO ELL (tower power) and 112-page Handbook of Projects, demonstrations, experiments to turn lights on in the evening, open doors count traffe, etc., etc. Stock No. 60.291-AV

OROER BY STOCK NO.—SEND CHECK OF M.O.—Money-Back Guarantee COMUND SCIENTIFIC CO. BARRINGTON, NEW JERSEY

#### MAIL COUPON for FREE CATALOG New! 1000's of Bargains-164 Pages

EDMUND SCIENTIFIC CO., Barrington, N. J. Please rush Free Giant Catalog-AV.

City ..... State..





The following satellites, launched by the United States, were reported to have beacon and telemetry transmissions as of March 13, 1963. The satellites are listed by their code names, according to frequency; because some transmit on more than one frequency, they appear more than once.

Transit IVA	.107.970 mc. .107.997 mc.
Vanguard I*	.108.024 mc. .108.030 mc.
Telstar Explorer XV Relay I Transit IVA Explorer XVI	.136.101 mc. .136.140 mc. .136.200 mc.
TIROS IV TIROS V and TIROS VI Ariel Explorer XIV	.136.230 mc. 136.235 mc. .136.408 mc.
Injun SR-3 Alouette Relay I	136.500 mc. .136.590 mc.
Traac* OSO I Transit IVB	136.744 mc. 136.800 mc.
Explorer XVI TIROS IV TIROS V and TIROS VI Alouette	136.858 mc. .136.920 mc. .136.922 mc.
Transit IVA Transit VA Transit IIA	150.000 mc. 150.000 mc. 161.990 mc.
Transit IIA Midas IV Midas IV Transit VA	228.200 mc. 232.400 mc.

\*Signal may be very weak

There are several more satellites in orbit which may be transmitting. However, these are so-called "secret" satellites launched by the U.S. Air Force.

If you're interested in eavesdropping on satellites, and missed our June 1962 article on the NASA-136 converter, we recommend that you look it up. Easy to construct, this sensitive converter can intercept the satellites operating in the 136-137 mc. band.



# Why We Make the Model 211 Available Now

Although there are many stereo test records on the market today, most critical checks on existing test records have to be made with expensive test equipment.

Realizing this, HiFi/STEREO REVIEW decided to produce a record that allows you to check your stereo rig, accurately and completely, just by listening! A record that would be precise enough for technicians to use in the laboratory—and versatile enough for you to use in your time.

The result: the HiFi/STEREO REVIEW Model 211 Stereo Test Record!

# Stereo Checks That Can Be Made With the Model 211

- Frequency response a direct check of eighteen sections of the frequency spectrum, from 20 to 20,000 cps.
- Pickup tracking the most sensitive tests ever available to the amateur for checking cartridge, stylus, and tone arm.
- Hum and rumble foolproof tests that help you evaluate the actual audible levels of rumble and hum in your system.
- If lutter—a test to check whether your turntable's flutter is low, moderate, or high.
- Channel balance two white-noise signals that allow you to match your system's stereo channels for level and tonal characteristics.
- Separation—an ingenious means of checking the stereo separation at seven different parts of the musical spectrum—from mid-bass to high treble.

ALSO: V

Stereo Spread
Speaker Phasing
Channel Identification

# PLUS SUPER FIDELITY MUSIC!

The non-test side of this record consists of music recorded directly on the master disc, without going through the usual tape process. It's a superb demonstration of flawless recording technique. A demonstration that will amaze and entertain you and your friends.

# TRY THIS STEREO TEST RECORD!! Special to our readers for only...\$3.98

Featuring Tests Never Before Available To The Hobbyist

UNIQUE FEATURES OF HIFI/STEREO REVIEW'S MODEL 211 STEREO TEST RECORD

- Warble tones to minimize the distorting effects of room acoustics when making frequency-response checks.
- White-noise signals to allow the stereo channels to be matched in level and in tonal characteristics.
- Four specially designed tests to check distortion in stereo cartridges.
- Open-air recording of moving snare drums to minimize reverberation when checking stereo spread.

# All Tests Can Be Made By Ear

HIFI/STEREO REVIEW'S Model 211 Stereo Test Record will give you immediate answers to all of the questions you have about your stereo system. It's the most complete test record of its kind—contains the widest range of check-points ever included on one test disc! And you need no expensive test equipment. All checks can be made by ear!

Note to professionals: The Model 211 can be used as a highly efficient design and measurement tool Recorded levels, frequencies, etc. have been controlled to very close tolerances—affording accurate numerical evaluation when used with test instruments.

# DON'T MISS OUT-ORDER NDW AND SAVE \$1

The Model 211 Stereo Test Record is a full 12" disc, made from the finest virgin viryl. For a limited time only, it is being sold by Popular Electronics for \$3.98. Starting July 1, 1963 we will sell this record for \$4.98. Order now and save \$1. Make sure you don't miss out on this special offer. Fill in and mail the coupon, together with your check (\$3.98 per record) today!

#### FILL IN AND MAIL TODAY!

Stereo Test Record Popular Electronics—I One Park Ave., New Yo	•
(or money order) for \$	test records at \$3.98 each. My check is enclosed. I understand that and that each record is fully guaranteed.
Name	
	(Please Print)
Address	
City	ZoneState
	o charges or C O.D. orders! \$3.98 expires on Tune 30, 1963) PE 53



SINCE the first appearance of this column in the March issue, hundreds of readers have called upon OPERATION "ASSIST" to help locate schematics and technical information on old or unusual electronic gear.

Here's how it works: Check over the requests for assistance which appear below. If you can help, please write directly to the reader needing information. If, on the other hand, you are the owner of an old or uncommon piece of equipment and you need technical data, jot down your name and address on a postcard along with the name, model number, and other information pertaining to the unit in question, and send the card to:

OPERATION "ASSIST"
POPULAR ELECTRONICS
One Park Avenue
New York 16, N.Y.

Due to the large number of requests for information received, the Editors of POP-'tronics reserve the right to select those which are unusual in nature and for which other sources are not readily available. Help someone today—next time you may be on the receiving end!

#### SCHEMATIC DIAGRAMS

"Midwest" (Model 216, #2162067) radio receiver built in 1947 or 1948. (Alc Wilbur W. Martin, Jr., Box 3146, Altus AFB, Okla.)

McMurdo Silver (Orpheon Model) made in Chicago about 1939. (Edgar J. Reynolds, 207-32 27th Ave., Bayside 60, N.Y.)

King-Hinner's Radio Co. (King Quality Products, Buffalo, N.Y.) "Neutrodyne" radio receiver of 1925 vintage (Model 25, #A.5703). Also need five UV201A tubes for unit. (Larry R. Splitter, Geneseo, Kan.)

Radio-Marine Corp. of America TRC transmitter made for the Navy early in W.W. II. (Warrenton High School Radio Club, K7BMM, c/o Richard B. Knotts, Warrenton, Ore.)

"Radiola III" radio receiver made in 1918 by Westinghouse. (Leslie Bueckert, Box 134, Clyde, Alberta, Canada) "Neutrowound" (Superpower Model), 1927 vintage, made by Neutrowound Radio Mfg. Co., Homewood, Ill., under license from the U. S. Navy Dept. (Leonard L. Eggleston, 230 S. Walnut St., Orrville, Ohio)

Zenith (Model 5S29) five-tube AM-s.w. receiver of about 1934 vintage. (Bob Zulinski, WPE8FAV, 1936 Wiltshire Rd., Berkley, Mich.)

Hickok Elect. Inst. Co. (Model RFO-5) oscillograph. (William Davis, 3 Carpenter Ave., Tuckahoe 7, N,Y.)

Montgomery Ward (Model 35JDR 8421) home entertainment amplifier. (James E. Dirden, 1515 D Picadilly St., Norfolk 13, Va.)

Europhon (Model ES 59) AM-FM-s.w. radio made in Italy. (Tony Donentino, 123 West Bergy St., Wadsworth, Ohio)

Philco (Model 42-1008, Code 122) AM-s.w. receiver with 78-rpm phonograph, 1941 vintage; Wireless Specialty Apparatus Co. (Boston) radio receiver. "range 300-8000 meters." (Model I.P. 501); also "Two Step Amplifier Type Triode B." (C. G. Otto, WAØAHM, 5039 Winona, St. Louis 9, Mo.)

Newcomb Audio Products Co. (Model 30) 30-watt p.a. amplifier made about 1946. (David Johnson, RR 1, Genesec, Kan.)

Murdock "Neutrodyne" 5-tube, battery-operated receiver, patented March 27, 1923. (Lloyd Gosa, WPE4FYP, R.F.D. 4, Americus, Ga.)

"RCE" communications receiver (U.S. Dept. of Commerce). (Dave Hershberger, 507 Parker Ave., Scottdale, Pa.)

Philco (Model 40-180) radio. (Gary J. Schlager, 54 Barbara Pl., Cheektowaga 25, N.Y.)

Sparton (Model 768) 3-band a.c. receiver. (Don McCormick, 504 Liberty Ave., Jersey City 7, N.J.)

Military multi-band receiver from a British W.W. II bomber, Type R 1155, Ref. No. 10D/98. (Tom Britton, 381 Elizabeth St., Oshawa, Ont., Canada)

RCA (Model MI-17429B) FM paging receiver. (Hartland B. Smith, 467 Park Ave., Birmingham, Mich.)

Bendix (Model 1521 Super) AM-FM receiver of about 1945 vintage. (A. Birch, 18000 Main St., Cleveland 30, Ohio)

Truetone (Model 28UAW) radio. (James Hatton, 2981 Ridgeway, Overland 14, Mo.)

Military volt-ohm meter made by Westinghouse (Type RX-37; F.S.-6 M.A.; Style DY-85390-1). (Frank J. Janoch, Rt. 1, 119 Oak, Kemah, Texas)

(Continued on page 34)









# JOHNSON

Complete descriptive literature is available on all Johnson communications equipment. Write for your free copies today—see your authorized Johnson distributor for equipment demonstrations!

For the very <u>finest in</u>
Amateur, Industrial, or Citizens Radio

# **COMMUNICATIONS**

-check your Johnson distributor first!

The industry's most complete line of amateur transmitters and accessories! "Viking"—first choice of amateurs the world over! Since the first Viking transmitter was built, amateurs everywhere have looked to the E.F. Johnson Company for leadership in transmitter design. Owning a "Viking" means more than just having the best transmitter...it means more than the DX record you build; it means that your station has arrived! For details on this popular line—see your distributor or write today for your free copy of our newest amateur catalog.

Priced within easy reach of any business—designed for use in the 25 to 50 mc. range! The "Messenger 202" and the "Personal Messenger" pack the power to punch your signal across the miles with the crisp authority that gets things done! Both units are type accepted for use in the Industrial, Public Safety, and Land Transportation Services—both provide everything you could need or want for the majority of industrial or business applications. Complete descriptive literature available from your distributor, or use the coupon below.

4 feature-packed "Messengers" and Selective Call System outperform 'em all! Compact, hand-held 100 milliwatt or 1 watt "Personal Messengers" are rugged and reliable—have 11 transistors, 4 diodes! Twice the sensitivity and 40% more range than similar units with conventional circuitry—more output than similar units with same rated inputs! The performance proved Viking "Messenger" and new "Messenger Two" are ideal for both base station and mobile use! High efficiency design makes full use of maximum legal power. Excellent receiver sensitivity and selectivity. Automatic "squelch" control—5 or 10 channel coverage—easy to install anywhere!

The Tone Alert 37 tone selective call system mutes speakers until one unit calls another—then automatically your stations receive audio note and indicator light flashes "On".

# E. F. JOHNSON COMPANY

2401 10th Ave. S.W. . Waseca, Minnesota

#### Please rush me the following literature:

- Amateur Catalog 962
- "Messenger 202" Brochure
- "Messenger" Citizens Rad o Brochure

NAME\_\_\_\_\_

CITY\_\_\_\_STATE\_\_\_\_

# **OPERATION "ASSIST"**

(Continued from page 32)

Zenith (Model 12-U-159) 1937 a.c. receiver. (John J. Mazur, 149 Kirby Ave., Lackawanna 18, N.Y.)

E. H. Scott 12-tube receiver with 3-tube power pack, all chrome-plated, Serial #K 307. (John Rebhan, 112 Summit Circle, Little Ferry, N.J.)

Crosley (Model 555) radio. (Harry Boyle, Jr., 212 S. 41st St., Louisville 12, Ky.)

Oak Ridge (Model 108) pocket power supply. (Jack Onusconage, 428 Main St., Wilburton 2, Pa.)

Triplett (Model 1183-SC) multimeter, W.W. II vintage. (Ken Wright, KBG3320/WPE2JAQ, 86 Beechwood Place, Staten Island, N.Y.)

Belmont Radio Corp. (Model 525) AM receiver. (Paul Montle, 170 Gray St., Arlington 74, Mass.)

Zenith (Model 6S222) AM-s.w. receiver. (Gene B. Randall, Jr., 116 N. Eddy, Fort Scott, Kan.)

Stromberg Carlson console radio, chassis P-24420X, "All Wave Selector" PC-24318. (Charles Mitchell, 2833 N.E. 12th Terrace, Pompano Beach, Fla.) Trans-Tel (Model T-2560FM) FM car tuner. (Charles Karayan, 717 Pleasant View, Glendale 2, Calif.)

Sun Craft Inc. (Model A-1) Cold-Quartz Ultra-Violet & Ozone Apparatus made in Chicago. (Charles A. Elberg, 6141 Medford Dr., Orlando, Fla.)

E. H. Scott Radio Labs., Inc. (Model SLR-F) communications receiver made during the 1940's. (R. Wong, 812 Forest Ave., Palo Alto, Calif.)

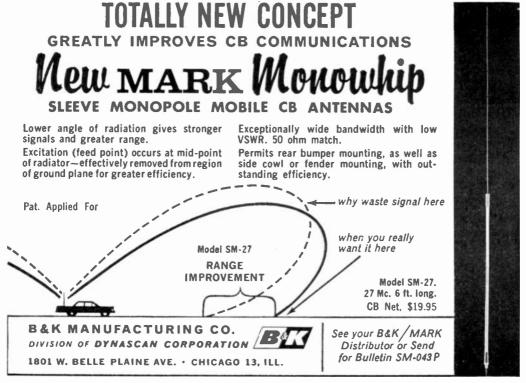
Transitronic (Model TEC S-15, #4788) transistorized stereo amplifier. (Augustin Leon, 5308 Centennial Hall, Univ. of Minnesota, Minneapolis 14, Minn.)


## TECHNICAL DATA

Telefunken (Model 664WK) made in Germany about 1938; tubes are AZI, ACH1, AL4, ABC1, AF3. Modifications and U.S. tube substitutions. (Fred Bradford III, 1673 Delaware Ave., St. Paul 18, Minn.)

Hickok (Model 195B) oscilloscope; Supreme (Model 580) signal generator; instruction manuals. (M.O. Jeck, 10940 Dickens, Westchester, Ill.)

(Continued on page 36)











Monocall Encoder \$39.95 Monocall Encoder Decoder \$79.95





# METROTEK has them all!

Power-packed citizens band equipment for every purse and purpose:

- 1, DeVille the ultimate 23 or 12 crystal controlled transceiver only ONE crystal controls BOTH transmit and receive on each channel 100% modulation truck mount and remote head available.
- 2. Starfire most performance per dollar in Metrotek line power packed 5 watt input 5 crystal controlled transmit and receive superhetrodyne tunable receiver.
- 3. Metrostar a double conversion unit built in mobile power supply S meter funable receiver 8 position crystal controlled transmit and receive.
- Space Station superb modern styling in walnut cabinet for 110 volt instalation, Desk mike - S-meter - 5 transmit - 5 receive - plus tunable.
- 5. Monocall your individual selective squich system no personal channel monitoring dependable unique dual tone operation can be adapted to your present unit. Patent pending.
- 6. Metrotek 66 new six meter transceiver highly sensitive double conversion 25 watt unit input minimum 13 watt output with built in mobile power supply crystal controlled or tunable functions.

### METROTEK ELECTRONICS.

205 W. Cabarrus St. Raleigh, N. C.

INC.



NAME			
ADDRESS			
CITY	STATE		

I would like more information on

# Your Copies of POPULAR ELECTRONICS



### KEEP THEM NEAT . . . CLEAN . . . READY FOR INSTANT REFERENCE!

Now you can keep a year's copies of POPULAR ELECTRONICS in a richlooking leatherette file that makes it easy to locate any issue for ready reference. Specially designed for POPULAR ELECTRONICS, this handy file—with its distinctive, washable Kivar cover and 16-carat gold leaf lettering-not only looks good but keeps every issue neat, clean and orderly. So don't risk tearing and soiling your copies of POPULAR ELECTRONICS — always a ready source of valuable information. Order several of these POPULAR ELEC-TRONICS volume files today. They are \$2.50 each, postpaid—3 for \$7.00, or 6 for \$13.00. Satisfaction guaranteed or your money back. Order direct from:

### JESSE JONES BOX CORP. Dept. PE

(Established 1843)

Box 5120

Philadelphia 41, Pa.

### **OPERATION "ASSIST"**

(Continued from page 34)

Pilot (Model TV-127) 12½" TV set with FM radio. (Douglas Leek, 196 Bellmore Rd., East Meadow, N.Y.)

Peirce (Model 55B) wire recorder. (Michael J. Intlekofer, 3249 27th Avc., W., Seattle 99, Wash.)

Bendix (Model 160) oscilloscope made in Baltimore, Md. (Curt Schild, KØYMN, 3421-A Osage, St. Louis 18, Mo.)

"Philharmonic" (Model 400) AM-FM console with phonograph. (Jack Happel, R.F.D. 1, Plymouth, Ill.)

Daco (Model 606-P5, #N1595) tube tester made by Dayton Acme Co., Cincinnati, Ohio, about 1948. Ideas on bringing unit up to date. (Jim Sterken, R2, Zeeland, Mich.)

"R.S.C." radio receiver, Pat. 1916-1923, Toronto, Canada; contains three W.D. 12 Westinghouse tubes. (W. Barton, Box 24, Warren, Ontario, Canada)

Philco (Model 38-116) pre-war receiver. (James Laws, 7001 Rutledge Pk., Knoxville 14, Tenn.)

VM-Columbia (Model 575, #5757, No. 1404F, #7011) tape recorder; has VM deck, Columbia amplifier. (Steven Zeigler, WPE3ARC, 1415 Beaver Rd., Sewickley, Pa.)

Military (TS-34A/AP; NO as-4585; 1468 CW) oscilloscope used by U.S. Navy; any data or name of manufacturer. (S. Huisman, Wollebrandtstraat 22, Alkmaar, Holland)

RCA (Model 6-XD-5A) receiver. (Bo Yeargan, WPE4DVU, 120 Westmore Rd., Rome, Ga.)

Wurlitzer amplifiers, Model 550, #5506603, 1935 vintage; Model 501, #771588, 1942 vintage; Model 503, #2058616, 1945 vintage. (William A. Smyth, Jr., 18 Gilmore Dr., Gulf Breeze, Fla.)

Affiliated TV Labs, Inc. 40-socket tube tester made in Jamaica, N.Y., need tube chart and data; Superior Instruments Co. cross-bar generator. (Kenneth Miller, 10027 Calvin St., Pittsburgh 35, Pa.)

### **PARTS**

Hallicrafters (Model S22R) receiver; need main dial and bandspread dial. (John Austin, 6356 Sundown Dr., Jacksonville 10, Fla.)

Raytheon (Model 21-C-T-1) color TV; require flyback transformer, Raytheon #12526091-274235, new, used, or rewound. (Abe Weissman, 1755 Rainbow Park, Columbus 6, Ohio)



# The <u>first</u> name in precision high-fidelity playback equipment!

First in quality! First in value!

### **STEREOTABLES**

with Hysteresis-Synchronous Motor for perfect rotational accuracy even when there are current fluctuations.



R-320A—Rondine 2—Combines the superiority of the single-play turntable with Rek-O-Kut's remarkable new tonearm. Auto-Poise\*...gives you the world's only true turntable with fully automatic operation. Minus 57db rumble...even at full amplification.

R-320A with AP-320 Automatic
Tonearm (illustrated) ...\$169.95
R-320 with S-320 Tonearm ... 129.95
R Stereotable only ........ 79.95
R Base (oiled walnut finish) 14.95







B-16H—3-speed professional 16" stereotable. Self-lubricating, custom-built hysteresis-synchronous motor. At 33½ & 45 rpm, reaches full operating speed in ¼ turn. Permanently affixed Strobe Disc permits instantaneous checking of all speeds. \$275.00

#### EASY-TO-ASSEMBLE

### STEREOTABLE KITS

You save the cost of factory-assembly, get the same quality Rek-O-Kut features throughout. Same hysteresis-synchronous motor and Rekothane belt drive system.

K-34II—33 and 45 rpm stereotable in kit form. Similar to Model N34II \$69.95 K-33II—Single-play stereotable in kit form. \$59.95

### S-320 Tonearm

with exclusive omni-balance\*

- Acoustically isolated counterweight for static balance
- Micropoise for micro-adjustment of cartridge tracking pressure
- Omni-Balance for optimum bearing loads and lateral balance

Only with the S-320 tonearm can you adjust to perfect balance with any cartridge. The result is equalized output from both walls of the stereophonic groove, total elimination of "skating," reduction of distortion to an absolute minimum . . . increased life for records and stylus. \$34.95

### Build your own speaker system

with these REK-O-KUT High-efficiency, Patented PARAFLEX\* Component Speakers



A-80D 8" EXTENDED RANGE SPEAKER

Ideal for small enclosures and will deliver a surprising a-

mount of clean bass in cabinets of the bookshelf type. Specs:

Frequency response: 45-13,000 cps. Power handling: 20 watts maximum. Impedance: 8 ohms. . . . \$29.95



A12-DX 12"CO-AXIAL SPEAKER Designed for the highest quality reproduction, this

co-axial is a woofer-tweeter combination which also incorporates a mid-range diffuser for "impact" presence. Specs: Frequency response: 35-18,000 cps. Power handling: 25 watts of program, Impedance: 8 ohms. \$49.95



#### A 150 - X 15" 3-WAY SPEAKER

One of the finest "big" three-way speakers on the market. Capable of undistorted reproduction, this speaker is a must for the audiophile who prefers to build his own systems. Specs.

Frequency response: 20.18,000 cps. Power handling: 35 watts integrated program.

Impedance: 8 ohms. .... \$109.95 Model A150-SV (same as above with volume control) ...... \$119.95

"Construction Plans for Speaker Enclosures." Informative, valuable yet available without charge. Use coupon below.

- thout charge, osc coupon below,
REK-O-KUT Dept. PE-5 38-19 108th St., Corona 68, N. Y. Send information on the following:
Rek-O-Kut Stereotables/ Tonearms S-320 Tonearm Component Speakers/ Speaker Systems Rek-O-Kut professional recording and playback equipment Copy of "Construction Plans for Speaker Enclosures." Name of nearest dealer
Name
Address
CityZoneState

Pat. Pending

### your choice of 2 GREAT FICOS RANSMITT



designed

to the highest Ham standards



Kit \$89.95 Wired \$129.95 \*U.S. Pat. "Top quality"-ELECTRONIC KITS GUIDE

Ideal for veteran or novice. "Clean" 90W CW, 65W AMphone with EXT plate modulation, 80 through 10 meters.

60-WATT CW TRANSMITTER #723 Kit \$59.95 Wired \$89.95

"Compact; well-planned layout. Clean-sounding, absolutely hum-free carrier; stable." — ELECTRONICS WORLD.

Perfect for novice or advanced ham needing low-power standby rig. 'Clean' 50W CW, 50W AM-phone with EXT plate modulation. 80 through 10 meters.



#### TRANSISTOR CODE PRACTICE OSCILLATOR #706

Complete with battery Select variable tone, flashing light, or both together. Phone jack for private use. Efficient speaker: clean loud signals. Kit \$8.95 Wired \$12,95

### New!

crystal stability

VARIABLE FREQUENCY OSCILLATOR (SELF-POWERED) #722 Approaches

> 80 through 10 meters. Kit \$44.95 Wired \$59.95



CITIZENS BAND TRANSCEIVERS 50 770 Series 2

Superhet: prealigned xmitter osc; match antennas by variable "pi" network. Single & multi-channel models.

From Kit \$79.95 Wired \$109.95



HIGH-LEVEL UNIVERSAL MODULATOR-DRIVER #730

Kit \$59.95 Wired \$89.95

Delivers 50W undistorted audio for phone operation. Can plate-modu-late transmitters having RF inputs to 100W. Unique over-modulation indicator. Cover E-5 \$4.50



GRID DIP METER #710

Kit \$29.95 Wired \$49.95 Includes complete set of coils for full band coverage. Continuous coverage 400 kc to 250 mc. 500 ua meter.



PEAK-TD-PEAK VTVM #232 =

& exclusive UNI-PROBER Kit \$29.95 Wired \$49.95

VACUUM TUBE VOLTMETER #221 Kit \$25.95 Wired \$39.95



DC-5MC LAB & TV 5" OSCILLOSCOPE #460 Kit \$79.95 Wired \$129.50

5" GENERAL PURPOSE SCOPE #427 KI1 \$69.95 Wired \$109.95



CONDUCTANCE TURE & TRANSISTOR TESTER #666 Wired \$109.95

DYNAMIC

Kit \$69.95 TUBE TESTER #625 Kit \$34.95 Wired \$49.95



RF SIGNAL GENERATOR #324 (150kc-435mc) Kit \$28.95 Wired \$39.95

PE-5

TV-FM SWEEP GENERATOR & MARKER #368 Kit \$69.95 Wired \$119.95

ELECTRONIC INSTRUMENT CO., INC. 3300 NO. BLVD., L.I.C. 1, N. Y. Export Dept., Roburn Agencies, Inc. 431 Greenwich St., N. Y. 13, N. Y.


EICO, 3300 N. Blvd., L.I.C. 1	. N. Y	. /		
Send free Catalog & nam		/ Name		
neighborhood distributor.				
Send free "Short Course	for	Address		
Novice License." 🔲 Send	- 4	, Address		
36-page STEREO HI-FI GUII	)E: _"			
25c enclosed for postage		City	Zone	State
& handling.	1	A44 5%	in the West	




# HEARTLESS FRIENDS THE ROBOTS

By D. S. HALACY, JR.

HEN a clock manufacturer needed production line workers recently for a ticklish assembly job, he ordered them from a firm called U.S.I. Robodyne. The workers weighed a bit over 50 pounds, and the clockmaker didn't hire them-he bought them outright for about \$2500.00. Slavery involving midgets? No, these workers, each doing a man's or woman's job, are robots produced by the Robodyne Division of U. S. Industries, Inc., at Silver Springs, Md. These "TransfeRobot 200" mechanical midgets, while not the first automated devices to displace human workers, are unique in some respects. First, they are not custom made, but are standard "off-the-shelf" items available immediately. Second, they are not one-job workers, but can be programmed





to handle many production jobs within the scope of their electronic brains and mechanical fingers. Finally, they pay union dues!

Perhaps because they operate in a more dramatically human fashion than most automation equipment, Transfe-Robots are in the spotlight of attention being given by both management and labor to the technological and economic

problems created by progress. In addition to the clockwork assemblers already mentioned, there are many more such small robots building a variety of items—including typewriters and auto parts.

President John Snyder, Jr., of U.S. Industries, and Al Hayes, President of the International Association of Machinists, head a foundation which is working toward a smooth and painless-as-possible integration of automation into production work in this country. And that's where the dues come in. Each Transfe-Robot (via its employer) pays \$25 a year as soon as it goes to work. U.S.I.'s larger equipment pays more, ranging up to a maximum of \$1000 a year.

Critics, perhaps with human workers in mind, have described these machines as robot dolls—"you wind them up and they make money for the boss"—but both sides of the bargaining table realize that human workers must make money, too, or they can't buy the goods the robots produce.



PERFECT GENTLEMAN is hand-type automatic manipulator which lights cigarette for model Mary Locke, Device can also feed drill presses, assemble parts, run conveyors, do other kinds of routine chores.

MOBOT MIXER pours chemicals from one flask to another under command of operator at control console. A vehicle which can move by remote control, the "Mobot" has a delicate touch, handles dangerous jobs at a distance from the operator.


TransfeRobot has a big cousin called "Unimate." Built by Unimation, Inc., of Bethel, Conn., Unimate costs ten times the modest price of the smaller robot. It weighs considerably more—a ton and a half-and it can heft loads of 75 pounds and exert a squeeze of 300 pounds with its steel fingers. Its builders list a hundred jobs that Unimate can do, including loading operations, assembly work, painting, weiding, and similar tasks. It also has a brain, and can memorize 200 sequential movements after being "led by hand" through a new job just one time. Such a rapid learning capacity makes it sharper than the average worker, and Unimate is capable of round-the-clock operation without tiring. needs no coffee breaks, and is not distracted by pretty girls.

When Is a Robot a Robot? Since most of us have a rather vague knowledge of robots acquired by reading science fiction or watching the movies, it will be helpful to define just what is meant by

the word. Webster calls a robot a mechanically efficient worker devoid of sensibility. Robots have other names, including "mechanical men" and "automata," depending on who is doing the name-calling. The more sophisticated term goes well with automation.

Having defined the robot as a mechanical man of sorts, we realize that there are several narrower classifications possible within that general description. An automatic lathe, for example, is a machine capable of working by itself. So is a wrist watch. Less obvious, perhaps, is the time switch that turns on the furnace in the morning or the photocell system that turns on a light at dusk. Such devices rank fairly low on the robot scale.


The next step up the ladder is what some call a "proper" robot—a robot device which does not always function in exactly the same way. A more versatile fellow, the proper robot can cope with unpredictable changes in his environ-



STUDENT ROBOT is "Unimate," which has a brain and can memorize 200 separate steps after being led through them by hand; "teaching" process is shown.

MECHANICAL TURTLES created by Dr. W. Grey Walter have an apparent ability to speculate, circle curiously about a room using sight and touch organs. If they get "hungry," they seek a den equipped with an electrical outlet for recharging their storage batteries.






ment. If we add a thermostat to our furnace control, or a switch to the corner traffic light so that it changes when a car rolls over it, we have a proper robot. The robot pilot in ships and aircraft is a highly developed proper robot.

There is another type of robot, the

"true" robot, whose performance parallels that of an idealized human. The true robot is thus far fictional, but some scientists believe that the existence of man is proof enough that such a machine can be made. Less scientific minds jump to the romantic conclusion that this robot will even be man- or woman-shaped. Developments seem to bear out the former belief, at least, and we may one day be dealing with some very human-like robots; robots that are mobile, that listen and learn, think, show initiative, and act.

"Mobot," "RUM" and "Beetle." TransfeRobot and Unimate are still in the class of robots that simply do their jobs over and over. For factory work, of course, this is the best kind. A cousin of this simple plodding type is a robot that acts more flexibly; not with its own electronic brain but under the guidance of a human being. Impressive mechani-



cal men of this ilk include Hughes Aircraft's "Mobot" (for mobile robot).

An extension of the mind and hands of a human operator, such a robot works in high-radiation environments in nuclear plants, handles dangerous liquids, twists heavy iron bars, picks up eggs gently, and does even more ticklish tasks—such as fastening zippers for attractive young ladies, a chore that rattles some humans.


In 1960 Scripps Institution of Oceanography built "RUM" for the Navy—a Remote Underwater Manipulator which operated at depths of four miles. More recently. Shell Oil Company has used a Hughes Mobot in undersea oil explorations. And robot helicopters have been built, adding wings to the arms and legs of the mechanical man. But the majority of "mobots" developed so far are land-based. One of the newest, and surely the largest, is "Beetle." Constructed by General Electric for the Air

Force, this giant is used around missiles and was designed particularly for those fueled by nuclear devices.

Deep Into Space. The space age came on the heels of automation, and it is beginning to enlist the services of the robots. Plans to explore the moon include lunar "rovers" that will plod or roll or wiggle, depending on the type of surface they find on that satellite. NASA's "Surveyor" is typical of such space robots, and it will busily poke around and report its findings to earth.

Deep space probes have no tin can man sitting at the controls, of course, but they are robot-manned, nonetheless. These robots read instruments, scan the skies for stars and planets and radiation, and act accordingly.

An interesting idea is that of a human pilot operating a spaceship by remote control using television for his eyes. Already in existence are TV receivers



that fit the user like a helmet. The operator simply turns his head when he wants to look about, and the transmitter in the robot craft turns similarly. The sensation is described as being so realistic that the operator feels that he is in the distant craft. This idea of "telecoupling" a man and machine seems to have an important future.

Robots That Think. Fascinating as these "mobots" are, other robots are far more intriguing. Operating a machine at the end of a wire, or even by remote control, is no very breath-taking concept despite the technical problems. And the precocious TransfeRobot is just a highly advanced wind-up man. More provocative is the idea of control of robots by the robots themselves.

Such an idea is not new. When James Watt put the flyball governor on his steam engine, he gave us the feedback principle that is the basis for automatic control. Thermostat-operated furnaces and float-controlled valves are simple examples of machine self-control. More recently, we have seen electronic computers exercising judgment in processing bank records and other paper work. Here, for all its size and unlikely appearance, we have a "proper" robot and perhaps the beginnings of a "true" one.

For all the pooh-poohing of the electronic brain, there are such devices as "Perceptron" that truly perceive. This electronic robot sees with photoelectric cells, learns to recognize things, and commits them to memory. There is another machine called "Artron" (for artificial neuron) that learns by reward and punishment in a fashion analogous to hu-

man learning. Still another robot, called "Cybertron," solves "alogical" problems—those for which there is no formal answer and which require solution by trial and error. Prodded by a "goof button," Cybertron handles tasks as varied as the classification of radar signals, and the grading of produce.

"Madaline" and "Hand." Late in 1962, scientists at Stanford University demonstrated "Madaline I," an advanced electronic robot that sees, hears, and feels. "Madaline" stands for Magnetic Adaptive Linear Neuron, and the demonstration included such feminine tasks as balancing a "broom" and taking dictation from the boss. Madaline has a mind of her own, made up of "memistors"—electrochemical resistors similar in function to human neurons. The word "adaptive" is the key to Madaline's importance, for here is a robot not tied to a rigid program.

Many nervous watchers of developments have been happy with the fact that the robot brain and muscle have been kept safely separate, but the inevitable is beginning to happen. A young scientist at M.I.T. recently coupled an electronic computer with a mechanical hand-arm of the "mobot" type and created something he called simply "Hand."

Thus far Hand is still in its babyhood and playing with blocks. In action, it carefully searches the surface of a table for such items. When it finds them, it picks them up and stacks them. It feels its way around obstacles, and when it finds an empty box, it explores the inside like a youngster delving into a cookie jar. If the box is the right size, Hand will store the blocks inside.

While Hand is visually blind, there are many robots that are not. Optical readers abound, and now there are machines that hear quite well, too. The Japanese have invented a typewriter that they call the "Sonotype"; it's the lazy man's dream—you just talk into it! In the U. S. there are computers like "Shoebox," so-called because of its size; unlike a real shoebox, it accepts verbal questions and gives verbal answers. Robots, then, not only think and act, but see, hear, and talk.

Robot Baby-Sitters? Years back, robots were suggested as companions for chil-(Continued on page 100)

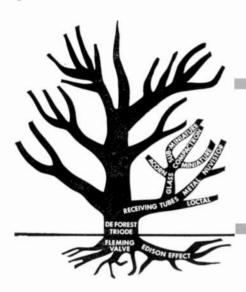


Today, there are easier ways of handling electrons. Yet, the vacuum tube was, is, and will remain one of the 20th century's greatest inventions . . .

HERE ARE SOME who say that the electron tube has been doomed by the transistor and its semiconductor "cousins," and that the tube, as the dinosaur, will become extinct. To these statements, the tube, if it could speak, might well reply in the words of the proverbial old man—I ain't dead yet. Actually, the tube is very much alive and kicking, with new types being introduced on an almost day-to-day basis, and handling more different kinds of jobs than ever before.

The tube "family tree" is a vigorous, strong, and healthy growing plant. Let's examine it closely, starting with the roots and exploring the many branches and twigs.

Birth of the Tube. The electron tube had its beginnings in distinguished company. Thomas Alva Edison, one of the greatest inventors of all time, was experimenting with his newly invented incandescent lamp bulbs one day when he discovered a curious phenomenon. When he installed a small metal plate in his lamp bulb near the glowing filament, and connected this plate through a sensitive galvanometer to the positive filament connection, he found that a small, but easily measured, current flow took place. Unable to explain the reason for this at the time, he nevertheless realized that it might be potentially significant, so he obtained a patent in



1883 on what came to be called the "Edison effect."

For many years, the Edison effect remained a classroom curiosity without any commercial value. Edison had, however, unknowingly invented the first true electron tube—the elementary two-electrode type we now call a diode.

In the meantime, scientists in other fields had started a chain of events which, eventually, would have a profound influence on the application of the barely understood Edison effect. In 1887, Heinrich Hertz had demonstrated that electromagnetic waves operate in accordance with the laws governing light and heat waves, and described the basic theory upon which modern radio communi-

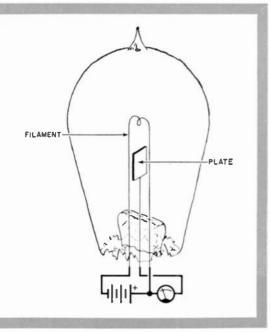
cation is based. Just after the turn of the century, J. A. Fleming, searching for an improved detector for electromagnetic waves, found that the Edison effect could be used advantageously. It was Fleming, then, who invented the first practical diode—the Fleming valve. The name "valve" stuck, incidentally, and, even today, electron tubes are called "valves" in most parts of the world outside of North America.

The next great step forward came when Lee DeForest added a grid-like wire structure between the filament and plate of the diode, patenting his new device, which he dubbed the Audion, in 1906. It was DeForest who gave the electrical valve (or electron tube, as you prefer) an entirely new capability—the ability to amplify as well as detect weak electrical signals. He invented the triode tube, and, in so doing, laid the basic

foundation for our great radio, television, and electronics industries.

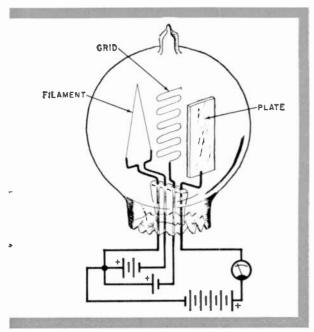
Three Basic Jobs. The electron tube's operation is relatively simple, once the idea of electron emission is accepted. Free electrons are liberated (or *emitted*) by the glowing hot filament. Since these elementary particles are negatively charged, they are attracted to the positively charged plate, moving across the intervening vacuum to it. This current flow is unilateral—that is, from filament to plate and not vice versa. It is this property which permitted the early Fleming valve to act as a detector. The filament, since it served as a source of electrons, came to be called the cathode. Later, this term was applied generally to any electron source in a tube (or other device), whether a filament or not.

When DeForest added his grid-like wire between the filament and plate of



It all started with Edison's observation that electric current flowed back to the battery in this experimental light bulb.

Over 20 years later, DeForest found he could control current flow by placing a grid-like structure between plate and filament.



the Fleming valve, he found that a small voltage applied to this structure could influence the plate current. Again, the operation is relatively simple. A negative voltage applied to the grid (as it came to be called, in deference to its original appearance) repelled the negative electrons and reduced plate current; a positive voltage applied to the grid attracted additional electrons and accelerated them towards the plate, increasing plate current. Since the grid, an open-like structure, intercepted few-if any-of the electrons moving towards the plate, its power requirements were very minute -but it could control a relatively large plate current. Thus, a small voltage applied to the grid was able to control plate current and hence amplify signals.

The ability to amplify made another feat possible. Once a device can be used to amplify, a small part of the amplified signal can be fed back to the unit's input (grid). The device then serves as its own source of signal, and this feedback can generate alternating currents—so, it becomes an oscillator.

With the addition of the grid, the electron tube became capable of performing the three basic jobs it has handled from the first decade of this century to the present day: detection, amplification, and oscillation.

The Tube's Evolution. Fleming's valve was a two-element tube, or diode, and consisted of a filamentary cathode and a plate. If, as was discovered, the filament is operated on 60-cycle a.c. line



power instead of d.c., a certain amount of the line "hum" will appear in the plate circuit. This led to the addition of a separate cathode... essentially a metal tube coated with chemical elements which emit electrons when heated.

The tube is still a diode, however, with the indirectly heated cathode and the plate serving as its principle elements. The filament is reduced to the simple role of heating the cathode and, quite appropriately, is often called a heater.

When DeForest added a control grid, the tube became a three-element device, or *triode*. In practice, the triode was

found to suffer from a serious disadvantage when used as a tuned r.f. amplifier. There is a fair amount of electrical capacity between the grid and plate. This permitted a percentage of the signal in

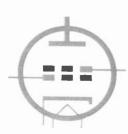


the plate circuit to be coupled back to the grid, setting up the basic condition for oscillation.

Thus, early r.f. amplifiers tended to be quite unstable, and a variety of schemes were developed to neu-

tralize the effects of grid/plate capacitance. In general, these consisted of introducing enough inverse (or negative) feedback from the plate tuned circuit into the grid circuit to counteract the direct feedback inside the tube and prevent unwanted oscillation.

The next forward step came with the introduction of a second grid to serve as a shield or screen between the (control) grid and plate. By reducing grid/plate capacity, the four-element tube, or tetrode, permitted r.f. amplifiers to be



assembled without special neutralization circuits.

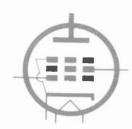
It was soon discovered, however, that the tetrode, as the triode before it, had a peculiar disadvantage of its own. For effective shielding, the

screen grid was given a positive charge. This accelerated the electrons tremendously in their trip to the plate, causing the electrons to strike the plate with sufficient force to "knock" other electrons off the plate material. In a sense, the plate became an electron emitter, secondary to the cathode.

With the proper combination of plate and screen voltages, more electrons would be emitted by the plate than were received by it, and these, traveling back to the positive-charged screen grid, caused a curious phenomenon. Under certain conditions, an *increase* in plate voltage would cause a *decrease* in plate current . . . as if the tube acted like a negative resistance. Again, the net re-

sult was instability and the tendency to oscillate when the tetrode was used as an amplifier.

In an effort to reduce, or "suppress," the plate's secondary emission, a third grid was added between the screen grid and plate and connected back to the tube's cathode, creating the five-element or pentode tube. This third grid was called, appropriately, the suppressor grid. It served to repel the secondary



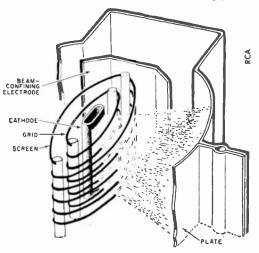
electrons back to the plate without appreciably affecting the normal cathode-to-plate electron flow. Today, the pentode is perhaps the most widely used basic tube type.

Somewhat later,

it was found that a single cathode could be used for more than one function if additional electrodes were added outside the normal control range of the grid elements. This, in turn, led to the development of multi-purpose tubes.

Beam Power Tube. The basic screen grid, whether in a tetrode or pentode, requires a fair amount of power for operation—power which does not, however, contribute to the strength of the amplified signal. Where very small amounts

To make greater use of the stream of electrons moving from cathode to plate, this system of beam confining was developed. Practical all modern power amplifier types use these beam-forming plates.



of power are handled, as in weak-signal amplifiers, the power loss is small and relatively unimportant. If a large amount of power is handled, as in tubes designed to handle several watts, then the power loss becomes significant, contributing to a loss in operating efficiency.

This led to the development of the beam power tube in which the control and screen grid wires were aligned in the same plane. so that the resulting flow of electrons was formed in parallel sheets or "beams" between the cathode and plate. Beam-confining electrodes were added to shape the resulting beams and confine the electron flow between the grid wires. thus preventing electron movement to the support leads on which the grids were wound.

The resulting tube had much smaller screen currents than earlier tetrodes (and pentodes) with comparable power-handling ability, and thus was more efficient. At the same time, it was found that the beam power tube had much greater power sensitivity than earlier types. Today, beam power tubes are used extensively at both r.f. and audio frequencies where more than a few watts are involved.

Gas-Filled Tubes. The majority of electron tubes are designed to operate within a vacuum, so that there will be no gas molecules present to interfere with the free movement of electrons between the cathode and plate electrodes. In fact, during the manufacturing process, a metallic substance is evaporated within the tube, forming a film on its walls and absorbing the last traces of gas: this element is called the *qetter*.

For some applications, however, limited amounts of specific gases may be introduced in a tube. Where a gas is present, the gas atoms can, under certain conditions, ionize; the gas atoms are partially stripped of their outer electrons and become positively charged ions. The

gas ions move towards the cathode while the free electrons move towards the plate.

Gas may be ionized by the application of heat and moderate voltages or by the applica-



tion of relatively high voltages. This latter fact has led to the development of several types of cold-cathode tubes—tubes which do not require a filament or heater—the simplest examples of which are diode rectifiers such as the OZ4, voltage regulator tubes, and neon lamps.

The presence of gas within a tube has several primary effects. First, of course, positively charged gas ions tend to reduce the tube's effective plate-to-cathode resistance, thus reducing its internal voltage drop. For this reason, gas-filled (generally, mercury-vapor) rectifiers are extremely popular where large currents are handled. Second, an ionized gas gives the tube an "all or nothing" characteristic. Until ionization occurs, relatively little current can flow. Once the gas is ionized, however, current reaches a maximum very quickly, and stays at that maximum value (determined by load resistances and supply voltages) until the plate voltage is reduced to a very low value or cut off altogether.

Gas-filled triodes, or thyratrons, like gas-filled diodes, have an "all-or-nothing" characteristic, but with one difference. The difference is that the control grid in the thyratron, being relatively close to the cathode compared to the plate. can be used to "trigger" ionization even though the plate voltage is below the value normally required to ionize the gas. Thus, a small signal (or trigger) voltage applied to the grid can switch the tube from a non-conducting state very quickly. Thyratrons are used extensively as relaxation oscillators and for control and switching applications.

A number of gas-filled cold-cathode triodes have been manufactured for special applications. Their operation is somewhat similar to that of the conventional thyratron, except that no filament is used. The most familiar example of this type of tube is the flash tube used in photographic electronic flash lamps.


Receiving Tubes. By far the most popular general class of tubes are low- to medium-power types primarily designed for use in radio and television receivers. This general class encompasses all the basic tube types—diodes, triodes, tetrodes, pentodes, beam power, and multipurpose tubes.

In the early days, there was little need to identify tubes except by their manufacturer's name, for most units were essentially the same. Later, as more types were developed, identifying type numbers were introduced. These served to identify a particular type of tube in terms of its characteristics, permitting tubes produced by different firms but having the same type number to be used interchangeably. The first type numbers were simple numerical designations, such as 01A, 15, 19, 20, 42, 45, 76, and 80.

As more and more types were developed, a different numbering system became necessary. The tube manufacturers decided to adopt a system of numbers and letters such that the type number itself would give an indication of the tube's basic application. With this system, the first number would indicate the tube's nominal filament voltage, a middle letter the intended application (amplifier or rectifier, for example), and the last number the number of active elements. Amplifier type tubes were to receive letter designations from the first part of the alphabet, rectifiers from the end of the alphabet.

How Numbering System Worked. A type 6A3 was a tube with a nominal 6-volt filament (actually 6.3 volts), an amplifier type (A), with three active elements

Multiple triode sections in one glass envelope are not as new as you might think. The 6A3 tube of the 1930's (right) had two triode sections, but they were wired together. The current compactron (left) has three triodes in its envelope, and each grid, plate, and cathode goes to a separate base pin.





Gone but not forgotten are these three pioneers. The 200A (left) was one of the first mass-produced tubes. A 954 Acorn relped introduce VHF to communication services. At right is an 1851, a superhigh-gain tube developed just before World War III.

—filamentary cathode, grid, and plate. The 2A3 was a similar type, but with a 2-volt (actually 2.5-volt) filament. Similarly, the 6D6 was a tube with a 6-volt filament, an amplifier (D) type, with six active elements—filament, cathode, control grid, screen grid, suppressor grid, and plate. A 5Y3 was a tube with a 5-volt filament, rectifier type (Y), with three elements—filamentary cathode and two plates; the 5Z4 was similar, but with an extra element—an indirectly heated cathode.

Unfortunately, even this seemingly ideal system was inadequate, for the introduction of new types soon outran available type numbers. Today, type number designations still use number-letter combinations, and the first number generally (not always) indicates nominal filament voltage, but the remaining part of the type number does not always hold to its original meaning.

Tube Envelopes. Tube construction techniques, too, have undergone many changes as the "family tree" has grown. Originally, tubes were assembled in glass envelopes almost identical to those used for incandescent lamp bulbs. Later, refined designs were introduced with connection pins which allowed tubes to be plugged into their sockets (rather than screwed in, as with lamp bulbs).

Metal envelopes became popular because they carried the advantages of built-in shielding and were less prone

(Continued on page 98)

# ELECTRONIC COLOR MATCHER




Ever tried to touch up a scraped fender? This interesting, easy-to-build gadget will tell you what shade paint to use

### By RUFUS P. TURNER

ARE YOU doing a patch-up paint job? Do you mix inks or other colored fluids? Have you tried to match materials at the drygoods store? If your answer is yes to any of these questions, you're in the market for a color meter. These devices are seldom found outside laboratories and can be quite costly, but the electronic "Color Matcher" described here can be built at a newparts cost of \$15.00, and is more than adequate for most purposes. Measuring just 4" x 1 \cdots" x 2\cdots", it weighs only 12 ounces; no batteries or power supply are needed.

How Color Meters Work. The action of a color meter circuit is the same as that of a simple light meter, except that in the latter the light must pass through either a red, green, or blue filter on its way to the photocell(s). Colors are compared by illuminating the first sample with white light (sunlight, for example), switching to the "red" position and setting the "red"

May, 1963

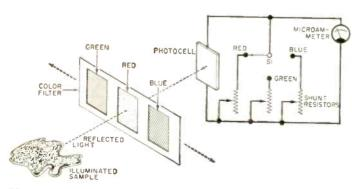


shunt for a selected deflection, then making the same adjustment for green and blue. When another color sample is substituted, the three readings will be the same if the color is the same, or will indicate a mismatch and excesses or deficiencies of red, green, and blue. The three controls can also be set for a standard deflection while viewing a plain white surface; relative red, green and blue readings will then be obtained with color samples.

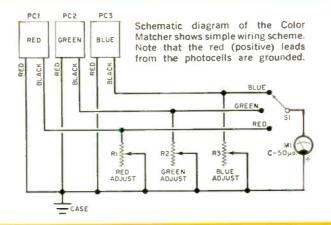
Color Matcher Design. Although some commercial models use a single photocell and sliding filters, the Color Matcher was built around three International Rectifier B2M photocells (PC1, PC2, and PC3). Also needed are three subminiature 50,000-ohm potentiometers (R1, R2, R3), a three-position switch (S1), and a 0-50 d.c. microammeter (M1).

Using a  $1\frac{1}{2}$ " socket punch, cut a hole for the meter at one end of the top of a 4" x  $2\frac{1}{8}$ " x  $1\frac{5}{8}$ " Minibox. At the same end, cut in the side a  $1\frac{3}{1}$ " x  $\frac{7}{4}$ " window for the photocells. The best tool for this job is a thin-bladed coping saw; start it through a  $\frac{1}{8}$ " hole. Finally, drill MI's mounting holes, three  $\frac{1}{4}$ " holes for the controls, and a  $\frac{3}{8}$ " hole for SI in the end of the box opposite the "window."

To make the photocells sensitive to color, get some Wratten gelatin filters at a camera store. They come in 2" x 2" thin transparent sheets, and sell for 60 cents each. The red is Eastman Kodak No. 25A, the green No. 58, and the blue No. 47. Cut a ½" x ¾" strip of each color and tape it to one of the three photocells. Use narrow strips of Scotch tape, masking as little of the film and cell surface as possible. The film must rest flat against the cell face. Avoid touching the



Basic color meter circuit is shown at left; its operation is similar to that of a light meter. The author's model differs in detail—three photocells with fixed filters are used, making a cumbersome, costly, filter switching arrangement unnecessary.



The photographs below show the exterior of the unit. A  $1\sqrt[3]{4}$  x  $\sqrt[3]{8}$  window is cut in the chassis for the photocells, a hole punched for the meter, and mounting holes drilled. Out of sight at the other end of the box is switch S1.

### PARTS LIST.....


film and cell surfaces—work with tweezers.

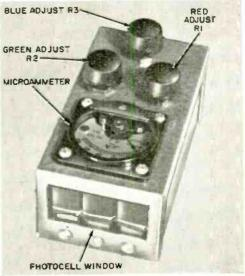
.

Wiring and Mounting. The wiring is straightforward, but be sure to observe the polarity of the photocells and ground the red *positive* leads. This is necessary because the red leads are shorted internally to the mounting brackets.

Mount each cell with a 6-32 screw, and cement a  $1\frac{1}{8}$ " x 2" panel of clear plastic over the photocell window to protect them. The last step is to put drops of red, green and blue paint on R1. R2, and R3, respectively, and on switch S1 to show which cell is connected to the meter.


While not a high-precision instrument, the Color Matcher will give good, dependable service as long as the light source (sunlight is good) is uniform, the distance between meter and samples remains the same, and the samples tested have a similar texture.

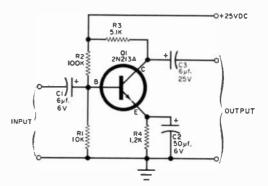




#### By HAROLD REED

### HIGH-GAIN LOW-HUM MODULE





Plug-in module (far left) utilizes a mere handful of components connected to the pins of a defunct miniature tube. Schematic diagram (above) calls for 25 volts of B+, which can be tapped from most power supplies.

IF IT'S high gain you want at low \$\$, here's one way to get it. The circuit is not very startling—it's an ordinary, everyday transistor preamplifier, plain and simple. But it does use a high-gain, driver-type transistor instead of the type made specifically for low-level preamplifier service. Also, to obtain maximum gain with minimum distortion, the d.c. bias potentials have to be carefully adjusted.

In using this transistor, it was expected that the signal-to-noise ratio would be "horrible." Actually, the ratio turned out to be quite low. With a 5-millivolt signal to the input and 3.5 volts at the output, noise measured only 1 millivolt: 70 db below the 3.5-volt output signal.

Other characteristics were equally impressive, despite the fact that the 2N213A transistor employed was not hand-picked. Distortion was 0.5% at 50 cycles, 0.55% at 1000 cycles, and 1.5% at 20,000 cycles. Frequency response was flat within  $\pm 0.9$  db from 50 to 20,000 cycles, down just 2 db at 40,000 cycles.

The photo shows how the amplifier can be built on a 9-pin tube base and enclosed within a shield for 7-pin tubes. The glass envelope of a defunct 9-pin tube (such as a 12AX7) is removed, leaving only the base (it's fairly easy to cut around the top of the thick glass base with a bench grinding wheel). And all the tube elements have to be removed, although the wires connected between them and the tube pins naturally remain. These wires are used for tie points for the component parts of the amplifier, and for external connections through the tube base pins.

The 9-pin glass base fits snugly into a "7-pin" tube shield and can be cemented in place after all the parts are assembled. This results in a module that can be plugged into any 9-pin socket.

The input and output capacitors are placed end-to-end—not side-by-side—to reduce any chance of coupling. Since there is no need for concern about hum pickup within the circuit, layout is non-critical and the amplifier may be used in any convenient arrangement.



## EMERGENCY HOUSEHOLD LAMP

Don't be left in the dark—
here's a gadget that will provide
instant light when the power fails

By R. L. WINKLEPLECK

WHAT happens at your house when the power suddenly goes off at night? Do you stumble around trying to find a flashlight or a candle and some matches? If so, here's the answer to your problem. It's a modernized, scaled-down version of the emergency lights you've probably seen in public halls, railway stations, and other places where crowds gather. It goes on automatically when the power goes off, eliminating the possibility that you will be left in complete darkness.

This emergency light, unlike the big commercial types, is a convenient, miniature unit. It can be plugged into a home wall outlet and forgotten. An additional feature is a small neon night light which draws almost no current and remains on all the time. This was incorporated in the design because the location for an emergency light is often one where a night light is needed regularly. The small metal box has a male plug on the back to fit directly into any a.c. outlet. A plastic-covered window on the front protects the two small lamps in a reflector. One lamp is lit when the power is on—the other when the power is off.

The schematic diagram on page 57 reveals the heart of the emergency light: a small 6-volt rechargeable nickel-cadmium battery which is

trickle-charged as long as the power is on via rectifier D2 and current limiting resistor R3. The charging rate, just over 3 ma., will maintain the battery at full charge indefinitely without harmful over-

charging.

Transistor Relay. The emergency light connects to the battery via the emittercollector circuit of the power transistor which acts as a never-failing relay. To keep the transistor cut off, voltage-dropping resistor R2 and rectifier D1 keep the capacitor charged to just over 6 volts. This makes the transistor base just slightly more positive than the emitter, and no current flows between the emitter and collector. Resistor R4 is the load for the capacitor.

What happens when a power failure occurs? The capacitor discharges through R4, which then becomes a current limiting resistor in the base circuit of the transistor. When the base swings negative, the transistor conducts, light-


> A combination night light and emergency light, this unit has both a lowcurrent neon bulb which remains on all the time (at right, above), and a pilot lamp which flashes on when the power line fails (photo below).


ing emergency lamp 12, and you're no longer in the dark.


The rest of the circuit, the neon night light, is simple. Neon lamp 11 and current-limiting resistor R1 are connected across the a.c. line to provide a guiding glow when the other lights are turned off.

Components and Performance. Component values were chosen to combine small size with adequate performance. The battery used in the author's unit is rated at 180 ma./hour. The #40 pilot lamp, in this circuit, draws about 120 ma. Thus, the fully-charged battery will supply light during a power failure for well over an hour in addition to the small current required to keep the transistor conducting. This is usually adequate to last through most power failures. You can, of course, use a larger battery or two smaller ones in parallel for a longerlasting emergency light.

Since this unit is designed for long life and trouble-free service, all compo-







nents are larger than absolutely necessary. Only a little over 3 ma. flows through the battery charging circuit, and about the same current is required to keep the capacitor charged. Obviously, half-watt resistors are adequate, but one-watters have a longer life potential. Likewise, the capacitor, transistor and rectifiers are all over-rated for the job. This is one way of building in dependability.

Construction. The model shown was built in a 4" x 218" x 158" Minibox cut down to just over an inch in thickness, so that it would not protrude from the wall more than necessary. Any housing of this size or larger can be used. The reflector is made of tin can stock glued in place with epoxy cement. Two holes are drilled in the bottom of the reflector to take grommets of a size that will se-

curely hold the neon and pilot lamps. Before mounting the lamps, spray the reflector compartment glossy white.

For mounting the other parts, use terminal strips on each side of the box to serve as anchors for the capacitor, resistors and transistor. The battery is wedged in place between them. There is no isolation transformer, and care must be taken to insure that all components, including the body of the transistor, are isolated from the metal box.

Charging. The battery used in the emergency household lamp will be completely discharged as the wiring is completed. Because the trickle charging rate is quite low, it will take several days to recharge it, but the unit can be checked to see if it's working with only a partial charge—the lamp will simply burn for a somewhat shorter time.



# **BOOST BOX**

Get better tone

and more sensitivity from

your six-transistor

pocket radio receiver

DO you want more sound and greater sensitivity from your pocket transistor radio? Here is a simple and relatively inexpensive way to get both.

As shown in the photos, a 6" PM speaker is mounted in a homemade wood and compo-board baffle box measuring 10" x 8" x 3". Approximately 80 feet of #26 wire is close-wound around the outside of the box and, when connected across a  $365-\mu\mu f$ . variable capacitor, gives you a tunable loop.


In operation, your small transistor radio is clamped to the outside of the box so that the receiver's loopstick antenna parallels the loop on the box. First, tune in a weak distant station and then turn the radio and box in the direction of the station for the loudest signal. Next, tune the large loop for maximum boost. And finally, plug the 6" speaker into the radio's jack (the earphone jack).


If you want to use a larger box, wind fewer loop turns; for a smaller box, wind more. The right number of turns for the  $365-\mu\mu$ f. capacitor can best be determined by experiment.

The "clamp" used to hold the transistor radio to the side of the box is easy to make and can be fastened with tacks or staples. Some transistor radios have their loopsticks mounted vertically; if this is the case with yours, design the holder so that the radio mounts horizontally on its side.

When not being used as a booster, your "box" can serve as a test-bench speaker or an extension radio speaker. Or, if you connect a 1N34A germanium diode and a pair of high-impedance headphones in series across the variable capacitor, you'll have a crystal set for tuning in local stations—or a hi-fi tuner for AM. You can probably think of other uses as well.

By ART TRAUFFER



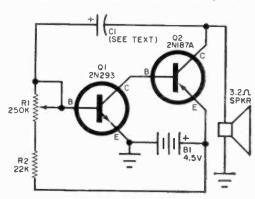


# On the Beat Electronically

THE FAMILIAR spring-wound, pyramid-shaped metronomes used by musicians since the time of Beethoven are giving way to the clicking of electronic timers. The transistorized electronic metronome (seen above, with remote speaker) is a compact, battery-operated unit that can be adjusted for any musical tempo. Clicks produced at the miniature speaker are of sufficient amplitude to override the sounds of most musical instruments.

You can construct the metronome to suit your own particular needs. In the photo

Audio amplifier with added feedback circuit (C1) produces "motor-boating" clicks for timing beats.



above, the speaker is mounted in a small but attractive case, sitting on top of the organ, while the remainder of the unit is housed in an aluminum chassis box under the keyboard. Pianists may want the electronic metronome mounted all in one case, with rubber feet, to rest on top of the piano. How you do it is up to you.

Follow the schematic diagram carefully as you wire the circuit. Resistor R2 is a 22,000-ohm,  $\frac{1}{2}$ -watt unit, and C1 is a 15- $\mu$ f. electrolytic rated at 5 to 10 w.v.d.c. Be sure C1's negative (unmarked) lead connects to the collector of transistor Q2. Then connect the 4.5-volt battery, B1, making certain that the polarity is correct.

Now check the number of clicks with potentiometer R1 fully clockwise, and then fully counterclockwise. The metronome should cover a range of 40 to 210 beats per minute or better. If it cannot go down to 40 beats, increase the value of C1. If it's necessary to increase the upper limit, lower the value of C1. But vary the capacitor's value by no more than 10% at a time until the desired limit is reached.

The author used a Burgess Type N3 battery with snap-in terminals to power his unit. When the battery is snapped out of the circuit, the metronome stops clicking, and the removed battery serves as a "key" to prevent unauthorized use of the device.

-John J. Borzner

# GRYSTAL TEST METER

Now you can rate the relative activity
of transmit and receive crystals in your "shack" or
even in the store where you buy them

THE HOME workshops of hams, CB'ers, and experimenters frequently boast many varieties of test equipment in addition to the usual VOM or VTVM. Tube checkers, signal generators, capacitor and resistor substitution boxes, and even expensive oscilloscopes are not at all uncommon. But not many people have equipment for testing transmitting or receiving crystals—even those who buy and use them the most.

The inexpensive "Crystal Test Meter" described here has been designed to remedy that lack. It will indicate the relative "activity" of crystals of all commonly used frequencies. In addition, since it's battery-powered and small enough to slip into a coat pocket, the unit can be used to evaluate bargain-priced "surplus" crystals right in the store.

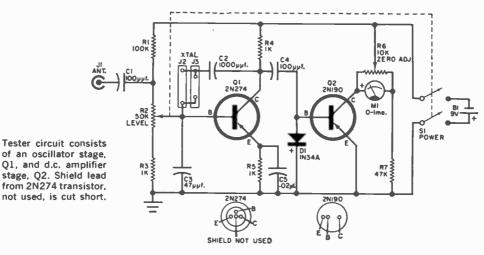
But that isn't the end of the usefulness of this little device. With an appropriate crystal plugged into its socket and a small antenna attached, it serves as an oscillator for checking receiver calibration or alignment. Pull the crystal out, and you have a broadband field strength meter sensitive to frequencies from the broadcast band to well over 150 mc.

About the Circuit. Transistor Q1, a high-frequency r.f. type, is connected in a Pierce crystal oscillator circuit. The crystal to be tested is plugged into jack J2 or J3, and the resulting r.f. output is



detected by diode D1 and amplified by transistor Q2. Meter M1, in Q2's collector circuit, then shows a reading which indicates the relative activity of the crystal.

Because of transistor Q1's normal leakage current, meter M1 may show a slight reading even when no crystal is in the circuit. This is balanced out by means of "Zero-Adjust" potentiometer R6. "Level" potentiometer R2 controls Q1's base bias and, therefore, the strength of



#### **PARTS LIST**

```
B1—9-volt battery (Burgess 2U6 or equivalent)
C1, C4—100 μμβ.
(2—1000 μμβ.
(3—47 μμβ.
C5—0.02-μβ. paper capacitor, voltage not critical
D1—1N34.4 diode
J1— Nylon-insulated tip jack (E. F. Johnson
Type 105 or equivalent)
J2—Crystal socket (Millen 33302 or equivalent)
J3—Crystal socket (Millen 33102 or equivalent)
M1—0-1 ma. d.c. panel meter (Lafayette TM-400 or equivalent)
```

```
(11—2.N274 transistor (RCA)
(22—2.N190 transistor (G.E.)
R1—100.000-ohm, ½-watt resistor
R2—50,000-ohm potentiometer
R3. R4. R5—1000-ohm, ½-watt resistor
R6—10,000-ohm potentiometer
R7—47,000-ohm, ½-watt resistor
S1—D.p.s.t. switch (on R2—sec text)
1—5½" x 3" x 1¼" aluminum utility box (LMB
139 or equivalent)
Misc.—Terminal strips, battery connector, knobs
for R2 and R6, etc.
```

oscillation. It can be adjusted to prevent extra-active crystals from "pinning" *M1* or to obtain a readable meter indication from sluggish ones.

Power for the circuit is supplied by a small 9-volt battery (B1) and controlled by switch S1 (on R2). Though the author used a d.p.s.t. switch for S1, a s.p.s.t. switch (wired in series with either of the battery leads) will work as well.

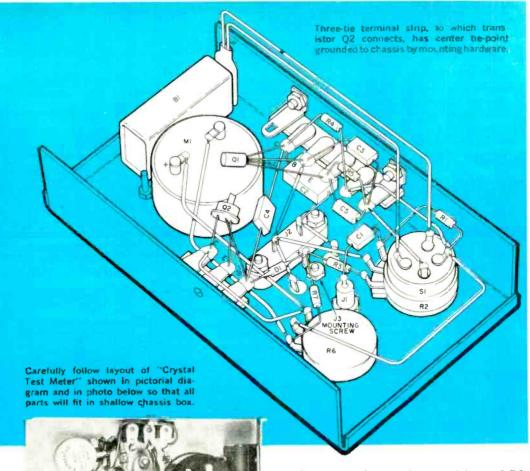
An antenna is plugged into jack J1 when the "Crystal Test Meter" is to be used as a marker/alignment oscillator or as a field strength meter. In the former case, this antenna radiates the output of Q1 into the receiver to be checked.

In the latter case, r.f. energy from a transmitter or oscillator is picked up by the antenna and coupled to the base of Q1. This transistor then acts as an r.f. amplifier (no crystal is used in the circuit, of course). And, as before, Q1's output is detected by D1, further ampli-

fied by Q2, and indicated by meter M1. Construction. The unit is housed in a  $5\frac{1}{2}$ " x 3" x  $1\frac{1}{4}$ " aluminum utility box. Place meter M1, jacks J1, J2, and J3, and potentiometers R2 and R6 on the front panel as shown. Transistors Q1 and Q2, as well as many of the resistors and capacitors, are mounted on terminal strips which are installed on each of the two side walls of the box.

The author found that a couple of strips of masking tape were sufficient to hold battery B1 in its position above M1. However, you may want to make (or purchase) a battery clamp instead.

When carrying out the wiring, try to place all components and leads exactly as illustrated in the pictorial diagram, and to keep all leads as short as possible. Also be sure to use a heat sink when soldering the leads of Q1 and Q2 in place and to carefully observe the indicated battery polarity.



**Operation.** To check a crystal, turn on switch S1, keeping "Level" potentiometer R2 turned all the way down. Then set meter M1 to zero indication by means of "Zero Adjust" potentiometer R6. Plug in the crystal and slowly advance R2 until you observe an indication on M1.

Any indication on M1 is a sign that the crystal is oscillating, but the crystal's relative activity can only be determined by comparison with other units. Check a number of crystals which are known to be satisfactory so that you can get a feeling for the meter readings

to be expected at various positions of R2.

Almost all of the crystal styles normally encountered will be accommodated by either 12 or 13. For special purposes, other types of sockets—or even a set of clip leads—can be installed.

"Overtone" crystals (such as the third overtone units commonly used in CB work) can also be tested, but only at their fundamental frequencies. This is because the unit contains no tuned circuits for frequency multiplying.

As has already been pointed out, the "Crystal Test Meter" may be used as a marker/alignment oscillator or as a field strength meter. (It does a particularly good job as a marker/alignment oscillator due to its crystal-controlled accuracy.) During operation as an oscillator. R2 serves as an output level control. When the unit is employed as an FSM, R2 acts as an input sensitivity control.

### **Equipment Report**

### CB at a Bargain: Knight-Kit C-22



IN THE WORDS and terminology of space age missile men, the Model C-22 is the "third-generation" Knight-Kit CB transceiver. Looking back, it's interesting to recall the first-generation transceiver—the Knight-Kit C-11—which consisted of a superregenerative receiver and only a single transmit channel. The C-27 ushered in the second generation, and featured superb receiver sensitivity and selectivity—but just two transmit channels. The third-generation C-22 is quite a buy. Priced at \$69.95 (or \$64.95 for the a.c.-only model), it has a fully tunable receiver, plus five crystal-controlled receive and transmit channels. It's available from Allied Radio, 100 N. Western Ave., Chicago, Ill.

The C-22 kit is easy to assemble, and even the most inexperienced builder should encounter no difficulty in putting it on the air in 10-12 hours. Circuitwise, the Model C-22 is straightforward and a product of careful engineering. Six tubes and five diodes make up both the transmitter and receiver. Receiver sensitivity—even without an r.f. stage—is more than adequate, while selectivity (two i.f. stages) is enough to keep the fellow in the adjacent channel


from slopping over.



Noise limiting seems to be very good with the C-22; some limiting is in the circuit at all times. Squelch action is tight and very responsive to weak carriers. Modulation is well up and measures 90% on peaks.

The wide-open interior of the C-22 is obvious from these photos. Note that the power supply is in a shielded section. The power supply in the higher priced (\$69.95) unit, incidentally, operates from both 117 volts, a.c., and 12 volts, d.c. Crystal access is provided by a "door" in the bottom plate of the chassis wrap-around.

BOX SCORE					
	Excel-	Good	Fair	Poor	
Talk Power	10				
Selectivity		V			
Sensitivity		10			
Squelch	V	_			
Noise Limiting	V				
Stability	1				
Operating Ease		10			



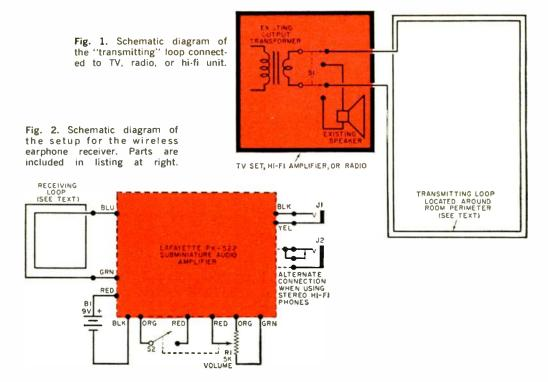


By PAUL CARR

Let inductive coupling solve the problem of convenience in private listening to hi-fi or TV receivers

TELEVISION, radio, and hi-fi are great sources of entertainment; yet, for people in the same household who want to read or study, they can be distracting. Muting the loudspeaker and listening with earphones is one obvious solution—though frequently not too practical. A long, dangling cable between the listener and a receiver or amplifier is a safety hazard—to say the very least.

You can easily overcome the cable connection problem by constructing a simple "induction wireless" earphone system. With this system, the listener can carry



the miniature receiver in his pocket or place it on a table next to his chair. The amplifier or TV set "broadcasts" an audio signal that is inductively coupled to the listener's receiver through a loop antenna placed under the living-room rug. In this way, the listener has complete freedom of movement and trailing wires are eliminated.

For those who object to wearing earphones, semi-private listening is still possible using a wireless, remote speaker. This "armchair" listening post can also double as an AM radio.

In either case, it is necessary to make a simple modification on the TV set, radio, or hi-fi system. A d.p.d.t. toggle switch (S1) is installed between the existing output transformer and the existing speaker, as shown in Fig. 1. The switch should be mounted on a bracket and located on the rear of the instrument in a convenient position.

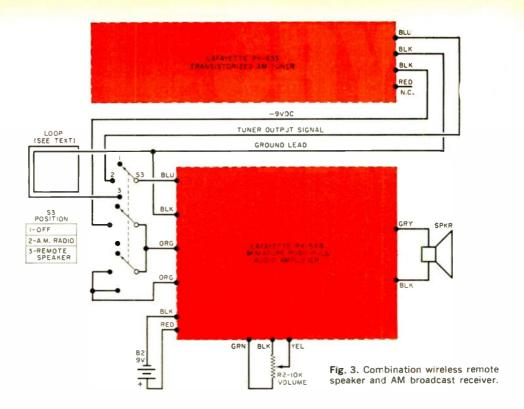
A multi-turn loop is also connected to the switch so that the output transformer can be switched either into the speaker for normal listening or into the loop for "wireless" remote reception.

The loop is strung around the perimcter of the room and tucked under the rug as a permanent installation. The number of turns and wire size of this "transmitting" loop are not critical, but the more turns the better. The author found that a 2-turn loop worked quite well and was the easiest to install. For this purpose, a length of small-diameter, two-conductor speaker cable was used. Thus, one turn of this wire, with the ends connected in series, formed the two-turn loop. The small size wire was not noticeable under the rug.

A loop of this type, running around an average sized room, will have several ohms resistance, providing a suitable resistive load for the output transformer in the TV receiver or amplifier.

The "receiver" for the wireless system is a second loop, many times smaller in diameter and connected to the input of an audio amplifier. The audio signal is inductively coupled from the transmitting loop to the receiving loop, which form the primary and secondary of an air-core transformer. Although the coupling efficiency between the two loops is quite low, the gain of the audio amplifier compensates for it.

At average listening levels (the same power level as when the speaker is used),



### 

B1, B2 9-volt battery (Burgess 2U6 or equivalent) J1-Standard phone jack J2- Three-conductor phone jack (when using stereo headphones)

R1 5000-ohm subminiature volume control with on-off switch S2

R2- 10,000-ohm volume control \$1←D,p.d,t, toggle switch

82-8.p.s.t. switch (part of R1)

1--Miniature push-pull audio amplifier (La)ayette Model PK-544) 1 TV extension speaker (Latavette SK-76) 1-Small plastic box (3" x 3" x 1")

1-Subminiature audio amplifier (Lafayette

1-Transistorized AM tuner (Lafayette Model

3- "Loop" antennas- see text

83-3-pole, 3-pos, rotary switch

Model PK-522)

PK-633)

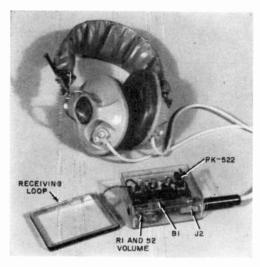
good signal will be obtained anywhere within the loop and even outside the loop at distances approximately equal to onehalf its diameter.

Wireless Earphone. The schematic diagram of the wireless earphone receiver is shown in Fig. 2. A three-stage audio amplifier was used. This amplifier is available prefabricated on a printed-circuit board-see Parts List.


The audio amplifier, a 9-volt battery (B1), volume control with on-off switch (R1), and a phone jack were all mounted in a plastic box measuring approximately 3" x 3" x 1". The lead colors shown in the schematic of Fig. 2 correspond to the leads on the printedcircuit amplifier unit.

The receiving loop was wound around the cover of the plastic box and cemented to it. Again, the number of turns and wire size are not critical. The author used about a dozen turns of No. 28 enameled wire. The loop is connected directly to the input of the amplifier.


The direction in which the loop is wound is important. If oscillations occur when the unit is operated, remove the loop and rewind it in the opposite direction. Since the loop is so close to the output transformer, feedback will cause oscillation if the loop is wound in



Plastic box houses wireless earphone (above); loop is wound around cover. Below is external view of combination unit; note tuning dial on side of cabinet.



Inside view of the combination wireless remote speaker and AM tuner employing printed boards.



the same direction as the windings of the output transformer.

The output impedance of the amplifier is 8 ohms, which does a good job of matching low-impedance stereo headphones. Fidelity of the system is quite good since the power requirements of the phones are low and the amplifier need not operate at high power levels where distortion is likely to occur. For TV viewing, the hi-fi phones add a touch of realism—with the viewer finding himself smack in the middle of the action. Standard, high-impedance phones can be used, although some mismatch will occur.

Two phone jack hookups are shown in Fig. 2. The hookup using J1 is the normal configuration when standard phones are used. Most stereo headphones are equipped with a 3-conductor phone plug. The hookup using J2 is for stereo phone applications. The jumper lead across J2 parallels both sections of the phones for monaural operation.

Wireless Remote Speaker/AM Radio. The wireless remote speaker is quite similar to the wireless earphone except that the audio amplifier now drives a speaker. A TV extension speaker enclosure serves as the housing for this system and the existing speaker is also utilized.

The receiving loop for this setup consists of a dozen turns of No. 28 wire which are cemented to the bottom of the wooden case. Once again, the number of turns, wire size, and loop diameter are not critical.

In this version, a four-stage transistorized push-pull audio amplifier was used. A volume control (R2) and 3-pole, 3-position selector switch (S3) are mounted on the front panel of the enclosure.

Along with the printed-circuit audio amplifier, a transistorized printed-circuit AM tuner is also mounted in the enclosure.

The selector switch chooses output either from the loop or from the AM tuner and feeds it into the audio amplifier. As an AM radio, the system is capable of pulling in weak stations and the audio section delivers good volume.

This unit can also be used as a telephone amplifier when the telephone receiver is held near the loop.



### Part 2: Constructing and Aligning the MPX

Detailed assembly instructions enable the experienced constructer to finish this exceptional self-powered FM stereo multiplex adapter

THE RESULTS of the Hirsch-Houck laboratory tests on the MPX whetted the appetite of numerous "build-yourown" stereo fans. The circuit diagram and the test report appeared on pages 63-66 of our April issue. In this, the second part of the MPX story, details are given on construction and alignment procedures.

Trouble-shooting notes, prepared for the benefit of those who have problems in getting satisfactory performance, are available. They will not appear in this article, however. If you run into trouble, drop a self-addressed, stamped, envelope to POPULAR ELECTRONICS, and a copy of these notes will be forwarded to you by return mail.

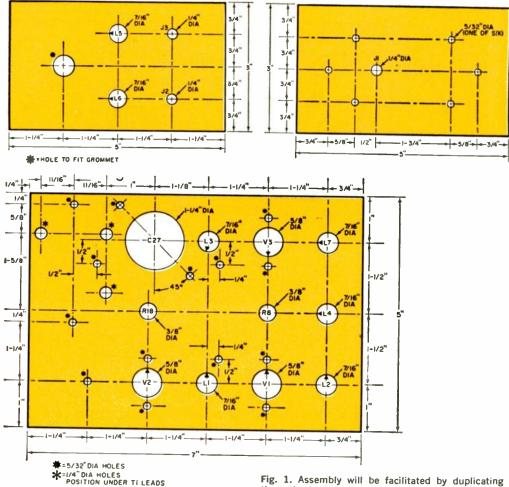
Metal Working. For the convenience of those builders following the mechanical layout, drawings of the chassis appear as Fig. 1. A Bud 7" x 5" x 3" aluminum chassis box will make a snug, compact fit for all of the components. Holes in the

top and on both ends of the chassis should be drilled to the sizes shown in the drawings.

While you are in the midst of metal working, note that two coil shields are required. The dimensions and bending details for these shields are shown in Fig. 2.

Winding the Coils. Since most coils available at present are expensive and of too low a "Q" for use in the MPX. it was decided that home-wound coils would provide the best performance at lowest cost. The coils are all wound on Superex Type C-4 forms, with Belden 8817 litz wire. The seven coils require about five 100-foot rolls of wire and can be wound in approximately two hours.

The forms are supplied with a collar on which are mounted two tinned terminals for connecting the leads from the coils. One extra terminal must be added to two of the coils, and three extra termi-

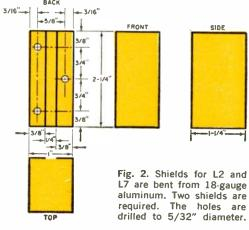


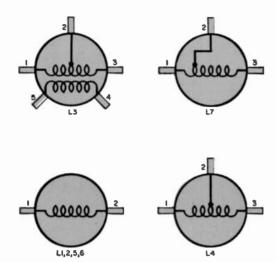
nals to a third. The necessary terminals can be obtained by removing them from other forms of the same type, or by bending a thin copper strip into the shape illustrated in Fig. 3. Mount the terminals as shown by carefully puncturing two his wide slits, he apart, through the side of the collar with the point of a knife; then insert the lugs and bend into position.

The coils are wound 34" long on the bare form (mounting clip and collar removed) between two tight-fitting Masonite ends to provide a neat appearance. Winding is facilitated by pushing the form onto a dowel fitted into a hand drill. The specifications for each coil are given below Fig. 3.

After winding a coil, spread a drop of Duco cement on the last turn, and dip

Fig. 1. Assembly will be facilitated by duplicating the author's chassis dimensions. The two end panels are shown at top of page and a top view of the chassis is directly above. Note the small orientation diamonds in the chassis top view. These are important since they position the coils and sockets.





the entire coil in molten paraffin for several seconds. When the wax has dried, remove the Masonite ends and cover the end windings with a coating of cement. Slip on the collar, solder the leads, and cement the collar in place. Give the coil a second dipping in molten wax for about ten seconds, and then push on the mounting clip. This second coating is especially important for L3, since its two windings will be at a 250-volt differential.

Preliminary Assembly. The Parts List (p. 65, April issue) specifies two Vector 8-12 terminal turrets and three Vector 8-N-12T 9-pin tube sockets with turrets. These turrets make for easy assembly of most of the capacitors and resistors in the MPX circuit. Each turret should be wired as shown in Figs. 4 through 8.

Make sure you can identify each turret after wiring so that a mixup will not occur at a critical time. Leave the resistor and capacitor leads hanging in mid-air when so indicated on the drawing.

After the turrets have been wired, mount R8 and R18. If you are going to use the built-in power supply, this will be a good time to mount T1 and C27. Then mount the power supply turret (Fig. 4) and wire terminals H and G with the filament leads

Fig. 4. Wiring detail for power supply turret.

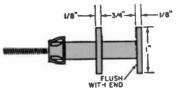
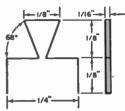


Fig. 3. Seven scramble-wound coils are required. They are wound in a 3/4" slot between two homemade Masonite end plates to hold the windings in place. Remove coil slug and clip to take Masonite end off form after coil

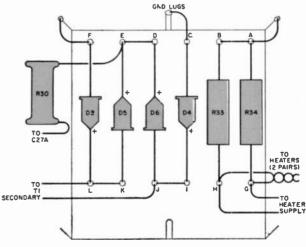


is wound. Extra coil terminals (four required) may be bent from copper strip 1s shown. Coil Table below shows approximate number of turns needed in each coil; plus or minus 50 turns will be satisfactory for all coils except L3. One spool of litz wire will give about 2200 turns. Coil L3 must have very close to the number of turns indicated; this coil is wound by feeding the wire from two spools simultaneously onto the coil form to maximize coupling.

Coil	Turns	Tap (turns from start)
L1	2000	
L2	1200	
L3	600 (each)	300 (secondary)
L4	1200	600
L5, L6	2200	
L7	1200	200

from T1. The red leads from T1 are then soldered to terminals L and J, and the free end of R30 is connected to C27a.

Finish up the power supply by soldering R31 and R32 on the lugs of C27. Mount the remaining terminal turret (Fig. 5) in the hole at the lower left-



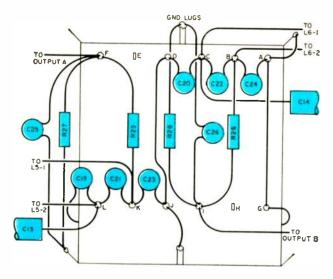


Fig. 5. Mounting post detail for filter section.

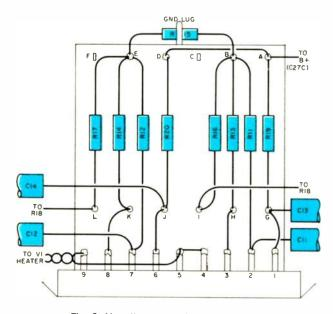


Fig. 6. Mounting turret detail at tube V2.

hand corner of the chassis. Right alongside will be V2 with the turret connections shown in Fig. 6.

At this point, it's a good idea to wire in one of the filament pairs from the power supply turret. Dress these twisted pair leads very close to the chassis. Now mount the socket and turret of V1 (Fig. 7) and run filament leads for V1 from socket V2.

The last socket and turret is for V3

(Fig. 8). Filament leads for V3 are the second twisted pair to the power supply turret. Now make some of the grounding and B-plus connections common to all of the turrets. Also wire in R18 and get ready to mount the 4-tie point terminal strip (Fig. 9) holding Q1 and Q2.

Coil Mounting. Before mounting the coils, connect the fixed-value padder capacitors across L1, L2, L3, L4, and L7. Note the chassis orientation and mount the coils by pushing them upwards through the appropriate holes until the spring clips snap out.

Now, by following the wiring diagram and the turret drawings, finish up the wiring. Keep all leads short and dress them close to the chassis, except where this is impractical due to the proximity of the filament wiring.

The last two coils to be mounted are L5 and L6. Coil L5 is placed close to the chassis top and L6 near the bottom.

Alignment. While the entire unit can be successfully aligned with a VTVM, an oscilloscope will make the job easier. (Do not expect to hear a proper stereo signal until step 9).

- 1. Set the bias control (*R8*) for maximum resistance.
- 2. Turn the unit on and adjust the balance control (R18) for zero voltage across R15.
- 3. Connect a short cable from the multiplex outlet of your FM tuner to the input of the adapter. Tune to a station broadcasting a stereo signal, and adjust L2 and L4 for maximum signal at the plate of V3a.
- 4. Connect the adapter to a stereo amplifier and, with full treble cut, adjust L7 until the oscillator synchronizes with the pilot signal and "locks in" (the beat note will disappear).
  - 5. With a VTVM measuring the volt-

Fig. 7. Mounting turret detail at tube V1.

age at the output of L3, adjust L7 for a maximum reading, which occurs at the point of peak synchronization, and then tune L3 for an additional maximum reading.

6. Tune to a monaural FM station and slowly advance R8 until the signal is "centered." Repeat steps 4 and 5 and check to see that the monaural signal is still centered. (CAUTION—do not advance R8 to less than 10,000 ohms. If balance is not obtained, a transistor is probably defective).

7. Select either a monaural or stereo station which is broadcasting an SCA signal and adjust *L1* until the SCA "squabble" just disappears. (Start with the slug all the way out and slowly move it in.) Repeat step 3.

8. With a VTVM measuring the output, and with the input grounded, adjust L5 and L6 for minimum output. If the lowest scale on your VTVM is about 0-5 volts a.c., the signal will go to zero; and as the coil is advanced further, it will reappear. Adjust the coil for the middle of the zero zone.

9. Finally, listening to a stereo station, tune L2 slightly off center. The two channels will separate correctly or be reversed, depending on the direction in which the coil is detuned. You can determine which way is correct by listening for some selection in which the violins are distinctly on the left and adjusting L2 accordingly. Some stations make all of their announce
(Continued on page 95)

GND LUG 83 0 HEATER CO GND GND \_\_\_\_C GND LUS 8+ (C27C) R23 121 2 913 \_T0 D1 + \_\_T0 L7-2 D2 + -- TO TO HEATER OX

Fig. 8. Mounting turret detail at tube V3.

GND-0

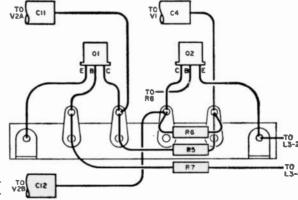


Fig. 9. Terminal strip detail.



## Realistic Model 208 Integrated Stereo Amplifier

Manufactured by Radio Shack Corp., 730 Commonwealth Ave., Boston 17, Mass.

Prices: HK-208 (kit), \$139.95; TA-208 (factorywired), \$189.95.



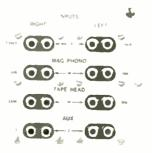
('ONSUMERS looking for transistor-ized stereo amplifiers have had their interest whetted by several manufacturers. Unlike tube-type amplifiers, no two transistor amplifiers are alike in circuitry. Part of the reason for this is the newness of such equipment and the fact that no one amplifier design has proven to be head and shoulders above all others. Another reason is that the designers are attempting to eliminate in transistorized amplifiers all of the "bad" things inherent in tube amplifiers. In some areas, the designers are much closer to achieving this latter objective than they are to finalizing such a thing as a transistorized "ultra-linear."

The Radio Shack HK-208 is a decided-

ly different approach than was exhibited in the Heathkit AA-21 (see the April Hi-Fi Lab Check). The first obvious difference is in the output stage, where the HK-208—uses—Minneapolis-Honeywell tetrode transistors. A second is in the larger size of the driver transformers for the power transistors; these transformers have been wound to compensate for possible high-frequency losses and, as a result, weigh 6 lb. apiece.

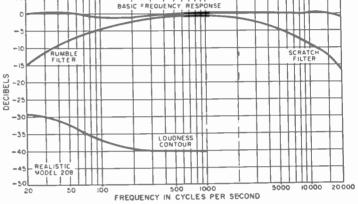
CIRCUIT REPORT. The HK-208 has been designed with one thought in mind—maximum flexibility. Using only 18 transistors, it is rated at 40 watts per channel with 4-ohm speakers, and 25 watts per channel with 8-ohm speakers.






Input jacks are on the rear panel (pho to at left); two tape out jacks at the front panel's right edge (far left) are paralleled with two others on the back panel. Large jack in lower right corner of panel is for stereo headset. Distortion curves (measured with an 8-ohm load) indicate that the total harmonic distortion is excessive above 20 watts per channel. However, distortion drops to more tolerable levels with 16-ohm loads. Hum, noise, and crosstalk are almost non-existent.

Basic frequency response was measured at the 10-watt level into an 8-ohm of 10-de, with both channels driven at once. Results were excellent for an amplifier in the 208's price range. Tone controls altered response ×16, -11 db at 50 cycles, ×9, -17 db at 10,000 cycles.



Printed-circuit boards (one per channel) mount all the circuit elements for six transistor stages.



The tetrode transistor output stage provides constant voltage independent of load resistance and signal frequencies. The speaker impedance determines maximum power output. This also means that the user connects his speakers to the four speaker terminals and forgets tubestyle matching problems.

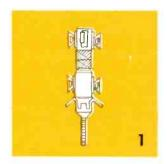
HIRSCH-HOUCK LAB CHECK. All tests were made with 8-ohm termination and with both channels driven simultaneously with audio frequency sine waves. Harmonic distortion is very low up to about 20 watts per channel, although the IM seems to be slightly higher than the manufacturer's specifications.

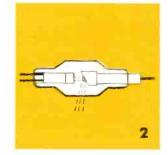
The 10-watt output frequency response curve is very good, with less than 0.5-db change between 20 and 20,000 cycles. At higher power output demands, the higher frequency end of the spectrum tends

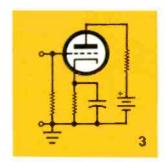
(Continued on page 101)

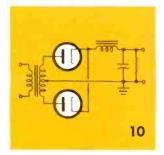
# ELECTRONIC ALPHABET

The letters of the alphabet are often used as abbreviations for electronic terms. Thus, J means to the electronics enthusiast a type of half-wave antenna. Can you match the letters below with the drawings (1-10) of the devices and circuits to which they most logically refer?











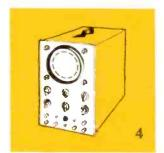
By ROBERT P. BALIN

B = -

L Q

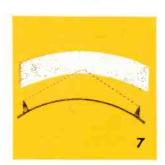
s \_\_\_\_ x \_\_\_

Y \_\_\_\_ Z \_\_\_

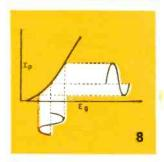


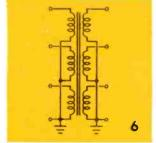













76



# On the Citizens Band

with MATT P. SPINELLO, 18W4689, CB Editor

DOCKET No. 14843—the Federal Communication Commission's proposed CB rule changes—probably raised more commotion and headlines in most CB newspapers than anything else in the past four years. The original deadline for comment on the proposals (January 15) closed in with much less reaction received by the FCC than had been expected. And the actions of the Communications Equipment Manufacturers As-

NEW CLASS OF LICENSE PROPOSED sociation (CEMA), in asking the Commission for more time for comment submittal, may well have been the determining factor in the FCC's decision to

extend the deadline to March 4, allowing many more CB clubs and individuals to file their comments.

About the same time that CB'ers were letting their feelings be known on the proposed Part 19 changes, International Crystal Manufacturing Company of Oklahoma City, Okla., was submitting a petition to the FCC to add a brand-new class of license to the Amateur Radio Service. If established, this might serve to lessen the entanglements of the 11-meter CB band, and at the same time encourage the "hobby"-minded to take their first step into ham radio.

In its petition to the Commission, International Crystal requested that the new class of license be covered under Part 12 of the Rules and Regulations, and that it be known as the "Hobby License." The petition stated that "with the expanded use of the Citizens Radio Service, a group has appeared with extreme interest in the operational hobby aspect of radio communications. The regulations of Part 19 do not permit the general type operation desired by this group. It is sincerely felt that the keen interest and ability of this group can be guided and further educated by providing a service under which they can pursue their hobby.'

"Such a market created," International Crystal maintains, "can be of economical benefit to industry as well as provide a stepping stone to further interest in the electronic field. There is a great need in the United States for electronic technicians. A simplified license to promote interest in the communication field will start a large group pursuing electronics as a possible livelihood and create the technical pool of interest to the nation. This possibility has already been proven by the great number of license applications under Part 19."

Under the proposed "Hobby Class License," the company asked that amateur privileges be designated and limited as followers

lows:

(1) That the d.c. plate power input to the final vacuum tube or transistor supplying power to the antenna not exceed 10 watts.

(2) That only the following frequencies

and types of emission be used:

- (a) Radiotelegraph A1-29.405, 29.410, 29.415, 29.420, 29.425 and 29.430 mc.
- (b) Radiotelephone A3 29.435, 29.445, 29.455, 29.465, 29.475, 29.485. 29.495, 29.505, 29.515, 29.525, 29.535, 29.545, 29.555,

# :"YL CONTEST WINNER "



Linda Carol Miller, an attractive young speech major attending Fresno State College in California, was the lucky winner in a "Name the Unit" contest sponsored by Browning Laboratories of Laconia, N. H. The unit in question is Browning's new 23-channel mobile CB transceiver, and the contest drew some 2500 entries. Miss Miller suggested the name "Drake," as a tie-in with the original Browning-Drake company which pioneered many communications developments some 25 years ago. As the winner of the contest, "Lucky Linda" was awarded a complete Browning CB base station—and a "Drake" mobile unit, of course.

D

29.565, 29.575, 29.585, and 29.595 mc.

- (3) That only FCC-approved equipment be operated under this class of license, with such equipment including the following standards:
  - (a) Crystal control, with a stability of 0.005%.
  - (b) Speech limiting circuits to prevent loss of carrier on negative modulation peaks.
  - (c) Frequency response of the transmitter's modulator at 4000 cycles to be 20 db below the 1000-cycle level. Carrier distortion maximum, 25%.
  - (d) The mean power of emissions to be attenuated below the mean output power in accordance with rules set forth by the Commission.

International Crystal requested that no examination be required to obtain the "Hobby Class License," and that said license be renewable every five years. They further requested that both operator and station license be issued as one, usable anywhere within the United States, and, unless specifically stated, that all other rules of Part 12, Amateur Radio Service, apply to the "Hobby Class License."

Many CB'ers will vote in favor of International Crystal's petition with the belief that such a step would serve the national interest in more ways than one. Besides playing a welcome part in curtailing much of the nonsense on the Citizens Band, which is not only prevalent but continually mounting, the establishment of a "Hobby Class License" could easily become an educational tool, encouraging and preparing many for new careers in one of the most challenging and rewarding fields in the history of our times—the world of electronics.

Tech-Talk. Higher spark voltage levels in present-day auto engines, plus more sensitive CB receivers, make ignition interference a growing problem. Suppression techniques that will not only improve reception



but may add extra miles to your range are of the utmost importance.

The tender care and maintenance of spark plugs is one of the primary factors to be considered in adequate ignition noise suppression where radio is involved. In AM and FM, marine or mobile, one-way or two-way radio, the ignition system radiates staccato-like, high-frequency discharges that can interfere with reception and reduce the working distance in communications systems.

Ignition systems operating at higher voltage levels will generally radiate stronger interference signals. Worn, ragged spark plug gaps require higher ignition voltage, hence can decrease radio performance as well as impair engine performance. Flat, parallel gaps and factory maintained settings require less voltage and decrease interference. Operators of low-powered CB gear, therefore, can be certain of an extra dividend with careful spark plug maintenance.

In two-way radio, resistor spark plugs have proven a very effective means of noise suppression for three important reasons:

(1) Troublesome radio noise radiating from ignition cables is greatly reduced in strength.

(2) The high frequency part of the spark is "chopped off."

(3) The resistor is built into the spark plug (the nearer a resistor is to a spark gap, the more effective it is).

The Champion Spark Plug Company, by the way, invites inquiries on ignition noise suppression, and resistor or non-resistor spark plug applications. Address your request to the Automotive Technical Service Dept., Champion Spark Plug Company, Toledo 1, Ohio. When you write, you might also ask for a copy of their interesting and informative 16-page booklet entitled "Giving Two-Way Radio Its Voice," an excellent guide to adequate suppression.

CB and CD. One of the best things to stem from Citizens Band operation throughout the country has been the organized efforts of CB'ers to aid in Civil Defense. While groups of this type may vary in size, their abilities to serve in time of need are limitless, since all members are equipped with CB radio—a must in close-knit operation and control. Equally important, CB Civil Defense groups across the nation are train-

You might think that the mobile CB "Vespa" motor scooter at left represents an "unusual use of CB," but it seems that this sort of CB operation has become quite common in California. We bet there's not much line loss to the antenna in this installation.



Andy Hendel, 18Q0299, member of the Winnebago County CD Police Squad, triggers the mike to test CB equipment installed in the organization's heavily laden civil defense van with detachable, roof-mounted antenna tower (see top photos). Photo at right shows Ray Fitz, 18W6125, CB/CD coordinator (center) going over emergency drill procedure with Andy, and with Duare Omark, 18A4229, another member of the CD squad.





ing their members in the application of first aid, along with proper procedure and operation of the group in the event of a disaster, either in the area or on a national basis.

One of the more unusual groups to catch our eye is the Winnebago County Illinois Civil Defense Police Squad. Comprised of some 50 members, this group is active in message-handling drills, disaster evacuation procedure, and first aid instruction. Over the past two years they have handled everything from searches for lost children, traffic at drowning scenes and aircraft searches, to aiding authorities with holiday parade coordination and Salk vaccine distribution.

The Winnebago group is especially proud of their Civil Defense van, which can be described as a complete rolling communications center. They're not sure there's another one like it in the country—at least not as well equipped. In the event of a disaster, the van can be driven to the area or to a control point to establish a base station or message center. This affords the CB group contact not only with Civil Defense authorities, Police, Sheriff, and Fire Departments, but with any number of mobile CB units engaged in the operation at hand.

From all appearances, and from their activities ir. the past, the Winnebago County CD Police Squad is a well-trained, well-equipped organization of CB'ers, capable

of handling the severest of crises. Specifically, we'd say that they're in a state of "rehearsed readiness"!

Distress Call from a YL. We're happy to report that a puzzling situation existing in the state of California several months ago has since been explained without the aid of a Sherlock. In a distressing note from Mary K. Katz, we learned that, for some reason, the newsstands in the Santa Maria area had not been serviced with the December issue of POPULAR ELECTRONICS. Mary was up in arms, and her prime concern was how she was going to get her copy of the December issue. With that kind of loyalty, we couldn't let her down, and ended up sending her our desk copy.

At first we wondered if P.E. had become so popular in the area that the copies were all sold out before reaching the stands. But another, more recent, note from Mary solved the mystery. It seems that a train derailment robbed our readers. We just didn't arrive that month! Thanks for your interest, Mary!

Club Chatter. The Cereal City Citizens Band Radio Club of Battle Creek, Mich., disregarded the bitterly cold atmosphere last January 20th and assisted the Nottawa Trails Council Boy Scouts of America with their 6th Annual Klondike Derby. Some 20

(Continued on page 96)



By LOU GARNER, Semiconductor Editor

AUTOMOBILE MAKERS and audio equipment manufacturers, although producers of completely different products, are both faced with a similar problem: the power race.

There was a time, for example, when a 60-horsepower engine was considered more than ample for a car, and a 100-horsepower motor was looked on as a husky brute suitable only for heavy limousines and racing cars. Today, however, stock family sedans may boast engines with over 400 "horses."

Similarly, 1- or 2-watt audio amplifiers were considered more than adequate for home entertainment not too many years ago, with 30- to 60-watt units found only in theaters, ball parks, and auditoriums. Today, in contrast, high-fidelity amplifiers designed for home use may have higher power ratings than the larger public address amplifiers. Hi-fi power amplifiers boasting 30, 50, 70 and even 100 watts are not uncommon.

The trend towards ever-higher auto engine power has been checked by the growing popularity of compact cars, coupled with increased emphasis on safety and economy. The auto power race, while not ended, has weakened considerably.

The audio power race, on the other hand, appears to be as strong as ever... but there is at least one sign that it, too, may start to weaken before too long. A small Florida firm, Southeast Technical Enterprises, Inc. (1107 N. Garden Ave., Clearwater, Fla.), after exhaustive field tests to determine the audio powers required and actually used in home systems, has introduced a line of transistorized audio amplifiers for which no power output ratings are given. Instead, this manufacturer simply indicates that the equipment is capable of supplying

more than ample power for home enter-tainment.


The STE line includes kits and factory-wired versions in both monaural and stereo designs. Prices range from \$21.95 for a Model 621 monaural amplifier kit to \$93.90 for a Model 624 factory-wired stereo amplifier, complete with power supply and wooden cabinet (plus shipping costs).

In addition to de-emphasizing power output ratings, the STE line offers several interesting design features. First, all models feature an identical basic amplifier circuit, as shown in the block diagram. The stereo versions are simply made up of two identical units, either mounted side-by-side on a single panel or "stacked" rack-fashion. This is a convenient arrangement for the user who may wish to start with a monaural system, expanding later to stereo.

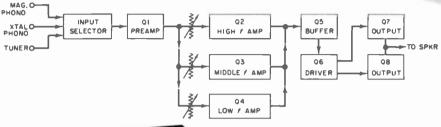
There are eight transistors in the basic design. Small signal types are used in the preamp (Q1), tone control (Q2, Q3, Q4) and buffer (Q5) stages, a mediumpower type in the driver stage (Q6), and heat-sink-mounted high-power types in the Class B push-pull output stage (Q7, Q8). Use of a series-type output circuit provides direct drive for the loudspeaker, and eliminates the need for an output transformer.

A unique tone control circuit is employed. Separate attenuators and amplifiers are provided for the high (Q2), middle (Q3) and low (Q4) audio frequencies. This permits the operator to boost as well as to attenuate treble and bass signals with respect to the middle band of frequencies, and thus to compensate for loudspeaker deficiencies and poor room acoustics. This arrangement also permits interesting "stereo" effects when playing monaural records through a

Unusual design of STE basic amplifier circuit is shown in block diagram below. Two of these units are combined for stereo (see photo at right). High power has been judged unimportant by the STE people, who have concentrated on design features—note the three-section tone control.



POWER



TO ALL STAGES

stereo system . . . the low frequencies are emphasized over one channel, the highs over the other, simulating a "separation" of orchestral instruments.

The low-voltage power supply, available as an optional accessory with the basic amplifier kits, features a bridge-type solid-state rectifier and dual pi-type R/C filters. Two isolated outputs are provided, permitting the single power pack to be used in both monaural and stereo installations.

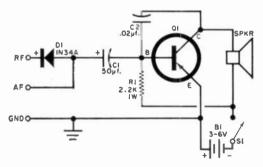
All in all, the STE approach to highfidelity audio equipment design is an intriguing one. Whether their efforts to de-emphasize the importance of high power will start a trend—or whether they will remain lonely pioneers—will depend on the public's reaction and judgment.

Readers' Circuits. This month we are featuring simple transistorized test instrument circuits submitted by readers from three "corners" of the world: Canada, California, and Czechoslovakia. All three circuits require a minimum of

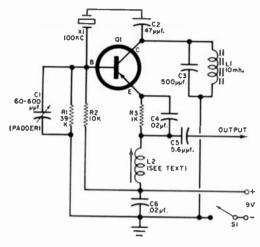
components, are non-critical as far as layout and wiring are concerned, can be easily assembled in a single evening, and are quite versatile in application.

The dual-purpose signal tracer circuit in Fig. 1 was suggested by Barry L. Tepperman (548 Palmerston Blvd., Toronto 4, Ont., Canada). Barry writes that he developed his circuit by modifying Jean Goyer's "signal booster" featured in our December, 1962, column.

Barry has used a power transistor, Q1, in the common-emitter configuration as a single-stage audio amplifier, providing direct-drive to the small PM loudspeaker which serves as a collector load. Base bias for Class A operation is supplied through R1, while C2 provides high-



ada, California, and Czechoslovakia. All Barry Tepperman from a circuit previously described three circuits require a minimum of in this column. A minimum of parts are needed.



frequency inverse feedback to reduce stage distortion. Capacitor C1 serves as an input coupling and d.c. blocking capacitor. Operating power is supplied by B1, controlled by on-off switch S1.

In operation, the instrument is used as an audio signal tracer by coupling directly to the input capacitor (C1), while, for r.f. applications, diode D1 serves as a simple series detector.

Virtually any germanium power transistor will do for Q1: a 2N255, 2N256, or 2N301 should work well. Barry used a 3" PM loudspeaker with a 3.2-ohm voice coil winding in his instrument, but speakers up to 6 or 8 inches in diameter and with impedance ratings up to 8 ohms should also give acceptable performance.

A California reader, Jim Carlson (7506 Agnew Ave., Los Angeles 45, Calif.), submitted the circuit illustrated in Fig. 2, which he identifies as a transistor frequency standard. Purists might object to this particular title, for circuits of this general type more often are called "crystal calibrators."

Regardless of what it is called, the circuit is a useful one. It is a 100-kc. crystal-controlled oscillator designed to supply strong harmonics to 30 mc. Such harmonics are used for checking the calibration of communications receivers, signal generators, signal tracers, and similar pieces of ham shack or laboratory gear.

Fig. 3. This convenient method of determining the resonant frequency of an unknown tuned circuit was submitted by Ivan Somora, of Czechoslovakia.

Fig. 2. Transistorized frequency standard designed by reader Jim Carlson furnishes good harmonic output to 30 mc. with a 100-kc. crystal.

Notice how Jim has provided stabilized base bias through voltage-divider R1/R2 in conjunction with emitter resistor R3, bypassed by C4. Tuned circuit L1/C3 serves as Q1's collector load, while the feedback necessary to start and sustain oscillation is supplied through C2 and the quartz crystal. The harmonic-rich output signal is obtained from an inductive emitter load, L2, through isolating capacitor C5.

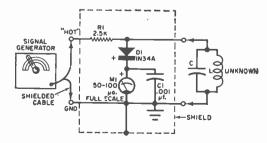
Except for L2, standard parts are used. Transistor Q1 is a 2N274 pnp r.f. unit, while L1 is a 10-mh. r.f. choke—such as a National R-100U. Coil L2 consists of 90 turns of #36 enameled wire scramble-wound on a %" diameter slugtuned form. Jim used a Petersen Z-6A 100-kc. crystal.

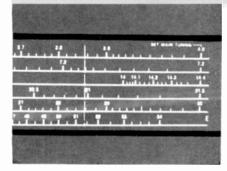
The circuit in Fig. 3 was submitted by Ivan Somora (Cs. armady. 65, Piestany, Czechoslovakia). Ivan has dubbed his device a frequency meter, since its primary application is in determining the frequency of unknown L/C tuned circuits when used in conjunction with a standard r.f. signal generator.

Relatively few parts make up Ivan's simple, but useful, instrument. The small meter, *M1*, should have a full-scale sensitivity between 50 or 100 microamperes. The unit is assembled in a small shielded case, such as an aluminum Minibox.

In operation, the outboard circuit serves as an r.f. detector. The tuned circuit to be checked and a signal generator are connected as shown. The signal generator is tuned through its range slowly (from lowest to highest frequencies) until a peak reading is obtained on the meter; at this point, the signal generator

(Continued on page 102)





# Across the Ham Bands

By HERB S. BRIER, W9EGQ Amateur Radio Editor

## INCREASING YOUR QSL RETURNS

RECENTLY, while checking a batch of my QSL cards that I had just received from the printer, I began thinking about the complaints of many hams that some members of the fraternity are very lax in confirming contacts. These complainers (who always QSL 100% themselves, of course) say they get a miserly percentage of returns from their contacts and the QSL cards they send. Over the years, however, I've mailed out thousands of QSL cards, and have averaged over a 70% return. Furthermore, I know of a good many other hams with an equal or better percentage of QSL returns. The question is, is there some secret method of collecting QSL cards?

Send Your Card First. If there's any secret in collecting QSL's, it's to mail

your own card promptly and request one in return. Of course, it does no harm to request a QSL during a contact, and most new hams and some older ones—especially those who want your card for a particular reason—will put one in the mail if they have your address. Most other hams will promise to do so, but their promises usually mean, "I'll send mine after I get yours." It's obvious that sending your card first will help improve your percentage of QSL's received.

On the other hand, don't throw away your valuable QSL's and waste postage by mailing cards with incomplete addresses. The Post Office isn't a missing persons bureau. Unless the town is very small, a card addressed simply to "Chief Fuse-Blower Charlie, c/o Amateur Radio

# Novice Station of the Month

A photograph of his neat, efficiently organized station won the May "Novice Station of the Month" contest for WN6AIT, Doug Henry of Orange, Calif. Doug can usually be found on 40 or 15 meters running a "Novice gallon" with his Heathkit DX-60 which he uses to excite a Hy-Gain 14-AVS vertical and a 40-meter dipole. He receives on a Hallicrafters SX-24 made more sensitive with an RME DB-22 preselector, and more selective with a Heathkit Q-Multiplier.

WN6AIT will receive a one-year subscription to P.E. as this month's winner. To enter the contest, send us a picture of your station—preferably with you in it—and tell us about your equipment and ham activities. Even if you don't win, your photo will be published, space permitting. Mail all entries to Herb S. Brier, Amateur Radio Editor, POPULAR ELECTRONICS, P.O. Box 678, Gary, Indiana.



Station WV6XYZ, San Francisco, Calif." has little chance of being delivered.

Always include at least a street address, and, in the case of large cities where hundreds of families live in a single building, apartment and zone numbers are also helpful.

Is He In The Callbook? Unfortunately, a new ham's address doesn't appear in the Callbook for several months after his license is issued. Consequently, the only way new hams can get QSL's is by exchanging addresses over the air or by waiting until their calls do appear in print. Given the heavy QRM that exists on our popular bands, copying addresses can be a major problem.

Often, it is necessary to take a chance and send a card to an address that you suspect is wrong or incomplete. If you decide to do this, mail the card in an envelope with your return address on it. A returned card can always be held for a better address.

Another possibility is to route a QSL without a full address via the Continental QSL Club, P. O. Box 92, Dabel Station, Dayton 20, Ohio. An annual membership fee entitles hams and SWL's to send QSL cards and SWL reports to U. S. and Canadian hams via the club. The cards are forwarded by the club in stamped, addressed reply envelopes kept on file by the club membership for the purpose. Nonmembers may also keep envelopes on file for the mailing of cards which are sent to the club for them. More information can be obtained from the above address.

Last Resorts. Once you're reasonably sure your QSL cards are reaching their

destinations, you can resort to tearstained letters and other expedients to influence the reluctant 30% of hams to send you their QSL cards in return.

Ronnie, W9QUW, for example, uses airmail exclusively, and includes a return envelope and a shiny quarter for return postage with all his QSL cards. He receives virtually 100% returns from his cards, and reports that the quarter gets better results from overseas hams than including sufficient International Postal Reply Coupons for an airmail reply—and the cost is actually less!

## **NEW PHONE LICENSE SUGGESTED**

If you've been listening on the phone bands recently, you've probably heard much discussion of the editorial suggestion in the February, 1963, issue of *QST* that consideration be given to the idea of returning to the pre-1952 system of restricted 20- and 75-meter phone bands.

What's referred to is the fact that additional proof of technical competence, an Advanced Class license (not an Extra Class license), was formerly required to operate on phone in these bands. The reasons given in advocating a restoration of this requirement are to improve operating conditions, raise the general level of technical knowledge, and return to the incentive system of amateur licensing.

What do you think? Incidentally, such a system is in effect in Canada for all amateur phone operation below 28 mc.

## **BUILD A SEMI-AUTOMATIC KEY**


If you're interested in a semi-automatic speed key or "bug," here's one you

When you're DX'ing, keep an ear open for Morris F. Maduro, HP1MM, Panama City, Panama. Morris works 40 through 10 with a DX-100 and NC-173.



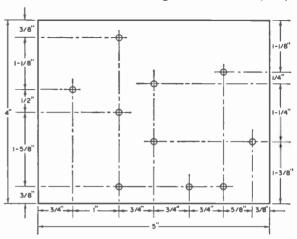
Stephen Borg, KN1YFO, Springfield, Mass, likes 15 meters—he has four countries and 23 states confirmed. See "News and Views," p. 106, for details.





Enjoy tinkering? Try building this semi-automatic key. There's nothing critical about the parts—use what you have on hand. Properly built and adjusted, the key is capable of good c w. from 10 wpm up.

:-----BILL OF MATERIALS------31/2" x 1/4" brass rod (Centralab AK-21 volume control shaft or equivalent) 1-234" x 316" brass rod (#10 brass machine screw) -3/8" to 1/4" brass shaft reducer 1—48° 10 44° orass snuji reamer
2—46° 10 44° orass snuji reamer
2—56° x 44° centering springs
5—114° x 14° square metal pillars 4-Contacts-see text 1-61/2" x 1" strip of #12 or #14 gauge aluminum 1-4" x 5" x 1/4" Bakelite (or plastic) 1-4" x 8" x 1/2" metal plate -Control paddle cut from a piece of 1/4" plastic 1—214" x 6-32 machine screw 2-Binding posts Misc,-Assorted 8-32 and 6-32 machine screws and nuts, solder lues, wire



can build for pennies—and it's capable of sending excellent code at speeds from 10 wpm up. Don't let the Bill of Materials scare you. The key is strictly a "junk-box special," and various spare parts can be utilized—depending on what you have on hand.

For a base, use a rectangle of Bakelite or plastic measuring  $4'' \times 5'' \times \frac{1}{4}''$ . This is later bolted to a  $4'' \times 8'' \times \frac{1}{2}''$  metal plate to keep the key from skidding across the table. The photograph shows the key's general construction, and the drilling template the hole positions.

Construction. Cut the '4" brass rod, a volume control shaft or something similar, to 3\%", and drill a \%\\alpha\" hole (#35 bit) through it 1\%" from one end. Next, file \4" flat surfaces at each end of the rod parallel to the hole. Drill another \%\\\alpha\" hole through the flat surface furthest from the first hole to fasten the

control paddle to the shaft; tap both holes for 6-32 screws.

Cut a 1¼" length of spring steel approximately ¾" wide from an old clock spring or corset stay. Cut another piece 1½" long and ½" wide. If necessary, you can file a wider spring to size after first heating it red-hot over a gas stove and allowing it to cool gradually. At the same time, bend this piece into a "U" with its legs approximately ½" apart. After shaping and filing as necessary, reheat the spring red-hot, and plunge it into cold water to restore its temper.

After cleaning both of these springs thoroughly, tin their ends with acid-flux solder (but use rosin-core solder for additional operations). Now solder one end of the 1¼" flat spring (the vibrating spring) to the ¼" brass rod, and the other end of the spring to a 2¾"-long,

(Continued on page 104)



# DX AWARDS

The Popular Electronics DX Awards program for registered WPE Short-Wave Monitors is off to a good start. (If you're not registered yet, you'll find an application form on page 99.) To be eligible for an award, you must have logged and *verified* at least 25 different countries. To apply for your award, read the rules carefully and fill out the coupon below.

- 1 Each applicant must be a registered WPE Short-Wave Monitor, and must enter his call letters on the application form.
- 2 Each applicant must submit a list of stations for which he has received verifications, one for each country heard. The list should contain 25, 50, 75, 100, or 150 countries, depending on which DX Award is being applied for. And the following information must be furnished in tabular form for each verification:
  - (a) Country heard
  - (b) Call-sign or name of station heard
  - (c) Frequency
  - (d) Date station was heard
  - (e) Date of verification

All the above information should be copied from the station's verification. Do not list any verification you cannot supply for authentication on demand.

All pertinent verifications, whether QSL cards or letters, should be carefully packaged and stored by the applicant until such time as instructions are received to send in some or all of them for checking purposes. Instructions on how and to whom to send the verifications will be given at that time. Failure to comply with these instructions will disqualify the application.

- 4 A fee of 50 cents (in U.S. coin) must accompany the list of verifications to cover the costs of printing, handling, and mailing. This fee will be returned in the event an applicant is found to be ineligible for an Award.
- 5 Apply for the highest DX Award for which you are eligible. If, at a later date, you become eligible for a higher Award, then apply for that Award, following these rules and regulations exactly as before.
- Awards will be issued to all duly qualified applicants whose applications are received during the year 1963. Any applications postmarked after midnight, December 31, 1963, will be invalid.
- 7 Mail your verification list, 50¢ fee, and application form to: Hank Bennett, Short-Wave Editor, POPULAR ELECTRONICS DX AWARDS, P. O. Box 254, Haddonfield, N. J. Include in the envelope only those items which are directly related to your entry for the Award. Do not include an application for a Short-Wave Monitor Certificate (you are not eligible for any of the Awards until you have a Short-Wave Monitor Certificate in your possession). If you want to ask other questions or supply news items, reports, etc., use another envelope.

POPULAR EL	<b>ECTRONICS</b> '	DX AWARD A	PPLICATION FOR	VI.
(please print)				
WPE Call Letters	Name		- <del></del>	
Address		City	Zone State	
(check one) 25	50 list of the required	d number of countries, over broadcasting stotion	00 150 and I hereby certify that I had in each of the countries listed	
	•	ine cosis of processing of	ing moiling my Dx Aword	

Mail to Hank Bennett, POPULAR ELECTRONICS DX AWARDS, P. O. Box 254, Haddonfield, N. J.



# Monthly Short-Wave Report

By HANK BENNETT, W2PNA/WPE2FT Short-Wave Editor

# NOTES FROM YOUR SHORT-WAVE EDITOR'S DESK

THE Canadian Broadcasting Corporation has instituted a new English-language DX program for the SWL and DX'er. Entitled the "Radio Canada Shortwave Club," the special program is broadcast every second Saturday of the month in the European, African, Caribbean, and Australasian services.

The new program is written and announced by Basil Duke, club president, assisted by Duncan Nicholson, vice-president, and Eileen Moore, secretary of the organization. Mr. Duke is supervisor of the Engineering Services for the CBC International Service.

During the program, brief talks are presented on such subjects as good reception reporting, how to obtain QSL cards, receiving antennas, interference, and fading. DX club news is given, as is news on any international DX competitions. Musical selections are dedicated to DX and SWL clubs but not to individual listeners of the program.

President Duke reports that the "Radio Canada Shortwave Club" has been so successful to date that serious consideration is being given to making it a weekly show.

Incidentally, the club plans to issue a membership certificate and a lapel badge or stick pin, plus a *Radio Canada* pennant. Membership requirements will be broadcast in the near future.

Tape-Recorded Reports. Bill Eddings, WPE3BWL, editor of the North American Shortwave Association (1521 Fifth Ave., Altoona, Pa.), reports that his organization made a suggestion to Mr. O. Lund Johansen, publisher/editor of the World Radio TV Handbook, that future editions of that publication include a listing of short-wave stations which will accept tape-recorded reports.

Presumably these reports could be used either in DX programs or for verifications. Mr. Johansen replied that, beginning with the summer supplement,

Officiating at Radio Canada during the bi-monthly "Radio Canada Short-wave Club" program are (left to right) Basil "Pip" Duke, club president, Duncan Nicholson, vice president, and Eileen Moore, secretary. Designed especially for SWL's and DX'ers, the program features talks on technical topics related to short-wave reception, and general DX news. Thanks to the success of the show, consideration is being given to putting it on a weekly basis.





Twenty-eight countries—23 verified—have been logged at the listening post of Gary Young, WPEØCKN, St. Louis, Mo. For pulling in DX, Gary uses a 25' antenna and a National NC-60 receiver. He's looking forward to his first WPE DX Award.

such a listing will indeed be included in the publication.

To assist in making up the list, Mr. Johansen would like to have any available information regarding stations that are currently known to accept such reports. Specifically, he needs the following: name and address of the station; the size of reel preferred by the station; the speed requested; minimum length of

the report; and the type of verification issued as a result of the report (card, letter, tape, or a combination of same). Any other pertinent information will also be gratefully received.

The data should be sent to Mr. Johansen c/o World Radio TV Handbook, 1 Lindorffsalle, Hellerup, Denmark.

DX Awards. POPULAR ELECTRONICS' DX Awards Program is now well under way, and will continue full speed ahead. (Complete details will be found elsewhere in this issue.) Will YOU be the first to qualify? Space permitting, we will try to list the awards given each month.

Keep in mind that you must have a WPE registration before you can qualify for the DX Awards. If you have not as yet received your Monitor Certificate, fill out the application form on page 99, and get it in the mail today!

DX Log. A new General Electric DX Log, consisting of sixteen 8½" x 11" pages, is now available. Send your request for a copy to your Short-Wave Editor at Box 254, Haddonfield, N.J., and please enclose 10 cents in stamps or coin to help cover mailing costs.

(Continued on page 107)

# **ENGLISH-LANGUAGE NEWSCASTS TO NORTH AMERICA**

All of the stations below specifically beam English-language newscasts to the U.S.A. The times may vary a few minutes from day to day.

COUNTRY	STATION	FREQUENCY (kc.)	TIMES (EST)
Australia	Melbourne	17,840, 15,315 9580	2030, 2130, 2230 0745
Bulgaria East Congo West Congo Czechoslovakia	Sofia Leopoldville Brazzaville Prague	6070 11,755 11,725 11,990, 9795, 9550, 7345,	1900, 2000, 2300 1630, 2100, 2230 2015
Denmark West Germany	Copenhagen Cologne	5930 9520 9735, 5980 9735, 6140	2100, 2230 1530 1920
Hungary Italy Netherlands	Budapest Rome Hilversum	9735, 6145 9833, 7220, 5960 9575, 5960 9715, 6085	0000 1900, 2230 1930, 2205 1625 (exc. Sun.)
Portugal Spain Sweden	Lisbon Madrid Stockholm	6035, 5985 6185, 6025 9360, 6130 17,840 9605	2030 (exc. Sun.) 2105, 2305 2215, 2315, 0015 0900 2215
Switzerland U.S.S.R.	Berne Moscow	6065 11,865, 9535, 6165 9650, 9570, 7330, 7320, 7290, 7280, 7250, 7240, 7200, 7180, 7170, 7150, 7130, 6100, 6070, 5960¹	0040

<sup>1.</sup> Not all channels are in use at any one time.

# By STANLEY LEINWOLL Radio Propagation Editor

# Short-Wave Broadcast Predictions

MAY 1963

---TIME (EST) --

THE COMBINATION of declining sunspot activity and the approach of summer will result in a trend toward 15 megacycles as the best daytime band for SWL DX'ing during May; as the days continue to lengthen, this band will stay open longer than in any month since last August. During the nighttime hours, the 7- and 9-mc. bands should be best for DX, showing a tendency toward higher usable nighttime frequencies characteristic of summer propagation conditions.

The many favorable comments received on our *Short-Wave Broadcast Predictions* are much appreciated. Since this is your column, any ideas you have that might improve it will always be welcome. And we will do our best to answer any questions about the ionosphere, sunspots, or radio propagation in general.


Between Eastern USA and:	00	0	2 0	4 0	6 0	8 1	0 12	2 14	4 1	6 1	8 2	0 2	2 24
Western Europe		7	7	7	9	15	15	15	15	15	11	11	9
Eastern Europe		7	7	7	9	11	11	15	15	11	9	9	7
South & Central America		11	11	11	11	15	15	17	17	15	15	11	11
Near East		7	7	7	9	11	11	11	15	15	11	11	9
North Africa		7	7	9	11	15	15	17	17	15	11	9	9
South & Central Africa		9	9	9	11	15	17	17	17	15	11	9	7
Australia & New Zealand		11	11	11	9	9	9	*	17	17	17	17	15
						<b></b> TI	ME	CST	)				
Between Central USA and:	00	0 0:	2 0-	4 00	5 0			CST		6 1:	8 2	0 2	2 24
Between Central USA and: Western Europe	00	0: 0:	2 0	4 00	5 01					5 1:	8 2	0 2	2 24
	00				5 01	B 10	) 12	14	1 10	5 1:	8 2 11 9		
Western Europe	00	7	7	9	11	15	15	15	1 10	11	11	9	7
Western Europe Eastern Europe	00	7	7	9	11	15	15	15	15	11	11	9	7
Western Europe Eastern Europe South & Central America	00	7 7 9	7 7 9	9	11 11 15	15 11 15	15 15 15	15 15 17	15 11 17	11 9 15	11	9 7 11	7
Western Europe Eastern Europe South & Central America North Africa	00	7 7 9	7 7 9	9 7 11 11	11 11 15	15 11 15 15	15 15 15 15	15 15 17 15	11 11 17 15	11 9 15	11 9 15	9 7 11 9	7 7 11 7

						<b>—</b> TI	ME	(PST					
Between Western USA and:	00	02	2 0	4 0	6 0	8 1	0 12	2 14	1	6 1	8 2	0 2	2 24
Western Europe		7	7	7	9	11	15	15	15	11	9	7	7
Eastern Europe		7	7	7	9	11	15	11	9	9	9	7	7
South & Central America	T	9	9	9	15	15	15	15	17	17	15	11	11
Africa		7	7	9	,11	15	15	15	11	11	9	7	7
Far East		9	9	9	9	11	11	15	17	17	15	15	11
South Asia		9	9	7	9	11	15	11	11	15	15	15	11
Australia & New Zealand	1	1	11	11	9	9	15	17	21	21	21	17	15

To determine the frequencies and times for best short-wave reception in the United States, select the table for the area you are located in, read down the left-hand column to the region you want to hear, then follow the line to the right until you are under the figures indicating your approximate local time. The boxed numbers will tell you the frequency band (in megacycles) to listen to during any 2-hour interval. Asterisk (\*) indicates that signals will probably not be heard.

# THE SUCKER

A Carl and Jerry Adventure in Electronics



CARL, Jerry, and Benny Winthrop, a fellow H-3 resident, were standing in the parking lot across from the residence hall of Parvoo University staring down at the bright May morning sunlight flooding the empty trunk of Benny's latemodel luxury sedan.

"I simply can't psych it out," Benny said, shaking his head. "This is the third time in a month thieves have cleaned out my trunk. First it was the spare tire; then it was a pair of shoe skates and some ice-fishing tackle; and now my portable typewriter and a suitcase full of clothes. It was late when I pulled in from home last night; so I decided to leave the stuff in the trunk until this morning. You can see what I found. They only left my new spare tire . . . What really bugs me is how they get in. There has never been any sign of prying or tampering with the trunk lock."

"What did the police say when you reported the other two jobs?" Jerry asked.

"They said the thieves probably had a key to fit my trunk. They explained that there are only so many basic lock patterns and there are millions of cars; so it's not unusual for one car key to fit several locks on other cars. Being an engineer, I didn't accept this as a fact without proof. I rounded up all the guys with car keys in the hall, and we formed a long line and tried our keys in every door and trunk lock on the lot. It was astonishing how many locks we could open."

"Then why don't you think the thieves used their key again?"

"First, because I had the lock changed while I was home. On top of that, I waxed the car; and when I started to insert my key in the trunk lock this morning, I noticed the key slot was still covered with paste wax. That trunk was not opened with a key last night, and—"

He broke off and gave an instinctive leap to one side as a young boy whizzed silently up behind him on a bicycle and came to a sliding, tire-screeching halt.

"Darn you, Butch!" Benny said angrily. "Someday you'll pull that stunt once too often, and I'll clobber you good."

Butch, a sixteen-year-old boy who liked to hang around the university campus, grinned up at Benny. "Temper, temper!" he said tauntingly.

"Hey, Butch," Carl injected quickly

to cool things off, "how come you're not home playing with that new tape recorder you were telling us your uncle gave you for Christmas?"

The boy's face clouded over. "Aw, Mom took it away six weeks ago. She would never believe Dad and me when we told her she snored; so one night when she was sawing away in front of the TV, I made a recording and played it back for her when she woke up. She got mad and said I couldn't have the recorder until I learned "to use it sensibly." She makes me sick."

"And you make me sick," Benny said, still angry because he had shown fear at the screech of the bicycle tire. "Suppose you get on your bicycle and pedal off just as fast as your fat little legs will carry you. I think your mother did the right thing."

"You would!" Butch said witheringly, but he leaped on his bicycle and pumped off down the street.

"You shouldn't lean on the kid that way, Benny," Carl said gently.

"I know it, and I'm ashamed of myself," Benny admitted; "but this thing has me all upset."

Jerry had been examining the trunk lock mechanism. "Benny," he said, "what's this doodad on the trunk lock catch that has a little hose going to it?"

"That's a vacuum cylinder that pulls the catch aside and lets the trunk lid pop up when a knob inside the glove compartment is pulled out," Benny explained.

"Maybe the thieves got into the trunk that way!" Carl blurted out.

"I don't think so," Benny answered with a shake of his head. "To do that, if the car had been sitting a little while, they would have to have keys for the car door, the glove compartment door, and the ignition switch. A storage tank on the car's vacuum system allows the trunk lid to be operated for a short time after the motor is shut off, but the vacuum soon leaks away. After that, the motor has to be started to open the trunk from inside the car."

"Have you tried using that glove compartment release lately?" Jerry asked.

"No, I practically never use the thing. Why?"

Jerry slammed the trunk lid shut and got into the car. "Let's drive away from

here," he suggested. "I hate to think so, but the thief could be someone in our residence hall who is watching us right now. I have an idea I'd like to check out with a little more privacy. Drive over to Marty's filling station."

WHEN THEY ARRIVED at the station, Benny tried opening the trunk lid with the knob in the glove compartment. The only thing that happened when the knob was pulled out was that the motor speeded up a bit, indicating that more air was being added to the intake mixture.

"I thought so," Jerry said. "Let's put the car on the hoist."

With the car on the lift, Jerry quickly found what he was seeking: a small rubber hose running along inside the car frame had been cut squarely in two. "That's how they did it," he said. "This is the hose that runs from the valve in the glove compartment back to the vacuum cylinder in the trunk. The thieves simply cut the hose and applied suction to the part running back to the trunk. That released the catch."

Carl applied his lips to the end of the tube and sucked on it until his eyes bulged, but he could not make the trunk lid pop up.

"It takes a little more suck than that," Marty, the station owner, who had been watching with interest, observed with a chuckle. The three boys got into the car and drove slowly back toward the residence hall while they talked over the matter.

"If I thought the joker would come back and suck on that tube with his mouth, I'd like to pull the end off inside the trunk and stick it into a bottle of castor oil—or something worse," Benny said harshly.

"That wouldn't do any good. We want to catch the thief if we can," Jerry replied. "Carl, do you still have any of those loud firecrackers your cousin bought for you on his way back from Florida?"

"Yes."

"Fine. Get two or three of them while I pick up some other things. Then let's drive down along the river and see if we can't fix up a little surprise for Benny's buddies."

The boys drove to a secluded spot

along the river and pulled the car over a depression alongside the road that permitted them to squirm underneath it easily. First, Jerry pulled the rubber hose loose from the vacuum cylinder in the car trunk and slipped it over the end of an old fountain pen barrel. The top had been cut off the barrel, and the rubber piston that worked back and forth inside was attached to the actuating leaf of a Microswitch. When suction was applied to the other end of the hose, the piston moved down the barrel and closed the Microswitch.


"So far so good," Jerry said as he removed a large photo flash bulb, some tape, and several lengths of wire from his pockets and laid them alongside the firecrackers on the floor of the trunk. Very carefully he wound several turns of fine resistance wire around the fuse of one of the firecrackers and placed the explosive on the grass. Long leads from the resistance wire were touched across the car's battery. Almost instantly the resistance wire became white hot and set the fuse to sputtering before the resistance wire burned in two. The firecracker went off with a terrific bang.

"That works fine, too," Jerry said with a grin of satisfaction as he started preparing another firecracker in a similar fashion. "Carl, suppose you fasten this firecracker up under the car toward the front where it can do no damage. Benny, you mount this flash bulb under the car very close to where the hose has been cut. I'll do the wiring so that the battery voltage will be applied to both the flash bulb and the resistance wire whenever suction on the end of the hose closes the Microswitch."

These arrangements were soon completed, but the boys made sure everything was taped securely in place and that no short circuits could occur.

"That's all there is to it," Jerry said, as he crawled out from beneath the car and brushed the leaves and grass from his clothing. "All you have to do, Benny, is park your car as close as you can to the residence hall. Then, when you hear that firecracker explode, heel-and-toe it down to the car as quickly as you can and grab anyone you see acting funny."

CARL AND JERRY had exams on tap the next day, and they had already **NEW FROM HEATHKIT** 



ONLY 57495

Includes \$20heavy-duty rechargeable battery!

Order a pair and save! Only \$139.95

Attention C3 fans f Here is a tremendous new value in a portable two way radio transceiver i . . . the new Heathkit GW-52. Nowhere will you find a temsceiver of such outstanding quality, with so many high performance features at so low a price i Designed for rugged duty and reliable two-way radio communications over extended ranges, the new Heathkit GW-52 features as powerful 10-bansistor, 2-diode circuit . . . Dong-range transmitter with 1-watt input . . sensitive superheterodyne receiver with // microvot sensitivity for 10 db signal-tenoise ratio . . . crystal-controlled transmitter and receiver . . built-in squeled and automatic noise limits for crisp, clear communications . . a heavy-duty 10-cell rechargeable nicke-cadmium baltery with 500 milliampere-hour rating that will outlast conventional balteries many times over . . built-in baltery with 500 milliampere-hour rating that will outlast conventional balteries many times over . . built-in baltery condition mater . . built-in baltery charger and many more! "Solid" communications may be established at ranges of three to five miles between units and even more when used with Class "D" CB stations or external antenna. Batteries may be charged from '11' VAC source with built-in charger or from 12 volt car battery. Eathery life is 1500 hours minum (89% receive, 10% transmit duty cycle) and life expectancy is as high as 5000 hours (over two years an normal workday use) . . . a tremendous savings in operating costs! Easy circuit board assembly. Complete with two-tones aluminum case, shoulder and elastic and save!

All GW-32 b.

Kit GW-52-2 (pair) 8 lbs., \$13 mo......\$139.95



FREE 1963 HEATHKIT CATALOG 100 pages, over 250 easy-to-bulld kits to fit your hobby, to give you better equipment at 50% savings. Send for your free copy today.

	c00	-
HEA	T 141	KIT

a subsidiary of Daystrom

HEATH COMPANY

BENTON HARBOR 10, MICHIGAN

Please Send My Free Heathkii Catalog

Name

City\_

Zone\_ State Prices & specifications subject to change without notice. Dealer & export prices slightly higher. used up several hours of study time. That meant they had to burn the midnight oil that night. In fact, it was actually a few minutes past midnight when their peaceful studying was abruptly interrupted by a splash of intense white light against the windows of their room, followed a second or so later by an explosion.

"The firecracker!" Carl exclaimed, dropping his slide rule and dashing for the stairs. The whine of a police siren greeted the ears of the boys as they rushed out the door of the residence hall and sprinted across the street toward

craftily, turning his head to one side.

"Your buddies here say you were!" a deep voice boomed out of the darkness. Two burly campus policemen came up holding a couple of cringing seventeen or eighteen year old boys by their collars. Benny, barefooted and in his pyjamas, also came limping up at the same time, and cried out in pain when he stubbed his toe against something lying beside his car. He stooped down and picked up a small tank of the sort used for propane gas soldering torches.

"Here's where the extra needed suction came from," Jerry said as he took



the parking lot. An old jalopy careened out of the parking lot on two wheels and took off down the street with a campus police cruiser in hot pursuit.

Carl and Jerry had almost reached Benny's car when a staggering, stumbling figure lunged into them. "Lemme go! Lemme go!" the slight figure screamed as he struck blindly at them with his clenched fists.

"Hey, it's Butch!" Carl exclaimed, as he pinioned the boy's arms down against his sides.

"Who is it?" Butch asked, peering myopically up into Carl's face. "I can't see. I'm blind."

"You won't be when the effect of that flash bulb going off right in your face wears away; but it would almost serve you right if you were," Carl said grimly. "Why were you robbing Benny?"

"Who says I was?" Butch asked

the tank from Benny and turned a valve on the top. Air could be heard hissing into the tank.

"Why did you do it, Butch?" Carl asked gently.

"Because I was sick and tired of being pushed around, told I could do this and couldn't do that," Butch sobbed incoherently. "She had no business taking away that tape recorder. It was mine. She didn't give it to me.

"I learned how that trunk lock worked hanging around a garage, and I figured out a way to open it. I used the vacuum pump at the physics lab at school to pump the air out of that discarded tank. When I told Hank and Joe there I could open a trunk without a key, they bet me I couldn't. I showed them on Benny's car, and then they took his spare tire. I didn't know they intended doing that, but I didn't much care because Benny is

bossy like my mom and his old man gives him anything he wants and lets him

keep it, too.

"We came back two other times and got some more stuff. Tonight we were going to get that new spare tire I saw in the trunk this morning, but when I connected the tank to the hose and opened the valve, a terrible bright light flashed in my eyes and someone shot at me with a shotgun. I couldn't see, and my pals over there ran off and left me," he finished bitterly.

"Come on," one of the policemen said, taking Butch by the arm. "Let's get you three birds down to the station and call

your proud parents."

AS the tail lights of the squad car disappeared down the street, Carl, Jerry, and Benny looked after it thoughtfully.

"I almost wish our trap hadn't worked," Benny finally said hoarsely.

"No, it's better this way," Jerry decided. "If Butch had gotten away with it, he would have figured he was too

smart to be caught and be well started on a life of crime. The court may not be too hard on him because of his youth and good past record, but he certainly will have to walk the straight and narrow from here on in."

"I guess he did it because he was mad at his mother for taking away his tape recorder without good reason," Benny offered.

"That was his childish reasoning," Carl agreed. "No one escapes injustice all the time, and he naturally resents it when it happens; but if he ever hopes to call himself a man, he doesn't try to take his resentment out on all law and order."

"It took a good bit of thinking to figure out how to open the trunk," Benny commented. "It surely is a shame when a kid has a bright mind like that and uses it to get himself into trouble."

"Yeah," Jerry agreed as he idly opened the valve on the little tank and listened to the air rushing in. "Poor Butch not only used a sucker; he was a sucker!"

# BUILD THE MPX


(Continued from page 73)


ments from one channel only, and a phone call to the station will tell you the channel. If this is the case, listen to the other channel (where no signal should be heard) and adjust L2 for a minimum.

10. The final step is to lean back and enjoy FM—in sterec.

Let's not kid one another—this is a hard project. But every effort has been made to provide accurate details and drawings. So, if you're an old hand looking for a beautiful piece of equipment to build, here you are!

Your MPX adapter should look like this after the wiring has been completed—assuming that you duplicate the author's chassis. The complexity of wiring is vastly simplified by the use of Vector mounting posts and turrets. The coils are scramble-wound and not as difficult to make as might be imagined. Be sure to mount the coils and turrets in the order outlined.





# Send POPULAR

**Every Month** 

**ELECTRONICS** 

NAME
ADDRESS
CITYSTATE
Check one:
☐ 3 years for \$10
☐ 2 years for \$7
☐ 1 year for \$4
in the U.S. and possessions.
☐ Payment Enclosed ☐ Bill Me
Foreign rates: Canada and Pan American Union countries, add .50 per year; all other foreign countries, add \$1 per year.
☐ New ☐ Renewal
Mail to:
POPULAR ELECTRONICS
Dept. 7992, 434 S. Wabash Ave.

Chicago 5, 111.

# On the Citizens Band

(Continued from page 79)

club members provided communications between 14 check points and base headquarters. Besides their assigned duties, members were called upon for traffic control, first aid, and the organizing and conducting of search parties. The CCCBRC was com-

mended for "a job well done"!

The Little Egypt Citizens Band Radio Club of Wayne, Ill., has told us about a "radio-controlled" play produced by the Beta Club of Wayne City High School. It seems the play ("A Night of TV") was coordinated by the use of CB radio at three points of control: lighting and sound, curtain, and projector. CB'ers Verdaine and Nancy Hooper, and club sponsor Larry Elliott, used one base unit and two walkietalkies. The production employed taped music, slides, and live performances without interruption, much the same as a complete TV production would do. The CB experiment was acclaimed a success, as was the play. Soooo, CB has started to go to the theater

Via the Oregon Grapevine, Inc., Portland, Ore., publicity chairman LaVerne (18Q0295) Hoffman reported on the recent March of Dimes Telerama telecast over KATU-TV in Portland. Guest stars for the 21-hour event included Jayne Mansfield, Jim (Mr. Magoo) Backus, Will (Sugarfoot) Hutchins, and Bruce Yarnell of TV's "The Outlaws!" During the drive, 14 CB members of the Oregon Grapevine, and taxi units in the city, participated in collecting over \$35,000 for the March of Dimes. Besides this worthwhile cause, Verne informs us that the Grapeviners are available for service to any non-profit organization in the Portland area. They may be contacted through P.O. Box 4261.

Now, how about that picture you were going to send us this month, along with your club decal, a sample membership card, and a few words about your club's operation? You might very well find the information printed on these pages in a future issue. And don't forget to place us on your club newspaper's monthly mailing list. Upcoming CB Jamboree information should be forwarded to this column well in advance in order to get the Jamboree some exposure before the event takes place.

So why not drop us a line now? Mail all information to Matt P. Spinello, CB Editor. POPULAR ELECTRONICS, One Park Avenue, New York 16, N. Y.


Matt. 18W4689

# POLACOLORI

photography's most dramatic achievement in 1963 is covered thoroughly and concisely in this unique new publication: POLAROID LAND PHOTOGRAPHY

The editors of Popular Photography have wrapped up the whole field of "instant" photography in one handy package—with particular emphasis on Polaroid's revolutionary new color film, A special 16-page section on POLACOLOR brings you

- a provocative symposium by five pros what they think about this new film that Ansel Adams has called "an astounding technological achievement"
- the inside story on how the concept of POLACOLOR came to be: from its beginnings in the laboratory to the finished film
- the "basics" of POLACOLOR photography: when and where to use it, how to get better pictures with it





complete coverage, as well, on:

BLACK-AND-WHITE POLAROID PHOTOGRAPHY the cameras that make the miracle work, the fine points of technique, types of black-and-white film that are available, equipment, accessories, and 101 uses for Polaroid photography.

PLUS: how you can get free newsletters from Polaroid Corporation

Ziff-Davis Publishing Co. Dept. PLP One Park Avenue New York 16, New York	PE-53
NAME	
ADDRESS	
CITYZONE_	STATE

# NOW ON SALE

You can pick up your copy of the complete handbook of Polaroid photography, POLAROID LAND PHOTOGRAPHY, at your favorite newsstand or photographic supply store. Or get your copy by filling in this coupon, and enclosing \$1.00, the cost of the publication, plus 15¢ to cover mailing and handling charges (Canada and foreign countries, \$1.25 plus 25¢ postage).

# The Tube Family Tree

(Continued from page 50)

to breakage than glass types. Special shapes were designed for high-frequency tubes to reduce electrode leads to minimum length . . . such as the now-famous *Acorn* tube. Still later, miniature 7-and 9-pin glass types were developed.

Today, the miniature glass tube is the most popular general type, although several new types of construction have been

introduced in recent years.

Pentagrid Converter. As radio receiver circuits became more and more complex, multi-purpose tube designs became increasingly popular. The use of these permitted more compact receiver chassis layouts without, at the same time, compromising circuit sophistication. Some of these multi-purpose units were (and are) simply the elements of two or more tubes combined in a single envelope, but some special types were developed, the most popular of which is the pentagrid converter.

The pentagrid converter has, as the name implies, five grid structures. Its



primary application is in superheterodyne receivers, where it is used as a combination local oscillator and mixer.


In operation, the cathode, control grid, and screen grid are used as

the essential elements of a "triode" tube with appropriate components to form an oscillator. The incoming r.f. signal is applied to the second control grid (grid 2), which is shielded by the two-element screen grid. The cathode-to-plate electron stream is common to both control grids, hence the locally generated signal and incoming r.f. signal are combined in the stream and electrically "mixed" by the time the stream reaches the plate.

The Compactron. Developed primarily for TV applications and representing the present-day "ultimate" in multi-purpose tubes, the *compactron* is a squat, 12-pin tube with a glass envelope similar to

that employed with 7- and 9-pin miniatures (but broader) and may combine the functions of as many as three or four different tubes in a single unit.

Ceramic Tubes. An ultra-miniature type designed for high-frequency applications, ceramic tubes are made up



As the internal structure of vacuum tubes became more complex, the necessity arose to provide pin connections. Here are some examples of the changing styles from 1925 to 1963. Along the back row (left to right); 4-pin and 5-pin tubes, circa 1925-1935; and the octal, 1935-19—. In the front row: the loctal (left), and the popular 9-pin miniature tube.

"sandwich-fashion" with alternate metal electrodes and ceramic spacer-insulators. They are used primarily in VHF and UHF receiver designs, in radar equipment, and in similar applications, although a few types have been designed for TV receiver and FM set work.

The Nuvistor. Just as the compactron represents the present-day ultimate in multi-purpose tube construction, the nuvistor is the latest version of the metal envelope tube popular a few years ago. Nuvistors are manufactured in the basic generic types (triodes, tetrodes, etc.) and are extremely small physically . . . not appreciably larger, in fact, than the typical transistor and actually smaller than some power transistor types. They are especially well suited to compact receiver design and are used extensively in TV, FM, and VHF receivers.

Part 2 of this article will explore the transmitting tube "branch" of the tube "family tree," as well as the development of various types of phototubes and cathode-ray tubes.

# SHORT-WAVE MONITOR CERTIFICATE APPLICATION

To become a Short-Wave Monitor registered with POPULAR ELECTRONICS, just follow these simple directions:

- 1 Fill out the form below. (You must be a shortwave listener presently active in the hobby to be eligible for a Short-Wave Certificate.)
- 2 Send us 10 cents in coin to cover the cost of the certificate as well as the handling and registration

costs. If you live outside the United States and cannot obtain U.S. coins, sand either 15 cents in Canadian currency or two International Reply Coupons (IRC's).

3 Insert the application form, coins (or IRC's) and a stamped, self-addressed envelope in another envelope and mail it to:

Monitor Registration, POPULAR ELECTRONICS One Park Avenue, New York 16, N. Y.

(Please Print)			Ham Call-Area Prefix
Address	City	Zane	State
Receivers Make		Model	
Make		Madel	
Principal SW Bands Monitored		Number of QSL Cards Received	
Type of Antenna Used			
Signature		Date	

# TV-RADIO Servicemen or Beginners... 7-Volume Job-Training Set on 7-Day FREE TRI



The First **Proctical** TV-RADIO-**ELECTRONICS** Library!

Like Having An Electronics Expert Right At Your Side!

# Answers ALL Servicing Problems QUICKLY . . . Makes You Worth More On The Job!

Put money-making, time-saving TV-RADIO-ELECTRONICS know-how at your fingertips—examine Coyne's all-new 7-Volume TV-RADIO-ELECTRONICS Reference Set for 7 days at our expense! Shows you the way to easier TV-Radio repair—time saving, practical working knowledge that helps you get the BIG money. How to install, service and align ALL radio and TV sets, even color-TV, UHF, FM and transistorized equipment. New photo-instruction shows you what makes equipment "tick." No complicated math or theory—just practical facts you can put to use immediately right in the shop, or for ready reference at home. Over 3000 pages; 1200 diagrams; 10,000 facts!

SEND NO MONEY! Just mail coupon for 7-Volume TV-Radio Set on 7-Day FREE TRIAL! We'll include the FREE BOOK below. If you keep the set, pay only 35 in 7 days and 35 per month until 327.25 plus postage is paid. Cash price only \$24.95. Or return set at our expense in 7 days and owe nothing. Either way, the FREE BOOK is yours to keep. Offer limited, so act NOW!

"LEARNED MORE FROM THEM THAN FROM 5 YEARS WORK!"

"Learned more from your first two
volumes than from 5 years work."
—Guy Bliss, New York
"Swell sat for either the service-man or the beginner. Every service
bench should have one."—Melvin
Masbruch, Jowa.

## FREE DIAGRAM BOOK!

We'll send you this big book, "150 Radio-Television Picture Patterns and Diagrams Explained". ABSOLUTELY FREE just for on 7-Day FREE TITAL STATE Shop Library on 7-Day FREE TITAL STATE SHOP Library servicing time by reading picture-patterns, plus schematic diagrams for many TV and radio sels, Yours FREE whether you keep fadio sels, Yours FREE whether you keep TODAY!

ELECTRICAL SCHOOL

1455 W. Congress Parkway Best. 53-PE Chicago 7.

1-EVERYTHING ON TV RADIO PRINCIPLES! 300 pages of practical explanations; hundreds of illustrations.

VOL. 2—EVERYTHING ON TV-RADIO-FM RECEIVERS; 403 pages; fully illustrated.

VOL. 3—EVERYTHING ON TU-RADIO CIRCUITS! 336 pages; hundreds of illustrations, circuit diagrams.

VOL. 4-EVERYTHING ON SERV-ICING INSTRUMENTS! How they to the thousand them they to use them. 368 to illustrated. VOL. 5-EVERYTHING ON TV TROUBLESHOOTING! Covers all types of sets, 437 pages; illustrations, diagrams.

VOL. 6-TV CYCLOPEDIA! Ouich and concise answers to TV priems in alphabetical order, cluding UHF. Color TV and Transistors; 868 pages.

**VOL. 7---TRANSISTOR CIRCUIT** HANDBOOK! Practical Referen covering Transister Applications; over 200 Circuit Diagrams; 410 pages.

BOOKS HAVE BRIGHT, VINVL CLOTH WASHABLE COVERS

FREE BOOK-FREE	TRIAL	COUPON!
----------------	-------	---------

**Educational Book Publishing Division** COYNE ELECTRICAL SCHOOL

1455 W. Congress Parkway, Dept. 53-PE, Chicago 7, III. Yes! Send me COYNE'S 7-Volume Applied Practical TV-RADIO-ELECTRONICS Set (or 7-Days FREE TRIAL per offer, Include "Patterns & Diagrams" book FREE:

7	Name	,		٠				,									A	g	e		
	Addres																				

7	Attutess				
	City			Zone	State
i	Check	here	lf you w	rant Set sent	C.O.D. Coyne pa

Guarantee.

ď

п

# Our Friends—the Robots

(Continued from page 44)

dren: combination baby-sitters, tutors, confidantes, and all-around good chums. More recently the idea has been extended to the robot as a handy helper around the home. He would answer the phone and take messages, help with the budget and other problems, remind us of our appointments, and so on.

Only the child's companion idea has been implemented so far, and this on a far more childish scale than proponents of the notion had in mind. Toy manufacturers have come up with a variety of walking, talking, command-obeying robots that are mighty popular at Christmas time. Shaped in the best science fiction movie tradition, with halting awkward stride and impressively blinking lights, these junior robots have one big flaw in that they cannot defend themselves. The death rate is terrific.

Robot Animals. When we leave the world of mechanical men for mechanical animals, we find some very impressive robots. Brain expert Dr. W. Grey Walter of England's Burden Neurological Institute has built a number of electromechanical beasts physically resembling turtles. Dr. Walter prefers names like machina speculatrix, for their apparent ability to speculate.

Although equipped with only two "brain cells," the first of these animal robots was capable of several responses to outside stimuli. Using its sight and touch organs, it circled curiously about a room, backing away from obstacles and shunning uneven surfaces. Seeing itself in the mirror, machina speculatrix almost seemed to preen. When it got hungry (because of waning storage batteries), the robot turtle sought out its den to feed on an electrical outlet!

Walter created a more intelligent machina docilis that could learn, and "CORA," for Conditioned Reflex Analogue. CORA, like Pavlov's dog, learned from hearing a whistle and from being kicked. She also exhibited frustration in the face of conflicting orders, a creditable performance for a six-celled brain.

Fellow Britisher W. Ross Ashby built

a homeostatic robot which demonstrated, among other remarkable qualities, that of "ultra-stability." A conventional aircraft robot pilot is connected to the controls in such a way that displacement of the plane from normal will bring about a proper righting force. If the controls were hooked up backward, however, the robot would blindly fly the plane to disaster. Not so the ultra-stable robot, or homeostat. It will seek a stable position no matter how it is wired, much as man adapts to a radically changing environment.

An interesting robot animal was built by communications expert Claude Shannon. On a visit to England he blundered his way through a famous hedge maze in about 20 minutes and got to thinking about such a problem in relation to telephone switching circuits, his own province. Shannon labored and brought forth a mouse. This was a very special mouse, however, and it could run a maze in remarkable fashion. The maze consisted of 25 squares with removable partitions that made possible a million different routes. Placed on any square, the robot mouse could find his way to the cheese in about two minutes of trial and error bumping. On the second run it followed an errorless direct route in the fantastic time of 15 seconds! This is a feat far superior to that performed by any real mouse-or man!

Shannon's mouse was named "Theseus" for the ancient Greek who successfully negotiated another maze in another time. No robot, Theseus was human enough to require a ball of yarn to find his way through the labyrinth. But the idea of robots is as old or older than Theseus. The Iliad describes golden, three-wheeled mechanisms that served as information carriers for the God Haephaestus, and the Old Testament tells of "golems" who were early-day robots run amuck.

It is often difficult to tell which came first, fact or fiction, and real mechanical men have almost as long a history as the stories about them. Eli Whitney and his plaintive cry of "Keep your cotton-picking hands off my gin!" were contemporary with the doomed Dr. Frankenstein; and the year the play R. U. R. introduced the word "robot" to the world, the first automatic factory

for turning out chassis for cars went into operation in the United States.

The scratchings of the machines on the wall were so obvious by 1946 that an article in *Fortune* contained the disquieting news that "the human machinetender is at best a makeshift." Two important developments were described as part and parcel of the new kind of factory. One was the electronic computer for monitoring and controlling operations; the other was the robot "handarm" to implement these orders.

Age of the Robot. Robots, then, have not burst full-blown upon the current scene but have a long, seesawing history in which science and fiction have tried to outdo each other. We are, however, entering the important phase of "robotry"—a phase which has had to wait for a number of factors to be right. Among these are economic need, maturing of concepts and technology, and popular acceptance. Where historically the robot has been employed as mechanical bogeyman and stuntman, we are now seeing him gainfully employed.

Man's inherent laziness caused him to create the robot; his guilty conscience makes him fear it. However, where once we worried about machines going wild with destructive results, and searched our souls to justify this tampering in the domain of the Almighty, most of the fear today is more realistic. While few advocate stoning the machines and killing their builders, most recognize that this phase of the industrial revolution is not without its painful upsets.

Granted that we need automation and its computers and robots, and that the alternative is to "give us all pointed sticks and have us go plant rice in the paddies," the technological unemployment being discussed is no union-inspired bugaboo. Integration is *the* topic today, and perhaps we should include the integration of the machine into society.

One ghost should be laid to rest, however: the fear that thinking robots will make our own brains wither away. Years ago many predicted such a fate for our muscles when mechanical transportation became widespread. These doomsayers forgot the old-time cowboy who wouldn't walk across the street if his horse was within a mile; they couldn't know that the first four-minute mile, seven-foot

high jump, and fifteen-foot pole vault would come long after man would supposedly have atrophied into two hands to grip a steering wheel and a right foot to push the gas pedal. For the same reasons, our brains are not going to shrivel either. Electronic computers have already freed scientists of much drudgery so that they can spend more time on true creativity. Thus, our brains are actually *more* productive.

As the number of robots grows, and they even learn to reproduce themselves, the question is no longer whether or not they are going to take over. It is simply how we are going to get along with them now that they are doing it. Assembly line worker TransfeRobot 200 is a case in point. As mentioned earlier, the TransfeRobot's annual "dues" are being used to finance intelligent studies of the problem in a foundation set up by U. S. Industries. Inc., and the International Association of Machinists. Such studies, we hope, will show that dictionary definitions to the contrary, the robot has a heart after all.

# Hi-Fi Lab Check

(Continued from page 75)

to fall off more than expected, with a rise in total harmonic distortion.

At 10 watts output, the hum level was -70 db down. Crosstalk from phono to tuner was nil and crosstalk between channels was -54 db at 1000 cycles and -48 db at 10,000 cycles.

IN CLOSING: The HK-208 is not a particularly easy amplifier to build, and the average hobbyist should expect to spend about 24 hours on its construction. A reasonable familiarity with transistorized circuits could reduce this figure by a couple of hours.

The circuit design is such that the HK-208 works best with 4-ohm speakers and should be used with such speakers if at all possible. Although slightly lacking in the extreme highs, the HK-208 has low distortion and excellent power handling capabilities at moderate volume levels.

# **Transistor Topics**

(Continued from page 82)

is set on the frequency of the L/C tuned circuit. Accuracy of the measurement obtained depends on (a) the signal generator's calibration, (b) the skill of the operator in obtaining a precise resonant peak reading, and (c) the care taken to avoid stray lead capacitances when connecting the tuned circuit.

"Leaf" Transistors. A new process for the production of planar silicon transistors has been developed by the Semiconductor Division of the Bendix Corporation (Holmdel, N.J.) which utilizes a "leaf"-shaped configuration, as shown in Fig. 4. Initially, the process is being applied to the production of two types of medium-power transistors designed for



Fig. 4. This drawing, based on a microphotograph, shows the "leaf" configuration of the new line of Bendix planar transistors, with base and emitter leads attached.

operation up to 200 mc. In the future, it will be applied to higher power units and to integrated microcircuitry.

According to Bendix, the development of this new process represents a primary step in their planned expansion into the silicon device market. In the past, the firm has concentrated on the production of germanium-based units. Additional future silicon devices, still in the developmental stage, include silicon-controlled rectifiers, power rectifiers, and varactor diodes.

Product News. Motorola Semiconductor Products, Inc. (5005 East McDowell Rd., Phoenix 8, Arizona) has announced several new products, including two types of high-speed, high-current epitaxial transistors and a line of molded diode and rectifier assemblies. The new transistors, types 2N2381 and 2N2382, are pnp germanium units claimed to be the fastest devices of their type available. The new molded diode line includes both standard EIA and custom-built units. Basically, the assemblies are multiplerectifier or zener diode circuits-such as a series string, full-wave bridge, zener clipper, etc.—encapsulated to form a compact, unitized device ready for soldering into a circuit.

A transistorized television camera has been developed by General Electric (Syracuse, N.Y.). Designed especially for studio use, the new camera costs about 50% less than a comparable image orthicon camera due to the lower price of the vidicon tube used. It has lower power requirements than a conventional camera, too, due to the use of the transistorized circuitry, and, according to the manufacturer, has a reliability several times greater than that of tube-operated units. Performance-wise, the camera meets or exceeds established EIA standards; it features a 700-line horizontal resolution and 10-mc. bandwidth. Its expected application is in the coverage of news, panel and quiz type shows.

Clevite Transistor's Palo Alto Unit (1801 Page Mill Rd., Palo Alto, Calif.) is now producing a series of high-frequency power transistors with collector dissipation ratings up to 60 watts and frequency-handling capabilities to 150 mc. The units are especially designed for portable transmitters, mobile radio systems, and satellite communications. Full technical data on this series, identified as the "3TX" line, is available through Clevite distributors or directly from the manufacturer.

Two low-level, low-noise transistors have been announced by Fairchild Semiconductor (545 Whisman Rd., Mountain View, Calif.). Designated as types 2N2483 and 2N2484, they are double-diffused silicon planar devices intended for use in low-noise high-performance circuits at frequencies from audio through r.f. Both devices come in the

standard TO-18 package. The 2N2483 has a typical noise figure of 2.0 db, while the 2N2484 has a noise figure of only 1.8 db.

It seems we've reached the end of another column, and it's time to sign off again. We had planned to include a listing of semiconductor manufacturers for reference purposes in this month's column, but space requirements demand that we put it off until next month. See you then . . .

-Lou

# Alphabet Quiz Answers

(Quiz on page 76)

- A 8 Class A amplifiers use a biasing level which permits plate current to flow continuously when an a.c. signal is applied to the grid.
- B 3 The B battery is used to supply the plate voltage for battery-operated tubes.
- C 9 Operating temperatures for electronic devices are often given in degrees celsius (°C), formerly known as the centigrade scale.
- E 7 The E layer of the ionosphere 50 90 miles up provides daytime over-the-horizon short-wave radio reception.
- L 10 An L section choke input filter is used in full-wave, high-current power supplies such as those employing mercury vapor rectifiers.
- Q 1 The Q of a coil is a figure of merit representing the ratio of its reactance to resistance at a specific frequency.
- S 5 An S-meter is a relative signal strength indicator on radio receivers, calibrated in "S" units from 0 - 9, and in db above S-9.
- X 2 X-ray radiation is produced in a Roentgen tube when a high-velocity electron beam strikes a tungsten target.
- Y 6 The Y connection of transformer secondary windings provides three-phase power in which the line-to-line voltage equals 1.732 times the line-to-ground voltage.
- Z 4 The Z-axis input of an oscilloscope permits intensity modulation of the electron beam by applying the signal to the grid-cathode circuit.







A Non-Profit Institute

# "Hitch your wagon" to ELECTRONIC ENGINEERING TECHNOLOGY

The Aerospace Age and advancing automation in industry offers prestige-careers for the electronic-trained. ELECTRONIC ENGINEERING TECHNOLOGY opens opportunities in virtually every type of activity; communications, computers, radar, aviational and navigational aids, industrial controls, guided missiles, etc.

EMBRY RIDDLE graduates obtain Associate of Science degrees in Electronic Engineering Technology in only six 15-week trimesters. This means substantial savings in tuition and maintenance costs and also pays handsome dividends in earlier earnings. Small classes. Personalized training. Ideal climate. Placement help for graduates. Write for Bulletin and full information to Director of Admissions.

	Founded 1926	_
	Embry Riddle AERONAUTICAL INSTITUTE DIRECTOR OF ADMISSIONS Embry-Riddle Aeronautical Institute Aviation Building, Miami 52, Florida	PE-53
ļ	Print Name	_
i	AddressAge	_
ĺ	CityState	

# EARN Electronics DEGREE

You can earn an A.S.E.E. degree at home. College level HOME STUDY courses taught so you can understand them. Continue your education, earn more in the highly paid electronics holistry. Missiles, computers, transistors, automation, complete electronics. Over 27,000 graduates now employed. Resident school available at our Chicago campus—Founded 1934. Send for free catalog.

AMERICAN INSTITUTE OF ENGINEERING & TECHNOLOGY
1137 West Fullerton Parkway, Chicago 14, 111.

# ELECTRONICS

Train in the new shop-labs of the world famous

ELECTRICAL SCHOOL on a
quarter of a million dollars
worth of equipment. Est. 1899—Non-Profit Institute.

Courses: Electronics • Electricity • TV-Radio.

Use this coupon to get our free book
"YOUR OPPORTUNITIES IN ELECTRONICS"
COYNE ELECTRICAL SCHOOL Educ. Serv. Dept. 53-M
1501 W. Congress Parkway, Chicago 7, III.

1501 W. Congress Par	Congress Parkway, Chicago 7, III.	line.
NAME		
ADDRESS		
		4000

Unlike most other schools, we do not employ salesmen.

May, 1963

# NEVER FAIL— ZONE YOUR MAIL

The Post Office has divided 106 cities into postal delivery zones to speed mail delivery. Be sure to include zone number when writing to these cities; be sure to include your zone number in your return address—after the city, before the state.

# ALL BAND AMATEUR RADIO TRAP ANTENNAS!

Reduces Interference and mitters. Guaranteed for 500 mitters. For moviee and all class addo amateurs! Eliminates 5 separate antennas with better performance instanteed, 80:40-20-16:10 meter bands. Complete 102 ft. \$14.95 dis-2010. In the property of the for worlds wide short wave reception) mitters and for the formance of the formal for the formal fo

# TRANSISTORIZED HI-FI/STEREO AMPLIFIERS

NOW AVAILABLE — after more than two years of research and field testing—an all transistorized amplifier for those who want the finest in listening pleasure at a moderate cost. The secret's in our exclusive VARIABLE COMPENSATION CIRCUIT. For further information and free brochures write, SOUTHEAST TECHNICAL ENTERPRISES, 1107 N. Garden Clearwater, Fla.

# **ELECTRONICS for AEROSPACE**

A 2½ year course aimed directly at important technician's positions in the critical AEROSPACE/ELECTRONICS Industry CATALOG E

ACADEMY OF AERONAUTICS LAGUARDIA AIRPORT, Flushing 71, New York

# Across the Ham Bands

(Continued from page 85)

%"-diameter brass rod (a #10 brass machine screw can be used). Keep the three pieces in a straight line during this operation.

Solder a contact to one side of the "U"-shaped spring, and then solder the other side of this spring to the side of the 234" brass rod (machine screw) opposite the vibrating spring.

Mounting the Parts. Bend a  $6\frac{12}{9}$ " x 1" piece of #12 or #14 aluminum into a 2" x  $1^3$ ; "U" bracket with  $\frac{12}{9}$ " mounting feet, and mount it as shown. Now, insert a  $2\frac{12}{9}$ "-long 6-32 machine screw through the center hole in the "U" bracket, through the threaded hole in the  $\frac{12}{9}$ " brass control shaft, and out through the matching hole in the Bakelite base. This screw acts as a pivot for the control shaft. Turn it until the control shaft is centered on it, and then anchor it in place with a nut.

The ¼"-square metal pillars that support the key's various adjusting screws and fixed contacts were salvaged from an old surplus TU-5 tuning unit, cut to a length of 1¼", and drilled and tapped to accommodate the mounting and adjustment screws. Similar items can be found in most spare parts boxes.

The four contacts (two for dots and two for dashes) can be salvaged from an old relay or cut from a small (foreign) silver coin. Solder the contacts



Bob White, WV2YYO, Midland Park, N.J., rates New Mexico as his best DX although he has worked 20 other states. His tools? A Heathkit DX-40 transmitter and a well-aged Hallicrafters "Sky Buddy" receiver share time with a 40-meter dipole antenna.

to the key where indicated (see photo), aligning them carefully. Connect the two fixed contacts on the pillars to one input binding post, and the other post to the key's center pivot screw to complete the wiring.

Finally, screw the plastic control paddle to the control shaft. For a speed weight, place a 36" to 14" shaft reducer on the vibrating shaft (the #10 brass machine screw). For the centering springs, which are positioned on 8-32 bolts as shown, you can use the coil springs from old battery clips. The coil springs should measure 36" x 14".

Adjustment. Set the back stop so that it just touches the vibrating lever and vary the other adjustment bolts until a string of eight to ten dots is formed when the control paddle is pushed to the right, and dashes can be formed manually by pushing it to the left. If you wish, try different centering springs to give the key exactly the "feel" you like. Then start practicing!

# **News and Views**

Paul Parks, KØBNG, 1113 19th St., Sioux City, Iowa, really shook up the net control station the other night when he reported into the local 6-meter net as "BICYCLE MOBILE." He was using a Heathkit Sixer mounted on his bicycle, powered by a storage battery and two heavy-duty B batteries, and feeding a 54" automobile antenna. Paul gets good reports from this installation and also uses the Sixer as a base station. . . . Bill Pellerin, WN5EBB, 642 Ockley Drive, Shreveport, La., has worked 24 states, Canada, and Cuba with his Heathkit DX-20 transmitter, National NC-125 receiver, and long-wire antenna. Twenty-one of the states and the Canadian QSL'ed. . . . Charlie Wooten, 1123 Grace Ave., Panama City, Fla., forgot to give us his call letters; nevertheless, he has been keeping all the Novice bands hot. On 80, 40, and 15 meters, he uses a Heathkit DX-35 transmitter to feed 80- and 40-meter dipoles and a Hy-Gain 3-element, 15-meter beam; on 2 meters, his Heathkit Twoer feeds a home-brew, 3-element beam. QSL cards from 33 states of the 41 he has worked, and from Hawaii, the Congo, and a couple of South American countries decorate his shack walls.

Donald E. Simonsen, DJØIR, Parkstr. 47, bei Brcssler, Kassel, 35, West Germany, an American student in Germany, would like to give some Novices their first DX contacts. He hears many of them—some with very low power—and feels that they would work more DX if they had better receivers or listened more carefully. Don operates on 80, 40, and 15 meters using a Johnson Viking Valiant transmitter and a Hammar-



# engineering degree in 27 months

Enjoy better income . advancement. Major corporations visit us regularly to interview and employ seniors. BACHELOR OF SCIENCE IN 27 MONTHS in Electrical. Mechanical, Aeronautical, Chemical, Civil Engineering. IN 36 MONTHS in Business Administration. Small classes. More professional class hours. Well-equipped labs. Campus. Modern doims. New library. Moderate costs. Founded 1884, Enter June. Sept., Jan., Mar. Write J. D. McCarthy for Catalog and "Your Career" book.



# **B. S. DEGREE IN 36 MONTHS**

INDUSTRY AND GOVERNMENT NEED 50,000 NEW 1.NSINEERS EACH YEAR!
Accelerated year-round program puts you in the job-market a whole year
early! Accredited. Aerospace, Chemical, Civil, Electrical, Mechanical, Electronics; Math. Chemistry. Physics. Also diploma in Englavering in 27
months. Quality instruction; widely recognized, Graduates employed from
coast to coast. Self-shelp program. Moderate rate, Start June, Sept., Jan.
March. Catalog: 1614 E. Washington Blvd., Fort Wayne 2, Indiana.



# MOVING?

# ATTACH LABEL HERE

If you ve recently changed your address or plan to in the near future, be sure to notify us at once. Place magazine address label here and print your new address below.

# **NEW ADDRESS:**

Name	PLEASE PRINT	-
Address		-
City	Zone State	_

# PLEASE FILL IN MOVING DATE BELOW

If you have any other questions
about your subscription
be sure to include
your magazine address label
when writing us.

Mail to: POPULAR ELECTRONICS, 434 So. Wabash Ave., Chicago 5, III.

lund HQ-140X; his antennas are dipoles hanging vertically out of his apartment window. Don promises to answer all letters from hams. . . . Ruth Villasana, WB6BNP, 421 Myrtle St., Glendale 3, Calif., just knocked the "N" out of her call letters. She operates a Heathkit Pawnee transceiver at 18 watts input; a twin-5 rotary beam, 40' high, gives Ruth a powerhouse signal in the Los Angeles area. . . . As he waits for his General Class license to arrive. Bob Galombiewski. WN9DDN/WA9DDW, 7870 Cresett Drive, Elmwood Park 35, Ill., has quite a record. Working all Novice bands and six meters, he has amassed 1536 contacts and over 500 QSL cards from 43 states-40 confirmed. Bob's antenna farm grows 40- and 15-meter dipoles, a 6-meter "halo," and a 2-meter beam: a Hallicrafters SX-140 transmitter does the electron agitating on 80, 40, 15, and 6 meters. A Heathkit AR-3 does the receiving on these bands (with a converter on 6). and a Heathkit Twoer handles two meters.

If you are in the vicinity of Greenville. S.C., look in on the Blue Ridge Radio Society's annual Hamfest to be held May 5 at Paris Mountain State Park. For further info or to order tickets, write to L. H. Gregory, W4VWW, Secretary, 111 Coleman Ct., Greenville, S.C. . . . Stephen Borg, KN1YFO, 57 Hartford Terrace, Springfield 8, Mass., works 40 and 15 meters with a Heathkit DX-60 transmitter, a 15-meter "demi-quad" antenna, and a 40-meter di-pole antenna, plus a Hammarlund HQ-110 receiver. Steve prefers 15 meters, where he has worked four different countries; he also has 23 states confirmed. . . . Edgar Lambert, WN4LVB, 1604 Harrington Rd., Elizabeth City, N. C., has worked four states in his first two weeks on the air. His present tools are a Knight T-60 transmitter and R-55 receiver abetted by an 80-meter dipole and a 33' end-fed wire. Ed also has his eyes on some 2-meter gear.

Mike Le Fan, WN5EQQ, 1802 South 13 St... Temple, Texas, has been on the air for two months and has made about 50 contacts in 12 states-nine confirmed. Mike uses a Hallicrafters HT-40 transmitter, an S-38E receiver, and a 40-meter dipole. Mike is also working hard on his code so that he can qualify for his Conditional Class license and join some of the different amateur messagehandling (traffic) nets. Not much different than the story of most Novices, is it? Well. possibly. You see, Mike contracted polio in 1954, and about the only part of his body he can move is his left leg and foot. Consequently. Mike sends code, tunes his receiver, operates the typewriter, and does everything else with his left foot. Mike is proud to be a ham, and we are doubly proud that he is one of us!

As always, we remind you that Across the Ham Bands is your column; and your "News and Views," photos, and suggestions are always welcome. How about writing now in time for the next column? The address is: Herb S. Brier, W9EGQ, Amateur Radio Editor, POPULAR ELECTRONICS, P.O. Box 678, Gary 3, Indiana. 73,

Herb, W9EGQ

# **Short-Wave Report**

(Continued from page 88)

The following is a résumé of current reports. At time of compilation all reports are as accurate as possible, but stations may change frequency and/or schedule with little or no advance notice. All times shown are Eastern Standard and the 24-hour system is used. Reports should be sent to P.O. Box 254, Haddonfield, N.J., in time to reach your Short-Wave Editor by the eighth of each month; be sure to include your WPE Monitor Registration and the make and model number of your receiver. We regret that we are unable to use all of the reports received each month, due to space limitations, but we are grateful to everyone who contributes to this column.

Aden—Aden Broadcasting Service was noted one day on 5058 kc. with Arabic chanting from 1555. Arabic news was given at 1600-1615, then more chanting. This is reported by some as being on 5050 kc.

Afghanistan—A British reporter writes that Kabul is audible on 4775 kc. in Eng. at 0900-0930

Albania—R. Tirana has been noted on 6088 kc.—this may be a new frequency—from 1635 with an Eng. newscast.


Angola—CR7BV, R. Clube de Moxico, Luso, is noted on 5137 kc. from 1650 with instrumental music and Portuguese language. A newscast is scheduled for this time period. This station is seasonal and is usually heard best during January.

Auckland Island—R. Australia reports that scientific parties on this island send daily reports on 4600 and/or 3246 kc. with xmsns starting at 0300 and 2200. S/off time is irregular. Has anyone picked up this station?

Australia—Melbourne has a new service in Eng. to East and Central Africa at 1200-1400 on 11,955 and 9590 kc. News is given at 1230 and 1330. A mailbag at 1210 and a DX



"That dame is some kind of a nut! She said I should take my QRM and put a lot of DX between here and my next QSO!"



To guide you to a successful future in

# ELECTRONICS RADIO-TV COMPUTERS ELECTRICAL ENGINEERING

This interesting pictorial booklet tells you how you can prepare for a dynamic career as an Electrical Engineer or Engineering Technician in many exciting, growing fields:

MISSILES · AVIONICS · AUTOMATION
SALES · DEVELOPMENT
ELECTRICAL POWER · ROCKETRY
RADAR · RESEARCH

Get all the facts about job opportunities, length of study, courses offered, degrees you can earn, scholarships, part-time work — as well as pictures of the Milwaukee School of Engineering's educational and recreational facilities. No obligation — it's yours free.

## MILWAUKEE SCHOOL OF ENGINEERING

ı	MAIL COUPON TODAY!	
ſ	Milwaukee School of Engineering	
Ĭ	Dept. PE-563, 1025 N. Milwaukee St., Milwaukee, Wis. Please send FREE "Your Career" booklet	
	I'm interested in    Electronics   Radio-TV   Computers   Electrical Engineering   Mechanical Engineering	
i	Name Age Age	
	Address.	
	CityZoneState  I'm eligible for veterans education benefits. Discharge date ms-117	



of National Company, Inc. Melrose 76, Massachusetts City



# NOW... MAKE YOUR OWN LASER!

State

Professional quality Ruby Rods only \$75 each! ¼" dia. x 2". Extremely parallel. Highly polished. Lapped ends. Also Ruby Rods w/silvered ends. one opaque. other 2 - 5% transmission @ \$95 each! Rods guaranteed to laser in proper set-up. Send check or money order. Limited time only. Adolf Meller Co., Box 6001, Providence, Rhode Island.

# GET ELECTRONICS

V.1.1. training leads to success as technicians, field engineers, specialists in communications, guided raissiles, computers, radar, nationation. Basic & advanced courses. Electronic Engineering Technology, an ECPD accredited Technical Institute curriculum, Assoc. degree in 29 mos. B.8. obtainable. G.I. approved. Start Sept., Feb. Dorms, campus, H.S. graduate or equivalent. Catalog.

VALPARAISO TECHNICAL INSTITUTE
Department PE, Valparaiso, Indiana

TALK THRU ANY RADIO TO ANYONE ANYWHEREI

Nends your voice to any car or house radio, Works up to 1.2
miles from car to car or 1.5 or more blocks house to house
depending on local conditions, JUST PUSH BUTTON TO TALK

NED IT. TARBING DOWNERS, NO LICENSE OR PERMITS
NEEDEL TRANSICO DOWNERS, AND LICENSE OR PERMITS
NEEDEL TRANSICO DOWNERS, SHOULD LAST

FOR YEARS! SEND ONLY \$3.00 (Cash, ck. mo) and pay postman \$9.95; pald delivery. Rendy to operate, with clear instructions. Order your Radio-Taikle today-now! Available only from WESTERN RADIO 0 DEPT, TEL-5 0 Kearney, Nebr.

program at 1345 are broadcast on Sundays only.

The 15,220-kc. outlet to N.A. is usually good until around 2030 in parallel to 17,840 kc.

Ceylon—The Commercial Service from Colombo is now heard on an announced frequency of 9557 kc. from 0730 to 1115/fade, with a news relay from London at 0730, news at 0800, commentary (at times) at 0900; other programs consist mostly of music and commercials. An outlet on 15,270 kc. was also announced, but it is inaudible. This program is aired daily to Asia in Eng., and there is an amateur hour on Sundays at 0800-0900.

Colombia — According to the attractive schedule of *R. Sutatenza*, the station operates its First Course of School over both 5075 and 3250 kc. at 0545-0730 and 1445-2210 weekdays, the Second Course on both 5095 and 6075 kc. at 0545-0900 and 1345-2210 weekdays. The schedule for Sundays is 1100-2100 on all channels. (Your Short-Wave Editor is monitoring 5075 kc. while preparing this column.)

West Congo—R. Congo, Brazzaville, is noted on a new frequency of 3264 kc., dual to 4843 kc., from 2345 with native music and in French.

Czechoslovakia—Prague operates in Eng. to N.A. at 2000-2055 and 2330-0025 on 5930, 7345, 9550, 9795, and 11,990 kc., and to New Zealand, Australia, Japan, and the Far East (a repeat of the N.A. program) at 0300-0355 on 11,725, 15,245, 15,285, and 21,450 kc.

Dominican Republic—HI2S. 4783 kc., Santo Domingo, is uned at 1610 with Spanish vocals and anmts. HI2JP, R. Commercial. 4884.5 kc., Santo Domingo, fades in somedays around 1530 with all Spanish language and an easy ID; it is separable from Kenya on 4885 kc.

Ecuador—HCQR1, R. Quito, Quito, has moved from 5125 to 4925 kc. and is, at times, relayed by R. Nacional on 4940 kc. Noted in Spanish from 2200 with L.A. pop tunes and requests for reports, it was heard until 0010. The 4940-kc. outlet is HCXZ and was heard at 2249-2310 in Spanish with L.A. music.

Egypt Cairo has been tuned on 11,830 kc. at 1715 with a talk in Eng. ending at 1721, then pop music. At 1726 there was an ID for *Radio Cairo*. headline news, and the dual channel was given as 9475 kc. At 1730, the broadcast went into Arabic.

Ethiopia—An airmail verification letter from R. Addis Ababa listed the External Service to W. Africa on 11,955 kc., and to Europe on 15,300 kc., at 1510-1550, both in Eng. and French. However, their ID at 1510 gives the frequency as 25.5 meters or 11,765 kc., and this is where they are actually heard.

France—The daily Eng. xmsn to the Far East at 0800-0845 (French follows to 0945) on 21,620, 17,775, and 15,245 kc. is heard with fair to good signals, the best being on 17,775 kc. Reports are welcomed and they reply by airmail. Reports should go to: Radio-diffusion-Television Francaise. Far Eastern Service, 118 Champs-Elysees, Paris 8, France.

French Somaliland-Djibouti, 4780 kc., has

been heard from 1448 with Arabic chanting and anmts. During Ramadan season, this one may run to nast 1600. There is generally heavy c.w./QRM on this channel.

West Germany—The daily German program from Cologne to Latin America at 2045-2345 is now on 9605 kc., replacing 9735 kc., and this is dual to 6145 kc.

Guinea Republic-Conakry is heard at 1307-1314 with native music, at 1315 with ID and native language talk on 11.970A kc.; from 0130 to 0300 s/off in French on 6155A kc.: and from 1700 to 1900 with music and French language on 3390A kc. There is a newscast at 1815. The ID is La Voix de la Revolucion. All reports indicate excellent reception.

Hoiti-4VEH, Cap Haitien, is on a new frequency of 11.835 kc. at 1200-1400 in Eng., at 1600-1800 in Spanish, at 1800-2000 in French. VOA news is given to 2015. At 2030, there is an ID, followed by a religious program. This is dual to 9770, 6120, 2450, and 1035 kc. The 2450-kc. channel is also new and is received well in between shipto-shore contacts. The medium-wave outlet on 1035 kc. has been noted by your Short-Wave Editor with an even stronger signal than on 2450 kc.

4VGS. Gonaives, 5021 kc., is still good at 0810 with pop tunes and French language. 4VO. Les Cayes, has moved from 6090 kc. to 6099 kc. and is noted at 2150 with final ID in French. This is dual to 2410 kc., both being heard well.

Italy-Rome has moved from 6010 to 5960 kc., dual to 9575 kc., for the evening xmsns to N.A. in Eng. at 1930-1950 and 2205-2225. The new frequency is good throughout its scheduled 1730-2225 operating time.

lvory Coast R. Cote d'Ivoire, Abidian. is excellent in Eng. at 1345-1415, daily except Sunday, with news and music. A verification from the station lists the schedule as follows: Monday to Friday at 0230-0400, 0815-0930, and 1345-2000, Saturdays at 0230-0400 and 0815-2000, and Sundays at 0315-2000, on 11.820, 7215, and 4940 kc. All xmsns are in French except the Eng. period noted above.

Mali-Radiodiffusion Nationale du Mali, Bamako, is noted on 4835 kc. around 2000 with music and native language. It is also reported in Europe at 1600-1700 in French. with Eng. news at 1610-1615.

Mozambique-Lourenco Marques is heard in Portuguese with pop tunes from 1323 to 1400 s/off on 15,270 kc., and at 2355-0046 on 11.762 kc. with music and a few Eng. ID's.

Netherlands-Here is the latest Eng. schedule from Hilversum: 0200-0250 to Australia, New Zealand, and Pacific areas on 11,730. 9715, and 9630 kc.; 0900-0950 to S. Asia on 17.810 and 15.445 kc.: 1430-1520 to Africa and

## The magnetic field of the field and the minimum and the field of the f SHORT-WAVE ABBREVIATIONS

A-Approximate anmt—Announcement c.w.—Morse Code ID—Identification IRC—Internation -International Reply s/off-Sign-off Coupon

QRM-Station Interference QSL-Verification R. - Radio on-Sign-on xmsn-Transmission

L.A.—Latin America N.A. -North America

VOA --Voice of America



Only from famous COYNE do you get this modern up-to-the minute TV Home Training. Easy to follow instructions—fully i.lustrated with 2150 photos and diagrams. Not an old Radio Course with Television tacked on. Includes UHF and COLOR TV. Personal guidance by Covne Staff, Practical Job Guides to help you EARN MONEY OUICKLY IN A TV-RADIO SALES AND SERVICE BUSI-NESS-part time or full time. COSTS MUCH LESS—pay only for training—no costly "put together kits."

SEND TODAY FOR FREE BOOK SEND COUPON or write to address below for Free Book and full details including EASY PAYMENT PLAN, NO COST OR OBLIGA-TION-NO SALESMAN WILL CALL

R W COOKE COYNE Pres. CHARTERED AS AN EDUCATIONAL INSTITUTION NOT FOR PROFIT 1501 W. Congress Pkwy. Dept. 53-H2, Chicago 7, III. COYNE Television Home Training Div. New Coyne Building, Dept. 53-H2 1501 W. Congress Pkwy., Chicago 7, Hi. Send FREE BOOK and details of your Television Home Training offer. Address



One Park Avenue

New York 16, N. Y.

further

information

write:

kc.-Kilocycles

kw.--Kilowatts

## SHORT-WAVE CONTRIBUTORS

Anson Boice (WPE1BD), New Britain, Conn. Jack Dull (WPE1EGG), Dorchester, Mass, Ted Leaf (WPE1EIA), Enfield, Conn. Paul Brenner (WPE1EMD), Chestnut Hill. Mass. James Neff (WPE2RS), Springville, N.Y. John Arthur (WPE2CLD), Endwell, N.Y. Frank Le Veness (WPE2GS), Ouens Village, N.Y. Vincent Argenzio (WPE2GME), Rutherford, N.J. George Fank (WPE2GD), N. Valley Stream, N.Y. Ken Culbert (WPE2GD), Cold Spring, N.Y. George Derringer (WPE2GIZ), Newburgh, N. Y. Harley Rutstein (WPE2HKR), Englewood, N.J. Warren Raisch (WPE2HKR), Englewood, N.J. Worten Raisch (WPE2HPP), N. Bergen, N.J. Robert Wechsler (WPE2IGE), Brooklyn, N.Y. Gregory Toth (WPE2HPP), N. Bergen, N.J. William Dickerman (WPE3BEB), Williamsport, Pa. Jan Dyroff (WPE3DSU), Norristown, Pa. Jill Wilson (WPE3DSU), Norristown, Pa. Frank Sippel (WPE3DSU), Norristown, Pa. Frank Sippel (WPE3BCJ), Sharon Hill, Pa. George Cox (WPE3NF), New Castle, Del. Grady Ferguson (WPE4BC), Charlotte, N.C. Chuck Edwards (WPE4BNK), Fort Lauderdale, John Brunst (WPE4BO), Deptune Beach, Fla. Mark Harris (WPE4BO), Deptune Beach, Fla. Dick Lipscomb (WPE4BC), Raceland, Ky. Jerry Conrad (WPE4FCL), Raceland, Ky. Jerry Conrad (WPE4FCL), Raceland, Ky. Jeff Jones (WPE4FOK), Denbigh, Va. Kenneth Alyta, Jr. (WPE4FXB), Charlotte, N. C. Jimmy Hylton (WPE4GE), Marietta, Ga. William Bing (WPE3AG), New Orleans, La.

Jack Keene (WPESBMP), Houston, Texas
Gary Hembree (WPESBMP), Bay Village, Ohio
Wayne Benkinney (WPESBEI), Flint, Mich.
John Miller (WPESFOC), Parkersburg, W. Va.
Steven Clarke (WPESFOC), Parkersburg, W. Va.
Steven Clarke (WPESFOC), Parkersburg, W. Va.
Steven Clarke (WPESFOC), Dayton, Ohio
Tibor Gasparik (WPESBS), Cleveland, Ohio
Mike Kander (WPESBS), Dayton, Ohio
Jim Evans, Jr. (WPEODJM), Highland, Ind.
J. P. Arendt (WPEDDN), Aurora, Ill.
Todd Nicholson (WPEODZH), Marion, Ind.
Philip Cutler (WPEOEDL), Barrington, Ill.
Randy Riskin (WPEOFEL), Barrington, Ill.
Ken Bell (WPEOFOE), Indianapolis, Ind.
John Beaver, Sr. (WPEOAE), Pueblo, Colo.
Ron Hocking (WPEOCPE), Hastings, Nebr.
James Randles (WPEOCWK), Cunningham, Kansas
Stuart Grade (WPEODDO), Sioux City, Jowa
Bob Vu Asense (DUOPELA), Montezuma Heights, P.I.
George Henley (G2PE3V), Watford, England
Jack Perolo (PY2PEIC), Sao Paulo, Brazil
Claes Lindblad (SMTPELAB), Karlskrona, Sweden
Bob Wood (WESPESM), Tibbury, Ont.
Bernard Brown, Derby, England
Richard Canniff, Newark, N.J.
Michael Collins, Stratford, Conn.
Bobby Danilovich, River Rouge, Mich.
Reginald Garner, Washington, D.C.
Joe Piechuta, Meriden, Conn.
Thomas Sliva, Yonkers, N.Y.
PJA6, Aruba, Netherlands Antilles

Europe on 11,950 kc. (except Tuesdays and Fridays) and 9715 kc., and to Europe on 6020 kc.; 1630-1720 to Europe and N.A. on 9715 and 6085 kc. and to Europe on 6020 kc.; and 2030-2120 to N.A. on 6035 and 5985 kc. The "Happy Station Program" on Sundays at 1100-1230 to Africa, Middle East, and Europe is now on 9630 kc., replacing 11,710 kc.

Netherlands Antilles — PJA6, R. Victoria, Aruba, 905 kc., is planning a DX program on the first of each month at 2330-0030. Reception reports are eagerly requested.

New Caledonia—According to a newly printed QSL card, R. Noumea operates on 3355 and 7170 kc. with 4 kw. for each frequency

peru—OAZ4A, R. Tarma, Tarma, has moved from 6046 kc. to 4889 kc., and is noted with a request program around 2215. An ID is given at 2237; s/off is at 2239 after a brief march.

OCX4M, R. Pasco, Cerro de Pasco, 6129 kc., is still unverified. Heard from 0012 during a Spanish request program, it may run to as late as 0330 on Sundays.

**Poland**—The Polish Scoutradio Rozylosnia Harcerska, is noted well in Sweden from 10 minutes past the hour to 15 minutes before the hour at 0810-1345 on 6850 and 7315 kc. They verify with a personal letter, written in English. An IRC should be included with your report.

Portugal-Lisbon was heard on 11,875 kc. at 1320 with a single-sideband xmsn, in Portuguese

Rumania—Bucharest has Eng. to Europe at 1430-1500 on 6190, 7195, and 9510 kc., at 1600-1630 on 5990 and 7195 kc., and at 1730-1800 on 5990 and 7195 kc., plus 155 kc. for the long-wave service; to N.A. at 2030-2130 on 6190, 7195, 7225, 9510, 9590, and 15,380 kc., and at 2200-2230 and 2330-0000 on the same channels plus 9570 kc.; to the Near and Middle East at 1400-1430 on 6190, 7195, and 9510 kc.; to Asia at 1000-1030 on 15,250

kc.; and to Africa at 1000-1030 on 11,810 and 15,380 kc.

Spratly Island—According to "Sweden Calling DXers," there is a new non-commercial station on this South China Sea Island operating on 3335 and 7215 kc. at 1700-0015 and 0500-1000. The island is English-owned and, according to the operator, "There are 200 listeners. Who will be number 201?" The power was not given. Presumably the schedule is in English. Has anyone heard this station?

Switzerland—The daily Eng. program from Berne to the Middle East at 1145-1300 (Sundays to 1330) is now on 11,815 kc., replacing 11,865 kc., and is parallel to 9665 kc.

Tanganyika — Dar-es-Salaam has a new service to Africa at 1400-1445 in Eng. and local languages on 5050 kc.

Uganda—Kampala has been tuned on 3340 kc. at 1400-1415 with records and in Eng., on 4976 kc. from 2300 to 2359 s/off (listed as dual to 5026, 7110 and 7195 kc., all with 7500 watts), and on 5026 kc. at 1550 with Eng. news until 1600/close.

USSR—Alma Ata, Kazakh, 6790 kc. (listed for 6795 kc.), is heard at 2030 with news in Kazakh, dual to 9380 kc.; not heard on 6770 kc.

Vatican City—R. Vatican has begun an evening xmsn to N.A. at 1950-2005 on 7250 and 9645 kc. in English. Reports are requested and should be sent to Vatican Radio (English Department, USA), Vatican City. This is a daily xmsn. News in English is also given at 1320-1330 on 11,740 kc.

Yemen—Sanaah, 5953 kc., is tuned with s/on in Arabic at 2302; it goes into chanting immediately. It is also noted afternoons to past 1600 with Ramadan programs. This station was formerly on 5985 kc.

Medium Waves—HJED, Cali, Colombia, 820 kc., is easily heard after WFAA, Dallas, and WBAP, Fort Worth, sign off. Listen around 0300.

# ELECTRONICS MARKET PLACE

RATE 60¢ per word. Minimum 10 words prepaid. July issue closes May 5th. Send order and remittance to Martin Lincoln, POPULAR ELECTRONICS, I Park Ave., New York 16, N. Y.

# FOR SALE

TV Tuners—Rebuilt or Exchanged \$9.95 complete—all types—fast, guaranteed service. Send tuner with all parts to: L.A. Tuner Exchange, 4611 West Jefferson Blvd., Los Angeles 16, California.

GOVERNMENT Surplus Receivers, Transmitters, Snooper-scopes, Parabolic Reflectors, Picture Catalog 10¢. Meshna, Malden 48, Mass.

DIAGRAMS for repairing Radios \$1.25, Television \$2.50. Give make, model. Diagram Service, Box 672-PE, Hartford 1, Conn.

WPE-CB-QSL cards—Brownie-W3CJI—3110A Lehigh, Allentown, Pa. Catalogue with samples 25¢.

CB WPE QSL Cards, Samples Free. Radio Press, Box 24, Pittstown, New Jersey.

"SPECIAL! WPE-SWL-CB-QSL cards, 3 colors, \$2.50 per 100-Free Samples, Garth, Jutland, New Jersey."

KITS, parts, tools. Free catalog. Accurate Electronics, 1111 Ave. Z, Brooklyn 35, N. Y.

SAVE dollars on radio, TV-tubes, parts at less than manufacturer's cost. 100% guaranteed! No rebrands, pulls. Request Bargain Bulletin. United Radio, 1000-E, Newark,

EMBOSSED Business Cards, 1,000 \$4.00. Card Service, Box 2131, Tulsa, Oklahoma.

TRANSISTORIZED Products Importers cata Intercontinental, CPO, 1717, Tokyo, Japan. Importers catalog, \$1.00,

INVESTIGATORS, free brochure, latest subminiature electronic listening devices. Ace Electronics, 11500-L NW 7th Ave., Miami 50, Fla.

CANADIANS—GIANT Surplus Bargain Packed Catalogs. Electronics, Hi-Fi, Shortwave, Amateur, Citizens Radio. Rush \$1.00 (Refunded). ETCO, Dept. Z., 464 McGill, Montreal, CANADA.

TV FUSES Do-It-Yourself Kit with 350 reusable parts. Wires for 2000 fuses. Fuse assembling on-the-spot mean saving for servicemen. One Kit \$7.95—Two \$15.00—Three \$20.00. It costs as one service call. Last for one year. Distributors Wanted, Medyn Co., P.O. Box 5228, Portland Oregon.

CITIZENSBAND Walkie-Talkie Kit includes Hi-Power Transistors--Plans. \$4.99. Imperial Enterprises, Inglewood, California.

CHANNEL 11 (13.5425MC) transmitting crystals. \$1.59. Imperial Enterprises, Inglewood, California.

EXPERIMENTERS, hobbyists, technicians . . . buy & sell transistors, capacitors, transformers, etc. Big profit. Free wholesale catalog. Send self-addressed stamped envelope. D-E Devices, Box 214, Jericho, N.Y.

TRANS-NITION electronic ignition parts kit. Negative ground \$25.00. Coil, Manual special \$8.50. Manual \$2.00, Anderson Engineering, Wrentham, Massachusetts.

TRANSISTORIZED treasure finder kits, assembled models from \$19.95. Free catalog. Relico, Box 10563, Houston 18, Texas.

14 Weather instrument plans \$2.00. SACO, Box 2513B, South Bend, Ind.

TAPEWRITERS. New M4 Dymo Instant Label Maker \$9.95. Extra Vinyl Tape 75¢ Roll. Shoson Industries, Box 434A, Harper, Kansas.

EAVESDROP with a pack of cigarettes. Miniature transistorized FM radio transmitter. Complete diagrams and instructions \$2.00. C. Carrier Co., 5880 Hollywood Blvd., Hollywood 28, Calif.

BE a spy, Correspondence course on wire tapping, bugging, telescopic sound pickup, recording techniques, microphotography, and invisible photography. Lessons in surveillance, tailing, and use of equipment. Complete course \$22.50. C. Carrier Co., 6311 Yucca St., Hollywood 28. Calif.

TELEPHONE Voice Switch (LS-500). Actuates automatically and unattended any tape or wire recorder. Pictorial installation instructions included. \$23.75. Post Paid US. WJS Electronics, 1525 No. Hudson, Hollywood 28, Calif.

JUNK your distributor and voltage regulator. Improve automobile mileage and performance. Construction details for transistorized distributor and voltage regulator \$4.75. No moving parts. DB Enterprises, 8959 Wonderland Ave., Hollywood 46, Calif.

TV Camera, Build for less than \$50. Construction details \$4.75. DB Enterprises, 8959 Wonderland Ave., Hollywood 46, Calif.

POLICE Radar Detector and legal jammer, Stop before those radar speed traps. Easy to build for less than \$10;

those radar speed traps. Easy to build for less tram \$10, used with your car radio. Complete construction details \$3.75. C. Carrier Co., 6311 Yucca St., Hollywood 28, Calif. COLOR TV. Convert your black and white TV to color. Completely Electronic. No mechanical gadgets. Costs about \$35. Complete construction details \$4.75. DB Enterprises, 8959 Wonderland Ave., Hollywood 46, Calif.

RECORD TV Programs at home. Easy to construct. Watch your favorite TV Shows whenever you wish. Complete construction details \$4.75. DB Enterprises, 8959 Wonderland Ave., Hollywood 46, Calif.

WEBSTER Electric-Inter-coms! Amateur, Marine Electronics! All Bargains! Calienco. 187 Miraloma, California. INEXPENSIVE Business Cards, Rubber Stamps, Labels. Prices, Samples—Postcard. Hubbard, Box 1281-BE, Berkeley 1, Calif.

10 DISTANCE Crystal set plans-25¢; 20 different-50¢. Includes Transistor experiments, catalog. Laboratories, Includes Transistor experiments, catalog 1131-L Valota, Redwood City, California.

SUPERSENSITIVE directional microphone picks up faint sounds at 300 feet. Detects sound through ordinary walls. Easily built for \$7.00. No electronic Experience necessary. Plans, \$2.00. Dee Company, Box 7263-F, Houston 8, Texas.

CONVERT any television to sensitive, big-screen oscillo-scope. Only minor changes required. No electronic ex-perience necessary, Illustrated plans, \$2.00. Relco Industries, Box 10563, Houston 18, Texas.

ALARM equipment all types kits & parts. Electronic motion & proximity detectors. Write MDA, Box 55, Normandy, St. Louis 21, Mo.

INTERESTED in New Electronic Musical Instruments? Send for free copy of "MoogMusic" to R. A. Moog Co., Dept. G, Box 263, Ithaca, New York.

CONVERT your car or truck generator to 110 V AC; up to 1000 watts. Plans \$100. Radio 185, Princeton, Missouri.

GOVERNMENT Sells Surplus: Electronics; Oscilloscopes; Transceivers; Test Equipment; Radar; Sonar; Walkie-Talkies; Boats; Jeeps; Aircrafts; Misc.—Send for "U.S. Depot Directory & Procedures"—\$1.00—Brody, Box 425(PE), Nanuet, New York.

INVESTIGATORS! Do your own sound work. Send \$1.00 for brochure of latest electronic equipment. WJS Electronics, 1525 No. Hudson. Hollywood 28, Calif.

OUTSIDE Radio Antenna-Electrostatic Coupling Disk placed under Telephone Utilizes Exterior Line For Amazing Signal Strength \$1.00. Leslie-Bilt, 3326 Jay St., Hobart, Ind.

PRINTED Circuit Kit—Design your own circuits—\$4.95 Other kits, refills and custom boards upon request. Etched Products Co., 4305 S.W. 175, Beaverton, Oregon.

CONTROL speed of A-C motors max, to Zero RPM at Full Torque Makes drill a screwdriver or tapper. Unit 2x3x5" \$29.95 pp. Kit \$19.95 Diag-Inst. \$2.00 ACME 7850 Gloria, Van Nuys, Cal.

NEW Electronic components. Discount prices. Catalog on request. JRB Surplus Sales Co., P.O. Box E, Pismo Beach, California.

TV Tuners rebuilt \$9.95—Ninety day guarantee. Western Tuner Rebuilder, 4130 El Cajon Blvd., San Diego 5, California

PRINTED Circuit Boards-Hams, Experimenters-Baby Hi-Fi board, Push-pull 6AQ5's, \$3.95—Free Catalog. P/M Electronics, Box 6288, Seattle 88, Washington.

TUNNEL Diode FM transmitter, small sensitive ideal for surveillance, eavesdropping. Plans, instructions \$2.00—M. Fudalla, Room 1902, 65 E. South Water, Chicago 1,

COMPLETE Alarm Kit for Five Room House, or any five rooms. Price \$65.00 per kit. Terms \$25.00 down. Balance \$6.50 per month for 8 months. Sold only by Low's Electric Alarm System, Box 118, Main Street, Epping, N. H.

TRANS-Flash Transistor Ignition, Kits, Components, Special 400/1 Coil \$9.50, Manual \$2.00. Associated Electronics Engineering Co., 11 South Fullerton Avenue, Montclair, New Jersey.

CONFIDENTIAL Electronic Parts Flier-Lowest Prices Anywhere 20¢ Coin Only-Knapp 3174A 8th Ave. SW, Largo, Florida.

CB QSL Cards. New, cute designs. Three day service. Low as \$1.50 per 100. Free samples, R. Hellwig, Box 425, Lake Wales, Florida.

MILITARY Discount—Name Brands Free Recording Tape and Stereo Handbook, Include Rank and Serial Number. Electronics International Inc. Box 3066, Charlottesville, Virginia.

FREE literature keeping you informed on the latest work-saving, money-making test equipment. Learn how Easy Budget Payment Plan lets you pay out of increased earnings. Top engineered test instruments are priced for tremendous value. Write today. Century Electronics, 352 Maple Ave., Westbury, N.Y.

RADAR For Ship, Plane, Car. Costs Less Than \$80. Construction Plans \$4.75. Seaway Electronics, 5880 Hollywood Blvd., Hollywood 28, Calif.

ANSAPHONE, automatic Telephone Answering Machine delivers and takes messages. Build under \$40. Plans \$4.75. Seaway Electronics, 5880 Hollywood Blvd., Holllywood 28, Calif.

WIRING Kits—Over 200 Feet of Different Colored Wire; Including High Priced Teflon Insulated Wire and Silver Plated Shielding, Only \$1.95 Postpaid! W. S. Roberts, Box 2297, Phila. 3, Penna.

TELEPHONE Extension In Your Car. Answer your home telephone by radio from your car. Complete diagrams and instructions \$2.00. C. Carrier Co., 6311 Yucca St., Hollywood 28, Calif.

# HAM EQUIPMENT

CBER'S, Hams: Compact AAA-1 Clipper-Filter kit triples talk-power, fits any CB transceiver, improves selectivity; \$10.99. Double reception with SK-3 Preselector for GW-10, GW-11, SK-4 Preselector fits GW-12 internally! Kit, \$8.99; wired, \$11.99. SK-20 Preselector, tunable 3,5-30 megacycles, kit \$18.98. Noisejector, NJ-7, \$4.49. Prices Postpaid! (Free kit, antenna list.) Holstrom Associates, P.O. Box 8640-E, Sacramento 22, California.

CB transmitters 6.00. Many other unbeatable bargains, send 10 % for list. Vanguard, 190.48-99th Ave., Hollis 23, N.Y.

# WANTED

CASH Paid! Unused tubes, electronic equipment. Barry, 512 Broadway, N.Y.C. 12,

QUICKSILVER, Platinum, Silver, Gold, Ores Analyzed. Free Circular, Mercury Terminal, Norwood, Mass.

## HIGH-FIDELITY

PRICES? The Best! Factory-Sealed Hi-Fi Components? Yes! Send for free catalog. Audion, 25P Oxford Road, Massapequa, N. Y.

DISGUSTED with "Hi" Hi-Fi Prices? Unusual discounts on your High Fidelity Requirements. Write Key Electronics, 120 Liberty St., New York 6, N. Y. DI 6-4191.

"LOW, Low quotes: all components and recorders, HiFi, Roslvn 9. Penna."

RECORDERS, Components. Free wholesale catalogue. Carston, 125-P East 88. N. Y. C. 28.

USED-Hi-Fi Bought-Sold, Highest Prices Paid-Trades of Used Hi-Fi Our Specialty-All guaranteed. Douglas Radio Bargain Basement-128P Greenwich St., N.Y. 6. Worth 4-0470.

Will Not Be Undersold" prices. All brands in stock. 15-day money back guarantee. 2 year warranty. Write your requirements for quotation. No Catalog. Hi-Fidelity Center, 1797-P 1st Ave., New York 28, N.Y.

# TAPE AND RECORDERS

TAPE Recorders, Hi-Fi, components, Sleep Learning Equipment, tapes. Unusual Values Free Catalog. Dressner, 1523PE, Jericho Turnpike, New Hyde Park, N. Y. 4/TR Stereo Tapes—bought, sold, rented, traded! Bargain closeouts! Catalog/Columbia, 9561 Foxbury, Rivera, California.

SELF-Hypnosis may help you many ways. New Tape or LP-record teaches you quickly, easily! Free literature. McKinley Company, Box 3038, San Bernardino, California

SAVE 30% Stereo music on tape. Free bargain catalog/blank tape/recorders/Norelco speakers. Saxitone, 1776 Columbia Road, Washington, D. C.

RENT Stereo Tapes—over 2,500 different—all major labels—free catalog. Stereo—Parti, 811-G Centinela Ave., Inglewood 3, California.

## RECORDS

ATTENTION Record Buyers—We have all the current popular 45 records plus a selection of Oldies But Goodies available on 45 records that are unavailable in your area. Price \$1.00 plus 10¢ postage. Send orders with check or money order to—Paul V. Lee, 4546 South Park Drive, Metairie, La.

## TUBES

"FREE Catalog—name brand tubes 65% discount, phono needles 80% or more discount, phono cartridges, picture tubes 75¢ inch parts, parts kits, silicon and selenium rectifiers, transmitting tubes, 7" T.V. test tube \$6.99, improved batteries, tube testers, etc. Want to swap or sell tube inventory? Send us your offering. Arcturus Electronics Corp., Dept. Z.D., 502-22nd St., Union City, N. J.

TUBE Headquarters of The World! Free Catalog (tubes, electronic equipment) write! Barry, 512 Broadway, N.Y.C. 12.

BEFORE You Buy Receiving Tubes, Test Equipment, Hifi Components, Kits, Parts, etc. . . . send for your Giant Free Zalytron Current Catalog, featuring Standard Brand Tubes: RCA, GE, etc.—all Brand new Premium Quality Individually Boxed, One Year Guarantee—all at Biggest Discounts in America! We serve professional servicemen, hobbyists, experimenters, engineers, technicians. Why Pay More? Zalytron Tube Corp., 461 Jericho Turnpike, Mineola, N. Y.

## TOOLS

CUT Holes Fast With Greenlee Chassis Punches—Make accurate, finished holes in one and one-half minutes or less in metal, hard rubber, and plastics. No tedious sawing or filing—a few turns of a wrench does the job, All standard sizes . . . round, square, key, or "D" shapes for sockets, switches, meters, etc. Available at your electronic parts dealer. Write for free literature. Greenlee Tool Co., 2028C Columbia Avenue, Rockford, Illinois.

WANT to buy good equipment, and accessories? Place a low-cost classified ad in this space. For information, write: Martin Lincoln, Popular Electronics, One Park Avenue, New York 16, N. Y.

# REPAIRS AND SERVICING

KITS wired and tested. Guaranteed; reasonable Write: Economy Electronics, Route 1, Box 530, Candler, N. C. TV Tuners rebuilt and aligned per manufacturers specification. Only \$9.50. Any make UHF or VHF. We ship COD. Ninety day written guarantee. Ship complete with tubes or write for free mailing kit and dealer brochure. JW Electronics, Box 51C, Bloomington, Indiana.

TRANSISTOR radios repaired \$2.50 plus parts and postage. Bills' Transistor Service, 4 S.E. Dolphin Drive, Delray Beach, Fla.

DOOLEY'S Kit Service—Kits expertly wired and tested. Write: 2101 Shaffer Road, Suffield, Ohio.

TEST Equipment, All Meters-Repaired at Very Low Cost-V.T.V.M., V.O.M., Tube Testers, Etc. Sunset Instrument Lab. 809-5th Avenue, Brooklyn 32, N.Y.

## BOOKS

TROUBLE getting homemade equipment to work? Read "Introduction to Electronic Servicing" (Sams BSJ-1) \$2.95 at parts jobbers—or postage free from Electronic Books, Box 8433-A University Park Station, Denver 10, Colorado. 10 Day Money-Back Guarantee.

PUBLISH your book! Join our successful authors: publicity, advertising, promotion, beautiful books, All subjects invited. Send for free appraisal and detailed booklet. Carlton Press, Dept. ZDQ, 84 Fifth Avenue, N.Y.C. 11. HORROR books—Buy direct from publishers! Bargains! Free details. Trans-International, P.O. Box 2942, Pater-

BOOK 200 Electric Stunts \$1.00. Cuttziff, 875 Arastradero, Palo Alto, Calif.

100,000 Books! Bargains! Catalog—dime, Treasure-Site, 6990 Aberdeen, Upper Darby, Penna.

AUTHORS! Learn how to have your book published, promoted, distributed. FREE booklet "ZD," Vantage, 120 West 31 St., New York 1.

# GOVERNMENT **SURPLUS**

GOVERNMENT Surplus direct from Government. Jeeps \$264.00, Radios \$2.53. Typical prices. Guns. Typewriters, Cameras, Tools, thousands more. Amazing low prices. How, where to purchase, Merchandise available, etc., Only \$1.00 to: Surplus, P.O. Box 50512, Dept. R. New Orleans 50, Louisiana.

JEEPS-\$223.83, transmitters-\$6.18, typewriters-\$4.15, receivers—\$5.65, oscilloscopes, multimeters, speakers, walkie-talkies. Typical government surplus prices. Exciting details free. N.Y. Enterprises, Box 402-83, Jamaica 30, New York.

GOVERNMENT Surplus: Jeeps, Boats, Airplanes, Guns, Electronic Equipment. You buy direct at amazingly low prices. "Locations and Procedures" plus "Profits from Surplus." Only \$1.00. Surplus, Dept. E-5, Box 6091, Dallas 22, Texas.

# PLASTICS

NEW Liquid Casting Plastic, clear, colors. Embed real flowers, butterflies, photos, coins. Send 25¢ for two handbooks, "How to Cast Liquid Plastics" and "How to Make Extra Money at Home". Castolite, Dept. K-108, Woodstock, Illinois.

# LEATHERCRAFT

Catalog, Tai FREE "Do-It-Yourself" Leathercraft Catalo Leather Company, Box 791-B44, Fort Worth, Tandy

WHATEVER your needs, Popular Electronics classified can solve them. Simply place an ad in these columns and watch your results pour in.

## INSTRUCTION

LEARN While Asleep, hypnotize with your recorder, phonograph. Astonishing details, sensational catalog Sleep-Learning Association, Box 24-ZD, Olympia, V

FCC License in 6 Weeks, First Class Radio telephone. Results Guaranteed. Elkins Radio School, 2603B Inwood. Dallas, Texas.

"DRAFTING, Reading Blueprints, Schematics, Send \$2,00 first lesson, complete home course \$25.00. Prior Inc., 23-09 169 Street, Whitstone 57, New York.

## STAMPS AND COINS

TERRIFIC Stamp Bargain! Israel-Iceland-Vatican Assortment-plus exotic triangle set-also fabulous British Colonial Accumulation-Plus large stamp book-All four offers free-Send 10¢ to cover postage. Empire Stamp Corp. Dept. Z2, Toronto, Canada.

TOPS! Free illustrated booklet "How To Collect Coins. Approvals, Littleton Coin Co., Littleton E12, N. H. 20 different mint U.S. Commemoratives \$2.00 plus free U.S. first Day cover with order. Paul V. Lee, 4546 South Park Drive, Metairie, La.

# **INVENTIONS WANTED**

INVENTIONS wanted. Patented; unpatented. Global Marketing Service, 2420-P 77th, Oakland 5, Calif.

# PHOTOGRAPHY-FILM. EQUIPMENT. SERVICES

MEDICAL Film-Adults Only-"Childbirth"-1 reel 8mm. \$7.50—16mm \$14.95. International, Greenvale, L. I., New York

SCIENCE Bargains—Request Free Giant Catalog "CJ" –144 pages—Astronomical Telescopes, Microscopes, Lenses, Binoculars, Kits, Parts. War surplus bargains. Edmund Scientific Co., Barrington, New Jersey.

# **EDUCATIONAL** OPPORTUNITIES

ENGINEERING Education for the Space Age, Northrop Institute of Technology is a privately endowed, nonprofit college of engineering offering a complete Bachelor of Science Degree Program and Two-Year accredited technical institute curricula. Students from 50 states, many foreign countries. Outstandingly successful graduates employed in aeronautics, electronics, and space technology, Write today for catalog—no obligation. Northrop Institute of Technology, 1179 West Arbor Vitae Street, Inglewood 1, California.

DETECTIVE Profession. Home Study, Lapel pin, Cecate, Future. Box 41197-AG, Los Angeles 41, Calif.

COLLEGE Home Study courses from leading universities. Full credit towards Bachelor's or Master's degree. 5000-course directory \$2.00. College Research, North Highlands 3, Calif.

ALGEBRA, Calculus, Important mathematics. Four easy lessons \$1. Mathco, 4256-8 Minmor, Cincinnati 17, Ohio.

# **EMPLOYMENT** INFORMATION

\$4.50 to \$25.00 an hour-all trades and professions. 33 000 top jobs coast to coast in 140 page Job Shoppers Manual and Directory—Only \$2.00 Cash-Check-MO. Electro-Press, Box 315, Pasadena, California.

EARN Extra money selling advertising book matches. Free samples furnished. Matchcorp, Dept. MD-53, Chicago 32, Illinois.

FOREIGN-Stateside employment for all occupations. TOP pay, free travel, benefits. Complete information, valuable tips, plus application form and "Employers Directory Report." Satisfaction guaranteed, \$2.00 (\$2.25 air mail) (C.O.D.'s accepted). Employment Research, Box 18571-E5, Dallas 18, Texas.

# BUSINESS OPPORTUNITIES

BUY Direct from factories. Appliances, cameras, watches! Free details! Cam Co., 436 PE Bloomfield Ave., Verona. N. J.

VENDING Machines—No Selling. Operate a route of coin machines and earn amazing profits. 32-page catalog free. Parkway Machine Corporation, 715PE Ensor Street, Baltimore 2, Md.

ELECTROPLATING equipment and supplies. All types for home work shops. Free Catalog. HBS Equipment Division, 3445 Union Pacific, Los Angeles 23, Calif.

MAKE \$25.\$50 week clipping newspaper items for publishers. Some clippings worth \$5.00 each, Particulars free. National, 81 Knickerbocker Station, New York City.

BIG Money-Operate own fix-it shop. Service household appliances, motors, mowers, saws, skates, etc. Free book. Christy Trades School, A-814, 3214 W. Lawrence, Chicago 25.

\$100 Weekly possible. Compile Mailing lists and address envelopes for advertisers. Home—spare time. Particulars free. National Service, 81 Knickerbocker Station, New York City.

I MADE \$40,000.00 Year by Mailorder! Helped others make money! Start with \$10.00—Free Proof. Torrey, Box 3566-N, Oklahoma City 6, Oklahoma.

ASSEMBLE artificial lures at home for stores. Materials supplied free. Profitable! Write: Lures, Fort Walton Beach 1, Florida.

BIG Income Servicing Electronic Organs. Knowledge Music, Electronics Unnecessary. Details Box 8351E, Jacksonville 11, Fla.

FREE Franchise Profit Letter tells how unique NFR service is helping thousands seeking profitable businesses. Write today. National Franchise Reports, PE-528, 333 North Michigan, Chicago 1.

# **MISCELLANEOUS**

HYPNOTIZE unnoticed! Patented new hand device makes you a Hypnotist first day or refund! Hypnotist's hand-book included! \$2.00. Hypnosis Foundation, Box 487, La Mesa 9, California.

INVESTIGATORS, free brochure, latest subminiature electronic listening devices. Ace Electronics, 11500—K NW 7th Ave., Miami 50, Fla.

HYPNOTIZE Unnoticed, quickly, effortlessly or refund! Thousands satisfied! \$2. Timner, Box 244, Cedarbury,

INDEPENDENT Thinkers—investigate Humanism, the scientific personal philosophy! Free literature. American Humanist Association, Dept. PE2, Yellow Springs, Ohio.

"HOMEBREW Formulas!" Beer, Ale, Liquors, Wines! Easily made! Thousands sold! Manual, \$2.00 postpaid. Research Enterprises, 29-D Samoset Road, Woburn, Massachusetts.

"FAMILY Wine Formulas!"—Elderberry, Concord, Blackberry, others. Manual, \$2.00. Brugenheimer Company, Box 201-3, Lexington, Massachusetts.

MAKE Western 3-day beer. Guaranteed better than homebrew. Ingredients, directions shipped postpaid. Just add sweetener and water for fast fermentation. Sold nationwide for years. Homebrew, wine making instruction manual included. Gives best, easiest methods. Big Supply, \$2.00. Homebrew, wine manual only, \$1.00. Deeco, Box 7263-P, Houston 8, Texas.

NEW Vortex theory with a unique structural explanation for elementary particles and forces. Nuclear theory challenged. New 1963 edition. 25 cents postpaid. C. F. Krafft, 4809 Columbia Road, Annandale, Va.

HYPNOTISM—Successful beginners methods. For those who've never tried before. Results guaranteed. \$1.00. Deeco, Box 7263-P, Houston 8, Texas.

IF you have something to sell, let the readers of Popular Electronics know about it through the classified advertising columns. It costs very little—only 60c a word, including your name and address. Your ad will be seen by more than 400,000 active buyers of electronic gear and components. Act now! Write your classified ad today, enclose payment and mail to: Martin Lincoln, Popular Electronics, One Park Avenue, New York 16 New York. July issues closes May 5th.

# POPULAR ELECTRONICS

# May 1963

# Advertisers Index

ADVERTISER	PAGE NO.
Academy of Aeronautics	
Allied Radio	
American Institute of Engineering & Techn	
Antenna Specialists Company, The	13
Audio Devices, Inc	27
B & K Manufacturing Co	34
Burstein-Applebee Co .,	
Cadre Industries Corp	4
Capitol Radio Engineering Institute. The	
Cleveland Institute of Electronics	
Columbia Products Company	
Coyne Electrical School	
DeVry Technical Institute	
EICO Electronic Instr. Co. Inc	
Edmund Scientific Co	
Embry-Riddle Aeronautical Institute	
Fisher Radio Corporation	
GC Electronics Co	
Grantham School of Electronics	
Hallicrafters	
Heath Company	
Indiana Institute of Technology	
Johnson Company, E.F	
Kuhn Electronics, Inc	
Lafayette RadioTHIRD, FOUR	TH COVER
Meller Co., Adolf	108
Merrell	105
Metrotek Electronics, Inc	35
Milwaukee School of Engineering	107
Moss Electronic, Inc	22
Multicore Sales Corp	
National Radio Company, Inc	108
National Radio InstituteSECO	ND COVER
National Technical Schools	17, 18
Pearce-Simpson, Inc	
Pennwood Numechron Co	19
Poly Paks	
Progressive "Edu-Kits" Inc	
RCA Institutes, Inc	20, 21
Rad-Tel Tube Co	15
Radio Corporation of America	
Reeves Soundcraft Corp	
Regency Electronics, Inc	-
Rek-O-Kut	
Rider Publisher, Inc., John F	
Sams & Co., Inc., Howard W	
Scott Inc., H.H.	
Sony Corporation of America	
Southeast Technical Enterprises	
Tri-State College	
U.S. Army	
Valparaiso Technical Institute	
Western Radio	
TYPOTAL LIGHTA	

# LAFAYETTE

RADIO ELECTRONICS

LAFAYETTE'S NEW MAIL ORDER & SALES CENTER

111 Jericho Turnpike (2 Blocks West of So. Oyster Bay Rdl)
Syosset, Long Island, New York
120,000 Square Feet Designed with You in Mind

CHARGE RISER OF THE POPULATION OF THE POPULATION

542 E. Fordham Rd.
SCARSDALE, NEW YORK
691 Central (Park) Avenue
(1/2 Mile North of Ardsley Rd.)
ARK, N.J.
entral Avenue
139 W. 2 Street

NEWARK, N.J. 24 Central Avenue PARAMUS, N. J.

182 Route 17

BOSTON, MASS. 110 Federal Street

(1 Mile North of Garden State Plaza)

OTHER LOCATIONS
JAMAICA, NEW YORK
165-08 Liberty Avenue
NEW YORK, NEW YORK
100 6th Avenue
BRONX, NEW YORK

NATICK, MASS. 1400 Worcester Street (Route 9 — Opposite Shopper's World)

FILL OUT AND MAIL THIS CARD FOR YOUR FREE 1963 LAFAYETTE CATALOG

IT'S NEW
IT'S BIGGER
IT'S BETTER THAN EVER

IT'S from the

"WORLD'S HI-FI & ELECTRONICS SHOPPING CENTER"

Here it is . . . the exciting, all-new 1963 Lafayette Catalog. 388 giant-sized pages (the largest in our 42-year history) . . . over 50,000 different items for the audiophile, experimenter, technician, hobbyist, engineer, student, serviceman . . . fully illustrated . . . hundreds of different manufacturers. It's the "World's Hi-Fi and Electronics Shopping Center" right in a catalog.

# CHECK THESE OUTSTANDING LAFAYETTE BENEFITS

SATISFACTION GUARANTEED OR MONEY REFUNDED. Lafayette's 30-day Free Home Trial lets you try-what-you-buy at home. If you're not completely satisfied, the full purchase price will be refunded.

LARGEST STOCK SELECTION. If it's in Electronics or Hi-Fi it's in the Lafayette catalog — Citizens Band; Tape Recorders; Ham and Amateur Equipment; Test Instruments; P.A. Equipment; Radio & TV Tubes, Parts, Antennas; and much more.

**VEXCLUSIVE LAFAYETTE KITS.** Easy-to-assemble kits designed by Lafayette engineers for at-home construction. Dollar for dollar the best value for your money today.

SPECIAL HI-FI SYSTEM PRICES. Select a hi-fi music system and get Lafayette's special money-saving price.

24 HOUR SERVICE. Most orders fully processed within 24 hours after receipt.

LOWEST PRICES. You always save more with Lafayette's low, low prices.

V3-IN-1 EASY PAY PLAN. Choose the plan that suits you best. No money down, up to 24 months to pay.

LAFAYETTE RADIO

DEPT. IE-3

P.O. BOX 10 SYOSSET, L.I., N.Y.





Please rush my FREE copy of the new Lafayette 1963 catalog 630.

The second second	ame
	idress

City\_\_\_\_\_ Zone \_\_\_\_\_ State \_\_\_\_\_

DETACH AND MAIL THIS CARD TODAY!

NO OBLIGATION!

Detach and Mail the Attached Card for Your FREE CATALOG

LAFAYETTE RADIO ELECTRONICS 1963 CATALOG 388 GIANT-SIZED PAGES

The Largest Catalog in Our 42-Year History

Lift This Flap ELECTRONICS

Read all the details and mail the card below TODAY

DEPT. IE-3
P. O. BOX 10
SYOSSET, L. I., N. Y.

BRAND NEW...from LAFAYETTE

# COMPLETE 24-WATT LAFAYETTE STEREO PHONO SYSTEM

Outstanding performance — outstanding value. System features Lafayette's 24-watt Stereo Amplifier ... the equal of units 2 or 3 times its power and price; famous Garrard 4-speed Autoslim Automatic/Manual Record Changer complete with base; new Pickering U38/AT Dlamond Needle Stereo Cartridge; 2 Lafayette 2-Way Speaker Systems finished on four sides in walnut or mahogany.

LS-225WXM— 129.50 Special Lafayette Price



# 4-TRACK STEREO TAPE DECK LAFAYETTE'S DELUXE RK-140

A professional quality tape deck offering Built-in Transistorized Stereo Record Play Preamps, 2 Recording Level Meters, Tape Index Counter, and many more outstanding features—


99.50 NO MONEY DOWN



# 10 TRANSISTOR "WALKIE-TALKIE" LAFAYETTE'S FAMOUS HE-29B

The new, improved version of Lafayette's "Walkie-Talkie". 50% more powerful, with 10 Transistors, Diode, Thermistor, and extra RF stage —

33.95 each, 2-for-62.90



# HE-20C LAFAYETTE'S DELUXE CITIZENS BAND TRANSCEIVER

Now officially approved for use in Canada by the Dept. of Transport. New quality features include 8 Crystal Receive Positions, 8 Crystal Transmit Positions, and Built-in Power Supply—

109.50 NO MONEY DOWN



Improved with 8 Crystal Transmit Positions, increased selectivity in IF's, attractive modern styling. Officially approved for use in Canada by the Dept. of Transport—

54.50

NO MONEY DOWN



"The Symbol of Quality"

# LAFAYETTE RADIO ELECTRONICS

111 Jericho Turnpike, Syosset, L.I., New York