

## Iome Study School of its Kind ing in Industrial ELECTRONICS

RINCIPLES,
RACTICES,
MAINTENANCE

Expanding uses f Electronics n industry,



usiness, defense, increase the denand for Electronic Technicians. lectronics needs more Technicians han engineers—from four to seven imes more! To meet this demand IRI offers a new, comprehensive ourse in ELECTRONICS—Principles, Practices, Maintenance. This raining stresses fundamentals. It is the only course which includes pecially developed training equipment to give experience with basic electronic devices. It is for beginers, or experienced men who wish expand their knowledge.

#### MULTIPLEXING INCLUDED

NRI training keeps up with the imes. For instance, NRI course laterial covers FM Stereo Broadasting, Multiplexing equipment, ther new Electronic developments.



PECIAL TRAINING EQUIPMENT

RI Electronics, Servicing and communications—courses inlude—at no extra cost—special training equipment to give hop and laboratory experince in your own home. All quipment is yours to keep. rojects you build, experinents you perform, make NRI essons come to life. Complex abjects become interesting, asy-to-grasp. No matter which ourse you select, your first rojects are measuring voltage

and current in circuits you build. You use a Vacuum Tube Voltmeter which you construct with equipment NRI supplies. Later on, if you select the Electronics Course, you study effects of feedback; work with multivibrators used in binary counters and as frequency dividers. You work with telemetry circuits used in satellites; with basic computer circuits. If you like working with your hands, you'll enjoy learning Electronics with NRI.

#### JOB COUNSELORS RECOMMEND

Today, a career in Electronics offers unlimited opportunity. Job Counselors advise, "For an interesting career, get into Electronics." The National Association of Manufac-

turers says:
"There is no more
interesting and
challenging occupation in American industry."



NRI can provide the training—right in your own home and in your spare time. No need to go away to school. There are no special requirements of previous Electronic experience, or education in particular subjects. Mail postage-free card now. Read about Electronics opportunities, about NRI courses, about the NRI trial plan. NATIONAL RADIO INSTITUTE, WASHINGTON 16, D. C.

#### OTHER NRI COURSES

1. Radio-TV Servicing

AM-FM Radios, TV sets, Stereo Hi-Fi, other "home Electronic devices." Many good jobs for Service Technicians, or start your own spare-time or full-time business. Training equipment included.

#### 2. Communications

Prepares for a career in broadcasting: AM, FM, TV station operation; police, marine, aviation radio, two-way radio, microwave, etc. Training equipment included.

## Prepare NOW

FOR THE HIGHER REWARDS ELECTRONICS

OFFERS THE QUALIFIED TECHNICIAN



A Message from

J. Morrison Smith

President

National Radio Institute

"Nothing is farther from the truth—than the idea that only engineers, with college degrees, are needed in Electronics. Authorities point out: For every one engineer required, Electronics needs four to seven Technicians. NRI trains you for technical careers in many different Electronics fields."




Oldest and Largest School

Helping men to succeed by Home Study training is our only business. FREE 64-page Catalog gives facts about careers, shows what you learn, tells about NRI's courses for FCC License, Industrial Electronics, Servicing, Communications.

American RedicHistory Co





## PAY AS YOU BUILD Conar's pay-as-you-build plan lets you purchase your "Custom 70" on easy terms. Mail coupon at right with check or money order for \$36.00 to receive your first package. Order the three additional packages as you need them at \$36.00 each. Or you can pay full cash price of \$135.00 and save \$80.00.

#### SEND FOR THE FREE 1962 CONAR CATALOG

Write for your free copy of the 1962 Conar Catalog. Includes Electronic Test Instruments, Hi-Fi kits, tools, other items for the professional and hobbyist.

# America's First COMPLETE Television Kit

## A new, different, exciting adventure in quality kit building from CONAR

Here's the table model television set a Service Technician or Engineer would pick for his own . . . but he'd pay much more for this kind of quality. The new Conar "Custom 70" is a superbly designed receiver in easy-to-build kit form. You get everything you need at one low price—cabinet, picture tube, antenna, clear-cut instructions with picture diagrams—absolutely nothing else to buy. (We even include a crayon for those who like to mark chassis connections.)

#### Anyone can build the "Custom 70"

You don't have to know a thing about Electronics to build the "Custom 70." And Conar guarantees perfect results. It's one of the most rewarding projects ever offered the do-it-yourself enthusiast. If you know something about circuitry, you'll recognize this set's superior value, sensible design. Tools required? Screwdriver, pliers, wire cutters and a soldering gun or iron will do the job with ease. Here is education, fun and lasting pride of accomplishment.

#### **All-American components**

Every part in the "Custom 70" (or any Conar Kit) is American made. You'll spot name brands that denote top quality. There are no seconds, no rejects. We never sacrifice quality for increased profits by using facsimile substitutes of foreign manufacture. And replacement parts are always available if needed. Order your "Custom 70" today.

#### Compare these features with factory-built sets

- Extremely stable, trouble-free circuit with transformer power supply which isolates chassis and cabinet from the power line.
- Brilliant, glare-free, sharp picture: plenty of contrast and brightness—even under strong light.
- 19" aluminized, 114° selffocusing picture tube with nonglare bonded safety face plate and big 206 sq. in. of viewing area.
- New high gain, high signal-tonoise-ratio front-end tuner. Already factory assembled and prealigned. Has ''Lock-Set'' feature

CONAR INSTRUMENTS

- -no need to readjust fine tuning when you change channels.
- when you change channess:

  e Uses 3 stages of pre-aligned video IF, a separate pre-aligned 4.5 mc. sound IF amplifier and 2-stage video amplifier. It has keyed AGC and sync noise limiter. Audio power is enough to drive extra speakers, if desired.
- Uses latest type multi-purpose tubes; has built-in rabbit-ear antenna and optional connections for outdoor antenna; cabinet is attractively styled to match any decor and only 8½" deep. Order now—use form below.

DA2C



i	3939 Wisconsin Ave., Washington 16, D. C.
	☐ Enclosed is \$36.00 for my first "Custom 70" pay-as-you-build package. Please ship immediately. I agree to pay shipping costs on arrival. I shall order other packages when ready at \$36.00 each. (Total of four packages completes TV set.)
?	<ul> <li>Enclosed is \$135.00 as full cash payment for a Conar "Custom 70" TV Set Kit. I agree to pay shipping costs on arrival.</li> </ul>
1	Name

City\_\_\_\_\_State\_\_\_\_

American Radio History Con

Address

## POPULAR ELECTRONICS



**APRIL 1962** 

NUMBER 4



POPULAR ELECTRONICS is indexed in the Readers' Guide to Periodical Literature

This month's cover photo by Bruce Pendleton CB Transceiver TR-27 Courtesy Tram Electronics Inc.; Ceramic Mobile Microphone 714SR courtesy Electro-Voice, Inc.

Special Construction Feature	
The Gabble Killer	41
Electronic Construction Projects	
Transistor Controls Temperature	46 51 55 64 71
Audio and High Fidelity	
Hi-Fi Showcase Pint-Sized Carillon Printed-Circuit P.A. Hybrid Receiver—for the Locals.  Art Trauffer Forrest H. Frantz, Sr. Michael S. Robbins	22 54 67 74
Amateur, CB, and SWL	
Across the Ham Bands	63 77 81 81 83 84 97
Electronic Features and New Developments	
POP'tronics News Scope	6 50
(Electronics Schools—Conclusion). John D. & Irene Lenk Hobnobbing with Harbaugh: I've Got News for You. Dave Harbaugh Transformer Quiz. Robert P. Balin Transistor Topics. Lou Garner ROTC Riot (a Carl and Jerry Adventure). John 7. Frye, W9EGV	57 66 73 78 87
Departments	
Letters from Our Readers POP'tronics Bookshelf New Products Tips and Techniques Coming Next Month Electronics Datebook	

Copyright @ 1962 by ZIFF-DAVIS PUBLISHING COMPANY. All rights reserved.

## INTERNATIONAL'S EXECUTIVE MODEL 100




## CHIZONS band nscaiver

A precision engineered transceiver for Citizens Band licensees seeking outstanding design and performance. Tunable dual conversion superheterodyne receiver covering all 23 channels. Two crystal control receive positions. Push-to-talk operation. Three way power supply for 6/12 vdc and 115 vac. Five watts plate input. Certified tolerance ±.005%. Size 5½" x 8½" x 9" deep.

#### Advanced engineering featured in the Executive Model 100

- NEW crystal filter minimizes adjacent channel interference.
- NEW built-in calibration circuit.
- NEW International NR squelch.
- NEW 12 position crystal control transmit channel selector.
- NEW front panel microphone jack.
- NEW provision for connecting external speaker and S/meter.



#### FREE INTERNATIONAL'S

Your buying guide for precision radio crystals and quality electronic equipment. Complete data on International's Citizens Band transceivers and accessories.

Send for it TOOAY!



International Crystal Mfg. Co 18 North Lee, Oklahoma City	
Rush FREE 1962 Catalog	PE2
NamePlease print	
Address	
City Zone_	State

INTERNATIONAL Crystal Manufacturing Co., Inc. • 18 North Lee • Oklahama City, Okla.



### SELECT THE BLONDER-TONGUE TV PRODUCT TO DO THE JOB BEST

	TV & FM AMPLIFIERS				
MODEL	DESCRIPTION	GAIN AVER- AGE	AMPLIFIER	MOUNTING	LIST
BTA	Home VHF/FM booster for single set.	8 db	Tube	Indoor	15.70
B-24¢	Home VHF/FM booster for up to 4 sets.	9 db	Tube	Indoor	24.95
11-3	Home VHF/FM booster for up to 4 sets.	12 db	Transistor	Indoor	33.00
AB-4	Home VHF/FM booster, battery powered. For up to 4 sets.	12 db	Transistor	Indoor or Mast Mounted	29.95
AB-2	Home VHF mast mount- ed booster. Remote power supply.	10 db	Tube	Mast Mounted	53.95
UB (70-83)	UHF booster (ch 70 thru 83).	15 db	2 Tubes	Mast Mounted	84.50
UB (72-76)	UHF booster (ch 72 thre 76).	21 db	2 Tubes	Mast Mounted	103.75

	UHF CONVENTERS				
MODEL	IMPED- ANCE	INPUT CHANNELS	OUTPUT CHANNELS	GAIN	LIST PRICE
BTC-99R	300 Ohm	14 thru 83	5 or 6	-	23.95
BTU-25	300 Ohm	14 thru 83	5 or 6	5 to 8 db	39.95
87-70	300 Ohm	70 thru 83	5 or 6	5 to 8 db	41,50

BLONDER TONGUE

Canadian Div.: Benco Television Assoc., Tor., Ont. Export: Rocke Int'l. Corp., N. Y. 16, N. Y. CABLES: ARLAB

menufactured by 7 a

## POPULAR ELECTRONICS

World's Largest-Selling Electronics Magazine
Net Paid Circulation 387,690

Publisher PHILLIP T. HEFFERNAN Editor OLIVER P. FERRELL Managing Editor JULIAN M. SIENKIEWICZ, WA2CQL Art Editor JAMES A. ROTH Associate Editors MARC E. FINKEL RICHARD A. FLANAGAN MARGARET MAGNA Draftsman ANDRE DUZANT Editorial Assistant MARY ANNE O'DEA Editorial Consultant OLIVER READ, W4TWV Amateur Radio Editor H. S. BRIER, W9EGQ CB Editor D. STRIPPEL, 2W1452 Semiconductor Editor L. E. GARNER, JR. Short-Wave Editor H. BENNETT, W2PNA Contributing Editor J. T. FRYE, W9EGV Editorial Consultant OLIVER READ, W4TWV Advertising Manager WILLIAM G. McROY, 2W4144 Advertising Service Manager ARDYS C. MORAN

#### ZIFF-DAVIS PUBLISHING COMPANY

Editorial and Executive Office (ORegan 9-7200)

One Park Avenue, New Yark 16, New Yark

William B. Ziff, Chairman of the Board (1946-1953)
William Ziff, President

W. Bradford Briggs, Executive Vice President Hershel B. Sarbin, Vice President and General Manager M. T. Birmingham, Jr., Vice President and Treasurer Robert P. Breeding, Circulation Director Charles Housman, Financial Vice President

Midwestern and Circulation Office (WAbash 2-4911) 434 Sauth Wabash Avenue, Chicago 5, Illinois Midwestern Advertising Manager JAMES WEAKLEY

Western Office (CRestview 4-0265) 9025 Wilshire Boulevard, Beverly Hills, California Western Advertising Manager, WILLIAM J. RYAN, 11Q3002

Fareign Advertising Representative D. A. Goodall Ltd., London, England





Member Audit Bureau of Circulations

SUBSCRIPTION SERVICE: All subscription correspondence should be addressed to POPULAR ELECTRONICS, Circulation bepartment, 434 South Wabash Avenue, Chicago 5, Illinois, Please allow at least six weeks for change of address, Include your old address as well as new—enclosing if possible an address label from a recent issue.

EDITORIAL CONTRIBUTIONS must be accompanied by return postage and will be handled with reasonable care; however, publisher assumes no responsibility for return or safety of art work, photographs or manuscripts.

Always say you saw it in-POPULAR ELECTRONICS



#### NEW! ALL NEW!

#### Now Prepare For SPACE AND MISSILE **Electronics At Home**

DeVry Tech now also makes available their highly effective SPACE and MISSILE ELECTRONICS Program. Now a man can train at home for a job in "outer space"—and not only "keep his feet on the ground": he can keep his present job while he is training. DeVry opens a wider range of job opportunities to a wider range of men 17-55.

TECHNICAL CHICAGO . TORONTO

to Real Earnings" and "Electronics in Space Travel". Also, valuable information for men subject to MILITARY SERVICE.

Accredited member of National Home Study Council

SEN	ID FO	R 2 FR	EE BO	<b>OKLETS</b>
MA	VIL C	OUPC	IN TO	PACE!

DeVRY TECHNICAL INSTITUTE 4141 Belmont Avenue, Chicago 41, tll., Dept. PE-4-S

	Please give me your two tree booksets, "Pos	ket Guide to Real Earnings
llt	and "Electronics in Space Travel"; also inc	
Ю	pare for a career in Electronics. I am intere	sted in the following oppo
И	tunity fields (check one or more):	
ľ	□ Space & Missile Electronics □ Com	munications
Ш	☐ Television and Radio ☐ Com	puters

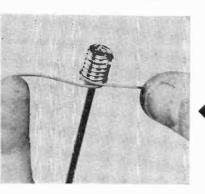
Mikrowaves	☐ Broadcasting
Radar Automation Electronics	☐ Industrial Electronics ☐ Special "Short Courses"
Name	age
AddressPLEASE P	Apt

City Zone State Check here if you face military service.
Canadian residents: Write DeVry Tech of Canada, Ltd.,
970 Lawrence Avenue West, Toronto 19, Ontario 1001

POPULAR ELECTRONICS is published monthly by Ziff-Davis Publishing Company at 434 South Wabash Avenue, Chicago 5, Illinois Subscription Rates: One year United States and possessions, \$4.00; Canada and Pan American Union Countries, \$4.50; all other foreign countries, \$5.00. Second Class postage paid at Chicago, Illinois, and at additional mailing offices, Authorized as second class mail by the Post Office Department, Ottawa, Canada, and for payment of postage in cash. April, 1962, Volume 16. Number 4.









#### POP'tronics

## NEWS SC

TUBELESS TUBE—Since the vacuum in outer space is far greater than man can create here on Earth, ITT scientists decided to dispense with the usual glass shell on a multiplier photo-tube destined for use in a space probe. Once the tube is rocketed to outer space, it functions like any other tube but with increased performance. The super vacuum of space permits gains of up to 100,000, and the bonus is that certain light frequencies previously filtered out by the glass envelope can now be measured. The key to the new device was the development of cathode materials that would not be poisoned when exposed to the Earth's atmosphere prior to use in space.

BYE BYE, TICKER TAPE! An instantaneous stock quotation service which combines all market information into a single electronic system has been developed by the Teleregister Corporation of Stamford, Conn. Designed for stock brokers, the service is called "Telequote II." It presents on one viewing screen individual bid and asked quotations, and last prices of all stocks listed on any exchange, as well as data on commodities. Push-button control permits selection of individual last prices or groups of prices, as well as current stock, ticker and news tapes. Designed with future expansion in mind, Telequote II will be able to grow with the nation's brokerage and financial industries' communication needs.

SPRING IS HERE—A new device, smaller than a thumbnail, permits plastic-insulated wires to be connected to terminals without first stripping the insulation. Called a "coil spring connector" by its Bell Telephone Laboratories' designers, it will be used in such places as terminal boxes on telephone poles and in basements of buildings to replace currently used screw-type binding posts. Besides cutting connection time by one half, the device allows a wire to be connected or removed without disturbing wires on the same terminal. Telephone linemen can soon throw away their wire strippers!

"CORONA" HUNTER—Aiming an ultrasonic "gun" at a highvoltage transmission line, with both feet planted firmly and
safely on terra firma, a Westinghouse research engineer tests
the line for electrical leakage, or "corona." If present, the
corona produces high-frequency (ultrasonic) sound waves,
which result in wasted electrical power and sometimes static
in nearby radios. The "gun" utilizes 20 ultrasonic transducers in a circular array to detect these sound waves when the
device is aimed at the leakage point. Just a squeeze of the
trigger brings to life an electronic circuit which provides
audible signals to the "gunner." Corona can then be eliminated or reduced by shielding the sources of discharge
electrically or replacing the parts that cause it.

(Continued on page 8)

## The Same School That Originated The RTS BUSINESS PLAN

Proudly presents

## A SPECIAL COMPACT COURSE

#### The Entire Course Is Made Up Of The Following:

- . 35 LESSONS COVERING BASIC AND INTERMEDIATE ELECTRONICS
- 9 EQUIPMENT KITS COMPLETE WITH TUBES AND BATTERIES
- SOLDERING IRON
- 25 LESSONS COVERING THESE ADVANCED ELECTRONIC SUBJECTS:

Thyratron Tubes • Semiconductors • Electronic Symbols and Drawings . Voltage-Regulators . Electronic-Timers . Control Systems . X-Rays . Photoelectric Devices · Dielectric Heating · Geiger Counters · Pulse Circuitry · Clippers and Limiters · Multivibrators . Electronic Counters . Radar · Magnetic Amplifiers · Analog-Computers • DC Amplifiers • Digital Computers · Storage Systems · Input and Output Devices . Servomechanisms . Telemetering

- **60 EXAMINATIONS**
- UNLIMITED CONSULTATION SERVICE
- KIT MANUALS
- DIPLOMA UPON GRADUATION

RTS ELECTRONICS DIVISION

Est. 1922

815 E. ROSECRANS AVENUE LOS ANGELES 59, CALIFORNIA

#### BASIC • INTERMEDIATE • ADVANCED

OESIGNEO FOR THE BUSY MAN OF TOOAY

This is MODERN training for the MODERN man. You'll find no "horse and buggy" methods here. Every page of this streamlined course is deveted to important Electronics principles and practical projects. You'll be amazed how fast you grasp Electronics the RTS way. RTS has combined modern THEORY and PRACTICE to make this the finest training program of ts kind available!

SATISFIES NOVICE, TECHNICIAN OR HOBBYIST

Whether you're new to Electronics or an old 'pro," chances are you'l find this to be the ideal course for you. The movice will appreciate the completeness of the training. It starts with the most basic considerations covering each important point thoroughly, yet concisely. The technician will enjoy the practical review of fundamentals and profit from the 25 advanced subjects covered.

RTS GIVES YOU "TOP MILEAGE" FOR YOUR TRAINING DOLLAR

The price quoted below buys EVERYTHING—there are no extras to goay for RTS has gone "all out" to give you the best graining value in America Why pay hundreds of dollars for training such as we offer when it's available for this LOW PRICE? If you can find a better training pargain. **BUY IT!** 

CAN BE COMPLETED IN MONTHS INSTEAD OF YEARS

Some students will complete this course with "'Jet-Like" speed but we allow up to two years if your circumstances require it. You study at your own rate. You are ENCOURAGED but not pushed. You'll find the lessons professionally written but easy to understand. LET US SEND YOU ONE OF THESE LESSONS ALONG WITH YOUR CAREER BOOFLET SO YOU CAN SEE FOR YOURSELF. NO OBLIGATION!

AND MUCH MORE.

RTS' Membership in The Association of Home Study Schools is your assurance of Reliability, Integrity and Quality of Training. ELECTRONICS

Rush Coupon for FREE

\*TERMS ALSO AVAILABLE

AS LITTLE AS . . .

\$500 DOWN

\$5'GO PER MONTH

THE FIRST TRAINING KIT IS SENT IMMEDIATELY UPON ENROLLMENT


#### DON'T LOSE OUT - FIND OUT!

RTS ELECTRONICS [IVISION Dept. PE-42 LOS ANGELES 59, CALIFORNIA 815 E. ROSECRANS AVENUE

Rush me full information by return mail. (Please Print)

NO SALESMAN WILL CALL ON YOU!

April, 1962






## NEWS SC



Continued

CAUGHT IN THE WEB of national defense, workmen cling to the frame of a huge radar tracking antenna being readied for the U. S. Air Force's Ballistic Missile Early Warning System, commonly called BMEWS. The antenna is being built by Goodyear Aircraft Corporation at Akron, Ohio, and ultimately, when it is tied in with BMEWS, it will provide the North American continent with up to 15 minutes warning of a missile attack. This time interval is considered sufficient to initiate and launch an ICBM counter-offensive



GROWING RIBBONS—Silicon ribbons with a thinness of one micron (about one twenty-five-thousandth of an inch) can now be grown from a vapor. Cooked up at the Bell Telephone Laboratories, the ribbons are near-perfect crystals which grow rapidly in a hot tube to lengths of from one to three centimeters and about 0.1 millimeter wide. The crystals contain few—if any—defects, are very strong mechanically, semi-transparent, and quite flexible due to their extreme thinness. These physical properties will eventually make it possible to incorporate them directly into semiconductor devices with little mechanical preparation. Nothing like growing ribbon crystals for a growing transistor industry.



LANGUAGE COMPLEX—G.I. students use electronic equipment set up in individual booths for a "crash" language-learning program at the U. S. Army Language School in Monterey, California. A custom-designed General Electric closed-circuit television system permits the showing of one film, simultaneously, to students of several languages; all students watch the same picture but each hears the audio portion in the language he happens to be studying. For example, one such film can be shown to students of Japanese, Burmese, and Vietnamese at the same time. To accomplish similar results with individual motion picture and slide projectors in separate classrooms would be very costly not only in duplication of equipment but also in film, tapes and slides. The new facilities help the school turn out yearly 2000 G.I.'s expert in one of 28 foreign languages.



A CAPSULE HEARING AID no larger than a child's aspirin tablet, and weighing only one-fifth of an ounce, battery included, has been developed by Zenith Radio Corporation. In spite of its tiny size, the miniature hearing aid, called the "Cameo," has a peak gain of 43 decibels and more than covers the audio frequencies basic to the understanding of speech. Specially recommended for use in cases of sensoryneural hearing losses characterized by declining sensitivity in the high frequencies, the Cameo sports an on-off switch and volume control, and fits neatly into the ear.

POPULAR ELECTRONICS

# ECCOMMERCIAL OPERATOR LICENSE Training...

## for Jobs in Electronics

#### F. C. C. LICENSE - THE KEY TO BETTER JOBS

An F. C. C. commercial (not amateur) license is your ticket to higher pay and more interesting employment. This license is Federal Government evidence of your qualifications in electronics. Employers are eager to hire licensed technicians.

#### WHICH LICENSE FOR WHICH JOB?

The THIRD CLASS radiotelephone license is of value primarily in that it qualifies you to take the second class examination. The scope of authority covered by this license is extremely limited.

The SECOND CLASS radiotelephone license qualifies you to install, maintain and operate certain radiotelephone equipment but not commercial broadcast station equipment.

The FIRST CLASS radiotelephone license qualifies you to install, maintain and operate every type of commercial radiotelephone equipment including all radio and television stations in the United States, its territories and possessions. This is the highest class of radiotelephone license available. Many companies which employ industrial electronics technicians require this license.

#### GRANTHAM TRAINING PREPARES YOU

The Grantham Communications Electronics Course prepares you for a FIRST CLASS F.C.C. license, and it does this by TEACHING you electronics. Each point is covered simply and in detail, with emphasis on making the subject easy to understand. The organization of the subject matter is such that you progress, step-by-step, to your specific objective—a first class F.C.C. license.

#### CORRESPONDENCE OR RESIDENCE CLASSES

Grantham training is available by correspondence or in resident classes. Either way, you are trained quickly and well. Write, or mail the coupon below, to any division of Grantham School of Electronics. Our free booklet will be sent to you immediately.

#### HERE'S PROOF . . .

that Grantham students prepare for F. C. C. examinations in a minimum of time. Here is a list of a few of our recent graduates, the class of license they got, and how long it took them:

	License	AA GGRR
Thomas Schutte, 736 Clinton, Hamilton, Ohio	ist	12
Gary Harrison, 29 Spencer Drive, N. Kingston, R. i	1st	12
Louis W. Pavek, 838 Page St., Berkeley 10, Calif	1st	16
William F. Bratton, Jr., 435 Etna Street, Russell, Ky	1st	12
Darrell E. Cluce, 25 E. 32nd St., Kansas City, Mo		12
Thomas J. Hoof, 216 S. Franklin St., Allentown, Pa		22
P. B. Jernigan, Route 2, Benson, North Carolina		12
Edward R. Barber, 907 S. Winnlfred, Tacoma, Wash		20
Claude Franklin White, Jr., c/o Radio Sta. WJMA, Orange, Va		12
John M. Morgan, c/o KIRI-TV, 1530 Queen Anne Ave., Seattle, Wash.	. 1st	91/2

#### FOUR SCHOOLS TO SERVE YOU

To better serve our many students throughout the entire country, Grantham School of Electronics maintains four Divisions — located in Hollywood, California; Kansas City, Mo.; Seattle, Wash.; and Washington, D.C. Grantham offers rapid courses in F. C. C. license preparation, either by home study or in resident classes.

Get your First Class Commercial F.C.C. License in 12 weeks by training at

#### for FREE Booklet CLIP COUPON and mail in envelope or paste on postal card. 1505 N. Western Ave. HOLLYWOOD **Hellyweed 27, Calif.** CALIF. (Phone: HO 7-7727) To: GRANTHAM SCHOOL OF ELECTRONICS 3123 Gillham Rd 1505 N. Western **408 Marien Street** 408 Marion 821-191h, NW SEATTLE Seattle 4, Wash, Hellywood Seattle Kansas City Washington WASH (Phone: MA 2-7227) Please send me your free booklet telling how I can get my commercial F. C. C. license quickly. I understand there 3123 Gillham Read KANSAS CITY is no obligation and no salesman will call. Kansas City 9, Ma. MO (Phone: J£ 1-6320) Name. Address\_ 821-19th Street, N. W. WASHINGTON \_State\_ Washington 6, D. C. D. C. (Phone: ST 3-3614) I am interested in: Home Study, Resident Classes 23-D



Now you can pick your CB crystal-controlled transmitter channel fast—without grinding through rotary selectors. "Mount-In-A-Minute" design permits the Hammarlund OCT-X to be affixed to the top or sides of any HQ-105 TR transceiver for instant conversion to 8 channel transmitter flexibility. 3 sets of channel markers supplied.

#### OCT-X \$1595 ONLY 16(less crystals)

8 Channel Push-Button CB Selector

Only this unique Hammarlund combination provides:

- 8 Channel CB
   Transmitter
- Effortless Plug-in Crystal Design
- All-channel Receiver—with continuous tuning 540 KCS to 30 MCS
- Optional CB/Ham Transmitter
   Operation (with proper license)



HQ-105 TRS—complete with built-in speaker and OCT-X. Only \$240.45 (with one crystal)

Look to Hammarlund for the new, the unusual, and the quality in CB and Ham gear.




with 24 hr. clock timer, top-mounted OCT-X and companion S-100 speaker. Only \$250.35 (with one crystal)



## AVAILABLE AT YOUR HAMMARLUND DISTRIBUTOR

HAMMARLUND

Established MANUFACTURING COMPANY, INC.
1910 A Giannini Scientific Company
63 West 23rd Street, New York 10, N.Y.



#### "Short Wave for Beginners"

■ In the chart included with "Short Wave for Beginners" (January 1962 issue), you indicate that Leopoldville is in the Congo and Brazzaville




is in Katanga. As far as I know, Leopoldville is still in Katanga and Brazzaville in the Congo.

LEONARD PHELPS Washington, Oregon

Hank Bennett, our Short-Wave Editor and the author of this article, assures us that his attempt to relocate these two cities has failed. And he thanks you, reader Phelps, as well as all the others who picked up the error and took the time to contact him about it.

#### Cracked TV Mask

■ I read, in the June 1961 "POP'tronics News Scope," about a gentleman whose glass TV-tube mask myster ously acquired a fine network of



cracks. The same thing happened on my TV set recently, and I'm enclosing a picture to prove it.

BRUCE R. GRANT
Fort Lauderdale, Fla.

Startling, isn't it?

#### Compactron V.H.F. Receiver

■ Here's a letter on the "Compactron V.H.F. Receiver" (September 1961 issue) to add to the ones you published in January, 1962. In my opinion, this project is the best one you've published, to

Always say you saw it in-POPULAR ELECTRONICS

# want to boost your pay?



Get This Handy Pocket
Electronics Data Guide Folder
Free . . .

Puts all the commonly used conversion factors, formulas, tables, and color codes at your fingertips. Yours absolutely free if you mail the coupon today. No further obligation!

POCKET
ELECTRONICS
DATA
GUIDE

A pocket guide of commonly used converses facto formulas, tables and color radi



#### find out how . . .

- You can get job security. Specialized education is the road to higher salary and important jobs in the growing field of electronics.
- You can solve the problems that stump other technicians. Problems in electronics are becoming more complex. Your ability to solve problems will help you get ohead in your field.
- You can handle new electronic devices. Every day, advances are being made in electronics. Only through education can yau find out how to keep up with these developments and how to use the new devices.

#### Sorry—Not For Beginners!

Please inquire only if you really want to get alread and to add to what you have already learned in school, in the service, or on the job. Some previous schooling or experience in electronics, electricity, or related fields is necessary for success in Cleveland Institute programs.

#### Cleveland Institute of Electronics

1776 E. 17th St.

Desk PF-89

Cleveland 14. Ohio

# Move Ahead in ELECTRONICS

## Get All 3Free!

## Your FCC License Or Your Money Back!

Completion of the Master Course (both Sections) will prepare you for a First Class Commercial Radio Telephone License with a Radar Eudorsement. Should you fail to pass the FCC examination for this license after successfully completing the Master Ceurse, you will receive a full refund of all tuition payments. This guarantee is valid for the entire period of your enrollment agreement.

Investigate Our NEW Training Program in Computers, Servo Mechanisms Magnetic Amplifiers, and others

Accredited by the National Home Study Council

#### MAIL COUPON TODAY



#### **Cleveland Institute of Electronics**

1776 E. 17th St., Desk PE89, Cleveland 14, Ohio

Please send Free Career Information prepared to help me get ahead in Electronics. I have had training or experience in Electronics os indicated below:

- Military
- Radio TV Servicing
- Manufacturing
- Amateur Radio
- In what kind of work are you

In what branch of Electronics are you interested?

Broadcasting
Home Experimenting

☐ Telephone Company

Other ....

 now engaged?
 are you interested?

 Name
 Age

 Address
 Age

Address ...... Zone ..... State ......

PE89

#### Letters

(Continued from page 10)

date, for v.h.f. "bugs." I work for an airline and enjoy listening on the company frequency while at home in the shack. Unlike a few of the readers who wrote in, I had no difficulty obtaining any



of the parts. And I'd be glad to help people who are having trouble finding a source of supply. CHARLES H. LATHE, JR. 3560 65th Ave. Oakland 5, Calif.

#### The "BBS" CPO

■ I built the code practice oscillator recently described in your magazine ("BBS-Black Box Special," December 1961), and it works fine. Though I had some difficulty mounting parts in the small BC-451-A control box, the results were worth it. Thanks to author Barbee for a good project.

BILL BURKE, WPE2FVP Yorktown Heights, N.Y.

Glad you enjoyed the "BBS," Bill, and we hope that your hard work will soon be justified by your increased code speed.

#### Don't Junk Those Antiques


■ Although I'm not a ham, I enjoyed reading the article "How to Talk to Non-Hams" in your November 1961 issue. One phrase on page 122 bothered me, however, and I quote:

"The warm-up feature is actually an audiovisual aid as I fuss over ancient ham gear-a spiral-wound oscillation transformer, rotary spark gap, huge capacitors, and loose capacitors. It's junk, but the effect is terrific."

I realize that this article was essentially fiction, but unfortunately many people who have such old equipment do think it's junk—and give it to the nearest junkman. People who collect antique radio equipment, like myself, would love to get their hands on it.

> PAUL H. FUGE Somerville, N.I.

It certainly is a shame to destroy a piece of antique radio equipment. Such apparatus is becoming increasingly rare, and is of great interest to any serious electronics enthusiast. We hope all of our readers who own old equipment will preserve itor pass it along to a collector.



Today's great motion pictures depend on extensive stereo techniques and effects. To achieve them, the industry turns to the one manufacturer whose products consistently meet their most critical demands—Soundcraft. The sound you

hear in MGM (Camera 65), Todd-AO, Cinemascope and other great wide screen productions is reproduced on Soundcraft magnetic products. Enjoy the same superior performance and reliability in your own recordings. Switch to Soundcraft Recording Tapes now. Professional performance is the standard...satisfaction the guarantee!

## Main Office: Great Pasture Road, Danbury, Connecticut

## "A CREI Home Study Program helped me increase my salary by a factor of four (4)."

-Mearl Martin, Jr., SENIOR ENGINEER, Field Support Manager, Tektronix, Inc., Portland, Oregon



WHEN YOU ENROLL IN a CREI Home Study Program, you study courses to which a number of today's leading engineers and scientists have made substantial contributions. You are guided by qualified instructors. Robert Wruble, Group Manager (center) and Rollie Smith, (right) Field Training Manager at Tektronix, Inc., are shown here with Mearl Martin.

INDUSTRY - RECOGNIZED CREI HOME STUDY PROGRAMS PREPARE YOU FOR INCREASED RESPONSI-BILITIES, HIGHER-PAYING POSI-TIONS IN ELECTRONICS.

YOU CAN QUALIFY for a CREI Program if you have basic knowledge of radio or electronics and are a high school graduate or the equivalent. If you meet these qualifications, write for FREE 58-page book describing CREI Programs and career opportunities in advanced electronic engineering technology. Mail coupon or send your qualifications to: The Capitol Radio Engineering Institute, Dept. 1204-K, 3224 Sixteenth St., N. W., Washington 10, D. C.



"I AM INDEED GRATEFUL TO CREI for my success," says Mearl Martin, Jr. "Since enrollment in a CREI Home Study Program in Electronic Engineering Technology, I have progressed from Junior Technician to licensed Senior Engineer. My present title is Field Support Manager and my salary has increased by a factor of four (4)."



ASSURE A BETTER FUTURE and get more out of life with CREI Home Study. CREI alumnus Martin enjoys living in this comfortable home in Portland, Ore. CREI men are in such companies as Pan American Airways, Federal Electric Corp., The Martin Co., Northwest Telephone Co., Mackay Radio, Florida Power and Light, etc. This attests to the high calibre of CREI Programs.



DEMAND FOR CREI-PREPARED MEN today far exceeds the supply—and has for many years. CREI Home Study Programs, the product of 35 years' experience, include the latest advancements in the field. Here Martin discusses home study with company executive W. K. Dallas, V.P., Manager, Marketing Division, Tektronix, Inc.



YOUR WHOLE FAMILY BENEFITS when you achieve success through CREI Home Study. Here Martin relaxes with wife and family who share his success. Check the completeness of CREI Home Study Programs in Electronic Engineering Technology in our catalog, provided on request. For those who can attend, CREI maintains a Residence School in Washington, D.C.

#### Mail coupon today for FREE 58-page book

THE CAPITOL RADIO ENGINEERING INSTITUTE  Founded 1927  Dept. 1204-K, 3224 Sixteenth St., N.W., Washington 10, D.C.  Please send me details of CREI Home Study Programs and Free Book, "Your Future in Electronics and Nuclear Engineering Technology." My qualifications are noted to obtain immediate service.  CHECK   Electronic Engineering Technology   Nuclear Engineering Technology FIELD OF Servo and Computer Engineering Automation and Industrial Electronic Engineering Technology INTEREST: Aero and Navigational Engineering Technology
NameAge
AddressZoneState
Type of present work
Education: Years High SchoolOther
Check: Home Study Residence School G.I. Bill 27

quality trio of microphones for "loud and clear" communications

"Loud and clear" reception begins with qualityengineered Sonotone Ceramikes. That's because Ceramikes are designed to give maximum speech intelligibility - designed for greater sensitivity to the frequencies covering the human voice. This frequency selectivity, coupled with physical design, screens out background noises. Ceramikes are inherently immune to extremes of temperature or humidity — will operate even if immersed in water. The ceramic transducer is neoprene-encased, rendering it shock and impact-proof to withstand rough treatment. Here is a smartly engineered line-up of microphones tailored to communications requirements.

PERFECT CB TEAM

SONOTONE CERAMIKE CM-30 - Perfect for mobile use. Intelligibility unsurpassed. Sensitivity curve favors voice frequency range. High sensitivity from -49 db from 90 to 6000 cps. Ruggedly built to take the punishment of mobile use. Lightweight, shatterproof plastic case. Easy to handle — and control with convenient "Push-to-Talk" button and special dashboard mounting bracket. Supplied with spring-spiraled 4-conductor shielded cable. List \$14.00.

SONOTONE CERAMIKE CM-17A - 13" Flex-Mike, ideal base station microphone for CB or other communciations applications. Gooseneck mounting makes it easy to talk while keeping hands free. Sharp clear communication with frequency response sensitivity of -56 db from 50 to 11,000 cps, ± 2 db. Equipped with 6' shielded cable.



RUGGED MOBILE COMMUNICATIONS MICROPHONE

SONOTONE CERAMIKE CM-31 Budget-priced communications model in shatterproof plastic case features excellent intelligibility (90 to 6000 cps frequency range at -49 db sensitivity). Mike has a 2-conductor coil cable switch. List \$13.50.

Fixed communications or mobile, Sonotone Ceramikes provide top-flight. long term, maintenancefree performance.

#### **SONOTONE CORPORATION ELMSFORD. NEW YORK Electronic Applications Division**

In Canada: Atlas Radio Corp., Ltd., Toronto Cartridges • Speakers • Tape Heads • Mikes Electronic Tubes • Batteries • Hearing Aids

## POP'tronics **Bookshelf**

#### FM STEREO MULTIPLEXING

by Norman H. Crowhurst

Produced because of the interest in FM stereo aroused by the recent FCC "go-



ahead," the text describes in detail this system of broadcasting and reception. The FCC standards are carefully explained and illustrated, and reception methods are covered both in theory and in practice. In addition, many complete schematics of FM stereo adapters are

included. Of particular interest to the technician are chapters on the installation, alignment, checking, and general troubleshooting procedure for FM stereo multiplex receivers.

Published by John F. Rider Publisher, Inc., 116 W. 14th St., New York, N.Y. 72 pages. Soft cover, \$1.25.

#### RCA RECEIVING TUBE MANUAL, Technical Series RC-21

Technical data on over 900 receiving tubes, including nuvistor, novar, and other new types, can be found in this latest edition of the well-known RCA Receiving Tube Manual. Data is given, too, for more than 100 types of black-and-white and color picture tubes. The text material on electron-tube theory, characteristics, installation, and applications has also been expanded, and the "Circuits" section contains 26 schematics. Among the latter are plans for several broadcast receivers, a 144-mc. receiver, a 10-meter nuvistor preamplifier, and two stereo amplifiers. Completely new charts aid in the selection of receiving tube types for specific applications and present picture-tube characteristics in capsule form.

Published by Radio Corporation of America, Electron Tube Division, Harrison, N.J. 480 pages. Soft cover. \$1.00.

(Continued on page 20)

Always say you saw it in-POPULAR ELECTRONICS



340 PAGE 1962 Lafayette Radio Electronics CATALOG # 620

"America's Hi-Fi & Electronics Shopping Center"

Yours free for the asking - the biggest, best and most comprehensive catalog in the 41-year history of Lafayette Radio. Audiophile, Experimenter, Hobbyist, Technician, Engineer, Student, Serviceman, Dealer - you'll find what you want in this latest Lafayette catalog.





FM MULTIPLEX ADAP TOR Kit. Fits wide-band tuners with or without MPX output KY-220 Nat 19 95



COMMUNICATIONS RECEIVER KT-200, Kis ... HE-10, Wired



10,000 OHMS-PER-VOLT MULTITESTER TF-10

RECEIVE AND TRANSMIT HE-29AL

LARGEST STOCK SELECTION. Stereophonic Hi-Fi equipment, Citizens Band, Ham and Amateur equipment, Radio & TV parts, Optics, Industrial Supplies. and much more, including all the favorite name brands.

LAFAYETTE EXCLUSIVES. Featured are the famous Lafavette Kits . . . dollar for dollar the best value for your money today. You'll also see hundreds of Lafayette specials ... available only from Lafayette. And, as always, SATISFACTION GUARANTEED OR MONEY REFUNDED.

LOWEST PRICES. You'll save money too with Lafayette's low, low prices. The lowest prices are always in the Lafayette catalog.

24-HOUR SERVICE. Quick, courteous service is your guarantee at Lafayette. Most orders are fully processed within 24 hours after receipt in the mail Order Division.

> NEW EASY-PAY PLAN. Now. NO MONEY DOWN . . . up to 24 months to pay.



CITIZENS BAND MOBILE ANTENNA HE-800WX ..... 6.95



NEW! CB TRANSCEIVER WITH S CRYSTAL TROLLED CHANNELS 109.50 HE-20B

#### LAFAYETTE'S

NEW MAIL ORDER and SALES CENTER 111 JERICHO TURNPIKE (2 Blocks West of South Oyster Bay Rd.)

SYOSSET, LONG ISLAND, NEW YORK

LAFAYETTE	RADIO, Dept. ID-2 Syosset, N.Y.
P. O. Box 10	Syosset , N. Y.

Rush my FREE Lafayette 1962 Catalog 620

Please send me # \_\_\_\_\_, shipping charges collect.

I am enclosing \$\_\_\_\_ Name\_

Address

Net 39.95 2 for 78.88

City State

# RCA Announces 2 NEW HOME TRAINING COURSES to Help You Build a Career in Electronics!

RCA Institutes has created two new home training courses designed to give you the very latest, up-to-the-minute training in the fastest-growing areas of this important field. With the addition of these courses, RCA Institutes now offers you the widest selection in its 53-year history!

Founded in 1909, RCA Institutes is one of the largest technical schools in the United States devoted exclusively to electronics. A service of the Radio Corporation of America, RCA Institutes offers the finest facilities for technical instruction, especially designed to fit your needs. The very name "RCA" means dependability, integrity and scientific advance.



#### Computer Programming

You learn the fundamentals of business computer programming—for electronic data processing—one of the fastest growing opportunities in the business world today.

No Previous Technical Experience Necessary!



#### Communications Electronics

You get the latest technical training needed to service and maintain 2-way radio and mobile communications, plus the technical foundation for today's space and aviation communications.

Prepares You for an FCC License

#### HOME STUDY COURSES

in Electronic Fundamentals · TV Servicing · Color TV Communications Electronics · Automation Electronics Computer Programming · Transistors

Voluntary Tuition Plan. All RCA Institutes Home Study courses are available under the Voluntary Tuition Plan. This plan affords you the most economical possible method of home study training. You pay for lessons only as you order them. If, for any reason, you should wish to interrupt your training, you can do so and you will not owe a cent until you resume the course. No other obligations! No installment payments required.

RCA Personal Instruction. With RCA Home Study training you set your own pace in keeping with your own ability, finances, and time.RCA Institutes allows you ample time to complete the course. Your lesson assignments are individually graded by technically trained personnel, and helpful comments are added where required. You get theory, experiment, and service practice beginning with the very first lesson. All lessons are profusely illustrated. You get a complete training package throughout the entire course.



You Get Prime Quality Equipment. All kits furnished with the course are complete in every respect, and the equipment is top grade. You keep all the equipment furnished to you for actual use on the job... and you never have to take apart one piece to build another.

#### RESIDENT SCHOOLS

in Los Angeles and New York City— You can study electronics in the city of your choice.

No Previous Technical Training Required For Admission. You Are Eligible Even If You Haven't Completed High School. RCA Institutes Resident Schools in Los Angeles and New York City offer training that will prepare you to work in rewarding positions on research and production projects in fields such as automation, transistors, communications, technical writing, television, computers, and other industrial and advanced electronics applications. If you did not complete high school, RCA will prepare you for such training with

SEND POSTCARD FOR FREE ILLUSTRATED BOOK TODAY! SPECIFY HOME STUDY OR NEW YORK OR LOS ANGELES RESIDENT SCHOOL

courses specially designed to provide the basic math and physics required for a career in electronics.

Free Placement Service, RCA Institutes graduates are now employed in important jobs at military installations such as Cape Canaveral, with important companies such as IBM, Bell Telephone Labs, General Electric, RCA, and in radio and TV stations all over the country. Many other graduates have opened their own businesses. A recent New York Resident School class had 92.06% of the graduates who used the FREE Placement Service accepted by important electronics companies . . . and had their jobs waiting for them on the day they graduated!

Coeducational Day and Evening Courses. Day and Evening Courses are available at Resident Schools in New York City and Los Angeles. You can prepare for a career in electronics while continuing your normal fulltime or part-time employment. Regular classes start four times each year.



#### 3 NEW LOCATIONS

In addition to RCA Institutes Inccourses, Radio Corporation of America offers a limited selection of basic Resident School Courses in Electronics at three new locations... Chicago, Philadelphia, and Cherry Hill, N. J., (near Camden). For complete information, write the city of your preference next to your name on the attached postcard.

RCA INSTITUTES, INC. DEPT. PE-42 A SERVICE OF RADIO CORPORATION OF AMERICA, 350 WEST 4TH ST., NEW YORK 14, N. Y.
PACIFIC ELECTRIC BLDG., 610 S. MAIN ST., LOS ANGELES 14, CALIF.



The Most Trusted Name in Electronics



A most practical book — a most helpful book covering all the situations you'll ever face in building equipment—with hundreds of useful suggestions to meet these situations. Practical suggestions like the common sense of placing a high frequency coil under the chassis to eliminate a heat problem; placement of heavy transformers at the corner of your chassis for greatest mechanical support and hundreds of other down-to-earth ideas that make this book indispensable to the kit builder, the newcomer to kit building and the "pro" who builds equipment from "scratch".

Finest book ever published on this subject! — Effective because it blends the equipment, the tools and materials necessary into a workable team that will produce the best results for you.

As kit building requires an orderly approach for best results, the ideas and techniques in this book are presented in the order in which you would approach a typical kit building project. For example, the first chapter explains what typical electronic equipment looks like, and describes its overall construction; the second chapter covers tools and materials giving you information on some special tools that will make your job easier; the third chapter covers selection and working of the chassis; the fourth chapter covers layout, and so on through to the last chapter on checking, painting, marking and calibrating the finished equipment. Profusely illustrated to make all procedures easily understandable. #286, hard cover, 288 pages, \$6.95.

HOW TO READ SCHEMATIC DIAGRAMS by David Mark. "A worthwhile acquisition for anyone who is beginning to feel his way in electronics."—ELECTRONICS ILLUSTRATED. \$3.50.

HOW TO USE METERS (2nd Edition) by John F. Rider and S. Prensky ". . . an indispensable addition to the art of meter instrumentation."—DESIGN NEWS. #144, \$3.50.

CITIZENS BAND RADIO by Allen Lytell. "A 152-page barrel of information."—CB HORIZONS. #273, \$3.90.

Available at bookstores, electronic parts distributors or direct. Use convenient coupon below to order.

JOHN F. RIDE	R PUBLISHER, I	NC., Dept. PE-4
Rider division o	f the Hayden Pu	blishing Co., Inc.
		rk 11, New York send me postpaid:
) How To B	uild Electronic	Equipment, \$6.95
( ) How To F	lead Schematic	Diagrams, \$3.50
How To Us	se Meters (2nd	ed.). \$3.50.
	and Radio, \$3.	90.
NAME		
ADDRESS		
CITY	ZONE	STATE
		return the books

#### **Bookshelf**

(Continued from page 14)

#### TRANSISTOR SUBSTITUTION HANDBOOK

by the Howard W. Sams Engineering Staff

This revised edition of the *Transistor Substitution Handbook* lists 8800 direct transistor substitutions

Related text material tells why substitution is feasible. when to use a substitute, how to choose the most suitable replacement, and what precautions to observe. Also, just as in the first edition. base diagrams, polarity identifications, and manufacturers of over 3000 transistor



types are included. Separate sections list 630 semiconductor diode substitutions and 800 American substitutes for Japanese transistors.

Published by Howard W. Sams & Co., Inc., 1720 East 38th St., Indianapolis 6, Ind. 112 pages. Soft cover. \$1.50.

#### **New Literature**

Descriptive information and complete specifications on Browning's newest CB transmitter, the Model 23/S-Nine, are contained in a 6-page, 2-color brochure available from Browning Laboratories, Inc., 100 Union Ave., Laconia, N.H. Included with the brochure are an order form and information on four convenient purchase plans.

A 17" x 22" chart listing 2000 transistor types and their "Semitron" replacements is now available free from Semitronics Corp., 370 Broadway, New York 13, N.Y. In addition to the transistor types most commonly used in television, radio, hi-fi, automobile, and home-entertainment equipment, the chart indicates the proper replacements for Japanese and other foreign-made transistors. Base diagrams of five typical transistor types are also provided.

#### **National Library Week**

April 8-14, 1962

## for magnificent sound

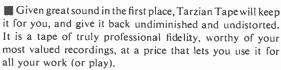
MARAJAR INDI BURUM KARRIKATAR I JURUK MUMANT SIRIKAT INDI BURUK BURUK MUMANTAR INDI KARRIKAT BURUK BURUK BURUK

## TARZIAN TAPE

engineered for highest fidelity



- High Output—can accept signals with dynamic range to realize the full potential of even the finest professional equipment.
- Wide-Range Response—virtually flat response for all recording frequencies.
- Low Distortion—distortion is less than 2½% at maximum record level as measured by Navy Specification W-T-0061.
- High Uniformity—uniformity within a 1200-foot reel is within plus or minus ¼ db. A new oxide formula and special selectivity of oxides protect recording heads from wear and prevent abrasion.
- Humidity and Temperature Protection—special coating, priming, and binding techniques help keep Tarzian tape in new condition longer in ordinary good tape storage conditions.



The proof is in the listening...of course. But you can see the smooth, tightly bonded oxide surface that doesn't flake, that does run smoothly without abrasion and without contributing to wow or flutter. Hold a reel to the light. You can see that Tarzian Tape is wound on the reel at perfect tension. You'll find a written replacement guarantee in every box. The box is well made, with ample identification space. You'll see that the tape is factory sealed in a plastic bag, with labels and a tape-end clip included.

Try Tarzian Tape...let it speak for itself. Available on standard 3-, 5-, and 7-inch reels and in professional lengths on reels or hubs, 1½ and 1 mil acetate, and 1 mil Mylar.\* Ask your dealer. If he cannot supply you, send us his name and we will see that your needs are promptly supplied.

Helpful new booklet free on request: "The Care and Feeding of Tape Recorders."

\*Du Pont trademark for polyethylene film.



#### SARKES TARZIAN, Inc.

World's Leading Manufacturers of TV and FM Tuners • Closed Circuit TV Systems • Broadcast Equipment • Air Trimmers • FM Radios • Magnetic Recording Tape • Semiconductor Devices MAGNETIC TAPE DIVISION • BLOOMINGTON, INDIANA Export: Ad Auriema, Inc., N. T. • In Canada, Cross Canada Electronics, Waterloo, Onf.



Schober Spinet Organ for \$550

— or half the cost of comparable instruments you have seen in stores. The job is simplicity itself because clear, detailed step-by-step instructions tell you exactly what to do. And you can assemble it in as little as 50 hours.

You will experience the thrill and satisfaction of watching a beautiful musical instrument take shape under your hands. The new Schober Electronic Spinet sounds just like a big concert-size organ — with two keyboards, thirteen pedals and magnificent pipe organ tone. Yet it's small enough (only 38 inches wide) to fit into the most limited living space.

You can learn to play your spinet with astounding ease. From the very first day you will transform simple tunes into deeply satisfying musical experiences. Then, for the rest of your life, you will realize one of life's rarest pleasures — the joy of creating your own music.

For free details on all Schober Organs, mail the coupon now. No salesman will call,

## THE Schober Organ CORPORATION

43 West 61st Street, New York 23, N. Y.
Also available in Canada and Australia.
MAIL THIS COUPON TODAY

_	MAIL THIS COUPON TODAY
] 	The Schober Organ Corporation, Dept. PE-8 43 West 61st Street, New York 23, N. Y.
	☐ Please send me FREE booklet and other litera- ture on the Schober Organs.
   	☐ Please send me the Hi-Fi demonstration record. I enclose \$2 which is refundable when I order my first kit.
	Name
	Address

City.....State.......Zone...State......





#### Showcase

A quick look at new products in the stereo/hi-fi field\*

S a music lover, you know that both reverberation and resonance must be kept in hand. But what you may not know is that a product developed by American Felt lends itself admirably to this end. Ideal for anyone building or remodeling a music room, "Hushalon" acoustic felt wall covering comes in 54"-wide rolls and in 30 colors. The result: a look of warm richness in any room, and sound-absorbing qualities to control vagrant sound waves. (A few areas of hard, unbroken surfaces may be best in most listening rooms, but good acoustic treatment often necessitates some additional damping material.) "Hushalon" provides the answer . . . A self-powered multiplex adapter designed to match performance specifications of hi-fi tuners, Bogen's new PX 60 is housed in a metal enclosure which complements the Bogen line. Measuring a compact  $4\frac{1}{2}$ " x  $4\frac{1}{2}$ " x 9", the PX 60 has a frequency response within 3 db all the way from 50 to 15,000 cycles; installation requires no tools or wiring changes and is simply a matter of making a few patchcord connections. Price, \$69.50. . . . Two bookshelf speaker assemblies by Cabinart are just the thing for low-cost stereo setups or for a third-channel output. The larger of the two, the "Mark II," utilizes a 12" speaker with a coaxially mounted 3" tweeter; power rating is 12 watts, and input impedance is 8 ohms. The other unit, designated the "Mark I," incorporates a single 8" speaker and is intended for low-level monaural or stereo reproduction. Prices: \$15.00 for the Mark I, \$22.50 for the Mark II, both f.o.b. Haledon, N.J.; de luxe versions in genuine walnut veneer are priced at \$25.00 and \$36.00, respectively.

Four new *Grommes* amplifiers carry power ratings from 10 to 50 watts. An outstanding buy in the low-priced field, the LJ8 monaural preamp/amp has an output of 12 watts, separate bass and treble controls, and inputs for tuner, tape, crystal and magnetic phonos. The unit is priced at \$39.95; an optional cover sells for \$5.00. Second in the series, a low-cost 10-watt stereo pre-

<sup>\*</sup>Write to the manufacturers listed at the end of this column for more data on products mentioned



## *New* Sony

\* RESEARCH MAKES THE DIFFERENCE

transceiver—
has a
separate
microphone
and speaker

The new Sony 9 transistor Citizens Band Class D transceiver uses a SEPARATE MICROPHONE AND SPEAKER. A quality product of the world's foremost research and development team in transistor electronics, weighs only one pound and is powered by 8 penlite cells for up to 50 hours of operation. The crystal controlled CB-901 employs a sensitive variable reluctance microphone and 2½" PM speaker. Note how the microphone and speaker are each placed in the most natural position for transmitting and receiving. With 5 foot telescoping whip, push-to-talk button and volume control, the SONY CB-901 lists at \$149.95 per pair, including batteries, earphones and leather case. Stop in at your dealer's and test it today. Also see the amazing SONY 8-301W TV, the only truly portable, fully transistorized set that works on its own battery pack, 12v auto/ boat battery and AC. Weighs a mere 13¼ lbs. List \$249.95. BCP-2 alkaline battery power pack, \$39.95.

#### SONY CORP. OF AMERICA

514 Broadway, New York 12, N. Y.
Regional Offices
Western: 627 South Towne Ave., Los Angeles 21, Calif.
Central: 4959 W. Belmont Ave., Chicago 41, III.

Plea	se send	me th	e Son	"FACTS	" bookle	t cove	ring	the
SON	Y 8-301	W TV a	and in	formation	on the	SONY	CB	-901
Tran	sceiver.							
NAM	F							

NAME			
ADDRESS			
CITY	ZONE	STATE	

SONY CORP. OF AMERICA, 514 B'WAY, N.Y. 12, N.Y.

#### Showcase

(Continued from page 22)

amp/amp designated as the 10LJ, has inputs for both magnetic and crystal pickups and separate bass and treble controls for each channel. Price is \$59.95, less cover, and a cover is again available for \$5.00. Third and fourth in the listing, the 36PG "Altair" and the 50PGA "Vega," are complete stereo amplifiers on one chassis with power outputs of 40 and 50 watts, respectively. Controls are ganged for simplicity of operation, and a special "center-channel" output requires no additional amplifier. Prices are \$129.95 and \$169.95, respectively; matching covers are an additional \$7.50 each for both models. . . . Another new product from Grommes is the 101GTM stereo FM tuner. Featured are a cascode r.f. stage, a triode mixer, two wide-band i.f. and two limiter stages, flywheel tuning, and a magic-bar tuning indicator, Price: \$119.95. less cover; an optional cover is \$7.50 extra. . . . Two new releases from Allied Radio-a stereo amplifier and a stereo FM tunerare both transistorized. The KX-60 amplifier, available in kit form as the Knight-Kit KX-60, has five pairs of stereo inputs to accommodate virtually every sound source,

including tape heads. Because it uses no output transformers, the KX-60 weighs only eight pounds, and miniaturized components permit ultra-compact styling (the completed unit measures only 2%" x 11" x 9%"). Delivering 25 watts per channel, the KX-60 kit is priced at \$79.95, less case. The Model KN-250M tiny transistor/nuvistor




Knight KN-250M FM stereo tuner

tuner measures 2%" x 9%" x 8" and incorporates a multiplex circuit for reception of stereo as well as monophonic FM broadcasts. A signal-strength meter shows when you've tuned the signal for maximum center-channel reception, and an automatic frequency control circuit (a.f.c.) prevents drift. Price, \$139.95. A similar unit, but without the FM stereo circuitry, sells for \$99.95; and a third model, incorporating a built-in clock-timer, is priced at \$154.50... A "universal" multiplex adapter for FM stereo reception, Lafayette's LT-200 is self-

## Now more than ever—The Greatest Pair On The Air BROWNING CB RADIO EQUIPMENT

Latest improvements now make the Browning R-2700-A base station receiver better than ever. New antenna tuning control; Improved planetary ball drive, non-slip, all channel tuning control; New silicon rectified power supply same as in the 23/S-NINE. New Browning 23/S-NINE CB transmitter lets you operate on any channel at the flick of a switch. Also has standing wave indicator; TVI trap; PI network; Spotting switch and many other outstanding features.





Career-minded William A. Shaw of Royal Oak, Michigan, asked ...

#### "What should I do with my next few years?"

This question faces every young man completing high school. For it is in these years that he must start his career. Last year Bill Shaw answered his guestion by joining the U.S. Air Force. This year some 100,000 young Americans will take the same forward step.

#### Why?

First of all there is the sense of pride that goes with serving on the nation's defense team. Then there is a more compelling reason. In the years to come there will be positions of increasing responsibility opening for trained and experienced men. This is what the Air Force offers—training and experience in missile and airplane maintenance, radio, radar, administration, air police work and a host of other specialities.

For full details on the many opportunities open to you as an airman, just fill out and mail this coupon.

FORMER SERVICEMEN: The Air Force offers interesting opportunities to veterans of U.S. armed forces. See your Air Force Recruiter.

#### U.S. Air Force

County.

Airman 2C Shaw is now an electronics specialist at a base in England. He has completed a technical training course at Keesler Air Force Base, Mississippi. He is learning a valuable skill in his first year in the Air Force.



104		Career Information
7		Dept. TP 24, Box 7608 Washington 4, D. C.
		or resident) of the U.S.A. Please llustrated booklet.
Maria Maria	Name	Age
( n	Address	



TOP ALLOWANCES FOR YOUR USED EQUIPMENT AT audio exchange

Zone

State.

#### WHEN YOU PURCHASE The Fisher FM-100-B

FM-Multiplex Wide-Band Tuner with Exclusive Stereo Beacon Features 0.6 microvolt sensitivity, Micro Ray Tuning Indicator, Automatic switching between mono and Indicator, Automatic systereo, MPX noise filter.



Special GE credit plan

TRADE 4 WAYS

City\_

TRADE Hi-fi for hi-fi TRADE CB equipment for hi-fi

TRADE Hi-fi for amateur radio
TRADE Amateur radio\* for amateur radio\* \*Includes HAM; SWL; CITIZEN'S BAND; TEST EQUIPMENT

AUDIO EXCHANGE EXCLUSIVES:

Trade-Back Plan . New Equipment from over 100 manufacturers Used Equipment sold on 10-day unconditional money-back guarantee . . . plus 90-day service warranty • Hi Fi service laboratory. Custom installation Get more! Pay less when you trade at

Audio exchange
For Trading Info., write dept. PA
PLEASE MAIL ALL ORDERS AND INQUIRIES TO JAMAICA
153-21 Hilliside Ave., Jamaica 32, N. Y. AXtel 7-7577
WHITE PLAINS, N. Y. BROOKLYN, N. Y. MANHASSET, N. Y.
203 Mamaroneck Ave. 1065 Flatbush Ave. 451 Plandome Rd.

#### Showcase

(Continued from page 24)

powered and ready-to-attach to any FM tuner equipped with a multiplex output jack. Four tubes (two of them dual-purpose) insure top-quality performance: a low-impedance "plate follower" output allows you to place your stereo amplifier almost anywhere. Price, \$54.50. . . . Versatility is the word for one of the newest tape



Luxor MP-410-A Magnefon

recorders to reach the American market. Manufactured in Sweden, the Luxor Magnefon will record and play back two-track stereo or fourtrack monaural tapes. It can

also record and replay two programs simultaneously on two separate tracks, and it has features enough to satisfy even the most demanding audiophile. There are separate "magic-eye" record-level indicators for each channel, outlets for external amplifiers and speakers (including an optional center-channel speaker), an easy-to-read numerical "cue-meter," and a fool-proof interlock to prevent accidental erasures. Designated as Model MP-410-A, the Luxor Magnefon operates at  $7\frac{1}{2}$ ,  $3\frac{3}{4}$ , and  $1\frac{7}{8}$  ips: net price is \$279.00.

Remember the famous "Sweet Sixteen" speaker system described in ELECTRONICS some months back (January and April, 1961)? A carefully designed kit by Olson enables even the most inexperienced electronics hobbyist to assemble a "Sweet Sixteen" system for his own hi-fi setup. The white birch frame is pre-assembled, holes for the 16 speakers are precut, and everything down to hardware and grille cloth is included. The kit is available with or without speakers, and the price is \$29.95 for the enclosure alone, \$39.88 for the enclosure plus the speakers.

American Felt Company, 2 Glenville Road, Glen-Bogen-Presto Div., Siegler Corp., P.O. Box 500, Paramus, N.J.
Cabinart Acoustical Dev. Corp., 31-39 Geyer St.,

Cabinart Acoustical Dev. Corp., 31-39 Geyer St., Haledon, N.J.
Grommes Div., Precision Electronics Inc., 9101
King Ave., Franklin Park, Ill.
Knight (Allied Radio Corp.), 100 N. Western Ave.,
Chicayo 80. Ill.
Lafayette Radio Electronics Corp., 111 Jericho
Turnpike, Syosset, L.I., N.Y.
Luxor (AmeLux Electronics Corp.), 60 E. 42nd St.,
New York I7, N.Y.
Olson Electronics, Inc., 260 S. Forge St., Akron 8,
Ohio.

Always say you saw it in-POPULAR ELECTRONICS

## BUILD 10-25 RADIO

#### **CIRCUITS AT HOME**

with the New PROGRESSIVE RADIO "EDU-KIT"®

#### A Practical Home Radio Course

- \* RECEIVERS TRANSMITTERS
- SQ. WAVE GENERATOR
- SIGNAL TRACER AMPLIFIER
- SIGNAL INJECTOR \* CODE OSCILLATOR
- ★ No Knowledge of Radio Necessary
- ★ No Additional Parts or Tools Needed
- **★ EXCELLENT BACKGROUND FOR TV**
- \* SCHOOL INQUIRIES INVITED
- ★ Sold in 79 Countries

#### YOU DON'T HAVE TO SPEND HUNDREDS OF DOLLARS FOR A RADIO COURSE

The "Edu-Kit" offers you an outstanding PRACTICAL HOME RADIO COURSE at a rock-bottom price. Our Kit is designed to train Radio & Electronics Technicians, making use of the most modern methods of home training. You will learn radio theory, construction practice and servicing. This is a Complete RADIO COURSE IN EVERY DETAIL. On the most modern methods of home training. You will learn the Standard type of unched metal chassis as well as the latest of the will work with the standard type of punched metal chassis as well as the latest of you will tonstruct, study to chassis as well as the latest of you will learn the basic principles of radio. You will construct, study to chassis as well as the latest of you will learn the basic principles of radio. You will construct, study to the progressive Signal fracer, you will learn and practice troubles hooting, using the Progressive Signal Tracer, Progressive Signal Injector, Progressive Signa

#### THE KIT FOR EVERYONE

You do not need the slightest background in radio or science. Whether you are interested in Radio & Electronics because you want an interesting hobby, a well paying business or a lob with a future, you will find the \*Edu-Kit" a worth-while Investment. Many thousands of all individuals of all

ages and backgrounds have successfully used the "Edu-Kit" in more than 79 countries of the world. The "Edu-Kit" has been carefully designed, step by step, so that you cannot make a mistake. The "Edu-Kit" rate. No instructor is necessary.

#### PROGRESSIVE TEACHING METHOD

The Progressive Radio "Edu-Kit" is the foremost educational radio kit in the world, and is universally accepted as the standard in the field of electronics training. The "Edu-Kit" is the foremost educational radio kit in the world, and is universally accepted as the standard in the field of electronics training. The "Edu-Kit" referred to the control of the control

#### THE "EDU-KIT" IS COMPLETE

You will receive all parts and instruction necessary to build several different radio and electromics effective and instruction necessary to build several different radio and electromics effectively tile, mica, examic and paper dielectric contain tubes, tube sockets, variable, electrolytic, mica, examic and paper dielectric contain tubes, tube sockets, variable, electrolytic, mica, examic and paper dielectric contains, hook-up wire, solder, selenium rectifiers, volume controls and switches, etc.

In addition, you receive Printed Circuit materials, including Printed Circuit chassis, professional electric soldering iron, and a self-powered Dynamic Radio and Electronics Tester. The "Edu-Kit" also includes Code Instructions and the Progressive Code Oscillator, in addition to F.C.C.-type Questions and Answers for Radio Amateur License training, You will also receive lessons for servicing with the Progressive Signal Tracer and the Progressive Radio-Two Club. Free Consultation Service, Certificate of Merit and Discount Privileges. You receive all parts, tools, instructions, etc. Everything is yours to keep.

#### Choose From These Popular "Edu-Kit" Models

#10A: 10 Circuits \$14.95

#15A: 15 Circuits \$19.95

#16A: 16 Circuits (includes Printed Circuitry) \$22.95

#20A: 20 Circuits (includes Printed Circuitry and 4 Advanced Circuits) \$26.95

#25A: 25 Circuits (includes Printed Circuitry and 9 Advanced Circuits) \$30.95

# Pat. Off.

Reg. U.S.

Training Electronics Technicians Since 1946

#### FREE EXTRAS

#### SET OF TOOLS

- SOLDERING IRON

- .
- SOLDERING IRON
  ELECTRONICS TESTER
  PLIERS-CUTTERS
  ALIGNMENT TOOL
  WRENCH SET
  VALUAGILE DISCOUNT CARD
  CERTIFICATE OF MERT
  ANNUAL
  HIGH FIDELITY GUIDE 0 QUIZZES
  TELEVISION BOOK 0 RADIO
  TROUBLE-SMOOTING BOOK
  MEMBERSHIP IN RADIO-TY CLUB:
  CONSULAR LICENSE THE FCC
  PRINTED CIRCUITRY
  PRINTED CIRCUITRY

#### SERVICING LESSONS

You will learn trouble-shooting and servicing in a progressive nanner do servicing in a progressive nanner do servicing in a progressive nanner do servicing in a progressive nanner service progressive service servi

#### FROM OUR MAIL BAG

J. Stataitis, of 25 Poplar Pl., Waterbury, Conm., writes: "I have repaired several sets for my friends, and made meney. The "Edu-Kit" paid for itself. I was ready to spend \$240 for a Course, but the several sets for my friends, and made meney. The "Edu-Kit" paid for itself. I was ready to spend \$240 for a Course, but the several set of the several several set of the several set of several several set of the several set of the several set of the several several

UNCONDITIONAL	L MONET-E	SACK GU	AKANIE	E
Please RUSH my Progressive Ra	adio "Edu-Kit"	to me.		
BE SURE TO INCLUDE all the DENSER KITS WORTH \$7.00.	FREE EXTRAS	and BONUS	RESISTOR	and

MOE	DEL desired			Price		
Send	"Edu-Kit"	postpaid.	l enclose r	emittænce i	in full.	
Send	"Edu-Kit"	C.O.D. 1 1	will pay po	stage.		
	TO FREE .					

Name											 														 	 		
Addres	5									 	 								 							 		

#### PROGRESSIVE "EDU-KITS" INC.

1186 Broadway, Dept. 591-D, Hewlett, N. Y.

CON-

#### SEE and HEAR the




#### MOSLEY CM-1 receiver

- First low priced receiver with double conversion and crystal controlled first oscillator.
- First receiver with 5 dual-purpose tubes of one type and 4 semi-conductor diodes which perform all functions usually requiring 12 or more tube sections.
- First low priced receiver with selectivity, sensitivity and stability that equals receivers selling for \$100.00 or more higher.

Amateur Net, \$182.70 (All crystals included)
Matching Speaker, Amateur Net, \$16.95 \*
Write for complete descriptive brochure.

\* Slightly higher west of Rockies and outside U.S.A.





Actually gives you 110 volt, 60 cycle A.C. from your 6 or 12 volt D.C. battery! Plug converter into cigarette lighter, and operate lights, electric shavers, record players, electric tools, portable TV, radios, testing equipment, etc.

Models from 15 to 300 \$7 watts, priced as low as

1295 LIST

See Your Electronic Parts Dealer or Jobber, or Write:

COMPANY

1057 RAYMOND AVENUE
ST. PAUL 8, MINNESOTA
In Canada. ATLAS RADIO CORP. LTD. — Toronto, Ont.



#### SCOPE CART

A handy scope cart available from *Atlantis Metal Products* (a division of Atlantis Electronics Corp..

P.O. Box 451, Garland, Texas) has two trays supported on a framework of 1" - diameter steel tubing. To hold a scope at the proper viewing angle, the top tray is tilted 25 degrees; made of 20gauge steel, it has an adjustable back stop to accommodate instruments of all sizes. An assortment of



smaller instruments and tools can be held in the 24-gauge steel bottom tray. The cart is mounted on swivel casters and is collapsible for easy storage. Overall dimensions are  $29" \times 15" \times 27"$ . Price, \$29.95 f.o.b. factory.

#### SIGNAL GENERATOR

A Hartley-type oscillator gives high stability to the Conar Model 280 signal generator, which comes both in kit form and factory-assembled. Covering the range from 170 kc. to 60 mc. in six bands, the Model



280 has usable harmonics to over 120 mc. Three types of output signal are provided: unmodulated r.f., modulated r.f., and 400-cycle a.f. A single output cable, in conjunction

with a front-panel switch, is used for all tests. Preset tuned r.f. coils and ceramic trimmers are employed on the low bands and high bands, respectively. The average accuracy of the assembled kit is 2%; the

Always say you saw it in-POPULAR ELECTRONICS

## The most informative books for the experimenter and electronic hobbyist



VACUUM-TUBE CIRCUITS FOR THE ELECTRONIC EXPERIMENTER by Julian M. Sienkiewicz. At last in one book—all the basic diagrams, schematics, and other vital information on vacuum-tubes and their circuits. 192 pgs. 100 illus.

\$4.95

CLASS D CITIZENS RADIO by Leo G. Sands
The first complete book on the twoway radiotelephone. Its history, rules, how it works, applications, equipment, receiver circuits, transmitters, antennas,
installations, illus.
\$4.95





COMPUTERS AND HOW THEY WORK by James D. Fahnestock
A fact-filled guidebook to electronic computers. More than
110 illus. easy-to-follow tables in nine sections will help
you understand all major types of computing mechanisms.

## THE ELECTRONIC EXPERIMENTER'S MANUAL by David A. Findlay

With this guide you can put theory into practice. Learn about every component used in experimentation, every tool, its function and why it is used. A perfect guide to professional know-how.



#### USE THIS HANDY ORDER FORM

DDRESS	CITY ZONESTATE
AME	
_copy(ies) THE ELECTRONIC EXPERI	IMENTER'S MANUAL \$4.95
_copy(ies) COMPUTERS AND HOW T	THEY WORK \$4.95
_copy(ies) CLASS D CITIZENS RADIO	0 \$4.95
_copy (ies) VACUUM-TUBE CIRCUITS	FOR THE ELECTRONIC EXPERIMENTER \$4.95
enclose \$ (You pay all p	postal charges.) 🔲 Send C.O.D. (I pay charges)
ease send me the books I have checked	d below:
1 East 36th Street, New York 16	
ECTRONICS BOOK SERVICE—A.	S. Barnes & Co. Inc.

#### HANDLE TOUGH SERVICE JOBS !



COMPLETE TRAINING In modern Professional methods

822-page training.

#### as slick as you do the easy ones!

This giant, 822-page guide brings you the kind of PROFESSIONAL Service training that helps you handle the toughest radio-television-electronic jobs as slick and as accurately as you now do the easy ones.

For the beginners, Radio & TV Receiver TROUBLESHOOTING AND REPAIR is a complete, easily understood training course. For experienced servicemen, it is an ideal way to "brush up" on specific jobs; to develop better troubleshooting methods and shortcuts; and to find with converte to artifling repolaries. quick answers to puzzling problems.

Invaluable step-by-step guides help you troubleshoot in less time—and with a minimum of testing. Each service procedure, from locating troubles to fixing them fast and accurately, is covered in text and by more than 417 how-to-do-it illustrations. Price \$10 for the complete

#### --PRACTICE 10 DAYS . . . FREE!--

Department PF-42 =623900 Holt, Rinehart and Winston P.O. Box 2334, Grand Central Station New York 17, New York

New York 17, New York
Send TRUBLESHOOTING & REPAIR manual for 10-day examination. If I like book, I will then send you \$10 (plus postage) in full payment, Otherwise, I will return book and owe nothing. (Save! Send \$10 with order and we pay the postage. 10-day money-back guarantee.) ±708575

Name		٠																							
Addres	į.																								



#### CITIZEN BAND CLASS "D"

3rd Overtone: Hermetically Sealed .005 % tolerance—Meet F C C requirements. 1/2° pin spacing—.050 pin diameters. (.093 pins available, add 15£.)
ALL 22 FREQUENCIES \$ 95

IN STOCK! The following Class "D" Clitizen Band frequencies in stock (frequencies listed in megacycles): 26.965, 26.975, 26.985, 27.005, 27.015, 27.025, 27.035, 27.055, 27.055, 27.057, 27.075, 27.085, 27.05, 27.115, 27.125, 27.135, 27.135, 27.135, 27.185, 27.185, 27.255, 27.255, 27.255, 27.255

Matched crystal sets for all CB units . . . \$5.90 per set. Specify equipment make and model numbers.

#### RADIO CONTROL CRYSTALS

(add 5c per crystal for postage and handling)

ASK YOUR PARTS DEALER FOR TEXAS CRYSTALS See big red display . . . if he doesn't stock them, send us his name and order direct from factory.

Send for FREE CRYSTAL CATALOG #961 WITH OSCILLATOR CIRCUITS

Now! Engineering samples and small quantities for prototypes now made aither at Chicago or at Ft. Myers plant. 24 hour service! CHICAGO PHONE GLadstone 3-3555

All orders Shipped 1st Class Mail. Rush order to:

#### TEXAS CRYSTALS

Dept. P-42, 1000 Crystal Drive, Fort Myers, Fla. For fastest possible service, Phone WE 6-2100

#### products

(Continued from page 28)

factory-assembled version has a guaranteed accuracy of 1%. Price: \$21.50 for the kit; \$29.50 factory-assembled. Postage extra. (Congr. Instruments, 3939 Wisconsin Ave., Washington 16, D.C.)

#### COMPACTRON SOCKETS

Experimenters making use of the new 12pin compactron tubes have occasionally had trouble finding sockets, but G.E. is now producing them. The compactron sockets have a raised surface between pins 1 and 12 which acts as a tube-insertion guide. and each pin terminal is numbered. A 14/"diameter chassis hole is required for the socket proper, and the mounting-screw holes are spaced 1 5/16" apart. Packaged in a plastic bag, a pair of sockets sells for 39 cents. (General Electric Co., Electronic Components Division, Owensboro, Kv.)

#### LICENSE-FREE BASE STATION

Lack an FCC license? A 2-way radio base station available from Electra International Co. (1346 Foothill Blvd., La Canada, Calif.), can be operated without one. The fully transistorized "Miniphone 600" is about one-sixth the size of an ordinary telephone. When used with the companion "Miniphone



400 Mark II" shirt-pocket transceiver, it has a range of about three miles. A selection of indoor and outdoor plug-in antennas assures dependable communications in and around all types of buildings, and an automatic noise limiter reduces electrical interference from plant equipment and vehicles. Provision is made for either battery or 115-volt a.c. operation. The Miniphone 600 is priced at \$99.50, while the Miniphone 400 Mark II sells for \$89.75.

#### D.C.-TO-A.C. CONVERTER

Table-model radios, electric shavers, or any other low-power devices designed for 110volt a.c. operation can be used in cars or boats with the Terado "Dynamo" converter. Working from a 12-volt d.c. source, the Model 50-196 "Dynamo" produces 110-volt. 60-cycle current. Unusually compact, it measures  $2" \times 2" \times 3\%"$  and weighs  $1\frac{1}{2}$  pounds. Price, complete with cigarette lighter plug, generator condenser, and ignition noise suppressor, \$12.95. (*Terado Co.*, 1068 Raymond Ave., St. Paul 8, Minn.)

#### PIGTAIL TOOL

Spiral "pigtails" can be made quickly with the "Twirl-Con," which is available in three sizes. The No. 1 size (most used in



radio and TV work) forms a spiral which slips over 18-gauge wire; the spirals formed by the No. 2 and No. 3 sizes fit 16- and 13-gauge wire, respectively. Ideal for splicing to leads broken off close to components, Twirl-Con formed pigtails are useful in the repair of TV tuners, surplus equipment. printed-board circuits, and other compactly designed equipment. The tools are priced at \$2.00 each (any size), postpaid in U.S.A. (Twirl-Con, 1101 N.E. St., Edna, Texas)

#### "MELODY PHONE"

A mechanical version of P.E.'s electric "Musical Telephone Holder" (June 1961



issue), the Mourra "Melody Phone" makes "holding the line" a pleasure. To install it, just slip the sturdy music box over the back of your telephone. When it's necessary to ask a caller

to wait, the receiver is set on the unit, where it depresses a button, starting the music. To rewind the device, you simply pull out a convenient handle. Melody Phones, which are available with popular, classical, spiritual, or commercial music, come in standard telephone colors, and are priced at \$4.95 each, postpaid. When ordering, specify type of music and color desired. (Melody Phone, Dept. D3, 110 Madeira Ave., Coral Gables, Fla.)


#### **AUTOMATIC KEYER**

An automatic keyer by Hammarlund (Model HK-1B) is transistorized and bat-

tery-powered. Both the keying speed and the ratio of dot length to dash length are adjustable, and a keying relay is employed for trouble-free transmitter control. The unit has a built-in monitor speaker (with volume control), and can also be used as a code-practice device. Located on the front panel along with the "Volume," "Speed," and "Ratio" controls, and the monitor speaker, is a switch allowing the selection of manual, automatic, and "hold" functions. Price. \$39.95. (Hammarlund Manufacturing Co., Inc., 460 W. 34th St., New York 1, N.Y.)

#### RADIO-CONTROL RECEIVER

Smaller than a special-delivery stamp, the fully transistorized radio-control receiver



now being marketed by Otarion is said to be the world's tiniest. It measures 1" x 11/4" x 5/8" and weighs less than half an ounce. Containing 27 miniaturized components on a printed-circuit board, the receiver has a built-in tuning

indicator, eliminating the need for external meters or earphones. All 27-mc. Citizens Band channels are covered, and the circuit is temperature-compensated from 0 to 120° F. Power is supplied by miniature batteries, and sensitivity is high enough for operation with ordinary, hand-held transmitters. Price, \$29.95. (Otarion Electronics, Inc., P.O. Box 711, Ossining, N.Y.)

#### DE LUXE TRANSMITTER KIT

The Heathkit Model HX-10 "Marauder" is a complete desk-top transmitter operating



on CW, SSB (upper or lower side bands), FSK, and AM. It delivers 100 watts of r.f. into a 50-ohm load on CW and SSB, 25 watts on AM. A temperature-

compensated VFO covers the 80-, 40-, 20-, 15-, and 10-meter amateur bands in seven 600-kc. segments. Among the many "luxury" features are provisions for VOX operation and connections for a monitoring scope, phone patch input. and antenna switching. The HX-10 uses 21 tubes, in-



#### AUDIO-COLOR KIT

Add visual excitement to hi fi or stereo system with AUDIO-COLOR
... a transistorized unit that can be easily attached to your hi fi.
stereo tage recorder even most radios

stereo, tape recorder . . . even most radios.

A moving panorama of color casts dancing images on a soft frosted screen as the music plays. Brilliance of light reflects the various volumes as it rises and falls with each beat of the music. AUDIO-COLOR is simple to build . . . screwdriver and soldering iron are all the tools you'll need.

Now you can see your favorite recordings or stereo tapes with the AUDIO-COLOR . . . a real conversation piece for music lovers and electronics enthusiasts alike.


Kit w/walnut finished cabinet \$32,95

Kit w/unfinished & unassembled cabinet \$29.95

Complete instructions included f Shipped Railway Express Collect—Send check or money order to:

SCOPE, INC. 121 Fallfax Drive, Dept. P4 Falls Church, Virginia

## TRAM'S HIGH PERFORMING BASE STATION



Model TR-27 . . . \$239.00

- HIGHEST TRANSMITTER OUTPUT
- BEST RECEIVER PERFORMANCE

**Engineered for the Perfectionist!** 

Write for free technical information on the TR-27 Base and TR-70 Mobile

TRAM ELECTRONICS
P. O. BOX 187, WINNISQUAM, N. H.


#### products

(Continued from page 31)

cluding rectifiers and voltage regulators, and can be used as an independent transmitter or as an exciter for a high-power linear amplifier. Price, \$334.95. Write for a free schematic. (Heath Company, Benton Harbor, Mich.)

#### P.A. MIXER/PREAMPLIFIER

The latest addition to the Harman-Kardon "Commander" series of public address



equipment is the DPR-7 combination mixer/preamplifier. Designed for use with any sound system, the unit offers a

practical method of expanding a p.a. or recording installation. Seven input channels are provided—five low-level, high-gain, and two high-level channels. All inputs can be controlled from the front panel, and one channel converts to a master volume control at the flick of a switch. A low-impedance cathode-follower output permits long line runs to the main amplifier, or amplifiers. Price, \$75.00. (Harman-Kardon, Inc., Plainview, N.Y.)

#### TUBE TESTER KIT

Designed to be obsolescence-proof, the EMC Model 213 tube tester checks for shorts, leakage, and

intermittents, as well as for quality. In addition to standard octals, loctals and miniatures, such tubes as the Compactron, Nuvistor, Novar, magiceye, voltageregulator, hi-fi, and 10-pin



types can be accommodated. Instructions and tube charts are supplied in a ring-bound manual, and free supplementary tube listings are periodically made available. Housed in a Bakelite case, the Model 213 sells for \$18.90 in kit form, \$28.90 wired. The same unit in a wooden case (Model 213P) is priced at \$21.90 for the kit, \$32.25 wired. (Electronic Measurements Corp., 625 Broadway, New York 12, N. Y.)

TRANS-CONDUCTANCE TYPE



Model 85—Trans-Conductance Tube Tester. Total Price \$52.50 Terms: \$12.50 after 10 day trial, then \$8.00 monthly for 5 manths if satisfactory. Otherwise re-turn, no explanation necessary.

FREE FIVE (5) YEAR CHART DATA SERVICE, Revised up-to-date subsequent charts will be mailed to all Model 85 purchasers at no charge for a period of five years after date of purchase.

Model 85 comes complete, housed in a handsome portable cabinet with slip-on \$5250 cover. Only

\* Employs latest improved TRANS-CONDUCTANCE circuit. Test tubes under "dynamic" (simulated) operating conditions. An in-phase' signal conditions. An in-phase' signal tion of a tube and the resultant tion of tubes the manner in which tubes continued to the resultant tubes the manner in which tubes continued to the manner in which tubes the manner

One meter reading.

- SYMBOL REFERENCES:
Model 85 employs time-saving symbols (\*, +, \*, å. æ) in place of dimicult-to-remember letters previously used. Repeated time-studies proved to control to the symbol symbol

o "FREE-POINT" LEVER
TYPE ELEMENT SWITCH
ASSEMBLY marked according
to RETMA basing, permits application of test voltages to
any of the elements of a tube.

SUPERIOR'S NEW MODEL 83A

Tests --- Rejuvenates ALL PICTURE



Model 83A - C. R. Tube Tester. Total Price \$38.50
Terms: \$8.50 after 10 day trial, then \$6.00 monthly for 5 months if satisfactory. Otherwise return, no explanation necessary.

ALL BLACK AND WHITE TUBES From 50 degree to 110 degree types —from 8" to 30" types.

#### ALL COLOR TUBES

Test ALL picture tubes-in the carton-out of the carton-in the

Model 83A provides separate filament operating voltages for flament operating voltages for newer 8.4 types. Model 83A properly tests the red. green and blue sections of color tubes individually — for each section of a color tube contains its own filament, plate, grid and cathode. Under the contains its own filament, plate, grid and cathode, the which are admentify good but require rejuvenation. Such tubes will provide a picture seemingly good but lacking in proper definition, contrast and focus.

Retuvenation of picture tubes is not simply a matter of applying a high voltage to the filament. Such voltage; improperly applied can strip the cathode of the oxide coating essential for proper emission. The Model 83A applies a selective low voltage uniformly to assure increased life with no danger of cathode damage.

Comes housed in handsome portable Saddle Stitched Texon case—complete with sockets for all black and white tubes and all color tubes, Only...

138°

SUPERIOR'S NEW MODEL 79

WITH NEW 6" FULL VIEW METER



Model 79-Super-Meter 

Model 79 comes complete with operating instructions and test leads. Only

SPECIFICATIONS: D.C. VOLTS: 0 to 7.5 / 15 / 75 / 150 / 750 / 1500 e A.C. VOLAS: 0 to 15 / 30 / 150 / 300 e D.C. CURRENT: 0 to 1.5 / 1510 Mas e To 10 1.5 / 150 / 1

The following components are all tested for QUALITY at appropriate EAS Defended and the state test potentials. Two separate BAD-GOOD scales on the meter Electrolytic Condensers from 1 MFD to 1000 MFD • All Selenium Rectifiers • All Germanium Diodes • All Silicon Rectifiers • All Silicon Diodes

SUPERIOR'S NEW MODEL 88



Model 88 — Transistor Radio Tester and Dynamic Transistor Tester. Total Price \$38.50 Terms: \$8.50 after 10 days trial, then \$6.00 monthly for 5 months if satisfactory. Otherwise re-turn, no explonation necessary.

Comes housed in a handsome portable case. Complete with a set of Clip-on Cables for Transistor Testing, an R.F. Diode Probe for R.F. and L.F. Trachis; an Audio Probe for Amplifier Tracing and as Signal Injector Cable-Only.

RANSISTOR RADIO TESTER AN R.P. Signal source, modulated by an audio tone is injected into the transistor receiver from the antenna through the R.P. stage, past fier and detector stages and on to the audio amplifier. This injected signal is then followed and traced through the receiver by means of a built-in High Cain Transistorized Signal Stages of the controlled is located and pinpointed.

#### AS A TRANSISTOR TESTER

The Model 88 will test all transistors including NPN and PNP, silicon, germanium and the new gallium arsinide types, without referring to characteristic data sheets. The time-saving advan-tage of this technique is self-evident. A further benefit of this service is that it will enable you to test new transistors as they are released!

Try any of the above instruments for 10 days before you buy. If completely satisfied then send down payment and pay balance as indicated on coupon. No Interest or Finance Charges Added! If not completely satisfied return unit to us, no explanation necessary.

MOSS ELECTRONIC, INC.

Dept. D-924, 3849 Tenth Ave., New York 34, N. Y.

Please send me the units checked on approval, If completely satisfied I will pay on the terms specified with no interest or finance charges added. Otherwise, I will return after a 10 day trial positively cancelling all further obligations.

Name ..... Address ......

City ......Zone.....State....

\$12.50 within 10 days. Balance \$8.00 monthly for 5 months. ☐ Model 79...... Total Price \$38.50 \$8.50 within 10 days. Balance \$6.00 monthly for 5 months.

☐ Model 85......Total Price \$52.50

☐ Model 83-A....Total Price \$38.50 \$8.50 within 10 days. Balance \$6.00 monthly for 5 months.

Model 88......Total Price \$38.50 \$8.50 within 10 days. Balance \$6.00 monthly for 5 months. ☐ Model 88.

All prices net, F.O.B., N. Y. C.



#### PLASTIC RUBBER ANCHORS TV TABLE LEGS

Light TV tables, especially those equipped with furniture rests, often slip easily on tile floors. To prevent such slippage, you can coat the bottoms of the legs with "plastic rubber." Also, when this material



is applied in heavy dabs to the bottom of a portable radio, it will prevent the set from accidentally being pushed off a table. It cushions against shock and vibration, too.

—Ken Murray

#### LOW-COST ON-THE-AIR LIGHT

You can quickly improvise an "on-the-air" light from a glass jar, a coffee can, and



a piece of flexible, translucent plastic. Cut a hole in the can bottom of the proper size to accept the threads on the top of the jar, then mount a light bulb inside the can. Stencil appropriate lettering on the plastic, roll it up, and slip it inside the iar. When the jar and can are screwed together, light from the bulb

will illuminate the plastic—making the lettering stand out. The bulb can be wired to a manual switch or connected to your transmitter "send-receive" relay.

-Ross A. Sheldon, K5UCH

#### PORCELAIN "TOUCH-UP" IS HANDY WORKBENCH ADDITION

Available at most "5 and 10's" and hardware stores at very low cost, a bottle of porcelain touch-up compound is a handy addition to any electronics workshop. This material dries about as quickly as fingernail polish and is much more durable. Use



it to mark capacitors and resistors, hold coil windings in place, identify terminals, etc. For writing, it may be thinned with an appropriate solvent and applied with a toothpick.

—James Wallace

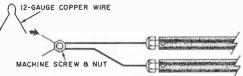
#### CONTAINERS FOR SMALL PARTS

The bottles in which certain brands of pills are sold make ideal containers for collections of hardware or miniature components. "Bufferin" containers, for example, have wide mouths with handy, snap-on caps; they come in a variety of sizes.

-Lewis Norman Reardon

#### "UNSOLDERING" AID

To unsolder both connections of a printedcircuit component at the same time, make the attachment illustrated here for your soldering gun. It's nothing more than a scrap of 12-gauge copper wire bent into a keyhole shape. Fastened to the tip of your gun with a machine screw and nut, it will



provide a two-point source of heat. Extra "keyholes" can be attached for components having multiple leads, and the prongs can be easily adjusted to any dimension.

-Arnie Hongo

#### TINNING TIP FOR SOLDERING GUN

If the new tip for your high-wattage soldering gun oxidizes so quickly after power is applied that you don't have time to tin it, try this method. Remove the tip from the gun, clean it again, and clamp it in a vise. Using your gun with the old tip, heat the working surface of the new one while applying solder. The vise will act as a heat (Continued on page 38)

at a price iou can afford!

BETTER...MORE COMPLETE...LOWER COST..
WITH NATIONAL SCHOOLS SHOP-METHOD HOME TRAINING!

BETTER...Training that is proved and tested in Resident School shops and laboratories, by a School that is the OLDEST and LARGEST of its kind in the world.

MORE COMPLETE... You learn ALL PHASES of Television-Radio-Electronis.

LOWER COST ... Other schools make several courses out of the material in our ONE MASTER COURSE . . . and you pay more for less training than you get in our course at ONE LOW TUITION!



hese two FREE books will show you how!

You get all information by mail ... You make your own decision. .at home! NO SALESMAN WILL CALL

SEND FOR FREE FULLY-ILLUSTRATED BOOK AND ACTUAL LESSON FODAY.

Your own copy of "Your Future in Electronics-Television-Radio" will be mailed to you at once. No salesman will call: there is no phliantion Cut out care a ong dotted lines, fill in and rush air-mail today! NO POSTAGE NECESSARY.

#### TOP PAY... UNLIMITED OPPORTUNITIES LIFETIME SECURITY CAM BE YOURS!

You are needed in the Television, Radio, and Electronics industry! Trained technicians are in growing demand at excellent pay-in ALL PHASES, including Servicing, Manufacturing, Broadcasting and Communications, Automation, Radar, Government Missile Projects.

NATIONAL SCHOOLS SHOP-METHOD HOME TRAINING, with newly added lessons and equipment, trains you in your spare time at home, for these unlimited opportunities, including technical jobs leading to supp leading to supervisory positions.

YOU LEARN BY BUILDING EQUIPMENT WITH KITS AND PARTS WE SEND YOU, Your National Schools course includes Your National Schools course includes thorough Practical training—YOU LEARN BY DOINGI We send you complete standard equipment of professional quality for building various experimental and test urits. You advance step by step, perform more than 100 experiments, and you build a complete TV set from the ground up that is yours to keep! A big, new TV picture tube is included at no extra charge.

EARN AS YOU LEARN. We'll show you how. Many students pay for their course—and more, while studying.

**GET THE BENEFIT OF OUR OVER 50 YEARS EXPERIENCE** 

APPROVED FOR GI TRAINING



ACCREDITED MEMBER

NATIONAL TOTAL SCHOOLS World-Wide Training Since 1905

Write to Dept. R2G 4000 So. Figueroa Street Los Angeles 37, California

#### YOU GET...

- 19 Big Kits-YOURS TO KEEP!
- Fr endly, Instruction and Guidance Job Placement Service
- **Unlimited Consultation**
- Diploma—Recognized by Industry EVERYTHING YOU NEED FOR SI CCESS!

IMPORTANT SEE OTHER SIDE

#### CUT OUT AND MAIL THIS CARD TODAY

Yes, I want to make more money in Electronics-TV-Radio. Send me your FREE Fully-Illustrated Opportunity Book and Actual Lesson today.

#### RUSH AIR MAIL—NO POSTAGE NECESSARY



Name	Age
Address	

\_ Zone\_\_\_\_ State\_

☐ Check here if interested only in Resident Training at Los Angeles. Veterans: Give date of discharge\_

R2G-42

NO SALESMAN WILL CALL; NO OBLIGATION ON YOUR PART

STER TECHNICIAN

Only N.T.S. offers you ALL 8 PHASES in ONE MASTER COURSE

#### SUCCESS IS THEIRS: IT CAN BE YOURS TOO!



When I enrolled with N.T.S. last November, I was trained as a Seismograph

As field director of Berean Mission Inc., 1 have complete charge of our radio work. With the expert advice and

training I am receiving from

you I can do my own repairs

on our recorders and P.A.

systems, besides keeping our

radios going. My training

from N.T.S. helps keep us on

the air. I feel privileged to

be a member of such a fine

has been going real good. I started part-time but I got

so much work that I am

doing it full-time. Thanks to

National Technical Schools.



Observer. I was promoted to that job on May 1st of this year. With your school and my practical work in the field, my superiors recognized that I was capable of handling the job of Seismograph Recording. My superiors highly praise your school. The day I enrolled started me off to success.

Edgar Wesatzke Thanks to

N.T.S. I have

a business of

my own right

in my home. I

Rev. Enoch P. Sanford I have a TV-Radio shop in Yorkville, Illinois, about 4 miles from my

home, and it

institution.



Alvin Spera

am still in the Air Force but I hove paid for all my equipment with money earned servicing TV sets. Yes, N.T.S. gave me my start in television.

Louis A. Tabat

## **ALL 8 PHASES IN ONE MASTER COURSE**

PHASE 1 TELEVISION INCLUDING COLOR TV 90% of homes have at least one set. Color TV is becoming more popular daily. TV Stations grow in number, need technicians. Maintenance and repair offer big opportunities.

PHASE 2 RADIO-AM & FM Radios in homes, cars, schools, all need expert upkeep. Stations expand as FM becomes popular. Now transistors boom entire field.

PHASE 3 ELECTRONICS Computers, Data-Processing machines, Electronic Controls, Guided Missile Systems are new fields where Electronics play a vital role.

PHASE 4 SOUND SYSTEMS New popularity of Hi-Fi-Stereo, as well as industrial sound systems and business intercoms make this a highly specialized and important field.

PHASE 5 FCC LICENSE PREPARATION FCC License holders have a wide range of top jobs open to them. requirement for most Communication jobs.

PHASE 6 RADAR AND MICROWAVES These are the communications systems of the future, already used in tracking and contacting satellites.

PHASE 7 AUTOMATION & COMPUTERS Automation and Computer electronics are the new tools of industry and commerce. Skilled Technicians in these fields are in great demand at top pay.

PHASE 8 BROADCASTING & COMMUNICATIONS In the entertainment industry, or in commerce, communications and broadcasting have great importance. Installation and maintenance of equipment requires trained technician know-how.

#### SEE OTHER SIDE

FIRST CLASS Permit No. 3087

Los Angeles, Calif.

BUSINESS REPLY MAIL
NO POSTAGE STAMP NECESSARY IF MAILED IN THE UNITED STATES

- POSTAGE WILL BE PAID BY -NATIONAL TECHNICAL SCHOOLS

4000 So. Figueroa Street Los Angeles 37, California VIA AIR MAIL





NATIONAL TECHNICAL SCHOOLS

Address correspondence to Dept. R2G 4000 So. Figueroa Street Los Angeles 37, California

National Technical Schools also offers complete Home Study Training Programs in Auto Mechania. Dissel, and Air Conditioning-Refrigeration-Electrical Appliances. For information and Free Book write the School, Department RDC, stating course desired.

#### New society for kit enthusiasts passes 6,000 membership mark

#### R.A.E Society now ready with first issue of quarterly Journal

A nnouncements of the R.A.E Society have brought an overwhelming response from kit enthusiasts all over the country. Membership has passed 6,000 and applications are pouring in daily from long-time kit-builders, new kit builders. and will-be kit-builders who are eager to get started assemblying radio, audio, and electronic kits.

#### KIT ENTHUSIASTS PRAISE R.A.E SOCIETY PURPOSES

Letters accompanying membership applications make it quite clear that this Society fills a long-felt need for a national organization to advance and represent the interests of kitbuilders. Applicants are outspoken about the advantages they will have from membership. One letter summed it all up with: "This looks the best \$1 investment I ever made."

Most often mentioned as reasons for seeking membership:

- The R · A · E Quarterly Journal available to Society members only — the first and only publication devoted to kits and kit building. (No music articles, no record reviews)
- The R · A · E Advance-Test Panels comprised of members who will be called upon to pre-test newly designed R.A.E Kits before they are marketed, and who will then keep the finished kits as their own equipment - without any cost
- The "Members' Roundtable" and other features of the Quarterly Journal where members offer their ideas and experiences, views and opinions, hints and recommendations in an exchange of helpful information about kits and complete systems.

#### R-A-E QUARTERLY JOURNAL 1ST ISSUE NOW READY

Members of the R · A · E Society are now receiving their copies of the eagerly-awaited first issue of the Society's unique Quarterly Journal. A limited number of extra copies have been set aside to take care of new-member requirements. By acting now, you can be sure to receive this "first-edition" issue as part of your regular membership privileges.

This issue previews the first kits ever designed by kit-builders. Among the equipment articles are:

New: MODULAR STEREO FM TUNER

New: ELECTRONIC CROSSOVER NETWOK

New: MONO PREAMP CAN BE CONVERTED TO

STEREO

New: 36 PLANS FOR HIGH-OUALITY

INSTALLATIONS

Plus: Other exciting feature articles and important departments.

#### YOU CAN'T BUY COPIES OF THE R'A'E JOURNAL

Copies of R·A·E Journal are available ONLY to members of the R.A.E Society. The \$1 annual membership dues entitle you to four issues as one of the benefits of membership, free of charge. No copies can be bought anywhere.

#### MORE ABOUT THE QUARTERLY JOURNAL

Milton B. Sleeper, noted figure in electronics, and Chairman of the R · A · E Society, heads the editorial staff of the Society's Journal. The Journal is devoted exclusively to subjects of interest of kit builders - newly developed R.A.E kit designs; Advance-Test Panel reports; high-quality mono and stereo installations from the simplest to the most complete; recording techniques; testing and maintenance methods; and how-to articles on improving performance from records, tape, multiplex FM, and TV sound.

The Journal includes a regular "I Think" department where members air their opinions about what they like or don't like in available kit designs, circuits, and assembly methods. News and critical reviews of subjects related to radio, audio and electronics are covered by "Notes and Comments". A "Buy, Sell and Swap" section is available to members without charge. In short, the Journal contains a wealth of informative, authoritative, and reliable information not available from any other single source. Its contents are refreshing, stimulating, and provocative.

#### R-A-E MEMBERS TO SERVE ON ADVANCE-TEST PANELS

This is one of the most original ideas ever adopted for pre-testing new products. Designs intended for kit builders will now reflect the kit builders' point of view, and will be based on actual kit-building experience.

Before any new R·A·E kit is released, 10 prototypes will be tested by an Advance Test Panel comprising 10 Society members Each will receive a kit to assemble, and will report his findings to the Society. The completed kit will then become his property at no cost to him. A new Panel will be chosen for each new kit; no member will serve twice. Any Society member may qualify to serve on the Advance-Test Panels.

#### RUSH YOUR MEMBERSHIP APPLICATION TODAY!

Just \$1 pays for your first year's dues in the R A E Society, and entitles you to all benefits of membership, including four issues of the quarterly Journal. It qualifies you to be chosen to serve on an Advance-Test Panel, and to participate in many other activities to be announced in the Journal from time to time. By acting now, you can still receive a copy of the first issue of the Journal, and you will be eligible to serve on the first Advance-Test Panels.

Use Coupon Below or Your Own Stationery. Read the UNCONDITIONAL MONEY BACK GUARANTEE in the Coupon. Act today!



R.A.E SOCIETY Isponsored by R·A·E Equipment, Inc.) COUNTY BANK BUILDING GREAT BARRINGTON, MASS.

Yes, I want to take part in the Society's activities, to receive the R-A-E Journal edited by Milton Sleeper, and I want to qualify to serve one of the Advance-Test Panels. I enclose \$1.00 for Membership dues for one year.

NAME	-
------	---

#### STREET ....

CITY & ZONE

1 understand that I am not required to purchase any R-A-E kit in order to enjoy tull membership privileges.

I am a Beginner Experienced Kit Builder
Professional
UNCONDITIONAL MONEY-BACK GUARANTEE. If I am not completely satisfied after I receive the first issue of the R-A-E Journal, my money will be refunded on request. No extra charge outside the USA.

#### ALL NEW!



High Quality Performance Low in Cost



Write today for FREE literature on the complete Grommes Line. GROMMES Div. of Precision Electronics, Inc. 9101-P King Ave., Franklin Park, Illinois Please rush details on the Grommes Line.



Quality Products Since 1931 ST. PAUL 1, MINNESOTA-U.S.A

#### Tips

(Continued from page 34)

sink and you'll have plenty of time to complete the tinning.

-Charles Craft, WPE3BIK

#### METAL DIVIDERS CHECK CONTINUITY

A pair of small metal dividers, such as those used by draftsmen, comes in handy for detecting tiny breaks in printed-circuit conductors. Set the dividers so that the two points are the same distance apart as the ends of the suspected conductor and bridge across it. If the circuit is restored to normal operation, check the conductor with a magnifying glass to find the break. You can then make a repair by filling in the gap with solder. Before using a set of dividers for this purpose, though, wrap a few turns of insulating tape around the handle and. if necessary, sharpen the points.

-Art Trauffer

#### **COMING NEXT MONTH**



Your TV set may soon all but double your viewing pleasure, thanks to a whole new set of channels. To find out all about this exciting innovation, don't miss next month's fact-packed article on u.h.f. TV.

ON SALE

APRIL 26

#### MINI-MONO-STEREO

You'll enjoy building and listening to one of the smallest "tube" amplifiers ever! Designed around one of the newest dual-purpose tubes, it's complete on a 1 1/4" x 5 1/2" x 3" chassis.

#### TRANSISTOR SUBSTITUTION BOX

Five "universal" transistors, available at the flick of a switch, substitute for any of 211 audio types.

#### TAPE/SLIDE SYNCHRONIZER

Want to put on a first-rate "slide show?" Build this gadget, record your comments on tape while they're still fresh in your mind, and your stereo tape recorder will "cycle" your slide projector automatically,

Always say you saw it in-POPULAR ELECTRONICS

crature

## THE 1962 ELECTRONIC EXPERIMENTER'S HANDBOOK

Each year thousands of electronics hobbyists eagerly await the new edition of the Electronic Experimenter's Handbook! And no wonder—each edition presents dozens of challenging and intriguing do-it-yourself projects, plus invaluable charts and tables. And this year's Electronic Experimenter's Handbook is bigger and better than ever!

#### 5 BIG SECTIONS ON:

#### Citizens Band

Cubical Quad for CB Citizens Band Q Multiplier CB Channel Spotter SWR/Power Meter for CB

#### Stereo and Hi-Fi

Space Saver Speaker System Direct Coupled Hi-Fi Amplifier Stereo Testing Made Easy FM Table Radio Turns Tuner

#### Electronics in the Workshop

Short Wave Listening and Ham Radio

Compactron V.H.F. Receiver The Monitor Meter Mike Stands from Lamp Sockets BC-Band DX Booster

#### Electronics around the Home

Build Infrared Burglar Alamm Big Sound from Personal Fortables Musical Telephone Holder 3 Way Intercom

VTVM Adapter for Multimeters In-Circuit Transistor Tester Universal Workshop Tester A.C. Transistorized Voltmeter

1962 ELECTRONIC EXPERIMENTER'S HANDBOOK—Now on sale at your newsstand or electronic parts store. Or send in this handy coupon and we'll send your copy to you.

Only \$1.00



Retail Sales Division Ziff-Davis Publishing Company One Park Avenue New York 16. New York

Please send a copy of the 1962 ELECTRONIC EXPERIMENTER'S FANDBOOK. I enclose \$1.00 and 10¢ to cover mailing and handling charges. (Canada and Foreign \$1.25 plus 10¢ postage.)

NAME	
ADDRESS	
CITY	ZONESTATE
(add 3% sales tax i	f New York City resident)

#### BEST BUYS IN STEREO AND MONO HI-FI

Transle torized Storen Mono 4-Track Tane Deck



RP100 Semikit (electronics in kit form) \$299.95 Wired \$399 95

New FM-AM Steren Tuner ST96 Kit \$89.95 Wired \$129.95 Incl. FET

FM Tuner HFT90

FET

Kit \$39.95

0 0 0 0 0 0

Wired \$149.95

New 70-Watt Integrated

Stereo Amplifier ST70

New 40-Watt Integrated Stereo Amplifier ST40 Wired \$129.95 Kit \$79.95



28W Integrated Stereo Amplifier HF81 Kit \$69.95 Wired \$109.95



Wired \$65.95

Metal Cover \$3.95

AM Tuner HFT94 Incl. FET Kit \$39.95 Wired \$65.95



Stereo Preamplifier HF85 Kit \$39.95 Wired \$64.95





Bookshelf Speaker System HFS1 Kit \$39.95 Wired \$47.95



EICO

**EXCELLENCE** 

CREATIVE

ELECTRONICS

#### BEST BUYS IN CITIZENS TRANSCEIVERS, HAM GEAR, RADIOS

NEW EM-Multiplex

Autodaptor MX99 Kit \$39.95 Wired \$64.95 Cover Optional.

(Patents Pending)

from Kit \$59.95 Wired \$89.95

Stereo Power

> 70W HF87:

2814

Ampliflers



\$43.05

\$ 74 05



New 60W CW Transmitter #723 Kit \$49.95 Wired \$79.95

NEW Walkie-Talkie Citizens Band Transceiver #740 Kit \$54.95 Wired \$79.95 Complete with rechargeable battery & charger.



Over 2 MILLION EICO instruments in use throughout the world. Compare, take them home — right "off the shelf" from 1500 neighborhood dealers, most of whom offer budget terms.



#### BEST BUYS IN TEST EQUIPMENT

New Metered Variable Auto-Transformer AC Bench Supplies Model 1073 (3 amps)

Kit \$35.95 Wired \$47.95 Model 1078 (71/2 amps) Kit \$42.95 Wired \$54.95



VTVM #221 Kit \$25.95

Wired \$39.95



5" Push-Pull Scope #425 Kit \$44.95 Wired \$79.95



Tube Tester Kit \$34.95 Wired \$49.95





THE STATE OF THE S

1000 Ohms/ Volt V-0-M #536 Kit \$12.90 Wired \$16.90



Multi-Signal Tracer #145A Kit \$19.95

Wired \$28.95

EICO, 3300 N. Blvd., L.I.C. 1, N.Y. PE-4
Send free Catalog describing over
Bo too-quality products, free Stereo
Novice License, name of nearest
EICO dealer. — Send new 36-page
GUIDEBOOK TO HI-FI for which I
enclose 25¢ for postage & handling.

Address ..... City..... Zone ... State Add 5% in the West

Always say you saw it in-POPULAR ELECTRONICS

6- & 12V Battery Eliminator & Charger #1050 Kit \$29.95 Wired \$38.95 Extra-filtered for



NEW AC Volt-Watt Meter #260 Kit \$49.95 Wired \$79.95





@ 1962 by EICO, 3300 N.Blvd., L. I. C. I. N.Y.



# The GABBLE KILLER


By HARTLAND B. SMITH, W8VVD/19W1375

Nerves jangled by QRM? This selective calling system will silence your CB base receiver until the mobile unit calls in

ARE YOU one of the many CB'ers who are rapidly going mad listening to the squawks, squeaks, and channel chatter emanating from their base station receivers? Then here's the answer to your prayers. The pretty CB operator above is triggering the "Gabble Killer," an easily constructed tone-selective calling system described on the following pages. Though the base station receiver is turned on awaiting her call, not a peep will come out of it—till she presses the button.

This turns on both her transmitter and a tone generator connected to the rig's mike circuit. The resulting tone-modulated signal is intercepted by the base station receiver, which is operating with its speaker disconnected. A resonant-reed relay, activated by the signal, restores the speaker connection. So if you, too, are fed up with hearing about Uncle Herman's lumbago or Aunt Suzy's favorite recipe, and the ear-shattering noise on 11 meters, read on and build—the Gabble Killer! (Continued on next page)

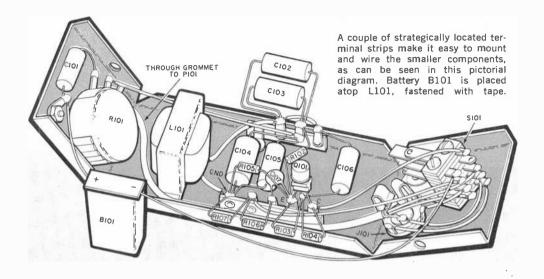
**COVER STORY** 



Building the Tone Generator. All of the tone generator components are fitted into a  $5'' \times 2\frac{1}{4}'' \times 2\frac{1}{4}''$  aluminum utility box as shown in the photo and pictorial diagram. Since paper capacitors are unstable when subjected to the temperature extremes encountered during mobile operation, don't attempt to substitute them

for the Mylar units specified in the Parts List. The heavy-duty potentiometer specified for  $R101^{\circ}$  was also chosen for its sta-

<sup>\*</sup>To avoid confusion, three-digit numbers have been assigned to each component in this system. The parts used in the tone generator have numbers beginning with "10," while the first two digits of the parts used in the audio-actuated relay circuit are "20."



#### PARTS FOR TONE GENERATOR CIRCUIT

```
B101—9-volt battery (Burgess 2U6 or equivalent)
C101—0.068 µf.
C102, C104—0.22 µf.—see text
C103, C105—0.015 µf.—see text
C106—0.1 µf.
C107—0.001-µf. ceramic capacitor
J101—3-conductor, open-circuit phone jack—see text
L101—1.5-henry. 10-ma. choke; d.c. resistance, 95 ohms (Thordarson 26C40)
P101—3-conductor phone plug—see text
O101—2N 1381 transistor
R101—10,000-ohm, 2-watt potentiometer—
```

screwdriver-controlled, with shaft lock (Clarostat Type 53C2 or equivalent)

R102—1600 ohms
R103—56,000 ohms
R104—220,000 ohms
R105—6200 ohms
R106—200,000 ohms
R107—150,000 ohms
S101—3-pole. double-throw, push-button switch (Switchcraft 1009 or equivalent—see text)
1—5"x2'4"x2'4" aluminum utility box (Bud CU-2104-A or equivalent)
Misc.—Transistor søcket, shielded cable, rubber grommet, terminal strips, battery plug, etc.

bility during wide temperature changes. It's important, too, that you make no substitution for the recommended choke (L101); if you do, the tone produced by your unit may not be of the proper frequency.

A 3-conductor, open-circuit phone jack is shown for J101, which accepts the transceiver mike plug. Similarly, a 3-conductor phone plug is shown for P101, which plugs into the transceiver's mike input jack. The units actually used for J101 and P101, however, depend on the type of mike jack employed on your transceiver. If, on the other hand, your mike is permanently wired to the transceiver, you'll want to install a plug system so that you can remove the tone generator when required.

Regardless of what type of plug and jack you use, be sure that the "Common Gnd.," "Mike Circuit," and "Push-to-Talk" leads (see schematic diagram of

tone generator) are wired to match the appropriate connections in your mike and transceiver. The wiring shown is typical for *most* transceivers using 3-conductor jacks. If your rig has no provision for "push-to-talk" operation, the wiring associated with the top set of contacts on \$101 will not apply, and you can use a d.p.d.t. switch instead.

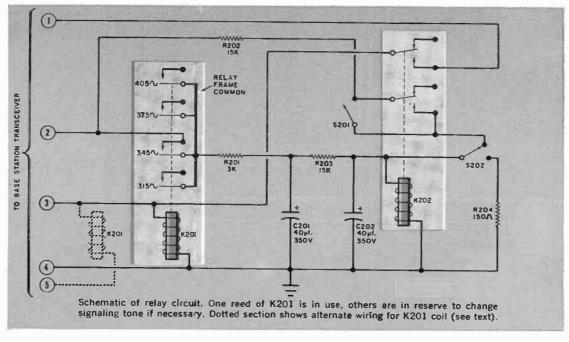
Most of the tone generator components can be mounted as illustrated and permanently soldered in place. Capacitors C104 and C105, however, should be only temporarily installed until final adjustment is complete.


Battery B101 is placed atop L101, where it is held in place with plastic tape. It's wise to use a battery plug rather than soldering directly to the terminals. The battery can then be disconnected during preliminary adjustments, preventing accidental short circuits.

(Continued on next page)



#### THE RELAY CIRCUIT



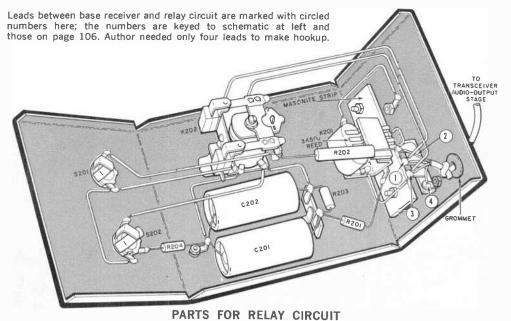


Parts placement for the relay unit is not critical, and there's plenty of mounting room. But be sure to insulate the frame of K201 from the box.

Building the Relay Circuit. The components for the base-station relay circuit are mounted in a  $6'' \times 5'' \times 4''$  aluminum utility box. Since the frame of relay K201 is at a high potential when the contacts are closed, the relay cannot be fastened directly to the box. Instead, mount it on a  $1'' \times 3\frac{1}{2}''$  piece of Masonite. A solder lug should be installed under one of the mounting screws; this lug will serve as the terminal for one relay contact.

Fasten the Masonite to one of the end walls of the box with machine screws and nuts. A couple of rubber grommets slipped over the screws, between the Masonite and the chassis, will act as spacers and sound deadeners. The rest of the mechanical work needs no comment, and the photos and pictorial diagram of the relay circuit will serve as a guide.

When you're making the connections to the contacts of K201, connect  $R_{2}^{2}01$  to the solder lug previously installed. The



C201, C202—40-uf., 350-volt electrolytic capacitor
K201§—Resonant reed relay (Bramco No. 511A-00085)
K202—10,000-ohm, 4.5-ma. plate relay; d.p.d.t. contacts (Potter & Brumfield Type LM11 or

§A special relay designed for this project available from Bramco, Inc., 4501 Belvidere, Detroit 14. Mich., for \$9.75 postpaid.

equivalent)

R201-3000-ohm, 1-watt resistor
R202-15,000-ohm, 2-watt resistor
R203-15,000-ohm, 1-watt resistor
R204-150-ohm, ½-watt resistor
S201-S.p.s.t., normally-open, push-button switch
S202-S.p.d.t. push-button switch
1-6"x5"x4" aluminum utility box (Bud CU2107-A or equivalent)

Niss Color sold solds with the second

Misc.—Color-coded cable, rubber grommets, terminal strips, Masonite to mount K201, etc.

connections from lead 2 of the cable interconnecting the transceiver and relay circuit and from R202 are made to the terminal corresponding to the 345-cycle (next-to-longest) reed.\* Don't hook up K201's coil, however, or install the interconnecting cable, until you've read the following paragraphs.

Installation. Insert the tone generator's plug (P101) into the mike jack on your mobile transceiver, and plug the mike into J101. That's all there is to the mobile installation.

Now remove the base station transceiver from its cabinet and examine the audio output stage. One lead from the output transformer's secondary should be connected directly to the speaker. Break this lead as shown in the sample output

stage schematics (on p. 106). The other output transformer lead will either be grounded (see sample schematic "A") or connected to the "Send-Receive" switch (see sample schematic "B").

If the lead is grounded, run a 4-conductor cable between the relay circuit and the receiver. The cable is wired as shown in the pictorial and schematic of the relay circuit and in output stage schematic "A." Corresponding points on the pictorial and schematics are labeled with identical, circled numbers. Ignore the dotted section of the schematic diagram of the relay circuit. Now wire in the coil of K201, still ignoring the dotted section of the diagram.

If the lead is not grounded, but connects to the "Send-Receive" switch, you'll have to use a 5-conductor cable. Wire in the coil of K201 according to the dotted section of the relay circuit schematic; connect the cable according to (Continued on page 106)

<sup>\*</sup>Relay K201 also contains three other reeds, tuned to three other frequencies. You can switch to one of these (see section on "Changing the Signaling Tone" on page 108) in the event of interference from another station using this calling system.

# TRANSISTOR CONTROLS TEMPERATURE


That's right-a transistor is the transducer in an intriguing home thermostat

By FRED IPPOLITO, Jr.\*

EVER CONSIDER that a transistor makes a fine temperature-sensing device? You've probably known for years that some transistors are highly sensitive to temperature changes—and, like almost everyone else, you've likely viewed this sensitivity only as an adverse characteristic. But hang on! You're going to learn about a little gadget that puts this "shortcoming" to practical use!

A transistor is the heart of the thermostat described here, and the unit boasts some specifications that are truly spectacular. In brief, this simple circuit will control temperatures within a  $30^{\circ}$  F range and with a sensitivity far better than that of most ordinary thermostats—at least  $\pm 0.5^{\circ}$ .

Applications for this novel device are all but unlimited: in addition to its use as a thermostat for the home, it will control blower motors—those used to dissipate heat in electronic equipment racks, for instance. It can also be used to turn household cooling fans on and off during the summer months. And in still other installations, it will control the temperature of crystal ovens, photo-lab darkrooms, incubators, and just about every other enclosure where accurate temperature control is the goal.

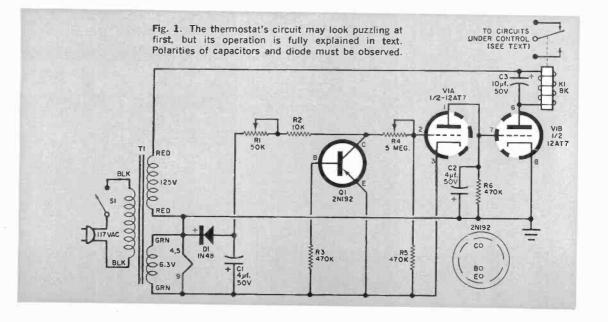


The circuit of the thermostat utilizes a minimum number of parts and is designed for continuous operation over a long period of time. No batteries are required, and the entire unit can be assembled for less than \$10.00—inexpensive indeed for such precise temperature control.

About the Circuit. As you can see from the schematic diagram in Fig. 1, transistor QI is connected as a conventional common-emitter amplifier, although there is no signal applied to its base. The biasing arrangement, while undesirable for most transistors because of the change in bias with variations in ambient temperature, is ideal for this application.

Capacitor C1 and diode D1 develop approximately 8 volts d.c. from the 6.3-volt filament winding of transformer T1. Current flowing through resistors R1 and R2 in series with the parallel combination of transistor Q1 and resistors R4 and

<sup>\*</sup>Amherst Laboratories, Sylvania Electronic Systems-Central, a division of Sylvania Electric Products Inc., Buffalo 7, N.Y.



#### C1, C2-4-µf., 50-w.v.d.c. electrolytic capacitor C3-10-uf., 50-w.v.d.c. electrolytic capacitor

PARTS LIST.....

D1-1N48 diode K1-Plate relay; s.p.d.t. contacts; 8000-ohm coil (Sigma 4F-8000-S/SIL or equivalent) O1-2N192 transistor (General Electric) R1-50,000-ohm potentiometer, linear taper

R2-10.000-ohm. 1/2-watt resistor R3. R5. R6-470,000-ohm, 1/2-watt resistor R4-5-megohm potentiometer, linear taper \$1-S.p.s.t. toggle switch

T1—Power transformer; primary, 117 volts a.c.; secondaries, 125 volts (v. 15 ma. and 6.3 volts @ 6.6 amp. (Stancor Type PS-8415 or equivalent)

V1-12.177 tube 1-2" x 7" x 5" aluminum chassis (Bud AC-402 or equivalent)

-Line cord and plug

Misc.—Hardware, wire, solder, terminal strips, transistor and tube sockets, components for culibration setup (see text), etc.

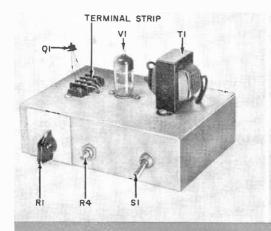
R5 produces a bias voltage at the grid of triode V1a. Under average room conditions, this voltage varies from -0.8 to -7 volts because the collector current transistor Q1 varies changes in the transistor's ambient temperature.

Potentiometer R1 controls the negative voltage at the collector of Q1 and thus serves as the thermostat's "temperature" control. Potentiometer R4, in contrast, acts as a voltage divider in conjunction with grid resistor R5; it controls the bias voltage on tube V1a and thus acts as a sensitivity control in the circuit.

The 12AT7 dual triode is connected as a direct-coupled d.c. amplifier and serves both as an amplifier and as a relay control. Because of the amplification within triode V1a, changes in the grid voltage of V1a cause even more marked changes in the grid voltage of triode V1b. The voltage on the grid of V1b, in turn, controls the flow of current through this triode, which controls relay K1.

Since the plate of triode V1a is effectively grounded (through capacitor C2 and resistor R6), this triode will conduct whenever T1's 6.3-volt filament winding drives the cathode of V1a negative. A d.c. voltage is then developed across the C2/R6 combination. The magnitude of this voltage is determined by the negative bias on the grid of V1a, and this bias in turn is controlled by the transistor/ resistor network discussed above.

The d.c. voltage across C2 and R6 is the bias voltage on the grid of V1b. As previously mentioned, this bias voltage controls the current through V1b and thus the action of relay K1. When the high-voltage winding of transformer T1 drives the plate of V1b positive, the triode conducts, and the amount of current flow is determined by the bias on the grid. If the bias is small enough, suffi-



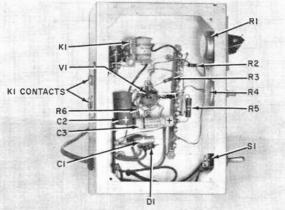


Fig. 2. Top view of thermostat. Transistor is connected to a barrier-type terminal strip.

Fig. 3. Bottom view of the thermostat, showing placement of parts. Wiring is not critical.

cient current flows to close relay K1; if the bias is too large, relay K1 remains open.

The circuit shown can be used to control temperatures in a  $25^{\circ}$ — $30^{\circ}$  F range, with the maximum and minimum temperatures dependent on the setting of sensitivity control R4. With R4 at minimum resistance (maximum sensitivity), temperature control R1 may be set for any temperature between  $61^{\circ}$  and  $91^{\circ}$  F.

Because of the nature of the circuit, there will necessarily be some interaction between R1 and R4. Generally speaking, however, the setting of R1 will determine the average of "mean" temperature, and the setting of R4 will fix the upper and lower limits of control.

Construction. The unit is assembled on a  $2'' \times 7'' \times 5''$  chassis, with tube V1, transformer T1, and transistor Q1 located above the chassis. (See Fig. 2.) Note that the transistor isn't actually mounted on the chassis proper, but is simply connected to a barrier-type terminal strip. This arrangement makes Q1 less sensitive to heat radiation from the tube and transformer and makes it an easy matter to remove the transistor for use in remote locations.

Potentiometers R1 and R4 should be wired so that clockwise rotation decreases the amount of resistance in the circuit. The maximum clockwise position

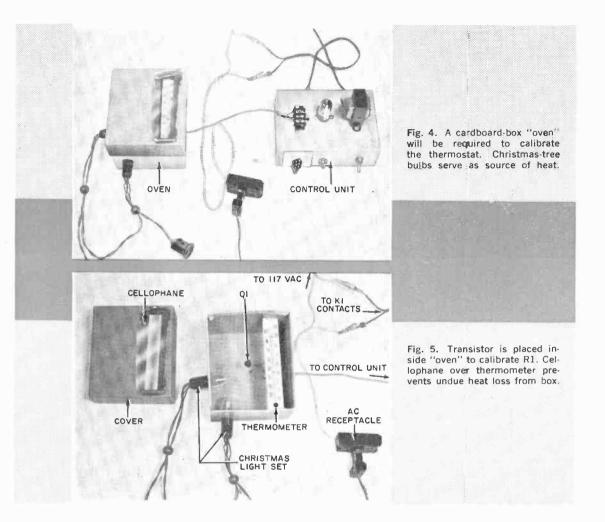
of the potentiometers will then be the highest temperature and maximum sensitivity settings, respectively. Figure 3 shows the underchassis components—try to duplicate the approximate locations.

Calibration. While it's possible to calibrate the thermostat in a variety of ways, building the calibration setup pictured in Figs. 4 and 5 will greatly simplify the problem. A small cardboard box, approximately 4" x 5" x 6"; an accurate, easily read thermometer; some hookup wire; and a Christmas-tree light set with standard, 117-volt a.c. bulbs are all the materials you'll need.

Begin by cutting two holes in the box just large enough to pass the bases of the light bulbs. Push the bases through from the inside of the box and screw them into their sockets; the remainder of the lights on the set can be removed.

Next, cut a small hole in the box and pass a three-wire cable (or simply three wires twisted together) through it, and connect the transistor leads to the three wire ends in the box. (Remember to use a heat sink between the transistor and the soldering gun if you solder the transistor in place.)

Run the other ends of the wires to the proper terminals on the control unit terminal strip, taking care to make the correct base, emitter, and collector connections. Plug the light set into an a.c.



outlet, using the contacts of relay *K1* as a power switch. Finally, cut an opening in the cover of the box to view the thermometer, and paste a piece of cellophane over the opening to minimize heat loss.

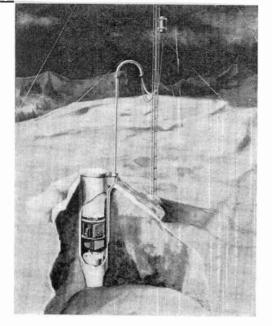
Although two light bulbs were used in the setup illustrated, you may find that one will do the trick, depending on the size and nature of the box you've selected and the quality of the thermometer used. Since the reaction time of the transistor to temperature changes is significantly faster than that of the thermometer, it will be difficult to read the temperature changes on the thermometer if the "oven" (the cardboard box) is heated and cooled too quickly. In any case, it's a simple matter to remove one bulb from its socket if necessary.

To use the calibration setup, turn

temperature control R1 and sensitivity control R4 fully clockwise (highest temperature and maximum sensitivity settings, respectively). Apply power, and the oven lights will go on. Heat generated by the bulbs will raise the oven temperature and the transistor will sense the temperature changes.

Relay K1 will remain closed (and the lights will stay on) until the temperature of the oven reaches the level for which temperature control R1 is set. With R1 turned fully counterclockwise, the oven temperature will rise to approximately  $90^{\circ}$  or  $95^{\circ}$  F before the lights go out. If you encounter trouble at this point, recheck your wiring, especially connections to potentiometers R1 and R4 and to the diode rectifier (D1).

(Continued on page 114)



#### Radioactive Voice for the Northland

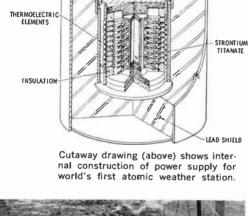
THE world's first radioisotope-fueled weather station will soon transmit temperature, wind speed, and barometric pressure reports from a remote site somewhere north of the Canadian mainland. Developed for the U.S. Atomic Energy Commission by the Nuclear Division of the Martin Company, the un-

MERCURY

manned weather station will broadcast its reports every three hours on a year-round basis at distances up to 1500 miles

Completely automatic in operation, the station will derive all its power from pellets of a strontium-90 "mixture." Heat from the pellets is transformed into a continuous flow of electricity by a series of thermo-electric couples. The electrical energy is then stored in rechargeable batteries in order to build up sufficient power to operate the transmitters.


As you might guess, the designers have gone to great lengths to keep the heavily shielded canister of strontium-90 intact under every conceivable condition. In fact, even if the fuel were released, it couldn't be absorbed by living organisms because it's "locked" in an insoluble compound.






Generator for power station is lowered into half-buried cylinder during tests at Baltimore, Md., plant of the Martin Company. Unmanned station will operate without maintenance or refueling for two years once it is completely assembled and fully sealed.

# N-C CHARGER






De luxe heavy-duty charger provides two independent fully adjustable outputs, handles almost every type of nickel-cadmium battery

By HERBERT FRIEDMAN, W2ZLF

WITH everything from transistor ▼ radios to children's toys being powered by batteries these days, even the average family is apt to spend a sizable amount of money each year on battery replacements. Accordingly, the nickelcadmium battery (once practical only for large-scale industrial use) is now finding its way into many homes and workshops. Though they represent a high initial investment, most nickel-cadmium batteries can be recharged considerably more than a thousand times. In addition, these batteries are virtually leakproof and are now available in a variety of popular sizes.

After making the switch to nickelcadmium batteries, the author soon found himself using several different types—each having a different charging-current requirement. The "N-C Charger" described here was designed to meet all present needs and to anticipate any which might come up in the future. It has two fully adjustable outputs—one delivering a maximum of 500 ma., the other a maximum of 150 ma. These outputs can be used individually or simultaneously; they'll charge most nickel-cadmium batteries from the smallest flash light types to the largest sizes employed as power supplies for electronic flash guns.

Construction. For neatness of appearance and ease in reading the meters, the unit is housed in an  $8'' \times 10\frac{1}{16}'' \times 8''$ 



sloping-panel cabinet. All of the components in the charging circuit are mounted on the panel itself, and a series of holders for the batteries to be charged is installed on the cabinet top.

There's no permanent electrical connection between the battery holders and the charging circuit, incidentally. The holders are wired to the charger, as needed, via leads plugged into J1-J2 and/or J3-J4.

You can get a good idea of the parts layout from the photographs and pictorial diagram. Notice that the two current-control potentiometers (R2 and R3) have been mounted above the meters, so that any heat generated by the controls will not damage the plastic meter cases. Notice also that, contrary to usual practice, T1's center tap is not grounded. This prevents unwanted contact between the battery holders and the charging circuit. Jacks J2 and J3 therefore, like jacks J1 and J4, should be of the insulated type.

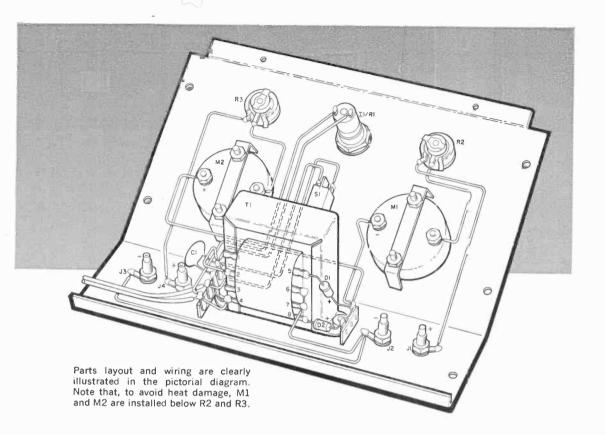
The pilot-light assembly specified in the Parts List has current-limiting resistor R1 built in. If you use an assembly without this built-in resistor, R1 must be installed externally.

The choice of the battery holders to be mounted on top of the cabinet is up to you. Six double holders were used by the author: two for "D" cells, two for "C" cells, and two for penlight cells. Each pair of holders was wired in series so that, depending on the placement of the leads, two or four cells of any type could be charged at once. Batteries with clip or screw terminals, of course, can be connected directly to the test leads and need no holders.

To make the charger easier to carry, you can, if you wish, install a pair of handles on the sides of the cabinet. Finally, provide yourself with two sets of output leads, and you're ready to go. The output leads pictured here were made from coiled-cord test leads and will not easily become tangled with other equipment on the bench.

Using the Charger. First determine the charging rate for the battery to be charged. This figure is often printed on the battery case; if it is not, the manufacturer will supply it. Charging rates are usually given in terms of current to be applied for 14 or 16 hours. Some manufacturers also specify a "rapid charge" rate, involving a larger amount of current applied for a shorter period of time.

Try not to use a "rapid charge" unless you are desperate for battery power, and never use it unless you are certain of the exact recommended rate. Too high



a charging rate can build up enough pressure to burst the battery case. Some nickel-cadmium batteries now have built-in safety valves to relieve this pressure, but once the valve releases, the battery is ruined.

When you've determined the proper charging rate, place the battery, or batteries, in the appropriate holder(s) and connect the charger output leads. The positive lead goes to the positive battery terminal, the negative lead to the negative terminal. If the battery has termi-

nals to which the output leads can be directly connected, as we said before, it's not necessary to use a holder. Groups of batteries to be charged simultaneously should be placed in series, so that each battery gets the same current.

If the charging rate is under 150 ma., use either output (jacks J1-J2 or J3-J4). If it's more than 150 ma., use only J1-J2.

Before turning on the charger, set the current-control potentiometer to be used (R2 and/or R3) at minimum current. Then flick on switch S1 and set the con-

#### PARTS LIST -

C1—0.005-µ1., 500-volt ceramic capacitor D1, D2—Silicon diode, at least 0.75 amp., 100 PIV (Lafayette SP-197 or equivalent) F1, F2—0.5-amp., 3AG fuse (in line plug) 11—NE-51 neon lamp

11.—NE-51 neon tamp 11. J2, J3, J4—Insulated tip jack (two red, two black)

M1-0-500 ma. panel meter (Shurite Type 850 or equivalent)
M2-0-150 ma. panel meter (Shurite Type 850

or equivalent)
R1-56,000-ohm, 1/3-watt resistor (supplied in

pilot light assembly listed at right)
R2—100-ohm wire-wound potentiometer, at least

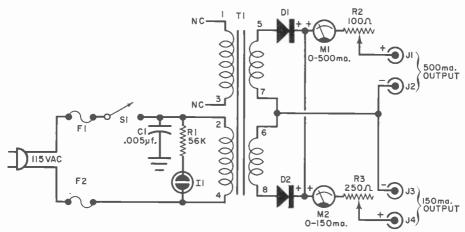
6 watts (Ohmite Type 0112 or equivalent) R3-250-ohm wire-wound potentiometer, at least 2 watts (CTS Type 252 or equivalent)

2 watts (CTS Type 252 or equivalent) S1—S.p.s.t. toggle switch

T1—Filament transformer; primary, 117 volts; secondary, 24 volts CT @ 1.0 amp. (Triad F-45X or equivalent—see How II Works) 1—Pilot light assembly for 11 (Dialco 95408X-

931 or equivalent)
1-8" x 10 1/16" x 8" sloping-panel cabinet
(Bud C-1588HG or equivalent)
Misc.—Knobs for R2 and R3, test leads, line

Misc.—Knobs for R2 and R3, test leads, line cord with fused plug, terminal strips, battery holders, cabinet handles, etc.



Schematic diagram of N-C charger. Two diodes are used as a full-wave rectifier, but TI's center tap, contrary to usual procedure, is not grounded.

#### - HOW IT WORKS -

For transformer TI, the author used an industrial control model (Stancor P-6377) which he had in his spare-parts box. This transformer has

a 115/230-volt primary and two 12-volt secondaries; it was wired (see schematic and pictorial diagram) for a 115-volt input and a 24-volt CT output. Such an elaborate unit is not really necessary, and the simpler, lighter-duty transformer specified in the Parts List will work just as well. It's similar to the P-6377 in style, but has wire leads instead of the numbered terminals shown.

The charger is protected by two fuses (F1 and F2) located in the line plug. Switch S1 controls the power, and neon bulb 11 (with limiting resistor R1) acts as a pilot light.

trol for the proper charging current. Leave the battery, or batteries, on charge for the recommended amount of time, and that's all there is to it.

To insure maximum life, a nickel-cadmium battery should be recycled three or four times a year. Recycling simply means allowing the battery to become completely discharged before recharging it. This procedure arrests internal "plating," which would reduce the battery's efficiency.

знаявляет в выплинивальновынивые принципентивный в выплинивания в принцевы в

#### PINT-SIZED CARILLON



The tinkling of a music box will have a carillon-like effect if played through your hi-fi system. All you need to pick up the sound is a low-priced crystal microphone (Lafayette MS-108 or equivalent) placed under the unit. Most hi-fi amplifiers aren't equipped with a mike input, but a magnetic phono or tapehead input will provide plenty of gain. The bass boost from the phono or tape equalization circuit shouldn't affect the essentially high frequency sound of the music box. However, if too much mechanical noise is picked up, try experimenting with the position of the mike.

-- Art Trauffer

POOR MAN'S

RF POWER INDICATOR

checks transmitter output where it counts the most

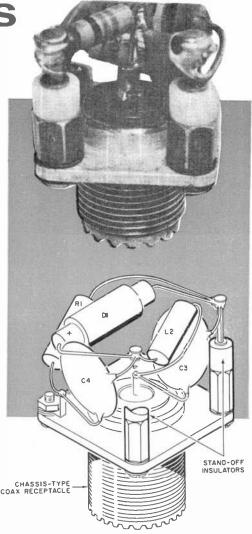
By DOROTHY LOUISE ZACHARY

SOMEONE once said "Necessity is the mother of invention," and in my case, this certainly turned out to be true! The "necessity" was a true-reading r.f. power-level indicator for my low-power rig. It had to be inexpensive enough to fit within my grocery allowance.

While r.f. voltmeters are both inexpensive and easy to use, they have a drawback. A poor standing-wave ratio in the transmission line would mean that the r.f. voltage measured at the transmitter might not be a good indication of that actually entering the antenna. Why not, then, I thought, employ an r.f. voltmeter directly at the antenna? This was fine, but I didn't feel like running up to the roof every time I wanted to tune up the rig.

The "invention" that solved this last problem is described here. It consists of a handful of parts mounted on a coax receptacle, and can be put together for just a few dollars. Installed in a coax transmission line via a "T" connector near the antenna, the device samples a small portion of the r.f. voltage and rectifies it. The resulting d.c. voltage appears across the transmission line and can be measured, by means of a properly isolated and by passed meter, at the operating position. Suitable for both ham and CB bands, the power indicator can be used with rigs running up to about 60 watts output.

Construction. The complete "sampling" circuit, as mentioned earlier, is mounted on a chassis-type coax receptacle. Install two insulated stand-off insulators and a solder lug, as shown in the pictorial diagram, using the holes provided in the receptacle. Then wire in the five com-

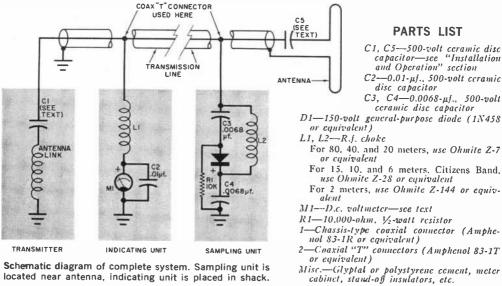


All parts for the sampling unit (see photo and pictorial diagram) are mounted on a coaxial receptacle.

ponents (C3, C4, D1, L2, and R1) according to the schematic and pictorial diagrams.

Since the device must be installed near the antenna, it's necessary to weatherproof it. Use your own ingenuity to work out the exact method; one way might be to paint the parts and connections with Glyptal or polystyrene cement.

The indicator used at the operating position is an ordinary d.c. voltmeter (M1). Eventually, you'll probably want to mount an individual meter, together with bypass capacitor C2 and r.f. choke



Schematic diagram of complete system. Sampling unit is located near antenna, indicating unit is placed in shack.

L1 (see schematic) in a small slopingpanel cabinet. It's best, though, to begin with a temporarily wired multimeter so that you can determine the most appropriate scale to use.

Installation and Operation. First see to it that both your transmitter output and antenna input are "open-circuited" with respect to d.c. If this is not the case, install small series capacitors at the transmitter output (C1) and/or antenna input (C5). The reactance of these capacitors should be about  $\frac{1}{2}\%$  of the antenna load resistance. To calculate the value of a capacitor having such a reactance, use the formula:

$$C = \frac{200}{2 fR_L}$$

where C is the value of the capacitor (in farads), f is the frequency to which the antenna is tuned (in cycles) and  $R_L$  is antenna load resistance (in ohms).

If, for example, you have a 52-ohm antenna tuned to 27 mc. (27,000,000 cycles), the proper capacitor value would be 0.023  $\mu$ f. (0.000000023 farad). It's not necessary to match this capacitance exactly; just use the closest stock value. But be sure to get ceramic disc units with ratings of at least 500 volts. And don't forget to weatherproof the antenna capacitor, if used.

It's now necessary only to install the


"sampling" and indicator units (temporarily use a multimeter at M1) as shown in the schematic. The former is placed near the antenna, the latter near the transmitter. In making these connections. "T" connectors-such as the Amphenol 83-1T—will prove helpful.

In order for the system to work properly, the sampling unit and the antenna should be as close together as possible. I'd recommend that the distance between the two be no greater than one-tenth of a wavelength. To calculate this maximum recommended distance, the following formula will be helpful:

$$A = \frac{1181.1}{f}$$

where A is one-tenth of a wavelength (in inches), and f is the frequency to which the antenna is tuned (in mc.). Maximum recommended distance between the antenna terminals and the sampling unit at 27 mc., for example, is 43.7 inches.

With the installation completed, all you have to do is turn on your rig and tune for maximum indication on meter M1. At this point, you can have full confidence that the maximum amount of r.f. power is being fed to your antenna. Once you have determined the range of readings to be expected on M1, a more permanent meter circuit can be constructed, as suggested earlier.



#### Learning

### ELECTRONICS at RESIDENCE SCHOOLS

By JOHN D. and IRENE LENK

LAST MONTH we took a look at the inner workings of electronics home-study schools. We found out what subjects are covered, how these subjects are taught, the approximate cost of the courses, and so on. This month, we will cover the same ground for electronics "residence" schools—schools that you attend in person.


As you might expect, the number of hours a week in class, how this time is spent, the amount of homework, the subjects covered, and (most important) the total length of the training will vary with the particular school. Here's what you are likely to encounter.

At most residence schools, you will spend between 20 and 30 hours a week in class as part of a full-time electronics training course. In general, the schools which provide less in-class training make up the differ-

**ELECTRONICS SCHOOLS: CONCLUSION** 

#### ELECTRONICS RESIDENCE SCHOOLS





ence with additional homework, but some amount of homework will be required with any training course. Usually, the schools expect you to devote a total of about 40 hours a week to your study. Thus, a 6-hour-a-day, 5-day-a-week course will also involve an extra 10 hours a week of home study.

You must put in about 9 hours a week of classroom work for the average part-time or evening course, and you will spend at least 9 hours a week at homework. (Such courses usually operate on a 3-hour-a-night, 3-night-a-week basis).

If you take a TV Servicing, Communications, or Advanced Trade School type of course, you will spend about 50% of your time in classroom lectures, the other 50% in the shop or laboratory. The Technical Institutes follow the lead of most Universities, and devote about 2 hours to lectures for each hour of laboratory work. The same proportion holds true for evening classes.

Total Length of Course. The average TV servicing course will run approximately 9 months of full-time day study, while a corresponding communications course will take 9 months to a year for completion. An advanced trade school course, which includes TV servicing and


communications as well as specialized study in other fields of electronics, will usually require at least  $1\frac{1}{2}$  years of full-time training. The full technical institute courses run from 2 years to 27 months; usually, they are comprised of 8 or 9 quarters, with each quarter being 12 or 13 weeks in length.

In general, those schools which provide equivalent courses for evening classes allow more time for you to complete the training. Thus, an evening course in TV servicing will take at least 1½ years to complete.

Our survey shows that the evening training is identical with that provided for full-time day classes, except in the case of technical institutes and universities. Most evening classes at technical institutes cover about 75% to 90% of the day class material. Then, if you want to go on toward a full B.S.E.E. degree, you must put in 3 to 6 months of residence work.









A comparison of evening and day-time residence courses can be summed up like this. If you want a TV servicing, communications, or advanced trade school course, you can have the training either during the day or in the evening, but evening study will naturally be spread over a much longer period of time. The chief advantage of evening work is that it permits you to complete the course and perhaps obtain a degree without a long interruption in your regular employment.

If you want a technical institute course with a degree, you had best attend "full-time," or at least plan to squeeze in a few months of full-time resident training at the end of the line. And if you are after a B.S.E.E. degree, those few months of study are going to expand into at least a year.

**Examinations.** Unlike home-study schools, residence schools rarely require an examination at the end of each *lesson*.

Instead, you take an examination after completing study of each subject.

In general, the TV servicing, communications, and advanced trade schools form a new class every month or 6 weeks. Such a class stays together for the duration of the entire course, and each month or 6 weeks the class moves on to study a new subject. For example, your first month of study might cover applied science; the next month, electricity and magnetism; the third month, radio principles; and so on, through 9 to 18 months.

Each week, you are given a "brush up" or "preview" examination covering the past week's study. If you show any signs of weakness, the instructors bring them to your attention. Then there is a final class examination covering the entire subject. If you pass this final exam satisfactorily, you move on with your class to the next subject.

The technical institutes follow essentially the same plan, except that final

#### ELECTRONICS RESIDENCE SCHOOLS

examinations are usually given at the end of each quarter, as are university examinations. A few technical institutes also require that you pass a "master" examination before granting a degree.

Each school has its own particular method of presenting examinations. To-day, a number of residence schools follow the practice of "open-book" examinations, as in home-study courses. Naturally, the questions are worded so that you can't simply "match up" answers.

In most cases, the questions are problems to be solved, with the answers to be written out in essay form. And you're actually encouraged to read through the reference material as well as your own lecture notes while you're solving the problems. The theory here is that this method tends to duplicate circumstances you will encounter in your future work.

Other schools still hold to the idea that you must understand and *remember* what you have learned. Their examinations are written and presented accordingly.

Checking Your Progress. Since resident training involves considerable shop and laboratory work, your progress in these

Literally hundreds of colleges, technical institutes, and other schools offer resident-type training, and it would obviously be impossible for us to include a list of such schools as part of this article. You are probably already familiar with the schools in your own area which provide formal training in electronics. If not, check the yellow pages of your local telephone directory for listings of electronics trade schools, or ask the librarian at your local library for assistance. The superintendent of your local high school will also be able to help you obtain more information.

areas is also carefully monitored. Although the schools usually do not present formal examinations on shop or laboratory work, you must show the instructors that you have learned the practical side of electronics and that you are acquiring the necessary manual skills.

For example, in any course you will learn basic shop practices (wiring, soldering, etc.). And you will probably be expected to construct simple (or even complex) electronic devices.

complex) electronic devices.

After you build a device, the instructor will check it out for proper operation and look over your workmanship. If your work is not up to standard (even though the unit operates), the instructor will point out the defects. If you have done an exceptionally sloppy job, you may have to build the entire project over again.

Again, the instructor may want to check your ability to use an oscilloscope. After instruction, you will be assigned to measure various waveforms under the watchful eye of the instructor. If you fail to use the 'scope properly, the instructor will have you repeat the measurements until he is certain that you understand what you are doing.

A Second Try. Now we come to the favorite question, "What happens if I flunk?" If you fail to pass a monthly subject examination in a TV servicing, communications, or advanced trade school, you will usually be asked to repeat the entire month's study.

Sometimes, too, the schools will permit you to take a special examination on the month's work if they feel that you might pass with a second try. They realize that you may have been suffering from "examination jitters," or that there may have been extenuating circumstances, such as absence from class due to illness, personal problems, etc.

But if they feel that you simply don't understand the material, they will probably want you to repeat it in another class. A second failure generally brings a request that you discontinue the course (although some schools have allowed students to repeat a particular subject three or four times, in rare instances).

The technical institutes and universities usually employ the standard grading system for examinations: A, excellent; B, good; C, average; D, poor, but pass-

ing; F, failure. You can pass any given subject with a D, but you must maintain a C average to graduate and receive a degree. As you may know, the policy for granting a degree is usually outside the school's jurisdiction.

Shop and Laboratory Training. Personalized shop and laboratory training is the strong point of in-residence electronics study, whether you go during the day or in the evening. And residence schools pride themselves on the quantity and quality of their laboratory equipment.

A school specializing in TV servicing will have at least one completely equipped TV service shop, while a communications school will duplicate a typical TV and radio broadcasting studio. In all cases, the schools use this laboratory and shop equipment to reproduce actual industrial and commercial situations, giving you the opportunity to "learn by doing."

Although the shop and laboratory programs vary with each school, all schools follow a general pattern of demonstration and lecture on a group or class basis, followed by individual instruction. When your class progresses to a particular shop or laboratory, each item of equipment is fully explained in class lectures and demonstrations. The instructors describe what the equipment is for, how it operates, and how it is used. Sometimes, these lectures are supple-

mented with various technical films.

After the theoretical discussion and practical demonstration at the class level, each student, or group of two or three students, will perform experiments using the particular item of equipment. This gives each student an opportunity to "get the feel" of test equipment. Once you've completed these courses, you should be able to recognize all standard types of test instruments, and use them without fumbling over the knobs or connecting an ohmmeter across a high-voltage source!

Tools and Equipment. Normally, you will not be required to provide any tools or test equipment for residence training. Most schools lend you a complete kit of tools (and sometimes simple test equipment, such as an ohmmeter) for the duration of the course. There is no additional charge, unless the tools or equipment are damaged or missing when it's time for you to return them.

Some schools recommend that you purchase your own set of tools and will provide tool kits at reduced cost. Other schools make standard test equipment available to students at discount prices. In general, reference texts, slide rules, and similar items are also supplied at reduced cost. Occasionally, a school will recommend that you buy special reference texts.

(Continued on page 62)

#### ADVANTAGES OF RESIDENT SCHOOLS

You have personal contact with your instructors. There are those who say a picture is worth 1000 words, but a demonstration is often worth 10,000 words. If you are one of these people, residence training is your best bet. In other words, if you have difficulty in learning a manual skill (such as soldering, operating test equipment, etc.) until you have seen someone else do it, or if it gives you more confidence to have an expert at your shoulder to check your work, you should definitely choose residence training.

You'll find companionship with others in the same status. At best, a thorough study of electronics is a long, hard road. Some people prefer to make this "trip" with others. You may be able to gain a better understanding of a subject if you can discuss the problems with other students in the same situation. Most residence schools encourage this type of group discussion, as well as group activities outside of

You'll see major electronics installations first-hand. Practically all resident-type electronics schools conduct class field trips to local manufacturing concerns, TV shops, broadcast studios, and research laboratories. This gives the students an opportunity to see professional technicians at work and to see today's electronics equipment in use.

A wider range of equipment is available. It's quite obvious that a home-study school is not going to ship you a complete working model of a shipboard or aircraft radar. Nor are they going to install a full-scale electronic computer in your home. But both of these units (or units of the same complexity) are available at the laboratories of various technical institutes. It would even be difficult for a home-study course to supply all of the equipment found in the average TV service type of residence school. So if you want exposure to specialized equipment, it would be best for you to consider resident training.

\*

#### ELECTRONICS RESIDENCE SCHOOLS

What About Cost? As is the case with home-study courses, all in-residence electronics training courses do not cost the same amount. The best "yardstick" to cost is that you will pay between 75 cents and \$1.00 for each classroom hour of residence training. Thus, a 9-month TV servicing course (1080 hours, based on 36 weeks at 30 hours a week) will cost between \$750.00 and \$1000.00. A full technical institute course could run between \$2200.00 and \$2500.00.

Except for the length of training, the difference in cost often reflects the quality and scope of the program. Some schools give you more per hour of training in various ways. Their laboratories are more extensive and better equipped, their instructors are more gifted, and their placement services are more elaborate. This does not mean that the less expensive training is "cut rate," but the old rule that "You get what you pay for" still applies.

If you can pay for a course in cash at the beginning of it, you will receive a substantial discount on the overall price. However, the technical institutes and other schools offering long courses do not expect you to plunk down \$2000.00 or more. In practically all cases, such schools call for monthly or quarterly payments.

A great number of schools arrange for weekly (about \$25.00), monthly (about \$100.00), or quarterly (about \$250.00) pay-as-you-go installments after you have made an initial down-payment. Usually, this type of plan allows you to discontinue the course at any time, without further obligation. For example, a technical institute may require a \$250.00 down-payment for the first quarter, and \$250.00 in advance for each quarter thereafter. And you are free to drop the course at the end of any quarter.

A number of schools offer a contract plan in which you make an initial downpayment, and fixed monthly payments until the total price is paid, no matter how long the course takes. They usually offer this as an alternative to the payas-you-go plan, and at a substantially reduced cost. But you are under obligation to pay for the course, whether you finish it or not. You can definitely save money this way, but you should understand the contract and make sure of your future plans before you sign it. ——30—

#### DISADVANTAGES OF RESIDENT SCHOOLS.....


School is a "full-time job." This is the most obvious drawback to in-residence training. Unless you plan to take an evening course, you must spend about 25 hours a week in class, and devote a few more hours to homework. This routine is extremely difficult when added to another 40 hours on a full-time job. Even if you are working only part time and can get along on the reduced income, you'll find that the strain will show up after a few months.

Schedules must be maintained. Unlike home study, you must keep up with the "class average" in residence-type work. If you're slow in learning or you find the subject difficult, you will always be under pressure. If you're fast, you may become impatient and will probably become bored. Even if you're "average," you will have to scramble to catch up if you happen to miss a few classes.

Study is difficult to interrupt. Because you must keep up with the class, residence schools can't tolerate frequent or long interruptions in training, no matter what the cause. This means

that illness or personal problems can easily throw you off. Most residence schools will drop you back a class after a prolonged absence. Or, they could ask you to prove (by special examination) that the interruption did not affect your standing. If these interruptions are frequent, the school may ask you to discontinue the training until you have placed your affairs in order.

Study material is not repeated. Except in very rare cases, lectures, class demonstrations, and examinations cannot be repeated for individual students. If you miss something of importance, you'll just have to get along without it. Even more significant, if you don't understand a particular point, you will have a very limited opportunity to question the instructor on an individual basis. Obviously, an instructor with 20 or 30 students cannot handle more than about one question per student. On the other hand, you can read each home-study lesson as many times as necessary. Likewise, your homestudy instructor will answer all questions, and in writing.



#### Across the Ham Bands

By HERB S. BRIER, W9EGQ Amateur Radio Editor

#### A GOOD LOOK AT THE MOSLEY CM-1 RECEIVER

THE new CM-1 amateur communications receiver manufactured by Mosely Electronics, Inc. (4610 N. Lindbergh Blvd., Bridgeton, Mo.) was first mentioned in the January 1962 Across the Ham Bands. It looked so interesting that we obtained the first available unit for a more detailed examination and report. Here are the facts.

General Data. Basically, the CM-1 is an 80-meter superheterodyne designed for maximum stability, optimum selectivity, and ease of tuning. It receives phone (AM and SSB) and CW signals with equal facility. To cover the 40-, 20-, 15-, and 10-meter ham bands, a single-tube crystal-controlled converter stage (employing five crystals) is used. The 10meter band is covered in three overlapping segments, each spread out over the full 12" dial scale, and all bands are calibrated in 5-kc. increments. This design approach makes the receiver as stable and as easy to tune on 10 and 15 meters as it is on 80 meters.

In one respect, the receiver rates as a

maintenance man's dream—it employs only a single tube type! Five 6AW8A tubes (each containing a triode and a pentode in the same envelope) serve as the a.f. and i.f. amplifiers, mixers, oscillators, and product detector for CW and SSB reception. Four semiconductor diodes are also used; one is the power supply rectifier, two are in the automatic noise limiter, and the fourth is the AM detector.

Other features include a calibrated Smeter, accessory power socket, and provisions for transmitter relay control and VOX. The set measures  $10\frac{1}{2}$ " x  $7\frac{1}{2}$ " x 8" deep in its black-and-gray steel cabinet, and weighs a bit over 12 pounds; the cabinet for the optional matching speaker measures  $7\frac{1}{2}$ " x  $7\frac{1}{2}$ " x 8" deep. You can buy a CM-1 for \$169.95, the matching speaker for another \$16.95 (Model CMS-1).

Stability and Selectivity. The CM-1 drifts less than 500 cycles after a 1-minute warm-up, and a 10% change of line voltage will cause a drift of less than 200



#### Novice Station of the Month ......

This month's winning entry in the "Novice Station of the Month" contest, pictures the station of William E. Harris, KN5MIL, 733 Clinton St., Abilene, Texas. Bill uses a Heathkit DX-60 transmitter, running 75 watts, and a Lafayette KT-200 receiver with a Heathkit Q-multiplier. Also in the photo, awaiting the arrival of a Conditional Class license, are a Heathkit HG-10 VFO and a crystal mike. Though Bill's antenna is only 10 feet high, he has already worked hundreds of stations in 24 states.

Bill will be awarded a one-year free subscription to P.E. for his photo. If you would like to try for a similar award, send us a picture of your station—preferably showing you at the



controls, and be sure to include with your entry some information about yourself, your equipment, and your activities. You may be one of the lucky winners. Non-prize-winning photos will also be published as space permits. All entries should be sent to Herb S. Brier, Amateur Radio Editor, POPULAR ELECTRONICS, P.O. Box 678, Gary, Indiana.

cycles. An impressive performance for a unit in this price range!

But even more impressive is the mechanical stability. Once a stable CW, AM, or SSB signal is tuned in (a very easy process, incidentally), that signal stays tuned in until you turn the receiver dial. You can rap the cabinet, pound on the table, or jump on the floor without causing a quiver in the signal.

A measured 2.5-kc. selectivity at -6 db is attained by the simple method of using a total of 12 tuned circuits in the mixers and i.f. stages. This degree of selectivity is about optimum for amateur AM and SSB phone reception, and quite adequate for CW work.

Sensitivity. Despite the absence of an r.f. stage, the CM-1 has a rated sensitivity, at 10 meters, of ½ microvolt for a 10 db signal-to-noise ratio. Any receiver that meets this rating is a truly sensitive one. Rather than attempting to verify the sensitivity figures, however, we made careful listening tests, as well as comparative measurements with a noise generator and another receiver of known characteristics. These checks established the fact that any greater sensitivity in the CM-1 would be of little practical benefit.

The manufacturer credits the use of a low-noise, triode first mixer for the CM-1's high weak-signal sensitivity. Since there are always at least two tuned circuits between the antenna and the grid

of the first mixer, image rejection is equivalent to that produced by a conventional r.f. amplifier.

Though its frequency coverage is limited essentially to the ham bands, the CM-1 is unquestionably a lot of receiver for the money. Hams who are in the market for a set in the under-\$200.00 class will do well to take a close look at this imaginatively designed receiver by Mosley.

#### 15-METER GROUND-PLANE ANTENNA

Band conditions were excellent during the weekend, about a year ago, when John, K3GHI, worked 20 countries on 15 meters. It's interesting, though, that his 65-watt transmitter was feeding the inexpensive ground-plane antenna shown on page 65. The results he obtained with it give you an idea of just how effective an "economy" antenna can be. Complete construction details on the K3GHI antenna are presented below, and you should be able to build it for less than five dollars.

Before starting construction, you might give some thought to where you're going to install the antenna. Although a great deal of height is not required, a spot reasonably clear of wires, trees and buildings is highly desirable. Make sure, also, that there's enough space to stretch out the four radial sections (see diagram). John's antenna, as can be seen from the picture, is mounted on a clothes line post,

putting its base approximately six feet from the ground. You might install your version on the roof of a building or on a guyed 10' or 12' post.

Mechanical Details. Cut a bamboo pole to a length of 10' 6" and wrap it tightly with heavy aluminum foil. The foil can be held in place with windings of plastic tape spaced about six inches apart. Now, using a machine screw and nut, fasten a solder lug to the bottom of the pole so that it's in tight contact with the foil.

The prepared pole is mounted on a wooden support with two pipe clamps, spaced about 10" apart. For lower losses in wet weather, you should cover the bottom of the pole, where it comes in contact with the pipe clamps and the wooden support, with several layers of "Saran Wrap."

Wiring. Mount a chassis-type coaxial connector (Amphenol 83-1R or equivalent) on a metal L-bracket directly under the base of the pole. Wire the center terminal of the connector to the solder lug previously installed using a short, heavy copper lead. The four 10' 6" radials are soldered to four lugs installed under the connector mounting screws.

The radials should be cut from #12 to #16 copper wire. They should be spaced 90° apart; the far ends (which may be 3 or 4 feet lower than the coax connector) are terminated in insulators.

Fasten your 52-ohm antenna cable to the connector and, to take off the strain, tape the cable to the mounting post. Now all you have to do is tune up the transmitter and start working stations.

(Continued on page 115)

#### BILL OF MATERIALS .....

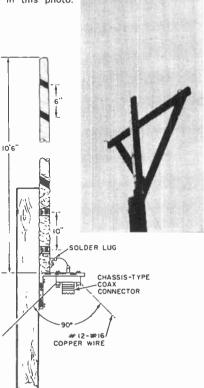
1—Bamboo pole, ¾" to 1" diameter at base, cut to a length of 10'6"
1—Roll of 12"-wide heavy aluminum foil

1—Roll of 12"-wide heavy aluminum foil
1—Chassis-type u.h.f. coaxial connector (Amphenol 83-1R or equivalent)

4—Antenna insulators

1-45' length of #12-#16 solid copper wire
Misc.—Machine and wood screws, solder lugs,
tabe, "L"-bracket, pipe clamps, "Saran Wrap"

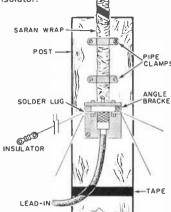
Ground-plane antenna is mounted on a clothesline post only 6' high! The four radials can't be seen in this photo.



BAMBOO POLE WRAPPED WITH ALUMINUM FOIL

Front and side views of completed antenna clearly illustrate the simple construction.

After mounting mast, complete the job by adding four 10' 6" radials. These are cut from \$12-\$16 copper wire, and each is terminated in an insulator.



TAPE

# Hobnobbing with Harbaugh

I've Got News for You!



"It's his latest fad, microminiaturization!"






"It's from the FCC in Washington they're comin' to visit."

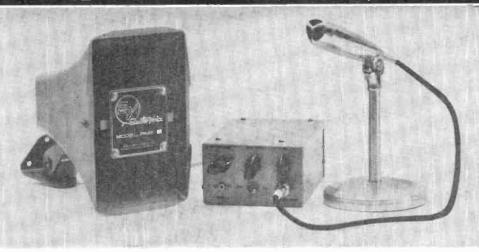


"This is the last straw!!!"

"That's my ultra-sensitive infrared sprinkling system."



## PRINTED-CIRCUIT P.A.




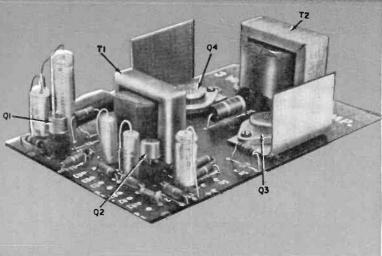
Miniature public-address amplifier operates on either 6 or 12 volts by forrest H. frantz, Sr.

LOCKING FOR a compact public-address amplifier that will operate from your car battery? Here's one that's fully transistorized, light in weight, and completely portable. Yet it packs punch enough to deliver about 3 watts from a 12-volt battery and about 1 watt from a 6-volt battery. Since it was designed for operation from 12 volts, use of this voltage naturally results in the best performance.

In addition to being battery-operated, this amplifier has several other outstanding features. Due in part to a special printed-circuit board, it's both attractive and professional looking. It measures a compact 3" x 5" x 7" and incorporates separate "mixable" inputs for microphone and phono or tuner. And its output transformer matches any 8-ohm speaker or series/parallel combination of speakers totaling 8 ohms

The amplifier contains only four transistors and is relatively easy to construct. Once assembled, you'll find that it's ideal for use at pic-





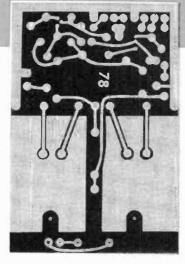


Fig. 1. You'll find construction a "snap" if you use the special printed-circuit board. Heat sinks for power transistors Q3 and Q4 can be cut out from an old aluminum chassis.

nics and other outdoor activities, or it can be permanently installed in an auto or a truck. It can also function indoors with a battery eliminator for a.c. operation, or it can be operated from a spare car battery or even a number of flashlight batteries connected in a series/

Construction. The major portion of the circuit is constructed on a printed-circuit board.\* This type of construction insures that the components will be held secure-

parallel arrangement.

ly in place and makes the amplifier a "toughie" that can take rough treatment. Figures 1 and 3 show the completed circuit-board wiring except for capacitor C7, which is connected to the etched side of the board after all other components have been mounted.

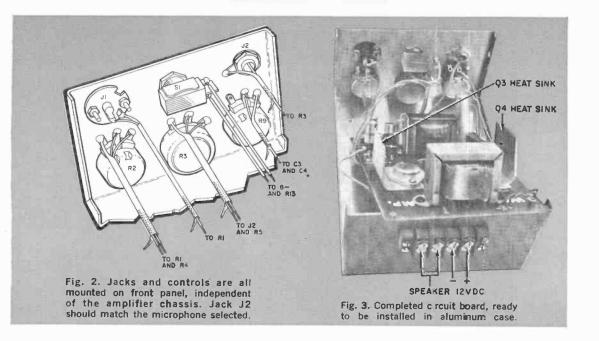
Begin construction by cutting and drilling the heat sinks for power transistors Q3 and Q4. Then set the heat sinks aside for the moment, and mount transformers T1 and T2 on the circuit board with 1/2" 6-32 machine screws.

Now proceed with the wiring, cutting component leads to length and soldering connections as you come to them. Use a hot, clean soldering iron or gun and rosin-core solder. Apply heat only for as long a time as necessary, and don't forget to use a heat sink when soldering the transistor leads. As you can see from Fig. 1, all electrolytic capacitors should be mounted vertically.

When you've completed the wiring up to and including the primary of T1, you're ready to mount Q3 and Q4 on the heat sinks. Be careful not to let the emitter and base leads short to the heat sinks, and mark the respective leads on the sinks to avoid foul-ups with the transistor connections.

Now mount the heat sinks containing the transistors on the circuit board. Note

A special printed-carcuit board has been designed for this amplifier and is available from Irving Electronics Co., P.O. Box 9222, San Antonio 4, Texas. Designated as Catalog No. 78, it sells for \$2.75, postpaid. Since illustrations of both sides of the board appear here, you should have no trouble making one of your own if you prefer.



that the screws should again be about 1/2" long, since longer screws may short to the case. With this part of the wiring completed, set the circuit board aside for later installation in the metal case.

Next, drill one end of the case for the controls shown in Fig. 2. Mark the hole positions with a punch, then use a  $\frac{1}{16}$  drill to make "starter" holes. You can enlarge the holes with a  $\frac{1}{8}$ " drill and cut them to the required size. Place a block of wood under the metal when drilling.

After the drilling is completed, cut the shafts of potentiometers R2, R3, and R9 to a length of  $\frac{3}{8}$ " beyond the mounting bushing. (It's best to place the portion of the shaft which is to be discarded in a vise and cut with a hacksaw.) Then mount R2, R3, R9, J1, J2, and S1 on the front of the case. Place a lock washer between each of the controls and the case to prevent the controls from slipping.

The position of the hex nut on the mounting bushing of S1 should be adjusted so that only enough of the bushing protrudes from the front of the case to allow the switch plate and nut to fit on the bushing. The battery and speaker terminal strip (see Fig. 3) can now be mounted on the rear of the case.

Next, wire up the front panel controls (phono jack J1, microphone jack J2,

phono volume control R2, microphone volume control R3, tone control R9, and on/off switch S1), exactly as shown in Fig 2. This done, drill four holes in the top of the case to match the four mounting holes at the extreme edges of the circuit board. Four 1" screws and four  $\frac{1}{2}$ " spacers will be required to mount the circuit board in the case.

Smear Duco cement over each screw to hold the screws and nuts securely in place, and position the circuit board in the case. Fasten the board to the case, then wire in the input cables, grounding the shields to the ground bus which runs around the edge of the board. To complete the wiring, connect S1 and the battery and speaker terminals.

Testing. Before you test the amplifier, be certain that there are no short circuits between the circuit board and the bottom of the case. Then connect an 8-ohm speaker to the speaker terminals, and a low-impedance microphone (100 to 2000 ohms should be satisfactory) to the mike input (or a crystal phono pickup to the phono jack).

Connect the amplifier to a 12-volt battery or battery eliminator, turn S1 on, and test. If you don't get satisfactory operation, turn the amplifier off and recheck your wiring. Incidentally, if the microphone and speaker are close enough

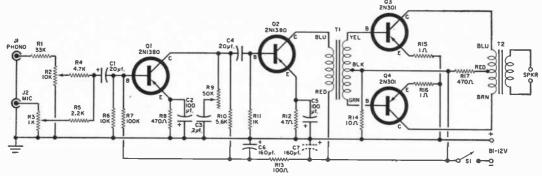



Fig. 4. Schematic diagram of amplifier. Capacitor C7 (shown dotted) mounts on underside of board; like other electrolytics, it should be rated at 15 w.v.d.c.

-------PARTS LIST -------B1-12-volt battery-sce text R10-5600 ohms C1 C4-20-uf., 15-volt miniature electrolytic R11-1000 ohms R12-47 ohms R13-100 ohms C2, C5-100-uf., 15-volt miniature electrolytic cabacitor R14-10 ohms, 2 watts C3-0.2-ul. ceramic capacitor (Sprague 5C9 or R15, R16-1 olim equivalent) R17-470 ohms, 2 watts C6. C7-160-uf., 15-volt miniature electrolytic S1-S.p.s.t. toggle switch (Cutler-Hammer 8280capacitor K16 or equivalent) T1-Driver transformer; primary, 100 ohms; secondary, 200 ohms CT (Thordarson TR-65 11--RCA phono jack 12--Microphone jack (to match microphone used) or equivalent) O1, O2-2N1380 transistor (Texas Instruments) T2-Output transformer; primary, 20 ohms CT; ()3, ()4-2N301 transistor (RCA) secondary, 8 ohms (Stancor TA-12 or equiva-R1-33,000 olms R2-10,000-ohm miniature volume control (Lalent) 1-4" x 57%" printed-circuit board—see text 1-7" x 5" x 3" aluminum utility box (Bud CUfayette VC-34 or equivalent) R3-1000-ohm miniature volume control (La-2108A or equivalent) Jayette VC-32 or equivalent) 1-4-lug barrier terminal strip (Cinch-Jones R4--4700 ohms 4-140 or equivalent with 4-140 adapter solder R5-2200 ohms (All resistors terminals) R6-10,000 olims -Switch plate (Cutler-Hammer 827-228F3 or 1/2 watt unless R7-100,000 ohms otherwise noted) equivalent) R8-470 ohms 2-Transistor heat sinks R9-50,000-ohm miniature volume control (La-Misc .- Knobs, wire, solder, speakers, microphone, fayette VC-36 or equivalent) nameplates, etc. 

Fig. 5. All decked out and rarin' to go, the amplifier needs only a microphone, a speaker, and a power source to operate.




to each other, "squealing" may result. Such acoustic feedback is normal and is not an indication of trouble.

This amplifier is designed to operate with a high-impedance (i.e., crystal) phono pickup and a low-impedance microphone; if desired, a tuner can be connected to the phono input instead.

The Electro-Voice Model 623 microphone (pictured with the amplifier and the E-V Type PA15 paging speaker on page 67) works well, but any other mike with an impedance in the range of 100 to 2000 ohms will suffice. It's also possible to use a crystal microphone if it's plugged into the phono jack, but volume will generally be low with this arrangement.

(Continued on page 96)



# EXPERIMENTER'S TRANSISTOR Ted of Tester...

checks 'em all

By CHARLES CARINGELLA, W6NJV

A N inexpensive, yet reliable and accurate transistor tester is something no experimenter should be without. There are plenty of testers on the market, of course—including some sophisticated laboratory models costing hundreds of dollars, but most of them aren't intended for the average experimenter. Why? Because when you're constructing equipment from P.E. articles or even when you're breadboarding an original idea of your own, you usually have only one concern—is your transistor good or bad?

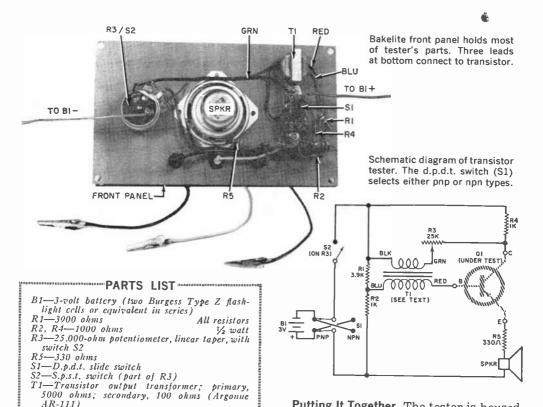
The tester described here greatly simplifies the testing problem by eliminating most of the tests you probably have no interest in. Furthermore, it offers several distinct advantages of its own. First, and most important, this tester will check transistors in as well as out of the circuit. What's more, it's capable of testing all types of transistors, including power, low-level audio, and even r.f. types. And finally, it uses only a handful of parts, and can easily be built in a single evening for an outlay of \$5.00 or so.

About the Circuit. As you can see from the schematic on p. 72, the transistor under test becomes part of an

audio oscillator circuit when it's hooked up to the tester. If your transistor is "good," an audio tone will be heard in the speaker. If your transistor is "bad," no tone will be heard.

The feedback to produce oscillation is provided between the transistor's collector and base by transformer T1, with the amount of feedback determined by the setting of "Beta" control R3. This control, incidentally, is calibrated from 0-150 in units which correspond approximately to the small-signal current gain of the transistor.

In actual operation, the control is ro-



American Radio Historia

tated from the 150 position toward the zero point until the audio tone is heard. The point at which the oscillation just begins is the approximate transistor beta or  $h_{fe}$ —probably the most meaningful of the various parameters, since it determines the gain which can be expected from the transistor.

1-1/2" PM speaker, 10-ohm voice coil (Lafay-

1-Bakelite front panel for above (Lafayette

Misc .- Miniature alligator clips, rubber grom-

mets, grille cloth, knob, wire, solder, etc.

MS-217 or equivalent)

ctte SK-61 or equivalent)
-61/4" x 33/4" x 2" Bakelite case (Lajayette
MIS-216 or equivalent)

The tester is powered by two penlight cells in series, and switch S1 reverses battery polarity so that both pnp and npntypes can be tested. If the type of transistor is unknown, it can be quickly determined by switching between the pnp and npn positions and rotating the beta control until oscillation is heard. And regardless of the position of switch S1, there's no danger of burning out a transistor, since the voltages are comfortably low and the tester's circuit includes current-limiting resistors.

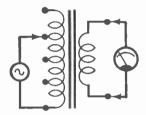
Putting It Together. The tester is housed in a small Bakelite instrument case, with all components mounted on the front panel. Three short leads of hookup wire are brought out the front panel, and miniature alligator clips are soldered to the ends of the leads for connection to the transistor's emitter, base, and collector leads. This arrangement enables you to check any type of transistor, regardless of its actual mechanical configuration.

In the author's model, the batteries comprising B1 were soldered directly into the circuit, having first been inserted into a block of Styrofoam which was notched to the battery size and glued to the case; if you wish, battery holders may be employed instead. Decals were used to label the front panel, and the numerals around the beta control were spaced evenly throughout the 270 degrees, with 15 divisions overall.

Incidentally, the phasing of the windings on transformer T1 must be exactly as indicated for oscillation to occur. Since the transformer leads are identified by colored wires, all you have to do is follow the connections shown in the schematic diagram.

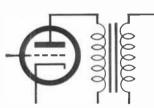
## TRANSFORMER QUIZ

Basically, a transformer is an electrical device in which a magnetic field produced by a primary winding is used to induce a voltage in a secondary winding. But there are as many fine points to transformer theory as there are transformer types. The technician and the hobbyist can review transformer theory and test their knowledge by answering the questions below.



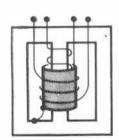
1 "Tapping down" the primary winding of any transformer increases the output voltage of the secondary winding of the transformer.

TRUE FALSE



The gain of a transformercoupled audio amplifier stage tends to increase at the low frequencies.

TRUE FALSE



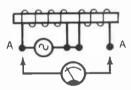
**7** A "Faraday screen" is a copper sheet used to reduce inductive coupling between windings.

TRUE FALSE



2 If a 50-cps transformer is operated at 60 cps, the transformer will overheat.

TRUE FALSE



5 With two coils wound in the same direction on a core, as shown above, the voltage across A—A will be the sum of the voltages across each coil.

TRUE FALSE

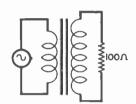


8 The windings of r.f. transformer coils are spiraled back and forth to reduce their distributed capacitance.

TRUE FALSE

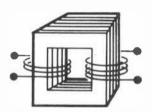
(Answers on page 98)

By ROBERT P. BALIN



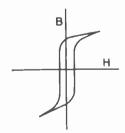
A 1:2 primary-to-secondary turns ratio will make 100 ohms across the secondary look like 25 ohms to the primary winding.

TRUE FALSE



**6** Transformer iron cores are laminated in order to reduce the heat generated by induced "eddy currents."

TRUE FALSE



Power transformers are made with a laminated iron core material having a narrow hysteresis loop characteristic.

TRUE FALSE

# HYBRID RECEIVER

## ...for the Locals



Tube meets transistor in this modern adaptation of a decades-old circuit

By MICHAEL S. ROBBINS\*

LECTRONICS ENTHUSIASTS have built countless receivers since station KDKA went on the air 'way back in 1920. Through the years, sets which incorporate grid-leak detectors have always been a favorite with the relative newcomer to this fascinating hobby. And this is one reason why the set described here should be of interest to old- and new-timers alike.

This little receiver also embodies some unusual features. It employs one tube and one transistor in a circuit which delivers room-level volume on local stations. A hybrid, it is a marriage of the old and the new—a one-tube grid-leak detector coupled to a modern transistor audio stage. The output from its 4" PM speaker, although strictly "lo-fi," is louder and more "listenable" than one would expect from such a simple hookup.

About the Circuit. A 12AE6-A tube functions as a grid-leak detector. Since this tube was designed for use as a detector and first-audio stage in "hybrid" auto radios, it works very nicely with a plate potential of about 12 volts. After detection, the audio is amplified by a high-gain 2N321 pnp transistor. Power for both tube and transistor is supplied by a filament transformer and a 1N34A diode rectifier circuit.

As can be seen from the diagrams and photographs, construction is sim-

ple and straightforward—neither parts placement nor component values are critical. Most of the capacitors can be almost any type your spare parts box offers, as long as the values are reasonably correct and voltage ratings are in excess of 15 volts (capacitor C5, of course, must be at least a 200-volt unit).

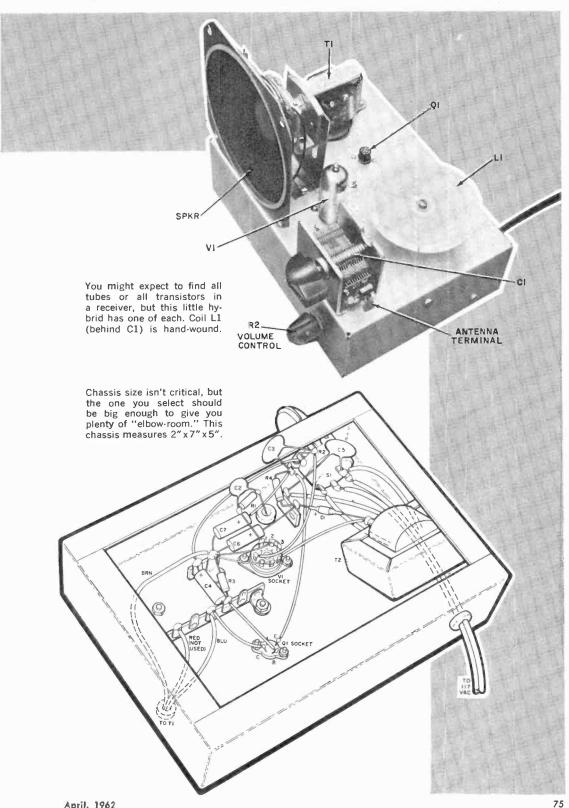
The tuning capacitor, C1, can be a single-section type or even a dual-section unit removed from a discarded superhet (use the larger or r.f. section in this case). Output transformer T1 is a fourwatt "universal" type in the author's model, although a 50L6-GT or a 6V6-GT type salvaged from an old radio or television set will do the job. Resistors of

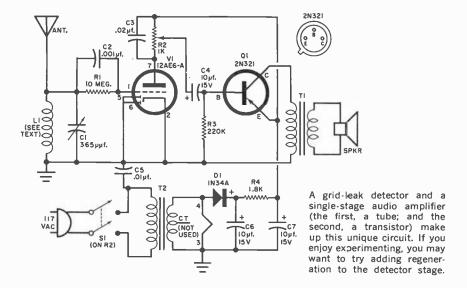
#### PARTS LIST

C1—365-µµſ, variable capacitor
C2—0.001-µſ, capacitor
C3—0.02-µſ, capacitor
C4, C6, C7—10-µſ, 15-volt electrolytic capacitor
C5—0.01-µſ, 200-volt capacitor
D1—1N34A diode
L1—R, coil—see text
Q1—2N321 transistor (General Electric)
R1—10-megohm, ½-watt resistor
R2—1000-ohm potentiometer, linear taper
R3—220,000-ohm, ½-watt resistor
S1—D.p.s.t. switch (on R2)
T1—Output transformer—see text (Stancor
A-3856 or equivalent, connected as shown in pictorial, with speaker wired to lugs 1 and 4)
T2—Filament transformer; primary, 117 volts
a.c.; secondary, 12.6 volts CT @ 1.5 amp.
(Triad F-25X or equivalent)
V1—12AE6-A tube
1—4", 3.2-ohm PM specker
Misc.—Chassis, line cord and plug, terminal strips, tube and transistor sockets, knobs, hard-

ware, wire, solder, etc.

<sup>\*</sup>Project Engineer, Antronic Corporation, Chicago and Los Angeles





the  $\frac{1}{2}$ -watt, 10% or 20% tolerance variety will be okay.

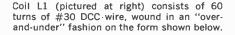
Winding the Coil. The r.f. coil (L1) is wound on a form cut from a 3" x 5" filing card or other thin piece of cardboard. First, cut out a 27/8" diameter disc, then punch a small hole for the mounting screw in the center of the disc and draw a  $\frac{5}{8}$ " diameter circle around it. Next, cut seven slots, each  $\frac{1}{16}$ " wide and spaced equidistant about the circumference, from the outer edge to the  $\frac{5}{8}$ " inner circle.

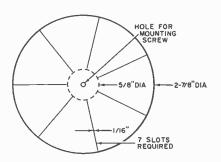
Sixty turns of #30 double-cotton-covered (DCC) wire are then wound interleaved on the form. Numbering the seven segments of the form one through seven, the first turn goes over one, under two, over three, etc., until it is completed. Since there is an uneven number of sections on the form, the second turn goes


under segment one, over segment two, and so on; this means that only half the total, or 30 turns, show on one side of any segment. When the winding is completed, the coil should be mounted on the chassis just behind capacitor C1 with a  $\frac{3}{4}$ " or 1" spacer.

Simple Antenna. An antenna consisting of eight feet of wire dropped behind a bookcase proved satisfactory in the author's case. If an antenna longer than about 15 feet is used, a small ceramic or mica capacitor (about 10  $\mu\mu$ f.) should be inserted in series with the antenna at the antenna terminal on the set. No ground is required, incidentally, since the receiver is already grounded for r.f. through the a.c. line.

No adjustment or alignment of any sort is necessary—just plug the set in, turn it on, and enjoy it!








76

POPULAR ELECTRONICS

IRCUITS for code-practice oscillators aren't exactly a "dime a dozen," but there are certainly more than enough to go around. The circuit shown here has a number of points in its favor, chief of which is the fact that it's LOUD. And remarkably enough, it supplies roomlevel volume using only seven components, plus a key and a speaker.

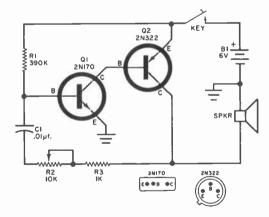
As you can see from the schematic diagram, the circuit is an oscillator/switch similar to that found in many incandescent lamp flashers. Since the 2N322 transistor (Q2) functions as a "switch," the audio tone is not a pure sine wave. Nevertheless, the unit sounds good, and a sacrifice in waveform is a very small




# Loud-Speaking CPO

By MICHAEL S. ROBBINS

Simple code practice oscillator delivers "really big" sound





price to pay for the increased volume.

The frequency can be controlled by varying the setting of potentiometer R2, and it can also be altered by changing the value of capacitor C1. Don't make C1 too large, though, or transistor Q2 will draw excessive current.

The author assembled his oscillator on a small piece of perforated "Vectorbord" (see photo below, right). This material is especially easy to work with, since it requires no drilling and permits connections to be made both above and below the "chassis."

Either a 6-volt lattern battery or four flashlight cells in series will power the unit. And while virtually any PM speaker will do, the author obtained best results with a 4", 45-ohm intercom speaker.

No fantastic claims are made for this little device-other than that it's small, inexpensive, and LOUD!


#### -PARTS LIST-

B1-6-volt battery-see text

C1-0.01-\(\mu\), 200-volt paper capacitor O1-2N170 transistor (General Electric)

02—2N322 transistor (General Electric) R1—390,000-ohm, ½-watt resistor

R2—10,000-ohm potentiometer, linear taper R3—1000-ohm, ½-watt resistor 1—45-ohm PM speaker—see text Misc.—Transistor sockets, wire, solder, knob, phenolic board, key, etc.



# Transistor Topics

By LOU GARNER, Semiconductor Editor

THE "MIGHTY MITES" are starting to give the vacuum tube serious competition in still another field. Although transistors are familiar components in battery-operated TV sets, they have not been used extensively in line-operated television receivers. Now, however, the Zenith Radio Corporation has developed a transistorized remote-control system for home TV sets.

Known as the "Space Command '400'," Zenith's new system consists of two units: an ultrasonic transmitter, and a transistorized "receiver" and control chassis (see Fig. 1). Using this new remote-control arrangement, the set owner can turn his TV set on; change channels; adjust volume; shut off or "mute" the sound; or turn the set off—all by simply pressing the appropriate button on the hand-held transmitter.

The ultrasonic transmitter (see inset in Fig. 1) is essentially a mechanical device. Control signals are developed by the vibration of resonant metal rods which, in turn, are excited whenever one of the four push buttons is depressed. The signals, incidentally, are in the 40-kc. range.

Eight transistors are used in the control "receiver;" a block diagram of this unit, which is mounted in the cabinet with the TV chassis, appears in Fig. 2.

In operation, the 40-kc. control signals sent out by the transmitter are picked up by a low-impedance ceramic microphone located on the front of the TV set; the output of the mike is fed to a three-stage, broadly tuned amplifier consisting of Q1,

Q2, and Q3. Since the microphone may pick up other ultrasonic signals as well as the desired control signal, an amplitude limiter stage (Q4) is used to cut off extraneous noise pulses. This insures proper control under an extreme range of input signal levels.

After limiting, the control signal is applied to four sharply tuned amplifier/detectors (Q5, Q6, Q7, and Q8), which drive appropriate control relays. Two relays are used to operate the tuning motor—one for tuning to higher and one for tuning to lower channels. A third relay is used for "muting" sound without affecting the picture—when answering the telephone or during commercials, for instance.


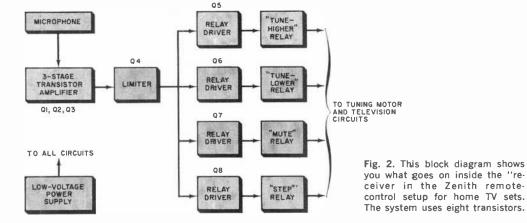


Fig. 1. Transistorized remote control is now simple as 1-2-3 on many new TV sets. Press a button on the "transmitter" (inset) and a transistorized "receiver" in the TV set does all the rest.



A four-position stepping relay, controlled by Q8, is used to turn the TV set "on" and "off," as well as to adjust the audio volume to one of three fixed levels. Special filters provide a proper time constant for relay control and prevent noise pulses from causing false operation. Different frequencies are used for each control function, of course.

The control receiver's operating power is furnished by a conventional line-operated, low-voltage power supply, consisting of a step-down transformer, a selenium rectifier, and RC filters.

Eight basic models in Zenith's 1962 TV line are equipped with the new "400" remote-control system. With each one, "skip-channel tabs" are provided. These can be adjusted through an access hole in the back of the cabinet so that the chan-

nel selector stops only on local "live" channels

Readers' Circuits. Our correspondence indicates that many readers enjoy experimenting with circuits for one- and two-transistor receivers. We get more requests for these circuits than for any others, even though we've featured literally dozens of such circuits in past columns. So here's another single-transistor AM receiver, and a light-sensitive multivibrator as well.

The receiver circuit in Fig. 3 was submitted by reader Gregory Surma (7338 Auburn, Detroit 28, Mich.) It's similar

Need a battery for a Japanese transistor portable? Table below lists standard Japanese transistor batteries and equivalent units made by major U.S. producers.

		TRANSI	STOR B	ATTERY	EQUIV	ALENTS		
TVDE			1.5 Volt				O Volt	
TYPE	"N"	"AAA"	"AA"	''C''	''D''		9 Volt	
Japanese	UM-5	UM-4	UM-3	UM-2	UM·1	006P	W06P	006
Burgess	N	7	Z 930	1 130	2 210 230	2U6	YL-6	P6M P6
Eveready	904	912	915 1015	953 635	950 D-99 100	216	E177	226
Ray-O-Vac	716	400	7R	1LP	2LP 3LP	_	_	
RCA	-	-		_		V\$312	V\$309A	V\$323 V\$300A

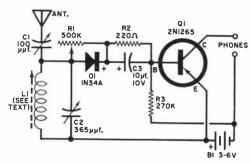


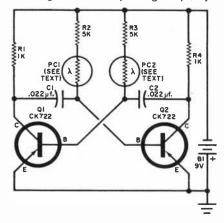
Fig. 3. Reader George Surma designed this little one-transistor receiver. Note the use of forward bias on the 1N34A diode.

to simple receivers shown in the past except for one interesting variation. A fixed base bias is applied to the transistor (Q1) through resistor R3, and a small forward bias is placed on the diode detector (D1) by resistor R2. This latter bias may tend to increase the detector's sensitivity under some conditions.

In operation, r.f. signals picked up by the external antenna are coupled through antenna trimmer C1 to tuned circuit L1/C2. The selected signal is detected by the crystal diode, D1, and applied through capacitor C3 to a pnp transistor, Q1, used as a common-emitter amplifier. The amplified output from Q1 is developed across the magnetic headphones serving as a collector load.

Standard components are used. Capacitor C1 is a small,  $100-\mu\mu f$ . trimmer; C2 a conventional  $365-\mu\mu f$ . tuning capacitor; and C3 an 8- to  $16-\mu f$ ., 6- to 12-volt

Fig. 4. This light-sensitive multivibrator originated with reader Dennis Rathbun. Light controls operating frequency.



electrolytic. Coil L1 is a ferrite loopstick similar to Lafayette's MS-299, potentiometer R1 has a value of 500,000 ohms, while R2 and R3 are  $\frac{1}{2}$ -watt resistors.

Any of several diodes can be used for D1, with types 1N34A and 1N48 both good bets. Transistor Q1 can be almost any small pnp unit; Gregory writes that he has used types 2N299 and 2N1265 with good results. Battery B1 should supply from 3 to 6 volts, and almost any standard (1000- to 4000-ohm) magnetic headphones are satisfactory.

Dennis Rathbun (366 So. Columbia, Los Angeles 17, Calif.) submitted the light-sensitive multivibrator circuit shown in Fig. 4. This, of course, is another variation of a familiar circuit; some readers, for example, may remember the "Transistorized Audio Photometer" article which appeared in the March 1957 issue.

Referring to the schematic diagram, we see that pnp transistors Q1 and Q2 are connected in the common-emitter arrangement as in a conventional collector-coupled multivibrator. In such a circuit, you may recall, the RC time constants in the base and collector circuits affect frequency and waveshape. Dennis achieved sensitivity to light in his circuit by replacing the base resistors with networks made up of Clairex CL-3 photocells (PC1 and PC2) in series with 4700- or 5000-ohm, ½-watt resistors (R2 and R3).

In operation, light falling on both photocells changes the RC time constants, causing a corresponding shift in operating frequency. If unequal amounts of light fall on the two photocells, the "symmetry" of the output waveshape changes. The output signal can be observed by connecting an oscilloscope to either of the two collectors... or heard by connecting a crystal earphone between either collector and circuit ground (or, if preferred, between the two collectors).

The circuit can be duplicated quite easily for experimental tests. Resistors R1, R2, R3, and R4 are all  $\frac{1}{2}$ -watt units; C1 and C2 are ceramic or paper capacitors. Transistors Q1 and Q2 are pnp types similar to Raytheon's CK722; the power supply, B1, is a standard 9-volt battery—a Burgess 2N6, for example.

Short-Wave Receiver. Allied Radio Corporation (100 N. Western Ave., Chicago 80, Ill.) has introduced a new Knight-(Continued on page 100)



## On the Citizens Band

with DICK STRIPPEL, 2W1452, CB Editor

NOT TOO LONG AGO we attended a CB meeting at which the subject of the FCC came up (and when doesn't it?). This time, the complaint was that the FCC never does anything to get rid of the jokers who are ruining CB for serious users.

Actually, this is far from the truth. Almost every week one or more (mostly more) "show cause" notices are issued. And such a notice is not a simple "pink ticket." A "show cause" notice requires the recipient to inform the FCC if there is any valid reason why his station license should not be revoked. Such notices are sent to licensees who have disregarded "pink tickets" in the past.

We at POPULAR ELECTRONICS receive regular bulletins listing all "show cause" notices. Here are some examples of pertinent cases compiled over the past few months:

• The Commission required a Fresno, Calif., CB'er to "show cause," charging him with transmitting "messages not

necessary to the exchange of substantive communications related to the business or personal affairs of the persons concerned," using his station "for the purpose of uttering obscene, indecent or profane language" and transmitting messages "not directed to a specific person or station within the ground-wave range of the station being operated." This really covered a lot of ground.

- "Show cause" notices went to CB'ers in Washington, D. C., Bell Gardens, Calif., Falls Church, Va., and to dozens of others because they did not pause at five-minute intervals for two-minute periods of non-transmission.
- Several licensees, including a 13W in Portland, Ore., received "show cause" notices for not maintaining the carrier frequencies of their stations within the required tolerance. The Portland CB'er had received no less than nine "pink tickets" during the previous eight months, none of which were answered.

The most frequent violation seems to

## **CQ DX 11**



"Okay, fine," said the CB fan.
"Thanks a lot for the call, ol' man.
Real good signal; S-9 plus;
And by the way, the handle's Gus.

"The QTH is Maplewood,
And the elevation's pretty good.
The height's just right for long-range calls,
And our logbook shows some DX hauls.

"The entire station here's home-brew, With VOX, and key, and a phone patch, too! Certainly think this band is swell, And by the way, please QSL.

"Well, guess I'll turn it back to you. Please tie the ribbons on this chew. It's 1800 GMT, And I have a sked with a VE 3 . . . ."

So the QSO finished here. Gus comes out some time next year. No more will ol' Gus chew the fat— The FCC has seen to that.

Poems are made by fools like me, But only YOU can save CB.

April, 1962

be using a station for trivial gossip, or "ham-type" operations. This is closely followed by violations of the "five-minute rule." We're happy to note that CB'ers at least appear to be careful in their choice of words—very few notices were given for using profane language on the air.

"Hot-Shot" Walkie Talkie. Harry Bangle, 5Q2880, Unit 1, of Lincolnton, N. C., is all set if he ever needs a high-power portable rig. He owns a Cadre transceiver running a CB "gallon" (transistor-



ized) and uses it with a small "hot-shot" six-volt dry battery. His "receive" current is slight, and on "transmit" he can work over a ten-mile range. By the way, Harry is Secretary-Treasurer of the Lincolnton CB Club.

Tech Topics. Looking for high-quality coils for field strength meters or "roll-your-own" receivers and converters? Lafayette Radio, 111 Jericho Turnpike, Syosset, L. I., N. Y., is selling replacement parts for its famous series of transceivers; write them for their complete catalog if you don't already have it. Incidentally, replacement TV i.f. coils in the 25 - 29 mc. range might work in your rig if exact replacements aren't available; your local distributor will be able to help you choose the ones you want.

Need a simple signal source for setting your receiver on channel after an "expert" has played with all those alignment slugs? Here's one of the quickest you can make. Obtain a door buzzer from your hardware store and examine its construction. You'll note that it has a

pair of switch contacts, one of which is attached to a movable armature. Solder a 0.25- $\mu$ f., 600-volt capacitor across the contacts, making sure not to restrict the movement of the armature. The modified buzzer should then be wired to a battery. Now, using very short leads. connect a transmitting crystal for the channel you want between a point on the operating buzzer and the set's antenna Connect the crystal onto the buzzer at different spots (the frame may work) until you hear a loud tone from the speaker. You should pick up a tone even if your set is badly out of alignment. Then tune your receiver until the tone drops in volume, and your set will be exactly on the crystal frequency. This is an old Army trick which works well with both overtone and fundamental crystals.

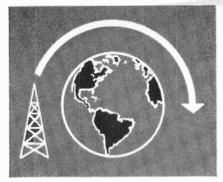
While on the subject of CB set alignment, we've found that with most units we have examined, a quarter of a turn on any of the front-end coil slugs can mean the difference between a "hot" set and one which won't pick up the guy next door. We don't recommend playing with adjustments, though, unless you have the necessary training and test equipment; even then, make all adjustments SLOWLY and CAREFULLY!

Operating Hints. If you really want to run your station like the "pros," and get the message through in the shortest possible time, warm up your short-wave receiver and listen in on the long-range Air Force frequencies. Try either 6738 kc. or 11.228 kc.

While there's a lot of drama on these channels, the technique of the operators is polished and unhurried, even in emergencies. Now and then these frequencies will sound like Channel 11 on a summer Sunday, and the tricks used to clear up the mess can easily be applied to CB. Give 'em a listen.

Club Notes. The Nassau County (Long Island, N. Y.) CB Club will hold its second Annual Jamboree on April 8 at the Bethpage Bowling Alley, on Hempstead Turnpike in Bethpage. If it's anything like last year's, when more than 300 persons attended, it should be a gala affair. Additional activities are planned for this year's event, and at press time, 15 distributors had agreed to show their

(Continued on page 99)



# Monthly Short-Wave Report

By HANK BENNETT, W2PNA/WPE2FT Short-Wave Editor

## STATIONS BEHIND THE IRON CURTAIN

N PRACTICALLY every mail, your Short-Wave Editor receives a number of reception reports on the larger Iron Curtain stations, namely, those in Moscow, Budapest, Bucharest, Sofia, Peking, and (if you wish to include Cuba as an Iron Curtain satellite) Havana. It seems as though everyone has been hearing these stations, and no wonder, for they are broadcasting with tremendous power and on many different frequencies. It's nearly impossible NOT to hear them.

Many of our readers have asked why we don't publish more reports on the stations behind the Iron Curtain. There

are two good reasons:

(1) A great many reporters send in material on these stations. We might be able to devote, say, four lines to program content in a particular item, but we would have to use ten lines or more to list the contributors, thereby cutting down on the overall amount of space

available for the listing of other items. After all, it is the prime purpose of this column to give you news items rather than the names of reporters.

(2) Because the Iron Curtain stations are apt to change their schedules and/or frequencies at all-too-frequent intervals, we do not often have a chance to print the material before it goes out of date, due to the time which necessarily elapses between our receipt of the reports and their actual publication in this column.

We don't want to discourage you from sending in reception reports on these stations—quite the contrary. But we would like to suggest that you try to log more of the harder-to-hear stations; don't worry about the easy ones. Go after schedule or frequency changes, and search for new stations or for stations that have returned to the air after being off for some period of time. Those are the reports that are most likely to be

Steve Newman, WPE3CUS, of Kingston, Pa., operates a Hallicrafters S-40 receiver, with a Hammarlund "S"-meter on top of it. A Heath AA-191 amplifier and 3A FM tuner, and a 75'-long antenna round out the station. To date, Steve has 34 countries logged, and 22 verifications.





used; those are the ones that are really news!

WRH—1962 Edition. The 1962 edition of the *World Radio TV Handbook* is now available. As in years past, this valuable book is a must for everyone's listening post. For one thing, it lists the shortwave stations all over the world, by country, as well as many of the medium-

The listening post of Derrick Marston, WPE1DDY, Stamford, Conn. Derrick's receiver is a Heath AR-3, his antenna a 175' long-wire. Located above the AR-3 is a Heath QF-1 Q-multiplier and a preamplifier; a homemade "S"-meter is still in the construction stage. Derrick has accumulated 40 veries from 12 countries.

wave stations. Frequencies, call-signs (where used), power, addresses, interval signals, and names of leading station personalities are also listed. In addition, many other worthwhile features are included, such as DX programs, abbreviations, world time, call-sign allocations, television listings, and world charts. The 1962 edition can be obtained from Gilfer Associates, Box 239, Park Ridge, N. J., for \$3.00.

The booklet "How to Listen" has been enlarged and retitled "New Guide for Shortwave Listening." This, too, is available from Gilfer Associates, at the above address, for \$1.50.

(Continued on page 109)

## SHORT-WAVE MONITOR CERTIFICATE APPLICATION

To become a Short-Wave Monitor registered with POPULAR ELECTRONICS, just follow these simple directions:

1 Fill out the form below. (You must be a short-wave listener presently active in the hobby to be eligible for a Short-Wave Certificate.)

2 Send us 10 cents in coin to cover the cost of the certificate as well as the handling and registration

costs. If you live outside the United States and cannot obtain U.S. coins, send either 15 cents in Canadian currency or two International Reply Coupons (IRC's).

3 Insert the application form, coins (or IRC's) and a stamped, self-addressed envelope in another envelope and mail it to:

Monitor Registration, POPULAR ELECTRONICS One Park Avenue, New York 16, N. Y.

(Please Print) Name				Ham Call-Area Prefix	
Address		City Zone		e State	
Receivers	Make		Model	• • • • • • • • • • • • •	
	Make		Model		
Principal SW Bands Monitared			Number of QSL Cards Received		
Type of Antenna Used					
Signature		l	Date		

TRADE THE POSTAGE-PAID REPLY CARD BELOW FOR THESE TWO

BOOKS

## Get Your FREE COPY of this 64 Page Catalog

.. telling you all about the amazing opportunities in the exploding field of electronics. Learn about the profit opportunities in the field of Radio-TV Electronics and APPLIANCE SERVICING. Get the facts about Central Technical Institute's NEW, down-toearth PRACTICAL ELECTRONICS Home Study Course ... brand new INSTANT KITS that can be usec in starting your own business or that can be sold at a profit to friends, neighbors and customers!

## Get Your FREE COPY of this 31 Page FCC Prep Book

telling you all you need to know to pass the 3rd class FCC Radiotelephone examination. FCC 3rd class license qualifies you to operate radiotelephone transmitting stations used by airlines, police, railroads, emergency services, etc.

City\_

CENTRAL TECHNICAL INSTITUTE I am interested in your PRACTICAL ELECTRONICS home-Zone\_State County\_ Check here if you want informat on about Central's full-time resident program in Kansas City, Missouri.

How To Turn Your Spare Time Into Cash!

PRACTICAL ELECTRONICS

PROFITS FROM FIECTRONICS

### **EARN EXTRA MONEY SOON** IN YOUR SPARE TIME! Train at home for a Career in Radio-TV Electronics and Profitable APPLIANCE SERVICING

### NO EXPERIENCE NEEDED!

Enroll n Central Technical Institute's New Home Study Course—PRACTICALELECTRONICS. Central will show you how to make money soon—servicing AM-FM radios, TV sets, small appliances... building and installing electronic equipment in homes, factories and business offices. The future so bright for trained technicians and servicemen. Get started today toward a prospessous business of your own or a better job... with Central's PRACTIC's LELECTRONICS Home Study Course. Join the thousands of Central students and graduases who are making extra money in their spare time—have their own business—or a good job with a future. Enroll n Central Technical Institute's New -or a good job with a future.

-	المحسم حثالا	AA:	This	Postage	Evan	Cand	Today
U	.IID ana	Mall	Inis	<b>Postage</b>	:-rree	Cara	loaay

study course. Please send copie	es of your 64-page catalog and
FCC PREP BOOK, and full en	rol ment information.
Name	Age
Address	

CENTRAL TECHNICAL INSTITUTE

Over 50,000 Successful Graduates since 1931! Accredited Member National Home Study Council





Help you to START MAKING MONEY...SOON!

**CHOOSE THE INSTANT KITS** THAT APPEAL TO YOU!

- Transistorized Electronic and Appliance Tester
- **CB** Converter
- RF Signal Generator

Oscilloscope

- 4 Transistor Portable Radio
- Code Oscillator
- Photoelectric Switch

They're MODERN - PRACTICAL - COMPLETE - MEET COMMERCIAL STANDARDS

Study Practical Electronics with Central Technical Institute — Select the equipment you wish to build — start making money servicing and repairing radio-TV sets and appliances

NO EXPERIENCE NEEDED! You don't need a high school diploma or previous knowledge of electronics to get started, with Central's PRACTICAL ELECTRONICS COURSE. Quick, lowcost home training for young and old. New, illustrated lessons make learning easy. You learn by doing—building modern, complete, useful equipment furnished by Central. You earn extra money in your spare time doing work that is profitable and enjoyable. Keep your present job-set your own pace-add to your income find out how much fun electronics can be!

**OVER 50,000 SUCCESSFUL GRADUATES** 

"I wouldn't be in my present position if it weren't for my Central Technical Institute training. Naturally, I recommend the school very highly. Damon Alarm has ten employees, and four service vehicles." CLARENCE S. DAMCN, President, DAMON ALARM.







RESIDENT TRAINING-Central also rull-time ECPD-Accredited Technical Institute pro-gram at its resident school in Kansas City, Mo., for qualified high school graduates. Details in FREE

Permit No. 3021 Kansas City, Mo.

BUSINESS REPLY MAIL

### NO POSTAGE STAMP NECESSARY

IF MAILED IN THE UNITED STATES

POSTAGE WILL BE PAID BY-

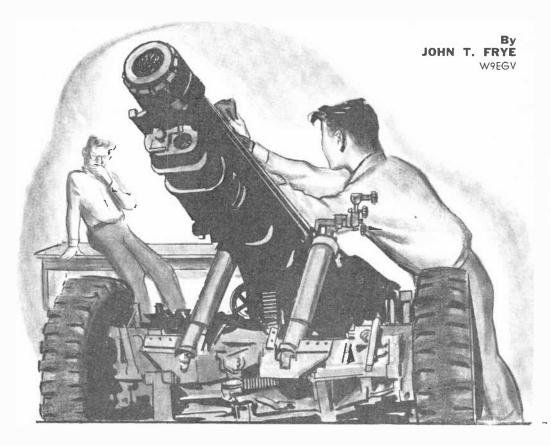
#### CENTRAL TECHNICAL INSTITUTE

1644 Wyandotte Street Kansas City 8, Missouri

ACT NOW! RECEIVE 2 FREE BOOKS!

## ROTC RIOT

## a Carl and Jerry Adventure



CARL AND JERRY were alone in the big armory building on the campus of Parvoo University. Under the Morrill Act, all physically-fit male undergraduate students attending the land-grant institution were required to enroll in some form of military training during their freshman and sophomore years. Both boys belonged to the Army's Reserve Officer Training Corps, familiarly known on the campus as "rot-see," and that is why they were in the armory. Strictly speaking, that is why Jerry was in the armory. At the suggestion of his lieutenant, he was working off three demerits by polishing the howitzer. Carl was keeping his buddy company and providing some dubious moral support.

"You missed a spot there by the

breech," he pointed out critically from where he lolled lazily on a bench. "How did you goof up this time and give old Zimmie a chance to gig you?"

"My shoulder brass was a little tarnished—or so dear Lieutenant Zimmerman complained," Jerry answered. "I don't see how it could be with all the rubbing I've done, but I'll have to admit my brass doesn't shine the way yours does. Yet I never see you making with the Brasso and Blitz-cloth. How come?"

"Oh, didn't I tell you?" Carl asked, affectedly smothering a yawn. "I take my hat and shoulder brass to chem lab with me and dunk them in a weak solution of sulfuric acid. Works fine. Polishing is for peasants."

"Now you tell me! With friends like





THE MOST ADVANCED STEREO TUNER KIT AVAILABLE

Here's the kit tuner you've asked for, the Heathkit AJ-41! AM, FM or Stereo FM Multiplex. Self-contained with Multiplex Adaptor built-in! New FM squelch circuit hushes between-station noise. Stereo Indictor light shows when FM station is broadcasting stereo. Separate tuning meters for AM & FM. Broad-band circuitry. Cathode follower outputs. Preassembled tuner, prealigned coils, circuit boards.

Kit AJ-41, no money down, \$11 mo... \$119.95 Assembled AJW-41, \$18 mo...... \$189.95

Heathkit - always first with the finest, guarantees success with any of these new kits



New 9-transistor CITIZEN'S BAND WALKIE - TALKIE Superheterodyne re-

ceiver—cryslal-controlled transmitter; bullt-in squelch and noise-limiter; portable-battery powered; 1-3 mile operating range; easy circuit board assembly. 2 lbs Kit GW-21....\$44.94 each, \$84.95 a pair



New miniature HI-FI SPEAKER SYSTEM —AS-81' Series—65-14,500 cps response from 6" woofer and 3" tweeter in factory assembled cabinet just 10½" W x 6½" H x 6½" D. Available walt. mahog. or unfin. from \$17.50



The World at your Fingerlips—only \$24.95—Covers 140 kc to 18 mc In 4 bands to receive aircraft, broadcast, amateur, police, and foreign stations. Regen, circuit: transformer isolated

Kit GR-81, no money down, \$5 mg. \$24.95



Step saving WIRELESS INTERCOM—No more connectinn wires between stations just plug in nearest outlet: works with units on same power fine. All transistor circuit, built-in AC power supply. "All-master" system, any station may originate a call. Standby squetch circuit. Overload diode. Indicator lights Beige color.

Kit GD-51-2 (pair) no money down, \$5 mo. \$45.5



Powerful SSB mobile AMATEUR TRANSMITTER and RECEIVER—Complete SSB facilities 19 owalts. 80 through 10. Loaded with extras for top performance—easy assembly—convenient operation; Kir HX-20 ... \$194.50 GH-12 Mike Illustrated ....\$6.95



ELECTRONIC TACHOMETER for inboards, outboards or cars—Transistor circuit; dual range, 0-4000 & 0-8000 rpm, switch-selected; usable with coil-distributor or magneto systems; price to be announced. better performance, more satisfaction with

# KITT



TWO NEW HEATHKIT
TUBE TESTERS AND MODERN
TUBE DATA SUBSCRIPTION SERVICE



TUBE CHECKER IT-21: Successor to famous Heathkit TC-3. Tests all tube types including new compactron, nuvistor, novar and 10-pin types! Built-in roll chart. Individual tube element switches. Tests for quality, shorts, leakage, open elements and continuity. \$44.95

MUTUAL CONDUCTANCE TUBE TESTER TT-1A: Deluxe tube testing facilities! Includes adapter in lid for testing new compactron, nuvistor, novar and 10-pin tube types. Indicates Gm to 24,000 microhoms. Constant current heater supplies. Ultra-sensitive grid current test. Direct reading ohmmeter leakage test. Built-in calibration circuit & roll chart. Professional quality throughout.

149.95

ADAPTER KIT TTA-1-1: Converts earlier model TT-1 to TT-1A. Consists of new cabinet lid, sockets and selector switches and necessary tube test data. \$14.95



NEW TUBE SUBSCRIPTION DATA SERVICE: Upto-date supplements on all new tube types will be automatically mailed quarterly to all subscribers. New roll chart mailed annually. A valuable service to past and present Heathkit tube checker owners! State your tube checker model upon ordering.

TC-3 series \$1.50 per year, TT-1 series \$2.50 per year.

# WORLD'S E KIT CA\* Use lor Heathwire attains a lord Heathwire attai

WORLD'S BIGGEST

KIT CATALOG—FREE

Use the coupon opposite to send for your free copy of the new 1962 Heathkir catalog. It's the world's biggest catalog, devoted to electronic kits. 100 pages, over 250 different kits, with complete descriptions, schamatics, big photographs, and full specifications. Send for yours now!

HEATHKIT

HEATH	COM	PANY
Benton Hai	rbor 10.	Michigan

Yes send me my free 1962 Heathlyt catalog

Tes, send me my free 1902 Heathkit Catalog

NAME.....

CITY\_\_\_\_\_STATE\_\_\_\_

Order direct by mail or see your Heathkit dealer.

Ordering Instructions: Fill out the order blass, Include charges for parcel post according to weights shown. Express orders shaped delivery charges collect. All prices F. O. 8. Benton Harbor, Mich. a 20% deposit is required on all C.O.D. orders. Prices subject to shange without notice, Oealer and export prices slightly higher.

ITEM	MODEL NO.	PRICE	

## RADIO PARTS STORES & HI-FI SALONS!

Hundreds of dealers across the nation profit by selling POPULAR ELECTRONICS each month to their customers. Are you one of them? POPULAR ELECTRONICS helps build store traffic . . . keeps customers coming back month after month for the merchandise you sell—and, best of all, you earn a neat profit on each copy sold—NO RISK INVOLVED.

So get all the details on selling POPULAR ELECTRONICS, the world's largest selling electronics hobbyist magazine. Or, order your copies now. Just use the handy coupon below.

Direct Sales Department Popular Electronics One Park Avenue, New York 16, New York	į
Send me	
Send me details on selling POPULAR ELECTRONICS in my store.	į
STORE NAME	į
CITYSTATESIGNATURE	ŀ
PE-462	_ [



оню

## Carl and Jerry

(Continued from page 87)

you, who needs enemies? But Lt. Zimmerman is a real clown, and I'll bet his grandpappy was in the Prussian Army. He really loves to ride me. 'Mr. Bishop,' he says in that nasty-nice voice of his, 'since you can't seem to clean little things, suppose we see what you can do with something bigger. I expect that howitzer to sparkle!' Have you heard his latest?"

"Nope."

"As you know, he's drilling us for Corps Day. He's taped a whole drill he intends to feed into the armory p.a. system so he 'may better observe the reaction time of the troops to spoken orders.' Get a load of this," Jerry said, as he walked to a table at the end of the armory and switched on a tape recorder. In a few seconds the voice of Lt. Zimmerman could be heard barking out occasional commands against the steady beat of a metronome. Music was playing very faintly in the background.

"I notice the local broadcast station is getting into that playback amplifier a bit," Jerry observed. "Zimmie was over here this afternoon checking to make sure the commands were given at the right time so that the squad wouldn't run into the armory walls when they started at the right spot and were pointed in the right direction. You'd think he was bucking for general instead of being just a Parvoo senior in rot-see. If I dared, I'd like to put a few commands of my own on that tape just to foul him up—"

Jerry's voice trailed off and his eyes took on the glassy look they always wore when he was in the throes of electronic inspiration. "Say, Carl," he said eagerly, "do you still have that little battery-operated two-meter transmitter in your locker?"

"Sure. I was checking it out last night, and it works fine; but why?"

"Be a good Joe and go get it while I keep burnishing the loudenboomer. I want to try something."

Carl went with alacrity, for he knew that when Jerry got that look interesting things usually happened. It was only three blocks from the armory to the resi-

Always say you sow it in-POPULAR ELECTRONICS

dence hall; so he was soon back carrying a compact little u.h.f. transmitter no

larger than a cigar box.

Jerry started the recorder again and placed the transmitter on the wooden table beside it. He flipped on the transmitter, and anything he said into the transmitter microphone blotted out and rode over the top of anything playing from the tape.

"Fine, fine!" he exulted. "Now let the tape play all the way through and write down the exact time that elapses from the start to the end of each order and the nature of the order. I'll finish polishing; and then back to our room! We have work to do tonight."

AFTER they had supper, Carl and Jerry locked the door of their room in H-3

and started on their project.

"What I have in mind," Jerry explained, "is to put some commands of my own on the tape of this miniature, battery-operated tape recorder and feed the output into the two-meter transmitter. As you saw this afternoon, any time that transmitter is turned on in the vicinity of the tape recorder in the armory, the very strong r.f. field overloads the first amplifier tube in the recorder and forces it to make like a detector. Under those conditions, any modulation on the transmitter carrier feeds right through the amplifier in the recorder."

"Why does r.f. do that?"

"A strong r.f. signal that reaches the grid of this amplifier tube swings that grid positive on positive half-cycles of the r.f. During these swings, the grid attracts electrons from the cathode which must flow to ground through the grid resistor, often several megohms in value. Trapped electrons piling up on the grid will bias the tube negatively to the knee of its characteristic curve, and it becomes a grid-leak detector instead of an audio amplifier.

"That's why ham rigs are often heard on tape recorders, hi-fi amplifiers, p.a. systems, electric organs, broadcast radios, and TV sets, even though the ham transmitters are functioning perfectly and legally. Police and taxicab radios do the same thing. For this to happen, the r.f. field must be intense, which means that it only occurs near the transmitter. The condition is often aggravated when

# LATEST SAMS BOOKS FOR EVERYONE IN ELECTRONICS

#### USE THIS HANDY ORDER FORM

		FM Multiplexing for Stereo. Complete coverage of this brand-new broadcasting development. Describes receiver and adapter designs, how to con- vert existing sets, new servicing and alignment
		methods. 8 fact-packed chapters tell you all about Multiplexing. Order FMS-1, only\$2.50
-		ABC's of Missile Guidance. Fascinating, easily understandable book on the principles used to guide today's missiles and satellites. Covers development, propulsion techniques, guidance fundamentals and
		systems, etc. Order GMS-1, only\$1.95 Aviation Electronics Handbook. Covers the use and
	ш	operation of all types of aviation electronics equip- ment; Comm/Nav systems; frequency spectrum;
***************************************		communications systems; VHF omnirange; instrument landing systems; automatic direction finders; airborne radar; installations. Covers all phases of the subject. Order AEH-I, only
NATIONAL CO.		Electronics Experiments & Projects. Unique, simple, original experiments not only teach the principles of electronics, but help you understand the purpose
100 March		of basic components by actually constructing some of them. Fascinating, practical projects easily assembled from inexpensive parts, are included. Order ESE-1, only\$2.50
STREET, STREET, STREET		Tube Substitution Guide, Vol. 4. Lists more than 6600 direct substitutions, including substitutes for over 250 subminiature types. 3050 substitutes for 1758 receiving tube types; hundreds of industrial and European substitutions for American types; American substitutes for European types: 1916 direct substitutes.
Ĭ		tions for picture-tube types. Order TUB-4, only. \$1.50 Transistor Radio Servicing Made Easy. Gives practical
A SAMPAGE OF		circuit explanations and time-saving servicing pro- cedures; invaluable chapter on parts procurement and substitution—absolutely practical, proved
I		techniques—all-new data! Order TRE-1, only \$1.95 Basic Electronics Series: Transistor Circuits. Dynamic
		new approach to the explanation of transistor circuit action, through the use of unique 4-color diagrams which help you visualize exactly what takes
		place every moment of circuit operation. Order BET-1, only \$2.95
St Street, St.		1962 Test Equipment Annual. Best guide ever published on the practical application of test equipment. Fact-packed section on actual instrument usage;
(Sec. 10)		unique business advice section; test equipment buyer's guide; special 16-page section on using signal generators. Invaluable! Order TEA-2, only\$1.50



FREE! Ask for Free Sams Index to PHOTOFACT
—the world's finest circuit data on more than
44,000 TV, radio, hi-fi, recorder models and
related equipment. Send coupon below!

### HOWARD W. SAMS & CO., INC.

Order from any Electronic mail to Howard W. Sams 1720 E. 38th St., Indianape	s & Co	Inc., Dept.	D-92
Send books checked above.	. \$	e	nclosed
☐ Send Free Sams Index	☐ Send	FREE Book	List
2.7			

Address

y—\_\_\_\_\_Zone\_\_\_State\_\_

IN CANADA: A. C. Simmonds & Sons, Ltd., Toronto 7
(outside U. S. A. priced slightly higher)



All tubes not necessarily new, but may be electronically perfect factory 2nds or used. Each clearly marked. ELECTRONIC MARKET will replace FREE any tube that becomes defective in use within will replace FREE any twoe that decomes delective in use with I year from date of purchase. All tubes individually boxed and marked. Partial Listing Only — Thousands Wore Tubes in Stock! 6CHB 6CL6 6CM6 6CM7 GAXSGT 5AV8 5AZ4 5CG8 5R4 5T8 128Q6 128R7 12CA5 6517 688 686 686 686 6806 686 65Q7 65R7 674 678 1204 12FB 6CM7 6CQ8 6CR6 6CS7 6115 1U5 1V2 1X2 2AF4 6V6GT 6W6GT 6X4 SVAR 6CU5 6CU6 6D6 1216 SVECT 1207 1285 12847 CRHS 6X5GT CDE

5X6 5Y3 6AB4 6AH4GT 2AF4 2BN4 2CY5 3AL5 3BC5 3BN6 3BZ6 3BZ6 6816 68K5 6X5GT 6X8 6Y6G 12A8 12517 125K7 6DG6GT 68K7 68L7GT 12AB5 CRME SF6 12507 6H6 615 617 68Q6GT 12V6GT 12W6GT CAMB 6AQ6 6AQ7 6AR5 12816 126116 C888 1714 6858 68756 6876 EKEGT 354 344 4BQ7A 4BS8 19AHACT 6Q7 6SBGT 6SA7 6SD7GT 198666 EASS 12AX4GT SATS SAUSGT SAUSGT 12AZ7 12B4 12BA7 6827 6C4 6CA8 1918 257661 4877 4BZ7 4CB6 5AMB 5AMB SAUS SAVS SAVS SAXAGT 12806 6086

6517 DROER SHIPPED SAME DAY RECEIVED.

SHIPPING INSTRUCTIONS: ELECTRONIC MARKET PAYS YOUR POSTAGE on orders of \$10 or more in U.S.A. and Teriliones. Send approx postage on Canadian and foreign orders. Amy order less than \$10 requires 25c handling charge. Send 25% on C.0.0.5%. ANY RECEIVER TUBE NOT LISTED ALSO AVAILABLE

When purchasing lots of 50 or more same type tube Applies to tubes below only

6SN7	11.4	12AX7	12CNS	616	5005
6AX4	185	6AQ5	12846	6N7	6AW8
SAU4	654	6CG7	125M7	6K7	6AM8
SEBB	12807	6068	12817	6AC7	6AF4
6AU8	12AT7	GAK 5	6U8	6W4	6AG5

SILICON RECTIFIERS 500 MA - 'TOP HAT' \$49 **ALL PURPOSE** 

per 100

**EACH** 

COMPLETE LINE OF INDUSTRIAL TUBES

**Epoxy** construction

ONE OF THE LARGEST INVENTORIES IN THE COUNTRY

ELECTRONIC MARKET

3750 E. 10th CT., HIALEAH, FLORIDA Phone: Oxford 11-5331

the transmitter frequency is high and wavelength is short, because then it is more likely that standing waves will appear on the amplifier wiring and put a maximum signal on the grid of a highgain amplifier tube."

"Aw, sure! I remember now. ARRL Handbook explains how the condition can usually be corrected by installing a simple resistance/capacitance filter in the grid circuit and lowering the value of the grid resistor. We did that to this little recorder. But are you going to let the transmitter run all the time the tapes are playing? The r.f. will blank out the other tape.'

"I know, and I don't want to do that. I want to use some of Zimmie's orders and some of my own. We'll rectify part of the audio output from my tape recorder with a silicon diode and use the developed d.c. to operate a little relay that turns on the plate supply to the transmitter. We'll put enough capacitance across the relay coil so that the stored current will hold the relay closed between words. That way the transmitter will turn on every time one of my orders starts and will cut off a second or so after the order is given."

Actually marrying the tape recorder to the transmitter was an easy job for Carl and Jerry, and it was still early in



the evening when they slipped into the still-empty armory carrying a small box that housed both the transmitter and miniature recorder. This box was concealed in the space behind a desk drawer. and a tiny Micro-switch was mounted so that when this drawer was shoved in the last sixteenth of an inch the tape recorder and transmitter heaters were turned on.

They turned on both recorders and were delighted to discover the timing on the tape Jerry had made was perfect.

Always say you saw it in-POPULAR ELECTRONICS

The few orders he gave substituted perfectly for those of the lieutenant that were covered up. When the volume control of the battery-operated recorder was carefully adjusted, it was very difficult to tell who was giving the command. Jerry was an excellent mimic.

Satisfied, they carefully rewound both tapes, pulled out the desk drawer a fraction of an inch, and went back to H-3 and to bed. It would be nice to report that their consciences kept them awake. but they slept like cherubim.

RILL for the boys did not come until late in the afternoon of the next day. Anticipating the discomfit of their thoroughly disliked upper classman, they looked forward eagerly to the event, and finally it arrived. Carl managed to stand close to the desk until the lieutenant

switched on the tape recorder. At the precise moment the officer pushed the "Play" button, Carl nudged the drawer shut with his knee and went to join Jerry in the drill squad. He had been so intent on performing this critically-timed operation that he did not notice a man, smartly dressed in a regular Army uniform, who had entered the hall and was now standing quietly by the door.

"You didn't start the thing—I hope!" Jerry whispered fervently out of the corner of his mouth. "See that silver star on the uniform of the stranger? He's a Brigadier General. Must be doing a little inspection between planes. You didn't

start it, did you?"

"It's off and running," Carl whispered back. "Stand by for court-martial!"

At this moment Lt. Zimmerman noticed the distinguished visitor; and, after





# POPULAR ELECTRONICS

**Every Month** 

ADDRESS
CITY ZONE STATE
☐ 3 years for \$10
Check one: 2 years for \$7
1 year for \$4
in the U. S., and possessions.
☐ Payment Enclosed ☐ Bill Me
Foreign rates: Canada and Pan American Union countries, add .50 per year; all other foreign countries, add \$1 per year.

Mail to:

## POPULAR ELECTRONICS

Dept. PE-462H, 434 S. Wabash Ave.

CHICAGO 5, ILL.


a shocked double-take, he threw him a snappy salute. The general returned the salute and waved for him to carry on.

The tape had already started delivering a little sermon from Lt. Zimmerman on military obedience: "A good soldier obeys every order of his commanding officer instantly, resolutely, and unquestioningly, no matter how foolish the command may seem at the moment. That is the basis of our drill today. Until the tape recorder says otherwise, it is your commanding officer. No matter how much any other person—including the sergeant or myself—may try to dissuade you, you shall carry out your orders unflinchingly. Fall in!"

As the squad started to go through the maneuvers dictated by the tape. Lt. Zimmerman sauntered over and shook hands with the general, who was still standing near the door, close to a wall. Carl and Jerry were sweating copiously, and not from the April warmth, as they marched the length of the armory, made a left turn, marched across the end, made another left turn, and started back. Both boys were trying desperately to recall the orders Jerry had put on their tape and to picture the probable result when these orders started coming through the speakers. They were not left in doubt for long.

The squad marched smartly past the two officers. Then the first of the spurious orders barked from the speakers. The squad turned to the left. In a few seconds a command in Lt. Zimmerman's voice turned the men left again. Then, when they were squarely opposite the two officers, another of the false commands turned them left once more and they started marching straight at the general and the lieutenant.

The face of the lieutenant, as he watched his men march toward him, wore a look of mingled puzzlement and



Always say you saw it in-POPULAR ELECTRONICS

anger; but as they came relentlessly closer, the look changed to something similar to horror.

"Stop! Company halt! Aw, cut it out, fellows!" his voice trailed off in a most unmilitary wail; but not a man even hesitated. They marched straight against the two officers, forcing them backward, and pinned them against the wall while the soldierly legs still pumped up and down in a rhythmic one-two one-two.

Mercifully, the tape recorder finally gave an order to about-face, and the freed lieutenant ran over and stopped the tape recorder. Serious as the situation was, Carl and Jerry could hardly keep from grinning as they saw him lift it off the desk and run his hand all around it in a vain search for hidden wires.

"Lieutenant," the red-faced general said sternly, as he tried to restore a crease to his trouser legs that had been rumpled and soiled by the scraping shoes of the squad, "may I suggest that you dismiss the company? I think we should go into the office and have a little talk

about the danger of allowing your command to leave your control, even for a few minutes."

AS SOON AS the door closed behind the angry general and the sheepish-looking lieutenant, the rest of the boys filed out of the armory, still chattering excitedly about the strange happenings. Carl and Jerry stayed only long enough to retrieve the little box from its hiding place behind the drawer.

"Whew, that was close!" Jerry said as they started at a quick trot back to their own quarters. "I only wanted to march the squad into a wall and let Zimmie see how it feels to be made to look foolish in front of everybody. I actually felt sorry for him when the general was chewing him out, but maybe he'll be a little more tolerant from now on."

"Okay, but let's hurry," Carl said, looking back over his shoulder. "I'm not going to rest easy until we've dismantled this handy-dandy little electronic sergeant and erased the tape. That general had firing-squad eyes if I ever saw them!"

priced from \$109.50...

## HAND-HELD, MOBILE, BASE STATION



Compact, hand-held 100 milliwatt or 1 watt "Personal Messengers". 11 transistors, 4 diodes. Superheterodyne receiver and exclusive tuned RF amplifier gives twice the sensitivity and 40% more range than similar units with conventional circuitry—more output than similar units with same rated inputs! Rugged and reliable!

For mobile and base stations—performance proved Viking "Messenger" punches your signal across the miles! High efficiency design makes full use of maximum legal power. Excellent receiver sensitivity and selectivity. Automatic "squelch" control—5 channel coverage. Only 5%"x7"x11%", easy to install anywhere!

WRITE TODAY for information packed 4 Color Catalog



MANUFACTURERS OF THE WORLD'S MOST WIDELY USED PERSONAL COMMUNICATIONS TRANSMITTERS.

1	
-0/1	H

#### E.F. JOHNSON COMPANY

2409 10th Ave. S.W., Waseca, Minnesota

Please rush "Messenger" details to:

NAME\_\_\_\_ ADDRESS

RadioHistory.Com

ADDRESS

\_STATE

GIANT CB SALE!!!  Closing out our stock of CB kits, Originally advertised at \$39.95 up. Complete with power supply, tubes, crystal, cabinet, wire, instructions, etc. Less microphone. Note: transmitter must be tuned and tested by or under supervision of person holding a first or second-class FCC license, All sales final at this price. Thousands now in use, Rush your order in today while the supply lasts.  110 VOLT CB TRANSCEIVER KITS \$19.95  COUNTY OF TRANSCEIVER KITS \$22.95  COUNTY OF TRANSCEIVER KITS \$22.95
3-Element CB Beam Antenna Reg. \$19.95 (Mounts vertically or horizontally) Model BA-27.511.99
COMMAND CB GROUND PLANE ANTENNA Model CGP-1. Heavy duty—solid alum. rods. 11.99  Reg. \$16.98 (3 or more \$10.99 ea.)
tinuously loaded fiberglass whip + trunk lid mount.  Reg. \$11.98  COMMAND CORSAIR Model CCB-I, Bumper mount + heavy spring + 102" st. steel whip.  Reg. \$19.98  COMMAND CORSAIR 11 Model CBB-2. Double command corsair 11 Model CBB-2.
I DUINDER MOUNT + SDRING + 102" ST. STEEL WAIN. YM MM I
Reg. \$22.95 SALE  COMMAND STANDARD 11 Model CS-2. Heavy duty body mount + spring + 102" st. steel whip. SALE  GENERATOR NOISE SUPPRESSOR Model GNS \$1.00
14-PC. CB SILENCER KIT Model SN-2. Com- 53.99    14-PC. CB SILENCER KIT Model SN-2. Com- 53.99   15-PC. CB SILENCER KIT Model SN-2. Com- 53.99   16-PC. CB SILENCER KIT Model SN-2. Com- 53.99   17-PC. CB SILENCER KIT Model SN-2. Com- 53.99   17-PC. CB SILENCER KIT Model SN-2. Com- 53.99   17-PC. CB SILENCER KIT MODEL SN-2. SALE
Check Items wanted. Return ad or order wichack or money order (include postage, excess returned) 50 % Deposit on C.O.D.s. Large antennas shipped express collect.
GROVE ELECTRONIC SUPPLY COMPANY 4103 W. Belmont Ave., Chicago 41, III.  Rush items checked Send latest CB sale Catalog
Name (please print) Address

# YOU SAVE MONEY!

RUSH US YOUR LIST OF HI-FI COMPONENTS FOR A VERY SPECIAL GROUP QUOTATION

WRITE FOR FREE AUDIO DISCOUNT CATALOG A-15

New low prices on tape recorders, amplifiers, tuners, loudspeakers, cartridges, etc.

**KEY** 

ELECTRONICS COMPANY 120 LIBERTY STREET NEW YORK 6, N. Y.

### Printed-Circuit P.A.

(Continued from page 70)

Installation Tips. The appearance of the amplifier can be improved by placing suitable nameplates on the front and back panels. Since the on/off switch is already identified, placing *Phono* and *Mike* on the respective jacks and volume controls and *Tone* on the tone control will take care of labeling the front panel. *Plus* and *Minus* as well as *Speaker* labels may be fastened to the back of the amplifier to identify the respective terminals.

If the amplifier is to be installed permanently or semi-permanently in a car or truck, some additional fittings will have to be fastened to the amplifier case. Since the requirements will vary considerably with each individual installation, you're pretty much on your own. However, a few tips may be helpful.

For a semi-permanent installation, power can be secured from the cigarette lighter outlet, and the amplifier can be placed in the glove compartment. For a permanent installation, a set of angle brackets (available at most hardware stores) attached to the case will permit easy under-the-dash mounting.

If you want to use the amplifier inside or move it about a good bit, attach rubber feet to minimize chances of scratching table tops.



"Is this EICO? I think I've found an error . . ."

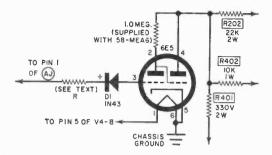
Always say you saw it in-POPULAR ELECTRONICS

## Cat's Eye for CB-1

You can improve the appearance of your Heathkit CB-1 transceiver through the addition of a 6E5 tuning indicator tube mounted on an Amphenol 58-MEA6 tuning eye assembly. The "magic-eye" tube's green glow will also be a more accurate tune-up indicator than the neon bulb in the CB-1. The Amphenol assembly and the 6E5 tube will cost about \$3.50.

Use a 58-MEA8 assembly and a 1629 magic-eye tube if your CB-1 is wired for 12-volt operation. The 1629 is identical to the 6E5 except that the former has a 12-volt filament and an octal base.

Mount the tuning eye assembly in a convenient spot on the CB-1 panel—the necessary hardware is supplied by the manufacturer. You'll have to make just four solder connections to the CB-1. Take B-plus voltage either from the power supply (as shown in the diagram) or from pin 2 of the send-receive switch. If the voltage is taken from the switch, the magic eye will glow only when you are transmitting.



You will probably find it necessary to experiment with the value of the resistor (R) which is inserted between diode D1 and the antenna jack, terminal 1; it might range anywhere from 2700 to 270,000 ohms. If the eye closes too much, increase the value of R; if it doesn't close enough, decrease the resistance. Strive for a  $\frac{1}{4}$ "-wide shadow when the CB-1 is tuned up and the antenna loaded. Modulation peaks should further decrease the shadow width.

-Richard Newton and Dick Barnett



# Your Copies of POPULAR ELECTRONICS



# KEEP THEM NEAT . . . CLEAN . . . READY FOR INSTANT REFERENCE!

Now you can keep a year's copies of POPULAR ELECTRONICS in a richlooking leatherette file that makes it easy to locate any issue for ready reference. Specially designed for POPULAR ELECTRONICS, this handy file-with its distinctive, washable Kivar cover and 16-carat gold leaf lettering—not only looks good but keeps every issue neat, clean and orderly. So don't risk tearing and soiling your copies of POPULAR ELECTRONICS—always a ready source of valuable information. Order several of these POPULAR ELECTRONICS volume files today. They are \$2.50 each, postpaid—3 for \$7.00, or 6 for \$13.00. Satisfaction guaranteed or your money back. Order direct from:

## JESSE JONES BOX CORP. Dept. PE

(Established 1843)

Box 5120 Philadelphia 41, Pa.

### Transformer Quiz Answers

(Questions on page 73)

- TRUE. Decreasing the number of turns used in the primary winding will increase the turns ratio of the windings. Hence, the voltage ratio will be increased.
- 2 FALSE. As the frequency of the supply voltage is increased, the inductive reactance of the transformer windings increases and less heat due to loss currents is produced by the same amount of input voltage.
- **3** TRUE. The impedance ratio of a transformer varies directly as the square of the turns ratio and is therefore 1:4, or 25 ohms in this instance.
- 4 FALSE. The transformer primary winding impedance decreases as the signal frequency is reduced. Since the primary winding is the plate load for the vacuum tube stage, the resulting lowered plate load impedance causes a reduced output.
- 5 TRUE. Both coils will act as the secondary winding and develop an output voltage which will be the sum of the voltages across each coil. However, the output voltage will be 180° out of phase with the input voltage.
- 6 TRUE. Eddy currents exist in the iron core due to the alternating magnetic field. Assembling a core made of thin sheets insulated from each other tends to keep these loss currents and the resulting heat to a minimum.
- **7** FALSE. The Faraday screen is used to prevent the transfer of electrical energy between the windings by capacitive coupling.
- 8 TRUE. A "universal" winding prevents the adjacent turns in a coil from running parallel to one another. The capacitance between turns is thereby kept to a minimum, and a more uniform coil Q for a wide band of frequencies is obtained.
- PTRUE. The area enclosed by the hysteresis loop is a measure of the electrical energy lost as heat when the atoms of the core material are rearranged because of the cyclical magnetization of the core. Hence, the narrower the sides or the smaller the area within the loop, the less the losses in a core material. Remember, losses can never be completely eliminated.

### On the Citizens Band

(Continued from page 82)

latest CB equipment. You can write or phone the Bethpage Bowling Alley for more information. By the way, this upand-coming organization meets at 8 p.m. on the first Sunday of each month at the bowling alley and welcomes visitors. The club also sponsors electronics classes consisting of lectures and films. . . . The Greater Dallas (Tex.) CB Club has formed a TVI committee to help in the investigation of complaints. They also boast an extensive monitoring service. . . . The Mid Hudson CB Club, (Robert Simmons, Secy., 85 Mansion St., Poughkeepsie, N. Y.) recently elected a new slate of officers. Installation was conducted during a dinner at Talbot's Hotel. . . . A newly-formed club is the Northwest Five-Watters (Ed Fiedler, Pres., 7 North Ridge, Mt. Prospect, Ill.) which is interested in boosting its membership. Several projects are being planned. . . . The Niagara Frontier CB Club recently saw a New York Telephone Co. film on

the American Telephone and Telegraph Company's proposed earth-satellite communications system. The club has also set up a "Sunshine Committee" to send cards to members who are ill. . . The Citizens Radio Service Club of Washington Court House, Ohio, (John Williams 19A5006, Pres.) has been working closely with local civil defense officials during emergency drills.

Keep the club news coming in. If your club puts out a newsletter, please place us on your mailing list. Address all material directly to Dick Strippel, CB Editor, POPULAR ELECTRONICS, One Park Ave., New York 16, N. Y.

We're still interested in enlarging our directory of CB clubs, which we hope to publish in this column shortly. Send us the name of your club, its address, and a list of the officers—on the back of a post card, please.

Flash! Hot off Channel 9! There's an outside chance that many CB'ers will be able to obtain call-sign auto license plates. One state, Wisconsin, already has approved several CB applications for the special plates.



## TRAIN WITH THE LEADER



## FOR YOUR FCC LICENSE

Prepare for your First Class FCC License through NRI's special and up-to-date FCC home-study course. Qualify for better paying jobs and growing opportunities open to you with your FCC "Ticket." Train with NRI-oldest and largest school of its kind.

National Radio Institute Washington 16, D.C.

BDD4

Send me information on NRI's special FCC License training. (No representative will call. PLEASE PRINT)

Name	 Age	
паше	 Age	

Address....

City\_\_\_\_Zone\_\_State\_\_\_\_

Accredited Member National Home Study Council

## **Transistor Topics**

(Continued from page 80)

Kit which should be of real interest to home builders and experimenters (see Fig. 5). Dubbed the "DX'er," it assembles into a three-transistor, two-band receiver tuning the standard AM broadcast band (550 - 1500 kc.) and the shortwave band from 7.5 to 17.5 mc.

Designed for use with an external antenna, the "DX'er" is equipped with an adjustable antenna trimmer for peak




Fig. 5. All-transistor Knight-Kit "DX'er" tunes both the broadcast band and from 7.5 to 17.5 mc.

performance. A regenerative r.f. amplifier/detector stage insures good sensitivity and also serves as a BFO for reception of code signals. The detected signal is transformer-coupled to a two-stage RC-coupled audio amplifier designed to drive standard magnetic head-phones; operating power is supplied by a built-in power pack made up of four penlight cells connected in series to supply six volts.

The set's construction is rather unique—a single "L"-shaped sheet serves both as the basic chassis and as the receiver's front panel. A separate "U"-shaped cover slips over this chassis when the wiring is completed, forming an attractive allmetal cabinet; wiring is point-to-point. Featuring a large, slide-rule dial, the "DX'er" is priced at \$19.95, plus postage; headphones are available as an accessory item.

Product News. The International Rectifier Corporation (233 Kansas St., El Segundo, Calif.) has released a series of experimenter's solar cells and photocells. Included are the B2M and B3M selenium photocells, the S1M silicon solar cell, and the CS120M6 cadmium sulphide photocell. The B2M is a bracket-mounted unit, while the other three devices are assembled in rugged plastic cases with reticular lens for optimum light absorption. Prices range from approximately \$1.50 to \$2.35.

This new series of units is "blister"-packaged on the front covers of 24-page "project" booklets (see Fig. 6) containing circuits for a variety of experiments. Available separately at 50 cents each, the booklets are free with the purchase of the photocells.

General Electric (W. Genesee St., Auburn, N. Y.) is marketing a subminiature silicon pnpn diode switch that can be triggered with light. Five types are in production, with voltage ratings from 50 to 400 volts. These units can handle average currents of 0.25 amp. and peak surge currents as high as 5 amperes. Experimenters will find them valuable for control circuit applications. Prices range from \$5.00 for the 50-volt units to \$25.00 for the 400-volt types.

Motorola, Inc. (4501 W. Augusta Blvd., Chicago 51, Ill.) has developed an electronic ignition system which eliminates the need for conventional breaker-points. Transistorized, the system uses a small



Fig. 6. International Rectifier's photocells and "project" booklets are supplied packaged together.

magnetic pickup device for timing. In operation, a small spoked or toothed wheel is rotated past a tiny magnet without touching it. Since there is no physical contact, there is no wear.

That does it for now. Hasta luego, muchachos...

-Lou

## ELECTRONICS DATEROOK-

**APRIL 11-13** 

Southwest IRE Conference and **Electronics Show** Rice Hotel, Houston, Texas.

**MAY 2-5** 

National Science Fair-International Fairgrounds, Seattle, Wash,

**MAY 8-10** 

**Electronics Components** Conference Marriott Twin Bridges Hotel, Washington, D. C.

MAY 14-16

National Aerospace Electronics Conference Dayton Biltmore Hotel and Memorial Hall, Dayton, Ohio

MAY 21-24

Electronic Parts Distributors Show & Conference Conrad Hilton Hotel, Chicago, III.

Southwest Air, Space & Electronic Exposition Market Hall, Dallas, Texas

**JUNE 1-3** 

Southwestern Division **ARRL Convention** Disneyland Hotel, Anaheim, Calif.

JUNE 12-14

**Armed Forces Communications** & Electronics Show Sheraton Park & Shoreham Hotels. Washington, D. C.

JUNE 24-28

Music Industry Trade Show New York Trade Show Building and Hotel New Yorker, New York, N. Y.

AUG. 21-24

**WESCOM** 

Ambassador Hotel & Memorial Sports Arena, Los Angeles, Calif.

AUG. 31-SEPT. 9

World's Fair of Music and Sound McCormick Place, Chicago, III.

**SEPT. 1-3** 

National ARRL Convention Memorial Coliseum. Portland, Oregon





ELECTRICAL SCHOOL on a quarter of a million dollars worth of equipment. Est. 1899-Non-Profit Institute. Courses: Electronics . Electricity . TV-Radio.

Use this coupon to get our free book "GUIDE TO" CAREERS" COYNE ELECTRICAL SCHOOL Educ Serv. Dept. 42-M

1501 W. Congress Parkway, Chicago 7, III.

NAME

ADDRESS

STATE
Unlike most other schools, we do not employ salesmen



# Free ALLIED A44-PAGE ELECTRONICS CATALOG

knight-kit

WORLD'S BIGGEST . MOST COMPLETE

best buys for 1962

# LECTRONICS for everyone

including the complete 1962

1962

EVERYTHING IN
ELECTRONICS
including exclusive
products & special
values available
only from

ALLIED

Send for it today!

SAVE MOST ON EVERYTHING IN ELECTRONICS

world's largest selection of famous-name brands

- New Stereo Hi-Fi Systems-Everything in Hi-Fi Components
- New Multiplex Stereo PM All-Transistor Stereo Hi-Fi
- Money-Saving Build-Your-Own KNIGHT-KITS® for Every Need
- Best Buys in Tape Recorders, Tape, and Supplies
- e Citizens Band 2-Way Radios Short-Wave Receivers
- Amateur Receivers, Transmitters, and Station Gear
- Latest Public Address Systems, Paging and Intercom Equipment
- •TV Tubes, Antennas, Accessories Batteries, Wire and Cable
- ●Test and Laboratory Instruments Tools, Hardware
- Huge Listings of Parts, Tubes, Transistors, Technical Books

NEW Multiplex Stereo FM All-Transistor Stereo Hi-Fi

exclusive money-saving KNIGHT\* products

SAVE MOST on famous KNIGHT Stereo Hi-Fi—comparable to the best in quality, styling and performance, yet priced far lower. Select super-value KNIGHT components or complete systems (including latest Multiplex Stereo and All-Transistor hi-fi) and save most. KNIGHT products are acclaimed by all those who recognize integrity in design and manufacture and who appreciate value.



NO MONEY DOWN on Allied's new Credit Fund Plan Now-enjoy 50% more buying power-up to 24 months to pay-see our 1962 Catalog for simple details.

SEND FOR 444-PAGE CATALOG TODAY!

Satisfaction Guaranteed or Your Money Back

ALLIED

Always say you saw it in-POPULAR ELECTRONICS



World's Largest Electronic Supply House

see more than 90 KNIGHT-KITS

14 AMATEUR & CITIZENS BAND KITS

KNIGHT-KITS are also available in Canada

21 HIGH-FIDELITY KITS 25 HOBBYIST KITS

31 INSTRUMENT KITS

Send for it today! 100 N. Western Ave., Chicago 80, III.

Send FREE 1962 ALLIED 444-page Catalog

Name\_

Address\_

City\_ State Zone\_

## THE GABBLE KILLER (Continued from page 45)

#### - HOW THE SYSTEM WORKS -

The tone generator connects to the mobile transceiver's mike input jack via plug P101, and the mike plugs into jack 1101. When switch \$101 is in the normal position (shown), the transceiver operates as usual. With \$101 depressed, however, power from battery B101 is applied to the tone generating circuit, the output of the circuit is fed (via coupling capacitor C107 and voltage-dropping resistors R106 and R107) to the input of the transceiver, and the transceiver's "push-to-talk" circuit is activated. The net result is that a 345-cycle tone is broadcast by the transceiver.

A modified Colpitts oscillator, the tone-generating circuit is designed around transistor (1011) hase bias for (1011) is taken from the junction of voltage-dividing resistors R104 and R103, and the oscillator's output is developed across emitter-load resistor R105. The feedback necessary to maintain oscillation is provided by a network consisting of resistor R102, the tuned circuit formed by C102-C105 and choke L101, and coupling capacitor C106. Capacitors C102 and C103, as well as C104 and C105, are in parallel because it is difficult to obtain stock capacitors having exactly the required values. Potentiometer R101, with its series capacitor (C101), is used to make small adjustments in the frequency of the generated tone.

An audio-actuated relay circuit is connected to the base station transceiver via the leads marked with circled numbers (see schematic of relay circuit and sample schematics of transceiver audio output stages). When a call from the mobile unit is expected, the transceiver is turned on and set to receive on the proper frequency. Though the receiver is operating, no sound is heard because one of the leads from the speaker to the output

transformer is disconnected.

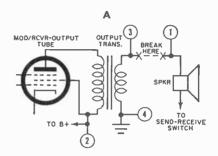
When communication with the mobile unit is ended, the base station operator presses pushbutton switch \$202. This action breaks the holding-current path to relay \$K202\$, the relay contacts open, the receiver is silenced, and capacitors \$C201\$ and \$C202\$ are discharged (through resistor \$R204\$ and the coil of \$K202\$) to await the next signal. For manual activation of the receiver in the absence of a tone signal, push-button switch \$201\$ is wired in parallel with \$K202's "holding" contacts. It's necessary only to press the button momentarily to lock \$K202\$ in a closed

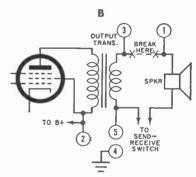
position.

this schematic and to output stage schematic "B."

Whether you use a 4- or a 5-wire cable, run it through a ventilation louver or other convenient opening in the transceiver cabinet before making the connections.

Adjustment. Switch on the base station transceiver, setting the volume control to its normal level and disabling the squelch. After a 1-minute warmup, push





Sample schematics of wiring you may encounter in audio output stage of base transceiver. Type "A" requires only four wires to the relay circuit; "B" needs five.

switch \$201. Relay \$K202\$ should now snap closed, and the usual background hiss should come from the speaker. If the relay fails to operate, try reducing the spring tension on its armature. Should the transceiver power supply furnish less than 200 volts to lead 2 of the interconnecting cable, you may also have to reduce the value of \$R202\$ to about 10,000 ohms.

With the relay closed, push switch \$202; this should open it, silencing the speaker, in about half a second (the time

required to discharge *C201* and *C202*). Now switch on the speaker by pushing *S201*, and you're ready to proceed with the next step.

Temporarily set up the mobile rig next to the base station transceiver, switching it to the base station's channel. Next, depress \$101 on the tone generator (if your mobile unit has no push-to-talk circuit, you'll also have to flip its "Transmit-Receive" switch to "Transmit.") You should now hear a tone in the base station speaker.

Vary the frequency of the tone, using potentiometer R101. At the same time, keep your eye on K201's 345-cycle reed. It should be possible to find a setting of R101 which will throw the reed into lively vibration. If not, the tone generator's frequency range isn't quite right; adding an 0.068- $\mu$ f. capacitor (Mylar!) in parallel with C104 and C105 will probably clear up the trouble. Once you obtain the proper vibration, permanently solder C104, C105, and the extra capacitor (if used) in place.

At this point, push \$202 to release \$K202. Now push \$101 again; the 345-cycle reed should vibrate and, after a 2-or 3-second delay, \$K202 should snap closed. You'll again be able to hear the audio tone in the base station speaker. When you let go of \$101, the tone should stop and the receiver should continue to function normally until \$202 is actuated.

If K202 closes less than 2 seconds after K201 starts to buzz, increase the value of R201; if the delay is greater than 3 seconds, reduce the value. Some delay is necessary in order to keep heterodynes and other spurious noises from accidentally switching on the receiver speaker.

As a final check, have an assistant drive the mobile unit 4 or 5 miles away from your base. Try out the system again, making sure that it still functions dependably. It might be necessary to touch up the setting of *R101*.

The tone generator can now be fastened permanently on or near the mobile transceiver. But if the generator, over a period of time, drifts so far off frequency that *K101* fails to operate, try another 2N1381 transistor at *Q101*. Now and then, one encounters a transistor which is extremely sensitive to temperature variations.

The selective calling system, as de-



## EARN Electronics DEGREE

You can earn an A.S.E.E. degree at home. College level HOME STUDY courses taught so you can understand them. Continue your education, earn more in the highly paid electronics industry. Missiles, computers, transistors, automation, complete electronics, Over 27,000 graduates now employed. Resident school available at our Chicago campus—Founded 1934. Send for free catalog.

AMERICAN INSTITUTE OF ENGINEERING & TECHNOLOGY
1137 West Fullerton Parkway, Chicago 14, III.



Save 30 % 4 track Stereo music on tape

EMPTY 3 in, plastic reels 7¢ ea.

Bargain Prices! Send for our Recorder/biank/prerecorded tape catalog E-1 and see why!

SAXITONE TAPE SALES
(Div. of Commissioned Electronics. Inc.)
1776 (clumbia Road, Washington, D.C.

## B. S. DEGREE IN 36 MOS.

INDUSTRY AND GOVERNMENT NEED 50,000 NEW ENGINEERS EACH YEAR! Accelerated year-round program puts you in the Job-market a whole year early! Also B.E. degree in 27 mos. Aeromattical, Chemical, Civil, Electrical, Mechanical, Electronics; Math. Chemistry, Physics, Quality instruction; widely recognized, Graduates employed from coast-to coast-to the coast-form of the companied of the coast-to coast-to coast-form of the coast-fo

INDIANA TECHNICAL COLLEGE



If you've recently changed your address, or plan to in the near future, be sure to notify us at once. We'll make the necessary changes on your mailing plate, and see to it that your subscription continues without interruption. Right now—print the information requested in the spaces below and mail it to:

POPULAR ELECTRONICS, 434 So. Wabash Ave., Chicago 5, Illinois.

Name	Please PRINT!
*Account No.	
Old Address	
City	State
New Address	
City	Zone State
Mail copies	to new address starting with
	issue.
*(Your Acco	ount Number appears directly

above your name on the mailing label.)

## FREQUENCY CONVERSION CHART

Capacitor Va	lues Required
C102, C104	C103, C105
.22 μf.	.047 μf.
.22 μf.	.015 μf.
.1 μf.	.1 μf.
.15 μf.	.022 μf.
	.22 \mu f. .22 \mu f. .1 \mu f.

\*Longest reed

\*\*Shortest reed

scribed, works only from mobile to base station. The average CB'er enjoys listening to activity on the band as he drives along the highway, so there is no need to immunize his receiver against signals not meant for him. Any reader who wants selective calling in both directions, however, can readily combine a tone generator and relay circuit in a single package. He can then install one of these dual units at each end of the line.

Changing the Signaling Tone. As CB interference increases and more selective calling systems are installed, you may discover that a nearby station is using a signaling tone identical in frequency with yours. If this happens, you can readily shift to one of the three other reeds on K201

It will be necessary also, of course, to change the frequency of the tone generator. This can be done by changing the values of C102-C105; a table of values for these capacitors, corresponding to each of the four reeds, will be found at the top of this page. As before, you may have to make slight variations in capacitance to produce exactly the right frequency.

#### **PHOTO CREDITS**

58	(right)	RCA	Institutes
59	(top, left	t and right)RCA	Institutes
59	(center,	left)	NRI
59	(center,	right)	CREI

## Short-Wave Report

(Continued from page 84)

**Current Station Reports** 

The following is a resume of current station reports. All times shown are Eastern Standard and the 24-hour system is used. At time of compilation all reports are as accurate as possible, but stations may change schedule and/or frequency with no advance notice.

Austria—Vienna has been noted at 1200 on 7105 kc. with announcements in French and a program of music announced in German. Another xmsn was noted on 17.850 kc. from 0930 in English. (WPE1JI. BB)

Bahrein—One of the very few ways to log this country is through 2AE, the Bahrein Aeradio, on 8845 kc. Try for this one during mid and late afternoons. (VE7PE2M)

**Brazil**—R. Nacional, Brasilia, is again active on 11,720 kc. from around 1700, dual with 9665 kc. (WPE4FI)

ZYN37, R. Soc. Feira de Santana, has been logged at 1800 on 4765 kc. (BB)

R. Mayrinck Veiga, Rio de Janeiro, 11,775 kc. (to 2235 s/off), and R. Guaiba. Porto Alegre, 11,785 kc. (to 2300 s/off) are heard well most evenings with orchestra music and newscasts in Portuguese. (WPESANI)

British Honduras—Belize has returned to the air on 3300 kc. and is heard well at 1900-2315 in English; reports are requested. This station had been off the air since late last sum-

mer due to hurricane damage. (WPE2FGX. WPE4BQ, WPE4JO, WPE5AG, WPE9CQC, WPE9CVE)

Central African Republic—R. Bangui, 7220 kc., is noted from 0022 with dance music. News at 0030 follows the French ID. (WPEØVB)

Czechoslovakia—Prague has moved up to 7345 kc. (from 7340 kc.) for the N.A. program at 2200-2300, dual to 5935, 9550, 9795, and 11,990 kc. (WPE2FGX)

Dahomey—A recent QSL from Cotonou lists the following schedule: Mondays, Tuesdays, Wednesdays, and Fridays at 0015-0115, 0615-0715, and 1200-1630; Thursdays at 0015-0115, 0615-0815, and 1200-1630; Saturdays at 0015-0115 and 0700-1800; Sundays at 0200-1700 on 4870 and 7190 kc. (VESPEILA)

Denmark—According to the new schedule, The Voice of Denmark, Copenhagen, now broadcasts to Greenland at 1230-1320 on 15,165 kc. Other broadcasts: to N.A. daily on 9520 kc. at 2030-2130 and 2200-2300, with a DX bulletin on Wednesdays at 2100-2110; to S. America on 15,165 kc. on Mondays, Wednesdays, and Fridays at 1730-1830; to Far East, Australia, and New Zealand on 15,165 kc. on Tuesdays, Thursdays, and Saturdays at 0400-0500. (WPE8BUV, SCDX)

**Dominican Republic**—What is possibly a new station has been noted on 9700 kc. at 2130-2200 in Spanish with music. (WPE4EFQ)

R. Santiago, HI4F, is reported to be on 3360 kc. from 1901 with ads, pop music and Sp. anmts. Another report claims that HI8Z,



# AUDIO, GREATER RANGE WITH TURNER

**GET IMPROVED** 



MODEL 350C

Manufacturers know this — that's why more Turner microphones are used as original equipment on CB than any other. The Turner Model 350C for top mobile rig performance; the Model 254, ideal for base station operation. Get improved audio, greater range—get Turner, the standard microphone of

THE TURNER MICROPHONE COMPANY
946 17th Street NE
Cedar Rapids, Iowa

In Canada: Tri-Tel Associates, Ltd., 81 Shepard Ave. West, Willowdale, Ontario

Model 350C (Ceramic) list price....\$16.80 Model 254C (Ceramic) list price....\$23.50

	E Cedar	Rapids, Iowa
Gentlemen: Please send me co	mplete information o	and specification
on [] the Turner	Mobile Model 350C	
Base Station Mod	el 254C.	
Name		
Address		
Address	Zone	State

the CB industry.

# SCOTT KITS!



HAVE FUN.. SAVE MONEY

Have fun . . . save money . . . build the best! Now you can get world-famous Scott stereo components in kit form. Think of it . . . you can build the fabulous new LT-110 FM Multiplex Stereo Tuner . . . . your choice of two complete stereo amplifiers, or a preamp and separate power amp . . . . all from H. H. Scott!

Write today. Find out about these exciting Scott kits.

Choice of 3 Booklets
FREE

## H.H.SCOTT

H. H. Scott, Inc. 111 Powdermill Road, Dept. 528-34-3 Maynard, Mass.

Send me the booklets checked below:

□ 20-page "Guide to Custom Stereo"
 □ Complete technical information on kits
 □ 16-page booklet explaining FM Stereo

Name

Address

City\_\_\_\_

\_Zone\_\_\_\_State

Export: Morhan Exporting Corp., 458 Broadway, N.Y.C.

# APPLIANCES \$3 TO \$5 AN HOUR

PREE BOOK tells about profitable spare-time or full-time business that pays \$3-\$5 hour - right at home! 400 MILLION Appliances now in use. People need them fixed, YOU make good money doing

it. Our complete, easy course trains you for top earnings. At no extra charge you get time-saving Appliance Tester. Get FREE Book, FREE Sample Lesson! Mail coupon now.



NATIONAL RADIO INSTITUTE, Appliance Div.
Dept. D4D2, Washington 16, D. C.
Send Free Book, Free Appliance Repair
Course Lesson (No Salesman Will Call.)
Name
Address
City Zone State

electronics degree in 27 months

Endoy higher income . . . sure advancement. Major corporations visit us regularly to interview and employ seniors. BACHELOR OF SCIENCE DEGISEE IN 27 MONTHS in Electrical Engineering (Electronics or Power major). Mechanical, Aeronautical, Chemical, Civil Engineering (Flettonics or Power major). Mechanical, Aeronautical, Chemical, Civil Engineering, 13–36 MONTHS a B.S. Degree in Business Administration. Small classes. More professional class hours, Well-equipped labs. Campus, New dorms, Costs low. Founded 1881. Enter June. Sept., Jan., Mar. Write J. D. McCarthy for Catalog and "Your Career" Book.

TRI-STATE COLLEGE Angola, Indiana

R. Santiago, has moved from 6313 to 3405 kc. where it has been noted at 1900-2000, but this is not confirmed. (WPE2GES)

Ecuador—R. Cariamanga, listed for 6035 kc., is actually on 6232 kc. and strong around 2130-2200 with "Ritmos Interamericanos" in Spanish. (PY2PE1C/TG9)

Egypt—Cairo is now on 9505 kc. in Arabic at 1600-1630; abrupt s/off. English dictation-speed news is given at 0130-0200 on 7050 kc. (WPE2FGX, WPE9NY)

France—Paris broadcasts to the Far East at 0800-1000 (Eng. to 0845) on 21,620, 17,775, and 15,245 kc., and at 1800-1830 on 11,920 and 9560 kc. Lessons in French beamed to Eng.-speaking countries are aired at 2145-2200 on 7160 kc. (WPE2FHU, WPE2GMG, WPE9AXT, WPE9CGQ, VE1PE3L)

Gabon—R. Gabon, Libreville, has been noted on 7270 kc. from 0104 with Fr. news; ID and native music from 0118 to 0130 s/off. (WPEØVB)

Ghana—The latest schedule from Accra for the Eng. External Service reads: 21,545 kc. at 0915-1045; 17,740, 15,210, and 9545 kc. at 1000-

#### **ALL SHORT-WAVE REPORTERS!**

Your reports will be read and processed faster if you send them directly to:

Hank Bennett, Short-Wave Editor POPULAR ELECTRONICS P. O. Box 254 Haddonfield, N. J.

Make sure you include your WPE call letters with your report.

1045; 9545 kc. at 1200-1245; 11,800 kc. at 1330-1415; 15,287 kc. at 1500-1545; 11,800 kc. at 1550-1635; and 9545 and 6070 kc. at 1630-1715. All xmtrs are 100 kw. except the one on 15,210 kc., which is 10 kw. Other xmsns in native language are noted on 21,545 kc. at 1240-1300 and 1350-1414. (WPE2CTS. WPE4BC. WPE4EFQ. WPE7AHX, WPE8ANI, WPE8CNX, WPE8CUS, WPE9BTA, WPE9CQN. WPE9CVE, WPEØVB, VE3PE1MM)

Gilbert & Ellice Islands—VTW2, Tarawa, is a new call on 6050 kc. The power is 2000 watts. It was noted in New Zealand on a Friday until 0530. (SCDX)

Honduras—HRRH, La Voz de Occidente. Santa Rosa de Copan, 5960 kc., is apparently testing, for they have very few commercials; all-Spanish, it was noted at 0846-0902 and later. R. Onda Musical Tricolor. La Ceiba, 6190 kc., is good at 1042 with a children's program in Spanish. (PY2PE1C/TG9)

Hungary—Budapest operates to N.A. at 1900-2000 and 2230-2330 on 5960, 9833, and 7220 kc.. and to Great Britain and Europe at 1500-1530 and 1700-1730 on 9833, 7220, and 6236 kc. All Eng., the programs contain home and foreign news, commentaries, music, sports, amateur news, and "mailbags." (WPE2FUI, WPE2GDS, WPE9CLI)

India—All India Radio, Delhi, is noted on the previously unreported frequency of 7105 kc. with an Indonesian program ending at 1800. (BB)

Always say you saw it in-POPULAR ELECTRONICS

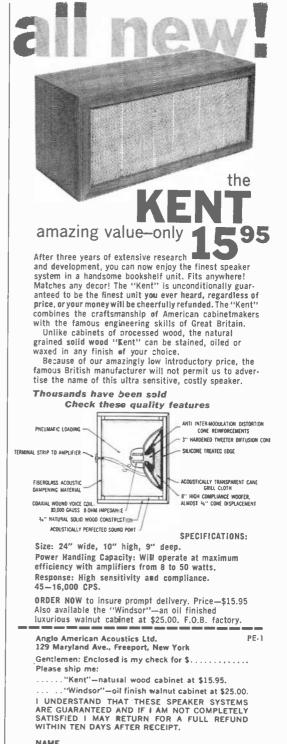
Iraq—Baghdad is now on 6030 kc. from 1730 to 1750 s/off with news, music, and an anthem. This is in English. (WPE2GOQ, WPE4DMX) Israel—The Voice of Zion. Tel-Aviv, 9009 kc., carries Hebrew at 1415-1445, French to 1515, Eng. to 1545 with news, talks, and some re-

#### SHORT-WAVE CONTRIBUTORS

Anson Boice (WPE1BD), New Britain, Conn. David Gerns (WPE1CE), Concord, Mass. David Knowlton (WPE1DAR), Ensworth Falls, Anson Boice (WPE1BD), New Britain, Conn. David Gerns (WPE1CE), Concord, Mass. David Knowthon (WPE1DLR), Elisworth Falls, Maine
James Macewen (WPE1DCF), Milford, Mass. Pete Lukesh (WPE1DS), Sudbury, Mass.
Sam Barto (WPE1BS), Sudbury, Mass.
Sam Barto (WPE1BC), Naugatuck, Conn. Armand Pelland (WPE1HC), Naugatuck, Conn. Armand Pelland (WPE1HC), Naugatuck, Conn. Armand Pelland (WPE1BAT), Brooklyn, N. Y. Frederick Jennings (WPE2EDT), Agona, N. Y. Frederick Jennings (WPE2EDT), New Milford, N. J. Michael Biel (WPE2EPC), Teaneck, N. J. John Sientz (WPE2FCY), Elmont, N. Y. Henry Marbach (WPE2FCY), Elmont, N. Y. Henry Marbach (WPE2FUL), White Plains, N. Y. Stephan Herman (WPE2FMU), Wordshyn, N. Y. Stephan Herman (WPE2FMU), Wordshyn, N. Y. G. W. Dye (WPE2FUI), Wildwood, N. J. Hugh Snodgrass (WPE2FWU), Cedar Grove, N. J. Joseph Kotowicz, Jr. (WPE2FWU), Gedar Grove, N. J. Joseph Kotowicz, Jr. (WPE2FWU), Gedar Grove, N. Y. Alfred Wirtenberg (WPE2GDS), Brooklyn, N. Y. Mark Potter (WPE2GKZ), Syracuse, N. Y. Mark Potter (WPE2GKZ), Syracuse, N. Y. Martin Rosenzweig (WPE2GDS), Brooklyn, N. Y. Martin Rosenzweig (WPE2GOV), Collingswood, N. J. David Scheffler (WPE3CEI), Stockertown, Pa. Paul Brewington (WPE3CTB), Philadelphia, Pa. Grady Ferguson (WPE3CTB), Philadelphia, Pa. Grady Ferguson (WPE3CTB), Stockertown, Pa. Paul Brewington (WPE3CTB), Da-Locka, Fla. Mark Harris (WPE4DA), Opa-Locka, Fla. Mark Harris (WPE4DA), Opa-Locka, Fla. Mark Harris (WPE4DA), Da-Locka, Fla. Mark Harris (WPE4DA), Neotenand, Texas Danny Pedersen (WPE3CH), New Orleans, La. Carlton Jedrick (WPE3DAY), Nederland, Texas Danny Pedersen (WPE4HI), McLean, Va. W. E. Brodie (WPE4HI), McLean, Va. W. E. Brodie (WPE4HI), New Alcean, Va. W. E. Brodie (WPE3DV), Pay Village, Ohio Jerry Hamblin (WPE3CN), Pottenouth, Ohio Tim Daum (WPE8CVS), Pottsmouth, Ohio Tim Daum (WPE8CVS), Pay Swillage, Ohio Jerry Hamblin (WPESCNS), Nederland, Texas Danny Pedersen (WPE9CVS), Sao Bernard Brown (BB), Derby, England Sweden Calling DXers (SCDX) World Radio Handbook (WRH)

corded music. The s/off is usually rather abrupt. (WPE3CTB)

Japan—R. Japan. Tokyo. can be noted broadcasting to N.A. in Eng. and Japanese at 1930-2030 on 15,135, 17,725, and 21,520 kc., and to N.A. and Latin America at 2300-0000



ADDRESS.....



The 420,000 readers of **Popular Electronics** are interested in your used electronic gear or components. If you have something to sell, let the readers of **Popular** Electronics know about it through the classified advertising columns. It very little-60 costs cents a word, including name and address. Minimum message—10 words.

For further information write:

Martin Lincoln POPULAR ELECTRONICS One Park Avenue New York 16, N. Y.

#### SHORT-WAVE ABBREVIATIONS

anmt.—Announcement Eng.—English Fr.—French 1D—Identification 1S—Interval signal kc.—Kilocycles kw.—Kilowatts N.A.—North America Port.—Portuguese QRM—Station interference QSL—Verification; confirmation R.—Radio syloff—Sign-off Sp.—Spanish xmsn—Transmission xmtr—Transmitter

in Eng., Sp., and Japanese on 11,800, 15,235, 17,725, and 21,520 kc. (WPE2GOY, WPE5BOX, WPE7IK, WPE8ANI, WPE8BUV, WPE8QT, WPE9DKF)

Jordan—Amman has been noted on 9560 kc., during the 2015-2215 scheduled program, with Eng. news at 2025; a "mailbag" is given on Mondays and Fridays at 2030-2050. The Arabic program runs from 2045 (it varies) to 2215/close. (WPE2EPC, WPE2GOQ, WPE4BUJ, WPE4FI, WPE4JO. WPE5AG)

Katanga—Leopoldville has sent the following schedule: 1200-1500 to Africa in French; 1530-1830 to Europe, Asia, and Oceania in French; 1900-2200 to the Western Hemisphere in Eng.; all on 11,755 kc. Newscasts are aired at 1330, 1715, and 2045 in French, 1430 in Port., 1545 in German, 1745 and 2000 in Sp., 1800 in Italian, and 1630 and 2130 in English. (WPE2EOL, WPE3CEH)

Mouritius—Forest Side has been tuned at 2200 in Eng. on 6101 kc. This is an extremely fine DX catch but it may require many hours of careful tuning to log it. Does anyone know if this is a daily service? (VE7PE2M)

Mozambique—Lourenco Marques is now on 15,300 kc. and is noted at fair level at 1200-1530 in Portuguese. (WPE4FI)

Netherlands—Hilversum has moved up to 5985 kc. for the 2030-2120 N.A. xmsn and the 2130-2220 Sp. xmsn. Other changes include "DX Juke Box" switching from Tuesdays to Thursdays and "By-Request" from Thursdays to Tuesdays. A Dutch language program is planned. Interested readers may obtain full details by writing to R. Nederland, Box 222, Hilversum. (WPE1DCF. WPE1DS, WPE2BAT, WPE2FHZ, WPE2FNU, WPE2FUI, WPE4FFQ, WPE4FI, WPE8QT)

Peru—A new station is OAX9D, R. Tropical, Tarapoto, 9710 kc., noted at fair level at 0630-0800. Also new is OAZ4C, R. Andina, Huancayo, 4995 kc., 1000 watts, with a schedule of 0600-0000. The latter verifies by letter. Rarely noted is OCX4T, R. Cultural, Huancayo, 4870 kc., 500 watts. (WPE4FI, WRH)

Philippines—The National Civil Defense Administration, Manila, operates on 6015 kc., and was heard from 0738 with pop music and Eng. anmts; ID at 0800. (WPEØVB)

Portugal—A new frequency for Lisbon is 6185 kc., used at 1900-2300 to N.A., parallel with 6025 kc. There is considerable QRM from Bogota (Colombia) on 6183 kc. (WPE1DAR, WPE4FI)

English to W. Africa can be heard daily on 17,895 kc. at 1315-1430, with a newscast at 1330-1345. (WPE1CE, WPE8QT)

Rumania—Daily Eng. broadcasts from Bucharest read: to Europe at 1430-1500 on

9510, 7195, and 6190 kc., at 1600-1630 and 1730-1800 on 7195 and 5990 kc.; to N.A. at 2030-2130 on 11,810, 9510, 7225, 7195, 6190, and 5980 kc., and at 2200-2230 and 2330-0000 on 15,380, 11,810, 9570, 9510, 7225, 7195, and 6190 kc.; to the Near and Middle East at 1400-1430 on 9510, 7195, and 6190 kc.; to India at 1000-1030 on 11,940 kc.; and to Africa at 1000-1030 on 15,250 and 11,810 kc. (WPE2DPR, WPE2FFC, WPE2FMH, WPE2FVU, WPE2FXQ, WPE2GKZ, WPE4DAO, WPE7ARF, WPE8DYR, WPE9CHO, WPE9CZQ)

Spanish Guinea—R. Santa Isabella. Fernando Poo, has been heard under heavy QRM on 6240 kc. from 2030 to 2052/fade-out with talks in Spanish and a little music. (WPE8CUS)

Turkey—TAM, Ankara, 7240 kc., was noted at 1505 with pop records and Turkish (?) anmts; ID/IS given at 1515, followed by news in French. (WPE1BD)

TAR8, Erzerum, has been heard on 7651 kc. at 1340-1359 with native music; ID at 1400; music to 1430. This station has a good signal for only 1000 watts! (WPE1HC)

Uruguay—CXA19, R. El Espectador, Montevideo, is noted on 11,835 kc, at 2030-2230 with news, music, and many ID's, all Spanish. (WPE4DMX)


Clandestine. La Voix de Revolucion (reported in Conakry, Guinea Republic) has been noted on 11,964 kc, from about 1647 to 1915 s/off; all French, but no newscasts. Programs consist of African "jazz" (not religious chanting). A partial ID was given at 1741 and the only complete ID at s/off. (WPE4CBI)

R. Free Russia has again been heard after an absence of some months on approximately 12,000 kc. Reported located in or near Sprendlingen, near Frankfurt, Germany, it is said to transmit from a mobile unit which may be anywhere in Central Europe. It operates 10 hours daily on 6424, 6787, and 10,714 kc., according to a Norwegian publication. (SCDX)

The Algerian *Rudio Medeu* now operates at 0600-0815 on 8665 and 11,485 kc., and at 1700-1830 on 11,194. (SCDX)



"Ahh, I've been at it a full eight hours now and have yet to fix a TV set!"



To guide you to a successful future in

# ELECTRONICS RADIO-TV COMPUTERS ELECTRICAL ENGINEERING

This interesting pictorial booklet tells you how you can prepare for a dynamic career as an Electrical Engineer or Engineering Technician in many exciting, growing fields:

MISSILES • AVIONICS • AUTOMATION SALES • DEVELOPMENT ELECTRICAL POWER • ROCKETRY RADAR • RESEARCH


Get all the facts about job opportunities, length of study, courses offered, degrees you can earn, scholarships, part-time work — as well as pictures of the Milwaukee School of Engineering's educational and recreational facilities. No obligation — it's yours free.

#### MILWAUKEE SCHOOL OF ENGINEERING

MAIL COUPON TODA	7
Milwaukee School of Engineering Dept. PE-462, 1025 N. Milwaukee St., Milwauk Please send FREE "Your Career" booklet I'm interested in   Electronics   Radio-TV   Co	
Name Ag	e
Address	········
CityZoneState	

## SERVICE MASTER ... EVERY TOOL YOU NEED 99% OF THE TIME

Complete 23-piece kit for radio, TV, and electronic service calls, Includes 2 interchangeable handles (Regular and Stubby). 9 snap-in regular nutdrivers . . . 3 stubby, 3 screwdrivers (2 slotted, 1 Phillips), 2 reamers, 7" extension. Plus "Cushion Grip" long nose plier, diagonals, and adjustable wrench. Durable, plastic-coated case.



#### EXPERIMENTERS HOBBYISTS

XCELITE, INC., ORCHARD PARK, N.Y.

Canada: Charles W. Pointon, Ltd., Toronto, Ont.

Don't miss it: it's free! A postcard now will bring you our 70 page illustrated catalog full PALMER components and assemblies. of brand new government surplus electronic

ELECTRONICS

SACRAMENTO, CALIFORNIA

to show you Kit 99 SM.



## INTO

V.T.I. training leads to success as technicians, field engineers, specialists in communications, guided missiles, computers, radar, automation. Basic & advanced courses. Electronic Engineering Technology an ECPD accredited Technical Institute curriculum, Assoc. degree in 29 mos. B.S. obtainable, G.I. approved. Start Sept., Feb. Dorms, campus. H.S. graduate or equivalent. Catalog. VALPARAISO TECHNICAL INSTITUTE

Dept. PE

VALPARAISO, INDIANA

#### **Transistor Controls Temperature**

(Continued from page 49)

Allow the oven temperature to stabilize for five or six on/off cycles and then note and record the temperatures at which the light goes on and off. The difference in readings at these two points represents the circuit's maximum operating range.

Now, all that remains to be done is to calibrate the dial of temperature control potentiometer R1. Turn R1 counterclockwise (i.e., toward a lower temperature) a few degrees at a time and allow the oven temperature to stabilize each time you change the control position. The dial should be marked for the temperature midway between the minimum and maximum readings (lights on, lights off) for each setting of the control. Lower than ambient room temperature can be achieved by placing ice cubes (in a plastic container) inside the oven.

If less than maximum circuit sensitivity is desired, turn R1 fully clockwise and allow the oven to stabilize at the highest temperature: then rotate sensitivity control R4 counterclockwise a few degrees at a time. Allow the oven temperature to stabilize, and record the temperatures at which the light goes on and off.

The difference in temperature readings indicates the sensitivity for the setting of R4. Continue to vary R4 until the desired sensitivity is obtained, then calibrate the control for R1 as directed above.

Installation. If the thermostat is to control the heating unit of a house, the contact terminals of relay K1 should be connected directly to the mercury-switch leads of a commercial thermostat. As a result, the transistor thermostat will "take over" whenever the commercial thermostat is set for a room temperature which is lower than desired.

In a permanent installation, the control circuit can be located in the basement with the sensing transistor and temperature-control potentiometer mounted at a convenient location in the house. If you make R1 a subminiature potentiometer, you'll be able to house the "upstairs" unit in a "package" as small as or perhaps even smaller than conventional thermostats.

#### Across the Ham Bands

(Continued from page 65)

#### **News and Views**

Harry N. Kokinakis, KN7POZ, 116 N. 3rd St., Tooele, Utah, rates Guam (KG6) on 40 meters as his best DX. But his Hallicrafters HT-40 transmitter and SX-110 receiver have also worked 41 states including Alaska (39 confirmed), and Japan. When he isn't on 40. Harry works 15 meters. . . . John Furlow, WN4BMG, P.O. Box 85, Winter Park, Fla., is another 40- and 15-meter man. On 40 meters. he uses a doublet antenna; on 15, he sports a two-element beam. A Heathkit DX-20 transmitter and a Hallicrafters SX-99 complete the station. John possesses QSL cards from 35 states and is waiting for promised cards from 10 more. An antenna experimenter par excellence, he has had 25 different ones!... Mervin Cripe, KN8ZQU, 8150 N. Riverview Dr., Kalamazoo, Mich., runs a Heathkit DX-40 transmitter and a Knight-Kit R-100 receiver. both of which he assembled himself. Merv operates on 40 and 80 meters with a 2-band antenna 20' high. He has worked 25 states and is a member of the Ragchewers' Club.

Ted Lester, WV2VVB, 141 Main St., Keyport, N.J., has worked all the Novice bands in the six weeks he has been on the air. but 15 meters is his favorite. "Although it's only open in the daytime," he says, "and even then

sometimes just barely, when it does start to perk up you never can tell who will come back to your CQ. Usually, it's quite a pleasant surprise." Ted transmits on a Heathkit DX-60 and receives on a Knight-Kit R-100. His antennas are an 80- and 40-meter dipole and an "all-direction" V-beam for 40 and 15 meters. Contacts with 36 states, Canada, and England indicate that everything in the shack works well. Ted offers to help prospective hams get their Novice licenses. . . . Tim Lovatt, WV6UIN, 202 S. San Gabriel, Azusa, Calif., feeds a 40meter dipole with an EICO 723 transmitter running 60 watts and receives on a Philmore CR5-AC. Eight states worked and three confirmed is his record after a short time on the air.... Wayne Barstow, KN70JY, 9548 S. 200th. Kent, Wash., reports that his station cost him only \$40.00. His receiver is a converted, warsurplus BC-454; and his transmitter-another war surplus job-runs the full 75-watt Novice power. The antenna is a 135' doublet. Although Wayne has worked "only" 5 states and two Canadian provinces, he has a lot of fun rag-chewing with the locals on 80 meters.

Ewell "Bub" Pendergrass, WN5AER, 2804 S. Eye St.. Fort Smith, Ark., keeps Arkansas on the air on the 80-, 40-, and 15-meter Novice bands. In four and a half months he has made over 200 contacts (in 29 states and Canada) with his Johnson Challenger transmitter and Hammarlund HQ-150 receiver. A 15-meter beam 35' high and a dipole for 80 and 40 meters bounce his signals off the ionosphere. . . . Dick Reynolds, KNØHLQ, 6420 18th



#### POPULAR ELECTRONICS

#### April 1962 Advertisers' Index

ADVERTISER	PAGE	VO.
ATD Floring in		38
ATR Electronics, Inc.		
Allied Radio	103, 107.	103
American Institute of Engineering & Techno	orogy	107
Anglo American Acoustics Ltd		111
Argos Products Company		93
Audio Exchange		26
Blonder-Tongue		4
Browning Laboratories, Inc		24
Burstein-Applebee Co		101
Capitol Radio Engineering Institute, The		13
Central Technical Institute	85,	86
Cleveland Institute of Electronics		11
Commissioned Electronics, Inc		107
Conar Instruments		- 1
Coyne Electrical School		101
DeVry Technical Institute		5
E.C.1. Electronics Communications, Inc	.3rd COV	ER
EICO (Electronic Instr. Co. Inc.)		40
Electronic Market		92
Electronics Book Service—A. S. Barnes &	Co Inc	29
Fisher Radio Corporation	4th COV	FR
Fisher Radio Corporation	401 001	- 11
Grantham School of Electronics		30
Grommes Div. of Precision Electronics, Inc.		38
Grove Electronic Supply Company		96
Hammarlund Manufacturing Company, Inc.		10
Heath Company	88,	89
Holt, Rinehart and Winston		30
Indiana Technical College		107
International Crystal Manufacturing Co., Inc		3
Johnson Company, E. F	. <i>.</i>	95
Key Electronics Company		96
Kuhn Electronics, Inc		90
Lafayette Radio		15
Micro Electron Tube Co		107
Milwaukee School of Engineering		113
Mosley Electronics Inc.		28
Mosley Electronics Inc.		23
Moss Electronic, Inc		114
Multicore	/FB 00	114
National Radio Institute2nd COV	/ER, 99,	110
National Technical Schools		36
Nordyke Music Publishers		101
Palmer Electronics, Joe		114
Progressive "Edu-Kits" Inc		
R.A.E. Society		37
RCA Institutes, Inc.	16, 17, 18	, 19
RTS Electronics Division		7
Rad-Tel Tube Co		
		120
Reeves Sounderaft Corp		120
Reeves Soundcraft Corp		12
Reeves Soundcraft Corp	 	12 26
Reeves Soundcraft Corp		12 26 20
Reeves Soundcraft Corp. Rek-O-Kut Co., Inc. Rider Publisher, Inc., John F. Sams Co., Inc., Howard W.		12 26 20 91
Reeves Soundcraft Corp.  Rek-O-Kut Co., Inc.  Rider Publisher, Inc., John F.  Sams Co., Inc., Howard W.  Sarkes Tarzian, Inc.		12 26 20 91 21
Reeves Soundcraft Corp.  Rek-O-Kut Co., Inc.  Rider Publisher, Inc., John F.  Sams Co., Inc., Howard W.  Sarkes Tarzian, Inc.  Savitone Tane Sales		12 26 20 91 21
Reeves Soundcraft Corp. Rek-O-Kut Co., Inc. Rider Publisher, Inc., John F. Sams Co., Inc., Howard W. Sarkes Tarzian, Inc. Saxitone Tape Sales Schober Organ Corporation, The		12 26 20 91 21 107 22
Reeves Soundcraft Corp. Rek-O-Kut Co., Inc. Rider Publisher, Inc., John F. Sams Co., Inc., Howard W. Sarkes Tarzian, Inc. Saxitone Tape Sales Schober Organ Corporation, The		12 26 20 91 21 107 22 32
Reeves Soundcraft Corp. Rek-O-Kut Co., Inc. Rider Publisher, Inc., John F. Sams Co., Inc., Howard W. Sarkes Tarzian, Inc. Saxitone Tape Sales Schober Organ Corporation, The Scope, Inc.		12 26 20 91 21 107 22 32 110
Reeves Soundcraft Corp. Rek-O-Kut Co., Inc. Rider Publisher, Inc., John F. Sams Co., Inc., Howard W. Sarkes Tarzian, Inc. Saxitone Tape Sales Schober Organ Corporation, The Scope, Inc. Scott Inc., H. H. Sonar Radio Corporation		12 26 20 91 21 107 22 32 110 99
Reeves Soundcraft Corp. Rek-O-Kut Co., Inc. Rider Publisher, Inc., John F. Sams Co., Inc., Howard W. Sarkes Tarzian, Inc. Saxitone Tape Sales Schober Organ Corporation, The Scope, Inc. Scott Inc., H. H. Sonar Radio Corporation Sonotone Corporation		12 26 20 91 21 107 22 32 110 99 14
Reeves Soundcraft Corp. Rek-O-Kut Co., Inc. Rider Publisher, Inc., John F. Sams Co., Inc. Howard W. Sarkes Tarzian, Inc. Saxitone Tape Sales Schober Organ Corporation, The Scope, Inc. Scott Inc., H. H. Sonar Radio Corporation Sonotone Corporation Sony Corp. of America		12 26 20 91 21 107 22 32 110 99 14 23
Reeves Soundcraft Corp. Rek-O-Kut Co., Inc. Rider Publisher, Inc., John F. Sams Co., Inc., Howard W. Sarkes Tarzian, Inc. Saxitone Tape Sales Schober Organ Corporation, The Scope, Inc. Scott Inc., H. H. Sonar Radio Corporation Sonotone Corporation Sony Corp. of America Terado Company		12 26 20 91 21 107 22 32 110 99 14 23 28
Reeves Soundcraff Corp. Rek-O-Kut Co., Inc. Rider Publisher, Inc., John F. Sams Co., Inc., Howard W. Sarkes Tarzian, Inc. Saxitone Tape Sales Schober Organ Corporation, The Scope, Inc. Scott Inc., H. H. Sonar Radio Corporation Sonotone Corporation Sonotone Corporation Sony Corp. of America Terado Company Texas Crystals		12 26 20 91 21 107 22 32 110 99 14 23 28 30
Reeves Soundcraft Corp. Rek-O-Kut Co., Inc. Rider Publisher, Inc., John F. Sams Co., Inc., Howard W. Sarkes Tarzian, Inc. Saxitone Tape Sales Schober Organ Corporation, The Scope, Inc. Scott Inc., H. H. Sonar Radio Corporation Sonotone Corporation Sony Corp. of America Terado Company Texas Crystals Tram Electronics		12 26 20 91 21 107 22 32 110 99 14 23 28 30 32
Reeves Soundcraft Corp. Rek-O-Kut Co., Inc. Rider Publisher, Inc., John F. Sams Co., Inc., Howard W. Sarkes Tarzian, Inc. Saxitone Tape Sales Schober Organ Corporation, The Scope, Inc. Scott Inc., H. H. Sonar Radio Corporation Sonotone Corporation Sony Corp. of America Terado Company Texas Crystals Transvision Electronics, Inc.		12 26 20 91 21 107 22 32 110 99 14 23 28 30 32 97
Reeves Soundcraff Corp. Rek-O-Kut Co., Inc. Rider Publisher, Inc., John F. Sams Co., Inc., Howard W. Sarkes Tarzian, Inc. Saxitone Tape Sales Schober Organ Corporation, The Scope, Inc. Scott Inc., H. H. Sonar Radio Corporation Sonotone Corporation Sonotone Corporation Sony Corp. of America Terado Company Texas Crystals Tram Electronics Transvision Electronics, Inc. Tri-State College		12 26 20 91 21 107 22 32 110 99 14 23 28 30 32 97
Reeves Soundcraft Corp. Rek-O-Kut Co., Inc. Rider Publisher, Inc., John F. Sams Co., Inc., Howard W. Sarkes Tarzian, Inc. Saxitone Tape Sales Schober Organ Corporation, The Scope, Inc. Scott Inc., H. H. Sonar Radio Corporation Sonotone Corporation Sony Corp. of America Terado Company Texas Crystals Tram Electronics Transvision Electronics, Inc. Tri-State College Tru-Vac		12 26 20 91 21 107 22 32 110 99 14 23 28 30 32 97 110
Reeves Soundcraft Corp. Rek-O-Kut Co., Inc. Rider Publisher, Inc., John F. Sams Co., Inc., Howard W. Sarkes Tarzian, Inc. Saxitone Tape Sales Schober Organ Corporation, The Scope, Inc. Scott Inc., H. H. Sonar Radio Corporation Sonotone Corporation Sony Corp. of America Terado Company Texas Crystals Tram Electronics Transvision Electronics, Inc. Tri-State College Tru-Vac Turner Microphone Company, The		12 26 20 91 21 107 22 32 110 99 14 23 28 30 32 97 110 115
Reeves Soundcraff Corp. Rek-O-Kut Co., Inc. Rider Publisher, Inc., John F. Sams Co., Inc., Howard W. Sarkes Tarzian, Inc. Saxitone Tape Sales Schober Organ Corporation, The Scope, Inc. Scott Inc., H. H. Sonar Radio Corporation Sonotone Corporation Sonotone Corporation Sony Corp. of America Terado Company Texas Crystals Tram Electronics Transvision Electronics, Inc. Tri-State College Tru-Vac Turner Microphone Company, The U.S. Air Force		12 26 20 91 21 107 22 32 110 99 14 23 28 30 32 97 110 115 109
Reeves Soundcraff Corp. Rek-O-Kut Co., Inc. Rider Publisher, Inc., John F. Sams Co., Inc., Howard W. Sarkes Tarzian, Inc. Saxitone Tape Sales Schober Organ Corporation, The Scope, Inc. Scott Inc., H. H. Sonar Radio Corporation Sonotone Corporation Sonotone Corporation Sony Corp. of America Terado Company Texas Crystals Tram Electronics Transvision Electronics, Inc. Tri-State College Tru-Vac Turner Microphone Company, The U.S. Air Force		12 26 20 91 21 107 22 32 110 99 14 23 28 30 32 97 110 115 109
Reeves Soundcraft Corp. Rek-O-Kut Co., Inc. Rider Publisher, Inc., John F. Sams Co., Inc., Howard W. Sarkes Tarzian, Inc. Saxitone Tape Sales Schober Organ Corporation, The Scope, Inc. Scott Inc., H. H. Sonar Radio Corporation Sonotone Corporation Sony Corp. of America Terado Company Texas Crystals Tram Electronics Transvision Electronics, Inc. Tri-State College Tru-Vac Turner Microphone Company, The		12 26 20 91 21 107 22 32 110 99 14 23 28 30 32 97 110 115 109

S., Minneapolis, 23, Minn., joins KN7OJY in operating a \$40.00 station. He operates on 80 meters with a converted BC-696 "Command" transmitter running 65 watts into a folded dipole; a BC-454 "Command" receiver handles the incoming signals. So far, he has worked 60 stations in 10 states. . . . Larry Shelton, WN5AZP, 4610 Bluffview Blvd., Dallas 9, Texas, reports how surprised he was to read, in the December column, about the prospective Novice who was learning the code on a Hammond electronic organ. Larry passed his Novice code test on a Hammond organ! In four weeks on the air, Larry's Johnson Adventurer transmitter, Hallicrafters S-76 receiver, and dipole antenna have proved that Hertz's theories were correcthe contacted eight states.

James C. Alley, WN4CAJ, P.O. Box 122, Troutman, N.C., really doesn't like to do things the hard way; it's strictly accidental that he has



You can earn this handsome certificate by working any seven members of the Motor City Radio Club, Dearborn, Mich., and sending full log details to: WMCRC, c/o Walter Foster, K8DPM, 8096 Prest St., Detroit 28, Mich. You can obtain a list of MCRC members by sending a request to the same address, and enclosing a stamped, self-addressed envelope.

the positions of the director and the reflector reversed on his 3-el, 15-meter, Hy-Gain beam antenna. In spite of this slight error, however, he has worked three Canadian provinces, South Africa, Nicaragua, Venezuela, and Puerto Rico on the beam. An EICO 720 transmitter and a Knight-Kit R-100 receiver (both of which are put together correctly) do the huffing and puffing; on 80 and 40 meters, they tie into a dipole antenna. Of 45 states worked, 44 have QSL'ed so far. If you need a North Carolina card, look for Jim. . . . Al Salmi, K8TNZ, Box 250, Gries Hall, Northern Michigan College, Marquette, Mich., spent seven months on 3728 kc. as a Novice, working 39 states—all confirmed. His transmitter is a Heathkit DX-40, his antenna a folded dipole, and the receiver a secret. Al's brother Robert, WN8ASJ, keeps the equipment hot while Al is at school.

That does it for another month. Let's hear from you soon. Write to: Herb S. Brier, W9EGQ, c/o Popular Electronics, P.O. Box 678. Gary, Indiana. 73.

Herb, W9EGQ

## ELECTRONICS MARKET PLACE

RATE 60¢ per word. Minimum 10 words prepaid. June issue closes April 6th. Send order and remittance to Martin Lincoln. POPULAR ELECTRONICS. I Park Avc., New York 16, N. Y.

#### FOR SALE

GOVERNMENT Sells Surplus: Electronics; Oscilloscopes: Transceivers; Test Equipment; Radar; Sonar; Walkie-Talkies; Boats; Jeeps; Aircrafts; Misc.—Send for "U.S. Depot Directory & Procedures"—\$1.00—Brody, Box 425(PE), Nanuet, New York.

TV Tuners—Rebuilt or Exchanged \$9.95 complete—all types—fast, guaranteed service. Send tuner with all parts to: L.A. Tuner Exchange, 4611 West Jefferson Blvd., Los Angeles 16, California.

GOVERNMENT Surplus Receivers, Transmitters, Snooperscopes, Parabolic Reflectors, Picture Catalog 10¢. Meshna, Malden 48, Mass.

WPE-SWL-CB-QSL Cards — Samples 10¢ — "Brownie" W3CJ1, 3110A Lehigh, Allentown, Penna.

DIAGRAMS for repairing Radios \$1.00, Television \$2.00. Give make, model. Diagram Service, Box 672-PE, Hartford 1, Conn.

BEFORE You Buy Receiving Tubes or Hi-Fi Components send now for your giant Free Zalytron current catalog—featuring nationally known Zalytron First Quality TV-Radio Tubes, Hi-Fi Stereo Systems, Kits, Parts, etc. All priced to Save You Plenty—Why Pay More? Zalytron Tube Corp., 220 W. 42nd St., NYC.

"SPECIAL! WPE-SWL-CB-QSL cards, 3 colors, \$2.50 per 100—Free Samples, Garth, Jutland, New Jersey."

CITIZENS Band—Maximum quieting with OZCO "Snoozer." Largest selling add-on squelch still only \$2.00 each, \$3.95 pair postpaid! Guaranteed. OZCO, Canaan, Connecticut.

TV Tuners Rebuilt \$9.95—Ninety Day Guarantee. Western Tuner Rebuilders, 4130 El Cajon Blvd., San Diego 5, California.

SAVE dollars on radio, TV-tubes, parts at less than manufacturer's cost. 100% guaranteed! No rebrands, pulls. Request Bargain Bulletin. United Radio, 1000-E, Newark, N. I.

CONVERT Any television to sensitive, big-screen oscilloscope. Only minor changes required. Simple plans \$1.95. Relco, Box 10563, Houston 18, Texas.

SUPERSENSITIVE directional microphone picks up a whisper at great distances. Used by investigators to record faint, distant sounds without being detected. Easily constructed for about \$7. Step by step plans \$1.95. Dee Company, Box 7263-F, Houston 8, Texas.

BE A Spy. Correspondence course on wire tapping, bugging, telescopic sound pickup, recording techniques, microphotography, and invisible photography. Lessons in surveillance, tailing, and use of equipment. Complete course \$22.50. C. Carrier Co., 5880 Hollywood Blvd., Hollywood 28, Calif.

TV Tape Recorder. Build your own Video Recorder. Complete correspondence course and construction details \$22.50. C. Carrier Co., 5880 Hollywood Blvd., Hollywood 28, Calif.

JUNK Your Distributor and Voltage Regulator. Improve automobile mileage and performance. Construction details for transistorized distributor and voltage regulator \$4.75. No movng parts. DB Enterprises, 8959 Wonderland Ave., Hollywood 46, Calif.

TV Camera. Build for less than \$50. Construction Details \$4.75. DB Enterprises, 8959 Wonderland Ave., Hollywood 46, Calif.

EAVESDROP with a pack of cigarettes. Miniature transistorized FM Radio Transmitter. Complete diagrams and instructions \$2.00. C. Carrier Co., 5880 Hollywood Blvd., Hollywood 28, Calif.

MORSE Code by Sleep Teaching, Guaranteed, 4 Taped lessons to 18WPM; \$12.95 each, Electro-Sleep, 8959 Wonderland Ave., Hollywood 46, Calif.

CB WPE QSL Cards, Finest Quality, Multicolor, 10¢ For Samples Radio Press, Box 24, Pittstown, New Jersey.

INVESTIGATORS! Do your own sound work. Write for free brochure of latest electronic equipment. WJS Electronics, 1130 N. Highland Ave., Los Angeles 38, Calif.

C/B-SWL Goodies. Illustrated List. 10¢ 1Q-5226 Lee-Deck Box 105 E Westfield, Mass.

RUBBER Stamps personal or Business write. N. Albergo 121-18 Rockaway Blvd. South Ozone Park 20, N.Y. INVESTIGATORS, write for free brochure on latest subminiature electronic listening devices. Dept. 4A, Ace Electronics 11500 NW 7th Ave., Miami 50, Fla.

TELEPHONE Extension in your car. Answer your home telephone by radio from your car. Complete diagrams and instructions \$2.00. C. Carrier Co., 5880 Hollywood Blvd., Hollywood 28, Calif.

TELEPHONE Voice Switch (LS-500). Actuates automatically and unattended any tape or wire recorder. Pictorial installation instructions included. \$23.75. Post Paid US. WJS Electronics, 1130 N. Highland Ave., Los Angeles 38, Calif.

POLICE Radar Detector and legal jammer. Stop before those radar speed traps. Easy to build for less than \$10; used with your car radio. Complete construction details \$3.75. C. Carrier Co., 5880 Hollywood Blvd., Hollywood 28, Calif.

CB-Now use just one mobile antenna for both CB and broadcast radio-even at the same time! OZCO 1-10'er Signal Divider guaranteed unsurpassed! Only \$5.95 postpaid. Free literature. Ozco, Canaan, Connecticut.

SMALL Set Builder's big information catalog-25c, refundable. Laboratories, 1131-L Valota, Redwood City, California.

CRYSTAL Radio, Earphone; \$3.95 M. O. To, Box 533, Mankato, Minn.

ENGRAVED 5"x2" call plate. \$1.25 postpaid. Ovodock, 6831 Glenloch, Philadelphia 35.

"COMMUNICATIONS, Teletype, unusual surplus bargains. Free flyer, MDC, 923 W. Schiller, Phila. 40."

MILLIVOLTMETERS. Government Surplus Equipment. Catalog. Steller, 624 Drummwood, McMinnville, Oregon. DETECT police radartraps before they detect you with early warning Radar King. Plans \$1.00 refundable on kits \$19.95 or wired units \$29.95. Wardell Smith, 65 Glenwood Road, Upper Montclair, New Jersey.

CBERS—Boost Heath GW-10 sensitivity three "S" units with our easily wired, inconspicuously installed SK3-RF preselector. Complete kit, \$8.99; wired, \$11.99; postpaid. Holstrom Associates, Box 8640-PE, Sacramento 22, Calif. (GW-11 owners, others, inquire.)

HAMS, SWL'S—Tunable 3.5-30 megacycle "SK-20-RF" preselector invigorates general coverage receivers 20-DB without modification. Complete, easily constructed kit with built-in power supply just \$18.98 postpaid. Holstrom Associates, Box 8640, Sacramento 22, Calif.

BARGAINS! Used CB, amateur equipment! List 10¢. Brands, Sycamore, Illinois.

CB'ERS dual conversion adapter kit, all parts, schematic pictorial; hear only the channel you tune. For HE-15, 15A; Tr-800, 910 etc. \$14.95, with tubes \$16.95. For HE-20, 20A; Mark VII \$15.50, with tubes \$17.50 or \$5.00 deposit plus C.O.D. Bainbridge Radio 2649 Bainbridge Ave., New York 58, N. Y.

CBERS Noise Limiter Installed in Minutes \$9.95 Postpaid, Larson 10132 E. Warren Detroit, Mich. 19Q1062.

GARAGE Door Operators \$59.95. Rugged chain drive automatic units. Highest quality. Free

GARAGE Door Operators \$59.95. Rugged chain drive automatic units. Highest quality. Free literature. Demsco, Inc., Sebring 27, Ohio.

WE Specializing in Radio City Pro. Test Equipment Service. Manual—\$2.50. Diagrams \$2.00. C.J.S. Electronics, 745 W. Wilkes-Barre St., Easton, Pa,

"TELEPHONES-Antique, French, Modern, Any Model-Also parts & Misc. Telephone Equipment of all Kinds-Price List 35c-Delta, Box 2262, Dallas 21, Texas." 800 Radio & T.V. tubes left from servicing, 30% of list. Miller 241-19-145 Ave., Rosedale 22, N. Y.

REMOTE for citizen band set. Will fit all major brands. Very simple installation. Kit form \$39.95. Fully wired \$59.95. Send for complete listing of our other big citizen band values. Western Communications Company, 3285 Mission, San Francisco 10, California.

TRANSISTOR Broadcaster, Transmits voice or music to nearby radio. For fun or profit. Complete except Battery \$2.50. Details Free. Capitol Commodities, 4757 Ravens-wood, Chicago 40, Illinois.

FREE! Illustrated Catalog of Electronic Parts Wholesale Prices. Capitol Commodities, 4759 Ravenswood, Chicago 40, Illinois.

CB-QSL-SWL cards. Samples 10c. Include your personal picture on cards. No extra Cost. Signal, Adams County, Manchester, Ohio.

POLICE Radar Detector—New Low Cost Circuit—Plans \$1.00 from Radet, P.O. Box 7432, Cleveland 30, Ohio.

\*\*FREE-R.C.A., G.E. etc. tubes catalog. Discount to 75% from list. Picture tubes at 75c inch up. Parts, parts kits at 1/10 original cost. Needles, tube testers, silicons, seleniums, 7" TV bench test tube: \$6.99-and more." Arcturus Electronics Corp., PE, 502 22nd Street, Union City. Naw Lorsey. City, New Jersey.

"STOP guessing! Build accurate Bridge for L-C-R measurements. Details free." Lawrence, 3820 Purdue, Hous-

ton 5, Texas.

GARAGE Door Operator Kits-Edwards famous KR-50 kit. GARAGE Door Operator KITS—Edwards famous KR-50 kit. Easily assembled and installed. Available with or without remote car control. Thousands sold. Priced from \$59.95. Write for literature. Edward T. Fink Co., Inc., 284 Nepperhan Ave., Yonkers, N. Y., Dept. PE.

#### WANTED

TRIGGER-W9IVJ. We Buy Shortwave Equipment For Cash. 7361 W. North, River Forest, Ill., Phone PR 1-8616. Chicago TU 9-6429.

QUICKSILVER, Platinum, Silver, Gold. Ores Analyzed. Free Circular. Mercury Terminal, Norwood, Mass.

OLD Canadian Coins, Electronic Parts, Stamps, Radios, Etc. Send What you Have to: Howard A. Little, Bonavista, N.F.L.D.

#### HIGH-FIDELITY

DISGUSTED with "Hi" Hi-Fi Prices? Unusual discounts on your High Fidelity Requirements. Write Key Electronics, 120 Liberty St., New York 6, N. Y. Cloverdale

DON'T Buy Hi-Fi Components, Kits, Tape, Tape Recorders until you get our low, low return mail quotes: "We Guarantee Not To Be Undersold." Wholesale Catalog Free. Easy time payment plan, 10% down—up to 24 mos. to pay. Hi-Fidelity Center, 220 PC-E 23 St., New York 10, N. Y.

PROMPT Delivery, Lower Prices. Amplifiers, Tape Recorders, Tuners, etc. No Catalogs, Individual Quotes. Compare. L. M. Brown Sales Corp., Dept. P, 239 E, 24 St., N. Y. 10, N. Y.

PRICES? The Best! Factory-Sealed Hi-Fi Components? Yes! Send for free catalog. Audion, 25P Oxford Road. Massapequa, N. Y.

RECORDERS, Components. Free wholesale catalogue. Carston, 125-P East 88, N. Y. C. 28.

"BUY Direct From Factory" 34 Watt Stereo Amplifier \$50.00, 17 Watt Hi-Fi \$29.95, Complete American made. Satisfaction Guaranteed, Details Free, Boulevard Electronics, 4755 Ravenswood, Chicago 40, Illinois.

EICO MX99 FM Multiplex Autodaptors—fresh stock for immediate delivery—Kit \$39.95, Wired \$64.95 postpaid if check included wth order or we wil ship COD. Westpacific Distributing, 1301 N.W. Glisan, Portland 9, Oregon.

#### TAPE AND RECORDERS

SELF-Hypnosis may help you many ways. New tape or LP-record teaches you quickly, easily! Free literature. McKinley Company, Box 3038, San Bernardino, California.

TAPE Recorders, Hi-Fi, components, Sleep Learning Equipment, tapes. Unusual Values. Free Catalog. Dress-ner, 1523PE, Jericho Turnpike, New Hyde Park, N. Y.

SAVE 30% Stereo music on tape. Free bargain catalog/ blank tape/recorders/norelco speakers. Saxitone, 1776 Columbia Road, Washington, D.C.

RENT Stereo Tapes—over 2,500 different—all major la-bels—free catalog. Stereo—Parti, 811-G Centinela Ave.. Inglewood 3, California.

4/TR Stereo Tapes—bought, sold, rented, traded! Free Catalog/Bargain closeouts. Columbia, 9651 Foxbury, Rivera, California.

UNIQUE listening you'll never forget. Tacit tapes. 600' or 1200'. List and sample \$1.25. Audio Artists, Box 12672, Tucson, Arizona.

BECOME Code Expert fast, easily, using your tape recorder. Complete set of tapes to 14 WPM with instructions. \$9.95 Central Research B4 Box 237, Kirksville,

MYLAR recording tape special, 1.5 mil, 1200', 7" reel, professional quality by major U.S. manufacturer, individually boxed, guaranteed—5 for \$9.00, 10 for \$16.00. 10c per reel postage. West Pacific Distributing Co., 1301 N.W. Glisan, Portland, Oregon.

#### PATENTS

PATENT Searches, \$6.00. For free Information Record, and "Information Inventor's Need, write: Miss Heyward, 1029 Vermont Avenue NW, Washington 5, D. C.

#### INVENTIONS WANTED

INVENTIONS wanted. Patented; unpatented. Global Marketing Service. 2420-P 77th. Oakland 5, Calif.

INVENTORS seeking cash or royalties for patented, unpatented inventions or ideas, write: Casco, Mills Bldg., Washington 6, D.C.

#### GOVERNMENT SURPLUS

JEEPS \$278, Airplanes \$159, Boats \$7.88, generators \$2.68, typewriters \$8.79, are typical government surplus sale prices. Buy 10,001 items wholesale, direct. Full details, 627 locations, procedure only \$1.00. Surplus, Box 789-C9Z, York, Penna.

GOVERNMENT Surplus—How and where to buy in your area. Send \$1.00 Surplus Information (PE) Headquarters Building, Washington 6, D. C.

GOVERNMENT Surplus, Radios, Jeeps, Walkie Talkies, Oscilloscopes, Ham Gear. Buy Direct. Send For Depot Locations & Procedures. 50c—Delta Box 2262-P-Dallas 21 Texas.

#### INSTRUCTION

EARN \$150 Week Mechanical, Electronics Drafting. Send \$2 First Lesson, \$25 Complete Home Study Course. Prior, Inc., 23-09 169th Street, Whitestone 57, New York.

LEARN While Asleep, hypnotize with your recorder, phonograph. Astonishing details, sensational catalog free! Sleep-Learning Association, Box 24-ZD, Olympia, Wash-

TROUBLE-Shooting Made Easy Professional Electronic Technician Secrets Revealed, complete method. \$1.00. Signature Publications, 3150 El Cajon, San Diego 4. California,

#### PHOTOGRAPHY-FILM. EQUIPMENT, SERVICES

FREE Photo Novelty Mirror or button with roll, 12 jumbo prints 40¢. EEDY, 5533H Milwaukee Avenue, jumbo prints Chicago, Illinois.

SCIENCE Bargains—Request Free Giant Catalog "CJ"

144 pages—Astronomical Telescopes, Microscopes,
Lenses, Binoculars, Kits, Parts. War surplus bargains.
Edmund Scientific Co., Barrington, New Jersey.

Always say you saw it in-POPULAR ELECTRONICS

#### STAMPS AND COINS

FOR Sale—Newfoundland Stamps! 100 Fine Newfoundland Stamps—\$1.00. 100 all different—\$3.50. Harry Phillips Sales, Bonavista-2S, Nfld, Canada.

TOPS! Fascinating coin collection from Cameroons, Formosa, Vatican, etc. and foreign banknote. Catalog Price over \$1.50! Only 10¢ with exciting coin approvals! Littleton Coin Company, Littleton T-12, New Hampshire.

GIGANTIC Collection Free! Includes triangles, early United States, animals, commemoratives, British Colonies, high value pictorials, etc. Complete collection plus big illustrated magazine all free. Send 5¢ for postage. Gray Stamp Company, Dept. Z2, Toronto, Canada.

NEW Approval Service—300 world-wide stamps only 35¢ to serious collectors with request for approvals. Special selections for beginners, Martin Stamp Co., 2662 West 2nd Street, Brooklyn 23, N.Y.

SELLING entire personal stamp collection. All foreign. Good condition. Assorted packets of 50-25¢ and selfaddressed, stamped envelope. Popular Electronics, Box 107, One Park Avenue, New York 16, New York.

200 DIFFERENT U. S. Stamps \$1.00 Approvals included. Shelron, Box 907-J, New York 8, N. Y.

FREE! North America Plus 87 Foreign Flag Stamps. Big valuable collection of all-different, genuine stamps from Greenland (North Pole), St. Pierre, Newfoundland, Canada—picturing Eskimos, Indians, scarce 1867 Confederation, Northern Territories, Nova Scotia. United Nations. U.S.—Ancient 19th Century; first Ship & Plane; rare Whooping Crane; Pony Express; etc. Also, complete set Colonial & Civil War Commemoratives. Plus colorful flag stamps of 87 foreign countries. Extra! Big Bargain catalog. Approvals. Send 10c for mailing. Kenmore, Milford EF-305, New Hamp.

#### LEATHERCRAFT

FREE "Do-It-Yourself" Leathercraft Catalog. Tandy Leather Company, Box 791-B44, Fort Worth, Texas.

#### PLASTICS

NEW Liquid Casting Plastic, clear, colors. Embed real flowers, butterflies, photos, coins. Send 25¢ for two hand-books "How to Cast Liquid Plastics" and "How to Make Extra Money at Home." Castolite, Dept. C-108, Wood-stock, Illinois.

#### BUSINESS OPPORTUNITIES

BUY Direct from factories. Appliances, cameras, watches! Free details! Cam Co., 436 PE Bloomfield Ave., Verona, N. J.

VENDING Machines—No Selling, Operate a route of coin machines and earn amazing profits. 32-page catalog free. Parkway Machine Corporation, Dept. 12, 715 Ensor St., Baltimore 2, Md.

**ELECTROPLATING** equipment and supplies. All types for home work shops. Free Catalog. HBS Equipment Division, 3445 Union Pacific, Los Angeles 23, Calif.

MAKE \$25-\$50 Week, clipping newspaper items for pub-lishers. Some clippings worth \$5.00 each. Particulars free. National, 81-EG, Knickerbocker Station, New York City.

FREE Book "990 Successful, Little-Known Businesses." Work home! Plymouth—455R, Brooklyn 4, New York.

SECOND Income From Oil Can End Your Toil! Free Book And Oilfield Maps! National Petroleum, Panamerican Bldg.—ZD, Miami 32, Florida.

EARN \$3.00 hour—home sparetime. Easy Pump Lamps assembling, No canvassing. Write: Ougor, Cabot 15, Arkansas.

MAKE Money Making Leathergoods 1148 Ideas, Free information. Tandy Leather Co., Box 791-G2, Fort Worth,

I MADE \$40,000.00 Year by Mailorder! Helped others make money! Start with \$10.00—Free Proof. Torrey, Box 3566-N, Oklahoma City 6, Oklahoma.

FREE LITERATURE: \$50 Weekly, "Clipping Local Newspapers." Crystalco 28-CPE3, Millburn, New Jersey.

#### EDUCATIONAL OPPORTUNITIES

ENGINEERING Education for the Space Age. Northrop Institute of Technology is a privately endowed, nonprofit college of engineering offering a complete Bachelor of Science Degree Program and Two-Year accredited technical institute curricula. Students from 50 states, many foreign countries. Outstandingly successful graduates employed in aeronautics, electronics, and space technology. Write today for catalog—no obligation. Northrop Institute of Technology, 1179 West Arbor Vitae Street, Inglewood 1, California.

DETECTIVE Profession. Home Study. Lapel pin, Certificate, Future. Box 41197-AG, Los Angeles 41, Calif.

BACCALAUREATE Degree Correspondence Course Directory: \$2.00. College Research, North Highlands 3, Calif. BE A Memory machine. Earn \$3700.00 yearly extra. Research Center, Box 7192-I, El Paso 23, Texas.

#### EMPLOYMENT INFORMATION

HIGH Paying Jobs in Foreign Lands! Send \$2.00 for complete scoop! Foreign Opportunities, Box 172, Columbus 16, Ohio.

EARN Extra money selling advertising book matches. Free samples furnished. Matchcorp, Dept. MD-12, Chicago 32, Illinois.

FLORIDA Employment Opportunities. Send One Dollar To Jobs, Box 367, Melrose, Florida.

#### MISCELLANEOUS

INDEPENDENT Thinkers-investigate Humanism! Write American Humanist Association, Dept. PE, Springs, Ohio.

WRITERS!-Free list of top-notch USA markets for short stories, articles, books and plays. Write for your free copy today! Literary Agent Mead, 915 Broadway, N. Y. 10. PRINTING Presses; type, Supplies. Lists 4¢. Turnbough Service, Mechanicsburg, Pa.

YOUR Name and Address on your own Quality Rubber Stamp. Was \$1.80 Now \$1.00. Gottfried, 732 Sackman St., Brooklyn 12, N. Y.

PUBLISH your book! Join our successful authors: publicity advertising promotion, beautiful books. All subjects invited. Send for free manuscript report and detailed booklet. Carlton Press, Dept. ZDD, 84 Fifth Avenue, NYC 11.

PEACH Brandy-Cherry Cordial-Wine-Beer-old rare formulas for personal use. Send \$1.00. Research Enter-prises, Dept. D, 29 Samoset Road, Woburn, Mass.

CUT and Restore—Ancient Hindu rope trick, 50¢. J-Ru Enterprises, Box 43, Dept. A1, Palmyra, N. J.

"STAMMER-Stutter-No More." (Dr. Young.) Write: Gaucho, Box 9309-E8, Chicago 90.

"GIANT Arms." Dr. Young's, D.C. Revolutionary discovery. \$2. Satisfaction or refund. Gaucho, Box 9309-E8, Chicago 90.

BORROW \$100 to \$1,000 By Mail—Loans for any purpose. Small monthly payments. Write for loan application. American Loan Plan, Dept. PE-3272, City National Bldg., Omaha 2, Neb.

HYPNOTIZE Unnoticed, quickly, effortlessly, or refund! Thousands satisfied! \$2. Timner, Box 244, Cedarburg, Wisc.

SOMEONE "borrowing" your personal copy of Popular Electronics each month? You ought to be taking advantage of Popular Electronics' convenient re-sale plan. Sell copies in your store . . . perform a good service for your customers . . . with no risk involved. For details, write: Direct Sales Department, Popular Electronics, One Park Avenue, New York 16, New York.

WANT to buy good equipment and accessories? Place a low-cost classified ad in this space. For information, write: Martin Lincoln, Popular Electronics, One Park Avenue, New York 16, N. Y.

WHATEVER your needs, Popular Electronics classified can solve them. Simply place an ad in these columns and watch your results pour in.

## Buy Your Tubes Direct...from RAD-TEL The Leading "DIRECT-BY-MAIL" Tube Company up/to 75% OFF...RAD-TEL'S Quality Brand-New Tubes

1-Year Guarantee-One-Day Service- Over 500 Types in Stock



#### FREE!

- Send For New Tube & Parts Catalog
  - Send For Trouble Shooting Guide

					200	J 65 3 67 5 6			Seas.	ALL STREET, ST	THE RESERVE OF THE PARTY.
MUL VECTIVE	TER WITH	ANY OTHER M	All ORDE	R TUBE COMPAN'	Y TELEVISION OF THE PERSON OF	EACH TUBE I	NDIVIE	DUALLY & ATT	TRACTI	VELY BOXED & BR	ANDED RAD-TEL
MOI WILITIN	IED MILLI	WALL OLITER IN	ME OUDE	A COLUMN TO SERVICE	5 35		Total Section	7			
Qty. Type	Price	Qty. Type	Price	Qty. Type P	rice !	Qty. Type P	rice	Qty. Type F	rice	Qty. Type Price	Qty. Type Price
OZ4	.79	5CL8	.76	6BJ7	.79	6EY6*	.75	12AE6	.43	12EN6 .78	1908 1.14
1AX2	.62	5CM8 *	.90	6BK7	.85	6F5GT	.39	12AE7	.94	12EZ6 .53	1978 .80
183	.79	5008	.84		1.00	6FE8	.75	12AF3	.73	12F8 .66	21EX6 1.49
1005	.55	5CZ5*	.72	6BN4	.57	6GH8	.80	12AF6	.49	12FA6 .79	25AV5 .83
163	.79	5EA8	.80	6BN6	.74	6GK6*	.79	12AJ6	.46	12FM6 .43	25AX4 .70
113*	.79	5EU8	.80		1.05	6GN8°	.94	12AL5	.45	12FR8 .91	25BK5 .91
1K3*	.79	516	.68		1.00	6H6	.58	12AL8	.95	12FX8 .85	25BQ6 1.11
1R5	.62	5T8	.81	6BS8	.90	6J5GT	.51	12AQ5	.60	12GC6 1.06	25C5 .53 25CA5 .59
154	.59	5U4	.60	6BU8	.70	6J6	.67	12AT6	.43	12J8 .84	25CA5 .59 25CD6 1.44
155	.51	5U8	.81		1.02	6K6	.63	12AT7	.76	12K5 .65	25CU6 1.11
114	.58	5V3	.90		1,15	6L6	1.06	12AU6	.51	12L6 .58 12SA7 .92	25DN6 1.42
104	.57	5V6	.56	6BY6	.54	6N7	.98	12AU7	.60 .41	12SA7 .92 12SF7 .69	25EH5 .55
1U5	.50	5X8	.78	6BY8	.66	654	.51	12AV6	.75	12SH7 .49	2516 .57
1X2B	.82	5Y3	.46	6BZ6	.55	6SA7GT	.76	12AX4	.67	12517 .67	25W4 .68
2AF4	.96	6A8G	1.20	6BZ7	1.01	6SG7GT	.41 .49	12AX7	.63	12SK7 .74	32ET5 .55
2BN4	.64	6AB4	.46	6BZ8	1.09	6SH7GT	.88	12AY7	1.44	12SL7 .80	32L7 .90
2EN5*	.45	6AC7	.96	6C4	.43	65K7GT	.74	12AZ7	.86	12SN7 .67	35B5 .60
3AL5	.42	6AF3	.73	6086	.55	6SL7GT	.80	12B4	.63	12507 .78	35C5 .51
3AU6	.51	6AF4	.97	6CD6	1.42	6SN7GT	.65	12BA7	.84	1207 .62	3516 .57
3AV6	.41	6AG5	.68	6CE5*	.57	6\$07	.73	12B06	.50	12V6 .53	35W4 .42
3BA6	.51	6AH4	.81	6CF6 6CG7	.61	6T4	.99	12BE6	.53	12W6 .69	35Z5 .60
3BC5	.54	6AH6	.99	6CG8	.77	6T8	.85	12BF6	.44	12X4 .38	36AM3* .36
3BE6	.52	6AK5	.95 .47	6CK4*	.70	6U8	.83	12BH7	.77	17AX4 .67	50B5 .60
3BN6	.76		.78	6CL8	.79	6VG6T	.54	12BK5	1.00	17BQ6 1.09	5005 .53
3BU8	.78	6AM8	.53	6CM6	.64	6W4	.60	12BL6	.56	17006 1.06	50EH5 .55
3BY6	.55	6AR5	.55	6CM7	.66	6W6	.71	12BQ6	1.06	17W6 .70	50L6 .61
3BZ6 3CB6	.55	6AS5	.60	6CM8*	.90	6X4	.39	12BR7	.74	18FW6* .49	70L7 .97
3086	.52	6AS6	.80	6CN7	.65	6X5GT	.53	12BV7	.78	18FY6* .50	7025 .69
30G4*	.85	GATG	.43	6008	.84	6X8	.80	12BY7	.77	18FX6* .53	807 .70
3DK6*	.60	- GATB	.79	6CR6	.51	7A8	.68	12BZ7	.75	19AU4 .83	11723 .61
3016	.50	GAU4	.82	6CS6	.57	7AU7	.61	1205	.56	19BG6 1.39	
304	.63	6AU6	.52	6CS7	.69	7B6	.69	12CN5	.56	New Tube Types	Offered by Rad-Tel*
305	.80	6AU7	.61	6CU5	.58	7EY8*	.73	12CR6	.54		
354	61	6AU6	.87	6CU6	1.08	7F8	.90	12CU5	.58	COTOLALL	

7N7

757

8AU8

8AW8

8BQ5

8CG7

8CM7

8CN7

8CS7

8CX8

8EB8

8SN7

9CL8

11CY7

12AB5

12AC6

12A4

.69

.83

.93

.60

.68

.93

.94

.66

.79

.75 .60

.55

.49

SPECIAL! New Low Prices RAD-TEL POWER TRANSISTORS

SET TESTED\* — Family 2N155. 2N178, 2N242, 2N255, 2N256. 49c 2N307, 2N554, etc.

SET TESTED\*—Family 2N173, 2N277, 2N441, 2N442, DS501.

SET TESTED\*—General replacement in Transistor Radios and experimenters projects. Ba. 29c

\*Set tested in Amer. Car Radio. All Transistors PNP Germanium. Factory tested to Rad-Tel specifications.



6AV6

6AW8

6AX4

6AX5

6AX7

6AX8

6BA6

6RA8

6BC5

6BC7

6BC8

6BD5

6BE6

6BF5

6BF6

**6BG6** 

**6BH6** 

**6BH8** 

.61

5.8

1.01

1.10

.61

.79

.86

.52

.86

1.01

.83

.97

.79

.83

354

3V4

4RD7

4B77

4BZ8

**4CS6** 

**4DT6** 

5AM8

5AN8

5AQ5

5AS8

5AT8

5AV8

**5BC8** 

5BE8

**5BK7** 

5BQ7

**5BR8** 

5BT8\*

5CG8

.66 .74

.64 .92

.50

.61

.94

97

1.25

.55

.90

44

1.66

.65

6CY5

6CY7

6DA4

60B5

60B6

6DF6

6DG6

6DK6

60N6

6006

**60T6** 

6DT8

6EAB

SER5

6FR8

6EM5

6EM7

6EU8

.70

68

.69

.51

.58

.59

1.10

.53

.79

.79

.94

.76

TERMS: 25% deposit must accompany all crders, balance COD. Orders under \$5; add \$1 handling charge plus postage. Orders over \$5 plus postage. Approx. 8 tubes per 1 lb. Subject to prior sale. No COD's outside continental USA.

12006 1.06

12CX6 12D4\*

120B5

12DE8

120L8

12006 1.04

12057

120T5\*

120T7\*

12DT8\*

120117 1.01

12076

12ED5 12EG6

12EK6

12EL6

12EM6

12DW8\* .89

.54

.69

.75

.85

.79

.79


.79

.69

.54

.50

PRINTED IN U.S.A.





This rugged power supply with heavy duty vibrator is the heart of e.c.i. Courier 1's versatility for mobile or base use. It is one of five key components in the Courier 1 unitized chassis . . . and offers built-in 110 volt power for base station use and built-in 12 volt power for mobile use. Add to this an extremely effective noise limiter plus cadmium plated metal parts for marine use. Want more good reasons why CB experts say Courier 1 is great? See for yourself. Check these features:



write for free brochure \$189.50 Slightly higher west of Rockies

- 12 CHANNEL TRANSMITTING
- 23 CHANNEL TUNABLE RECEIVE
- 4 POSITION FIXED RECEIVE
- BUILT-IN SQUELCH
- LOWEST NOISE FRONT END (NUVISTOR) FULLY MODULATED (100%)
- MORE THAN 3 WATT OUTPUT
- BETTER THAN 15 WATT CAPABILITY
- FRONT PANEL RF GAIN CONTROL
- BUILT-IN "S" & "RF" METER
- ELECTRONIC SWITCHING (NO RELAYS)
   ENTIRE UNIT SLIDES OUT ON TRACKS

(Limited to 5 watts input by present FCC regulations)

electronics communications, inc. 325 no. macquesten pkwy. mt vernon, n.y.

## If you can't afford a Fisher tuner...



## build one!

Fisher FM tuners have always been reasonably priced considering their unsurpassed sensitivity and matchless overall design—but, even so, not everyone can afford them. If economic considerations have thus far deterred you from buying the very finest, the new Fisher KM-60 StrataKit solves all your problems in exchange for a few evenings of entertaining and instructive work. It incorporates Fisher FM engineering at its most advanced, including built-in Multiplex and sophisticated wide-band circuitry—yet it costs almost one-third less than the nearest equivalent Fisher-built tuner.

This spectacular saving involves absolutely no risk, even if you are 'all thumbs.' With the StrataKit method of kit construction, an expert technician and a totally unskilled person will get exactly the same end result. You assemble your StrataKit by easy, error-proof stages (strata), each stage corresponding to a particular page in the Instruction Manual and to a separate transparent packet of parts. Major components come already mounted on the chassis, and wires are pre-cut for every stage—which means every pagel You can check your work stage-by-stage and page-by-page,

before you proceed to the next stage. There can be no last-minute 'surprises'—your success is automatic.

In the KM-60 StrataKit, the front-end and Multiplex circuits come pre-aligned. The other circuits are aligned by you after assembly. This is accomplished by means of the tuner's laboratory-type d'Arsonval signal-strength meter, which can be switched into each circuit without soldering.

The KM-60 is the world's most sensitive FM tuner kit, requiring only 0.6 microvolts for 20 db quietingl (IHFM-standard sensitivity is 1.8 microvolts.) Capture ratio is an unprecedented 2.5 db; signal-to-noise ratio 70 db. The famous Fisher 'Golden Cascode' RF stage plus four IF stages and two limiters take most of the credit for this spectacular performance and for the superb rejection of all spurious signals. Distortion in the audio circuits is virtually non-measurable.

An outstanding feature of the Multiplex section is the exclusive Stereo Beam, the Fisher invention that shows at a glance whether or not an FM station is broadcasting in stereo. It is in operation at all times and is completely independent of the tuning meter.

Everything considered, the Fisher KM-60 StrataKit is very close to the finest FM tuner that money can buy and by far the finest you can build. Price \$169.50\*.

The ideal companion unit is the Fisher KX-200 80-watt stereo control-amplifier StrataKit, \$169.50\*.

\*Walnut or mahogany cabinet, \$24.95. Metal cabinet, \$15.95. Prices slightly higher in the Far West.

### FROM:

Ist CLASS PERMIT No. 493 L. I. C., N. Y.

#### **BUSINESS REPLY MAIL**

No Postage Stamp Necessary If Mailed In The United States

Postage will be paid by

FISHER RADIO CORPORATION 21-52 44th DRIVE LONG ISLAND CITY, N. Y.

## FREE!

MAIL POSTAGE-FREE CARD

The complete Fisher StrataKit catalogue plus sample pages from a typical StrataKit Instruction Manual. MAIL TODAY! We pay postage.

