# All About Hi-Fi Enclosures

# POPULAR NOVEMBER 1959 ELECTRONICS

35 CENTS

I-FI . HAM RADIO . SWL . TEST GEAR

TELEMETERING-How Our Satellites Talk Back

THE ELECTRON MICROSCOPE-How It Works

Build a: SUPERSONIC NOISE GENERATOR

TRANSISTOR HI-FI PREAMP



# **65** 2 65

# HIM MES Berry R Haired These kits were developed with famous

SOUTHWEST RESEARCH INSTITUTE

and are a TRUE BASIC SCIENCE COURSE

- The 8 instruction manuals are expertly written, clearly illustrated - exciting, interesting,
- WITHOUT PREVIOUS EXPERIENCE you can complete every pro ject and gain a valuable, comprehensive science background.

EASY - FUN - EDUCATIONAL



These 8 Kits Make Up a Valuable, Versatile Science Laboratory

Containing Standard Parts by:

SYLVANIA, MALLORY, G. E., PYRAMID, STACKPOLE, YRIM AND OTHER RELIABLE MANUFACTURERS

Retail value of parts alone is over

FIFTY DOLLARS

congratulations

MEMBERS ARE

ENTHUSIASTIC!

Please accept my congratulations on the thoughtful study that must have gone into the planning of your Science Series.

The AMERICAN BASIC SCIENCE CLUB offers this

Exciting New Hobby for Everyone

Low Cost SCIENCE LABORATORY Over 100 Fascinating Projects with

SOUND

ELECTRICITY HEAT ELECTRONICS LIGHT ATOMIC ENERGY

# COMPLETE LABORATORY COMES IN 8 KITS . . . ONE A MONTH SUPPLIES ALL THE EQUIPMENT FOR ALL THE FOLLOWING:

#### FIECTRICAL EXPEDIMENTS

Educational fun with Flectra-Magnets Transformer, Galvanometer. Rheo-tiat. Relay, Valimeter, Wheatstone Bridge, and other electric equipment.

#### PHOTOELECTRIC EYE

toelectric Cell, Exciter lamp — Electronic Relay, Everything you need to control motors, bells, alarms, and do other light beam experiments.

#### CODE PRACTICE SET

Signal Oscillator, Key and Flasher ... the complete outfit to learn to receive and transmit the Morse Code .. the first step to o Ham License

#### RADIO SERVICE EQUIPMENT

All the parts to build your awn Radio Signal Tracer and a Probe Light Continuity Tester, Both pieces are involvable in radio servicing.

#### PHOTOGRAPHY LAB

Complete dark room equipments Printer — Enlorger — Electronic Timer — Safe Light — Developing Trays and supply of paper and chemicals.

# ATOMIC RADIATION EXPM. Check radioactivity of ores and do radiation experiments with sensitive Electroscope. Sample radioactive sources of Radium, Uranium included.

ULTRAVIOLET LAMP Produce dozzling color effects with invisible "black light", Used extensive by for crime detection, mineralogy and science and industrial research, Fluorescent Tracer Chemical included:

#### RADIO RECEIVER

A sensitive three tube Regenerative Radio that has its own DC power supply. Plugs into regular 115 vol AC outlet. Complete with Head Sel

# MICROPHONE

A sensitive carbon-bullon micro-phone that greatly amplifies unsus-pected naise. Also adoptable for use with your radio transmitter.

A variable pulse nean light.
"Freezes" motion of rapidly vibrating or rotating objects for close study and checking frequencies, RPM.

# SOUND EXPERIMENTS waves, resonance and pitch. Includes Variable Frequency Oscillator,

Sonomeler and Laud Speaker. SLIDE PROJECTOR Takes 16mm and 35mm slides, sharp focusing, convection caoled, G.E. Projection Lamp included, Also ad-

#### aptable as a Projection Microscope. SPINTHARISCOPE

Gives you a blown up ringside view of the brillions explosions of disintegrating radium atoms ejecting alpha particles at 11,000 miles per second.

# HEAT EXPERIMENTS

Study the Molecular Theory of heat using 2 Thermameters, Thermastat, 3 foot Gas Thermameter and special Microscope arrangement that shows the effect of Molecular Movement

#### SPECTROSCOPE

Fascinating optical Instrument used to identify and analyze substances by observing the spectrum of their flame. Spectrum charts are included.

#### **ELECTRONIC EXPERIMENTS**

Explore functions of vacuum tubes and other electronic components. Build an Electronic Switch—Amplifier and other experimental circults

# BROADCAST TRANSMITTER

Sends clear transmissions of both code and voice to nearby radios. Can be used with your microphone, record player, or code oscillator.

#### TELESCOPE

A mounted astronomical Telescope high quality ground lens enables you to examine details of the moon's surface and distant objects.

#### MICROSCOPE

High and low power, precision ground lens, Subslage tight and Polarizer. Adoptable for photomicrog-raphy in connection with Photo Lab.

#### ATOMIC CLOUD CHAMBER

See illuminated trocks of speeding nuclear particles emanating from rodioactive Alpha source and mysterious cosmic rays from outer space.

# WEATHER STATION

Aneroid Borameler, Cup Anemometer that electronically measures wind speed. Sling Psychrometer, Humidity

# ALL THE EQUIPMENT FOR ALL THE ABOVE-only $^{5}29^{\circ\circ}$

SEND S OO WITH ONLY

COUPON

PAY \$ 945 FOR EACH KIT YOU RECEIVE

IONE A MONTH FOR 8 MONTHS

SOLDERING

IPON with second Kit 13

Your Satisfaction or Your Money Back ... AND you may cancel at any time without obligation.

These "no risk" assurances because we know you will be ...

FOR SAFETY!

PHOTOGRAPHY

MICROSCOPY The World Beyond Your Lans

ULTRAVIOLET

SURPRISED! AMAZED! **DELIGHTED!** 

WEATHER

Forecosting

HAM LICENSE

RADIO-TV Servicing

Circuits are low voltage

supplied by isolation transformer that

comes with

first Wit.

Designing and offering this com-plete laboratory to the public at such a low price is a notable service to our society.

R. M. Helm

Professor of Physics East Carolina College Greenville, N. C.

AMERICAN BASIC SCIENCE CLUB, Inc. San Antonio, Texas

AMERICAN BASIC SCIENCE CLUB, Inc. 501 East Crackelt, San Antonie 6, Texas Start sending me A.B.S.C.'s "Home Science Lah" in eight kits, one

each menth. If not satisfied on inspection of first kit I may return it for immediate refund. (I choose plan checked.) ( ) I enclose \$2.00 and will pay \$3.45 plus COD postage on arrival

(1) Lenclose \$2.00 and will pay \$3.35 pius \$4.00 possage on arrivation each kit. I may cancel unshipped kits at any time.
(1) Lenclose \$29.60 as full payment, Possage Paid, for all 8 kits. I may cancel any time and get full refund on unshipped kits.

NAME		
------	--	--

STREET

FREE! These 6 Auxiliary Textbooks

W. B. Axtell, President W. Va. Institute of Technology Montgomery, W. Virginia

CITY STATE MAIL COUPON TODAY

# HI-FI STEREO by LESA

Custom Crafted in the Renowned Italian Tradition of Unsurpassed Quality and Lasting Beauty!

# AUTOMATIC STEREO CHANGER

4-speed, pre-wired for mono and stereo.
Automatic size intermix. Flutter, wow and rumble of broadcast standards. Smooth action, 6-second change cycle. Guaranteed jam-proof.
Universal plug-in head. Heavy duty
4-pole motor. Precisely balanced, no-resonance, no-feedback tone arm.
Model CD2/21, audiophile net \$39.95



Big quality performance, small size, small price. Plays all size records, pre-wired for mono and stereo. Automatic stop at end of record play. Turntable speeds accurately controlled, constant to within 1.5%. Balanced elastic suspension mounting.

Model 4V3/11, audiophlie net \$23.25




Photos Courtesy Italian State Tourist Office









### PORTABLE STEREO SYSTEM

New and exciting! The LESAPHON Hi-Fi phonograph and companion LECOSTEREO amplifier-speaker. With CD2/21 changer and powerful sound system for brilliant monaural reproduction.

LECOSTEREO unit simply plugs in for superb stereo with single point volume control.

Lesaphon Model 57/SA, audiophile net Lecostereo Model 1/SA, audiophile net

\$105.95 \$ 53.95



SEND FOR FREE LITERATURE AND NAME OF NEAREST DEALER Electrophono & Parts Corp.,

530 Canal St., N. Y. 13

78

Name\_\_\_\_ Address\_\_

Zone

A

# POPULAR ELECTRONICS

NOVEMBER

1959



**VOLUME 11** 

NUMBER 5

Electronic Features and New Developments         Telemetering—Vital Link to the Stars	41 57 59 63 67
Audio and High Fidelity Inside the Hi-Fi Loudspeaker Enclosure	45 53 62 70
Electronic Construction Projects Sine-Wave Test Generator	49 50 76 76 79
Monthly Features Carl and Jerry	38 71 73 77 88 112
Departments Notes from the Editor	8 10 16 24 30

# NOW! FIVE GIANT MANUALS SHOW YOU EVERYTHING YOU NEED TO EARN TOP PAY IN ELECTRICAL WORK...

0

FREE

for

# Be an Expert in PRACI ELECTR

Study these books at home in your spare time! Bring them with you on the job! They show you everything you need to increase your earnings as electrician — even if you're now a complete beginner!

THE McGRAW-HILL ELEC-TRICIAN'S PRACTICAL LI-BRARY was written for YOU-to bring you the modern knowledge and expert skills it takes to suc-ced in this big-money field.

Five giant volumes — with 2415 pages and 1481 illustrations — bring you the latest circuit diagrams, time-saving techniques, trouble-shooting guides, etc., for every type of installation and servicing job.

### WRITTEN BY SPECIALISTS

Five noted authorities (each a specialist in his own field) teach you electricity from the ground up — showing you the why as well as the how.

Well as the how.

Everything is explained, simply and thoroughly with the help of hundreds of diagrams and actual examples. You see ways of solving specific problems in farm, residential, and industrial installations. You practice with step-y-step plans, diagrams, estimating, materials lists. You go right inside generators, motors, transformers, converters, motor controllers, etc., and find how they tick, how to operate them efficiently, and how to fix them so they stay fixed.

First you review basic funda-mentals; then go along through electrical circuits, electrical ma-chines, motor controllers, and every type of electrical wiring. A whole volume is devoted to "Mathematics for Electricians," which every electrician should know if he is to hit the top in this rewarding and fast-growing field.

#### A LIFETIME OF TRAINING

There is more in this five-vol-ume library than most electri-cians gather in a lifetime of trial-and-error experience. No matter whether you are a beginner or an old "pro," the knowledge in the Electrician's Practical Li-brary will give you a tremendous advantage — by making it pos-sible for you to go after the highest-paying work.

J. J. O'Connor, Associate Editor of "Power" says: "This library will go a long way toward helping acquire good electrical know-how." William H. Crouse, formerly of Delco-Remy says: "It will back up the practical electrician's experience, develop his ability most quickly."

#### EXAMINE ALL FIVE VOLUMES FREE


Send the coupon below to receive all five books for free examination. Read them; look upspecific problems; make any test you like. If not delighted, simply return them. Otherwise you pay only \$6.95 in ten days and \$7.00 monthly until the special low price of \$27.95 is paid. This is a saving of \$8.00 off the list price! Only a limited number of sets are available now for this free athome examination offer. So mail the coupon now. the coupon now.

#### TAX DEDUCTIBLES

If you now derive any income from working with electricity — either full time or spare time — this is a legitimate income tax deduction.

# BE YOUR OWN BOSS!

Set your own hours, your own vacations as an independent electrical contractor. Start right now on the road to financial security by mailing the coupon below,



# THE ELECTRICIAN'S PRACTICAL LIBRARY

5 volumes, 2415 pages. Partial contents: Vol. 1. ELECTRICAL CIRCUITS. By Charles S. Siskind. AC and DC. Ohm's Law. Inductance. Circuit Analysis. Waves. Much

Vol. 2. MATHEMATICS FOR ELECTRICIANS, 3rd Ed. By Martin H. Kuehn. Equations. Slide Generator Problems. Kirchoff's Rules. Laws. Etc.

Vol. 3. PRACTICAL ELECTRICAL WIRING, 5th Ed. By H. P. Richter. Farm. Residential. Industrial. Underwriter's Codes. Timesaving Ideas. Lighting. Etc.

Vol. 4. ELECTRICAL MACHINES, 2nd Ed. By Charles S. Siskind. Dynamos, Generators. Converters. Transformers.

Vol. 5. CONTROLLERS FOR ELECTRIC MOTORS. 2nd Ed. By Henry D. James and L. Edwin Markle. Speed Control. Braking. Starting Converters, Transformers, etc.

# 1481 ILLUSTRATIONS MAKE EVERYTHING CLEAR AS A-B-C



FROM THIS... Simple, mechanically strong spice. The Library starts you at the beginning with sound funda-

... TO THIS

Diagram for reversing drum controller. You learn to read and understand the most complex circuits.



1

\$8 SAVE

while special low price is still in effect. Mail coupon today!

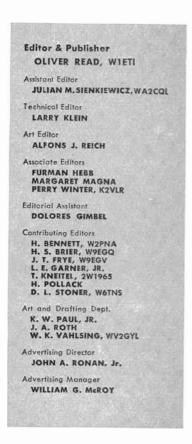
## THIS COUPON SAVES YOU \$8.00

# McGRAW-HILL BOOK CO., Dept. PEL-11 327 West 41st St., New York 36, N. Y.

Send-for free examination-the 5-volume ELEC-TRICIAN'S PRACTICAL LIBRARY I will send \$6.95 in 10 days, then \$7 monthly for 3 months. (A total saving of \$8.) Otherwise I will return Library in 10 days and owe pothing.

days and o	we nothing.
Name .	
Address	

City.....Zone....State. Employed by ..... CHECK HERE if you prefer to enclose first payment or complete payment WITH this coupon. Same 10-day return privilege for prompt refund. PEL-11



ZIFF-DAVIS PUBLISHING COMPANY, One Park Ave., New York 16, N. Y. William B. Ziff, Choirman of the Board (1946-1953); William Ziff, President; W. Bradford Briggs, Executive Vice President; Michael Michaelson, Vice President and Circulotion Director; Hershel B. Sarbin, Vice President; Howard Stoughlon, Jr., Treasurer.





BRANCH OFFICES: Midwestern Office, 434 S. Wabash Ave., Chicago 5, Ill., Jim Weakley, advertising monager; Western Office, 215 W. 7th St., Los Angeles 17, Calif., Don Cena, Western Manager.

Foreign Advertising Representatives: D. A. Goodall Ltd., London; Albert Milhado & Co., Antwerp and Dusseldorf.

# POPULAR ELECTRONICS

Average Net Paid Circulation 266,479

This month's cover photo by Bruce Pendleton Equipment shown: National NC-303 receiver, Barker & Williamson 5100-B transmitter, and Cornell-Dubiller "Ham-M" beam rotator, supplied by Harrison Radio Corporation

# COMING NEXT MONTH



# (ON SALE NOVEMBER 24)

Electric trains have become almost as much a symbol of the Yule season as Santa Claus and the Christmas tree; in the December issue, POPULAR ELECTRONICS will show you how to add a Citizens Band Remote Control to your "O" or "O-27" gauge setup. Other construction projects will include a money-saving dry cell rejuvenator and a "quick-mount" mobile antenna mount adapter. (See page 120.)

You'll also meet computer expert Jim Stewart, ace trauble-shaater for Remington Rand's New York office; although he's had no college training, Jim has risen to the top of his profession in just five years. And if you're a tape recorder fan, you'll want to read an article which reports on portable tape recorders—how good they are, how portable they are, and what they cost.

SUBSCRIPTION SERVICE: Forms 3579 and all subscription correspondence should be addressed to Circulation Department, 434 South Wabash Avenue, Chicago 5. Illinois. Please allow at least four weeks for change of address. Include your old address as well as new—enclosing if possible an address label from a recent issue.

CONTRIBUTORS: Contributors are advised to retain a copy of their manuscripts and illustrations. Contributions should be mailed to the New York Editorial Office and must be accompanied by retuin postage. Contributions will be handled with reasonable care, but this magazine assumes no responsibility for their safety. Any copy accepted is subject to whatever adaptations and revisions are necessary to meet the requirements of this publication. Payment covers all author's, contributor's and contestants rights, titles, and interest in and to the material accepted and will be made at our current rates upon acceptance. All photos and drawings will be considered as part of material purchased.



to help You learn

RADIO - TELEVISION - RADAR

NOW . . . at hame in your spare time you can get the very kind of training and subsequent Employment Service you need to get started toward real earnings in one of today's brightest opportunity fields— TELEVISION-RADID-ELECTRONICS. Now that Electronics is entering so many new fields, here is a chance of a lifetime to prepare to cash in on its remarkable growth.

DeVry Tech's amazingly practical home method enables you to set up your own HOME LABORATORY. You spend minimum time to get maxi-mum knowledge from over 302 practical projects, using the same type of basic equipment used in our modern Chicago and Toronto Training Centers!

# DeVry Tech Provides EVERYTHING YOU NEED ...

-to help you muster TV-ELECTRONICS. In addition to the home laboratory and easy-to-read lessons, you even use HOME MOVIES—an ex-clusive DeVry Tech advantage. You watch hidden actions . . . see electrons on the march. Movies help you to learn faster . . . easier ... better.

#### LABOFATORY TRAINING

Full time day and evening training programs in our modern Chicago and Toronto Laboraare also available. MAIL COUFON TODAY for facts.

#### BUILD and KEEP Valuable TEST EQUIPMENT

As part of your training, you build and keep a fire Jewel-Bearing Vacuum Tube VOLTMETER and a 5-inch COLOR OSCIL-LOSCOPE-both high quality, needed test instruments.

#### **EFFECTIVE** EMPLOYMENT SERVICE

Get the same Employment Service that has helped so many DeVry Tech graduates get started in this fast-growing field.

"One of North America's Foremost Electronics Training Centers"

Accredited Member of National Home Study Council

# DeVRY TECH INSTITUTE

Formerly DeForest's Training, Inc. CHICAGO 41, ILLINOIS

# EARN WHILE YOU LEARN

DeVry Tech's practical training helps you toward spare time income servicir a Radio and Television sets.

X CHECK These Exciting Job Opportunities:



Build and keep this BIG DeVry Enginee ed IV set-easily converted to U.H.F. (DeVry offers enother home ning, but wi the IV set.) without

TV-Radio Broadcast Technician Color Television Specialist

STATE OF STA

INCH COLOR 'SCOPE'

COLOR

Redar Operator Laboratory Technician Air ine Radio Man **Computer Specialist Quality Control Manager** Your Own Sales & Service Shop ... P\_US MANY OTHERS




# MAIL COUPON TODAY!

4141 Belmont Ave., Chicago 47, Ill., Dept. PE-11-P

Please give me your FREE booklet, "Electronics and YOU," and tell me how I may prepare to enter one or more branches of Electronics.

Name	P_EASE PRINT	Age
Street _	P_EASE PRIVI	_ Apt.
City	ZoneState	
2045	Canadian residents acdress De bry Tech of Canada,	Ltd.

November, 1959



# Notes from the Editor

HOW GOOD ARE ELECTRONIC KITS? In conversations with my ''non-electronic'' friends, the topic frequently swings over to electronics—particularly hi-fi and ham radio. Since I'm tagged as an old-timer in these fields, I bear the brunt of answering many questions of a technical or semi-technical nature. Frequently asked questions go something like this: 'Ollie, what about these electronic kits? Are they what they're cracked up to be?'' As a solder-scarred veteran of kit design and builder of many popular and new kits advertised in this magazine, I feel I know the kit situation from both sides of the fence.

From the kit designer's point of view, his job is complicated by the fact that he must consider ''tolerance'' of parts he will be working with and the technical level of the people who will be building his kit. He knows that most resistors and capacitors will range within 20% of their marked values. This means that in a design that calls for a 10,000-ohm resistor, the circuit must perform even when the resistor varies in value from 8000 ohms to 12,000 ohms. The designer must produce a unit which is so non-critical that the average person can put it together and expect top-quality results even though the individual components are off specification by as much as plus or minus 20%.


The designer must also consider the inexperienced kit builder. There's no point in using circuits where the distributed capacitance of the wiring is critical when some kits are going to be wired neatly and others will end up looking like rats' rests. Consequently, the design of the unit must be flexible enough to allow for anything short of a wrong connection being made.

Personally, in my thirty years of growing up with the kit industry, I can recall very few finished kits (of reputable suppliers) that failed to live up to advertised specifications. The great majority of the kits I have built have actually surpassed their advertised specifications. This is no doubt due to the fact that most kits are rated conservatively.

What this conservative rating means to the prospective kit builder is that he has the percentages in his favor. Barring outright wiring mistakes or a defective component, the home constructor can expect to produce a kit-built unit which will at least equal the manufacturer's specifications. And, with careful attention to good soldering and wiring techniques, he will in many cases be rewarded not only with a sense of personal satisfaction and pride of ownership, but also by a unit which performs even better than the manufacturer claimed.

Oliver Read

These men are getting practical training in NEW Shop-Labs of



ON REAL Motors-Generators Switchboards-Controls-Modern Appliances-Automatic Electronic

Control Units



TV Receivers— Black and White and Color AM-FM and Auto Radios Transistors Printed Circuits Test Equipment

prepare for today's TOP OPPOR TUNITY FIELD. Train on real full-size equipment at COYNE where thousands of successful men have trained for over 60 years-largest, oldest, best equipped school of its kind. Professional and experienced instructors show you how, then do practical jobs yourself. No pre-vious experience or advanced education needed. Employment Service to Graduates.

START NOW-PAY LATER- Liberal Finance and Payment Plans. Part-time employment help for students. GET FREE BOOK—"Guide to Careers" which describes all training offered in ELECTRICITY and TELE-VISION-RADIO ELECTRONICS—no obligation, NO SALESMAN WILL CALL.

Ceyne Electrical School, 1501 W. Congress Parkway Chartered Not For Profit • Chicago 7, Dept. 89-20

# MAIL COUPON

COYNE FIECTRICAL SCHOOL Dept. 89-2C—New Coyne Building 1501 W. Congress Pkwy., Chicago 7, III.

Send BIG FREE book and details of all the training you offer. However, I am especially interested in C T. Leufelee

	Electricity	Television		Both	Fields
No	me		_		

Address.

State

# **COYNE** offers LOW COST Training in Spare Time AT HOME

#### The future is YOURS in TELEVISION!

A fabulous field-good pay-fascinating work-a prosperous future in a good job, or independence in your own business!

Coyne brings you MODERN-QUALITY Television Home Training; training designed to meet Coyne standards at truly lowest cost you pay for training only -no costly "put together kits." Not an old Radio Course with Television "tacked on." Here is MODERN TELEVISION TRAINING including Radio, UHF and Color TV. No Radio background or previous experience needed. Personal guidance by Coyne Staff. Practical Job Guides to show you how to do actual servicing jobs-make money early in course. Free Lifetime Employment Service to Graduates.

CHARTERED AS AN EDUCATIONAL INSTITUTION NOT FOR PROFIT

1501 W. Congress Parkway . Chicago 7, Dept. 89-H2

B. W. COOKE, Jr., President Couns - the Institution behind this train-ing . . . the largest, oldest, best equipped residential school of its kind. Founded 1899.



# Send Coupon or write to address below for Free Book

and full details. including easy Payment Plan. No obligation, no salesman will call.



9

#### **COYNE Television Home Training Division** Dept. 89-H2, New Coyne Building 1501 W. Congress Pkwy., Chicago 7, III.

Send Free Book and details on how I can get Coyne Quality Television Home Training at

row	LUST	um	cusy	467	*****			
Na	me							
Ad	dress.							

State City.

November, 1959



ECC83 A PLUG-IN

REPLACEMENT FOR THE 12AX7

# MICROPHONICS:

Negligible in amplifiers requiring an input voltage of at least 50 mv for an output of 5 watts. No special precautions against microphonics necessary even though the tube is mounted in the near vicinity of a loudspeaker with 5% acoustical efficiency.

# HUM AND NOISE LEVEL:

Better than -60 db relative to 50 my when the grid circuit impedance is no greater than 0.5 megohms (at 60 cps), the center tap of the heater is grounded and the cathode resistor is by-passed by a capacitor of at last 100 mfd.

OTHER Amperex TUBES FOR HIGH-FIDELITY AUDIO APPLICATIONS:

EL84/6BQ5 9-pin power pentode; 17 W PP

High-power pentode; 100 W PP 6CA7/EL34 EF86/6267

Low-noise high-µ pentode ECC81/12AT7 Low-noise medium-µ dual triade

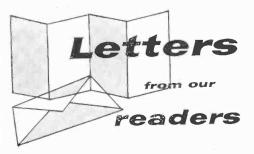
ECC82/12AU7 Low-noise low-µ dual triade

ECC85/6AQ8 High- $\mu$  dual triode for FM tuners

GZ34/5AR4 Cathode-type rectifier; 250 ma.

EZ80/6V4 9-pin rectifier; cathode; 90 mg. EZ81/6CA4 9-pin rectifier; cathode; 150 ma.





## From a Russian Ham

Greetings from Russia to all the readers of POPULAR ELECTRONICS. A 21-year-old engineer in the milk industry, I must confess that much of my spare time is spent on my favorite hobby, ham radio. I first became interested in hamming back in 1954, and after studying Morse Code at the Moscow Central Radio Club, I received my license towards the end of 1955. Since that time I have made many warm friends through ham radio contacts

In 1958 I joined the Radio Society of Great Britain. At that time I had a policy disagreement with the Moscow Central Radio Club and organized a radio club in my own district of Moscow. I am now chairman of this club, which has its own radio station. We have made a good reputation for ourselves in the short period of



time we have been active. I hope the boys in America will be QSO'ing us soon.

My home station rig at present consists of a VFO-controlled transmitter with an input of 40 watts. My receiver is a seven-tube superhet.

I want to thank POPULAR ELECTRONICS for this opportunity to say hello to American hams and DX'ers. and I send you all my best wishes and hopes for good DX'ing. Till we meet on the air someday, 73,

EUGENE W. KEN, UA3GI/UA3PE1A Moscow, U.S.S.R.

# VTVM Calibration

Recently I replaced the rectifier tube in my VTVM and decided to recalibrate the instrument. After referring to "Check Your A.C. Calibration" (August 1958 issue), I built the device and tried it out. However, when I measured the d.c. voltage across points C and D, I found it to be very

A little reflection made me realize what was the trouble: a VTVM will not measure pulsating d.c. and the small capacitor called for did not filter the d.c. adequately. The substitution of a 200-\mu ft. capacitor in its place cured the trouble completely;

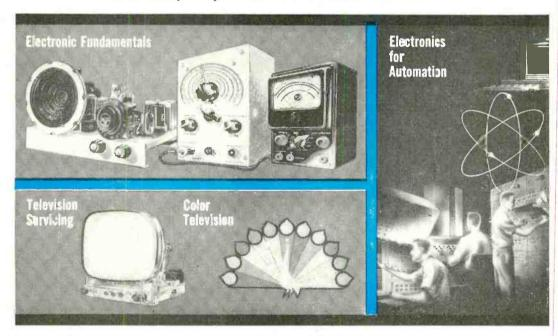
Always say you saw it in-POPULAR ELECTRONICS



# LET RCA TRAIN YOU IN ELECTRONICS

RCA Institutes celebrates Fifty Years of Electronic
Training by introducing its newest Home Study Course...
ELECTRONICS FOR AUTOMATION

... Now you have *four* comprehensive courses for your electronic training ... from basic electronic theory to the more advanced principles of color TV and Automation.



Send for our 64 page Home Study Catalog

FREE!

RESIDENT SCHOOL offers Technical Institute and Vocational School Courses in Electronics. Day and Evening classes start 4 times each year. Resident School Catalog sent free on request.

ANOTHER WAY RCA SERVES EDUCATION THROUGH ELECTRONICS RCA
INSTITUTES
INSTITU

Practical work with the very first lesson, Pay-as-you-learn, You need pay for only one study group at a time.

RCA INSTITUTES, Inc. Home Study School, Dept. PE-119

A Service of Radio Corporation of America 350 West Fourth Street, New York 14, N. Y.

Without obligation, send me the FREE catalog of Home Study Courses. No salesman will call.

Name Please print

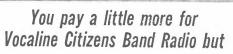
City Zone State

additional cost. No postage, no customs, no delay. Send coupon to:


RCA Victor Company, Ltd., 5001 Cote de Liesse Rd., Montreal 9, Quebec

To save time, poste coupon on postead.

November, 1959



# YOU GET A LOT MORE PERFORMANCE!



The real worth of equipment is measured by its performance—and that's where Vocaline's ED-27 Commaire outdistances them all. Compare Commaire's super-lative features with competitive equipment. It makes sense to spend a little more to get so much more!



THE MOST SELECTIVE & SENSITIVE RECEIVER Crystal-controlled—double conversion superhetrodyne. Selectivity: ± 5 kc at points 6 db down. Sensitivity: 0.1 mv.
Audio output—4.5 watts!

SILENT-AIRE SQUELCH U.S. PAT. 2,632,812 A squelch that really works!... Combines with exclusive noise suppression to assure complete silence in stand-by.

TRANSISTORIZED POWER SUPPLY

Assures service-free, reliable operation.

1/3 MORE OUTPUT

5 watts input, 3 watts output!

Plus unmatched audio circuitry to make this the bestperforming class D radio on the market...unequalled for range, signal-to-noise ratio, audio fidelity and dependability.

Supplied with microphone with coiled cord, hanger, universal mount. 2 models—115 VAC and 12 VDC; 115 VAC and 6 VDC.

WRITE FOR COMPLETE DATA
Commaire Dept. B



# Letters

(Continued from page 10)

I am passing this information along as other readers may have had the same difficulty I did.

IRVIN B. REA

Mt. Morris, N. Y.

"Side-Swiper" Swap?

■ Can any of your readers tell me where I can get one of the old-time telegraph keys called a "side-swiper"? This key did not work like the ordinary key used on c.w., and it was not a bug key. It had contacts on each side, and the lever was in the middle—the key was operated from side to side. It was popular in the 1920's and early 1930's. If anyone has an old "side-swiper" lying around, please write me. Maybe we can work out a swap.

DAVID A. CROWLEY, SR., W2FFR
14 Smith St.
Elizabeth 4, N. J.

# Museum Item?

■ Could you tell me if the old Brunswick radio, Model S-14, with hand-blown tubes, is worth anything?

GLENN KURZENKNABE Camp Hill, Pa.

Not to us! Would anyone else be interested?



# Wireless Microphone Transistor

■ Just as I got all hepped up to build the wireless microphone described in your August issue, I found that none of my catalogs carried the 2N112 transistor indicated on the schematic diagram. Is there another transistor I can use in this circuit?

Steve Batter Greencastle, Ind.

If you can't lay hands on a 2N112, either the RCA 2N140 or the Raytheon 2N484 will work satisfactorily in the wireless microphone.

**Back Copies** 

■ Over the past four years I have accumulated numerous copies of POPULAR ELECTRONICS. Now I find that I am forced to dispose of them. Rather than throw these valuable magazines away, I would like to give them to a school or radio club. They can be had for the cost of mailing.

M. C. Wood, Jr. 8018 Danbury Drive Norfolk 3, Va.

# Calling All CB'ers

For two years I have been reading your magazine from cover to cover, and I was especially pleased to see your "On the Citizens Band" column. For a long time now, I have considered the possibility of having an organization for Citizens

Always say you saw it in-POPULAR ELECTRONICS

# BIG JOB BOOM FORECAST!

# Can You Get Ready in Time?

Right now job opportunities are tight all along the line. Economists now predict a period of mild ups and downs. Look for the "big break" to come in the next three years, they say. That's when good jobs will open up as never before. And men who are preparing themselves now will ride the crest of the boom.

# DARK OUTLOOK FOR UNSKILLED WORKERS

Those with little or no training will find the going tough. Fewer openings. More competition for existing jobs. The tide is against the unskilled worker. It's getting stronger. Nor will the boom help. The new oppor-tunities will go first to the skilled, next to the semi-skilled.

# RIGGEST DEMAND IN THESE FIELDS

What's ahead? According to the best estimates, here are the industries due for the sharpest employment rise: Heavy transportation equipment. Mechanical, electrical, chemical, aeronautical and highway engineering. Industrial electronics. All metals. Business services. Natural gas and oil. Paper products. On the other end of the scale, employment may lag in agriculture and leather. Check the trends in your field. Are you prepared to switch, if necessary?

# **GETTING YOURSELF** READY-NOW

All the experts agree: Education, skill, specialized training will net the greatest rewards in the coming boom. The time you spend improving yourself is perhaps the wisest investment you can make right now. Your future success and happiness could hinge on your mastering a certain subject or acquiring a special skill. But there are obstacles. You may have a family to support. Or a job to hold down. You may feel you're too old to learn.

# HOW I.C.S. CAN HELP YOU

For the man who can take his training hard and fastwithout time off from his job or heavy expense—I.C.S. offers real advantages. A total of 259 courses to choose from (see partial list below). A spare-time method that lets you progress as rapidly as you're able. Upto-date, authoritative text material. Thorough, personalized instruction. Industry-recognized diploma to graduates. I.C.S. is the oldest and largest school accredited by the Accrediting Commission of the National Home Study Council. Its long list of successful graduates reads like "Who's Who."

Can you be ready for the next job boom? You can if you act quickly. Your first step: mark and mail the coupon below. What you do right this minute may determine how you make out in the coming boom!

# THREE FREE BOOKS TELL HOW TO MEET NEXT JOB BOOM

Get the details on the fields that offer the best jobs in the immediate future. Get these three valuable books free-(I) "How to Succeed"-pocket-size guide to advancement, (2) Sample lesson (Math.) demonstrating the I.C.S. method. (3) Opportunity catalog on the subject you check in the coupon. Just mail the coupon.

For Real Job Security-Get an I. C. S. Diploma! I. C. S., Scranton 15, Penna.

Accredited Member. National Home Study Council

# INTERNATIONAL CORRESPONDENCE SCHOOLS

				INC.
BOX 87622K, SCRA	NTON 15, PENNA.		(Partial list of 258 courses	
Without cost or obligation, sent ARCHITECTURE and BUILDING CONSTRUCTION Air Conditioning	d me "HDW to SUCCEED" and the of AVIATION Aero-Engineering Technology Aircraft & Engine Mechanic BUSIN ESS	CIVIL  ENGINEERING  Civil Engineering  Construction Engineering	Good English High School Mathematics High School Science Short Story Writing	Industrial Electronics Practical Radio-TV Engr'g Practical Telephony Radio-TV Servicing
Architecture Arch. Drawing and Designing Building Contractor Building Estimator Carpenter Builder	Accounting Advertising Business Administration Business Management Cost Accounting Creative Salesmanship	Highway Engineering Professional Engineer (Civil) Reading Struc. Blueprints Sanitary Engineer Structural Engineering Surveying and Mapping	LEADERSHIP Industrial Foremanship Industrial Supervision Personnel-Labor Relations Supervision MECHANICAL	RAILROAD Car Inspector and Air Brake Diesel Electrician Diesel Engr. and Fireman Diesel Locomotive
Carpentry and Millwork Carpenter Foreman Heating Painting Contractor Plumbing Reading Arch. Blueprints	Managing a Small Business Professional Secretary Public Accounting Purchasing Agent Salesmanship Salesmanship and Management	DRAFTING Aircraft Drafting Architectural Drafting Drafting & Machine Design Electrical Drafting Mechanical Drafting Sheet Metal Drafting	and SHOP  Diesel Engines  Ges-Elec. Welding  Industrial Engineering  Industrial Instrumentation  Industrial Metallurgy  Industrial Salety	STEAM and DIESEL POWER Combustion Engineering Power Plant Engineer Stationary Diesel Engr. Stationary Fireman
Commercial Art Magazine Illus. Show Card and Sign Lettering Sketching and Painting AUTOMOTIVE	Traffic Management CHEMICAL Analytical Chemistry Chemical Engineering Chem, Lab. Technician Elements of Nuclear Energy	Structural Drafting ELECTRICAL Electrical Engineering Elec. Engr. Technician Elec. Light and Power	Machine Shop Practice Mechanical Engineering Professional Engineer (Mech) Quality Control Reading Shop Blueprints Refrigeration and	TEXTILE Carding and Spinning Cotton Manufacture Cotton Warping and Weaving Loom Fixing Technician
Automobile Automobile Auto Body Rebuilding and Refinishing Auto Engine Tuneup Auto Technician	General Chemistry  Natural Gas Prod. and Trans. Petroleum Prod. and Engr. Professional Engineer (Chem) Pulp and Paper Meking	Practical Electrician Practical Lineman Professional Engineer (Elec) HIGH SCHOOL High School Diploma	Air Conditioning  Tool Design   Tool Making RADIO, TELEVISION General Electronics Tech.	Textile Designing Textile Finishing & Dyeing Throwing Warping and Weaving Worsted Manufacturing
Name		AgeHome Addres	3	
City	State		Working Hours	
Occupation		Canadian residents send coupor Canada Special low month	n to International Correspondence ily tuition rates to members of the	U. S. Armed Forces.

# Letters

(Continued from page 12)

Band operators. With the addition of the 11meter band to the Citizens Band, I believe that such a club is practically a necessity. I would like to hear from any readers who would be interested in such a club.

> VALE TARESKI P. O. Box 202 Bottineau, N. D.

# **SWL** Report

■ Although I have been an avid SWL for a year, I only recently became aware of your excellent magazine. I also am interested in ham radio but as yet have not gone very far in that direction.
At present I am rather limited by apartment

space as well as by equipment. My receiver is a Knight "Space Spanner" with a single-wire antenna that is looped around a double window frame in my living room. However, this arrangement has enabled me to log transmissions of from good to excellent readability and strength from 24 countries on six continents. My favorites are: Deutsche Welle, Cologne, Germany (my XYL is from Germany); Radio Berne, Switzerland; the BBC; and, to an extent, Radio Moscow. My prize receptions are from Melbourne, Australia and Radio Peking, China (with reception from Peking at R-5, S-8 in January 1959; this was a one-time reception only).

The majority of my listening is on the 19-, 25-, and 31-meter bands, with 25 meters preferred. Thirty-one is usually good also except that in the evenings Radio Canada's strong signal overpowers much of the band on my simple receiver. As for QSL's, until just lately I hadn't gone after them much but now I have my first one from Radio Rome.

> FRANK S. KOTELES Muskegon Heights, Mich.

# Multi-Purpose Tracer

■ After constructing the "Simple A.F.-R.F. Signal Tracer" described in your July issue, I discovered that this gadget is really a multi-purpose device.

I have successfully used it as a crystal set by connecting an antenna to the probe, a good ground to the clip, and hooking in a tuned circuit across the two. The tracer can also be used as a private listening unit if you connect the output of a crystal or ceramic phonograph cartridge to the input leads.

By the way, I have found that the switch used to cut the diode in and out of the circuit is not necessary since leaving it permanently connected apparently does not affect its operation in checking out audio circuits.

Have no more time for words now; I'm going to try and figure out more uses for this simple but versatile instrument.

> Louis Phillips, KN9SPD Kokomo, Ind.

That's the way to use the old noggin, Louis. If you can devise some more applications for the tracer, let us know-maybe we can go into business together!

# Introducing the Ultra-New Globe Chief Deluxe The First Word in Amateur Radio — The Last Word in Styling & Operation!"

# SELF-CONTAINED 90W TRANSMITTER, BANDSWITCHING 10-80 METERS



The Globe Chief Deluxe truly lives up to its name! Gracefully styled with the new "low look" cabinet of pleasing proportions and a tastefully designed panel, its smart, modern appearance is second to none. Improved circuitry and new components provide outstanding performance for the advanced amateur or the novice. Appearance and performance add up to value that Appearance and performance add up to value that cannot be matched anywhere. Improvements incannot be matched anywhere. Improvements include a new 1300 mmfd loading capacitor for continuous variable loading on all bands and for improved TVI and harmonic suppression, selectable keying tgrid-block or cathode); all Globe Accessories such as a VFO, screen or plate modulator may be plurged in without modifications; internal control for antenna relay; all switching functions performed by rotary switches—no unsightly or hard-to-use slide switches. Standard coaxial antenna fittings. This adds up to unsurpassed quality and value. Kit contains pre-punched chassis, all parts and tubes, and complete manual for easy assembly. Compact: 151/4x61/4x11/4". Shipping weight: 31 lbs.

Provision for Plate or Screen modulator input by simple plug-in, No modification necessary to add Globe VFO or Modulators. Built-in power supply. High quality choke input filter circuit. All cabinet edges rolled - no sharp edges.

Compact construction lends itself to vacation or Field Day use.

Novel 3-color diagrams simplify kit construction.





# HOBBYISTS: MAKE YOUR HOBBY THE KEY TO A REAL FUTURE IN THE NEW AGE OF SPACE

For you, the hobbyist, the Age of Space is the door to real opportunity, and your hobby is the key if you back it up with sound training. Here's the answer: train in the U.S. Air Force. Nowhere else will you find so broad and complete a range of Space Age specialty training. In the Air Force, the Age of Space is now. Day to day, Airmen work in rocketry, jet propulsion, guided missiles, advanced electronics and allied fields. Make your hobby your career. For full details, see your local Air Force Recruiter, or mail the coupon now.




THE FUTURE BELONGS TO THE AIRMAN

PASTE COUPON ON POSTAL CARD AND MAIL TO:

Airman Information, Dept. MP-911 Box 7608, Washington 4, D. C.

Please send me information on my opportunities in the U.S. Air Force. I am between the ages of 17-34 and reside in the U.S.A. or possessions.


Name			 
Address			
City	Zone	State	



"PHOTOTUBES" edited by Dr. A. Schure. Published by John F. Rider Publisher, 116 West 14th St., New York 11, N. Y. 96 pages. Soft cover, \$1.80.

This little book is the 33rd volume in the Rider Electronic Technology series.

Like others in this series, it packs a lot of information into a limited space. Going beyond the fundamental principles of phototubes covered in an earlier volume, the text delves into the concept of the quantum theory, luminous intensity and flux,




threshold frequency and wavelength, color sensitivity of photomaterials, phototube structure, layer emission, and many other subjects which pertain to photoelectricity.

"TELEVISION ANTENNA HANDBOOK" by Jack Darr. Published by Howard W. Sams and Co., Inc., 2201 East 46th St., Indianapolis 6, Ind. 248 pages. \$3.95.

Not many people possess the credentials necessary for writing a book on the subject of television antennas. One of the few that do is Jack Darr. A frequent contributor to POPULAR ELECTRONICS and other electronics periodicals, Mr. Darr has a well-deserved reputation as a writer who can transmit information and still inject wit and humor into everything that comes from his typewriter. He is also constantly in touch with the practical side of electronics through his TV repair shop in the thriving little community of Mena, Arkansas.

In this book, Mr. Darr thoroughly covers the subject of antenna maintenance and installation, and is particularly concerned (Continued on page 20)

The last preampamplifier vou'll ever nave to buv



a 40-watt stereo preamp-amplifier in kit form for only \$79.95 by

also available factory wired SA-40W ... \$129.95

C is the kit division of PRECISION Apparatus Co., Inc., world famous manufacturers of laboratory electronic instruments for over a quarter century.

The new PACO Model SA-40 offers you greater reserve power capacity than any other preampamplifier in its category. Its exceptional circuit design assures highly stable performance with extremely low distortion. And...the SA-40 provides maximum flexibility in any stereophonic high fidelity system present or contemplated.

outstanding specifications:

POWER OUTPUT: 20 watts per channel, 40 watts total RESPONSE: 30 cps to 90 Kc  $\pm$  1 db DISTORTION:

Harmonic — less than .2% at 20 watts per channel less than .1% at 10 watts per channel Intermodulation — less than 1 % at full rated output FRONT PANEL CONTROLS: 14 controls including

separate bass and treble controls

POWER SUPPLY: Silicon diode, low impedance for minimum distortion

EXTERNAL DESIGN: gold and satin black hooded case with panel illumination and satin gold panel

COMING SOON!



Model ST-45 AM/FM Stereo Tuner Kit matching companion for the SA-40

At leading electronic parts distributors and wherever good sound is sold.

For complete information, write to:

ELECTRONICS COMPANY, INC. 70-31 84th Street, Glendale 27, Long Island, New York

Export: Morhan Exporting Corp., 458 B'way, N.Y. 13, N.Y. Canada: Atlas Radio Corp., 50 Wingold Ave., Toronto 19, Ont.

Always say you saw it in-POPULAR ELECTRONICS



# EARN MORE MONEY...GET INTO

# TRONICS-

Learn ALL 8 PHASES in ONE MODERN HOME-STUDY COURSE

At Home - In Spare Time

# YOU GET ALL THIS NEWEST PRACTICAL EQUIPMENT

- · Parts to build a modern TV set, including all tubes plus a large screen Picture Tube
- Parts to build a powerful Superhet Receiver. standard broadcast and short wave
- Parts to conduct many experiments and build Continuity Checker, RF Ocillator, TV Circuits, Audio Oscillator, TRF Receiver, Signal Generator
- A Valuable Professional Multitester



19 BIG KITS YOURS TO KEEP

# YOUR NATIONAL SCHOOLS TELERAMA COURSE COVERS ALL 8 PHASES

- TELEVISION, INCLUDING COLOR TV
- RADIO, FM AND AM INDUSTRIAL ELECTRONICS
- SOUND RECORDING AND HI FIDELITY
- 5. PREPARATION FOR FCC LICENSE
- AUTOMATION
- RADAR AND MICRO WAVES
- 8. COMMUNICATIONS

YOU ARE NEEDED IN THE TELEVISION-ELECTRONICS-RADIO INDUSTRY! You can build a secure future for yourself if you get into Electronics NOW! Today's shortage of trained technicians creates tremendous opportunities. National Schools Shop-Method trained technicians are in constant and growing demand for high-pay jobs in Broadcasting and Communications, Electronic Research, Serv-

icing and Repair, and many other branches.

Let National Schools, a Resident Technical School for over 50 years train you for today's unlimited opportunities in electronics! Our Shop Method trains you to be a MASTER-TECHNICIAN. Completely up to date, developed by experienced instructors and engineers, your Telerama Course will teach you all phases of the industry quickly, clearly and correctly. You can master the most modern projects, such as Color TV, printed circuits - even prepare for FCC License without taking a special

course. You can handle sales, servicing, manufacturing, or make good money in your own business. SEND FOR FACTS TODAY!

EARN AS YOU LEARN, Many of our students earn their entire tuition and more in Spare Time jobs we show them how to do while learning,

YOU GET EVERYTHING YOU NEED -Clear, profusely illustrated lessons, shop-tested manuals, modern circuit diagrams, practical job projects - all the valuable equipment shown above

- many other materials and services - consultation privilege with our qualified staff, and Graduate Emstaff, and Graduate Em-Service. EVERYTHING ployment Service. EVERYTHING YOU NEED for outstanding success in Electronics.

RESIDENT TRAINING AT LOS ANGELES

If you wish to take your training in our Resident School at Los Angeles, the world's TV capital, start NOW in the world's TV capital, start NOW in our big, modern Shops, Labs and our big, modern Shops, Labs and Radio-TV Studios. Here you work with latest Electronic equipment—professionally installed—finest, most complete facilities offered by any school, let per finely instructors. Personal Expert, friendly instructors. Personal attention. Grajuate Employment attention. Grajuate Employment Service. Welp in finding home near school—and part time job while you learn. Check box in coupon for full information. COCACCION information.





Fully illustrated "Career" Rook in TV-Radio-Electronics. PLUS actual sample lesson—yours at no cost, no obligation. CLIP COUPON MOW . . . MAIL IT TODAY!

APPROVED FOR G.I. TRAINING

# TIONAL SCHOOLS

4000 S. FIGUEROA ST., LOS ANGELES 37, CALIF.

# NATIONAL SCHOOLS

TECHNICAL TRADE TRAINING SINCE 1905 LOS ANGELES 37, CALIFORNIA

GET FAST SERVICE - MAIL HOW TO NATIONAL SCHOOLS, DEPT. R2G-119

FIGUEROA ST

LOS ANGELES 37 CALLE Rush free TV-Radio "Opportunity" Book and sample lesson. No salesman will call.

222999

Check If Interested ONLY is Resident School training at Los Angelos. VETERANS: Give date of Discharge -

# knight-kits make the Big News...



see them in ALLIED'S 1960 catalog

THE WORLD'S LEADING ELECTRONIC SUPPLY GUIDE

See these and scores of other great knight-kits

FREE for it



Y-731 Deluxe FM-AM Stereo Hi-Fi Tuner (Multiplex add-In) \$87.50 only \$5 down



Y-712 Custom Superhet Citizen's Band Transceiver \$79.95 only \$5 down



Y-608 Lab AC VTVM with Automatic Range Selection. \$99.50 only \$5 down



Y-611 Lab DC Scope with Triggered Sweep and Plug-In Vertical Preamps (less Preamps) \$285.00 only \$10 down



Y-773 Super-Value 20-Watt Stereo Hi-Fi Amplifier . \$44.50 only \$2 down



T-400 400-Watt Transmitter (AM and SSB add-ins available) \$395.00 only \$10 down



Y-708 1000 Ohm/Volt Pocket Volt-Ohm-Millammeter.....\$9.95



G-30 Amateur Grid Dip Meter (1.5-300 mc) .. \$22.95 only \$2 down



Y-711 Ammeter-Voltmeter for \$10.75 Cars and Boats.



# NEW LOWEST TERMS

Only \$5 down (or less) on orders up to \$200; up to 24 months to pay. Fast handling-no red tape.

# there's a money-saving knight-kit for every need SEE PAGE AFTER PAGE OF FASCINATING KITS, INCLUDING:

#### HI-FI KITS

Stereo Deluxe Preamp 60-Watt Stereo Amplifler Stereo Control 25-Watt Amplifier 18-Watt Amplifier 12-Watt Amplifier FM-AM Tuner FM Tuner Speaker Systems and others

# HOBBYIST KITS

"Span-Master" Receiver "Space-Spanner" Receiver "Ranger" Radios "Ocean Hopper" Radio Clock-Radio Radio-Intercom 5-Transistor Portable 2-Transistor Pocket Set 2-Way Intercom **Electronic Lab Kits** Photoelectronic System,

and many others

# INSTRUMENT KITS

DC VTVM Volt-Ohm-Milliammeters 5" Oscilloscopes Tube Checkers RF Signal Generator Signal Tracer Audio Generator Sweep Generator **Battery Eliminator** Capacity Checker Transistor Checker R/C Tester, plus many others

sold exclusively by A L L E D RAD

# the Best News in electronic kits for 1960

world's easiest-to build kits

# SAVE UP TO 50%

BUILD THE BEST



Y-774 Deluxe 40-Watt Stereo Amplifler (with Center Channel) \$79.50 only \$5 down



R-100 Amateur Communications Receiver (HI-gain, with built-In Q-Multiplier) .\$104.50 only \$5 down



Y-713 Citizen's Band Transceiver \$39.95 only \$2 down BEST. by Deer

with the exclusive knight-kit

# MONEY-BACK GUARANTEE

KNIGHT-KITS are an exclusive product of Allied Radio.

Every KNIGHT-KIT meets or exceeds published specifications, or we refund your money in full.

BUY ANY KNIGHT-KIT! BUILD IT!

IT MUST PERFORM EXACTLY AS CLAIMED

OR WE REFUND YOUR MONEY!

only knight-kits have

"CONVENIENCE ENGINEERING" for easiest building...no previous electronic experience needed

Exclusive In Knights-Kits, "convenience engineering' means special attention to every detail: resistors are carded and numbered for easy selection...all parts and hardware are packaged in clear plastic bags for easy identification...wire is precut, stripped, tinned and color-coded to save time... special printed circuitry is used to eliminate complex wiring...all parts are top premium quality...you get everything—even the solder! Finally, Knight-Kit instructions are clear as crystal; step-by-step procedure and wall-sized picture diagrams make assembly a marvel of simplicity. Your final reward is proud enjoyment of the superior performance designed into your Knight-Kit.





send for the value-packed

1960 ALLIED CATALOG

Write for the 1960 ALLIED Catalog featuring the complete KNIGHT-KIT line—see the big news in electronic kits—get this leading Buying Guide for

everything in Electronics. Send for your FREE copy.

ALLIED RADIO CORP., Dept. 163-L9
100 N. Western Ave., Chicago 80, III.

Send FREE 1960 ALLIED Catalog

SEE THEM HERE

#### AMATEUR KITS

50-Watt Transmitter Self-Powered VFO 100 kc Crystal Calibrator RF "Z" Bridge Code Practice Oscillator ALLIED RADIO FLECTRONICS 1960

Pioneers in the development of the world's finest electronic kits

THE WORLD'S LARGEST ELECTRONIC SUPPLY HOUSE

Nam

Address\_

City\_\_\_\_

Zone\_\_\_State\_

November, 1959

19

# Bookshelf (Continued from page 16)

with the "how-to-do-it" aspect. Practically every antenna problem is discussed in detail, with the different solutions for each one being pointed out. The book is really loaded with worthwhile information and is highly recommended as a reference guide for TV service technicians.

"TRANSISTORS IN RADIO, TELEVISION AND ELECTRONICS" by Milton S. Kiver. Second Edition. Published by McGraw-Hill Book Co., Inc., 330 West 42nd St., New York 36, N. Y. 424 pages. \$7.95.

In the three years since this book first appeared, there have been enough changes in transistor manufacture and application to warrant the new edition. As the book is written for the technician, emphasis is on practical transistor application in radios, television receivers, and other electronic circuits. The many schematic and pictorial diagrams help the reader to understand the text. Of special interest are detailed chapters on servicing transistor equipment,

experimenting with transistors, and designing transistor amplifiers. This is one of the best books on transistors at the intermediate level.

"FROM MICROPHONE TO EAR" by G. Slot. Second Edition. Published by the Macmillan Co., 60 Fifth Ave., New York 11, N. Y. 258 pages. \$4.50.

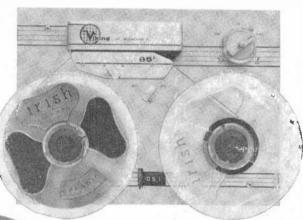
The basics of audio and hi-fi are covered in this book. The author, an engineer at the



Philips Company in Holland, writes in an admirably clear and concise style. He describes the whole process of recording and reproducing sound in layman's terms. A section on stereo is especially good—complete with many drawings

and photos. However, the book has a definite European slant and the great majority of the examples of hi-fi equipment discussed are made by Philips. It is doubt-

# WHERE THERE'S A FINE TAPE RECORDER...



# irish there's irish ferro-sheen tape

# note to VIKING owners

To insure optimum recording quality with your machine, the recommended tape is **irish** Long Play #601. Send for technical bulletin.


ORR INDUSTRIES INC. Opelika, Alabama WE'RE MAKING IT EASIER THAN EVER TO BECOME A WELL PAID RADIO-TELEVISION SERVICE TECHNICIAN

NOW - Just 5/ Starts You Training in

# RADIO-TELEVISION

the SPRAYBERRY "Learn-by-Doing" Way . .

# 25 BIG, COMPLETE KITS of PARTS & EQUIPMENT



You build this powerful two-band superhetero-dyne milio receiver.

Sample Lesson

\* \* \* \* This great industry is begging for trained men . . . to step into good paying jobs or a profitable business of their own! Our new plan opens the doors of Radio-Television wide to every ambitious man who is ready to act at once!

Men by the thousands ... trained Radio-Television Service Technicians ... are needed at once! Perhaps you've thought about entering cians... are needed at once: Fernaps you be thought about entering this interesting, top paying field, but lack of ready money held you back. Now — just \$6 enrolls you for America's finest, most up to date home study training in Radio-Television! Unbelievable? No, the explanation is simple! We believe Radio-Television must have the additional men it needs as quickly as possible. We are willing to do our part by making Sprayberry Training available for less money down and on easier terms than ever before. This is your big opportunity to get the training you need...to step into a fine job or your own Radio-Television Service Business.

# Complete Facts Free — Act Now; Offer Limited

Only a limited number of students may be accepted on this liberal and unusual basis. We urge you to act at once...mail the coupon below and get complete details plus our big new catalog and an actual sample lesson—all free. No obligation...no salesman will bother you.

# HOME STUDY TRAINING IN SPARE TIME

Under world-famous 27-year old Sprayberry Plan, you learn entirely at home in spare time. You keep on with your present job and income. You train as fast or as slowly as you wish. You get valuable kits of parts and equipment for priceless shop-bench practice. And everything you receive, lessons and equipment alike, is all yours to keep.

# LET US PROVE HOW EASILY YOU CAN LEARN!

Radio-Television needs YOU! And Sprayberry is ready to train you on better, easier terms, that any ambitious man can afford. Just \$6 starts you! Mail coupon today...let the facts speak for themselves. You have everything to gain. Let us prove the kind of opportunity in store for you!

# SPRAYBERRY Academy of Radio-Television

1512 W. Jarvis Avenue, Dept. 105-D, Chicago 26, Illinois

# Mail This Coupon Now—No Salesman Will Call



Radio Television TRAINING PLAN STANT SE MAN

Sprayberry Academy of Radio-Television Dept. 105-D. 1512 W. Jarvis Ave., Chicago 26, III.

Please rush all information on your ALL-NEW Radio-Television Training Plan. I understand this does not obligate me and that no salesman will call upon me. Include New Catalog and Sample Lesson FREE.

NAME Age .....

ADDRESS

ZONE .... STATE.....



# provides sharp, clear TV pictures on 1, 2 or more TV sets with only 1 antenna

'straight-thru' circuit provides up to 10 db gain as a powerful one-set booster

'couple-two' circuit provides up to 5 db gain (per set) as an amplified two-set coupler

'straight-thru' circuit and B-T 4-set coupler provide no-loss 4-set distribution system

Employs new frame-grid tube 6DJ8, new circuitry to achieve highest signal gain and "lower-than-cascode" noise factor. Provides full broadband amplification covering low and high VHF channels. Features "NO-STRIP" 300 ohm terminals for positive, electrical connections in seconds. Has "on/off" switch.

Improve TV reception today on 1, 2 or more TV sets with a single antenna.



Available at parts distributors. For details write: BLONDER-TONGUE LABORATORIES, INC.

9 Alling Street, Dept. PE-11, Newark 2, N. J. In Canada: Telequipment Mfg. Co., Ltd., London, Ont. Export: Morhan Export Corp., N. Y. 13, N. Y. • hi-fi components • UHF converters • master TV systems • industrial TV cameras • FM-AM radios

# Bookshelf

(Continued from page 20)

ful that an American book would appear that failed to discuss high-power amplifiers and, in particular, the popular "screentapped" or "Ultra-Linear" circuit. But in the main it is quite a good book, and is recommended as an introduction to hi-fi and stereo.

"BUILDING THE AMATEUR RADIO STATION" by Julius Berens, W2PIK. Published by John F. Rider Publisher, Inc., 116 West 14th St., New York 11, N. Y. 128 pages. Soft cover. \$2.95.

Intended for the Novice or General Class ham who is planning to build his own sta-

tion, this book gives plans for putting together two different amateur stations, each comprised of a transmitter, receiver, power supply, control box, rack, and antenna. The Novice transmitter is a 15-watt c.w. design, and the General Class transmitter offers 50



watts on c.w. and 25 watts on voice. Also included are sections describing and explaining the many controls and features available on commercial amateur radio units.

# Free Literature Roundup

Two indispensable catalogs of electronic equipment are now available from Allied Radio and Lafayette Radio respectively. They are the 1960 catalogs, hot off the presses. For your copies, write Allied Radio Corp., 100 N. Western Ave., Chicago 80, Ill., and Lafayette Radio, 165-08 Liberty Ave., Jamaica 33, N. Y.

The latest and most complete information on how to solder aluminum is presented in a new booklet entitled "Soldering Aluminum." Types of fluxes, irons, and flames are covered, as are soldering methods such as hot plate, dip, furnace, friction, glass fiber brush, and ultrasonic methods. Copies may be obtained by writing to Reynolds Metal Co., Dept. PRD-6, Box 2346, Richmond 18, Va.

get this stereo record bonus...










# when you buy

# your new BELL stereo amplifier

4 Mercury Stereo Records free to start your record library with this Bell Stereo Amplifier



Stereo Records when you start your stereo system with a Bell Stereo Amplifier. The four outstanding records shown above have been specially chosen from the popular, new selections in the Mercury library.

All big hits. Worth nearly \$24.00.

But it's all yours - absolutely free from your Bell dealer when you buy the Bell Model 3030 - a complete 2-channel stereo amplifier. Plays stereo records, stereo tape and stereo tuner. Rated at 15 watts each channel to perform with any stereo speaker system.

And here's the biggest bonus of all. You can get this Bell Stereo Amplifier now for only \$149.95 complete with cover. See it . . . hear it . . . check its features. And while you're at your Bell dealer's, see the matching Bell Stereo Tuner that makes your stereo system complete.

Bell dealers offer this stereo tape bonus, too!

Four new 4-track 71/2 ips Bel Canto Stereo Tapes, worth nearly \$32.00 as a bonus when you buy any 4-track BELL STEREO TAPE TRANSPORT.






Sound Division · Thompson Ramo Wooldridge Inc. · Columbus 7, Ohio In Canada: THOMPSON PRODUCTS, Ltd., Toronto



# SM-0000-TH SENDING

For smooth, rhythmical sending with a bug at lower speeds, the spacing between dots must be increased. Wrap two or three



layers of solder around the vibrating keying arm, and then separate the dot-making

points as far as you can—being careful to avoid "missing." With the key thus weighted and adjusted, it is possible to send clean, crisp code at 5 wpm.—Peter Barna, Wilmington, Calif.

# OBTAINING ODD VOLTAGES

When you need "non-standard" voltages for experiments, don't forget that your tube tester is a good source of a.c. from 1 to 117 volts. All you have to do is solder two lengths of test probe wire with clips attached to pins 2 and 7 of an octal tube base. By running the tapped-off voltage through a rectifier-filter system, many useful values of d.c. voltage can be obtained.— Wm.~A.~Irvin,~Tampa,~Fla.

## TUBE MANUAL PROTECTION

If you own a paper-bound tube manual, you have probably found that the pages fall out after the manual has received a little rough treatment. Try clamping it between two thin boards, drilling through the "sandwich" with either a hand drill or an electric drill, and then putting standard notebook rings through the holes. This little operation will keep your tube manual's

# NOW YOU CAN SECURE A HIGH SALARIED • TOP PRESTIGE CAREER IN ELECTRONICS

ELECTRONICS is the fastest growing industry in America today, creating unlimited opportunities for high salaries, with rapid advancement in INDUSTRY AND THE ARMED FORCES for Bailey Trained electronic engineering technicians.

LARGE CORPORATIONS from coast to coast, and BRANCHES OF THE ARMED FORCES send recruiters to visit each graduating class at Bailey Tech, offering unusually high starting salaries.

BAILEY GRADUATES ARE BEING HIRED for such fascinating and interesting work as technical salesmen, research and development of guided missiles, electronic business machines and automatically controlled manufacturing plants, etc., also good RATINGS IN THE ARMED FORCES.

UP TO SEVEN TECHNICIANS are needed for every engineer...this, plus superior training is why Bailey Graduates are being paid more to start, and are advancing more rapidly than many men who have spent four years in training.

Resident training is easier and costs less than you may think! We provide housing and parttime jobs while in school, plus free nation-wide employment service for graduates. If you want to quickly enter America's fastest growing and most exciting industry, write for free booklet...no obligation.

BAILEY TECHNICAL SCHOOLS

1625 S. Grand . St. Louis 4. Mo.



This Minneapolis-Honeywell system controls hundreds of automatic manyfacturing operations. Experience on live equipment is emphasized at Bailey and is another reason for the tremendous backlog of high pay positions waiting BAILEY GRADUATES.

	•	-	•	-	-	•	-	•	_	-	•	ь				

Please mail immediately this free booklet without obligation

Name\_\_\_\_

\_\_\_\_\_State\_\_



# BECOME A RADIO TECHNICIAN For Only \$22.95

# 16 R

CIRCUITS AT HOME

All Guaranteed to Work!

Progressive Radio "Edu-Kit" ®

PRACTICAL HOME RADIO COURSE

# NOW INCLUDES

- **★ 12 RECEIVERS**
- \* TRANSMITTER
- \* SIGNAL TRACER
- \* SIGNAL INJECTOR \* CODE OSCILLATOR
- ★ No Knowledge of Radio Necessary
- ★ No Additional Parts or Tools Needed 2

# Unconditional Money-Back Guarantee

It is understood and agreed that should the Progressive Radio "Edu-Kit" he returned to Progressive Redio "Edu-Kit" he returned to Progressive "Edu-Kit" inc. for any reason whatever, the purchase price will be refunded in full, without quibble or question, and without delay.

The high recognition which Progressive "Edu-Kits" Inc. has earned through its many years of service to the public is due to its unconditional insistence upon the maintenance in the progressive instructional standards, and 100% adherence to its Unconditional Money-Back Guarantee. As a result, we do not have a single dissatisfied customer throughout the entire world.

YOU DON'T HAVE TO SPEND HUNDREDS OF DOLLARS FOR A RADIO COURSE

YOU DON'T HAVE TO SPEND HUNDREDS OF DOLLARS FOR A RADIO COURSE

The "Edu-Kit" offers you an outstanding PRACTICAL HOME RADIO COURSE at a rock-bottom price. Our Kit is designed to train Radio & Electronics Technicians, making the practice and servicing. This is a COMPLETE RADIO COURSE IN EVERY DETAIL.

You will learn how to build radios, using regular schematics; how to wire and solder in a professional mannier; how to service radios. You will work with the standard type of punched metal chassis as well as the latest development of Printed Circuit chassis. With and Ar amplifiers and sollers and solder to the professional mannier; how to service radios. You will construct, study and work than and a mapping and soll professional form the standard type of you will learn the basic principles of radio. You will construct, study and work to an advantage of the professional form to the profession of the professional form to the professional

#### THE KIT FOR EVERYONE

You do not need the slightest background in radio or science. Whether you are interested in Radio & Electronics because you want an interesting hobby, a well paying business or a job with a future, you will find the "Edu-Kit" a worth-while investment. Many thousands of individuals of all or thousands of individuals of all or the world or the

#### PROGRESSIVE TEACHING METHOD

PROGRESSIVE TEACHING METHOD

The Progressive Radio "Edu-Kit" is the foremost educational radio kit in the world, and is universally accepted as the standard in the field of electronics training. The "Edu-Kit and is universally accepted as the standard in the field of electronics training. The "Edu-Kit and is universally accepted as the standard in the field of electronics training. The "Edu-Kit and is the standard in the stand

# THE "EDU-KIT" IS COMPLETE

You will receive all parts and instructions necessary to build 16 different radio and electronics circuits, each guaranteed to operate. Our Kits contain tubes, tube sockets, variable, electrolytic, mica, ceramic and paper dielectric condensers, resistors, tie strips, coils, hardware, tubing, punched metal chassis, Instruction Manuals, hook-up wire, solder, etc. In addition, you receive Printed Circuit materials, including Printed Circuit chassis, special tube sockets, hardware and instructions. You also receive a useful set of tools, a professional electric soldering iron, and a self-powered Dynamic Radio and Electronics professional electric soldering iron, and a self-powered Dynamic Radio and Electronics in addition to E.C.C.-type Questions and Answers for Radio Anateur License training. You will also receive lessons for servicing with the Progressive Signal Injector, a High Fidelity Guide and a Quiz Book. You receive Membership in Radio-TV Club, Free Consultation Service, Certificate of Merit and Discount Privileges. You receive all parts, tools, instructions, etc. Everything is yours to keep.

# FREE EXTRAS

Reg. U. S.

Pat. Off.

# . SET OF TOOLS

- SOLDERING IRON ELECTRONICS TESTER

- ELECTRONICS TESTER
  PLIERS-CUTTERS
  ALIGNMENT TOOL
  WRENCH SET
  VALUABLE DISCOUNT CARD
  CERTIFICATE OF MERIT
  TESTER INSTRUCTION MANUAL
  HIGH FIDELITY GUIDE . QUIZZES
  TELEVISION BOOK . RADIO
  TROUBLE-SHODTING BOOK
  MEMBERSHIP IN RADIO-TY CLUB:
  CONSULTATION SERVICE . FCC
  ARITOTAL TON SERVICE . FCC
  ARITOTAL TICKLIBY

#### SERVICING LESSONS

You will learn trouble-shooting and servicing in a progressive manner. You will practice repairs on the sets that you considered, you will learn symptoms you considered, you will learn symptoms and car radios. You will learn how to use the professional Signal Tracer, the unique Signal Injector and the dynamic Radio & Electronics Tester. While you are learning in this practical way, you your friends and neighbors, and charge fees which will sar exceed the price of the "Edu-Kit." Our Consultation Service will help you with any technical problems you may have. Or So Popiar Pl., Waterbury, Connt., writes: "I have repaired several sets for my friends, and made noisey. The "Edu-Kit." Jud of a Course, but I found your ad and sent for your Kit."

### FROM OUR MAIL BAG

Ben Valerio, P. O. Box 21, Magna, Utah: "The Edu-Eis are wonderful. Here I am sending you the questions and also Radio for the last seven years, but like to work with Radio Kits, and like to build Radio Tosting Equipment. I enjoyed every minute I worked with the different kits; the Signal Tracer works fine. Also like to let you know that I Radio-TV Club."

Robert L. Shuff, 1534 Monroe Ave., Huntington, W. Vai. "Thought I would drop you a few lines to say that I received my Edu-Kär, and was really amazed a low price. I have already started repairing radios and phonographs. My friends were really surprised to see me get into the swing of it so quickly. The Troubleshooting Tester that comes with the Kit is really swel, and finds the trouble, if there is any to be found."

# PRINTED CIRCUITRY

At no increase in price, the "Edu-Kit" now includes Printed Circuitry. You build a Printed Circuit Signal Injector, a unique servicing instrument that can detect many Radio and TV troubles. This revolutionary new technique of radio construction is now becoming popular in commercial radio and TV sets. A Printed Circuit is a special insulated chassis on which has been deposited a conducting material which takes the place of wiring. The various parts are merely piugged in and soldered to terminals.

Printed Circuitry is the basis of modern Automation Electronics. A knowledge of this subject is a necessity today for anyone interested in Electronics.

# ORDER DIRECT FROM AD-RECEIVE FREE BONUS RESISTOR AND CONDENSER KITS WORTH ST

- Send "Edu-Kit" postpaid. I enclose full payment of \$22.95.
- Send "Edu-Kit" C.O.D. I will pay \$22.95 plus postage.
- Rush me FREE descriptive literature concerning "Edu-Kit."

# PROGRESSIVE "EDU-KITS" INC.

Progressive Building, Dept. 562D, 1184-86 Broadway, Hewlett, N. Y.



# PORT ARTHUR — COLLEGE—

ELECTRONICS • COMMUNICATIONS
RESIDENT • CO-EDUCATIONAL
AM-FM RADIO • TV STATIONS
MARINE RADIO

**TRAINING** Is the finest. Well equipped college classrooms and laboratories with AM, FM transmitters, radar and marine equipment, color fundamentals, transistors, television, camera chain, experimental laboratory test equipment, etc. used as standard part of curriculum.

PRACTICAL On-the-job-training program. College operates Radio Station KPAC, co-owner of KPAC-TV. You learn the interesting way. You learn by doing.

# G.I. APPROVED

**CO-EDUCATIONAL** You enjoy the personal growth and cultural advantages that only the American co-educational college system can provide.

LOW COST Being a non-profit vocational institution explains our low tuition rates . . . \$36 per month. Room and board at campus dormitory only \$52 per month. Monthly payments accepted.

FREE PLACEMENT SERVICE Our graduates are in demand at good salaries. We have trained men from all 49 states and abroad.

INVESTIGATE Write for illustrated booklet P-48 for further details. Classes now forming. Non high school graduates must pass entrance examination. Persons 21 years or older may be accepted on individual approval.

# PORT ARTHUR COLLEGE

PORT ARTHUR, P-881, TEXAS

# **Tips**

(Continued from page 24)

pages from being spread all over your work area. Also, the manual will be much more convenient to use since it will open out flat.—Allen Humphries, Saugus, Mass.

# JAR HOLD-ALL

Discarded jars which are fitted with spade lug bolts used to hold "cans" to a


chassis make dandy containers for spare parts. When they are hung on the wall with "L" hooks, the contents are instantly visible. Cost is low and jars of any size can be used.—

A. P. Zanelli, Tampa, Fla.



# HARDWARE HANGERS FROM SOLDER

You can make handy hardware hangers from lengths of wire solder. Just slip your soldering lugs, grommets, and socket wrench sockets over the hangers as shown and it will be easy to find whatever you happen to need. Inter-linking hooks bent in



the hanger ends keep the hardware and sockets from slipping off.—James A. Clifford, Detroit, Mich.

# TIN LITZ WIRE EASILY

A fair-sized thumbtack pushed into your work board or table makes an excellent miniature solder pot for tinning litz wire. Puddle a little solder on the head of the tack with your soldering iron and dip in the end of the wire to be tinned. The outer in-

Always say you saw it in-POPULAR ELECTRONICS



or any noises that interfere with enjoyment of music



The Constellation, Model TC-99-\$59.50



The Continental II, Model TSC-840-\$49.50



The Coronation II, Model TSC-740—\$42.50
\*The Conquest II, Model TSC-640—\$38.50



Transcription Turntable, Model 4TR-200-\$49.50



Manual Player, Model TP-59-\$29.95



Every Collaro stereo record player is built with typical British attention to every detail. They are precision engineered and rigidly tested to give truly professional performance and the ultimate in operating convenience. Here are some of the more important features that make Collaro the logical choice for stereo or monophonic records. • Performance specifications exceed NARTB standards for wow, flutter and rumble — with actual performance test reports accompanying each model TC-99. • Extra-heavy, die-cast, non-magnetic turntables (weighing up to 8½ lbs.). Extra-heavy weight is carefully distributed for flywheel effect and smooth, constant rotation. • Shielded four-pole motors are precision balanced, screened with triple interleaved, shields to provide extra 25 db reduction in magnetic hum pick-up. • Detachable five-terminal plug-in head shells (on TC-99, TSC-840, TSC-740, TP-59) provide two completely independent circuitry, • Transcription-type stereo tonearms are spring-damped and dynamically counterbalanced to permit the last record on a stack to be played with virtually the same low stylus pressure as the first. • All units are handsomely styled, available with optional walaut, blond and mahogany finished bases or unfinished utility base. There's a 4-speed Collaro stereo record player for every need and budget! Prices slightly higher in the west. For free catalog on the Collaro line, write to: Rockhar Corporation, Dept. PE-11 Mamaroneck, N. Y. (\*Not shown. Similar in appearance to The Coronation.).

# **Learn at Home**

in your spare time
to Fix Electric
Appliances



# **Better Pay—More Opportunities**

Get into a field where there is important work and opportunity for the trained man. Millions of electric appliances are sold every year. Every wired home now has an average of 8. Many of them need service and repair. Owners pay well to have them fixed quickly, properly. This is your opportunity for a better job, your own part time or full time business. NRI can gire you the training you need, at home, in your spare time.

# Spare Time Earnings Start Soon

Soon after starting you will be able to earn extra cash fixing toasters, clocks, fans, vacuum cleaners, etc., for neighbors and friends. Keep your job while learning and earning. Put spare time to work for you. Work in your basement, garage, spare room. You'll be amazed how easily, quickly you, too, can start earning many extra dollars. NRI shows you how. Even before you finish training your spare time earnings may pay for the course and equipment.

# NRI Sends Tester to Learn and Earn

You need proper equipment to service today's automatic appliances. With this course you get parts to build professional type, multi-use Appliance Tester. You learn to use it. Takes guess work out of servicing. Mail coupon for FREE book and Sample Lesson. See how easy it is to learn. Find out about NRI—a school that for

more than 40 years has been training men, through home study, for success, good pay jobs. Our reputation, record, experience back up this course. Address National Radio Institute, Dept. D4M9, Washington 16, D. C.



	Mail this NOW!
l	NATIONAL RADIO INSTITUTE Dept. D4M9, Washington 16, D. C. Send me Lesson and Book Free. No Salesman will call.
	NameAge
ļ	Address
1	CityZoneState

# Tips

(Continued from page 26)

sulation will char off, and with a little manipulation you'll have a beautiful tinning job.—John Bachtell, Woodhaven, L. I., N. Y.

# REJUVENATING DRY CELLS

If you ever want to squeeze a few more hours of service out of some dry cells that have had it, try giving them a drink—not whisky, but just plain water! Drill a few small holes near the top of a cell and then soak it in water for awhile. Sometimes this will cause the chemicals in the dry cell to revive and the cell will come back to life. Frequently a good drink of water administered in this fashion will mean up to 20 or more hours of useful service from an apparently dead cell.—Russell C. Boe, Houston, Texas.

# KEEP ALLEN WRENCHES HANDY

You can keep your Allen wrenches or drills handy in a "holster" made from a 35-mm. film can or a frozen fruit juice con-

tainer. If the can is packed with a small roll of corrugated cardboard, it will hold the wrenches neatly. Fasten a shade roller bracket to the lid of the can for shop wall mounting; this bracket makes a convenient holder, yet the can may be readily removed and placed in a tool



box for use outside of the shop.—Glen F. Stillwell, Manhattan Beach, Calif.

# SIMPLE PHONE TIP CONNECTION

The next time one of your phone tips breaks off, simply bend the end of the flexible foil phone cord wire over the end of an ordinary wooden match, and then push the matchstick into the sleeve of the phone tip. Break off the matchstick close to the end of the tip and push the insulation up against it. This procedure will result in a tight-fitting reliable connection.—Art Trauffer, Council Bluffs, Iowa.—50—





Accredited by the National Home Study Council

good training doesn't cost . . . it pays!





FCC License

(Commercial)

Get Your FCC License Quickly

We Guarantee to train you Your FCC License

# Get all 3 FREE

# We guarantee to train you until you receive Your FCC License

-or your money back

The Master Course in Electronics will provide you with the mental tools of the electronics technician and prepare you for a First Class FCC License (Commercial) with a radar endorsement. When you successfully complete the Master Course, if you fail to pass the FCC examination, you will receive a full refund of all tuition payments.

Cleveland Institute training results in job offers like these:

# Radio Operators

TWA has opportunities for radio operators with a 2nd class license or better. Must be able to type at least 35 wpm. Free transportation for self and family. Vacation and many other benefits.

# Electronic Technicians

Goodyear Aircraft Corp. has openings for electronic technicians, to work as assistants to engineers on developmental electronics projects such as missile systems, radar, antennas and analog computers.

# And our trainees get good jobs

"Investment in training really pays off"
"I am now employed by the Western Electric Company as an electronic tester. My status as a student of Cleveland Institute was an important factor in my being employed. Knowledge gained through the course has proved amazingly helpful and affords me a feeling of complete confidence."

T. E. Spence, Greensboro, N. C.

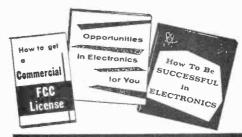
# Cleveland Institute of Electronics

4900 Euclid Ave.

Desk PE-58

Cleveland 3, Ohio

November, 1959



# Cleveland Institute of Electronics

Dock PE-58 4900 Fuclid Ave Cleveland 3 Ohio

	cild Ave., Cleveland 3, Ol
STEEL STATE SEEN SOME STATE COME STATE SEEN SEEN	2 1962 1955 1368 1000 1090 1000 1000 1260 12
Please send Free Bookle get ahead in Electronics experience in Electronic	. I have had training or
Military	Broadcasting
Radio-TV Servicing	Home Experimenting
Manufacturing	Telephone Company
Amateur Radio	Other
are you now engaged?	Electronics are you interested?
Name	Age
Address	
City	ZoneState
	Zone State PE-58

29

2

NAME OF TAXABLE PARTY.

N

100

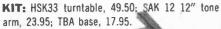
1

1

100

THE REAL PROPERTY.

E





... there's only one choice you need to make




If you have decided to go real hi-fi and want the security of professional playing equipment, then naturally you'll step up to a GRAY türntable and arm combination.

Whether you choose the custom deluxe factory assembled units or the economical precision kits, you get all the engineering extras exclusive with GRAY.

GRAY stands for superb engineering and highest value for those who need the best.

exclusive GRAY features







Oversized platter and bearing assembly

GRAY


High Fidelity Division

DEPT. P, 16 ARBOR ST., HARTFORD 1, CONN.



## CITIZENS BAND KIT

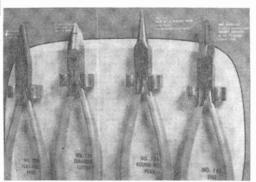
The "Custom Dispatcher" Citizens Band transceiver kit has recently been announced by *Chickasha Electronics, Inc.*, 828 Chocktaw Ave., Chickasha, Okla. Both the transmitter and the receiver circuits are



crystal-controlled, and squelch and noise limiting is incorporated. Power input is 5 watts; sensitivity, 1 microvolt. The transceiver operates on 6 or 12 volts d.c., or 117 volts a.c. Price, \$69.95, the kit is furnished complete with all parts, a microphone, and crystals.

# **ELECTRONICS PLIERS**

Four pairs of Channellock pliers especially designed for all types of electronics work have recently been introduced by Champion DeArment Tool Company, Meadville, Pa. Design features include long-reach jaws and handles, precision-matched



jaws and points, and hand-honed, hardened cutting edges. The line includes a pair of flat-nose pliers (\$3.10), a diagonal cutter (Continued on page 34)

Always say you saw it in-POPULAR ELECTRONICS

# LAFAYETTE'S 1960 CATALOG 308 GIANT SIZED PAGES

Our 39th Year
The Complete Catalog Featuring
"The Best Buys In The Business"

FOR THE NEWEST AND FINEST IN
STEREOPHONIC HI-FI EQUIPMENT AND SYSTEMS

- TAPE RECORDERS PUBLIC ADDRESS SYSTEMS
- AMATEUR EQUIPMENT INDUSTRIAL SUPPLIES
- MINIATURE COMPONENTS & RADO & TY TUBES AND PARTS
- EXCLUSIVE LAFAYETTE TRANSISTOR & HI-FI KITS

Send for Lafayette's FREE Catalog—the most complete up-to-the-minute electronic supply catalog crammed full of everything in electronics at our customary down-to-earth monay-saving prices.

CONTAINS HUNDREDS OF EXCEUSIVE LAFAYETTE ITEMS
NOT AVAILABLE IN ANY OTHER CATALOG OR FROM
ANY OTHER SOURCE — SEND FOR YOUR COPY NOW!

A "must" for the economy minded hi-fi enthusiast, experimenter, hobbyist, engineer, technician, student, serviceman and dealer.

# Leaders in Hi-Fi

The most complete selection and largest stocks of hi-fi components and systems—available for immediate delivery at the lowest possible prices. Save even more on Lafayette endorsed "best-buy" complete systems.



EASY FAY TERMS Available on orders over \$20
Only 10% down-Up to 18 months to pay



Latayette
"Everything in Radio
Electronics"

Radio



LAFAYETTE RADIO, Dept. IK-9
P.O. Box 222, Jamaica 31, N. Y.
SEND FOR THE WORLD'S LEADING ELECTRONICS,
RADIO, T.V., INDUSTRIAL, AND HI-M GUIDE

Send FREE LAFAYETTE Catalog 600

Name
Address
City. Zone. State.



This superb system will and a new dimension in living to your home with all the excitement and realism of a live concert. The new Lafayette and realism of a live concert. The new Lafayette LA-250, 50-watt stereo amplifier (25 watts each channel) forms the heart of this outstanding stereo his phonograph music system—the features, versatility and advanced circuitry of this unit are second to none. Also included is the famous Garrard RC121/11 intermix 4-speed automatic record changer with full manual or automatic operation supplied with your choice of stereo cartridges—the new GE VR-22 (.7 Mil) diamond stereo cartridge, Shure M7D (.7 Mil) diamond stereo cartridge, Shure M7D (.7 Mil) diamond stereo cartridge. Supplied with the Lafayette wood base cut for the RC121 in your choice of finishes. These outstanding components are coupled ELIPTOFLEX ishes. These outstanding components are coupled

with the 2 famous free edge Lafayette SK-58 12" Coaxial speakers with built-in crossover network and brilliance level control. System supplied with plugs, cables and simple instructions.
Shpg. wt., 67 lbs.

HF-681 Hi-Fi STEREO PHONO SYSTEM with 

HF-683 Same as HF-681, but with 2 Lafayette Eliptoflex Series Bookshelf Enclasures (please specify finish). Shpg. wt., 143 lbs. 22.99 Down, 15.00 Monthly ...... Net 229.95

HF-682. Stereo AM-FM-Phono System. Same as HF-681 but including the new Lafayette LT-50 stereo tuner. Shpg. wt., 85 lbs. 28.75 Down, 17.00 Monthly Net 287.50

# Unquestionable Economy-Elegant Styling



(OPTIONAL)

LAFAYETTE

GARRARD RC121/TE WOOD BASE

TAFAVETTE SK-58

● 36-WATTS MONABRALLY-18 WATTS PER CHANNEL ● FREQUENCY RESPONSE 15-30,000 CPS ± 1 DB • UNIQUE "BLEND" CONTROL O CONCENTRIC CLUTCH-OPERATED VOLUME CONTROL . DUAL CONCENTRIC BASS AND TREBLE CONTROLS 4-EE84 TUBES IN PUSH PULL

This exciting new amplifier kit combines dual preamplifiers and dual 18 watt power amplifiers on one compact chassis. Instant selection from monophonic to stereophonic is provided by the turn of a switch. An amazing new 'Blend' control gives continuously variable channel separation from full monophonic to full stereo. The concentric clutch-opera de volume control offers independent or simultaneous level advolume control orrers undependent or simultaneous level adjustments of both channels. Dual concentric bass and treble controls furnish 4 independent fonal adjustments. Harmonic distortion less than 0.15% at normal listening level. 1. M distortion is less than 3%. Hum and noise 70 db below rated output. Complete - Shna. Wt., 24 lbs. Complete with cage, legs and detailed instructions Shpg. Wt., 24 lbs. KT 236 Stereo Amplifier Kit 5.25 Down .......Net 52.50

# DELUXE 70 WATT BASIC AMPLIFIER

KT-400 IN KIT FORM 69.50

IA-250 COMPLETELY WIRED 94.50



CONSERVATIVELY RATED AT 70 WATTS . INVERSE FEEDBACK . VARIABLE DAMPING . METERED BALANCE AND BIAS ADJUST CONTROLS . AVAILABLE IN KIT AND WIRED FORM

Here's ultra-Stability in a 70 watt basic power amplifier em-Here's ultra-Stability in a 70 watt basic power amplifier employing highest quality components. Features matched pair KT 88's and wire range linear Chicago output transformer, variable damping control and meter for its and balance. Frequency response 10-100,000 cps ± 1 db. Hum and noise 90 db below full output. IM distortion less than 1½% at 70 watts, less than 9.3% below 30 watts. Harmanic distortion less than 2% at 70 watts from 20 to 20,000 cps ± 1 db. Output impedance 4, 8 and 16 ohms. Size 1½ x 10 x 7½" including case and knobs Short Wt 40 lbs. including cage and knobs. Shpg. Wt., 40 lbs. KT-400 Lafayette 70 watt Deluxe Basic Amplifier Kit com-

plete with cage and detailed assembly instructions, 6.95 Down

LA-70 Same as above completely wired and tested with cage and instruction manual 9.45 Down ......Net 94,50

# MONEY-BACK GUARANTEE

Lafayette Kits are exclusive products of Lafayette Electronics. Each Lafayette Kit must meet or exceed its published specifications, or your money is refunded in full.

# Lafayette Superior Quality Hi-Fi Kits

# 50 WATT INTEGRATED STEREO AMPLIFIER



KT-250 IN KIT FORM 64.50 LA-250

COMPLETELY WIRED 89.50

RESPONSE 17-21,000 CPS ± 1 DB (at normal listening level) . UNIQUE "BLEND" CONTROL . PREMIUM EL86 OUTPUT TUBES • 50 WATTS MONAURAL-25 WATTS EACH STEREO CHANNEL . CLUTCH-OPERATED VOLUME CONTROL SEPARATE BASS & TREBLE CONTROLS

A completely new storeo high fidelity amplifier with a high A completely new storeo high fidelity amplifier with a high quality of reproduction, remarkable versatility and new distinctive styling Full range of controls include a unique "blend" control for continuously variable channel separation—from full monaural to full storeo, 4-position Selectar, Made, Loudness and Phosing switches plus outputs for 4, 8 or 16 ohm speakers. Harmonic distortion less than 0.25%, 1M distortion less than 1% Hum and Noiso 74 db below full output. Assembly its simple—no special skills or tools required. Computer with deluxe copiner and less allo parts, study and delices. pieto with deluxe cabinet and logs, all parts, tubes and de-talled instruction manual. Shpg wt., 26 lbs.

KT-250 Stereo Amplifier Kit 6.45 down Net 64.50

LA-250 Stereo Amplifier, wired & tested-8.95 down Net 89.50 PROFESSIONAL STEREO CONTROL CENTER



KT-600 IN KIT FORM 79,50 LA-600 COMPLETELY WIRED 134.50

RESPONSE 5-40.000 CPS # 1 DB @ UNIQUE STEREO & MONAURAL CONTROL PEATURES @ PRECISE "NULL" BAL-ANCING SYSTEM . CONCENTRIC INPUT LEVEL CONTROLS

A truly professional stereo preamplifier and master audio controt center-solves every sterea/monaural control problem. Features unique Eridge Control for variable cross-channel feed Features unique Eridge Control fet variable cross-channel feed for elimination of exaggerated channel separation effects—plus controlled 3rd channel output. Has all-concentric controls—including dutch-operated Volume Balance control. Provides complete and advanced facilities for accepting, controlling and providing undistorted gain for any and all program sources. Sensitivity 2.2 mv for i voli out flow level inputs). Dual low impedance "plate follower" outputs 1500 ohms. Response 5-64,000 cps ± 1 db. Less than 0.3% | M distortion. Loss than 1.9% normanic distortion. Hum and noise 80 db below 2 volts fligh lavel inputs). Uses 7 new 7025 low-noise dual triodes. Size: 14" x 4%" x 10%". Shaps wt. 16 lbs. Complete with all parts, tubes, deluxe cabinet and detailed instruction manuel.

KT-600 Stereo Preamplifier Kit-7.95 Dawn .Net 79.50 LA-600 Stereo Preamplifier, wired and tasted-13.45 Down Net 134.50

# **Outstanding Design - Incomparable Performance**

# STEREO/MONAURAL POWER AMPLIFIER KIT



IN KIT FORM 47.50 LA-310 COMPLETELY WIRED 72.50

■ 36 WATT STEREO AMPLIFIER-18 WATTS EACH CHAN-HEL @ EMPLOYS 4 PREMIUM-TYPE 7189 TUBES @ 2 PRINTED CIRCUIT BOARDS FOR SIMPLIFIED WIRING . RESPONSE BETTER THAN 35-30,000 CPS # 1/2 DB AT 18 WATTS . LESS THAN 1% HARMONIC OR IM DISTORTION

A superb basic steree amplifier in easy-to-build kit form. Unit may be used with a stereo preamplifier to provide two 18 watt stereo channels of, at the flick of a switch, as a fine 36 watt monaural amplifier Controls include 2 input volume controls, Channel Reverse switch and Manaural-Stereo switch, Dual outputs for 4, 8, 16 or 32 ohm speakers. Input sensitivity, 45 volts per channel for full output. Tubes or 0 2-6AN8, 4-7189, GZ-34 rectifier. Size 10-9/16" d x 5\%" h x 13\%" w. Comwith cage, all parts, tubes and detailed instruction Shpp. wt., 22 lbs.

KT-310 Stereo Power Amplifier Kit-4.75 Down Net 47.50
LA-310 Stereo Power Amplifier, wired and tested-6.95 Down Net 72,50

# FM-AM STEREO TUNER KIT



KT-500 IN KIT FORM 74.50 LT-50 COMPLETELY WIRED 124.50

11 Tubes [4 dual-purpose] + Tuning Eye + Selenium rectifier provide 17 tube performance Multiplex Output for new Stereo FM @ Armstrong Circuit with Dual Limiters and Foster-Seeley Discriminator • Extreme Sensitivity and Wide Frequency Response.

A precision engineered, highly stable tuner-perfect for life. A precision engineered, highly stable tuner—perfect for life-like stereo FM-AM broadcast reception, FM reception and/or AM reception. Floatures separate tuning and valume controls for AM ond FM. Magic eye on AM and FM, plus automatic frequency confrol on FM for accurate funing—stations are "locked" in. Other deluxe features include cathode follower outputs and 5-sposition Function Selector. Efficient, broadband circuitry on AM with built-in antenna. FM section features include 2 microwells sensitivity for 30 db quieting, frequency response 20-20,000 cps ± ½ db and full 200 KC bandwidth. Two printled circuit boards make wiring simple—even for such a complex unit. Camplete kit includes all parts, deluxe cabinest a complex unit. Camplete kit includes all parts, deluxe cabinet and detailed instruction manual. Size is 13% "W x 10% "D x 4% H. Shao. wt. 22 lbs

.. Net 74.50

Net 124.50

afayette Radio

BRONX, N. Y. 542 E. Fordham Rd. FOrdham 7-8813

NEWARK, N. J. 24 Central Ave.

165-08 Liberty Ave. JAMAICA, N. Y.

PLAINFIELD, N. J. 139 W. 2nd St. PLainfield 6-4718

NEW YORK, N. Y. 100 6th Ave. WOrth 6-5300

BOSTON, MASS. 110 Federal St. HUbbard 2-7850 **AXtel 1-7000** MArket 2-1661



guide to everything in Electronics

for Experimenters, Builders, Amateurs, Servicemen, Engineers

◆KNIGHT-KITS®—Best in Build-Your-Own

and Hi-Fi enthusiasts. Save on:

●Everything in STEREO Hi-Fi

•Hi-Fi Music Systems and Components ●Tape Recorders & Phono Equipment

◆Public Address & Paging Systems

●TV Tubes, Antennas, Accessories

Amateur Station Equipment

•Latest Test & Lab Instruments

Parts, Tubes, Transistors

•Everything in Tools & Technical Books

SAVE on everything in Electronics at ALLIED — get fastest service, expert personal help, guaranteed satisfaction. Send today for your FREE 1960 ALLIED Catalog.

Everything in Electronics from One Reliable Source

our 39th year

	ELECTRONIC
ALLIED RADIO	100
ALLIED RADIO CORP., Dept. 79-L9	

100 N. Western Ave., Chicago 80, III.

☐ Rush FREE 1960 ALLIED Catalog.

 $Name_{\_}$ 

Address City

Zone\_

# products

(Continued from page 30)

with wire-stripping notch (\$3.40), a pair of round-nose pliers (\$3.10), and a long-reach end cutter. (\$3.40).

# STEREO CARTRIDGE

Audio Empire, a new name in the hi-fi field, has recently announced its first high-


fidelity product, the Empire 88 "Stereo/Balance" stereo cartridge. A new type of stylus lever design affords an extremely low dynamic mass and the stereo outputs are within 1 db of each other. Frequency response is from 20 to 20,000 cps  $\pm$  2 db: channel separation, 25 db; output level, 5 millivolts per channel; compliance (vertical and lateral), 5x 10-6 cm/dyne. Available



with 0.7-mil diamond stylus for \$24.50, with 0.7-mil sapphire stylus for \$18.50. (Audio Empire, Precision Products of Dyna-Empire, Inc., 1075 Stewart Ave., Garden City. L. I., N. Y.)

## SPEAKER SYSTEMS

Two Audax bookshelf speaker systems have recently been announced. Styled by George Nelson, the cabinets are made of oiled walnut and are finished on all four sides. A new type of speaker grille com-



posed of Dynel is incorporated into the systems esthetic and acoustical design.

Both of these systems use the new Audax "Paraflex" speakers. Model CA-80 (shown in photo) contains two 8" extended-range

Always say you saw it in-POPULAR ELECTRONICS

ERE:

CATALOG

Your best buy.



ALL TUBES INDIVIDUALLY BOXED, CODE DATED AND BRANDED "TRU-VAC®"

Typical TRU-VAC® Bargains!

		A PAR			6SN7	GT .	AL	WAYS	30c
Thouse	ands A	Nore Alw	ays In	Stock	6W4	GT ,	AL	WAYS	30c
OY4		6A6	886	6CH8	657	784	12AT6	125A7	36
OZ4		6AB4	68A6	'6C16	658GT	7B5	12AT7	12517	38
1A7GT	38N6	6AC7	6BC5	6CM6	65A7	786	17AU6	125K7	39/44
18361	3876	6AF4	68C8	6CM7	65D7GT	787	17AU7	125N7G1	41
1 C 6		6AG5		6CN7	65F5	788	12AV6	12507	42 .
107	304	6AH4GT		8D39	65F7	7C4	12AV7	12V6GT	43
1F4	354	6AH6	6BF5	6CR6	65G7	765	12AX4GT	12W6GT	45
155	3V4	6AKS	68G6G	6C56	,65H7	7C6	12AX7	12X4	50A5
164	48Q7A	6AL5	68H6	6CUS	6517	7 < 7	12AZ7	14A7/1287	5085
THIST	4858	6AM8	6816	6CU6	65 K 7	7E5	1264	1486	50C5
714	4827	6ANS	6BK5	6D6	6517	7E6	128A6	1407	5016
116	4C86	6AQ5	6BK7	6DE6	65 Q7	767	128A7	19	56
INSGT	SAMS	6AQ6	6B17GT	6DG6GT	65R7	717	12806	19AU4GT	57
185	SANB	6AQ7	6BN6	6DQ6	614	7F8	12866	198G6G	58
155	SATE	6ARS	68Q6G1		6U8	7G7	128F6	1916	71A
114	5AV8	6ASS	6BQ7	6F6	6V6G1	7H7	128H7	1918	75
104	5AZ4	6AT6	6BR8	6H6	6W6GT	7N7	178Q6	24A	76
105	SBRB	6AU4GT	6858	614	6X4	707	128R7	2526GT	77
1V2	516	6AUSGT	6BY5G	615	6XSGT	757	128Y7	26	78
1X2	584.	6AU6	68 Z 6	616	6X8	7X6	12CA5	27	80
2AF4	5U4	6AUB	6BZ7	617	6Y6G	7 X 7	J2CN5	35	84/624
28N4	5U8	6AV5GT	6C4	6K6GT	7A4/XXL	7 7 4	1204	35A5	11723
2CYS	5V4G	6A V6	6CB6	6K7	7A5	7Z4	12F5	35B5	
3A4	5V6GT		6CD6G	6N7	7A6	12A8	12K7	35C5	
3A5	5X8	6AX4GT	6CF6	607	7A7	12465	1216	35W4	
JAL5	5Y3	6AX5GT	6CG7	654	7A8	12AQ5	1707	3525	

#### 1 YEAR GUARANTEED PICTURE TUBES

Brand New\* Allied A-1 Tubes **Brand New** Below Listed prices do not include dud. Add Additional \$5.00 Deposit on tube sizes to 20"; on 21" and 24" tubes - \$7.50. Deposit refunded immediately when dud is returned prepaid. Aluminized tubes - \$4,00 extra.

Picture tubes shipped only to continental USA and Canada — All tubes F.O.B. Harrison, N. J.

7.99	16HP4	12.19	17CP4	16.99	19494	18 39	21ATP4	18.79	21FP4	18 39	21 YP4	18 39
0.49												
1.99	16LP4	12.19	17HP4	16.99	20DP4	\$5.89	21 AU4	18.79	21MP4	22.39	74AP4	39.49
6.09	16RP4	11.99	17194	16.99	20HP4	17.89	21AVP4	18.79	21 YP4	18.39	24CP4	27.7
2.19											24DP4	29.39
6.09	17874	13.47	271P4	16.99	25ALP4	18.79	71EP4	17.29	21XP4	17.49		
	7.99 0.49 1.99 6.09 2.19	7.99 16HP4 0.49 16KP4 1.99 16LP4 6.09 16RP4 2.19 17AVP4	7,99 16HP4 12:19 0,49 16KP4 11:99 1:99 16LP4 12:19 6:09 16RP4 11:99 2:19 17AVP4 15:49	7,99 16HP4 17:19 17CP4 0,49 16KP4 11:99 17GP4 1:99 16LP4 17:19 17HP4 6:09 16RP4 17:99 17:P4 2:19 17AVP4 15:49 17:P4	0.49 16KP4 11.99 17GP4 17.69 1.99 16LP4 12.19 17HP4 16.99 6.09 16RP4 11.99 17IP4 16.99 2.19 17AVP4 15.49 17.0P4 13.89	7;99 16HP4 12:19 17CP4 16:99 19AP4 0:49 16KP4 11:99 17GP4 17:39 20CP4 1:99 16LP4 12:19 17HP4 16:99 20CP4 6:09 16KP4 11:99 17IP4 16:99 20KP4 2:19 17AVP4 15:49 17GP4 12:39 21AP4	739 16HP4 17:19 17CP4 16:09 19AP4 18:39 0:49 16KP4 17:19 17GP4 17:89 20CP4 15:89 1:99 164P4 17:19 17HP4 16:99 20CP4 15:89 6:09 16KP4 17:19 17HP4 16:99 20CP4 17:89 7:19 17AP4 15:49 17CP4 10:99 20CP4 17:89 7:19 17AP4 15:49 17CP4 10:89 21AP4 21:49	7.99 16HP4 12.19 17CP4 16.99 19AP4 16.39 21ATP4 0.49 16KP4 11.99 17GP4 17.49 20CP4 15.49 21AMP4 19.99 16HP4 12.19 17HP4 16.99 20CP4 15.49 21AMP4 6.69 16KP4 11.99 17F4 16.99 20WP4 17.49 21AVP4 21AVP4 21AVP4 17.49 18.59 17AVP4	7.59 14HP4 12:19 17CF4 16:99 194P4 16:39 2141P4 18:79 0:49 14KP4 11:59 17GF8 17:59 20CF4 15:59 2144P4 18:79 1949 144P4 12:19 17HP4 16:99 20DP4 15:59 2144P4 18:79 6:69 14KP4 11:59 17P4 16:99 20DP4 17:39 2144P4 18:79 12:19 1744P4 18:79 18:59 214P4 13:49 14:49 18:49 18:59 18	7.59 14HP4 12.19 17CP4 16.99 19AP4 16.39 21ATP4 18.79 21FP4 16.00 14KP4 11.99 17CP4 17.50 20CP6 15.30 21AMP4 17.99 21KP4 17.99 18LP4 17.19 17LP4 18.79 20CP6 15.30 21AMP4 17.99 21KP4 17.99 18CP6 17.19 17LP4 16.99 20CP6 15.30 21AU4 18.79 21KP4 18.79 21KP4 17.99 21KP4 17.9	7.99 14HP4 12:19 17CP4 16:39 19AP4 16:39 21AIP4 1E:79 21FP4 1E:39 0.40 14BP4 11:39 17CP4 17:30 20CP4 15:30 21AIP4 17:79 21FP4 1E:39 18HP4 17:19 17HP4 16:30 20CP4 15:30 21AU4 1E:37 21MP4 17:30 18HP4 17:30 17HP4 17:40 21AP4	7.99 16HP4 12.19 17CP4 16.99 19AP4 16.39 21ATP4 18.79 21FP4 18.39 21YP4 16.30 64FP 11.90 17CP4 17.80 20CP4 15.80 21AMP4 17.90 21KP4 18.30 21ZP4 18.90 54CP4 17.90 17CP4 17.80 20CP4 15.80 21AMP4 17.90 21KP4 18.30 21ZP4 18.90 54CP4 17.90 17AP4 17.90 21AP4 17.30 21AP4 17.30 21AP4 21.30



We want 100,000 new customers by Dec. 1st. For every new order of \$25 or more received by that date, we will send you a erisp, new dollar bill.

FREE **FUSF** CLIP Sent With Any

Order Of \$5 Or More

### ATTENTION QUANTITY USERS!

Big Discounts Are Yours . . . Call or Write For Our 1000 Tube "Private Label" Special! Attention Branding Dept. MGR.

MONEY CHEERFULLY REFUNDED WITHIN FIVE (5) DAYS,

IF NOT COMPLETELY SATISFIED!

#### TRU-VAC® PAYS YOUR POSTAGE

On orders of \$5 or more in U.S.A. and Territories. Send approximate postage an Canadian and foreign orders. Any order less than \$5 requires 25c handling charge, Send 25% on C.O.D.'s, All orders subject to prior sale.

Complying with Federal regulations, the following statement appears all Tru-Vac advertising: Tubes appearing in this ad may be FAC-TORY SECONDS or USED tubes and are clearly marked.

Harrison Avenue Harrison, New Jersey Box 107 HUmboldt 4-9770



used or PER HUNDRED tory second tube!

# mmmmmmmm. GUARANTEE

Only TRU-VAC guarantees to replace free any tube which becomes defective inuse within one year of date of purchase.

USED TV CONSOLES GUARANTEED To Work When You Receive Them 10" & 12" 14" & 16"

For any

\$20

1711 19" 20" & 21" \$37 \$45

All sets shipped in two cartons to avoid breakage. Sets shipped express to conti-\$59 breakage. Sets shipped express to continental U.S.A. and Canada only. F.O.8. \$70 Harrison, New Jersey.

FREE BONUS-RABBIT EARS \$7.95 Value FREE with each set purchased


Write Dept. L For FREE LIST Of Other Tube Types and Products Sold By TRU-VAC®

**Electric Company** 

Visit Our Huge Testing Dept. In The Heart Of Marrison, N. J.'s Electronics Industry

# COMPLETE SERVICE TRAINING

· . . written so you can understand it!



# Fix any TV or Radio Ever Made

# EASIER-BETTER-FASTER!

No complicated theory or mathematics! These famous Ghirardi books get right down to brass tacks in showing you how to handle all types of AM. FM. and TV service work by approved professional methods. Almost 1500 pages and over 800 clear illustrations show how to hundle every phase of troubleshooting and servicing. Each book is co-authored by A. A. Ghirardi whose manuals have helped train more servicemen than any other books or courses of their kind!

# 1—Radio and Television Receiver TROUBLESHOOTING AND REPAIR

A complete guide to profitable professional methods. For the beginner, it is a comprehensive training course. For the experienced serviceman, it is a quick way to "brush up" on specific jobs, to develop improved techniques or to find fast answers to puzzling service problems. Includes invaluable "step-bystep" troubleshooting charts that show what to look for and where. 820 pages, 417 illustrations, price \$7.50 separately.

# 2—Radio and Television Receiver CIRCUITRY AND OPERATION

This 669-page volume is the ideal guide for servicemen who realize it pays to know what really makes modern radio-TV receivers "tick" and why. Gives a complete understanding of basic circuits and circuit variations; how to recognize them at a glance; how to eliminate guesswork and useless testing in servicing them. 417 illus. Price separately \$6.75.

# Special low price . . . you save \$1.25

If broken into lessons and sent to you as a "course," you'd regard these two great books as a bargain at \$75 or more!

you save \$1.25 offer, you buy lenth books for only \$13.00, you save \$1.25 offer, you buy lenth offers of paying in easy installments while you use them! No lessons to wait for, You learn fast-and right!

Ĺ	STUDY TO DAYS FREE! 7
Ľ	Dept. PE-119, RINEHART & CO., Inc. 232 Madison Ave., New York 16, N. Y.
	Send books below for 10-day FREE EXAMINATION. In 10 days I will either remit price indicated (plus postage) or
	return books postpaid and owe you nothing.  □ Radio & TV Receiver TROUBLESHOOTING & REPAIR (Price
	\$7.50 separately)  Radio & TV CIRCUITRY & OPERATION (Price \$6.75)
	Check here for MONEY-SAVING COMBINATION OFFER  Save \$1.25. Send both of above big books at spe- cial price of only \$13.00 for the two. (Regular price \$14.25)
	after 10 days if you decide to keep books and \$3 a month for
*	3 months until the total of \$13.00 has been paid.
	Name
	Address
	City, Zone, State
	Ontside U.S.A.—\$8.00 for TROUBLESHOOTING & REPAIR; \$7.25 for CIRCUITRY & OPERATION: \$14.00 for both. Cash
3	only, but money refunded if you return books in 10 days.

# products

(Continued from page 34)

speakers and Model CA-100 has two 10" woofers plus two cone tweeters. Prices: Model CA-80, \$99.95; Model CA-100, \$139.50. (*Audax, Inc.,* Division of Rek-O-Kut Co., Inc., 38-19 108th St., Corona 68, N. Y.)

# **BATTERY CHARGER**

Terado is offering a new "Hi-Power" battery charger for use with 12-volt batteries. The Model 50180 plugs into standard auto cigarette lighter receptacles and charges a 12-volt battery overnight. The 2½" x 2½" x 4½" unit features two silicon diode rectifiers in a full-wave circuit. A built-in light indicates battery condition. Complete with 8' a.c. cord, \$19.95. (Terado Company, 1057 Raymond Ave., St. Paul 8, Minn.)

# LOW-PRICED STEREO AMPLIFIER

The AF-4 low-power economy-priced stereo amplifier, recently announced by EICO, features two 4-watt sections and has complete facilities for accommodating any type of stereo or mono program source. In-



dependent, concentric level and tone controls are provided and feedback circuitry is used throughout to reduce distortion. Price in kit form, \$38.95; factory-wired, \$64.95. (Electronic Instrument Co., Inc., 33-00 Northern Blvd., Long Island City 1, N. Y.)

# STEREO HEADPHONES

Cushioned hi-fi headphones especially designed for stereo use are being offered by Koss, Inc., 2227 N. 31st St., Milwaukee 8, Wis. The Model SP-3 "Stereophones" have a frequency response from 30 to 15,000 cps, and can be used for mono as well as stereo operation. Connection to a hi-fi amplifier is simple since the impedance of the "Stereophones" is 4 ohms. Adapters to match 600-ohm and 12,000-ohm outputs are also available. Complete with 8' cable and plug, \$24.95.

Always say you saw it in—POPULAR ELECTRONICS

NOT USED, NOT PULLED OUT OF OLD SETS



and RAD-TEL'S FIRST QUALITY . . . Remember All Rad-Tel Tubes Guaranteed

Pad-Tal - Suppliers In Mail Order For Over 10 Years

	Kad-lei	- Jubbi	iers in, maii	Order For	Over 10	reurs:	
Type Price	Type Price	Type Price	Type Price	Type Price	Type Price	Type Price	Type Price
1AX2 _62	5AM8 .79	6AM8 .78	6BQ5 .65	6DT6 .53	12AQ5 .52	1216 .58	1918 .80
1B3GT .79	5AN8 .86	6AN8 .85	6BQ6GT	6J5GT .51	12AT6 .43	125A7M .86	25BQ6GT
155 .51	5AQ5 .52	6AQ5 .50	1.05	616 .67	12AT7 .76	12SK7GT	1.11
1U4 .57	5AT8 .80	#AT6 .43	6BQ7 .95	6K6GT .58	12AU6 .50	.74	25C5 .53
105 .50	5BK7A .82	6AT8 .79	6BR8 .78	616 .84	12AU7 .60	12SN7GT	25CD6 1.44
1X2B ,82	58Q7 .97	6AU4GT .82	6BY6 .54	654 .48	12AV6 .41	.64	25CU6 1.11
2AF4 .96			6BZ6 .54	6X4 .39	12AV7 .75	12V6GT .53	25L6 .57
2BN4 .60		6AU6 .50	6BZ7 .97	6X8 .77		12W6 .69	35C5 .51
3AL5 .42	5CL8 .76	6AU8 .87	6C4 .43	6Y6G .65		17AX4 .67	35Z5GT .60
3AU6 .51	516 .68	6AV6 .40	6CB6 .54	8AU8 .83	12AZ7 .86	17BQ6 1.09	50B5 .60
3AV6 .41	5T8 .81 5U4GB .60	6BA6 .49	6CD6 1.42	8AW8 .93	12B4 .63	19AU4 .83	50C5 .53
3BZ6 .55	5U4GB .60 5U8 .81	6BC5 .54	6CF6 .64	11CY7 .75	12BD6 .50	19BG6 1.39	50L6GT .61
38Y6 .55		6BD6 .51	6CG7 .60	12A4 .60	12BE6 .53		
3CB6 .54	5V6 .56 5X8 .78	6BE6 .55		12AD6 .57	12BH7 .73	Ask For Typ	es Not Listed
3CF6 .60	5Y3GT 46	6BF6 .44		12AF6 .49	12BQ6GT	CENT FOR	NEW PRE
3DT6 .50	6AB4 .46	6BG6G 1.66	6CM7 .66	6SK7GT .74	1.06		NEW FREE
3V4 .58	6AC7M .96	6BH8 .87	6CN7 .65	65N7GT .65	12BY7 .74	BROCHURE	OF TUBES
4BN6 .75	6AF4 .97		6CS6 .57	6T4 .99	12C5 .56	AND PART	S AND FREE
4BQ7 .96	6AG5 .65		6CU6 1.08	6T8 .80	12CU5 .58		O TROUBLE-
4DT6 .55		<b>⊕BN4</b> .57	6CY7 .71	6U8 .78	12CU6 1.06		
	6AH6 .39	6BN6 .74	6DE6 .58	6V6GT .54	12DQ6 1.04		GUIDE-
4BZ7 .96	6AK5 .95	480/	I ADGAGT SO I	CWACT ST	12F8 66	l en	CCI

### CÚ6 1.25 FOR LABS, SCHOOLS, INDUSTRY, EXPERIMENTERS

ARQ/

### AN IDEAL TV EXPERIMENTERS TRANSFORMER

6A15

47



4CB6

59

□ \$5.85 ea.

☐ lots of 3 55 50

5. filament wind-ings, 1 Hi-Voltage 5. filament windings, 1 Hi-Voltage winding, 1 Low power winding, it 6.3V @ 4.6A, 6.3V @ 4.6A, 6.3V @ 3.A, 4.3V @ 3.A, 2.5V @ 3 power supply, file-ment supply, 75 watts of d.c. powi-

er for transmitter

### OTHER POWER TRANSF

6DG6GT .59

6DQ6 1.10

6W4GT .57

.69

6W6GT

Look over the specs - xformers always good for misc. projects,

rest chassis,	XIIII	. LCAL	eic.	
Sec. volt	MA	5V@	A 6.3	V@A
		5	6.	\$2.95
156V	125			\$1.95
343-343	300	6	7.5	\$3.95
320-320	130	3		\$2.75
350-350	50		2.5	\$1.95
A11 600	117	Volt	Pri -	_

### ☐ CAR RADIO TUNER 79¢ ea.

BI-PASS COND. KIT FOR EVERYDAY USE 990 Kit of 25 ☐ Kit of 100 \$3.50



.66

12F8



COMBINATION COIL KIT A selection of AM, FM, TV & SW For Service & Experimenters.
Kit of 25 \$1.99

. SPECIALS FOR NOV.

FREE!

PEAKING, VIDEO IF COIL KIT

Assorted Kit of 20 . . . \$1.00 4.5MC IF COILS

☐ Ratio detector & IF ¾" sq. cans self clipping & clip type.
Most Philco ..... Kit of 5 98¢



### VARIABLE COND-KIT

If you do any experimenting, here is a variety — if it can be tuned, you will have the Cond. 2 & 3 gang with hi-freey, sections. Kif of 5 \$1.00

Our Parts & Tubes Amer. Made USE THIS AD AS YOUR ORDER BLANK!

Not Affiliated With Any Other Mail Order Tube Co.

57 CHAMBERS ST. Mitchell 2-3147 NEWARK 5, N. J. TERMS: 25% dep. must accompany all orders — bal. C.O.D. Please send approx. postage. All shipments F.O.B. Newark warehouse. NO HANDLING CHARGE WITH THIS AD. Subject to prior sale. No C.O.D,'s outside continental U.S.A



### The Ghost Talks

Halloween tonight," Carl thought. The late October sunshine felt good on his shoulders as he crossed the back yards on his way to the electronic laboratory in the basement of his friend, Jerry. Carl clattered noisily down the outside steps and through the door, but Jerry was so intent on some parts on the bench in front of him that he only grunted a greeting without looking up.

After peering disdainfully at the odds and ends of electric gear scattered over the

bench, Carl said, "I give up; what's it gonna be? An anchor for a space station?"

"It's my Doorbell-Pinner Discourager," Jerry replied. "Here's a 30-ohm surgelimiting resistor, a silicon diode rectifier, and a 10,000-ohm plate-circuit relay, all to be connected in series across our door chimes. This 1000-µf., 25-volt electrolytic capacitor connects across the relay winding. The normally open relay contacts are wired in parallel with the porch light switch. Can't you take it from there?"

"Hm-m-m-m," Carl said slowly as his forehead wrinkled in concentration above his horn-rimmed glasses; "when someone pushes the doorbell button, about 18 volts a.c. is applied to the chimes. This will be rectified by the diode, and current through the relay will close the contacts, turning on the porch light."

"Good boy!" Jerry applauded; "and the voltage across the relay winding will charge the capacitor. Current from this discharging capacitor will hold the relay closed even after the button is released. In fact, with this capacitor and relay combination, the porch light stays on for a full

(Continued on page 92)





As a man who is seriously interested in hi-fi, you will certainly want to be among the first to take advantage of this new and important test record. It will enable you to know your system inside-out. As a result, your listening enjoyment will be even greater than ever before.

### Here are some of the questions this record will answer for you!

- How good is my stylus? Is it worn? Will it damage my records?
- What about my stereo cartridge? Does it have enough vertical compliance so that it won't ruin my expensive stereo records?
- Is my turntable running at the right speed? Is it free of rumble, wow, and flutter?
- What sort of standing waves do I get in my listening room
- Are my speakers hooked up cor-rectly? Are they phased properly, and is the correct speaker connected to the right stereo channel?
- How perfectly is my system equalized?
- What about separation? Is it adequate?

You'll get on-the-spot-answers to these and many other questions when you use this Stereo-Monophonic Test Record. It's the most complete test record of its kind-contains the widest range of essential check-points ever incorporated into one test disc! And, best of all, you need no expensive test equipment when you use this record! Just listen and get the thorough results you want - all checks can be made by ear!

As a man who is seriously interested in hi-fi, you can immediately see the extraordinary 2-way value you get from this special test record. First, it guides you in evaluating the quality of reproduction your equipment now produces. Second, it specifies the adjustments necessary to get the best recorded sound you have ever heard! Add up the advantages! Check the special low price! This is easily the best value of the year for everyone who owns a hi-fi systemeither monophonic or stereo!

This stereo-monophonic test record will only be sold to you by mail, at the special reader-price of just \$1. You can be sure that it comes as close to perfection as is humanly possible, because the editors of Electronics World -leading technical magazine in the field

### Special Features of ELECTRONICS WORLD 7" Stereo-Monophanic Test Record

- · Four bands for stered checks onlyplus three bands for checking stereo or monophoni: equipment!
- · Made of top-quality virgin vinyl for long wear!
- · Specially-reinforced center resists
- · Delivered in pecial polyethylene enveloce-dust and dirt are sealed out!
- · Fully guaranteed!

### Supply limited—Order your Test Record for just \$1 now!

mulated know-how into this project for a period of many, many months. But the supply is limited, so it will have to be first-come, first-served! Avoid disappointment-place your order right now. Fill in and mail the coupon, together with your check (\$1 per record)

			New York 8,	
Please send me_	test records o	it \$1 each. My	check (or mo	ney ord
for \$is e	enclosed. I underst	and that you	will pay the po	stage c
that each record	is fully guaranteed	l.		
Name	91-	i - i		
Name	Plo	ase print		
Neme		ase print		
•			State	

November, 1959

the experts say

EICO, 33-00 Northern Blvd., L.I.C. 1, N.Y. PE-11 Show me HOW TO SAVE 50% on 65 models of top-quality:

☐ HI-FI ☐ TEST INSTRUMENTS ☐ "HAM" GEAR Send FREE catalog & name of neighborhood EICO dealer. Send free STEREO Hi-Fi Guide.

......ZONE......STATE..

...in

### MONO HI-FI and STEREO



STEREO Dual Amplifier-Preamplifier HF81 Kit \$69.95. Wired \$109.95. "Excellent"

SATURDAY REVIEW:



Preamplifier HF85 Kit \$39.95. Wired \$64.95. "Extreme

flexibility a bargain"-HI-FI REVIEW



STEREO Dual Power Amplifier H=86 Kit \$43 95. Wired \$74.95

HF65A-Kit \$29.95. Wired \$44.95. With Power Supply HF65: Kit \$33.95. Wired \$49.95. STEREO Dual

Mono Power Amplifiers (6), 50, 35, 30, 22, 14-Watt; use 2 for Stereo) n Kit \$23.50. Wired \$41.50. from

ADDRESS

Mone

HF65A

Preamplifie .



Mcno Integrated Amplifiers: (50, 30, 20, 12-Watt; Jse 2 for Stereo) from Kit \$34.95. Wired \$57.95.

\*Less Cover,

FM Tuner HFT90 Kit \$39.95\*. Wired \$65.95\*. Cover \$3.95. "One of the best buys you can get in high fidelity kits"— AUDIOCRAFT Kit Report. THE

z

AM Tuner HFT94 Kit \$39.95. Wired \$65.95, incl. Cover & F.E.T.



2-Way Bookshelf Speaker System HFS1 complete with factory-built cabinet: \$39.95. NEW!

DUAL

COMPLETE STEREO AMPLIFIER AF-4 Kit \$38.95 Wired \$64.95

TRUE Hi-Fi quality to drive hi efficiency speakers to concert volume.

70W STEREO Dual Power Amplillier HF87 KII S74,95 Wired \$114.95

### ...and in TEST INSTRUMENTS



New Power & Bias Supply for Transistorized Eqpt, #1020 Kit \$19.95 Wired \$27.95 \*Patent pending



New TUBE & CRT FIL Tester = 612 Kit \$3.95 Wired \$5.95 Fast-checks radio/TV tubes pilot lamps, etc



RF Signal Generator #324 Kit \$26.95 Wired \$39.95



Miniaturized Multi-Signal Tracer #145A Kit \$19.95 Wired \$28.95.



1000 Ohms/Volt V-0-M-=536 Kit \$12.90. Wired \$14.90.

Series/

Parallel

American Radio History Com



R-C Combination Box #1140 Kit \$13.95. Wired \$19.95 Combinations! 1350



Vacuum Tube Voltmeter #221 Kit \$25.95. Wired \$39.95.



5" Push-Pull Scope #425 Kit \$44.95 Vired \$79.95. DC-5 MC



6V & 12V Battery Eliminator & Charger #1050

Kit \$29.95. Wired \$38.95 Extra-filtered for transistor equipt. #1060 Kit \$38.95. Wired \$47.95

© 1959, ELECTROBIC INSTRUMENT CO., INC., 33-00 N. BLVO., L.I.C. (, N.Y



Peak-to-Peak VTVM #232 & Uni-Probe (pat. pend.) Kit \$29.95 Wired \$49.95.




Tube Tester #625 Kit \$34 95 Wired \$49.95.



R-C Bridge & R.C.L Comparator #950B Kit \$19.95. Wired \$29.95.

IN STOCK! Compare, take them home — right "off the shelf" — from 2000 neighborhood dealers. Over 1 MILLION EICO instruments in use throughout the world.

See Page 38 for EICO'S BEST BUYS in "HAM" GEAR and TRANSISTOR RADIOS.



# Vital Link to the Stars


Of little importance until recently, telemetering is now


one of the fastest-growing


fields in electronics

100-TON 85-foot missile fights
its way up into the sky, arches
proudly out over the ocean, falters,
veers wildly, becomes a surging
spectacle of flame, then plunges
into the ocean. After the scientists recover from their disappointment, how can they find out
what caused the failure? The
answer is telemetering—the
process of taking measurements

By EARL STOWELL







at one place and simultaneously sending them to another place for interpretation or "read-out."

Telemetering should not be confused with remote control. When you set the temperature control of a modern stove, you are using a type of remote control to regulate the oven temperature. But if the stove has a signal lamp that goes on when the correct temperature is reached, this is a form of telemetering—because information (the temperature) is measured at one place and is then sent to another for "read-out."

Sending Back the News. Only in recent years has there been a need for telemetering. In the early days of flying, for example, when planes were much simpler than they are now, a test pilot would take a new plane up for its initial run and would then report back to the designers what changes should be made. But nowadays things happen so fast on test flights that it's impossible for the pilot to notice everything that's going on. And today's aircraft are so expensive and complex that if an accident occurs, a method of determining the reason for the accident is essential. Telemetering provides the means for solving these very real and important problems.

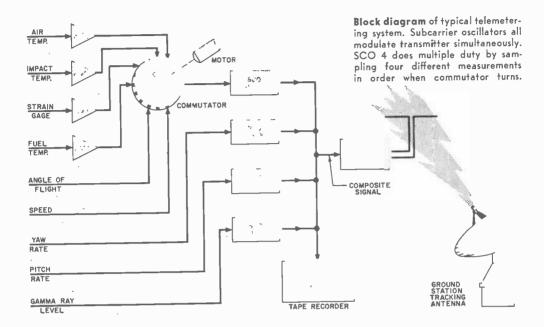
Weather-study instruments developed in the Thirties provided a clue for the design of telemetering equipment. A German scientist devised a simple but effective system for determining atmospheric conditions at various altitudes. He attached a batterypowered radio transmitter to a balloon and then hooked up some sensing elements to it that delivered varying voltages in proportion to altitude, temperature, and humidity. As the balloon floated through the sky, a three-point rotating switch connected each of the instruments in turn to the transmitter. Even today, this simple technique forms the basis of many telemetering systems.

**Instrumentation.** Telemetering systems seem complicated, but their complexity comes from the amount of detail involved, rather than from their inherent circuit complications.

The first links in a telemetering chain are the measuring instruments, which are designed to produce output voltages in ratio to their readings. For instance, to measure temperature between 0° and 100°, a measuring instrument with an output range from 0 to 5 volts would deliver no output at 0° and 5 volts at 100°. A tempera-

ture of 50° would result in an output of 2.5 volts. It is more common, however, to use a measuring instrument that puts out  $\pm 2.5$  volts, with zero representing half-scale;

After being coded, the information from the measuring instruments modulates the r.f. output of a battery-powered transmitter. Most telemetering systems use FM



hence, -2.5 volts would indicate a temperature of 0° and +2.5 volts would mean  $100^\circ$ .

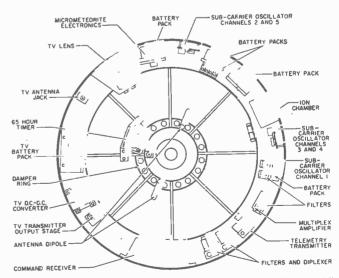
These voltage variations from the measuring instruments must be coded before they are fed into a transmitter. For example, information can be indicated by

varying the duration of the pulse; this method is called PDM (Pulse Duration Modulation). Or the amplitude of the pulse might be varied (PAM, or Pulse Amplitude Modulation). Another method is PCM (Pulse Code Modulation) or its close relative PPM (Pulse Position Modulation) in which the position of two short pulses with relation to each other is the code.


For extreme accuracies, a digital system is used. In this system, each measurement is changed to a binary number which may then be handled with high accuracy—up to 0.01% if required—and the output can be fed directly into a digital computer.

transmitters which provide about 2 watts output in the 215-245 mc. band. Some transmitters, however, put out as much as 100 watts.

Final Link. At the ground station, specially designed antennas pick up the r.f. sig-



Cross section of telemetering pay load carried by the "Pioneer I." Although short-lived, the "Pioneer I" provided a great deal of data.




are engineers with imaginations. But if you know the general principles involved, you will be able to understand any telemetering system with a little study.

**Problem and Solution.** Let's take a typical telemetering problem and then follow through on its solution. Assume that we want to send up a missile for testing. Since it's doubtful that the missile will return to the ground in one piece, we must get the information we need while the missile is in flight. Suppose we want to know its angle of flight, speed, yaw and pitch rates, the level of gamma rays encountered by the missile, and various other measurable data.

Now, how do we get this information? We start by building a battery-powered FM transmitter into the missile. Then, if we have many measurements to send back to the ground, we can use a combination of two frequency-saving methods of feeding the transmitter.

Ground installation is last link in telemetering chain. High-gain antennas, such as the 60' "dish" above by Radiation, Inc., feed signals into elaborate electronic "brains." First two racks of Parsons ground system at right contain tape recording equipment; in the third rack are receivers and test equipment; the next two hold bandpass filters and discriminators; racks 7 and 8 are demodulators and patch-panel racks; the next-to-last one contains oscilloscope and associated equipment; rack at far right holds five strip recorders.

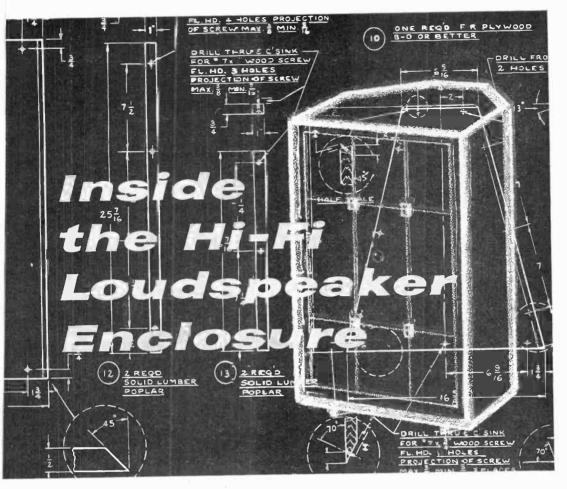


nals which are demodulated, sorted out, and turned into understandable form. In some cases, the signals are decoded as fast as they are received; this is called "real-time" telemetering. Most of the information is recorded by tape recorders for later study. Some advanced telemetering systems feed selected information directly into computers for immediate processing, as mentioned above, making it possible to notify a pilot of danger developing before he is aware of its presence.

Because telemetering installations are usually tailored to a particular job, there are as many telemetering systems as there First, we use subcarrier oscillators to create multiplex subchannels. Some systems use up to 18 subchannels—all of which can be handled by the same transmitter. For instance, if the first subcarrier oscillator (SCO 1) has a center frequency of 400 cps, a  $\pm 2.5$ -volt input signal from the sensing element will cause SCO 1 to vary from 370 to 430 cps. Accordingly, SCO 18 has a center frequency of 70 kc., and its output frequency will vary from 64.75 to 75.25 mc.

The outputs from the SCO's all modulate the FM transmitter simultaneously and the receiver on the ground sorts out and (Continued on page 107)

POPULAR ELECTRONICS



Infinite baffle, bass-reflex, ducted-port, or horn? Here are some important facts on each


By JOSEPH MARSHALL

REGARDLESS of the quality of a loud-speaker, it won't sound good until it is mounted in a properly designed enclosure. As the cone of a speaker moves forward, it compresses the air in front of it and "rarefies" the air behind it. Waves longer than the distance from front to back are cancelled if the areas of compression and rarefaction coincide. This means that little useful low-frequency output can be produced by a speaker in free air.

To avoid this cancellation, the front and back waves must be separated by a dis-

tance of at least one-half the wavelength of the lowest frequency we want to hear. The ideal baffle would provide an infinite distance from front to back. But "infinity" is impossible to attain in practice; the closest approach to infinite baffling is most commonly achieved by mounting the speaker in a wall between two rooms. This kind of infinite baffle is, indeed, one of the best of all baffles.

**Practical Infinite Baffles.** In comparison with other types of baffling, the "between-the-rooms" method is inefficient on



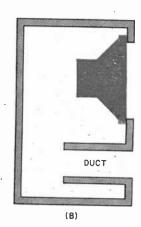


Fig. 1. Bass-reflex enclosure (A) uses the speaker's back wave to augment its direct radiation. Ducted-portenclosure (B) works on the same principle and can be physically smaller than a bass-reflex enclosure which has the same resonance.

the bass end. On the other hand, compensation can be made for bass deficiencies by mounting two or more speakers close together. The mutual coupling provided by this technique boosts output at low frequencies by the square of the increase in piston area. In other words, two identical speakers close-coupled will have four times the low-frequency output of one speaker alone, and three will increase the low-frequency output nine times—theoretically, at least.

Since some landlords and wives take a dim view of having their walls cut into, a more common type of infinite baffle is simply a closed box, with only a single hole for the speaker. Although this enclosure is not a true infinite baffle, it does work well with some speakers and is used exclusively by such a top-notch speaker designer as Bozak.

The infinite baffle enclosure has only one major disadvantage. As the space behind the speaker is reduced, the air becomes harder to compress. This raises the speaker's resonant frequency and thereby limits the bass response of the system. The smaller the box, the greater this effect. The one way to keep a small speaker system's resonant frequency respectably low is to use in it a speaker with exceptionally high compliance.

Infinite Baffle Variations. This is exactly what Edgar Villchur did when he designed his revolutionary AR1 speaker system. Villchur first designed a special woofer with such high compliance that its free-air resonance was around 10 cps. Since the speaker itself had so little restoring force, a small totally enclosed box was

essential in order that the air inside the box could provide the necessary amount of restoring force. As is well known today, this rather unusual approach was very successful and the AR1 systems are capable of response to 30 cycles and even lower.

Other manufacturers have come up with somewhat similar designs. Jensen, KLH, JansZen, and others are successfully using the idea of high-compliance speakers in small enclosures.

Another very clever approach to infinite baffling has been made by H. H. Hartley, the British speaker designer. In his enclosures, Hartley hangs a whole series of sound-absorbing felt curtains behind the speaker. By the time the back wave reaches the last curtain, it has been almost entirely dissipated. Because the box is not solidly closed, the air inside it does not raise the resonant frequency of the system.

Bass-Reflex. A minor disadvantage of the infinite baffle is that it puts the back wave to no useful purpose. There are other enclosure designs, however, which do use the back wave to augment the direct sound from the front of the speaker. The "bass-reflex" enclosure in Fig. 1(A) is the most familiar.

Here we have a simple box, but in addition to the hole for the speaker, we add another hole, or "port." The internal dimensions of the enclosure are so designed that the speaker's back wave emerges from the port and reinforces the front wave. Increased bass output is the result.

The bass-reflex enclosure is a more complex acoustical device than the infinite baffle because it is a type of Helmholtz

resonator and has a resonant frequency of its own. In the early days, this self-resonance produced a coloration of the sound that many people disliked. However, by careful design and by matching the cabinet to the speaker, current bass-reflex enclosures use the resonator effect to partially cancel out the resonance of the

has been greatly accelerated by the stereo boom and the need for compact speakers. Some commercial systems which use the ducted-port principle are the University S-10, the Jensen TR-10, and the new Audax "Paraflex" systems.

Horn Enclosures. When you want to call over a long distance, it is almost in-

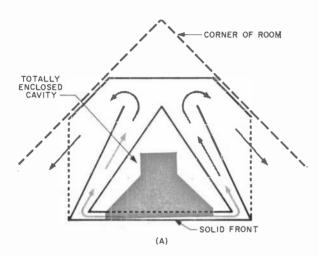


Fig. 2. Horn systems are both the most efficient and the bulkiest type of emclosures. The front-loaded horn (A) uses only the front radiation from the speaker. The backloaded horn (B) radiates the front wave directly and horn-loads the back wave.

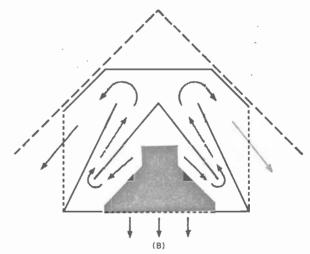
speaker, and thus make possible smoother reproduction.

Some manufacturers—notably Altec Lansing—think the bass-reflex is the best of all loudspeaker enclosures. A few of the better-known bass-reflex systems are the Altec Lansing "Corona" and "Laguna," the Stephens E-2 system, and Kingdom Products' "Audette" line.

**Ducted-Port.** The bass-reflex enclosure can be refined by adding a tunnel, or "duct," to its port. This variation of the bass-reflex is called a "ducted-port" enclosure. See Fig. 1 (B).

Adding this duct to the port lowers the resonant frequency of the enclosure. Thus a ducted-port enclosure can be smaller than a bass-reflex enclosure with the same resonance. By combining the ducted-port enclosure with a low-resonance speaker, good response to about 40 cps can be obtained in an enclosure of very small size.

The trend toward the ducted-port design



stinctive to cup your hands to your mouth. This increases vocal efficiency in two ways: it couples the vocal cords more effectively to the air, and it concentrates the sound in a narrower beam.

Horn loudspeakers operate on the same principle. The cone of the speaker is coupled to the air by an expanding horn, thus improving the efficiency. Horns can be up

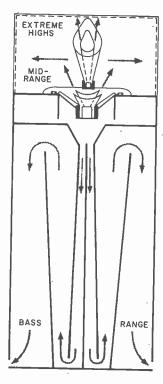


Fig. 3. Unusual approach to horn design is used in EICO HFS-2 system. Bass is radiated from slots which terminate dual conical horns. Mid-range and high frequencies are sprayed upward and outward from top of enclosure.

to 50% efficient. In comparison, the infinite-baffle and bass-reflex systems are usually only from 1% to 7% efficient.

To be effective at low frequencies, however, horns have to be long and big. The problem of length can be solved by folding the horn much in the manner that musical horns such as the trumpet and the trombone are folded.

The taper of a horn can take several shapes, varying from a straight, or conical, horn to such curves as the exponential and the catenoid. At one time, when horns were more popular then they are today, there were tremendous controversies as to which of these curves was best.

To radiate well at frequencies below 50 cycles, a horn must have a mouth diameter of from 6 to 10 feet, depending on the taper. A horn of this size would obviously be impractical for use in a home. By placing the horn in a corner, however, the walls, floor, and ceiling become extensions of the horn, and the entire room becomes the mouth of the horn. This technique is used in the design of horns for the home.

The most famous horn enclosure was developed just after the war by Paul Klipsch—and is called, appropriately enough, the "Klipschorn." This is a front-loaded horn,

that is, the front of the speaker works into the horn and the back into a closed box. The folds of the Klipschorn are extremely intricate, but the results are superb. Separate speakers, also loaded by horns, are used for the mid and high ranges. Other well-known horn systems using the front-loading principle are the Electro-Voice "Patrician" (also designed by Paul Klipsch) and the Jim Lansing "Hartsfield." See Fig. 2(A).

Back-loaded horns are also frequently used. In this type of system, the front of the cone radiates sound directly and the back wave from the speaker is fed into a folded horn. See Fig. 2(B). Examples of back-loaded horns are the Electro-Voice "Aristocrat" and the Jim Lansing "Harkness."


A new variation on the horn is the EICO HFS-2 system, designed by Stewart Hegeman. In this unusual enclosure, the back of the cone works into two folded conical horns. See Fig. 3. However, the horn mouths have only a narrow slot opening, providing a very wide radiation pattern. The front of the cone faces upward and also has a wide radiation pattern. The result is a speaker of excellent sound quality and with unusually wide dispersion.

Design Trends. Stereo has presented some special demands on speakers. Compactness, of course, is a great advantage when one has to fit two speakers into a room. Speaker enclosure designers have responded to the challenge by turning out small-sized systems with amazing sound qualities. The old rule of thumb, "The bigger the enclosure, the better the bass," is now becoming obsolete. There is no longer any necessary relation between the size of an enclosure and its ability to cover the bass range.

The most significant movement in enclosure design today is the trend toward enclosures for use with one specific speaker. This "togetherness" idea is particularly important because a speaker system sounds its best only when the speaker and the enclosure are matched to complement each other. Whereas in earlier years integrated systems were largely restricted to the more expensive models, today this design philosophy is resulting in higher performance speaker systems in every price range.

"Tune in" next month for a discussion of stereo cartridges—the different types available and the advantages of each. —30—

# Sine-Wave Test Generator

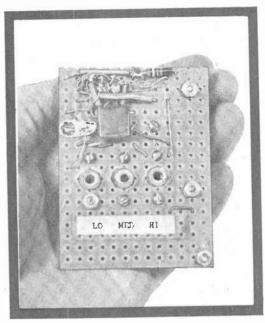


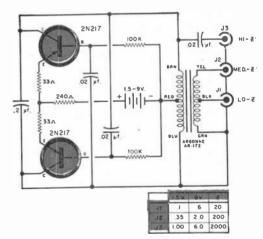
By R. ZARR

MANY transistorized audio oscillators have been built and described, but few can boast a really pure sine wave. This Hartley oscillator circuit generates an undistorted 2-kc. signal suitable for operating bridges, hi-fi testing, filter experiments, etc. The push-pull feature eliminates even harmonics, increases the output to 5 mw., and reduces distortion. A choice of three distinct output impedances and voltages are available.

Listed below the schematic diagram are the approximate no-load voltages and output impedances for a 1.5-volt and a 9-volt battery supply. The drain is only 1.5 ma. with a penlight cell supply; it is 9 ma. with a 9-volt battery. Note the very low impedance at J1—nearly any low value of load can be connected here without appreciable voltage loss.


Components are not critical as to layout





or value. Only the 240-ohm resistor may need adjustment; if it is too low for the transistors the waveform may suffer somewhat, and if it is too high the output will fall off. Frequency of operation can be lowered if desired by adding capacitance across the .2-µf. capacitor.

The two RCA 2N217 transistors have flexible leads and fit into adjacent pins of a 7-pin in-line socket—each transistor uses three pins with the center pin unoccupied. For the battery supply, the author employs a holder into which a "Z" penlight cell can be slipped for low power or an RCA VS309 (9 volts) for high power.



LVER hear of "lo-fi"? Here it is—transistorized, battery-powered and frequency-adjustable. What's the purpose of lo-fi? Well, if you've ever been bothered by dog, cat, or bird congregations in your area—and wanted to shoo them off painlessly—then this lo-fi squawker is the answer to your prayers.

**Construction.** The complete unit is housed in a  $3'' \times 5'' \times 9''$  metal cabinet and uses two modular subassemblies. Module A is the relaxation oscillator and module B the transistor oscillator. Both subassemblies and the tweeter are mounted on the front panel. The tone control and switch are mounted on the cabinet, which also contains the batteries.

Each module is wired on a 2½"-wide phenolic or Bakelite board. All components are mounted on the front sides of the boards except power transistor Q4, which is on the back of module B. Parts placement is not important, but the arrangement shown eliminates most crossing of wires. The non-power transistors and other components are mounted to the boards by

means of flea clips or copper pins. This method allows easy parts replacement, if necessary.

The upper right-hand and lower left-hand corners of module A should have eyelets or pins installed for connection to module B. Since the speaker has no provisions for mounting a transformer, T1 is fastened to the bottom of module B. A simple bracket bolted to the inner bottom of the cabinet holds the batteries in position. Mount tone control R4 and on-off switch S1 on top of the cabinet.

**Testing.** After module A is wired according to the diagram, power may be ap-




### Transistorized noise generator chases unwelcome guests

By I. C. CHAPEL

All resistors

composition

1/2-watt



HOW IT WORKS

Components C1, R1, NL1 and B1 comprise a

relaxation oscillator that pulses at a rate (approx-

imately 100 per minute) determined by the time constants of C1 and R1. This signal is applied to

Q1 and Q2 which, together, operate as an audio

oscillator. Potentiometer R4 controls the frequency

driver stage (Q3) which is followed by an interstage

transformer (T1). This transformer feeds the 2N255 power amplifier (Q4), the output of

which is connected to a direct-radiating 20-watt

The combined output of the oscillators feeds a

### PARTS LIST

B1-90-volt battery (three Burgess U20 batteries in series)

B2 -6-volt battery (Eveready 510S)

C1, C2--.05-µf. capacitor

C3-.002-µf. capacitor C4, C5-.001-µf. capacitor

NL1-NE-2 neon lamp

Q1, Q2—CK722 transistor

Q3-2N217 transistor

Q4-2N255 power transistar

R1--10 megohms

R2-560,000 ohms

R3-3300 ohms

R4-15,000-ohm tone control

R5--180,000 ohms R6--18,000 ohms

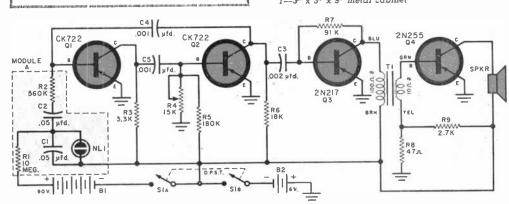
R7---91,000 ohms

R8-47 ohms

R9-2700 ohms

S1-D.p.s.t. toggle or rotary switch


T1-Interstage transformer, primary 100 ohms, secondary 10 ohms (Stancor TA2 or equivalent) SPKR—Tweeter speaker with 16-ohm voice coil (Calrad CT-1 or equivalent) 1—3" x 5" x 9" metal cabinet



November, 1959

of oscillation.

tweeter.

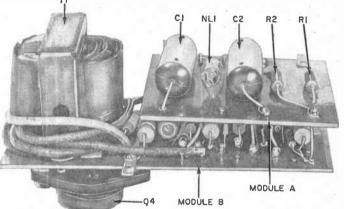



plied. This unit is complete within itself and can be tested without connection to the other circuits. The frequency of the transistor oscillator (Q1 and Q2) can be changed by variation of R4 and C4. The values given for C1 and R1 cause a pulse rate of about 100 per minute in the neon lamp relaxation oscillator.

Module B can be tested without connectis connected from the base of Q1 to ground. ing it to module A if a 100,000-ohm resistor. The power drawn by module B is about 90 ma. at 6 volts. The signal level, measured across the speaker voice coil is approximately 10 db.

Parts arrangement of module B used here eliminates most crossing wires. Output frequency of the "Squawker" can be lifted into supersonic range by changing value of C4 and/or R4.


Subassemblies interconnected and ready to be installed in cabinet (right). Note mounting of power transistor Q4 immediately below transformer on module B.





Rear view of cabinet with back panel removed shows relative placement of major components. Use a larger cabinet if you find wiring or assembly too crowded.

# ACOUSTICAL



### How well does it work?



THE ACOUSTICS of a listening room are more critical for stereo than they are for mono reproduction. Poor acoustical conditions can completely destroy the stereo effect while a room with good acoustical characteristics can enhance it. A useful tool for controlling the acoustical characteristics of a room is acoustical tile, an inexpensive material that fits in with modern concepts of room decor.

To determine the practical effects of installing acoustical tile in a typical listening area, Popular Electronics has sponsored a special research study. Recently completed, this study was conducted in a basement room—such as may be found anywhere in the country—30 feet long, 11 feet wide, and 7½ feet high; the walls of the room were of concrete block construction, the floor asphalt tile.

Sound measurement tests under six different acoustical conditions were made, the results and interpretations of which are By Andrew Lorant

given on the following pages. The measurement technique was as follows:

A General Radio Model 1551A Sound-Level Meter was placed on the center line of the room at distances of 3, 6, 9, 12 and 15 feet from two stereo speakers. Then, with only the left speaker producing sound, measurements of the sound level at each distance were taken, with the microphone of the sound-level meter alternately facing left and right, simulating a listener's left and right ears.

The sound source for the speaker was "white noise," the noise encountered between stations in tuning an FM radio. This sound source is useful in audio testing because it contains audio power which is evenly distributed over the entire audible frequency range. The white noise was played back from a tape and amplified by a high-quality amplifier.

Since the sound produced by the left stereo speaker should appear louder to the left ear than to the right ear, the object

of the tests was to measure the difference in sound levels at the left and right ears when the room was treated with varying amounts of acoustical tile. The sound-level meter was placed with its mike  $2\frac{1}{2}$  feet from the floor.



November, 1959



**Conditions:** Ceiling covered with  $\frac{1}{2}$ " Gypsum Board (plaster board) nailed against  $1\frac{1}{2}$ " x  $7\frac{1}{2}$ " joists, thus simulating an average "bare" room. (See photograph below.) Measurements to be taken with and without a thin  $9' \times 12'$  carpet on the floor.

	Witho	ut Carpet		With Carpet			
Feet		Sound Lev (in decibe		Feet from	Sound Level (in decibels)		
3 6 9 12 15	80 <sup>1</sup> / <sub>2</sub> 80 79 <sup>1</sup> / <sub>2</sub> 79 78 <sup>1</sup> / <sub>2</sub>	Right 79 79 <sup>1</sup> / <sub>2</sub> 79 78 <sup>1</sup> / <sub>2</sub> 78 <sup>1</sup> / <sub>2</sub>	Difference   14/2   1/2   1/2   1/2   1/2   0	3 6 9 12	80 <sup>1</sup> / <sub>2</sub> 80 78 <sup>1</sup> / <sub>2</sub> 78 78	Right 781/2 781/2 781/2 781/2 78 78	2   1½ 0 0

Test Results

Observations: Since actual listening tests have shown that a difference in sound level of at least 1 db between the left and right "ears" is required for good stereo listening, the acoustically untreated room was deemed unsatisfactory for stereo at distances of more than 5 feet from the speakers. Placing the carpet on the floor resulted in slight improvement. The unsuitability of the room for music reproduction was further pointed out by the small degree of sound level

fall-off from the front to the back of the room (there was an over-all soundlevel difference of only 2 db as measured 3 feet from the speaker and 15 feet from the speaker).



TEST

2

Conditions:  $\frac{1}{2}$ " perforated acoustical tile (standard design) cemented to Gypsum Board ceiling.

	Witho	ut Carpet		With Carpet			
Feet from	Sound Level (in decibels)			Feet from	Sound Level (in decibels)		
Speaker	Left	Right	Difference	Speaker	Left	Right	Difference
3	78	751/2	21/2	3	78	75	3
6	78	76	2	6	77	75	2
9	761/2	751/2	l I	9	751/2	741/2	l ī
12	751/2	75	1/2	12	75	75	0
15	751/2	75	1/2	15	75	75	0

Test Results


Observations: The stereo effect was now good up to 9 feet from the speakers, a substantial improvement over the results of Test 1. In addition, the total front-to-back attenuation increased to  $2\frac{1}{2}$  db without the carpet and 3 db with the carpet.

TEST



Conditions: Same as for Test 2, but with temporary light draperies hung along entire left side of wall. (See photograph on next page.)

		Withou	t Carpet		With Carpet			
Test	Feet	Sound Level (in decibels)			Feet from	Sound Level (in decibels)		
	Speaker	Left	Right	Difference	Speaker	Left	Right	Difference
Results	3	771/2	75	21/2	3	77	741/2	21/2
=	6	771/2	75	21/2	6	761/2	741/2	2
ż l	9	751/2	75	1/2	9	751/2	741/2	1
	12	741/2	74	1/2	12	741/2	731/2	1
	15	74	75	<b>−</b> ι	15	74	74	0



Observations: This test was undertaken to evaluate the possible effects of applying acoustical tile on the walls. Although no improvement was made without the carpet in place, the stereo range was extended to 12 feet with the carpet. At 15 feet from the speaker, the attenuation of the direct sound from the speaker was actually more than that of the reflected sound from the right wall and caused the peculiar reverse effect indicated by the measurements made at this distance.



Conditions:  $\frac{1}{2}$ " acoustical tile cemented to Gypsum Board ceiling; wall behind speakers and rear half of each side wall covered with  $\frac{1}{2}$ " Weldwood from floor to wainscotting, with acoustical tile from there to ceiling.

		Withou	ıt Carpet		With Carpet			
Test	Feet	Sound Level (in decibels)			Feet from	Sound Level (in decibels)		
	Speaker	Left	Right	Difference	Speaker	Left	Right	Difference
Re	3	811/2	781/2	3	3	86	77	3
esul	6	80	78	2	6	78	761/2	11/2
l†s	9	79	771/2	11/2	9	771/2	76	11/2
	12	78	77	1	12	761/2	751/2	1
	15	77	76	1 (	15	751/2	741/2	i I


Observations: Again the stereo range was extended—this time to 15 feet. The front-to-back attenuation has also been improved, with the total attenuation at the left "ear" amounting to  $4\frac{1}{2}$  db (the difference between the sound levels at 3 feet and 15 feet); attenuation at the right "ear"—which previously had been negligible—increased to  $2\frac{1}{2}$  db.



Conditions: Same as for Test 4, but with the remainder of the side walls covered with 1/4" Weldwood from floor to wainscotting, with acoustical tile from there to ceiling. (See photo on next page.)

ĺ		Withou	t Carpet		With Carpet			
Test	Feet	Sound Level (in decibels)			Feet from	Sound Level (in decibels)		
- (	Speaker	Left	Right	Difference	Speaker	Left	Right	Difference
Results		79	761/2	21/2	3	78	751/2	21/2
<u>=</u>	6	771/2	76	11/2	6	77	75	2
· s	9	761/2	75	11/2	9	75	741/2	11/2
	12	751/2	751/2	0	12	75	751/2	-1/2
	15	751/2	75	1/2 .	15	741/2	741/2	G

Observations: The installation of the remainder of the paneling resulted in disappointing measurements. Not only was the stereo range decreased to less than 12 feet from the speakers, but also the "reversal" effect, previously experienced in Test 3, showed up again between 12 and 15 feet. Obviously, reflection from the wood panels along the front half of the side walls was to blame. As replacement of the paneling would have been neither practical nor esthetic, a solution was sought by mounting the speakers slightly higher from the floor.



### **TEST**



Conditions: Same as for Test 5, but with speakers 3 feet above floor.

	With Carpe 2 feet a	et, Microph bove floor	one	<u>                                     </u>		et, Microph above floor	one	
Feet from	Sound Level (in decibels)			Feet from	Sound Level (in decibels)			
Speaker	Left	Right	Difference	Speaker	Left	Right	Difference	
3	77	741/2	21/2	3	78	75	3	
6	761/2	741/2	2	6	77	751/2	11/2	
9	75	731/2	11/2	9	76	75	1	
12	74	724/2	11/2	12	75	731/2	11/2	
l5	731/2	721/2	1	15	731/2	73	1/2	

Test Results


**Observations:** The higher placement of the speakers resulted in the extension of the stereo effect to 15 feet. Measurements taken with the microphone at 4 feet from the floor indicated that good stereo listening could be expected when the listener was seated in a chair of normal height.

The measurements under test conditions clearly show that the application of acoustical tile can improve the stereo characteristics of a listening room by increasing the amount of acoustical stereo separation. In addition, the improvement in the reverberation characteristics is also quite evident. While the reverberation was excessive in the untreated room (the reverberation time was 1.8 seconds at 500 cps), the finished room had a reverberation time of 0.3 second. Although this may be on the "short" side for a room with a monophonic system, it is very satisfactory for a stereo


listening room of about average dimensions.

To determine if your listening room will benefit from the installation of acoustical tile, you can make preliminary tests by hanging some old drapes on the walls. Aural judgment of the results will indicate whether treatment with acoustical tile would be desirable. In each installation, however, a compromise between optimum acoustics, esthetics, and practical considerations will usually be necessary.

Next month, POPULAR ELECTRONICS will present various techniques for applying acoustical tile.



## Test Instruments



illoscope

Part 3

**Voltage Amplifiers** 

By LARRY KLEIN

Technical Editor

IN THE LAST two installments of this series, we checked into the operation of cathode-ray tubes and sweep oscillator circuits. Both elements were found to possess very special characteristics essential to the operation of the modern oscilloscope.

Let's return to the CRT for a moment. Although we haven't mentioned it before, lots of voltage is needed to swing a cathode beam across a tube face. Under typical operating conditions the usual tube requires about 50 volts on the deflection plates to move the spot one inch.

Considering this circumstance, how do we go about boosting an input signal (which may be less than one volt) to the voltage required for a 4"-high trace? The answer is simple—we amplify it. And here's where we come logically to an investigation of the oscilloscope's voltage amplifiers.

**Simplest Circuit.** Looking at an early, simple type of scope amplifier, we find a single high-gain pentode tube in a circuit like that of Fig. 1. As you see, there's very little difference at this level of development between a scope amplifier and any other high-gain amplifier.

The output voltage from the 6SJ7 is ap-

plied to one of the vertical deflection plates; the other plate is grounded. Notice that the vertical positioning potentiometer can apply either negative or positive (with respect to ground) voltage to deflection plate *Dv1*. When the pot slider is centered (at "0" voltage to ground), the spot should be centered vertically. The 4.7-megohm resistor isolates the positioning pot from the signal voltage.

There are certain inherent disadvantages in this circuit, however. Its frequency

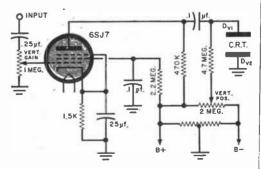


Fig. 1. Typical single-ended amplifier used in early scopes. Circuit has limited frequency response and low sensitivity.

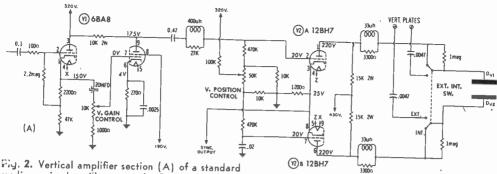
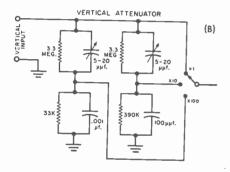


Fig. 2. Vertical amplifier section (A) of a standard medium-priced oscilloscope—the Paco S-50. Note direct-coupled output stage; more expensive models are direct-coupled throughout. A frequency-compensated attenuator switch (B) is used at the input of this amplifier; it has three attenuation positions—maximum attenuation occurs at the X100 position.



kc.) and its gain isn't high enough to provide a usable deflection with an input signal much less than .25 volt.

Advanced Circuit. In the pursuit of more and better amplification, oscilloscope designers have turned to a circuit familiar to us from hi-fi design—the push-pull amplifier. But as we shall see, a scope amplifier needs a lot more gimmicks to do its job correctly than were ever dreamed of among the hi-fi fraternity.

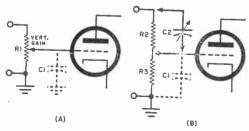


Fig. 3. Uncompensated gain control (A) has high-frequency roll-off due to the action of "stray" capacitance C1. Installation of another capacitor enables enough boost to be added to the circuit (B) to provide the exact frequency compensation needed.

Figure 2(A) shows the vertical amplifier section of a modern, medium-priced oscilloscope, the Paco S-50. In comparison with Fig. 1, the push-pull oscilloscope amplifier may seem unnecessarily complicated; but when the circuit is analyzed, the reasons behind the "frills" will be appreciated.

**Art of Attenuation.** The first group of components greeting the incoming signal comprise an attenuator switch. A typical circuit for such a switch is shown in simplified detail in Fig. 2(B).

The attenuator is designed to limit the input signal to a level which will not drive the input tube into distortion. Simple enough, but why the four capacitors and peculiar hookup? For the answer to that question, we will have to refer back to the vertical gain control used in the single-ended scope amplifier shown in Fig. 1.

In Fig. 3(A), the gain control of Fig. 1 is redrawn to show a capacitor (C1) between the wiper arm of potentiometer R1 and ground. For our purposes, this capacitor represents both the "distributed" or stray capacity of the wiring and the interelectrode capacity of the input tube.

When the wiper of R1 is in the center position, the input circuit can be redrawn, as in Fig. 3(B), with R1 split into R2 and R3. The distributed capacity (C1) is now shunting R3 and forming a high-frequency roll-off network. It wouldn't be so bad if the high-frequency attenuation were constant for all settings of the control, but no such luck. The roll-off characteristic is determined by the relationship between R2, R3 and C1—which changes with each resetting of the gain control.

The solution to the high-frequency loss problem is the installation of another capacitor (C2) which functions in conjunction with R2 to form a high-frequency

(Continued on page 104)


# Electronic Water Witch

New electronic system probes the earth for underground water

TRADITIONALLY, drilling for water has been a "hit-or-miss" affair. Water is hard to find, and luck is a well driller's most valuable asset. Recently, however, a new technique of finding water far underground has been developed which promises to take the guesswork out of well drilling.

Headed by Dr. Paul Kintzinger, a group of hydrology experts at the New Mexico Institute of Mining and Technology has devised a system of sending electronic "fingers" hundreds of feet below the sub-soil to search for underground water reserves. Not only does this modern "water-witching" rig report if water is there or not, it also tells the exact depth at which the water lies, and whether it contains undesirable chemicals.

Valuable Data. Such advance data is top-drawer information for the well driller and his customer. It eliminates the time and cost of drilling exploratory wells—or



Underground water is located by pulsing current into the ground and then measuring the decay rate of the pulse. The two outside electrodes "fire" the initial current into the ground for a period of about three seconds. The induced polarization decay potential is then picked up by the two inner electrodes and is fed into an integrator-recorder system. By measuring the rate of decay, scientists can determine if water is present, its chemical content, and how far down it is.


By ROBERT M. HYATT one with a flow of "bad" water, unfit for domestic, agricultural, or industrial use. Also, knowing beforehand just how deep he must go allows the driller to establish a cost figure in advance of drilling.

Dr. Kintzinger began pioneering in electronic water finding about 1953, and now heads the water research program at the New Mexico school. It was here that he and a few other specialists developed their

with power-driven reels of cable hauled in a small trailer. From 300 to 600 volts from a generator driven off the jeep's engine are shot into the ground through the outer electrodes. After about three seconds, the current is turned off momentarily and is then pulsed again, but this time in reverse polarity.

As this voltage "plays" through the soil, it is measured by the two inner electrodes

"Water-witching" rig is transported by a jeep and a trailer. More compact commercial units may become available shortly.



technique, known as induced electrical polarization.

The theory is not new. Since it was first observed before 1920 by Conrad Schumberger, various methods of employing electricity and polarization have been used extensively in ore and oil exploration. But this is the first time the idea has been applied successfully to water finding.


Electronic Fingers. The mechanics of Dr. Kintzinger's process are comparatively simple. Four electrodes are driven into the ground like tent pegs equally spaced in a straight line. They may be placed a few feet apart or several hundred feet apart. The two outer electrodes serve as "positive" and "negative" poles in the circuit.

The entire apparatus is housed in a jeep,

When the electric current is shut off after each three-second pulse, a strange phenomenon occurs. Instead of dying abruptly, the pulse "hangs fire," or decays gradually. The two inner electrodes relay a record of this decay rate to a tape recorder. Then, analysis of the tape tells the water hunters if water is present, how far down it is, its purity, etc.

A comprehensive test can often be made in an hour or two. Tests have been conducted in several arid portions of the Southwest, as well as sections of the Middle East. If the first test draws a blank, the operators move the rig to a new location and probe until water is found. The time and cost of such tests are negligible when compared to drilling exploratory wells.

Scores of field tests have proved the efficacy of the technique. The cities of Alamagordo and Carrizozo in New Mexico



water may be the answer to the need for reclamation of vast areas of the earth's arid and unproductive regions. Many countries are acutely concerned with the problem of how to supplement their water reserves—and even how to locate them.

A distinguished educator from the Middle East, after hearing about this technique of finding water, told Dr. E. J. Workman, president of NMIMT, "If you can do this in my country, you can do a greater service than all the economic and cultural aid programs now in progress."

Modern-day "water witch," Dr. Paul Kintzinger, looks over part of his electronic water-finding gear.

successfully drilled their water wells on the basis of findings made by the NMIMT researchers.

**Commercial Possibilities.** Existing equipment of the water hunters was largely dreamed up and built at the college. But several firms are already dickering for the manufacturing rights.

Whereas the apparatus presently being used is rather sprawling, a compact commercial rig is visualized that could be operated by persons with only a little training. It is believed that a foolproof portable unit will soon be available that will cost about \$2000 and can be hauled on a small cargo trailer. The generator will be driven by a small gasoline engine.

The field for such a unit is widespread. Probable purchasers of such units will be well-drilling companies, irrigation system builders, farm and ranch owners, etc.

World-Wide Reclamation. This revolutionary method of locating underground

Traditional water-witching technique is displayed here by Harley Park, Dr. Kintzinger's assistant. The willow twig he is holding is supposedly sensitive to the "vibration" of underground water.

November, 1959



### Stereo Control Center Kit


THE Lafavette KT-■ 600 stereo control preamplifier is perhaps the most elaborate piece of hi-fi equipment to appear in kit form. It features 18 front-panel controls plus five more in the rear, for the fantastic total of 23 controls in all. Dual concentric controls for 12 frontpanel control functions simplify the appearance of the front panel, however.

Everything about

this kit is done on a grand scale. The circuit employs no less than seven tubes; every conceivable control and switching function is included; even the assembly manual is awesome—it is some 80 pages long and weighs in at slightly less than one pound!

Since the assembly manual is so complete and detailed, there's little chance of making a mistake in putting the unit together. The explicit step-by-step instructions and giant pictorials will enable even the novice to assemble the kit with little difficulty. Printed-circuit boards further reduce the possibility of wiring errors.

The constructor is advised to take his time, however. This is not a particularly difficult kit to put together, but it does require a considerable amount of time—perhaps 20 hours or so. The best plan of attack is to spread your labors over a period of a week or two, never working more than three hours per session. This



facilities for complete

technique will prevent errors caused by sheer fatigue creeping in.

The circuitry is very interesting, and in some ways it is unique. Basically, it consists of twin preamplifier circuits, each employing three dual triodes. This accounts for six of the seven tubes. The other tube, also a dual triode, provides phase reversal for one channel and functions as the output stage

for the "third channel" output—a circuit which combines both stereo channels for use in driving an extra amplifier-speaker system to fill in the "hole in the middle," or excessive stereo separation.

An unusual calibration circuit is employed which allows the user to balance out the entire system accurately by ear. This circuit plays one channel against the other out of phase, and then the level controls for the two stereo channels are adjusted until *minimum* sound is heard from the speakers. Thereafter, no adjustment for inter-channel balance is necessary.

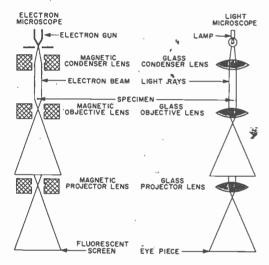
In use, the KT-600 performs in exemplary fashion. Not only do the controls do everything they are supposed to do, but distortion is so low as to be insignificant. Sound quality was judged to be excellent. The manual provides very complete instructions for connecting the KT-600 in a stereo system and for using it to best advantage.

POPULAR ELECTRONICS



of an object, they must be separated by about one-third the length of a light wave, or about 2/250,000 of an inch. Objects smaller than about half a wavelength cannot be magnified clearly by a light microscope, no matter how perfect its lenses.

Scientists reasoned that since the basic difficulty was caused by the relatively long wavelengths of "ordinary" light, if it were possible to employ some type of light which had shorter wavelengths, greater useful magnification could be achieved. This possibility was explored, and by utilizing *ultraviolet* light (which has a wavelength only one-third that of visible light), microscopes were designed which could magnify up to



Comparison of electron microscope and ordinary light microscope. The basic principles are the same, but the electron microscope uses coils of wire to deflect and focus an electron beam magnetically rather than glass lenses to bend and refract light.

5000 times, over double the limit of visible-light microscopes.

At this point, the light microscope reached the zenith of its design capacities. If scientists wanted more magnification, they had to find a new way of getting it.

fite electron microscope was suggested in the 1920's. Experiments showed that electrons acquired a measurable characteristic wavelength when they were speeded up by subjecting them to high-voltage fields. The higher the voltage, the greater was the velocity of the electrons, and the shorter became the apparent wavelength. Further, it had been proven that electrons could be bent or refracted by magnetic fields in much

the same way light is bent and refracted by optical lenses.

Therefore, it seemed logical that light, the limiting factor in the process of magnification, could be replaced by a stream of electrons which would have a much shorter wavelength and so would allow greater magnification. With this important concept under their hats, scientists began work on the design of an electron microscope.

By the late 1930's, experimental microscopes were in operation in Europe, Canada, and the United States. And then, in 1940, RCA marketed the first commercial American electron microscopes. These initial instruments, though crude by present-day standards, were fantastically superior to the best light microscopes ever produced.

Whereas even an ultraviolet microscope was limited to a magnification of 5000 times, these early electron microscopes were capable of enlargements of 100,000 times. Today's models magnify more than 200,000 times—enough to see an object one-millionth the diameter of a human hair—and by enlarging the image still further by photographic means, useful magnifications of over one million diameters are possible!

Electrons Replace Light. Similar in principle to light microscopes, the electron microscope uses a series of lenses to magnify the specimen in a step-by-step process. But while a light microscope uses glass lenses to bend light rays, the electron microscope's "lenses" are coils of wire—similar to the deflection coils of a television set—which bend and deflect a stream of electrons.

The operation of the electron microscope as compared with a light microscope can be quickly grasped by referring to the diagram at the left. Electrons emitted by the electron gun pass through the condenser lens which concentrates the beam of electrons on the specimen. Since the specimen has been sliced so thin as to be partially transparent, the electrons pass through it in varying numbers depending on the density of the specimen at any one point. Thus a pattern of varying electron densities is produced.

Although this pattern is invisible to the eye, it could be shown by placing a fluorescent screen below the specimen. In practice, however, the electrons pass through the objective lens, which provides the first step of magnification. Just before they


### Can You Identify These Pictures?

All were taken with the aid of an electror microscope

(answers are at bottom of page)

- (c) metal surface
  - (t) human skin
  - (c) leather
  - (c) wool rug






- 4 (a) an ant's toe (b) polio virus (c) a sloppy knot
  - (d) limesoap grease

- (=) wing of a #y (5) moon crafars (5) protein malecule (d) colluloss fiber
- (a) lead carbonate
  - (b) golf ball
  - (c) nucleic ecid
  - (d) cotton bals



- 1. (at: "o'el magnificat on 160,000X; courtesy of Philips Electronics, Irac.
- 2. (cl; \*o\*al magnification \$25,000X; courtesy of College de France and RCA
- 3. (cl; 'o'al magnification 112,000X; courtesy of D. C. E. Hall, M.I.T.
- 4. (a); total magnification 68,000X; courtesy of Esso Research & Engrg Co. 5. (ct; 'o'al magnification 14,680X; courtesy o' Dow Chemical Co. and RC.A
- (a) Sahara Desert
  - (b) silk fiber
  - (c) quartz
  - (d) Monday morning at Coney Island





Two of the most widely used electron microscopes are shown here. At left is the RCA EMU-3, capable of 200,000X magnification. Above is the Norelco EM100B, which magnifies to 90,000 times.

reach the projector lens, a "spread-out" representation of the density pattern is formed, the center area of which is then further magnified by the projector lens.

The enlarged specimen can be viewed directly on a fluorescent screen (which looks and works like a television screen), or the image can be photographed by special cameras—usually built right into the electron microscope. Enlargement of the resulting photographs allows further magnification of the specimen.

**Price** Tags. In addition to its optical system, an electron microscope must have an ultra-stable high-voltage supply and a highly efficient vacuum system. This com-

plexity accounts for the big price tags on today's electron microscopes—from \$12,000 to \$40,000, depending on the magnification desired, the make, etc.


Norelco (Philips of Holland) and RCA are the largest producers of these units. Also active in the field are manufacturers in Germany and Japan. And the Russians have gotten into the act, too, by producing an electron microscope which seems to be an adaptation of a 1940 RCA model.

**Limitations.** Useful though the electron microscope may be, it still has its limitations. Since the high-voltage electrons are fatal to living organisms, the electron microscope cannot be used to view live bac-

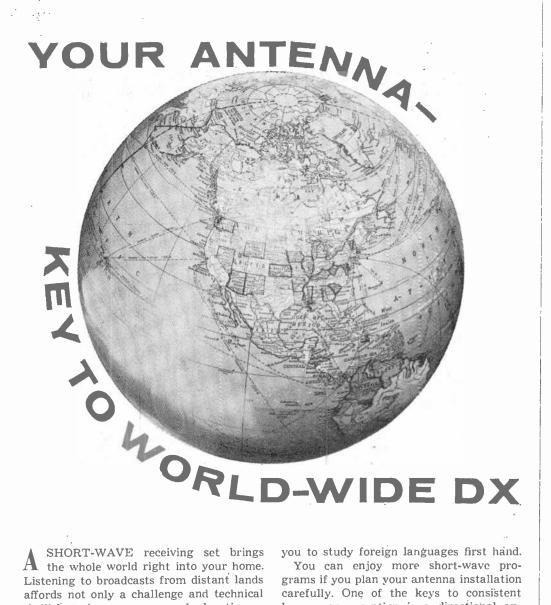
teria, viruses, etc. Also, the beam of electrons can't penetrate more than 1/25,000-of-an-inch, so the electron microscope cannot be used to view objects that are any thicker—the wing of a fly, for example.

The solution to the latter problem has been the development of special devices that can carve off slices of the object to be viewed which are thin enough to allow the passage of electrons. It's easy to see (Continued on page 111)





Co-inventor of the first RCA electron microscope, Dr. James Hillier, is shown at left with RCA's Model EMB, marketed in 1940. At right is a 1959 Russian unit exhibited at the recent Soviet Exhibition in New York.



A the whole world right into your home. Listening to broadcasts from distant lands affords not only a challenge and technical thrill but gives you a general education as well. Despite the propaganda and slanted news you sometimes hear, you develop a better understanding of foreign countries, their people, and their problems. Shortwave radio offers good music, plays, and other enjoyable programs, and it enables

carefully. One of the keys to consistent long-range reception is a directional antenna. Its orientation is often the prime factor in receiving hard-to-get stations or in improving the general performance of your listening post. Even a very simple antenna can provide an improvement in signal strength and reliability if it is

How to plan your antenna installation to pull in those

hard-to-get foreign stations


By EDWARD M. NOLL

"aimed" in the right direction. Also, a highly directional antenna can eliminate pickup from unwanted stations.

The Shortest Path. A short-wave signal takes the shortest path around the earth. But here it's easy to become confused. For example, a flat map would seem to indicate that the shortest route from, say, Chicago to Moscow would be eastward across the

On the higher 17 – 21 mc. bands, the same antenna becomes an approximate 3/2-wavelength type and the sensitivity pattern takes on a clover-leaf shape with a narrow "8" at its center.

Typical sensitivity patterns for half-wavelength, full-wavelength, and 3/2-wavelength dimensions are illustrated. Using these patterns, you can determine if a loop



To orient your antenna, tape a piece of string between your location and the area you want to pick up. Use a protractor to get the bearing in degrees from true north or magnetic north.

Atlantic and then across Europe. But reference to a globe would quickly show the shortest path to be over the North Pole.

Consequently, you don't put up a receiving antenna with maximum sensitivity toward the east when you want to pick up Europe and Asia. You turn the antenna toward the shortest route as the crow flies—north, over the top of the earth.

**Choosing an Antenna.** You may have noticed that most signals picked up from one direction are on one band while signals from another direction are on a different band. The explanation for this is simple. The directional sensitivity of any fixed-length antenna changes with frequency.

For example, a half-wavelength antenna at 6-7 megacycles has a figure-eight sensitivity pattern. However, the very same antenna has a nearly full wavelength dimension in the 11-15 megacycle spectrum and has a "four-leaf clover" sensitivity pattern.

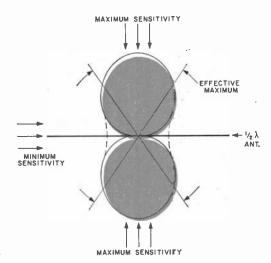
or a null faces the direction from which you wish to receive a special station.

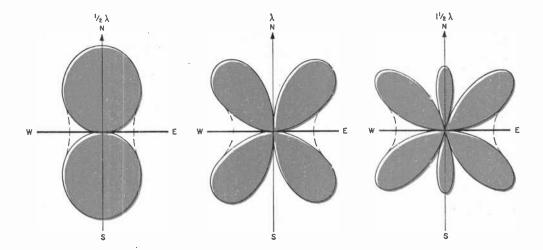
It is important to remember that once the electrical length of an antenna exceeds 3/2-wavelengths it acquires many narrow sensitivity lobes. These multiple lobes make for spotty directional performance. In one direction there may be good sensitivity while just 10° to 20° on either side the response may drop off to almost nothing. In this case, one never knows if a loop or a null faces the desired direction.

Antenna Construction. Cut your antenna to meet your particular requirements. Some short-wave listeners prefer to cut the antenna to the lowest frequency band in which they are interested. Thus they have a figure-eight pattern on this band and a severely lobed pattern does not

Effective maximum pickup angle for a half-wave antenna is about 75° in each sensitivity lobe. Pattern in dashed area varies with height of antenna above ground and other factors.

The sensitivity pattern for the same half-wave antenna (below, left) changes when it is used to receive signals on twice the frequency (center) and three times the frequency (right).





develop on the highest frequency band. Some typical half-wave (λ/2) antenna lengths for use on the short-wave bands are: 62.4 feet at 7.5 mc., 52 feet at 9 mc., 42.5 feet at 11 mc., 31.2 feet at 15 mc., 27.5 feet at 17 mc., and 22.3 feet at 21 mc. Note that one half of the length given is located on each half of the center feed point of a dipole antenna. Use 72-ohm coax for leadin.

If mounting space is available, you may want to consider installing two antennas. The low-frequency version can be erected and oriented for good general coverage and perhaps to emphasize your favorite low-frequency s.w. stations. A shorter antenna can be used for the high-frequency bands.

**Orienting Your Antenna.** Lining up your antenna to get the signals you want is a simple matter if you use a world globe

and a piece of string. Tape the string between your location and the city, country, or continent you wish to hear. Note the bearing from your location to the point you have selected in relation to true north. A protractor will be handy in reading the bearing in degrees.

Next, locate true north at your antenna mounting site. Use an accurate road map, courthouse or city-hall map to do this. Or true north can be found by shooting the North Star at night or the shadow of the high noon sun. A magnetic compass could also be employed; but remember that a compass points to magnetic north rather than true north.

Finally, erect your antenna for maximum sensitivity toward the stations you want to pick up.



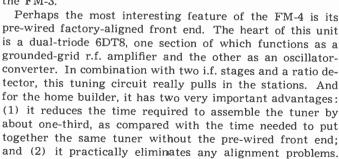
TUNER Kit

Heath FM-4's pre-wired tuning unit insures ease of assembly


A LTHOUGH we have no statistics to prove it, we'll bet that there are as many Heath FM-3's in operation as any other FM tuner ever made. The FM-3 brought hi-fi into countless homes for the first time. Though perhaps not the most sensitive tuner in the world, nobody could deny that it was (and is) a whale of a tuner for \$26.95. Now, apparently in response to requests for a more sensitive unit, the

Heath Company (Benton Harbor, Mich.) has come out with the FM-4, a tuner that boasts a sensitivity of 2.5 microvolts for 20 db of quieting.

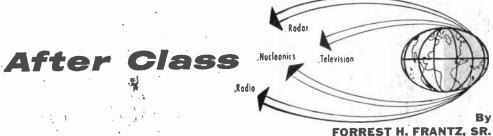
The FM-4 kit sells for a few dollars more than the FM-3, but it's well worth it if you need the extra sensitivity. In addition, the FM-4 has a.f.c. and is actually easier to put together than the FM-3.



Just under ten hours was required to assemble the FM-4 model we checked out, and only basic tools were needed. With no touch-up of the alignment, 18 local FM stations in the New York area were picked up, most with excellent fidelity. The finished kit not only worked well, but was noteworthy for its attractive appearance.







# TRANSDUCERS Part 2—Parameter Changers

AST MONTH we talked about the class of transducers most familiar to the electronic hobbyist—voltage generators. This category covered loudspeakers, speedometers, roughness gauges, etc. The other major class of transducers is comprised of "parameter changers" which vary resistance, capacitance or inductance when subjected to non-electrical forces.

Resistance-varying transducers include among their ranks a number of units

having different purposes. It is known that the resistance of a conductor varies with temperature. If a resistance thermometer is connected in a Wheatstone bridge circuit calibrated in degrees, the change in resistance with temperature is readily measured. The advantages of large temperature range and remote indication should be apparent, particularly in trying to monitor a satellite.

"Micro-meteorites" are particles of space "dust" so small as to be unavoidable but possibly large enough to "erode" holes in a space ship or space suit.

Space scientists use another kind of resistance-varying transducer—the erosion gauge—to investigate the danger involved. When installed in a space satellite, this gadget modulates a signal broadcast back to earth based on resistance change. The more micro-meteorites encountered, the faster a conductive coating on a plate wears away and increases in resistance.

Internal resistance of these Clairex photocells changes with amount of light falling on them. Fig. 1. Operating circuit of a carbon microphone (such as Elgin National unit at left) which varies its internal resistance under the impact of sound waves. DIAPHRAGM

The carbon microphone operates on much the same principle as the erosion gauge. Sound waves vibrate a diaphragm attached to a small container of carbon granules. The changing resistance which occurs when the carbon grains get "all shook up" is easily translatable to current changes in a transformer primary. See Fig. 1.

Variation of resistance is also the basic

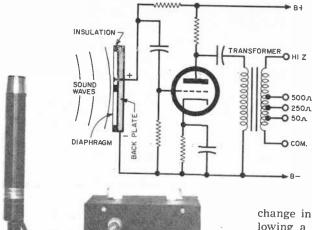
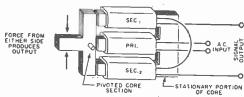


Fig. 2. A capacitor microphone requires a separate power supply. Sound waves impinging on the microphone diaphragm cause variation in the charge on the plates at an audio rate, and this potential variation is fed to the input grid of a triode. The unit shown above is a Capps CM2001.

principle on which the strain gauge—used to measure strains in materials—operates. The resistance strain gauge consists of a length of fine wire fastened to a paper backing. The gauge is cemented to the specimen under test, and as the specimen is stressed, the wires stretch, causing a decrease in cross-sectional area and an increase in length. This results in a measurable increase in resistance.

**Capacity-varying transducers** depend on a movement of one of the plates of a capacitor for operation. If one of the plates of a capacitor is very thin and elastic, sound waves will cause it to move, and the variation of capacity will be proportional to the sound. This device is commonly called a capacitor microphone. See Fig. 2.



Capacity transducers can be employed to measure displacement by connecting them in the tuning circuit of an oscillator. Then, when a movable plate is moved by an external force, the frequency of the oscillator, which can be measured very accurately, is changed. When the principle is employed with a sensitive bellows, small changes in air pressure can be measured. And in the Weathers FM phono cartridge, a small

change in capacity caused by a stylus following a record groove produces some of the best hi-fi imaginable.


Inductance-varying transducers depend on a change of the reluctance in the magnetic circuit of the inductor's surroundings. Most electronic enthusiasts are familiar with the G.E. variable-reluctance phono cartridge using this principle.

The common headphone which may be utilized as a transducer, (see "Low Cost Microphones," POPULAR ELECTRONICS, April, 1955), is actually a voltage-producing type. However, its change in inductance can be used to vary a tuned circuit's oscillation frequency.

Another type of transducer which may be classified as inductance-varying is the differential transformer shown in Fig. 3. An a.c. voltage is applied to a primary winding. Two similar secondary windings are connected in series and phased so as to buck each other. When a movable core of ferromagnetic material is in the neutral position, the secondary voltages are equal and opposite and the output is zero. When the core is slightly displaced, the voltage in one of the secondaries increases while that in the other decreases. The total difference voltage appears across the output terminals and is easily measured, amplified, or used to control a process.

The transducer is the connecting link in electronics. From hi-fi to space satellites, wherever there is energy to be converted, a quantity to measure, a process to control—in short, a job to do—electronics can accomplish it with transducer coupling.

Fig. 3. Differential transformer whose output is determined by the position of the pivoted core section.



**Transistor Topics** 

placed the vacuum tube (hearing aids), and it is making serious inroads in other areas once dominated by tubes.

In practice, however, commercial transistor applications have followed a process of rapid *evolution* rather than *revolution*. Transistors were first used in increasingly large quantities in the hearing aid industry. Then manufacturers started to use them in portable receivers . . . but in small quantities. Several companies introduced "hybrid" sets which employed miniature vacuum tubes in their r.f. and i.f. sections and transistors in their audio amplifiers.

As r.f. transistors were introduced at competitive prices, the hybrid portable disappeared, with current manufacturers pro-

UST over a decade ago, when the invention of the transistor was first announced, nearly everyone agreed that it was a revolutionary device. But there was widespread disagreement as to its ultimate effect on the whole electronics industry.

Ultra-conservatives and pessimists stoutly maintained that the unit was little more than a laboratory curiosity, and probably would not see widespread commercial use for "at least a couple of decades." They had good reason for their attitude—the early point-contact transistor was a noisy, unstable, hand-made device that demanded a fantastic price.

On the other hand, the extreme optimists saw in the transistor an answer to a long-standing adage among electronics experts: "There's nothing wrong with electronic gear that getting rid of the vacuum tube won't cure." These happy individuals freely predicted the early demise of the vacuum tube. Many felt that it would pass into the limbo of obsolete devices—along with the coherer detector and Fleming valve—within a "year or two."

Both groups were wrong . . . yet both were right in a modified way.

The vacuum tube is still with us, and is still used in much larger quantities than transistors. But the transistor started making its presence felt within a year or so after it became a practical commercial device. In one field it has completely dis-



Gift suggestion for transistor experimenters: the transistor symbol is featured on a variety of jewelry items available from Columbia Studio, such as the cuff links shown here, in black and sterling silver. See text.

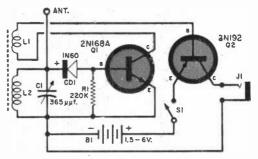


Fig. 1. Pocket radio circuit submitted by reader Steve Greenfield utilizes two transistors direct-coupled through a tickler winding.

ducing either all-tube or all-transistor portables. Another hybrid receiver . . . the car radio . . . has survived, however, and is

still being produced in large quantities—chiefly because of the introduction of low B-plus voltage (12-volt) vacuum tubes.

On the industrial scene, transistors soon found their way into compact military

an excellent gift for the younger members of the family. Since it is battery-powered, there is no danger of accidental shock or severe burns to probing fingers. And every child delights in having his own radio.

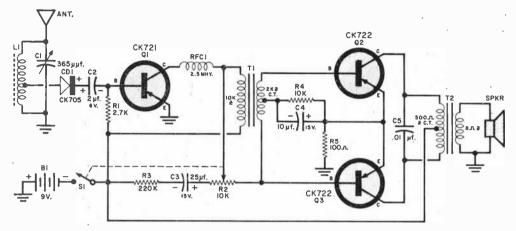


Fig. 2. Bill Bougatsos' receiver features loudspeaker operation.

equipment and lightweight airborne gear. Here size, weight, power requirements, and reliability have always been more important than cost. The transistor's excellent reliability, as compared to tubes, also has had an important effect on its use in industrial control devices and electronic computers. Few late-model computers use vacuum tubes in their designs.

More recently two new fields have opened up for the transistor-television and two-way radio communications, At least one domestic manufacturer (Philco) and one foreign manufacturer (Tokyo Shibaura Electric) are producing transistorized TV sets, and several firms have such receivers "in the works." The Dage Division of Thompson Ramo Wooldridge has developed a completely transistorized closed-circuit television system for military applications. And in the communications field, Motorola, GE, RCA and Bendix are but a few of the firms producing two-way radio systems which feature fully transistorized receivers and hybrid transmitters; they are being used by the police and by public utilities, and are finding increased application in the building trades, transportation, and marine fields.

**Readers' Circuits.** If you're starting to think about the approaching holiday season . . . a small transistorized receiver is

Both of the receiver circuits presented this month are designed to receive the AM broadcast band, are easy to wire, and use standard components.

The two-transistor receiver circuit in Fig. 1 was submitted by Steve Greenfield (2725 Sedgwick Ave., New York 68, N. Y.). By utilizing the complementary properties of n-p-n and p-n-p transistors to achieve direct coupling between stages, Steve has worked out a design requiring a minimum of electrical components. He reports that the unit has good sensitivity and much better selectivity than is usually found in such sets. Stronger local broadcast stations can be picked up without an external antenna, but a short antenna lead should be connected to L2 in weaker signal areas.

In operation, r.f. signals are picked up and selected by tuned circuit L2-C1, then detected by a conventional diode (CD1) appearing across base resistor R1. From here, the detected signal is amplified by a two-stage direct-coupled audio amplifier using n-p-n (Q1) and p-n-p (Q2) transistors in the common-emitter configuration, and, finally, is applied to a 2000-ohm magnetic earphone connected to output jack J1. Feedback coil L1 acts as a short circuit as far as the audio signals are concerned, but couples back enough of the r.f. component of the detected signal to provide

some regeneration, improving circuit gain and over-all selectivity.

Steve's circuit can be assembled in a small plastic box or on a conventional metal chassis. Layout is non-critical, but good wiring practice should be observed. The two-winding r.f. coil is hand-wound on a ferrite core (Lafayette No. MS-331); L2 consists of approximately 45-55 turns of # 22 DCC wire and L1 is made up of between 5 and 10 turns of the same size wire. L2 should be wound in a single layer, solenoid fashion, with L1 wound on top of and in the same direction as L2.

Once construction is completed and wiring checked for accuracy, you may want to experiment with the circuit arrange-

Except for the unique way of biasing the output stage to achieve a control over output volume, Bill's circuit is conventional. The r.f. signals picked by the antennaground system are selected by tuned cir-



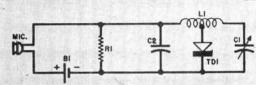


Fig. 3. Simple FM transmitter circuit featuring the new "tunnel" diode.

The "tunnel" diode is being produced in experimental quantities by General Electric Company. Above right, it is utilized in a vest-pocket transmitter; below right, the complete transmitter is compared in size to a 50¢ piece. See text for full details.

ment. Try the diode connections as shown and reversed, then utilize the connections which give best performance. Also try reversing the connections to L1 and experimenting with the exact number of turns used. Finally, try different supply voltage values (1.5 to 6 volts), using the value which gives maximum gain and output power with minimum distortion or "clipping."

three-transistor receiver circuit illustrated in Fig. 2 was sent in by Bill Bougatsos (5729 Park Ave., Apt. 1, Montreal, Canada) and features loudspeaker output. Bill indicates that his set has good sensitivity and selectivity when connected to a 6' antenna and a good ground.



cuit L1-C1 and detected by diode CD1, with the detected audio signal coupled through C2 to a single-ended audio stage (Q1). From here, the amplified audio signal is transformer-coupled (through T1) to a push-pull power amplifier (Q2, Q3), and then applied to a PM loudspeaker through impedance-matching output transformer T2. Bill used p-n-p transistors in the common-emitter arrangement in both stages.

This circuit is easy to duplicate using standard construction techniques. Neither layout nor lead dress should be critical, and commercial components are used throughout. Antenna coil L1 is a Miller No. 2004, and C2, C3 and C4 are low-voltage miniature electrolytic capacitors. Transformer T1 is an Argonne No. AR-109, and T2 is

(Continued on page 108)

# Filter Cord Cuts Interference

Since the start of radio, one of the greatest annoyances plaguing the listener has been electrical interference. Not only does QRM cut down the enjoyment of AM broadcasts, but it severely limits DX possibilities for hams and SWL's. Some interference enters through the electric lines; some enters through the antenna. In either

case, an inexpensive "filter cord" may be helpful.

A filter cord consists simply of an' extension cord with, a .05-μf., 600-volt capacitor connected across the leads. If interference is entering the receiver

from the electric mains, plug the filter cord into the a.c. outlet and plug the set into the filter cord outlet. If the interference is entering through the antenna, track it down and connect the filter cord to the device which is causing the interference. Electric

motors and shavers are most troublesome.

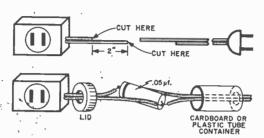
This gadget will not cure all types of electrical interference, but it will prove effective in a large number of cases. It is perfectly safe to use if it is built as shown. but do not put it in a metal container. Although one side of the a.c. line is grounded. the high side of the filter cord line could

> short to a metal container and you would expose yourself to the full line voltage on contact with the container and ground. Don't take chances! Use cardboard or plastic. For extremely

stubborn cases of power line interference, hum, or other noise, see the article entitled "Do You Have a Buzz?" in the December 1957 issue of POPULAR ELECTRONICS, which discusses many

causes of interference and their cures.

-Forrest H. Frantz, Sr.



# Simple BFO Pitch Control

receivers are usually very good buys. But you'll find that adding a variable pitch control to the BFO (beat frequency oscillator) will be a tremendous asset in tuning SSB signals. You will also be able to change the audio pitch of a received c.w. signal without detuning the receiver.

The easiest way to add this control is to place a small variable capacitor (3-15 μμf.) across the existing BFO coil and capacitor. Liount it as close to the BFO coll as you can, and use the shortest possible interconnecting wires.

Then, by tuning the capacitor, you vary the pitch. (This system will not work in receivers that incorporate a "tickler" coil to provide i.f. feedback.) Keep the new BFO capacitor well shielded to prevent coupling to the receiver front end.

Tune the capacitor using a long flexible shaft with an insulated coupling link on the shaft of the capacitor. You can drill a hole

Most small, inexpensive communications in the front panel or top of the receiver cabinet and pass the tuning shaft through. Use a knob similar to those that are supplied with the set and you'll have a goodlooking finished product.

> To calibrate the pitch control, tune in a moderately strong AM signal using 1' of

wire for the antenna, and switch on the BFO. Adjust the pitch control until the whistle p.cduced becomes lower in tone and finally is not heard (tere beat). The BFO is now a justed in the center of the i.f. passband. Lack this point on the pitch control dial scale.

Or try using a commercial calibrated BFO knob or dial.

You can calibrate the pitch control for several audio tones with an audio generator. Considering its surprisingly small cost, this little unit is certainly worthwhile. You'll find it will really come in handy for separating those c.w. stations.

—Brian Desind, K3GBT



# he Ham Bands

Βv HERB S. BRIER W9EGQ

## COLLECTING QSL CARDS

THE other day young Howie, W2QHH, came over to my ham shack and complained about not getting a QSL card from a new state he had contacted. He asked me as an old-timer if I had had as much trouble getting QSL cards. You bet I did. Just like Howie, I couldn't understand why a fellow ham wouldn't reciprocate with a QSL card.

When I was a neophyte ham, I set myself a goal. I decided that if I got 100 QSL cards, I would hang them on my shack wall for everyone to admire. I finally made it, too-100 cards divided among 11 states. And a funny thing happened then. I sort of lost interest in getting more cards just to have more cards, if you know what I mean. Instead, I was only interested in another QSL if it confirmed a new state or was better than what I had.

When a QSL arrived from a new state, one of the duplicates came down from the wall and went into a shoe box, and the new one went up in its place. And when a QSL came that gave me a better signal report than any other card I had from that area, I switched cards. But, about that time, the ARRL announced that the new WAS (Worked All States) certificate was available, and I went 'all out' to get one, along with most of the other hams all over the country.

Many hams had already worked all the states and only needed a couple more cards to qualify for their WAS certificates. Consequently, the poor fellows in the rarer states like Vermont, Nevada, South Dakota, and Delaware were run ragged by requests for QSL cards, just as they are today.

"Certificate Chasers." Since those days, ham groups throughout the world have offered similar certificates by the hundreds; and now there are "Certificate Chasers" who have more of them than most of us have QSL cards.

Nevertheless, WAS is still the most sought-after excuse for collecting QSL cards. To obtain yours, simply submit written proof of two-way contact via ham radio with the 50 states to the American Radio Relay League, Inc., 38 LaSalle Road, West Hartford, Conn. Include suffi-

# --Ham of the Month-

Our November "Ham of the Month" is Charles A. "Butch" Ehrhardt, K9PQR, 5256 N. Marshfield, Chicago, Ill., a sophomore at Waller High School and a transistor experimenter. Charles's ham career started when he received a Heathkit AR-3 for Christmas two years ago. He got on the air the following summer with his Novice license and a 15-watt transmitter.

At a school science fair, Charles entered a transistorized printed-circuit audio oscillator which used a "sun battery" as a frequency control; he won first prize, and two more firsts at subsequent fairs. This spring Charles's entry included some fairly sophisticated circuits together with his ham station. Again he won several prizes, including one at state level, and a special commendation from Bell Telephone Company. Charles and several other science fair entrants demonstrated their projects on TV in Chicago.



2 ı į H H 9 6 E Ē 8 e ٩

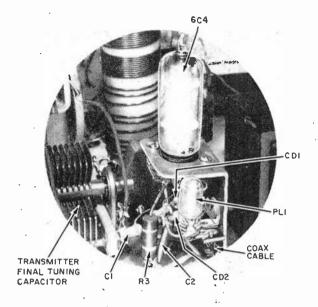
Ę

E

ij

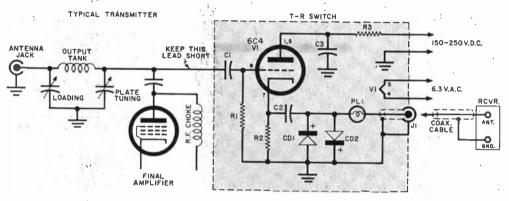
ä

November, 1959



#### **PARTS LIST**

-25-μμt., 1000-volt ceramic capacitor (Sprague 5GA-Q25 or equivalent) C2, C3-.005-µf., 600-volt ceramic capacitor CD1, CD2-1N34 diode II—Coax connector receptacle (Amphenol SO-239 or equivalent). PL1-2-volt, 60-ma. lamp (Type 48) R1-1-megohm, 1-watt resistor R2-470-ohm, 1/2-watt resistor R3-15,000-ohm, 1/2-watt resistor V1-6C4 tube 1—Ceramic 7-pin miniature tube socket Misc. mounting bracket, hardware, coaxial cable



44

Simple T-R switch eliminates relays and boosts r.f. to a receiver. Plate and filament power for the switch is taken from the transmitter. Connect B+ lead of the T-R circuit to the screen grid of the final amplifier or any other voltage source in the range indicated. See page 116 for complete details.

cient postage with your application to get your cards back.

Ed Handy, WiBDI, ARRL Communications Manager, advises that you double-check your cards against an alphabetical list of the states before mailing them. He reports that many WAS applications are slowed down or rejected because the applicant has doubled up on one state and forgotten another one.


Other popular ARRL QSL certificates are WAC (Worked All Continents) and DXCC (DX Century Club). You must be a member of the ARRL besides having the necessary six cards to qualify for WAC,

and you need confirmations from 100 or more countries for DXCC. The "big boys" are working around the 275 country level on this last one!


A comprehensive Ham Certificate Directory is available for \$2.00, postpaid, from William Clark, W3RPG, 8 Francis Drive, Harrisburg, Pa.

Upping Your Percentage. Many certificate seekers claim that working the necessary stations is easier than obtaining the necessary proof. This is because too many hams promise to QSL but never do so even after receiving your card.

(Continued on page 114)



By LEE BEEDER




# Transistor Preamp

Remote operation of low-impedance mikes or phono cartridges is possible with this easily built unit

THIS two-stage transistor preamp enables you to enjoy the advantages of a low-impedance microphone or cartridge with any high-impedance input amplifier or tape recorder. Thus, you can be free from the necessity of remaining close to the amplifier or recorder and can take your mike from room to room, or even outside the house. Recording opportunities, formerly prohibited by distance, will be within your grasp.

You'll find, too, that this preamplifier is free of virtually all hum, noise and microphonics that usually accompany high amplification of a low-level sound source. Furthermore, it provides a flat response from 20 to 20,000 cps when used with a high-quality low-impedance phono cartridge, eliminating the usual high-ratio



#### PARTS LIST

B1—3-volt battery (two "C" cells connected in series) C1, C2—10-µf., 25-volt electrolytic capacitor

C3-500-µt., 25-volt electrolytic ca-

pacitor C4-.02-µ1. tubular or ceramic

disc capacitor C5—.25-µ1, tubular or ceramic disc capacitor (optional)

All

resistors

1/2 watt

11, 12-RCA type phono jack

Q1-2N133 transistor

Q2-2N132 transistor R1, R5-10,000 ohms

R2, R4-18,000 ohms

R3—2200 ohms

R6-1000 ohms R7-2000 ohms

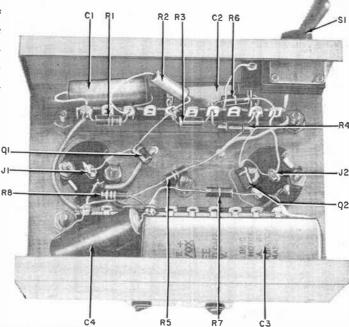
R8-330 ohms

S1—S.p.s.t. switch 1—2" x 4½" x 3½" chassis (ICA 29077)

1—Battery holder

2-10-lug terminal strips

Use 18,000 ohms for R2 or select value by connecting signal source at J1 and adjusting R2 for a 1.2-volt drop across R3.



-HOW IT WORKS

The signal from the microphone or cartridge is introduced into the 30 to 50 ohm impedance presented by the emitter leg of QI which is operated as a common base stage. Resistors RI and R2 bias QI with CI bypassing RI,

The amplified audio signal at the collector of OI appears across resistor R3 and is coupled through C2 to the base of O2 in the second stage. Bias on O2 is provided by voltage divider R4. R5 in combination with R7. Capacitor C3 bypasses R7.

Transistor Q2 uses stabilizing resistor R7 and bypass capacitor C3 in the emitter leg to prevent degeneration. In addition, the large capacitance value of C3 helps assure superlative bass response. A high-frequency correction network (R8, C4) in the emitter of Q2 extends response up to 20.000 cps.

The amplified signal at the collector of Q2 appears across load resistor R6 and is fed directly to output jack I2. If desired, a d.c. blocking capacitor of about .25  $\mu$ f. can be employed between the collector of Q2 and output jack I2.

step-up transformer and attendant hum. Or any 30 to 50 ohm professional-type lowoutput dynamic or ribbon mike can be used. In only three to four hours, and for approximately \$12, you can add this useful accessory to your hi-fi equipment.

Construction is simplicity itself as there are only six items to mount on the chassis: the two terminal strips, the two phono jacks, the s.p.s.t. switch and the battery holder. The battery holder is the only part located on the top of the chassis. The remaining components are mounted point-topoint by their leads as shown.

If you do not attempt extreme miniaturization, the components will fit easily without crowding. Be sure to observe the proper polarity of the electrolytic capacitors (C1, C2 and C3) as indicated on the schematic diagram.

The input and the output circuits both have low impedance and each can be used with shielded mike cable up to 250 feet in length. This permits you to "break in" the preamp just about anywhere between the phono cartridge or mike and the input to your amplifier or tape recorder.

As all of the components are conservatively rated, the preamp should give you many years of service. This feature, coupled with the other advantages, makes it a handy item for your audio setups.

"50% to 70% OF MISSILES
ARE ELECTRONIC PARTS"

# The Future is Wide Open in Guided Missile

# ELECTRONICS

when you acquire high-level training in **ELECTRONIC ENGINEERING TECHNOLOGY** 

# CREI prepares you quickly for success in

Guided Missiles Instrumentation Servomechanisms

Computers Electronics

Communications

Radar Automation

Telemetering

Electronics Manufacturing

Astronautics

# SEND NOW FOR CREI'S NEW FREE 54-PAGE BOOK

Crammed with facts and data—containing a time-proved plan to make you ready for the big positions and high-salaried, secure, life-time careers now being offered in America's fastest growing industry.

Tells what employers demand of YOU in technical knowledge.

Tells about opportunities — what they pay — the security and other benefits when you qualify.

Tells how you can qualify for toppay positions in Radar, Guided Missiles, Servos, Computers, Aeronautical Electronics, Electronic Manufacturing, Communications. CREI also offers residence training in Washington, D. C. at the same high technical level. Day and evening classes start at regular intervals. Qualified residence school graduates earn degree as "Associate in Applied Science," in 27 months. You can qualify for CREI home study if you have had high school education, or experience in electronics—and realize the need of a high level technical knowledge to make good in the better electronic jobs. (Electronics experience is not required for admission to CREI Residence School.)




# MAIL TODAY FOR YOUR FREE 54-PAGE BOOK

CAPITOL RADIO ENGINEERING INSTITUTE  ECPD Accredited Technical Institute Curricula — Founded 1927  Dept. 1211-F 3224 16th St., N. W., Washington 10, D. C.	and to avoid delay, it is necessary that the following information be filled in:
Please send me your course outline and FREE 54-page illustrated Book, "Insurance For Your Future in the New World of Electronics" describing opportunities and CREI home study courses in Practical Electronic Engineering Technology.	EMPLOYED BY
Radar, Servo and Computer Engineering Technology  CHECK Electronic Engineering Technology  FIELD OF Communications Engineering Technology	TYPE OF PRESENT WORK
GREATEST   Television Engineering Technology   INTEREST   Aeronautical Electronic Engineering Technology   Automation and Industrial Electronics Engineering Technology	EDUCATION: YEARS HIGH SCHOOL
NameAge	OTHER
Street	ELECTRONICS EXPERIENCE:
CityZoneState	

November, 1959

# HEATHKIT



\$14995

each (shpg. Wt. 162 lbs.)

\$3995

each (shpg. wt. 42 lbs.) STEREO EQUIPMENT CABINET KIT Model SE-1B (birch) Model SE-1M (mahogany)

STEREO WING SPEAKER ENCLOSURE KIT

Model SC-1BR (birch—right end)
Model SC-1BL (birch—left end)
Model SC-1MR (mahogany—right end)
Model SC-1ML (mahogany—left end)

MODEL MF-1 \$2695

#### DIAMOND STYLUS HI-FI PICKUP CARTRIDGE

Get the most from your LP microgroove records. Designed to Heath specifications by Fairchild Recording Equipment Corporation, the MF-1 is one of the finest pickup cartridges on the market today. Shpg. Wt. 1 lb.

ENJOY A
HOME HI-FI
SYSTEM NOW!
PAY LATER...



Heath's convenient Time Payment Plan allows you to buy all of your hi-fi components right away... and pay for them in easy installments. Only 10% down on purchases of \$55 or more. Send coupon today for FREE Heathkit catalog with full time-pay details.

# do-it-yourself kits put top quality within easy reach

With absolutely no previous experience or knowledge of electronics you can assemble your own HEATHKIT hi-fi system, Ham station, test equipment or marine gear. Easy to understand step-by-step instructions, along with large pictorial diagrams, guarantee your success—and you save ½ or more on the highest quality equipment available today at any price!

# STEREO EQUIPMENT CABINET KIT

A thing of beauty as well as utility, this stereo equipment cabinet ensemble houses your complete stereo hi-fi system. It consists of a stereo equipment center flanked by two stereo speaker enclosures. The kit is supplied with mounting panels pre-cut to accommodate Heathkits and interchangeable blank panels are also furnished. The pre-cut panels accommodate the Heathkit AM-FM Tuner (PT-1), Stereo Preamplifier (SP-2), and Stereo Record Changer (RP-3-S). The changer slides out smoothly for easy record loading. Convenient record and tape storage space is provided. Ample room is provided in the rear of the center cabinet for a pair of matching Heathkit amplifiers from 12 to 70 watts. The stereo wing speaker enclosures are open-backed, cloth-grilled cabinets designed to hold the Heathkit SS-3 or similar speaker enclosures. The cabinets are available in beautifully grained 34" solid core Phillipine mahogany or select birch plywood suitable for the finish of your choice. Entire top features a shaped edge. Hardware and trim are of brushed brass and gold finish.



TRADITIONAL Model CE-2T (mahogany)

CONTEMPORARY (not shown)
Model CE-28 (birch)
Model CE-2M (mahogany)

\$4395 each

## CHAIRSIDE ENCLOSURE KIT

Put your entire hi-fi system right at your fingertips with this handsome enclosure. Available in either traditional or contemporary models and constructed of beautiful veneer-surfaced plywood suitable for the finish of your choice. It is designed to house the Heathkit AM and FM Tuners (BC-1A and FM-3A), the WA-P2 Preamplifier, the RP-3 Record Changer, and adequate space is provided for any Heathkit amplifier designed to operate with the WA-P2. All parts precut and predrilled for easy assembly. Shpg. Wt. 46 lbs.

Always say you saw it in-POPULAR ELECTRONICS



#### NEW! 14-WATT HI-FI ECONOMY AMPLIFIER (EA-3)

From HEATHKIT audio labs comes an exciting new kit . . New Styling, New Features, Brilliant Performance! Designed to function as the "heart" of your hi-fi system, the EA-3 combines the preamplifier and amplifier into one compact package. Providing a full 14 watts of high fidelity power, more than adequate for operating the average system, the EA-3 provides all the controls necessary for precise blending of musical reproduction to your individual taste.



Build it in one Evening

**HEATHKIT SS-2** 

# "BASIC RANGE" HI-FI SPEAKER SYSTEM KIT

With performance comparable to speakers costing many times more, the SS-2 employs a Jensen 8" woofer and compression-type tweeter to provide total frequency response of 50 to 12,000 CPS. Shpg. Wt. 26 lbs.

ATTRACTIVE BRASS TIP ACCESSORY LEGS: convert the SS-2 into handsome consolette. Shpg. Wt. 3 lbs. No. 91-26. \$4.95.

BASIC FIR MODEL: same as SS-2 except constructed of nonpremium plywood without trim or grille cloth. Shpg. Wt. 26 lbs. Model SS-3. \$34.95.



HEATHKIT FM-3A

HIGH FIDELITY FM TUNER KIT

The thrills of FM entertainment are yours at budget cost with this handsomely styled tuner. Featuring broad-banded circuits for full fidelity and better than 10 microvolt sensitivity for 20 db of quieting, the FM-3A pulls in stations with clarity and full volume. Shpg. Wt. 8 lbs.



HEATHKIT W-7M

# "EXTRA PERFORMANCE" HI-FI 55 WATT AMPLIFIER KIT

Offering full fidelity at less than a dollar per watt, the power output of this remarkable amplifier is conservatively rated at 55 watts from 20 CPS to 20 kc with less than 2% total harmonic distortion throughout this entire range. Shpg. Wt. 28 lbs.

# COMPAN

Benton Harbor, Mich.



#### MONAURAL-STEREO AM-FM TUNER KIT

This professional quality 16-tube tuner offers you outstanding AM, FM or stereo AM/FM performance at minimum expense. Features include individual flywheel tuning and automatic frequency control. A multiplex jack is also provided. Shpg. Wt. 24 lbs.



**HEATHKIT SP-2** 

#### MONAURAL-STEREO (two channel mixer) PREAMPLIFIER KIT

Control your entire stereo system with this 2channel preamplifier. A remote balance control with 20' of cable allows balancing the stereo system from listening position. Shpg. Wt. 15 lbs.





HEATHKIT TR-1A

Includes tape deck, tape recorder electronics;
microphone and roll of blank tape.

#### HIGH FIDELITY TAPE RECORDER KIT

Whether making your own recordings or playing pre-recorded tapes you'll enjoy the many fine features of this tape recorder kit. Included are fast forward and rewind functions and choice of 71/2 or 33/4 IPS tape speeds. Printed circuit boards simplify assembly. Shpg. Wt. 24 lbs.

HEATHKIT RP-3

(stereo model RP-3S \$74.95)

#### AUTOMATIC HI-FI RECORD CHANGER KIT

Combining the convenience of an automatic record changer with true turntable quality the RP-3 obtains full fidelity from your hi-fi and stereo records while treating them with the care they demand. A "turntable pause" feature prevents records from dropping on moving turntable or disk. Plays at 331/3, 45, 78 and 16 RPM. Shpg Wt. 19 lbs.

A Subsidiary of Daystrom, Inc.







\$234<sup>95</sup>

#### "APACHE" HAM TRANSMITTER KIT

Features 150 watt phone input and 180 watt CW input. Provision for single-sideband transmission using the SB-10 External Adapter. Shpg. Wt. 110 lbs.



\$27495

#### "MOHAWK" HAM RECEIVER KIT

Covers from 160 through 10 meters on 7 bands with an extra band calibrated to cover 6 and 2 meters using a converter. Outstanding SSB reception. Shpg. Wt. 66 lbs.



HEATHKIT SB-10 \$8995

#### SINGLE SIDEBAND ADAPTER KIT

A compatible plug-in adapter unit for the "Apache" Transmitter, the SB-10 covers 80, 40, 20, 15 and 10 meter bands. Produces USB, LSB or DSB signals, with or without carrier insertion. Shpg. Wt. 12 lbs.



\$6495

### PHONE AND CW TRANSMITTER KIT

Providing phone and CW operation on 80, 40, 20, 15, and 10 meters, the DX-40 features built-in modulator and power supplies. Shpg. Wt. 25 lbs.



\$4.495

### MOBILE POWER SUPPLY KIT

Furnishes all power required to operate both MT-1 Transmitter and MR-1 Receiver from 12-14 volt battery. Delivers full 120 watts continuously or 150 watts intermittently. Kit includes 12' battery cable, tap-in studs for battery posts, power plug and 15' connecting cable. Slpg. Wt. 8 lbs.

# Mobile Fun! With all New Heathkit Mobile Ham Gear



119<sup>95</sup>

### "COMANCHE" MOBILE HAM RECEIVER KIT


Handsome styling, rugged construction, top quality components and economy are all wrapped up in the "Comanche". It is an 8-tube superheterodyne receiver operating AM, CW and SSB on the 80, 40, 20, 15 and 10 meter amateur bands. Operates from 12 volt car battery through the MP-1 Mobile Power Supply. Can be converted in minutes to a fixed station unit by using an AC power supply. Shpg. Wt. 19 lbs.

#### MOBILE ACCESSORIES.

Quality 5" PM speaker in rugged steel case with mounting brackets. Heathkit AK-7. \$5.95. Shpg. Wt. 4 lbs.

Mobile base mount holds both transmitter and receiver. Universal floor mounting bracket. Heathkit AK-6. \$4.95. Shpg. Wt. 5 lbs.





\$9995

### "CHEYENNE" MOBILE HAM TRANSMITTER KIT

The fun and convenience of mobile operation are yours with the compact and efficient "Cheyenne" Transmitter. Featuring high power with minimum battery drain, the unit provides up to 90 watts phone input and covers 80, 40, 20, 15 and 10 meters. Featured are a built-in VFO, modulator, 4 RF stages with a 6146 final amplifier pi network (coaxial) output coupling. The "Cheyenne" is designed as a companion to the "Comanche" receiver and is powered by the MP-1 Power Supply. Shpg. Wt. 19 lbs.



\$159<sup>95</sup>

### "SENECA" VHF HAM TRANSMITTER KIT

General, technician or novice class hams wishing to extend transmission into the VHF region will find the "Seneca" ideal. A completely self-contained 6 and 2 meter transmitter, the VHF-1 features up to 120 watts input on phone and 140 watts input on CW in the 6 meter band. Included are controlled carrier phone operation, built-in VFO for both 6 and 2 meters, and four switch-selected crystal positions. Shpg. Wt. 56 lbs.



**HEATHKIT V7-A** 

# ETCHED CIRCUIT

World's largest selling VTVM, the V7-A measures AC voltage (RMS), AC voltage (Peak-topeak), DC voltage and resistance. Features 7 AC (RMS) and DC voltage ranges of 0-1.5, 5, 15, 50, 150, 500 and 1500. In addition there are 7 peak-to-peak AC ranges of 0-4, 14, 40, 140, 400, 1400 and 4000. Seven ohmmeter ranges are provided. Battery and test leads are included with kit. Shpg. Wt. 7 lbs.



**HEATHKIT TC-3** \$3**Q**95



#### TUBE CHECKER KIT

An invaluable aid to servicemen, the TC-3 tests for open, short; leakage, heater continuity and quality of all tube types commonly encountered in radio and TV servicing. Checks 4, 5, 6 and 7-pin large, 7 and 9-pin miniature, 7-pin sub-miniature, octal and loctal tubes and pilot lamps. A blank socket provides for future tube types. Shpg. Wt. 12 lbs.

TV PICTURE TUBE TEST ADAPTER For use with TC-3 or earlier model TC-2. Includes 12-pin TV tube socket, 4' cable. Octal connector and data. No. 355. Shpg. Wt. 1 lb. \$4.50.



**HEATHKIT OP-1** 

#### "PROFESSIONAL" 5" DC OSCILLOSCOPE KIT

Offering complete versatility, the OP-1 features DC coupled amplifiers and also DC coupled CR tube unblanking. Triggered sweep circuit operates on internal or external signals and may be either AC or DC coupled. Transformer operated power supply has silicon diode rectifiers. Shpg. Wt. 34 lbs.



**HEATHKIT OM-3** 

# "GENERAL PURPOSE" 5" OSCILLOSCOPE

Ideal in servicing as well as routine laboratory work, the OM-3 features wide vertical amplifier frequency response, extended sweep generator operation and improved stability. Vertical response is within ±3 db from 4 CPS to 1.2 mc. Sweep range covers 20 CPS to over 150 kc. Shpg. Wt. 22 lbs.



**HEATHKIT T-4** \$**19**95

### VISUAL-AURAL SIGNAL TRACER KIT

Doubling as a utility amplifier, test speaker, or substitution transformer, the T-4 represents an outstanding buy. Traces RF, IF and audio signals in AM, FM and transistor-type radios. Shpg. Wt. 5 lbs.



**HEATHKIT SG-8** 

#### RF SIGNAL GENERATOR KIT

Aligns RF, IF and tuned circuits of all kinds. Provides extended frequency coverage in five bands from 160 kc to 110 mc on fundamentals and up to 220 mc on calibrated harmonics of the fundamental frequencies. Shpg. Wt. 8 lbs.



HEATHKIT CT-1

### IN-CIRCUIT CAPACI-TESTER KIT

Check capacitors for "open" or "short" right in the circuit. Detects open capacitors from 50 mmf up and checks shorted capacitors up to 20 mfd. Checks all bypass, blocking and coupling capacitors of the paper, mica and ceramic types. Shpg. Wt. 5 lbs.



**HEATHKIT TO-1** 

#### TEST OSCILLATOR KIT

Provides fast and accurate selection of test frequencies most used by servicemen in repairing and aligning modern broadcast receivers. Five fixed-tuned frequencies are quickly selected for trouble-shooting. Shpg. Wt. 4 lbs.

#### COMPANY HEATH

Benton Harbor, Mich.





add that ''extra'' speaker

#### 12" UTILITY SPEAKER

This high quality auxiliary speaker offers many possibilities in audio, radio and TV work and will handle up to 12 watts with a frequency response from 50 to 9,000 CPS ±5 db. Speaker impedance is 8 ohms and employs a 6.8 ounce magnet. Shpg. Wt. 7 lbs.



\$1895

### BROADCAST BAND RADIO KIT

Fun to build, and a fine receiver for your home. Covers complete broadcast band from 550 to 1600 kc. Built-in 5½" PM speaker and rod-type antenna. Transformer operated power supply. Excellent sensitivity and selectivity. Shpg. Wt. 10 lbs.

Cabinet optional extra: No. 91-9A. Shpg. Wt. 5 lbs. \$4.95.





#### MICROPHONE ACCESSORY KIT

Useful in countless applications, this kit consists of a rugged high fidelity crystal mike and three holders; a mike stand adapter, a lavalier neckband and desk stand. An 8' cable with phone plug is included. Shpg. Wt. 1 lb.



check engine RPM

HEATHKIT TI-1 \$25<sup>95</sup>

#### ELECTRONIC TACHOMETER KIT

Easy-to-build and simple to install. Operates directly from the spark impulse of any 2 or 4 cycle engine with any number of cylinders. Operates on 6, 8, 12, 24 or 32 volt DC systems and is completely transistorized. The easy-to-read indicator shows RPM from 500 to 6,000. A calibration control is also provided. Shpg. Wt. 4 lbs.



Fun for the \*\* whole family

\$2995

#### **6 TRANSISTOR PORTABLE RADIO KIT**

This easy-to-build portable radio offers fun and enjoyment for the whole family. Features 6 transistors, large 4" x 6" PM speaker for "big-set" tone quality, and built-in rod-type antenna. Uses standard size "D" flashlight cells for extremely long battery life (between 500 and 1,000 hours). The modern molded plastic case with pull-out carrying handle is two-tone blue with gold inlay and measures 9" L. x 7" H. x 3¾" D. Shpg. Wt. 6 lbs.

# Complete Engine | ELECTRO | 'Tune-Up'' Facilities!



HEATHKIT \$5995

# ELECTRONIC IGNITION ANALYZER KIT (IA-1A)

Just clip the two test leads to operating engine (400 to 5,000 RPM) and check condition of coil, condenser, points, plugs and wiring. Shows either primary or secondary circuit patterns, parade or superimposed secondary patterns. Shpg. Wt. 20 lbs.

MODIFICATION KIT for 1A-1 Models: Provides switch selection of primary and secondary circuit patterns, or, choice of parade and superimposed secondary patterns. Shpg. Wt. 2 lbs.

Heathkit MK-6......\$4.95



Let your boy learn radio

HEATHKIT CR-1 \$795

### CRYSTAL RADIO KIT

Any youngster interested in radio or electronics will enjoy building and using this fine little crystal receiver. Frequency coverage is from 540 to 1600 kc. A sealed germanium diode is used for detection—no critical "cats whisker" adjustment. Headphones included. Measures 6" L. x 3" W. x 21%" D. Shpg. Wt. 3 lbs.



1EATHKIT TK-1 \$**9**95

#### COMPLETE TOOL SET

This handy tool kit provides all the basic tools required for building any Heathkit. Includes pliers, diagonal sidecutters, screwdrivers, and soldering iron with holder. Pliers and sidecutters are equipped with insulated rubber handles that provide protection from electrical shock. All of the tools are of top quality case hardened steel for rugged duty and long life. Shpg. Wt. 3 lbs.



#### 2-BAND TRANSISTOR RADIO DIRECTION FINDER KIT

Economically powered by 6 standard flashlight cells, the DF-2 provides you with a completely portable 6-transistor standard and beacon band receiver of unusual quality and performance. Covers the beacon band from 200 to 400 kc and broadcast band from 540 to 1620 kc. A tuning dial light is provided for night operation. Large 4" x 6" speaker provides superb tone reproduction. Shpg. Wt. 9 lbs.

> **HEATHKIT PC-1** \$7495



#### 12 VOLT POWER CONVERTER KIT

Household electricity right on your boat or in your automobile is yours with this 12-volt power converter kit. Operate your radio, electric razor, lights, etc., directly from your 12-volt boat or car battery. Power rating is 125 watts continuously and 175 to 200 watts intermittently. Note: not recommended for record players, tape decks, power tools or radio transmitters. Shpg. Wt. 8 lbs.

#### MARINE CONVERTER KIT



HEATHKE MC-1 3995

Charge your 6 or 12 volt batteries at dockside even while your boat's electrical system is in use. Provides up to 20 amperes continuously for charging 6-volt batteries or 10 amperes continuously for charging 12-volt batteries, regardless of type. Charging current is continuously monitored by a 25 ampere meter. Shpg. Wt. 16 lbs.

#### MARINE BATTERY CHARGE INDICATOR KIT

See at a glance the exact percentage of charge in your boat batteries. Checks from. 1 to 8 storage batteries instantly. Operates on 6, 8, 12 or 32 volt systems. Note: for mounting on non-ferrous HEATHKIT CI-1 metals or wood only. Shpg. Wt. 3 lbs.





HEATHKIT FD-1-6 (6 volt) FD-1-12 (12 volt) 35<sup>95</sup>

#### FUEL VAPOR DETECTOR KIT

Protecting against fire and explosion on your boat, the FD-1 indicates the presence of explosive fumes and shows immediately if it is safe to start the engine. The kit is complete including spare detector unit. Shpg. Wt. 4 lbs.

Free Send now for latest Heathkit Catalog describing in detail over 100 easy-to-assemble kits for the Hi-Fi fan, radio ham,

NAME

# boat owner and technician. COMPANY BENTON HARBOR 10, MICH. a subsidiary of Daystrom, Inc.

# HEATH

pioneer in do-it-yourself electronics

All prices and specifica-

Send	latest	Free	Heathkit	Catalog.

without notice. Please vithout notice. Please clude postage on orders be shipped parcel po 20% deposit is required	in- s to ost. ADDRESS			
all C.O.D. orders.A prices are NET F.O. Benton Harbor, Micha apply to Continental U and Possessions only.	All .B. and CITY	ZONE	STATE	
QUANTITY	KIT NAME		MODEL NO.	PRICE
				1
			<del> </del>	



### THE CODE SITUATION

EVER SINCE the early days of radio, there have been numerous code methods conceived for reporting the signal strength and readability of the signal received from a transmitting station by a listener. With the passing of time, these codes have become fairly well standardized.

**QSA-R.** One of the earliest codes that your Short-Wave Editor remembers is the old QSA-R code, well known among the

amateurs of the 1930 era. The QSA stood for "The strength of your signal is (1 to 5)." The R stood for readability (1 to 9) and actually may have been the abbreviation for QRK ("the readability of your signal is . . ."). As with all the codes, the higher the number following the letter or letters, the better the report.

A few years later, the R became known as S, but still stood for readability. During this transition, the QSA portion became merely Q. A typical report of this period for a good, clear, loud signal was "Q5S9."

While the stations in the amateur services used the Q-S code, the short-wave stations and their listeners generally used the QSA-QRK code, which was very similar to the QSA-R code. The QRK code only went as high as 5, however, while the R numbers went from 1 to 9.

Other Q signals that were in wide use during this period (and still are) include: QRM (interference), QRN (atmospherics), and QSB (fading).

**Q-S** and **RST.** Today there are two well-known codes in use in amateur circles. One is the Q-S system, explained above, and the other is the RST system. The former is used by the 'phone stations and the latter by the Morse operators.

In the RST method, the letters stand re-

GLENWOOD, NEW JERSEY

OH ORA R CALLING/WORKING

OHA ORM ORM ORD ORE

GEORGE CHATTAWAY

AURORA, ILLINOIS

103 N. Locust St.

WHITE PRINT

EVA

SIGS WARID HR ANTINNA!

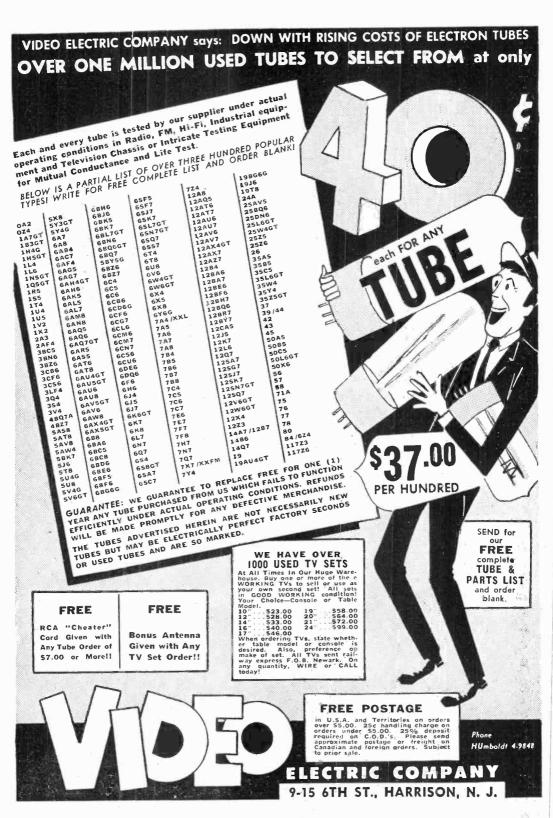
UR SIGS BST

ZMITTE

PIEASI OSI OM TNP

SWL — Time Friday

Good-looking QSL cards like those shown here which feature POPULAR ELECTRONICS call letters can be obtained from local printers or by mail from QSL card specialists.





Steve Foisey, WPEHC, Koene, N. H., does his listening with a National NC-125 receiver and a 100' antenna, 30' high.



Joseph Potenza, Stamford, Conn., and his Hallicrafters S-38E receiver. Jee is a mamber of the Boys' Life Radio Club and the National Association of Armchair Adventurers.

spectively for a Readability, Strength, and T one. The readability portion ranges from 1 to 5 and the strength and tone each range from 1 to 9. In the tone portion, the 9 indicates a pure d.c. note, free from ripple or chirp, while t indicates a rough, raw, a.c. spark-gap type of note.

**SINPO.** The newest code on the reporting scene is the *SINPO* code, which is rapidly becoming popular in the shortwave broadcasting field. Don't ask your ham friends about SINPO; chances are they've never heard of it.

Many short-wave outlets, particularly *Radio Japan*, are leading the movement towards general usage of SINPO and are asking their listeners to report to them in that code. See accompanying table.

Using SINPO, a report for a station's signal that is loud and clear and free from any interference would be "SINPO 55555." If you have an S-meter on your receiver, you can use the S-reading for the S report. For the I report, list the call letters or name of the interfering station whenever possible.


In sending your reports to the stations, be sure to remember that they need more than just the SINPO reports; they also need program details matched to the exact times heard so that they will know without doubt that you heard specific stations.

(Continued on page 121)

SINPO Code	Q Code Equivalent	Meaning	Ratings (1 to 5)
S	φѕа	Signal strength	5—excellent 4—good 3—:air 2—woak 1—ba:ely audible
1	QRM	Interference from other stations	5none 4slight 3moderate 2severe 1extreme
N	<b>QRN</b>	Atmospheric noise; static	5—none 4—slight 3—moderate 2—severe I—extreme
P	φSB	Disturbed signal; fading	5—none 4—slight 3—moderate 2—severe 1—extreme
0	<b>Q</b> RK	Int:Iligibility; signal quality	5—excellent 4—good 3—fair 2—poor 1—u rintelligible

The SINPO code is completely defined it: lable at right which shows comparable Q signals.

ultra
compact
speaker
systems
of superb
quality\_\_




Model RRL-12 12" 3-Speaker RRL System


at modest cost

MODEL RRL-12
Features the sensational
new Sphericon Super
Tweeter for sweet,
smooth high frequency
response to inaudibility.
25" x 15½" x 12½" deep.
From \$114.95 unfinished.
MODEL RRL-8
The impossible becomes
reality! An 8" system
with full bass response
down to below 40 cps!
22¼" x 12¼" x 10½" deep.
From \$95.50 unfinished.

MODEL S-80
Excellent wide-range
response from a
system measuring only
21¾" x 11½" x 9¾" deep.
From \$56.95 unfinished.
ALL THREE MODELS
finished on four sides
for use as highboy or
lowboy. Beautiful
oiled walnut finish
for RRL-12 and RRL-8
in addition to mahogany,
walnut and limed oak;
S-80 in mahogany,



Model RRL-8 8" 3-Speaker RRL System



Model S-80 8" 2-Way High Efficiency System



walnut and fruitwood.

WRITE FOR FREE LITERATURE. DESK D-8 UNIVERSITY LOUDSPEAKERS, INC. WHITE PLAINS, N. Y.



H. H. Scott Inc., 111 Powdermill Road, Dept. PE-11, Maynard, Mass. Rush me your FREE Hi Fi Guide and catalog to help me plan my stereo system.

Name

Address....

Export: Telesco International, 36 W. 40th St., N. Y. C.



Reeves Soundcraft Corp., Gt. Pasture Rd., Danbury, Conn.

# Carl and Jerry

(Continued from page 38)

minute after the push-button circuit is opened; then the relay drops out and shuts off the light."

"That's going to be a nasty shock to the kid who tries to pin your doorbell and is depending on a few seconds running start before you can get to the door and turn on the light," Carl said with a grin; "but isn't it a lot of trouble for just one night?"

"Oh, I'm going to leave it connected," Jerry explained. "It will be nice to have the light come on instantly when a guest rings the doorbell. On top of that, when we come home at night to an empty house, we won't have to fumble around in the dark hunting first the door key and then the keyhole. We'll just push our own doorbell and have the porch light come on. Then after we are inside it will turn itself off. Of course the regular porch light switch can be used normally any time."

Carl was gazing curiously at a couple of devices that looked like electric motors connected together with a five-wire cable.

"Those are 'synchros' or selsyn motors," Jerry answered his friend's questioning look. "Maybe you remember reading about them in the *After Class* feature of the April, 1958, POPULAR ELECTRONICS. Let me show you how they work. Hold on to the rotor shaft of that one while I turn the shaft of this one."

As Jerry turned the shaft of the one synchro, the shaft of the other twisted loose from Carl's fingers. Every move of the rotor of Jerry's unit was instantly and exactly duplicated by the rotor of the unit Carl was watching. Even though the mo-



Always say you saw it in-POPULAR ELECTRONICS

tors were several feet apart, their rotors kept in step as though they were mounted on a single shaft.

EY! I almost forgot what I came over for!" Carl suddenly exclaimed. "Norma next door wants us to do her a favor. She's having a Halloween party for her sorority tonight, and for a finale she wants to take the whole bunch out to the old Bruner place at the edge of town and hold a seance at midnight. You know the place I mean?"

"Sure, it's the only haunted house left in these parts. But where do we come in?"

"She wants us to supply the 'spirit' for the seance. I went out with her this morning and looked the place over. There's an attic above the room in which the seance will be held, and she thought we could hide up there and maybe use a hidden speaker under the table to answer the girls' questions. Her uncle works for the power company, and he has already put in a temporary meter and an outlet on a pole behind the house for us to use. She admitted she was pretty confident she could sweettalk us into helping her."

"Guess she knows her power or our weakness," Jerry remarked with a rueful grin; "but we ought to do better than just use a speaker. I'm getting an idea already. Go down to the dime store and pick up one of those nasty-looking life-size plastic skulls and a bottle of phosphorescent paint. I'll get some stuff together and meet you out at the Bruner place."

An hour later the two boys were standing inside the cobwebbed old house. A round table with its veneered top blistered and peeling, several benches and rickety chairs were the only furniture in the large, low-ceilinged room. Carl and Jerry removed the top of the table from the large hollow pedestal leg and used a keyhole saw to cut a circle about ten inches in diameter out of the center. Then one of the selsyn motors was mounted down inside the pedestal, and the circle of wood was securely fastened to its vertical shaft. A small speaker was also fastened down inside the pedestal.

When the table top was put back, the circle in the center moved freely about; yet the crack around its edge was not easily seen. Wires from the synchro and the speaker were run down through the leg, through a hole in the floor, across, and (Continued on page 96)

prepare for your career in

# ELECTRONICS ELECTRICAL ENGINEERING RADIO-TV COMPUTERS

At MSOE, you can equip yourself for a career in many exciting, growing fields: MISSILES • RADAR • AVIONICS AUTOMATION • RESEARCH DEVELOPMENT • ELECTRICAL POWER • ROCKETRY

When you graduate from the Milwaukee School of Engineering, you are prepared for a dynamic career as an Electrical Engineer or Engineering Technician. Under a faculty of specialists, you gain a sound technical education in modern, completely equipped laboratories and classrooms. As a result, MSOE graduates are in great demand and highly accepted by industries

nationally.
At MSOE, you will
meet men from all walks
of life and all parts of the
country — some fresh out
of high school or prep school
others in their twenties —
veterans and non-veterans.

You can start school in any one of four quarters and begin specializing immediately. Engineering technicians graduate in 2 years with an Associate in Applied Science degree. For a Bachelor of Science degree in Engineering, you attend 4 years. A 3-month preparatory course also is available.



#### FREE CAREER BOOKLET!

If you're interested in any phase of electronics, radio or television, be sure to look into the programs of study offered by the Milwaukee School of Engineering. Just mail the coupon.

# MILWAUKEE SCHOOL OF ENGINEERING

Dept. PE 1159 1025 N. Milwaukee St. Milwaukee, Wisconsin

Please send FREE Career Booklet. I'm interested in Electronics
PLEASE PRINT

NameAge	
Address	
CityZoneState	
I'm eligible for veterans education benefits	

November, 1959

MS-125

# IPPED ON APPROVAL

Housed in hand-rubbed oak carrying case — comcase — com-plete with MULTI-HEAD\* TERMS: \$13.50 within 10 days. Balance \$11 month-

The CRT-2 steps in and solves the limitations and shortcomings of present day CRT Testers. Unlike ordinary CRT testers that keep entering the field with a limited range operation, the CRT-2 employs a new brilliantly engineered or color picture tube made. The CRT-2 eliminates every black to a color picture tube made. The CRT-2 eliminates over black to a color picture tube made. The CRT-2 eliminates picture tube is reactive that the color picture tube is reactive that the color picture tube is reactived. It accomplishes this by providing perfect control of either the 'Boost' or 'Shot' method of reactivation.

# THE CRT-2 DOES ALL THIS RIGHT IN THE CARTON, OUT OF THE CARTON OR IN THE SET

#### TEST

for quality of every black and white and color picture tube for all inter-element shorts and leakage up to one megohm for life expectancy

ly for 4 months.

- Will clear inter-element shorts and leakage
   Will weld opens between any two elements in the tube gun

### REACTIVATE

- The unique controlled 'SHOT' (high voltage pulse) method of reactiva-tion provided by the CRT-2 will restore picture tubes to new life in instances where it was not possible before. Furthermore the high voltage is applied without danger of stripping the cathode as you always have perfect control of the high voltage pulsar. The 'BOOST' method of reactivation also provided by the CRT-2 is used effectively on tubes with a superficially good picture but with poor emission and short life expectancy. It will improve definition, contrast and focus greatly and add longer life to the picture tube.

CRT TESTER-REACTIVATOR Model CRT-2

NOW ... a TESTER-REACTIVATOR really designed to test, repair and reactivate EVERY PICTURE TUBE MADE — whether black and white or color . . . with exclusive features never before found in picture tube testers.

- THE MULTI-HEAD (patent pending) . . . A SINGLE PLUG IN CABLE THE MULTI-MEAD)(patent pending). A SINGLE FLUG IN CABLE AND UNIQUE TEST HEAD — A tremendous advance over the maize of cable and adapters generally found with other testers. Enables you to test, repair and reactivate every type of picture tube with greater convenience than expectore...50 degree to 110 degree types from 8° to 30°, whether 20 pin base, 8 pin base, 14 pin base...even the very latest 7 pin base. A special color switch on the MULTI-HEAD enables you to test, repair and reactivate each of the red, green and blue color guns separately.
- WATCH IT REACTIVATE THE PICTURE TUBE You actually see and con-2 WATCH IT REACTIVATE THE PICTURE 1UBE—You actually see and own tool the reactivation directly on the meter as it takes place, allowing you for the first time to properly control the reactivation voltage. This eliminates the danger of stripping the cathode of the oxide coating. It enables you to see the speed of reactivation and whether the build-up is lasting. You will see if the cathode contamination is too great and if the picture tube is too far gone to danger of stripp speed of reactive cathode contain be reactivated.
- CONTROLLED "SHOT" WITH HIGHER VOLTAGE FOR BETTER CONTROLLED "SHOT" WITH MIGHER
  REACTIVATION — Stronger than any found in other testers . . . high enough
  to really do the job — yet controlled to avoid damage to the picture tube.
- UNIQUE HIGH VOLTAGE PULSE CIRCUIT will burn out inter-element shorts and weld open circuits with complete safety to the picture tube.
- VISUAL LIFE TEST Enables both you and your customer to see the life-expectancy of any picture tube right on the meter. The fact that your cus-tomer can see the results of your tests as you make them virtually eliminates resistance to picture tube replacement when necessary.
- TESTS, REPAIRS AND REACTIVATES SPECIAL LOW SCREEN VOLTAGE 6 TESTS, REPAINS AND REACTIVE tubes use special low voltage of approximately 50 volts. The CRT-2 will test, repair and reactivate these types with the same thoroughness as the regular types with complete safety.
- SEPARATE FILAMENT VOLTAGES Including the very latest 2.35 volt and 8.4 volt types as well as the older 6.3 volt types.
- TESTS, REPAIRS AND REACTIVATES 'SF' PICTURE TUBES found in the newest Sylvania and Philico TV sets. These picture tubes have different base pin connections than standard picture tubes and there is always an element of risk that the tube may be burned out when tested with ordinary picture tube testers. The CRT-2 is designed to accommodate this new base pin arrangement and will test the tube with no danger of damage.

### ADDITIONAL FEATURES

• Employs the time proven dynamic cathode emission test principle • Large dya" meter with heavily damped movement for smooth action, accuracy and long life • Provides separate shorts test for each element in the picture tube • Flament continuity is shown on a separate glow indicator • An easy to read instruction manual contains all the latest testing information on old and new type picture tubes • Housed in handsome hand-rubbed oak carrying case with special compartment for MULTI-HEAD and line cord.

Here is an IN-CIRCUIT CONDENSER that DOES THE WHOLE JOB! The CT-1 actually steps in and takes over where all other in-circuit condenser fail. The ingenious application of a dual bridge principle gives the CT-1 a tremendous range of operation... and makes it an absolute 'must' for every serviceman.

#### in-circuit checks:

- Quality of condensers even with circuit shunt resistance... (This includes leakage, shorts, opens, intermittents)
- Value of all condensers from 200 mmfd. to .5 mfd.
- Quality of all electrolytic condensers (the ability to hold a charge)
- ✓ Transformer, socket and wiring leakage capacity

#### out-of-circuit checks:

- Quality of condensers . . . (This includes leakage, shorts, opens and intermittents)
- Value of all condensers from 50 mmfd. to .5 mfd.
- Quality of all electrolytic condensers (the ability to hold a charge)
- High resistance leakage up to 300 megohms
- New or unknown condensers . . . transformer, socket, component and wiring leakage capacity

### **OUTSTANDING FEATURES**

- Ultra-sensitive 2 tube drift-free circuitry
- Multi-color direct scale readings for both quality and value ... in-circuit or out-of-circuit
- Simultaneous readings of circuit capacity and circuit resistance
- Built-in hi-leakage indicator sensitive to over 300 megohms
- Cannot damage circuit components

- Electronic eye balance indicator for every greater accuracy
- Isolated power line

American Radio History Com

 Housed in sturdy hammertone finish steel case . . . comes complete with test leads



Model CT-1 TERMS: \$9.50 within 10 \$3450 Net days. Balance \$5 monthly for 5 months.

EASY TO BUY IF SATISFIED - see order form on facing page



# FOR 10 DAY FREE TRIAL

Convince yourself at no risk that CENTURY instruments are indispensable in your every day work. Send for instruments of your choice without obligation . . . try them for 10 days before your buy . . . only then, when satisfied, pay in easy-to-buy monthly installments - without any financing or carrying charges added.

a Battery Operated Peak-to-Peak

Housed in

hammertone steel-case

WITH LARGE EASY-TO-READ 6" METER featuring the sensational new MULTI-PROBE \* Patent Pending

No extra probes to buy! The versatile MULTI-PROBE does the work of 4 probes

🚺 DC Probe 🔞 AC-Ohms Probe 🔇 Lo-Cap Probe 🔇 RF Probe

The VT-1 is a tremendous achievement in test equipment. With its unique MULTI-PROBE it will do all the jobs a V.T.V.M. should do without the expense of buying additional probes. No longer do you have to cart around a maize of entangled cables, lose time alternaling cables or hunting for a misplaced probe. With just a twist of the MULTI-PROBE tip you can set it to do any one of many time-saving jobs. A special holder on side of case keeps MULTI-PROBE firmly in place ready for use.

#### **FUNCTIONS**

DC VOLTMETER

DC VOLTMETER... will measure D.C. down to 1.5 voits full scale with minimum circuit loading, and give accurate readings of scale divisions as low as 0.25 voits... will measure low AGC and oscillator bias voitages from 1 voits or less up to 1500 voits seek from 1.0 voits or less up to 1500 voits consistent laboratory accuracy on all ranges... Zero certification and labatancing measurements such as discrimination or allo detector alignment and hi-fi amplifier balancing.

hi-ti amplifier palancing.

AC VOLTMETER ... True Peak-to-Peak measurements as low as of the control of any wave form including TV sync, deflection of the control of the c

ELECTRONIC OHMETER ... Measures from 0 to 1000 megohms ... Scale divisions are easily read down to .2 ohms ... Will measure resistance values from .2 ohms to one bitlion ohms ... will detect high resistance leakage in electrolytic and by-pass condensers.

RF and LO-CAP MEASUREMENTS .

RF GNG LU-LAP MEASUKEMENTS ... with these extra \$7-1 functions you can measu voltages in extremely high-impedance circuits suc as sync and AGC pulses, driving saw tooth voltage color TV gating pulses, mixer output levels, 1. stage-by-stage gain and detector inputs.

## **OUTSTANDING FEATURES**

### **SPECIFICATIONS**

OC Volts — 0 to 1.5/6/20/150/300/500/1500 volts

AC Volts (RMS and Peak-to-Peak) — 0 to 3/12/60/300/1200 volts

Ohms — 0 to a billion ohms, 10 ohms center scale — Rx1/10/100/1K/10K/

RF — Peak reading demodulator supplied for use on all 9C ranges

Zero Center — available on all DC volt ranges with zero at mid-scale

Life from — 10 bto 1+0/22/3/6/5/6/20 based on the Dbm unit: ODb
Middle from — 10 med 6/six Figure AC, 10 megohms Lo-Cap

Imput Capacity — 110 medid 6/six Figure AC, 10 megohms Lo-Cap

omms - 11 megohms DC, I megohm AC, 10 megohms Lo-Cap y — 130 mmfd. RMS, 250 mmfd. Peak-to-Peak, 25 mmfd. Lo-Cap Input Capacity -

Model VT-1 \$E @ 50 Net

TERMS: \$14.50 within 10 days. Balance \$11 monthly for months.

FC-2



TERMS: \$14.50 within 10 days.

Balance \$11 monthly for 5

months

Over 20,000 servicemen are now using the FAST-CHECK in their every day work and are cutting servicing time way down, eliminating unprofitable shalbacks and increasing their dollar earnings by selling more tubes with very little effort. See for yourself at no risk why so many servicemen chose the FAST-CHECK above all other tube testers. INCLUDED WITH FAST-CHECK

INCLUDED WITH FAST-CHECK Enables you to check all picture tubes (including the new short-neck 110 degree type) for cathode emission, shorts and life expectancy...also to reju-venate weak picture tubes.

# RANGE OF OPERATION

Checks quality of over 700 tubes types, employing the time proven dynamic cathode mission test. This covers more than 99% of all tubes in use today including the newest series-string regulators, special purpose hi-f tubes and even foreign tubes, cathode for inter-element shorts and leakage.

Checks for gas content.

Checks for life-expectancy.

Simply set two controls . . . insert tube , . . and press quality button to test

any of over 700 tube types completely, accurately . . . IN JUST SECONDS!

SPECIFICATIONS

• No time consuming multiple switching ... only two settings are required instead of banks of switches on conventional testers • No annoying roll chart checking ... tube chart listing over 700 tube types is tool of multi-section tubes and if only one section is defective the tube will rearrange and the spin of pronze beryllium tube so defective the tube will rearrange and on panel • Large 44½ or 0/3rsonval by the meter is the most sensitive available, yet rugged - fully no shock hazards • Long lasting etched aluminum panel.

NOTE: The Fast-Check positively cannot become obsolete ... circuitry is engineered to accommodate all future tube types as they come out. New tube listings are furnished periodically at no cost.

#### CONVENIENT - NO FINANCING CHARGES

ALL CENTURY INSTRUMENTS ARE GUARANTEED FOR

ONE FULL YEAR

The extremely low prices are made possible because you are buying direct from the manufacturer.

CHECK INSTRUMENTS DESIRED

Model CRT-2 CRT TESTER REACTIVATOR . . . . \$57.50 \$13.50 within 10 days. Balance \$11 monthly for 4 months. \$57.50 Model CT-1 in-Circuit Condenser Tester \$9.50 within 10 days, Balance \$5 monthly for 5 m \$34.50

Model VT-1 Battery Vacuum Tube Volt Meter \$\$8.50 \$14.50 within 10 days. Balance \$11 monthly for 4 months Model FC-2 Fast-Check Tube Tester \$59.50 \$14.50 within 10 days. Balance \$11 monthly for 5 months.

Prices Net F.O.B. Mineola, N. Y.

ELECTRONICS CO., INC. 111 Roosevelt Avenue, Dept. 311, Mineola, New York

Please rush the instruments checked for a 10 day free trial. If satisfied I agree to pay the down payment within 10 days and the monthly installments as shown. If not completely satisfied I will return the instruments within 10 days and there is no further obligation. It is understood there will be NO INTEREST or FINANCING charges added.

Name	Please print clearly
Address	

City

November, 1959

Model FC-2

6050

Net

# ONE DOLLAR"

As much as \$15 worth - Everything Brand New and sold to you with a money back guarantee. DEDUCT 10% ON ORDER OF \$10 OR OVER

1 - 5" PM SPEAKER alni- \$1
co #5 magnet..... \$1
20 — TUBULAR CONDEN- \$1
SERS .05-800v ...... \$1 C #5 magnet.

D TUBULAR CONDEN \$1

AO - ASST. PRECISION \$1

AO - ASST. PRECISION \$1

35 - ASST. DISC CERAM \$5

DODA MINISTED FUSES \$5

DODA HOLD STEED FUSES \$1

DODA STEED FUSES \$1

1-1N60. 1:N60. 1:NN59. 1-1N59. 1
2 SESELENIUM RECTIFI. \$1
25 SELENIUM RECTIFI. \$1
25 - ASPECT WE WITH A SECTIFI. \$1
25 - ASPECT WE WE WITH A SECTIFI. \$1
25 - ASPECT WE WE WITH A SECTIFI. \$1
3 - TV ALIGN MENT TO \$1
4 - TV A

3-TV ALIGNMENT \$1

- RESISTORS some 50% ... \$1 70 - ASSORTED 1 WATT \$1

- TRO CONDENSERS. 31
  5-ASST. TV ELECTRO- 51
  13-ELECTROLYTIC CON- 51
  3-ELECTROLYTIC CON- 51
  3-ELECTROLYTIC CON- 51
  COND. 50/30-150V. 51
  515-"JACKPOT" TELE- 51

Pencil mark items wanted and enclose with money order or check.
ON SMALL ORDERS—include stamps for postage, excess will be refunded. Larger orders shipped express collect.

BROOKS TV 82 Vesey St., New York 7, N.Y.



GENERAL CEMENT MFG.

division of Textron Inc. Western Plant: Los Angeles 18, California Main Plant; ROCKFORD, ILLINOIS, U.S.A.

#### MOBILE-FIXED CONVERTER POLICE . FIRE . CITIZENS' BAND

#315A is a practical converter for emergency use. Easily installed. Tuning range approximately 12 MC in the 26-50 MC band—15 MC in the 152-162 MC band. Designed for mobile or home use. \$13.95

Available crystal controlled up to 54 Mc \$18.95 Also available crystal controlled up to 165 \$19.95

ORDER TODAY or WRITE for LITERATURE

KUHN ELECTRONICS 20 GLENWOOD CINCINNATI IT, OHIO then up through a partition to the roughly floored attic of the crumbling building.

In the attic the boys cut a trap door directly over the center of the table. The plastic skull was painted with phosphorescent paint, and a strong, thin, black thread was fastened to the top. This thread was run over a pulley so positioned that when the skull was let down through the trap door it came to rest exactly in the center of the cut-out portion of the table top.

The speaker was connected to a small amplifier, and a "private" microphone of the type used for making tape-recorded notes in a courtroom was connected to the input of the amplifier. Tests showed that when Jerry was talking into this mike Carl could not hear him directly right beside him; yet the voice came loudly, though muffled, from the speaker in the pedestal leg of the table. The five wires from the synchro were connected to its companion unit in the attic.

"Well," Jerry said finally as he wiped the grime off his face with his sleeve, "I guess that about does it. Now let's high-tail it for home and brief Norma. We want to know when the party will get here; we want the room in absolute darkness during the seance; and we don't want anything except a little lace doily on top of that table. It will cover up the saw kerf around the cutout piece. Let's not tell her about the skull. We'll give her as big a thrill as her guests get."


FTER SUPPER Carl and Jerry watched f A a couple of Halloween shows on TV



Always say you saw it in-POPULAR ELECTRONICS

# SPECIAL PREPUBLICATION OFFER

Here is an advance opportunity for you to examine free, two of the most valuable electronics books ever published: Computers and How They Work, and THE ELECTRONIC EXPERIMENTER'S MANUAL. If you have a stake in electronics, these books belong in your library. Fill in and mail the certificate below and you'll be among the first to receive advance copies of the limited first editions of these important volumes.



Here is a complete guidebook to the wonder world of electronic computers. In it, James Fahnestock takes you step by step through the workings of every type of computer ever used. No knowledge of electronics is necessary. It traces the history of computers from the introduction

of the abacus up to the most complex computing units in operation todáy.

Non-technical comparisons, used to illustrate the basic principles of computers, make this book an easy-to-understand adventure into one of man's greatest fields. If you understand how a see-saw operates, you will be able to understand computer memories, flip flops and the binary counting systems. If you have ever filled out an income tax form, you are well on your way to understanding how a computer programmer tells his machine what to do.

COMPUTERS AND HOW THEY WORK tells you how com-

puters read, write and remember. You'll learn the two digit mathematical language of computers, where 1+1=10. Using this language you can add, subtract,

other chapters show you how computers use vacuum tubes and transistors to make logical decisions in thousandths of a second-how they figure payrolls for giant companies so fast that the high-speed checkwriting machines can't keep up.

Here is a fact-filled, exciting guidebook with more than 120 illustrations and tables in 10 big chapters. For the student interested in a career in this growing field or for the man in electronics who wants to know all about computers, this book is a must.

working area, no matter how limited.

THE ELECTRONIC EXPERIMENTER'S MANUAL is a big, handsome volume, containing humireds of specially prepared diagrams and construction drawings. This book



With a few dollars worth of basic tools, and this book to guide you, you can explore the magic of electronics. experimentation more thoroughly than ever before. In a few short hours, you'll have enough basic know-how to start your first project.

This book was written by David A. Findlay, Editor of 6 Ziff-Davis Electronics Division Publications, and a noted authority on electronics experimentation. It is designed expressly for all experimenters-those who wish to "follow the simple directions" with more authority, as well as those keenly interested in knowing the "why of everything in a project.

You'll learn about every component used in experi-mentation, every tool, its purpose, how it differs from similar components or methods, what its function is, and why it is used. This book is a perfect stepping-off point

to project designs of your own.

There are ten big sections, each covering specific phases of electronic construction such as Techniques For The Experimenter. Wiring The Circuit, Making Printed Circuits, etc. There is a giant section of projects you can build, test equipment you'll assemble and use in your other work, special tools you can construct—even plans for a complete compact workshop that will adapt to any

will give you professional know-how you must have no matter what phase of electronics is your specialty.

# 7 DAY FREE **EXAMINATION**

When your book arrives, read it and enjoy its diversity of contents, and the thoroughness of its coverage. Then, after 7 days examination, if you decide that it is not everything you want, send it back and you will receive a complete refund of the purchase

## USE THIS CERTIFICATE FOR 7 DAY FREE EXAMINATION

ELECTRONICS BOOK SERVICE, A Division of the Ziff-Davis Publishing Co. One Park Avenue • New York 16, N. Y. Gentlemen:
Send mecopies of THE ELECTRONIC EXPERIMENTER'S MANUAL, and bill me at only \$4.95 a copy plus a few cents postage.
Send mecopies of CDMPUTERS AND HOW THEY WORK, and bill me at only \$4.95 a copy plus a few cents postage.  If I don't agree that this is one of the best electronics investments I've ever made, I may return the book(s) within 7 days and get a full refund.
\$ enclosed. (SAVE MONEY! Enclose payment with this coupon and we'll pay the postage.)  Name
AddressZoneState  City(On orders placed within New York City, plaase add 3% sale: 1cx to the price of each book.)

# SHOOT TV TROUBLE FAST

With H. G. Cisin's Copyrighted RAPID "TV TROUBLE SHOOTING METHOD"

Without experience or knowledge, this guaranteed new method of servicing TV sets enables you to DIAGNONE TV troubles as rapidly as an expert. NO THEORY—NO MATH—you can locate all faults in record-breaking time regardless of make or model.

"TV TROUBLE SHOOTING METHOD" is the most valuable aid to TV servicing ever written. Be a TV Trouble Diagnostician. Increase your present carnings. Open your own Prolitable Business or get a high-paying skilled job.

It's all in this book

It's all in this book.

Nothing more to Pay—Nothing else to Buy

Alphabetically listed are 85 picture troubles, over 58 raster and 17 sound troubles. By this unique copyrighted method you know EXACTLY WHIERE the trouble is: plus step-by-step instructions, including 69 IRAPID CHECKS, help to find faulty part. 13 IMPORTANT PRELIMINARY CHECKS NEED NO INSTRUMENTS! Of the 69 IRAPID CHECKS, OVER 45 ALSO REQUIRE NO INSTRUMENTS! Rapid checks include emergency checks for distorted pletures, defective tubes including PIX tube plus 57 others, ALL EXPLAINED IN SIMPLE LANGUAGE. PERFORMED WITHOUT INSTRUMENTS, MANY CHECKS USE THE PICTURE TUBE AS A GUIDE. II. G. Cisin, the author, is the inventor of the AC/DC midget radio. He licenses RCA, AT&T, etc. He has also trained thousands of technicians now owning their own prosperous TV service organizations or holding highly paid TV positions. It is years of experience are embodied in this remarkable new book.

Guaranteed Money Back in 5 Days if Not Salisfied!

ABSOLUTELY FREE with each order: Your choice of Cisin's newest books: BASIC ELECTRICITY—Vol. 1 or TV-RADIO TUBE SUBSTITUTION GUIDE. These sell for 50e ea. ACT NOW—get 2 books postpaid at cost of only one!

#### RUSH COUPON NOW!

H. G. CISIN, Consulting Engineer-Dept. P-39 Amagansett, N. Y. Enclosed find \$1. Rush Trouble Shooting Method and free book marked above (If not marked Basic Elec. will be sent). □ Send all 3. Enclosed find \$1.50.

Address ...... City \_\_\_\_\_



### NOW ... THE BIGGEST RECEIVER VALUE ON THE MARKET!

Now!...the world at your fingertips - international short wave plus standard broadcast band. Covers 540 ke to 34 me in 4 bands. G-33 gives you more for your money-compare it with any other receiver in its price class! Here are just a few of its value-packed features: new modern circuitry for extra gain, high sensitivity, low noise . . . transformer powered (NOT AC/DC) . . high-frequency 1-F...vernier, slide-rule dial. Handsome modern styling - fits perfectly in your living room, den or office! Write today for further details

### ■GONSET■

Division of Young Spring & Wire Corporation

801 SOUTH MAIN STREET, BURBANK, CALIF.

until about ten-thirty; then they rode their bikes out to the old Bruner farm. The night was moonless, but a few stars peeped through the scudding patches of cloud overhead.

As the boys got off their bicycles and pushed them around behind the dark and empty house, the place somehow seemed much different than it had that afternoon. It was no longer just empty and deserted. There was something brooding and menacing about the rotting building. Only a couple of fan blades were left in the windmill that stood beside the house and these rocked back and forth in the tugging wind. producing a rusty, grating screech with every movement.

The boys climbed up into the attic and gave their equipment a final careful test. Then the skull and a lamp to keep the phosphorescent paint "charged" was placed inside a covered box. The boys sat there in pitch darkness waiting for the girls to arrive.

"Hey, Jer," Carl said in a hoarse whisper, "how come they say this place is haunted?"

"Old man Bruner who lived here was a very mean, cruel man," Jerry whispered back, "One winter day he sent his young son out to pasture the cattle on the frozen ground. When the boy came home that night, one of the cows had lost its bell. Old man Bruner gave the boy a lantern and told him to go hunt for the bell, and he said the kid couldn't get into the house until he found it. It got colder in the night, and the next morning the boy was found frozen out there in the meadow by the creek. Folks swear that on cold winter nights you can hear the cowbell, see the light of the lantern out there in the field. and hear the child weeping."

"Br-r-r;" Carl said with a shiver. "What a sweet, lovable character!"

At this moment there was the sound of cars stopping outside, and in a couple of minutes a dozen giggling, whispering young women carrying flashlights and clutching each other tightly tiptoed through the door.

"Okay, girls, let's all gather around the table," Norma said. "It's only five minutes until midnight, and we want to be ready to receive the spirit. Then turn out your flashlights and all join hands."

The chairs were soon arranged so that the girls were seated in a circle about the table. As the boys peered down through

(Continued on page 102)


Always say you saw it in-POPULAR ELECTRONICS

**Learn Radio-TV Electronics** 

by Practicing at Home in Spare Time

Without Extra Charge

You Get special NRI kits developed to give actual experience with Radio-TV equipment. You build, test, experi-ment with receiver or broadcasting circuits. Keep all equipment.



# Have High Pay, Prestige, Good Future as a Skilled Radio-TV Electronic Technician

People look up to and depend on the Technician, more than ever before. His opportunities are great and are increasing. Become a Radio-TV Electronic Technician. At home, and in your spare time, you can learn to do this interesting,

satisfying work—qualify for important pay.
A steady stream of new Electronic products is increasing the job and promotion opportunities for Radio-Television Electronic Technicians. Right now, a solid, proven field of opportunity for good pay is servicing the tens of millions of Television and Radio sets now in use. The hundreds of Radio and TV Stations on the air offer interesting jobs for Operators and Technicians.

# More Money Soon-Make \$10 to \$15 a Week Extra Fixing Sets in Spare Time

NRI students find it easy and profitable to start fixing sets for friends a few months after enrolling, pick up \$10, \$15 and more a week extra spending money. Many who start in spare time soon build full time Radio-Television businesses.



You train at home, Wash.16, D.C.

# NRI Has Trained Thousands for Successful Careers in Radio-T\



Studio Engr., Station KATY "I am now Studio Engineer at Television Station KATV. Before enling, I was held back limitation of a sixth rade education." BULLY



Has All the Work He Can Do "I have repaired more than 2,000 TV and Radio sets a year. NRI training certainly proved to be a good foundation." H. R. GORDON, Milledgeville.



Has Good Part Time Business Has Good Part time Business "Early in my training I started servicing sets. Now have completely equipped shop. NRI is the backbone of my progress." E. A. Breda, Tacoma, Washington.

# OTHER SIDE

Cut Out and Mail This Card—No Stamp Needed

# Sample Lesson and Catalog

Both Sent FREE	How Electracity
OLDEST & LARGEST HOME STUDY RADIO-TV SCHOOL	is Produced for Electronics
Mational Kadio Institute Dept. 6 , Washington 16, D.C.	Career
Please send me sample lesson of your Radio-Television Training and Catalog FREE. (No salesman will call.)	Opportunities PADIO
NameAge	TOTAL CONTRACT
Address	ELECTRONICS

Zone State

ACCREDITED MEMBER NATIONAL HOME STUDY COUNCIL

Cit.

# NRI SUPPLIES LEARN-BY-DOING KITS WITHOUT EXTRA CHARGE Technical Know-How Pays Off in Interesting, Important Work



YOU BUILD **Broadcasting Transmitter** 

As part of NRI Communications Course you build this low power Transmitter, learn commercial broadcasting operators' methods, procedures. Train for your FCC Commercial Operator's License.

### YOU BUILD AC-DC Superhet Receiver

NRI Servicing Course includes all needed parts. By introducing defects you get actual servicing experience practicing with this





As part of your NRI course you can get all components, tubes, including 17" picture tube, to build this latest style Television receiver; get actual practice on TV circuits.

YOU BUILD Vacuum Tube Voltmeter



# For Higher Pay, Better Jobs Be a Radio-TV Electronic Technici



Satisfying Careers

4000 TV and Radio stations offer interesting positions. Govt. Radio, Police, Two - Way Communications are growing fields. Trained TV-Radio Operators have a bright future.



Portable TV, Hi-Fi, Transistors, Color TV are making new demands for trained Technicians. Good opportunities for spare time earnings or a business of your own. Enjoy prestige.



# Train at Home the NRI Way Famous for Over 40 Years

NRI is America's oldest and largest home study Radio -Television school. The more than 40 .E. Smith, years' experience training men, the outstanding Founder reputation and record of this school—benefits you many ways. Successful graduates are everywhere, in small towns, big cities. You train in your own home, keep your present job while learning. Let us send you an actual lesson, judge for yourself how easy it is to learn.

# No Experience Necessary — NRI Sends Many Kits for Practical Experience

You don't have to know anything about electricity or Radio to understand and succeed with NRI Course. Clearly written, illustrated NRI lessons teach Radio-TV-Electronic principles. You get NRI kits for practical experience. All equipment is yours to keep. Mailing the postage-free card may be one of the most important acts of your life. Do it now. Reasonable tuition, low monthly payments available. Mitting Refugerities. payments available. National Radio Institute.

FIRST CLASS Permit No. 20-R (Sec. 34.9, P. L. & R.) Washington, D.C.

# BUSINESS REPLY CARD

Na Postage Stamp Necessary if Mailed in the United States

POSTAGE WILL BE PAID BY NATIONAL RADIO INSTITUTE

3939 Wisconsin Avenue

Washington 16, D.C.

# **NRI** Graduates Do Important Work



NRI Course Easy to Understand

"Opened my own shop before re-ceiving diploma. I am independent in my own business." D. P. CRESSEY, Stockton, California.



Works on Color TV changed my whole life. had not taken the course, probably would still be a fireman, struggling along." J. F. MELINE, New York.

See Other Side

SAMPLE LESSON 64-page CATALOG both FREE

American Radio History C.



# 2nd FREE CHRISTMAS gift! PICK ANY PAK BELOW FREE WITH EVERY 12-PAK ORDER!

\$2.50 SUN BATTERY: similar to famed B2M; 1" long.... 10 VOLUME CONTROLS; some w/switches. Reg. \$9..... П 15 ROTARY SWITCHES: asstd. gangs. Reg. \$12...... 35 TWO WATTERS: carbons; incl. 1%. Reg. \$12..... 4 OSCILLATOR COILS: mini: 650-1600 kcs. Reg. \$4.... П \$2 16-END WRENCH SET: box-open 15/64 to 7/16".... 15 RED MOLDED TIP JACKS: for testers & std tips..... SO PLUGS/RECEPT'L'S: audio. pwr, bat'y. \$7-Reg..... 20-pcs. DRILL SET: 1/16 thru 1/4" x 64ths; w/case..... 2 VARI-LOOPSTICKS: 540-1500 kcs. Transistor radios...  $\Box$ \$25 SURPRISE PAK: large, asst radio-TV parts..... ☐ 60 TERMINAL STRIPS: solder-lug, binding, 10 types..... П 40 HI-Q COND'S'RS: porcelain. NPOs too. Reg. \$15..... 20 ARTISTS BRUSHES: 100% bristle. Reg. \$2.50..... П 12-HR. CLOCK: penlite cell powered...... 6 SILICON DIODES: Sviv. 1N22, 1N23, Reg. \$36......  $\Box$ \$7 POSTAGE STAMP MIKE: crystal, 100-7000 cps..... 70 ONE WATTERS: asstd value carbons, 5% too...... 2 TRANSISTOR IF'S: 1/2" sq. 456 kcs...... П \$5 HEARING AID PHONE: crystal, w/cord set..... 30 ASSTD. MOLDED CONDENSERS: finest made...... 10 ELECTROLYTICS: 10-500mf-450VDC. \$12-val..... 8 SUB-MINI SOCKETS: for transistors, Mica-fill....... 10 POLY BOXES: plastic, snap locks, hinged...... П 8 GERMANIUM DIODES: glass-scaled, leads..... 35 DISC CONDENSERS: to 3000 VDC. \$5-Reg..... 20 PILOT LIGHTS: mini, bay, screw types; 2V to 6V..... S JEWELERS SCREWDRIVERS: submini work....... 35 TUBE SOCKETS: 4-9 pin: shield-based too; \$10-Reg. . . П 2 NPN TRANSISTORS: used in popular radios...... 1500 pcs. HARDWARE: used in popular radios..... 2 SELENIUM RECTIFIERS: AC-DC, 65 mil..... ☐ 3 TRANSITRON SEMI-CONDUCTORS..... 6 AC-DC LINE CORDS.....

LEKTRON'S FREE Treasure Chest includes: transistor, diode, resistors, condensers, controls worth \$15.00—all pre-packed in a handy "useful chest" to save you money!

# POLY PAKS FOR A VERY LIMITED TIME at



No. of the Party o	
60 TUBULARS: paper, molded. 0.00025 to 0.5 mf to 1000V. Reg. \$14	88¢
5-IN-1 DRILL BIT: reams, saws, copes, shapes, drills: use with hand or power drills.	88¢
2 TRANSISTOR VARIABLES: 11/a" sq., 2" shaft. Dual 365 mmf, Rec. \$3.	88¢
40 SUBMINI CONDENSERS: for transistor, printed circuit work, Reg. \$7	88¢
40 PRECISION RESISTORS: asst. carbon, W.W., 1%, 1/2, 1, 2W. Reg. \$10	88¢
60 RADIO-TV KNOBS: asst. colors, insulation, Reg. \$17, some reg. \$1 ea.	88¢
300-FT. HOOKUP WIRE: tinned, asstd. sizes,	88¢
8 RCA PLUG-N-JACK: sets matched. For	88¢
60 MICA CONDENSERS: to .01 to 1200V. Silver	88¢
1/5W to 10 megs, Reg. \$6	88¢
3 TRANSISTOR XFMRS; and couplers, Submini size,	88¢
incl. 5%, Reg. \$12	88¢
oil, mica, discs, variable, molded, paper, ceramic,	88¢
70 HI-Q RESISTORS: insulated, carbon; 1% too.	88¢
sub-mini circuits #24 thru #32; for transistor.	88¢
powered, Perm. magn. Sizes 11/2 to 6VDC; penlite cell	88¢
values. Reg. \$25, some reg. \$3 as.	88¢
mercial-gov't copt.: .1 mf to 1 mf to 600V Reg \$40	88¢
coupling circuits for sub-print work. Rec. \$9	88¢
detection uses, 2" long, 15" dia	88¢
Vitreous too, Reg. \$15	88¢
75 RESISTOR SPECIAL: WW. precision, carbon, variable, ministure types Worth \$15	88¢

FREE Surprise Gift with Every Order!

# FREE! WRITE FOR GIANT BARGAIN CATALOG — Year's Subscription!

MINIMUM ORDER
2 Poly Paks per order

ORDER BY BLACK-TYPE HEADLINES, i.e. 10 VOLUME CONTROLS, 88¢

State price with each item. Send check or M.O. including sufficient postage: excess returned. C.O.D. orders, 25% down; rated, net 30 days. INCLUDE POSTAL ZONE in address. (Canada postage, 48c 1st lb.; 28c ea. add'l lb.)

LEKTRON

131-133 EVERETT AVE. CHELSEA 50, MASS. peepholes in the attic floor, one by one the flashlights winked out.

"Is the circle complete?" Norma asked. As the affirmative chorus subsided, Norma went on in a slightly shaky voice: "If any spirit can hear us, make your presence known."

Three deliberately spaced muffled thumps came from the table. Carl was tapping the microphone with a pencil.

"Are you going to talk to us by spiritual rapping?" Norma asked in a puzzled, quavering voice. "Rap once for 'Yes' and twice for 'No.'"

At this instant the boys noiselessly lifted the glowing, grinning skull out of the box and started it on its slow, deliberate descent through the trap door. There were several shrieks and screams from below, but a hollow, German-sounding voice commanded: "Schtop dot yelling! And rouse mit dot knocking stuff. I talk for mineself."

"Who-who are-or were-you?" Norma stammered as the skull settled down lightly on top of the table.

Instantly it turned to face her and replied, "I vass Hans Bruner. This vass mine place."

"Hey! That German accent's pretty good!" Jerry whispered as he looked up from the synchro with which he was controlling the skull's movements.

"My grandfather had the same name as mine, but he spelled it with a 'K,' " Carl took his mouth out of the opening of the special mike to whisper back.

"Mr. Bruner," a girl said timidly from across the table. The skull wheeled to stare at her expectantly with its hollow eye sockets. "Are you happy?"

"Happiness, bah!" the guttural voice grated as the skull shook itself from side to side in vigorous disapproval. "Happiness is for fools. I vass strong."

"Why do you stay here?" a girl at the side of the table asked.

"Because I wait on my stupid, careless boy," the skull said as it swiveled around toward her.

"What's he doing?" Norma asked.

"Hunting a cowbell he lost; but listen! I hear him coming now."

In the deathly silence that followed a sound like a tinkling cowbell could be heard outside the door. That did it. There was a chorus of continuing shrieks and screams



license issued by the FCC on request! The very finest Citizens' Transceiver available! Excellent selectivity and sensitivity for maximum range. Maximum

legal power. Dozens of features! WRITE TODAY FOR FULLY ILLUSTRATED BROCHURE



E. F. JOHNSON COMPANY 124 SECOND AVE. S. W. . WASECA, MINNESOTA The Battery That's Used in Guided Missiles Now Released as Government Surplus

For Photography, Aircraft, Models, Search-lights, Radios, Boat Running Light, etc. Postpaid

ESSE RADIO COMPANY 42 W. South Street Indianapolis 25, Indiana



S, Boat Running Light, etc.

Postpaid
Sintered-plate Nickel Cadmium alkaline storage batterles
designed for "Nikke". Missile and now surplus dust to dedesigned for "Nikke". Missile and now surplus dust to dedesigned for "Nikke". Missile and now surplus dust to deservice (over 5000 recharges on test without loss of capacity). Other features: Virtually indestructible, compact &
lightweight, withstands heavy shock and vibration. Flat
voltage curve during discharge retains charge year or
more, high discharge rate up to 50 amps. for this cell, no
construction, discharge in any position, Indefinite storage
without deterioration, operates in temperatures - 60° F to
+200° F. Each cell is approx. 6 ampere hour capacity.
Nominal voltage per cell is 3.1 avoits. (A. 6 V. battery reuses Potassium-Hydroxide (30°9), electrolyte. Neglighte
loss during lifetime service. Add only distilled water once
a year. A fraction of Government cost.
Used Test Cells.
Used Test Cells.
2.95 ca. Postpaid
Plastic battery cases may have slight cracks—repaired
easily with household cement or you may add 25c to price
of each to Insure uncracked cases.
All cells guarginged to, your satisfaction or money

All cells guaranteed to your satisfaction or money refunded (less postage). N7

**DIAL PHONE ELECTRIC AUTO MOTOR** 



Madern hisefficiency attractive dial phone. Use for extension to main line on private system. Use several for complete private system, etc. Complete with ringer, dial, etc. Work on any system.

Govt. cost \$25.00. SALE. . . . . . . . \$9.95 Ppd.

AUTOMATIC REMOTE CONTROL SWITCH Amazing dial telephone switch, Complete with dial. Diat up any number from 1 to 99.

Fine for remote control, private hone system, amazing demonstra-on, experimental, etc. New condition, experimental, etc. New condi-tion, Wt. 11 lbs. Instructions for nished

cost \$109,50. 



Govt. cost \$159.50. SALE. ... \$14.82 FOB

HUNDREDS BARGAINS, o, all Ppd. (Get catalog)
Oil Capacitor...\$4.39
ental Thermistor...59

UNDREDS BARGAINS, all ppd. (Get cal 50 m.f. 330-v AC Oil Capacitors . 3 Sensitive Experimental Thermistor. Sensitive Experimental Thermistor. Laboratory Relay Assk (4) Signal Corp Ohmmeter. Anti-Noise Air Corp Microphone. Flinest Large 115-v AC Selsyns (Pair-Remote Ropet Control Motor. 115-v AC Water Pump. Fish and Worm Hand Shock Generator G.E. Electric Timer Switch 115-v AC G.E. Electric Timer Switch 115-v AC AC 0-120 Annucler. Blower. AC-10-1.19 8.95 8.69 5.95 8.89 5.97 3.89 9.99 2.49 AC 0-120 Ammeter....... Alarm-Signal Horn (AC-DC)...

HOME LABORATORY EXPERIMENTAL KIT

HOME LABORATORY

Amazing buy. Make
100s experiments.
Build fire and burglar
alarms, make real
Gelger uranium detector, eaves dropping
unit, fish shocker, etc.

Consists of over 35
terms. 113-v. AC gords.
terms. 113-v. AC gords.
emotor, AC tiell, relay.
Capacitors, Microphone, etc. Booklets,
Home Laboratory phone, etc. Bookiets, Home Laboratory Bench, Geiger Count-er. Experimental In-

structions, etc. Hi-class Govt. material. Wt. 7 lbs. Est. Govt. Cost over \$7.3.

GEIGER TUBE 

SURPLUS CENTER

Always say you saw it in-POPULAR ELECTRONICS

as the girls all crowded out the door and into their cars and roared off into the night.

ELL, we sure scared them," Carl said as he and Jerry stood in the open door looking at the disappearing tail lamps. There was a sudden chill in the night air.

"Yeah," Jerry said absent-mindedly. He seemed to be listening for something.

"What are you listening for?" Carl demanded.

"Did you imagine you heard a cowbell just before the girls scrammed?"

"I didn't imagine I heard one; I heard one; and I still hear it faintly," Carl said flatly. "And look! Over there by the willows along the creek! Isn't that a light bobbing around? Maybe it's a lightning bug."

"In October!" Jerry scoffed. "But maybe it is; and maybe there's a cow with a bell somewhere out there in the darkness: and maybe that sound of a boy crying is coming from the windmill; but I'm not going to stay and find out. Right now I feel like I can get on that bike of mine and beat those girls back to town. We can come back for the stuff tomorrow, in daylight. After all, it is Halloween, and it's after midnight, and there's some stuff going on around here I don't understand and don't like."

His answer was the sound of gravel spinning beneath the wheels of Carl's bike.

"Wait, Carl! Wait for me!" Jerry called as he leaped astride his own bicycle and started pedaling madly down the road after his chum.



November, 1959

# why your next speaker system should be

- Only Audax incorporates the Patented Paraflex Foam Suspension to give longer travel to the cone, resulting in honest bass without boom or hangover. You get bass with real bottom!
- New Styrofoam Radial Strut-Bracing reinforces cone, assures rigid piston action, preventing cone break-up. Eliminates distortion, provides clean reproduction up to the full-rated power output. Needs as little as 10 watts output. You get greater amplifier economy in stereo installa-
- New Oriented Grain-Processed Magnet gives 20% more efficiency than standard Alnico V.
- · New Ducted-Slot Enclosure specifically signed to enhance the depth and striking realism of the Paraflex high-compliance speaker units. Speakers are located symmetrically on each side of the ducted slot, resulting in clean bass without trace of boom or unnatural heaviness.
- New, dramatic enclosure styling by George Nelson – featuring...new, three-dimensional Dynel "Acoustiscreen" grille, removable for cleaning!
- Audax Paraflex Speakers are lab-tested and a performance seal on each unit indicates its resonant frequency ± 1 cycle.

Model CA-80 12" x 12" x 24" with two full range speakers-\$99.95

Model CA-100 15" x 12" x 25" with two 10" full range speakers and 2 matching cone tweeters—\$139.95

Also full line of Component Speakers




Audax, division of Rek-O-Kut Co., Inc. 38-19 108th St., Corona 68. New York

Address.

Export: Morhan Exporting Corp., 458 Broadway, New York 13 Canaca: Atlas Radio Corp., 50 Wingold Ave., Toronto 19, Ont.

# HEAR the difference



# **BLONDER-TONGUE** FM-AM RADIO

- Drift-Free, Drift compensated circuit
- Static Free FM. In even the most difficult areas
- Super Sensitive. Brings in all stations AM or FM
- Circular Sound. Rear-mounted speaker for 360° sound dispersion

Hear the R-98 today at your dealer. 47.50 list

B-T BLONDER-TONGUE LABS INC. 9 Alling Street, Newark 2, New Jersey

# Test Instruments

(Continued from page 58)

boost network. By making C2 adjustable, exact frequency compensation can be obtained. You can see how this is applied practically in the two attenuation switching positions X10 and X100 shown in Fig. 2.

Amplifier Analysis. The attenuator switch usually feeds a cathode-follower which may be an individual triode (such as a 6C4) or the section of a triode/pentode tube as shown in Fig. 2. There are two good reasons for the use of a cathode-follower at this point: (1) the high input impedance of the cathode-follower minimizes loading of the circuit supplying the signal you want to observe, and (2) the cathode-follower's low output impedance enables the use of a low-value gain control (10,000 ohms in the case of the Paco). Low-impedance gain controls are free from the high-frequency roll-off problems caused by 1- and 2-megohm potentiometers. However, because of the low impedances, it is necessary to use a very large coupling capacitor (20 µf.) to prevent loss of the lower frequencies.

The pentode portion of V2 in Fig. 2 op-

# PLAYS FOR 10



NO TUBES—TRANSISTORS— BATTERIES OR "PLUG-INS" NEEDED

BATTERIES OR "PLUG-INS" NEEDED
Smaller than a pack of cigarettes 1980
model meter or receive local radio stations
most anythme, anywhere—without EXTRA
ANTENNA WIRES. Easy thumb station
timer — Perma wave detector. Chromo
black Franch of Sephanta Dangling
EARPHONE, American made and service
guaranteed for 10 years.
SEND ONLY \$2.00 (cash, ch., mp) and part
or send \$6.09 for postpaid deformanced or 10 years.
1000 mile antenna enclosed if you order at once.
WAY COMPANY Dept. TPL-11 KEARNEY, NEBR.



Hypnotize self, others while asleep with amazhypnotic phonograph records, tapes. Free alog lists 200 unusual records, tapes & catalog lists equipment for sleep-learning & hypnosis ex-perimenters. Sleep-Learning Research Ass'n., Box 24V Olympia, Washington.



SERVICEMAN'S

CATALOG

ALL NEW, fully illustrated catalog of professional helps invented by servicemen for servicemen includes:

Fono-Magic to stop slipping turntables Metal Strobe for 100% accuracy in turntable tuning

Kleentrol in spray can for easy control cleaning Magna Lite frees both hands while lighting dark corners

E-Z Ply speaker cone cement

Nu-Shaft for radio clock knob shaft replacement Switchmatic wall receptacle NOW gives any number of TV outlets from single antenna Humi-Kup for weatherproof 2-set antenna coupgives any

Kleentrol Tape to clean recorder heads without

Miracle Lube handy oil for many service prob-

Trolmaster cleaning—lubricating tool for application of Kleentrol Solvent Cheater Cubes eliminate outlet hunting

Write for your FREE copy today.

R-Columbia Prod. Co., Inc. Dept. PE-11

Highwood, III. 305 Waukegan Ave. ASK FOR CATALOG No. 59

erates as a straight voltage amplifier with no tricks, except for the use of a rather small plate load resistor (10,000 ohms) to keep the output impedance low.

The resistor-shunted "peaking" coils we meet here and there in the circuit are designed to adjust the frequency response of the amplifier for maximum "flatness" through its operating bandwidth. Some scopes actually have slug-tuned coils, but these are usually found only in scopes which have extremely wide bandwidths.

**Push-Pull and Positioning.** Still referring to Fig. 2, the next tube in the lineup, the dual-triode 12BH7 (V2), has quite a job. It simultaneously operates as a phase inverter, voltage amplifier, vertical positioning tube, and push-pull driver for the vertical plates of the CRT.

The phase inverter function of the tube is performed by the standard "long-tailed pair" or cathode-coupled arrangement such as is found in a large number of audio amplifiers. Temporarily we'll ignore the vertical positioning network and track the signal fed to the control grid of V2a. The signal appears both at the plate of V2a and across the 1200-ohm cathode resistor which the V2a triode shares with V2b.

When the signal at the grid of  $V2\alpha$  is positive, the signal at its cathode is also positive. The positive swing at the cathode of V2b, however, is equivalent to a negative swing at V2b's grid (which is a.c.-grounded by a .02- $\mu$ f. capacitor). And when the opposite-phased signals appear at the plates of  $V2\alpha$  and V2b, we have what we're looking for—phase inversion and push-pull drive for the CRT's deflection plates.

Vertical trace positioning is achieved by changing the bias voltage applied to the grids of V2. As the grid bias of one tube is raised by the vertical-positioning pot, the bias voltage applied to the other tube is lowered. The voltage change at the grids is reflected by an amplified but opposite change in the respective plate voltages of the two triodes. Since there are no blocking capacitors, the plate voltages of V2a and V2b serve also as a push-pull positioning voltage source.

Why all the emphasis on push-pull? For many of the same reasons that p-p is used in high-fidelity design. These include hum cancellation, reduction of second harmonic distortion, and higher signal voltage output for the same B-plus supply.

The last point deserves clarification. No-

# NOW Service Any TV Set Like a "PRO"

Brand-New Edition of Famous Shop Manual Will Lick "Tough Dogs," Save You Time, Increase Your Income 25% to 65%!

MAN, if you've ever tough repair... if you've ever wanted more money... if you've ever wanted you've ever wanted your business and reputation to grow... here's a powerful shove in those directions—the new Television Receiver Servicina!

Everything . . . and that means every new idea, every technique, every profitable practice . . . collected from little repair shops, part-time service-

men, big research centers . . . all the "red meat" of TV maintenance, repair and service has been collected into this big 300-page guide and manual.



Huge . . . Yet So Easy to Use!

You want quick facts on how to deal with tough antenna installations and ghost problems? Turn to Chapter 1 and get many field tested suggestions. What frequency an antenna should be cut to? Turn to page 6 and get 4 columns of clear explanation, with examples. What does an ideal video amplifier response curve look like? Page 127 illustrates it for you. What should you know about servicing color television receivers? Read the simple text from page 281 to page 300. Antennas (30 pages) . . . installing TV receivers (12 pages) . . . test equipment (27 pages) . . . RF, IF and video detector stages (45 pages) . . . video amplifiers (12 pages) . . . AGC systems (10 pages) . . . picture tubes, test patterns, deflection systems (83 pages) . . . receiver alignment (20 pages) . . . UHF . . Color (32 pages) . . there's even an easy-reference trouble-shooter's chart, and end-of-chapter questions, plus a complete, subject-by-subject index to put everything at your fingertips fast! With all this material, 421 pictures, 15 chapters, explained in A-B-C fashion, it's no wonder that TV Receiver Servicing is the "Bible" of the industry!

# 10-Day FREE Examination for Readers of This Magazine


Use this for ten full days at our expense, Put its good sense to work on your toughest problems. If you're not 100% sure it's the biggest problems. If you and time-saving friend you ever had, return it. You owe nothing. But mail coupon now. Once this printing is gone, it will take months to rush out another.

D. VAN NOSTRAND COMPANY, INC. Dept. 1711, 120 Alexander St., Princeton, N. J.

Mail This for Free-Use Copy

Mail This for Tree-ose copy
D. VAN NOSTRAND COMPANY, INC. Dept. 1711, 120 Alexander St., Princeton, N. J.
Please send me—for 10 days' FREE USE—a copy of the new 4th Edition of Television Receiver Servicing. If 1'm not completely sure it will increase my income by at least 25%, 1'll return it within 10 days and owe nothing. Otherwise 1'll pay \$2.50 down, plus small delivery charge, then \$2.00 a month for two months as full payment.
Name
Street
City Zone State, SAVE POSTAGE by enclosing \$6.50 with this coupon. Same return privilege, money back if not completely satisfied. (In Canada: 25 Hollinger Rd., Toronto 16)

# Can you think faster than this Machine?



GENIACR set up to do a problem in check valve research

GENIAC® set up to do a problem in check valve research

Be careful before you answer. GENIAC he first electricin brain construction kit is equipped to play the tactoc cinher and encipher codes,
add, subtract, multiply and divide. Specine problems in a variety
up and solved with the components. Connections are solderless and
are completely explained with templates in the manual. This covers
you will find building and using GENIACS a wonderful experience
one kit user wrote us: "this kit has opened up a new world of thinking to me." You actually see how computing, problem solving, and
Algebra and the algebraic solutions (1) problems for thinkgime play (Tic-tac-toe, nim, etc.) can be analyzed with Boolean
Algebra and the algebraic solutions (4) problems followed and manual
can express them.

MAII THIS COULDEN.

----MAIL THIS COUPON-SCIENCE KITS, Dept. PE-119, Oliver Garfield Co., Inc. 108 E. 16 St., N. Y. 3, N. Y.

Please send me: 1 GENIAC Electrical Brain Construction Kit and Manual.

\$19.95 (East of Mississippi)

\$20.95 (Elsewhere in United States)

\$21.95 (Outside the United States)

Returnable in seven days for full refund if not satisfied.



tice that the single-ended driver shown in Fig. 1 operates with one deflection plate (Dv2) at ground potential. Hence, positioning voltages and signal voltages are always applied between Dv1 and ground. The beam deflection is proportional to the voltage present between Dv1 and ground.

In the push-pull situation, the positioning and signal voltages appear as equal but oppositely phased voltages on each pair of deflection plates. With a single-ended amplifier, a 50-volt r.m.s. signal (on Dv1) may displace the CRT's spot one inch. However, if the push-pull amplifier places a 50-volt signal on Dv1, it will simultaneously feed a 180° out-of-phase 50-volt signal to Dv2. The total voltage difference between the two plates will be 100 volts and the spot will therefore be deflected two inches.

The Horizontal Approach. As you are no doubt aware, every scope has a horizontal amplifier in addition to its vertical one. In general, horizontal amplifiers follow similar circuit principles but are designed for lower sensitivity (i.e., less gain) and a lower frequency response than the vertical amplifiers.

Most oscilloscopes will have provision for front-panel switching of the horizontal amplifier from "sweep" to "external." Direct connection to the horizontal deflection plates (as well as the vertical plates) is provided by a switching arrangement such as that shown in Fig. 2. A simplified version of the basic scope amplifier switching is shown in Fig. 4.

Next month, we are going to put the oscilloscope to work in the type of jobs it does particularly well-waveform analysis and trouble-shooting. We will investigate a standard full-wave power supply and see what the scope can reveal about its inner workings. <del>-30</del>-

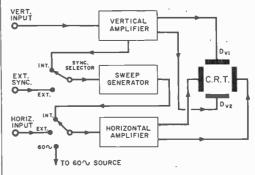


Fig. 4. Simplified switching diagram of a typical scope. Specific scopes may have different setups.

Always say you saw it in-POPULAR ELECTRONICS

## **Telemetering**

(Continued from page 44)

decodes the different SCO frequencies.

Secondly, one or more SCO's can perform multiple service by means of a simple mechanical system. A rotating switch with multiple contacts can be wired up to connect several sensing elements to a single SCO one at a time. As a small external motor rotates the switch, each sensing element is sampled in order. See block diagram on page 43.

In the event that the missile should be recovered intact, it's a wise precaution to include a small tape recorder in the airborne system. Should the transmitter go off the air for any reason, the recorded tape would be vitally important.

**Expensive but Economical.** Although telemetering systems are fairly expensive, in our rocket projects they more than pay their way. Telemetering makes each test flight—no matter how apparently disastrous—at least partially successful. Design weaknesses can be analyzed long after the flight is over, and troubles can be ironed out before another test is attempted.

In industry, too, telemetering pulls its own weight. Recently, a major airframe company spent two million dollars for telemetering equipment to be used in testing jet transport planes. The saving in test time will easily pay for the system.

Telemetering offers a rapidly growing field to those who like something new and exciting. To the rest of us, it promises safer flying and information which will speed our conquest of outer space.



"More coffee, dear?"

# C. E. 1.

BREAKS THE

# PRICE BARRIER SAVE 50%

Finest quality Citizens Band Equipment—no printed circuits to cause trouble,



The now famous Custom Dispatcher is available for the first time in kit form and at unheard of low prices. All CEI units have 3-way power supply for 6, 12 and 117 volts. Has noise limiter and adjustable squeich. Crystal Controlled transmitter and receiver.

· In Kit.... 6995

• Factory Wired....8995



The 1000-D with tuneable receiver receives all 22 channels. Fixed squelch and noise limiter.

· In Kit.... 5995

• Factory Wired 7995 and Tested...

All units run the full 5 watts and have a superhet receiver with rf stage. All units complete except for antenna.

POWER SUPPLY KIT for those who want to use

vibrator. Transformer list price alone is \$19.95.
All units complete, 15% deposit required with all C.O.D. orders or send eash and take 2% diseount. F.O.B. Chiekasha.

IMMEDIATE DELIVERY

C. E. I.

CHICKASHA ELECTRONICS, Inc.
Chickasha, Oklahoma

# **Transistor Topics**

(Continued from page 75)

an Argonne No. AR-164 or the equivalent. Any PM loudspeaker having a 6 to 8 ohm voice coil can be used; as a general rule, the larger the loudspeaker, the better output volume and tone quality you'll obtain. And any 9-volt transistor battery will do.

The "Tunnel" Diode. A completely new type of semiconductor device, developed in Japan, is now being produced in experimental quantities by General Electric Company. Dubbed the "tunnel" diode, this unit resembles other diodes in that it is essentially a p-n junction. However, the barrier region is made very thin and special care is taken in fabricating the device. The result is a component in which electrons seem to travel across the barrier region as if moving at the speed of light, although they do not appear to have sufficient energy to surmount the barrier on the basis of applied voltage alone. In a sense, the electrons pass through a "tunnel" in the junction barrier.


In operation, circuit current first rises gradually as forward bias voltage is in-

creased, just as in a conventional diode. But then an interesting thing takes place. As bias voltage is increased further, the circuit current peaks and then starts to drop, finally reaching a minimum value (or "trough") before it starts to rise again. A decrease in circuit current with an increase in applied voltage is the familiar negative resistance effect encountered in some tetrode vacuum tube circuits and used, in the past, in the common Dynatron oscillator. In practice, any negative resistance connected across a tuned circuit becomes an oscillator: it makes little difference whether the negative resistance is the result of tube or semiconductor action.

One possible application of the tunnel diode is shown schematically in Fig. 3. Here, the new device (*TD1*) has been used in a simple FM radio transmitter or "wireless" microphone. Component values are not shown, since these depend on the electrical characteristics of the diode used.

Although current units are experimental, the tunnel diode has remarkable properties. Theoretically, its upper frequency response should be over 100,000 *megacycles*. It can operate on input powers as low as 1 milli-





### IF THIS MAN IS ON YOUR CHRISTMAS LIST-

A subscription to POPU-LAR ELECTRONICS will make a perfect gift for him, and every other electronics hobbyist, experimenter or inventor.

For each month, POPULAR ELECTRONICS offers clearly written,

fully illustrated features on building and assembling scores of useful projects, reports on exciting, new electronic miracles which are changing our way of life. There is no more thoughtful Christmas gift, or flattering one, than a subscription to POPULAR ELECTRONICS. the world's only magazine for hobbyists and experimenters. Each of your gift subscriptions will be announced by an attractive card, inscribed with your name. And what's more, you can enter or extend your own subscription to POPULAR ELECTRONICS at these special Christmas gift subscription rates, too!

Check the special Christmas gift order form bound in this issue, for low gift rates. Then, fill in the names and addresses of your friends and mail it today!

> WRAP UP YOUR CHRISTMAS GIVING NOW! DO IT EASILY, AND APPROPRIATELY. WITH POPULAR ELECTRONICS

POPULAR ELECTRONICS, 434 S. Wabash Ave., Chicago 5, III.

Lowest Priced Amplifier in STEREO HISTORY!



OUR EXCLUSIVE **ARCHER** 

> FULL-STEREO **AMPLIFIER** ... only

Five and a half dollars per channel! Radio Shack engineers show how easily a sharp slide rule can cut through high prices! Imagine . . . a 4-tube, component-quality stereo amplifier with 2 separate stereo channels, individual channel volume controls, stereo mono switch and a triple-acting switch for tone, scratch, and filter. Perfect for converting mono phonos to stereo—or for basic "stereophiles." Has crystal, ceramic input. Output impedance 4 ohms. Gold and maroon metal chassis with matching escutcheon An ultra-compact quality-built stereo americal control of the control of the compact of the control of the compact of the control of the cont cutcheon. An ultra-compact, quality-built stereo amplifier at an amazing price! Only  $5\frac{1}{2}$ " W. x 5" H. x  $4\frac{1}{2}$ " D. overall. Ship. wt. 5 lbs.

### "electric eye" nite watchman

ARCHER "foto-eye PM switch" turns lights on switch" turns lights on at dusk, off at dawn. Just plug lamp into unit when you leave Protects against burgars, lights store windows, etc. 115 VAC, 300 W. lighting capacity, No-Mar rubber suction feet mount anywhere. 3\%" x 2\!\x1\'\x4" deep. Ship, wt. 1 lb.

#### BARGAIN BULLETINS

12-month subscription . . . famous Radio Shack bargains in hi-fi, ham equipment, tools, records, etc. Send coupon.





JUST OUT! 1960 ELECTRONICS GUIDE

> Comprehensive new Radio Shack Electronics Buying Guide
> ...312 book size 8½ x 11 pages
> ...illustrations, data, charts plus complete "specs" on 40,000 items. A bargain at 35c.

CP.	•	,	30 Cui	illonwealth	Aveilue,	BOSTOII 17, I	М
(	)	Send	ARCHER	Sterealyne-3	amplifier,	90LX021	

(	) ARCHER "foto-eye"	1 PM switch,	981086	@ \$6.95
- (	1 Send FREE Bargain	Bulletins for	1 year	

( ) Radio Shack 1960 Electronics Buying Guide @ 35c

NAME

ADDRESS

CITY ZONE\_\_STATE

( ) Cash ( ) Check ( ) Money Order ( ) C.O.D.

November, 1959

### **CUT HOLES** IN 1-1/2 MINUTES



sockets, plugs, controls, meters, panel lights, etc. Easy to use, simply turn with a wrench. Write today for free literature.









GREENLEE TOOL CO.

1783 Columbia Avenue, Rockford, III.



### **B-E NOVEMBER SPECIALS**

B-E NOVEMBER SPECIALS

Power Supply PP-11/APS-10 with 8 popular tubes Used S

Current X'former 150/5 AMP ratio at 2 Va ((Donut) New

Blower 24 cu ff/min. 24 VDC at 5.A. Used Checked out

Mica Insulated Term Strip (8 term) as used in BC454 New

Precision WW Resistors V<sub>2</sub>W 176, values 820 ohms, 1K,

MON

Condenser 0088 MFD, at 500 DC WV brand New

Coramic Condenser 500 DC WV 5 or 7 unid. Brand New

5 MFD. 230 ACV Sprague 0il Filled Condenser Brand New

5 MFD. 230 ACV Sprague 0il Filled Condenser Brand New

11 Material Is Guaranteed. All Mdse. Subject to Prior s

Send a Post Card for Our Regular B-E-Flyer of Values

BIGELOW ELECTRONICS P. 0. Box 1 Bluffton, Bluffton, Ohio

#### CODE PRACTICE SET TG-5

Ideal for Novice training.
This unit comes complete
with carrying case and
earphone with built in
standard telegraph key.
Two or more units may
be used together for CW
training or for communications purposes over several miles.
Brand New, Ea.
Brand New, Ea.



..only \$4.95

#### **EE-8 FIELD PHONES**

The standard signal corps field telephone requires 2 flashlight cells for operation over many miles. Good checked out condition.

ONLY \$7.95 Each \$15.00 Per Pair

#### WILLARD WET CELL BATTERY

This is the standard Willard 25-2 dry charged. Made to fit many portables using recharge able wet batteries. 2 Volt 25 Amp....Only \$2.95

FREE! New Introductory Flyer!
Bargain loaded! Get yer copy!

All orders FOB, Los Angeles. 25% deposit required on COD orders.

AERONETICS INTERNATIONAL, Dept. PE 5645 W. ADAMS BLVD. LOS ANGELES 16. CALIF. watt, but can handle currents of 5 amperes or more (theoretically, units can be assembled with current-handling capacities many times this value). It has a very low noise figure, and can operate at temperatures from a few degrees above absolute zero to over 600° F.

Tunnel diodes can be made of germanium, silicon, or other semiconductor materials, and can be used as amplifiers, switches and oscillators.

Gift Suggestions. Choosing suitable gifts for your technical friends can be a real problem. Electronic components make good gift items for the home builder, of course, but only if you know the status of your friend's lab stock or have an idea of the projects he's planning.

Columbia Studio (480 Seventh Avenue, New York 18, N. Y.) has recently come up with a set of unique items quite appropriate for anyone working with transistors. Included in the line are a variety of men's jewelry items, such as a key chain, cuff links (see photo), money clip, tie bar, and so on. All feature a stylized schematic symbol of a transistor executed in black ceramic and sterling silver.

The tie bar sells for \$2.95, the cuff links for \$4.95 (or a set of both for \$6.95), and other items are proportionately priced. Mail orders are accepted.

Product News. International Rectifier Corporation (1521 E. Grand Ave., El Segundo, Calif.) has introduced another version of the popular "Zeniac" zener diode substitution box. The Model B Zeniac offers a selection of eleven basic 10-watt silicon zener diodes covering the zener voltage range from 3.6 to 30 volts. As you may recall, the original Zeniac, reported here several months ago, featured 1-watt diodes.

Lafayette Radio (165-08 Liberty Ave.,

New version of the ''Zeniac' zener diode substitution box (Model B) introduced by Inter-national Rectifier Corporation.



Jamaica 33, N. Y.) is featuring a threetransistor transistorized receiver in its latest catalog. Equipped for both earphone and loudspeaker reception, the compact set nets for \$16.95, including a leather carrying case, earphone and battery. Stock No. is FS-203.

Tektronix (P. O. Box 831, Portland 7, Oregon), a well-known West Coast instrument manufacturer, has introduced a transistorized portable oscilloscope. With a vertical response from d.c. to 5 mc. and a sensitivity of 10 millivolts per division, the Type 321 has a calibrated sweep from 0.5 microsecond to 0.5 second per division.

That does it fellows. See you next month.

Lou

# Amazing Electron Microscope

(Continued from page 66)

how such a "slicer" works with softer materials, but how do we go about slicing off a layer of steel 1/25,000-of-an-inch thick? The answer to this question is surprisingly simple. A "replica" of the steel's surface is

made on a soft material—such as wax. The replica is easy to slice and, when it is mounted on an exceedingly thin transparent membrane, it takes the place of the original object in the microscope.

Importance. About one thousand electron microscopes are now in use in laboratories across the nation. While they are invaluable tools in research aimed at finding the causes of diseases, especially cancer, they are also useful in solving a wide variety of industrial problems. For example, the wearing qualities of rubber tires can be judged by careful examination of an electron microscope photograph, thus eliminating the need for long and tedious road tests.

But it is in the study of cells that the electron microscope finds its most exciting application. Cells are grown, nourished, and reproduced through a process of protein synthesis. With the aid of electron microscopes, scientists have been able to see these processes—which are truly the "secrets of life"—for the first time.

Man is an insatiably curious creature. One of his most efficient means of satisfying his hunger for knowledge and understanding is the electron microscope.



November, 1959



### ON CITIZENS BAND

# with PR Crystals

The HIGH ACTIVITY of PR CRYSTALS insures maximum amplifer output... with up to 3 or 4 times the distance of ordinary, sluggish crystals. You get clearer reception, too. Use PR CRYSTALS, and get the STRONGEST SIGNAL POSSIBLE WITHIN POWER LIMITS. AND EVERY PR IS UNCONDITIONALLY GUARANTEED.



### SWITCH INSTANTLY TO A BETTER CHANNEL Be smart ... have several sets of PR Crystals, two or three

Be smart . . . have several sets of PR Crystals, two or three at least . . . so you can switch from one channel to another. You'll get ten times the satisfaction.

### CHOOSE FROM THESE 22 FREQUENCIES

26.965, 26.975, 26.985, 27.005, 27.015, 27.025, 27.035 27.055, 27.055, 27.075, 27.085, 27.105, 27.115, 27.125 27.135, 27.155, 27.165, 27.175, 27.185, 27.205 27.215, 27.225 27.9R, PR CRYSTALS, Calibrated .005% Net



### RECEIVER CRYSTALS

When ordering Receiver Crystals, specify I.F. Frequency, also whether I.F. is above or below Transmitter Frequency. Z-9R, PR Citizens Band Receiver Crystals, .005% \$2.95 Net

GET PR'S NOW FROM YOUR JOBBER

PETERSEN RADIO COMPANY, INC.
2800 WEST BROADWAY • COUNCIL BLUFFS, IOWA

On the Citizens Band

By TOM KNEITEL, 2W1965

THIS MONTH finds us writing the column while peering out from underneath two fantastic stacks of mail. One stack says, "Don't limit the use of Citizens Radio!" The other loudly cries, "No hamming on 11 meters!"

**Here is an excerpt** from a letter which we received from Richard Dorf, W2QMI:

"The Citizens Band was established for the purpose of allowing radio communications by those without sufficient interest in radio to permit them to pass Amateur Radio examinations. It is intended that the service be used to transmit messages from one point to another—not to satisfy anyone's button-pushing or look-Ma-I'm-broadcasting urges.

"The amateur service, on the other hand, exists, not primarily for communication, but for the advancement of radio through the technical and operational interests of enthusiasts. With today's requirements for a ham ticket, getting a legitimate license is simple enough for those who want to get on the air and rag-chew."

We quoted from Dick's letter because we couldn't say it any better ourselves.

Regardless of what the "pioneer" CB users thought, or how the FCC's Part 19 reads, CB is not intended to be used as a lazy-man's ham band. Among the taboos on the band are "CQ'ing" (including so-called "testing" operations) and "DX'ing." If you want to see how far you can hear, fine; but resist the urge to work the distant unknown station. Citizens Band frequencies are shared with other stations on a "party line" basis, and improper operation will only make it difficult for those who really need this service.

Now we know that the above remarks are going to cause the mailman to have a miserable November, what with his having to drag us sacks of irate letters. Not that we don't like to receive mail, but please understand that all we can do is recommend that you obey the law. If and when the laws are changed, you'll hear about it.

There seems to be some confusion regarding the use of 27.255 mc., the "radio control" channel. This channel may be employed for voice communications by Class D stations using the 5-watt input; you may not run 30 watts on voice, as has been mentioned in a number of letters received here. The 30 watts is for radio control only. Because of the large number of Class C R/C stations on 27.255 mc., we do not recommend it for voice communications.

We had the good fortune recently to have a chat with Ed Manville of Vocaline. Vocaline is, in case you don't already know, the outfit which put Class B (465-mc.) CB on the map. Well, now they are coming out with a trim-looking Class D unit. We understand the receiver circuit is so selective that you can set off an H-bomb on the channel next to the one you are monitoring and the set will ignore it with a cold indifference.

This "fine tuning" factor is going to mean a lot when the band jams up with stations in a particular area. Unless your receiver is sufficiently selective, you may run into trouble from nearby stations operating on channels adjacent to yours.

it really is a small world. While tuning over the band we noticed two unbelievably strong stations. After a little investigation, we found that one station, 2W2Ø88, was operated by Siggy Morel, who lives in our own apartment building. The other station, 2W2513, is run by Lou Belok, who lives in the building next-door.

We are always hearing stations on channel 11 announcing that they are on channel 8. At first we thought that our trusty old kilocycle inhaler was gremlininfested, but we have since been told that for some unknown reason the neat little units made by Gonset have a different channel-numbering system than is generally in use on CB. We don't know if this is true, but we saw with our own eyes a Gonset marked "Channel 8-27.085 mc." on the front panel. And 27.085 mc. is channel 11. Live and learn.


Please heed our warning about not "hamming" on 11 meters. The FCC has been handing out "pink tickets" (violation notices), particularly for "CQ'ing," "DX'ing," and off-frequency operation. You wouldn't want to do anything which might make for trouble with Uncle Sam, and possibly contribute to even stricter rules -30<del>-</del> being imposed on CB.

# **ENJOY TRUE STEREO**

### WITH YOUR PRESENT RECORD PLAYER

Here is a whole new adventure in stereo listening, dramatic beyond belief, that will make you the envy of your neighborhood. The Linlar Stereo Kit is specially designed to convert your present record player to exciting three-dimensional stereo, quickly, easily and inexpensively. Nothing to build or assemble; just hook up. Linlar Stereo Kits come in two models: (1) With one genuine Permoflux Dynamic Stereophone, or (2) With both a stereophone and two Permoflux matched stereo speakers. The binaural stereophone gives you the most faithful reproduction of the original recording, completely eliminating room distortion. Matched stereo speakers are preferred for casual or group listening.

In addition you will obtain up to 100 percent more listening pleasure from your LP and 78 RPM records.



### HERE'S WHAT YOU GET AT FACTORY-TO-YOU PRICES

### Stereo Kit A-1

- 1 Genuine Permoflux Dynamic Stereophone 1 Stereo diamond needle (LP) cartridge, turnover type, with sapphire needle for 78 records 1 Twin stereo amplifier: total 10 peak watts (Retail value, \$125) \$69.50

### Stereo Kit B-1

- 1 Genuine Permoflux Dynamic Stercophone 1 Sterco diamond needle (LP) cartridge, turnover type, with sapphire needle for 78 records 1 Twin sterco amplifier: total 5 poak watts 100) \$59.50 KIT PRICE \$59.50

- Stereo Kit A-2 1 Genuine Permoflux Dynamic Stereophone 2 Permoflux matched stereo
- 2 Permoflux maccines speakers
  1 Stereo diamond needle (LP) cartridge, turnover type, with sapphire needle for 78 records
  1 Twin stereo amplifier: total
  10 peak watts
  (Retal) value \$175) \$99.50

### FREE

IF YOU SEND FULL PAYMENT WITH YOUR ORDER WE WILL SHIP PREPAID AND YOU WILL ALSO RECEIVE, FREE OF CHARGE, ONE 12-INCH STERED ALBUM. 20% DEPOSIT IS REQUIRED ON ALL C.O.D. ORDERS.

### MONEY BACK GUARANTEE

If you are not completely satisfied with your Linlar Stereo Kit you may return it within 10 days for a full refund.

CUT OUT AND MAIL TODAY

LINI	AR	INC.	Dept.	PE11
------	----	------	-------	------

4101 San Fernando Road, Glendale 4, Calif.

Please enter my order for the following: Price Quantity Total Item Linlar Stereo Kit A-1 Linlar Stereo Kit A-2 \$99.50 Linlar Stereo Kit B-1 \$59.50

All prices subject to change without notice and are F.O.B. Glendale, California. California residents add 4% sales tax. Send prepaid and include free demonstration stereo record. I am enclosing payment in full.

1	8	Send Send	C.O. free	D. I litera	am e	nclo	sing 2 Linlar	0% o Stere	deposit. o Kits.	
,	MI.									

ı	Name		٠	•				*	٠		٠	٠	٠			٠		٠	٠	٠	Þ	٠	٠	٠	*	٠	۰	۰	٠	٠	٠	٠	٠	٠	•	٠	٠	
	Addres	s			,					,				 														٠	٠			٠			٠			
l	City													 2	ć	n	e					Sí	łc	te	e													

### TRANSISTORIZED - - - CITIZENS BAND WALKIE-TALKIE ADIOPHO



### 50 each Complete Ready-to-**Operate**

Only the ELCOLAB model RT-27-A offers

### you all of the following features:

Available only from the Elcolab factory, Mail your order with full payment or \$10.00 deposit balance COD. For each unit ordered, include sufficient postage for 7 lbs, plus insurance. N.Y.C. Residents include sales tax.

190-48 99th Ave. Hollis 23, N. Y.

HOIIis 8-2720

Dept. EP-11

#### LEARN

### RADAR MICROWAVES COMPUTERS TRANSMITTERS

CODE RADIO

Phila. Wireless Technical Institute 1533 Pine St. Philadelphia 2, Penna.

A Non-Profit Corp. Founded in 1908

Write for free Catalog to Dept. P-1159

# NEW MAGIC RADIO WALKIE TALKIE POUR OWN POCKET SIZE RADIO STATION! BROAUCASTS TO ANY HOME OR CAR RADIO WITROUT WIRES OIL HOOKUPS: Wt. only 5 oz. Size only 1½"x21½"x 4½". Bull-in telescoping antenna. Powerful Transistor—sensitive microphone. frequency setter. break-in switch: Runs for weeks on self-contained flashlight batteries. Durable plastic case filled flashlight batteries. Durable plastic case FRIENDS nearby or—Talk between two or more automobiles.—INSTANT OPERATION Just bush button to talk! No license needed. Uses inductive field magnetic radiation, Just bush button to talk! No license needed. Uses inductive field magnetic radiation, GUARANTEED TO WORK. 1 YEAR SERV. ICE GUARANTEE. SEND ONLY \$3.00 postama \$9.98 COD postage or send \$12.99 for prepaid delivery. COMPLETE READY TO OPERATE with instructions and hundreds of ways and tricks for broadcasts thru any radio you desire. Get your NEW POWEIREUL RADI-VOX RADIO TALKIE NOW. Habit Pools of the property of the propert

### Across the Ham Bands

(Continued from page 78)

Actually, the percentage of hams who fail to QSL intentionally is not as high as the complaints would have you believe. Of course, there are a few "rugged individualists" who will not QSL under any circumstances, and some cards are inevitably lost or overlooked. However, at least 50% of all hams answer all QSL cards received immediately, and the rest intend to do so, but they "forget" easily.

Therefore, your percentage of replies to the QSL cards you send out will pretty much depend upon how much your card impresses the forgetful group. I don't recommend that you wait for the other fellow to QSL first, because doing so habitually indicates that you really do not care whether you get QSL cards or not.

Based upon long experience, promptness, accuracy in filling out the card, and neatness are the important things in getting answers to your cards. For beginners, the importance of putting a complete address on all cards sent cannot be overstressed, because a card addressed to "Amateur Radio K9-, Somewhere, Some State," is rarely delivered to the right place, except possibly in a very small town.

In filling out your QSL cards, the essential information to include is: call letters of the station worked, signal report, type of emission and band used, and date and time of contact. On cards going to foreign amateurs employing GMT (five hours ahead of EST), use of the 24-hour system is highly recommended. For a final touch, mail your card in an envelope. It impresses the recipient, and your card arrives in much better condition.

Working Foreign Hams. Suppose you were located in a foreign country and every few weeks your QSL bureau forwarded you a batch of 100 or more QSL cards. And suppose that in between these times, you got a trickle of cards air-mailed directly to you, and these cards were accompanied by International Postal Reply Coupons. Which cards would you answer first?

I suggest that you send cards to foreign stations via their QSL Bureau only when you do not have a better address, or if you have several cards going to the same country and do not particularly care how long it takes to get replies. Of course, you have no choice on cards going to iron-curtain



the most important Hi-Fi dollar you'll spend this year will be for the new

& BUYERS' GUIDE

on sale now at newsstands or order by coupon today. Only \$1

The hi-fi enthusiast who makes the smartest investment knows long beforehand exactly what equipment, prices, and specifications await him. You too can get the complete story—before you ever actually step into a store by buying the big 1960 edition of the Hi-Fi DIRECTORY & BUYERS' GUIDE. It's jammed from cover to cover with listings covering virtually every piece of hi-fi equipment manufactured.

Complete with all prices and specifications, it includes Illustrations of hundreds of products. The world's most comprehensive hi-fi reference gives you entire sections on:

- TUNERS
- RECORD PLAYERS
- TURNTABLES
- CARTRIDGES
- LOUDSPEAKER SYSTEMS
- AMPLIFIERS AND PREAMPLIFIERS
- RECORD CHANGERS
- TONE ARMS
- TAPE RECORDERS
- ENCLOSURES AND CABINETS

PLUS: Helpful articles and features on what to look for, how to buy, advantages and disadvantages of different models, how to judge quality and recognize a bargain.

PICK UP YOUR COPY OF THE 1960 HI-FI DIRECTORY & BUYERS' GUIDE AT YOUR NEWSSTAND OR ORDER BY MAIL TODAY USING THE HANDY COUPON BELOW. ONLY \$1

Ziff-Davis Publishing Company Department PE 119 434 S. Wabash Avenue Chicago 5, Illinois

Please send me a copy of the 1960 Hi-Fi Directory & BUYERS' GUIDE. I enclose \$1.00, the cost of the DIRECTORY, plus 10¢ to cover mailing and handling charges. (Canada and Foreign, \$1.25 plus 10¢ postage.)

NAME

ADDRESS

CITY

ZONE

STATE

Completely Tested and Approved METER Complete Kit CHECK THESE "EXCLUSIVE" Complete as Shown with All Tubes and Parts Sockets and Small Parts Riveted to Chassis ✓ Transmitting Crystal . Punched Chassis Hi-Gain Crystal Mike Modulation Indicator ✓ Coaxial Connecter Mounted on Chassis 25-ft, of RG58U Included for Your Antenna Full 5-Watt Input Tunable Receiver P Operates 110Y-AC P Silver Slug Shielded Coils Complete Diagram Furnished GROUND PLANE ANTENNA KIT 519.95 DON'T WAIT! ORDER YOURS NOW! 20-POUND of ELECTRONIC PARTS BRAND U.S. AIR FORCE B-29 BOMBSIGHT Cost U.S. Gavt. 1/2 \$25,000.00 YOU PAY INCLUDES 22H = 13W = 17D \$40.00 STEEL STORAGE it's Another THRILLING Contains Over 100 • Gyroscopes
Precision Bearings • Motors • Gears
Ground Optic Lenses • Switches • Relay HERSHEL SURPRISE,
20 pounds of BRAND
NEW usable Govt.
Surplus. Perfect gift
for Hams, etc. MED THOUSANDS OF NEWS USEFUL PARTS SMPPED ARTWHERE IN U.S.A. FREE! 3-WAY HI-FI SPEAKER KIT \$39.95 VALUE SALE PRICE • Includes 12" Woofer-Two 3½"
Tweeters, Choke, Input with CrossOver Condenser and Brilliance Control, Diagram furnished, Freq,
Response 40 to 18,000-lees board. TERMS: Ca.h with Order or 25% Down. BALANCE C.O.D ALL PRICES F.O.B. DETROIT 5249 GRAND RIVER Detroit 8, Michigan

**NEW 2-WAY CITIZEN'S BAND** 

### Get

Your First Class Commercial

## F.C.C. LICENSE

### QUICKLY !

### GRANTHAM TRAINING PREPARES YOU

The Grantham Communications Electronics Course prepares you for a FIRST CLASS F.C.C. license, and it does this by TEACH-ING you electronics. Each point is covered simply and in detail, with emphasis on making the subject easy to understand. The organization of the subject matter is such that you progress, stepby-step, to your specific objective - a first class F.C.C. license.

that Grantham students prepare for F.C.C. examinations in a minimum of time. Here is a list of a few of our recent graduates, the class of license they got, and how long it took them:

P T1 00 C F - 11 0 - 01	License	Weeks
Ron Taylor, 29 S. Franklin St., Chambersburg, Pa.	. lst	12
Beri Moore, P.O. Box 169, Opp. Alabama	. Ist	15
		12
		12
		- 9
		12
Donald B. Ford, Hyannis Rd. (Cane Cod). Reportable Mare	I also	12
James D. Hough, 400 S. Church St. East Troy, Wisc.	136	1.0

### MAIL COUPON TO SCHOOL NEAREST YOU



(Mail in envelope or paste on postal card)

To: GRANTHAM SCHOOL OF ELECTRONICS 1505 N. Western Hollywood \* Seattle \* Mansas City \* Washington

93-S

Please send me your free booklet telling how I can get my commercial F.C.C, license quickly, I understand there is no obligation and no salesman will call.

Name	Age
Address	
City	

I am interested in: 

Hame Study, 
Resident Classes

### TV PICTURE TUBES AT LOWEST PRICES

10BP4 \$ 7.95 | 16WP4 \$12.00 | 17TP4 \$17.00 | 21EP4 \$13.50 121 P4 8.50 16PT4 9.95 19AP4 16.00 21FP4 14.50 14B/CP4 9.95 17AVP4 12.50 20CP4 13.50 21WP4 14.50 21YP4 14.00 16DP4 12.00 17BP4 9.95 20HP4 14.50 16EP4 12.75 17CP4 17.00 21AP4 22.10 21ZP4 13.50 17.60 21ALP4 16GP4 14.50 17GP4 15.75 24CP4 15.75 24DP4 23.50 24.50 12.50 21AMP4 15.75 24DP4 11.50 21ATP4 15.75 27P4 9.95 21AUP4 15.75 27RP4 16KP4 9.95 17HP4 161 P4 10.95 17LP4 16RP4 9.95 170P4 39.95

YEAR WARRANTY Aluminized Tubes \$5.00 more than above prices. Prices include the return of an acceptable similar tube under vacuum. These tubes are manufactured from reprocessed used glass bubs. All materials including the electron gun are brand new.

ALL PRICES FOR CHICAGO, ILLINOIS. Deposit required, when old tube is not returned, refundable at time of return, 25% deposit required on COD shipments. Old tubes must be returned prepaid. Tubes shipped Rail Express.

WRITE FOR COMPLETE LIST

### -PICTURE TUBE OUTLET—

3032 MILWAUKEE AVE., CHICAGO 18, ILLINOIS

**Dickens 2-2048** 

### "QUALITY" 24 WATT (DUAL 12 WATT) BASIC STEREO AMP



FEATURES: Full 24 watt Stereo. 48 watts Peak Power Output, 12 watts each Chan-nel, 9 tube complement. Frequency Re-sponse ± 1 Db., 20-20,000 220 05 

Send for Free Catalog. Send your component list for lowest quote. CUTICK ELECTRONICS 171 Washington St.

countries, because individual addresses are not printed in the Call Book.

Some foreign hams advise stations they work to "QSL via---." When you receive such instructions, send your QSL card with a stamped and self-addressed return envelope, and you'll find that you will soon receive your contact's QSL card in return.

Your QSL Bureau. Most of the foreign cards to U.S. hams arrive via the ARRL QSL Bureau. To receive your share, put your name and address in the normal place on a few stamped, business-size envelopes. and print your call letters in the upper left-hand corner. Send these envelopes to your Call-Area QSL Manager, whose address heads your call-area listing in the Call Book. In return, he will mail the cards he has for you about once a month. But do not expect him to handle your out-going foreign cards or QSL cards between U.S. hams

#### SIMPLE T-R SWITCH

The cathode-coupled T-R (transmit-receive) switch shown on page 78 works very well and can be built for a few dollars.

Between transmissions, the 6C4 tube boosts received signals since it acts as a cathode-coupled r.f. amplifier between the transmitter tank circuit and the receiver. During transmissions, the large r.f. voltage in the transmitter tank circuit develops a large negative bias voltage at the grid of the 6C4. This cuts off the plate current in the 6C4 and limits the r.f. voltage at the cathode to a value low enough to prevent excessive r.f. power from reaching the receiver antenna circuit.

For further protection of the receiver. the 1N34 diodes act like a virtual short circuit across the cathode circuit during transmissions, and the pilot lamp operates as a fuse. These components have no effect on operation during "receive" periods.

The T-R switch is built on an aluminum bracket about 2" high and 11/2" wide and is mounted in the transmitter near the stator of the final tuning capacitor. The  $25-\mu\mu f$ . capacitor (C1) is connected between the grid of the 6C4 and the stator terminal of the final tuning capacitor with leads as short as possible.

Heater voltage for the 6C4 is taken from the transmitter filament winding, and its plate voltage is obtained from the screen terminal of the transmitter output tube socket.

Mount a connector at the rear of the transmitter to bring the output of the T-R switch to the receiver. Make the connections with coaxial cable having the input impedance of the receiver used.

With the T-R switch in operation, the transmitter should work exactly as it did before, and the receiver may have just a bit more gain. However, the big difference will be that the receiver will work the instant the transmitter key is released, making "break-in" operation a cinch. You will also be able to tune the transmitter plate capacitor to resonance before pressing the key by tuning it for maximum signal into your receiver.

This T-R switch should work satisfactorily with any transmitter running up to 100 watts or so in which the oscillator is keved simultaneously with the amplifier.

#### **News and Views**

Stan Hill, K8KFL, 707 Harrison St., Princeton, W. Va., spent three months as a Novice and has been a General for about a year. With a Hallicrafters S-38 receiver and a Heathkit DX-20 transmitter, he has worked 46 states and 26 countries. Check with Stan if you need a W. Va. contact on any band from 10 through 80 meters. He needs Alaska, Arizona, Nevada,

# The 15,000buck stereo cartridge

New stereo records buck a phono needle up, down and sideways...change its direction as many as 15,000 times a second! If the cartridge isn't up to this rough-riding, it grinds away at the record.

What's the answer? A ceramic cartridge with high compliance-the ability to stay on course-plus low tracking pressure. Sonotone's "8T" stereo cartridge has both. Tracking pressure? Less weight than this page. Performance? You'll hear the difference when you get Sonotone.

Prices of Sonotone Stereo cartridges start at only \$6.45 (including mounting brackets).

FREE! "Stereo Simplified" booklet tells you how stereo operates. Write to:

onoton

Electronic Applications Division, Dept. CG-119

ELMSFORD, NEW YORK

### GET ON THE ALR for Business or Fun

TRANSMIT AND RECEIVE

### NO EXAMINATION No Tests Required

### With this New CITIZENS BAND Transceiver Kit! AS DESCRIBED IN THE MARCH, 1959 ISSUE OF RADIO & TELEVISION NEWS

- ✓ COMPLETE WITH ALL PARTS, CRYSTALS, TUBES, PUNCHED CHASSIS, ETC.
- ✓ SOCKETS AND SMALL PARTS RIVETED TO CHASSIS FOR QUICK-E-Z CONSTRUCTION
- ✓ ONLY FINEST PARTS NO SURPLUS.
- ✓ COMPLETE REPRINT IN-STRUCTIONS FROM RADIO & TV NEWS.
- ✓ ALL YOU NEED IS SOLDERING IRON, SCREWDRIVER AND PLIERS.
- " INSTRUCTIONS FOR MAKING YOUR OWN ANTENNA.
- \*You must be U.S. Citizen over 18 years of age. Simply fill \$500 DOWN, \$500 PER MO.

Complete with Cabinet & Microphone: \$395 Extra ✓ RADIO & TV NEWS SAYS: "Even with 5 watts, it is perfectly capable of transmitting and receiving over distances of 3000 miles or more when Old Mother Nature has the ionosphere in good working order."

✓ SIMPLE TO OPERATE: VOLUME, TUNING AND TRANSMITTER / RECEIVER SWITCHES.

Only \$3995 2 OR MORE - \$37.50 EACH IF YOU WISH, PAY JUST

nn, Werld 270 Redio roa ma HOO TE

Dr. mais is not

MO

OIX

220

WORLD'S MOST PERSONALIZED ELECTRONIC SUPPLY HOUSE	P
World Radio	01
LABORATORIES PH-2 0277	NA
BB KTTATIVE	A
3415 W. BROADWAY. COUNCIL BLUFFS JOWA	CI

Please rush your  FREE Catalog Enclosed is my or money order for  one,  two Transceiver Kit(s).	heck
NAME:	
ADDRESS:	
CITY & STATE:	PE-11

### CLASS "D" CITIZEN BAND



### CRYSTALS

3rd Overtone: Hermetically Sealed 1.005% tolerance—Meet F C C requirements, 1/2 pin spacing—0.50 pin diameters. (.093 pins available, add 15¢ per crystal.)

22 CHANNELS

(add 5¢ per crystal for postage and handling)

The following Class "D" Citizen Band frequencies in stock (frequencies listed in megacycles): 26,955, 26,975, 26,985, 27.005, 27.015, 27.025, 27.035, 27.055, 27.065, 27.07, 27.075, 27.07, 27.115, 27.125, 27.135, 27.155, 27.155, 27.175, 27.185, 27.205, 27.215, 27.225, 27.215, 27.225, 27.215, 27.225, 27.215, 27.225, 27.215, 27.225

### RADIO CONTROL CRYSTALS

in HC6/U HOLDERS-SIX FREQUENCIES In stock for immediate delivery (frequencies listed in mega-cycles); tolerance .005%. ½" pin spacing. .050 pin diameter. (.093) pins available, add 15¢ per crystal.) Specify frequency desired.

26.995, 27.045, 27.095, 27.145, 27.195, 27.255 .....

295 EACH

EACH

(add 5¢ per crystal for postage and handling) Send for FREE CRYSTAL CATALOG WITH OSCILLATOR CIRCUITS

ASK YOUR PARTS DEALER FOR TEXAS CRYSTALS

See blg red display . . . if he doesn't stock them, send us his name and order direct from nearest factory.

OUR FLORIDA PLANT NOW IN OPERATION ORDER FROM NEAREST PLANT

CRYSTALS TEXAS

Fexas Crystals, Dept. P-119

8538 West Grand Avenue OR
River Grove, Illinois
Phone: GL 3-3555

Texas Crystals, Dept. P-119

1000 Crystal Drive
Ft. Myers, Florida
Phone: WE 6-2100

ALL ORDERS SHIPPED 1st CLASS MAIL

SENDS-RECEIVES UP TO 10 MILES AS SHOWN

SENDS—RECEIVES UP IO 10 MILES AS SHOWN
with built-in antenna or hundred of miles with outside antenna! Worsh on 80 and 40 meter (Novice) amateur radio-bands—also Aircraft length of the sent (Stories) PORTABLESELF-CONTAINED FOWERED WITHS BYANDTake it with ADE RADIO BATTERIES. NO AC PLUG-INS NEEDED'I Take it with home. Iriends. Has a Sender utiles, reaching, camping—Keep in contact with home. Iriends. Has a Sender of the sent of the sender of the sent of the

BIM PLIFIED—PRACTICAL—Full information given on quick says to get license.

SEND ONLY 33,00 thill, ck. mo) and pay postman or send 310,95 for postspace on arrival representations of the property of the prop

### ENGINEERING DEGREES



-28

E.E. Option Electronics or Power Degree Courses in Liberal Arts & Bus. Admin, Also Earned through Home Study

Pacific International College of

Arts & Sciences
Primarily a correspondence School
Resident classes also available
5719-W Santa Monica Blvd.
Hollywood 38, California

### VOM OWNERS

Get FREE COPY of unusual reference bulletin packed with valuable data:

### "ALL ABOUT VOM's"

Rapid answers to all VOM problems. No strings attached, but quantity is limited.

SEND TODAY a post card: paste this ad, or write. GIVE MAKE AND MODEL OF YOUR VOM.

**NEW WORLD LABORATORIES** 

P.O. Box 127-P11 Astoria LI 2, NY

and Wyoming himself . . . George Yahwak Jr., WA2COH, 119 North St., Auburn, N. Y., reports that at least one member of the Beatnik Net monitors 7164 kc. from 9:00 a.m. to 9:00 p.m. every day . . . Benny Workman, KN5UUC/7. c/o M. A. Workman, Aircraft Maint., 476 Fighter Group, Glasgow A. F. B., Montana, uses a Heathkit AR-3 receiver with a Q-Multiplier, and he transmits with a Heathkit Apache transmitter running 75 watts. This should answer the often asked question: "Can you reduce the power of an Apache to the Novice limit?"

Patrick "Mike" O'Brien, KSLEN, 1179 Sunset Blvd., Mansfield, Ohio, worked 32 states and Puerto Rico, England, and Japan as a Novice. His Heathkit DX-40 excites a Gotham

### TELEPHONY CONTEST

The Radio Society of Great Britain will hold its 21/28 mc. Telephony Contest between 0700 GMT, Saturday, November 21 and 1900 GMT, Sunday, November 22, 1959. The object of the contest is to contact as many British stations as possible and exchange contest numbers. The first two digits of the number are the signal report, and the remaining three are the number of the contact. Scoring: 5 points per contact, plus a bonus of 50 points for the first contact with each "G" call area, i.e., G2, G3, GB, etc., plus an additional bonus of 50 points for every ten G3's worked. Here's your chance to work a bunch of British phone stations, if you have a Conditional or General Class license.

vertical antenna and a "1-element" 15-meter beam, and a National NC-109 handles the receiving chores . . . Geoffrey Kraus, WV2GFP. (16), 70-15 175 Street, Flushing 65, N. Y., has worked five states on 2 meters in two weeks on the air with a home-built transmitter and a 7-element beam, receiving through a converter on his Hallicrafters S-85. Geoff also works 15 and 80 meters using the 2-element beam described in P.E., May, 1959. He also plans to operate on "6" when his Technician License arrives . . . Via Ben Carmichael, the Atlanta Teen-Age Radio Club, W4IOF, Post Office Box 11501, Northside Station, Atlanta 5, Ga., offers to help prospective Novices obtain their licenses. The club has 50 active members and two adult advisers.

Hank Pettigrew, WPE4GR, 56 Pine Valley, Moultrie, Ga., would like to remind hams that SWL's feel bad when their reports are ignored just as they are getting started in the game ... Dick Turensky, KN9SSB, 1970 Farbin Ave., Green Bay, Wis., has worked 85 stations in 15 states in four weeks on the air. Dick feeds a 100' antenna through a Heathkit AC-1 antenna coupler from a home-built transmitter, and he receives with an AR-3 receiver.

Before signing off, let me remind you that this is your column; so how about sending an item for it. Construction projects, good pictures, and "Ham of the Month" items as well as your "News and Views" are wanted. 73

Herb, W9EGQ

American Rac

### K-2 HIGH and MID RANGE "PUSH-PULL" ELECTROSTATIC SPEAKER KIT

Never Before at this price!

Made in 39<sup>50</sup>

- Superb transient response with practically immeasurable distortion
   No Mid-Range speaker needed
- able distortion No Mid-Range speaker needed • Frequency response is 430 to 20,000 cps. (beyond human hearing) • Efficient enough to match any woofer. Can be assembled in less

than thirty minutes.

KIT INCLIDES: • Unfinished
utility cabinet • Two acoustical
radiators • Polarizing voltage
supply • Impedance matching
transformer and filter network.

### **ELECTROCOUSTIC CORP.**

P.O. BOX 492 HICKSVILLE, NEW YORK

# WANTED! Equipment, components or parts!

The 235,000 purchasers of POPULAR ELECTRONICS are always in the market for good used equipment or components. So, if you have something to sell, let PE readers know about it in our classified columns.

It costs very little: just 50¢ per word including name and address. Minimum message: 10 words. For further information, write:

Martin Lincoln POPULAR ELECTRONICS One Park Ave., New York 16, N. Y.



Hear these authentic recordings of dramatic events from

"The Amazing World of Short Wave Listening"

narrated by Alex Dreier, Radio-TV "Man on the Go"

- President's voice from outer space!
- Actual capture of a desperate criminal?
- Radio amoteur at Little America!
  Ships at sea . . . aircraft in action!



\$-107 receiver \$94.95

4 short wave bands plus standard broadcast. Phono and headset jacks, built-in speaker.

MAIL COUPON halicrafters

Gentlemen: Please rush by return mail my recording, "The Amazing World of Short Wave Listening." I enclose 25¢.

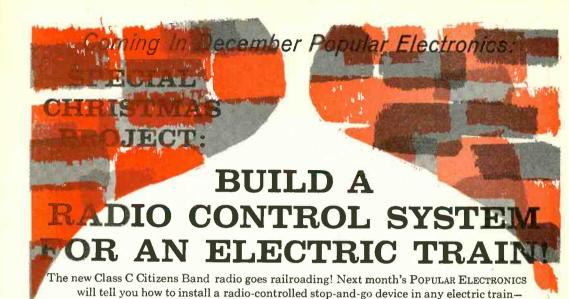
NAME\_\_\_

ADDRESS.

CITY\_\_\_\_

STATE





You'll also enjoy such informative December POPULAR ELECTRONICS articles as:

so you can operate it by remote control! It's a perfect Christmas project! Don't miss the complete "how-to" construction directions in December POPULAR ELECTRONICS.



- STEREO CARTRIDGES: HOW THEY WORK Hi-fi expert Joseph Marshall examines the stereo cartridge...points up design features...analyze advantages and limitations. This is "must" reading for all stereo fans.
- TRANSISTORIZED SINE WAVE GENERATOR—
  Here are complete plans for building this valuable test device.
  Useful in all audio and hi-fi applications, the two-transistor unit features dual low- and high-impedance fixed-frequency outputs.
- LIGHTNING BUG NIGHT LIGHT Here's another Christmas gift that's easy to build-and sure to delight any child! This flashing light uses only four components, gives children a welcome companion in the darkness of the night.

All of these features are coming your way in December POPULAR ELECTRONICS

-typical of the coverage you'll enjoy month after month in the world's leading electronic hobbyist magazine. Take advantage of the present low subscription rates to bring POPULAR ELECTRONICS

to your door every month. Subscribe today!

ESCRIPTION RATES

three years 10

OPULAR DE SERVICES - 434 South Visuash Avenue, Chicago

### **Short-Wave Report**

(Continued from page 88)

The following is a resume of current reports. All times shown are EST and the 24hour system is used. Please remember that at time of compilation all reports are correct. Stations may change frequency and/or schedule with little or no advance notice. Reports should be sent to: Hank Bennett, Short-Wave Editor, POPULAR ELECTRONICS, P. O. Box 254, Haddonfield, N. J.

Belgium-Brussels broadcasts the "Belgian Magazine" in Eng. to N.A. and S.A. on Sundays, Tuesdays, Thursdays, and Fridays at 1730-1800 and 1930-2000 on 11,850 and 9655 kc. (also on 15,335 kc. to N.A., 15,280 kc. to S.A.), and on Mondays at 1930-2000 and Saturdays at 1815-2000 on 9655 kc. (also 11,850 kc. to N.A.). (WPE1BM, WPE7CB, WPE8MS)

Brazil-The call signs for the two active outlets of R. Sociedade Gaucha, Porto Alegre, are PRC21 (6135 kc.) and PRC23 (11,975 kc.). These stations are on the air from 0430 to 2300. (WRH)

A new outlet noted several times around 2000/close on 17,723 kc. appears to be located in Sao Paulo. (WPE9KM)

A verification from R. Tamoio (or R. Tupi) on 9610 kc. lists the call sign as ZYC9 and not ZYC8. (WPE3DS)

Bulgaria-R. Sofia now uses 9700 kc. only for its Eng. xmsn to England at 1435-1505 and 1640-1710. They have temporarily dropped the use of 6070, 7255, and 7670 kc. (WPE2ACO)

Sofia carries Eng. to N.A. daily at 2000-2030 and 2300-2330 on 9700 kc., with an additional daily concert at 1800-1825. The DX program is on the first Friday of each month. (WPE3UZ, WPE4BR, WPE7CB, WPE9DN, DC, DRC)

Burma-XZK2, Rangoon, has moved from 4795 to 4808 kc. (WPE9BR)

XZK3, Rangoon, has moved from 6035 to 6015 kc. and is noted at 0625 in a Burmese xmsn with a weak signal. (WPE3NF)

Ching-Here is the schedule to N.A. and L.A.: to N.A. in Eng. at 2030-2130 on 17,720 and 15.095 kc. and at 2300-0030 on 17.745 and 15,115 kc., and in Chinese at 1030-1100 on 15,115 and 11,975 kc. and at 2230-2330 on 17,745, 15,115, 15,095, and 11,820 kc.; to L.A. in Spanish at 2100-2200 on 17,745 and 15,115 kc. (WPE9DN, GA)

Comores Islands—R. Dzaoudzi is not on the air at present but will return with a new 1-kw. xmtr on a tentative frequency of 4960 kc. The 500-watt xmtr on 7340 kc. has shut down and will be replaced by the new unit.  $(WPE\emptyset AE)$ 

England-The BBC is now definitely verifying with a QSL card showing Big Ben on the front and the veri message on the back. Reports go to: Senior Superintendent Engineer, External Broadcasting, BBC, Bush House, London, W.C.2, England. (WPE2ACO, JW)

Ethiopia-Addis Ababa has expanded xmsn time and now carries a program of National and International music at 1400-1600 on 9620 and 15,345 kc. Another xmtr has been added on 6184 kc. Reports sent should include five



Arkay CS-12 12 Watt Stereo Pre-Amp and Amp

Easy-to-build Kit \$3695 Enjoy the latest in High Fidelity listening—Stereophonic reproduction through the new ARKAY low-cost Stereo Pre-amp and amp, Model CS-12. 12 watt Stereophonic and Monaural integrated power ampilitier and pre-amp of advanced design. Selects and controls all Stereo or Monaural program material. Operates from any ceramic or crystal cartridge, high output tape decks, tuners and other auxiliary equipment. All inputs are of the dual variety for the rendering of full Stereo reproduction. Stereo reproduction.



### ARKAY SPA-55 STEREO AMP

Two 271/2 watt distortion-free hi-fi amplifiers for stereo. Or use as 55 watt monaural am-

Easy-to-build Kit\$6495 Wired and tested \$79.95

### NEW!

The ARKAY/HARTING MS-5

#### RECORD STEREO PLAYBACK TAPE DECK

Precision-engineered to the highest predessional standards . . . a new achievement in tape deck design and performance . . . popular-priced at

ONLY \$12995

Write for complete facts and specifications.



#### NEW! ARKAY FM-7 **FM TUNER**

Brilliantly designed with outstanding features in styling, circuitry and ease of assembly. The pre-wired and pre-aligned front end plus pre-adjusted coils and IF Transformers eliminate need for align-

ment equipment. New "Liteline" traveling tening indicator provides precision on-station tuning. Drift-free AFC; 3 double-tuned if stages; band width 260 kc at 6 dB. Sensitivity 1.9 uV for 20 dB quieting, image rejection 40 dB. Frequency response 20 to 20,000 cps = ½dB. Distortion less than 1%. Hum level — 70 dB. Multiplex and cathode follower outputs. 7 tubes plus selenium rectifier.

Wired and tested \$64.95.

Easy-to-build Kit \$3995



ARKAY VT-10 6-INCH MULTI-PURPOSE VACUUM TUBE VOLTMETER

Advanced design and precision features make the Arkay VT-10 a truly sensational buy, unmatched at this price. You get exclusive larger 6-INCM 400 us meter movement, within 2% accuracy, and edge-lighted for easier reading. 1% precision multiplier resistors are used throughout the range switch. There are 7 AC (RMS) and DC ranges, 7 AC (peak-to-peak) ranges. Resistance, db and other essential ranges. Durable plastic case.

Wired and tested \$47.95

Easy-to-build Kit \$25.95

ARKAY AV-20 6-INCH AUDIO VTVM PRE-AMPLIFIER Easy-to-build Kit \$2995

Wired and tested \$49.95 ARKAY CAP-40 6-INCH DIRECT READING CAPACITY METER

Easy-to-build Kit \$2995 Wired and tested \$49.95

ARKAY AW-30 6-INCH DIRECT READING AUDIO WATTMETER

Easy-to-build Kit \$2995 Wired and tested \$49.95

ARKAY MT-50 6-INCH 20,000 OHMS PER VOLT METER Easy-to-build Kit \$2950 Wired and tested \$42.95

See and hear completely wired BRKAY Kits at your dealer. Write for detailed specifications & catalog. Dept. PE

All prices 5% higher west of Mississippir 88-06 Van Wyck Expressway Richmond Hill 18, N.Y.







Have More Fun MIDGET TRANSISTOR RADIO With This New MIDGET TRANSISTOR RADIO WHAT A WONDERFUL SURPRISE FOR CHRISTMAS STOCKINGS! BUY DIRECT FROM MAKER AND SAVE! This new transistor radio covers entire broadcast band. Includes transistor, germanium diode, ferrite tuning core, and extension antenna to help pull in distant signaits; plus individual earplug for private listening. Operates over 1.000 hrs. on single 10c battery. Made by American transistor mfr. Arrives completely assembled, ready to operate. 10.DAY MONEY-BACK GUARANTEE. Sold nationally at \$7.98 ca. Order now! At Our special low price we expect a sell-out: \$4.95

Semiconductors Inc.

195-02 JAMAICA AVE. JAMAICA 23, NEW YORK \$495 or 2 \$895 (less btry.)

Save COD fee, send full amount



Make sure your soldering's the best . . . use the best — KESTER SOLDER. Send for FREE 16-page book that tells you how!

### KESTER SOLDER COMPANY

4275 Wrightwood Avenue - Chicago 39, Illinois Over 60 Years' Experience in Solder and Flux Manufacturing

### 27 months for engineering degree

Realize your dream of a carcer: higher income, a better life. BACH. SC. DEGREE in 27 months in Elec. (Electronics or Power major), Mech., Civil, Chem., Aero, Engineering. In 36 Months in Business Administration (Gen. Bus., Acetg., Motor Transport Mgt.), For earnest, capable students. Small classes. Enrollment limited. More proestional class hours. Well-equipped labs. Modest costs. Veteran approved. Year-round operation. Beautiful campus. Enter Jan., Mar., June, Sept. Write J. D. McCarthy, Director Admissions, for Catalog and "Your Career" Book.

TRI-STATE COLLEGE

36119 College Avenue Angola, Indiana



LOOK

NO FURTHER . . . IF YOU'RE UNHAPPY WITH "HI" HI-FJ PRICES. WRITE FOR OUR UNUSUAL AUDIO CATALOG. KEY ELECTRONICS CO. 120-B Liberty St., N. Y. 6

### GET ELECTRONICS

Vi. 1. Training leads to success as technicians, field engineers, receiving in communications, guided missiles, computers, radar, automation, Basic & advanced courses in theory & laboratory, Assoc. degree in 29 mos. B. S. obtainable. ECFD accredited, G.1. approved. Graduates with major companies. Start Sept., Feb. Dorms, campus. H. S. graduates or equivalent. Catalog.

VALPARAISO TECHNICAL INSTITUTE
Dept. PE VALPARAISO, INDIANA

IRC's for return postage. A new 10-kw. xmtr is planned for early 1960. (WPE@AE)

France-French xmsns from Paris read: 0100-0145 to Oceania on 9620, 9755, 11,920, and 15,400 kc.; 0145-0215 to West and Central Africa on 9620, 11,920, and 15,400 kc.; 0218-0248 (Mondays only) to Antarctica on 9620 kc.: 0530-0600 to West Indies on 21,580 and 21,620 kc.; 0645-0700 to Central Africa on 21,620 kc.; 0800-1000 (Sundays to 1050) to Indochina on 15,160 and 21,620 kc.; 1100-1130 to Madagascar and Reunion on 11,845 and 17,765 kc.; 1130-1300 to Mid East on 11,845, 15,130, and 17,765 kc. (s/off for 17,765 kc. is 1230); 1230-1245 (exc. Saturdays and Sundays) to Canada on 17,850 and 21,580 kc.; 1500-1600 to Danube-Balkan area on 3965, 5955, 9755, and 15,185 kc.; 1514-1545 to West and Central Africa on 15,160, 15,365, and 17,715 kc.; 1800-1830 to Indochina on 11,920 and 15,295 kc.; 1830-2000 to West Indies on 11,920 and 15,295 kc.; and 2030-2045 to Reunion on 11,920 kc. (WPE2ACO, WPE4OG)

French Guiana—R. Cayenne is testing on 6170 kc. at 0515-0600, 1145-1245, and 1830-2000. It has also been noted opening at 1730 in French. (WPE1BM, WPE3NF)

Germany—Deutsche Welle, Cologne, is scheduled as follows: to Far East at 0200-0510 on 21,735, 21,650, and 11,795 kc.; to Near East at 0930-1740 on 21,725, 21,490, and 17,875 kc.; and to Africa at 1300-1610 on 17,815, 15,275, and 11,945 kc. in Eng., German and French; to S.A. at 1700-2010 on 15,275, 11,795, and 9735 kc. in German, Spanish and Portuguese; to N.A. at 2030-2340 on 11,945, 11,795, and 9640 kc. in Eng. (2130-2150) and German; to Near East, Mid East and N. Africa at 0530-0550 on 21,650, 17,815, and 15,405 kc.

Missing Persons

The following persons have written to your Short-Wave Editor but neglected to include their return addresses. If they will contact us again, we will be happy to answer them.

Joseph Balogh Larry Daniels Tony Lewis Stephen Lieb Leavitt Pines A. G. Rapp William Smith Tom Ziomek

in Arabic. The DX program is at 2100-2115 on the second Monday of the month. (WPE9DN)

R. Berlin International (formerly R. DDR) is noted on 9730 kc. at 1700-1730 in English. (WPE2ACO, WPE8HF)

Bayerischer Rundfunk, 6085 kc., Munich, can be tuned in German at 1800-2100. News on the hour. (BS)

**Greece**—Athens has been noted on 17,778 and 15,345 kc. from 1215 to 1230 in Greek and to 1245 in English. Some QRM from Hilversum. (WPE8HF, GA)

Haiti—There have been some changes in the schedule for 4VEH, Cap Haitien, 9770 kc. The Eng. program on Mondays and Tuesdays will run from 2200 to 2300 on 6000 kc. (and also on 9770 kc. to 2200, on 15,360 kc. from 2200). The DX program is now on at 2145-2200. (WPE1BM, WPE6EZ)

Ireland-This country has no s.w. outlets for standard broadcasting. If you want to log Ireland, tune for EIP, Shannon Aeradio, on 8862.5, 8888, 8913.5, 13,264.5, 13,284.5, or 13,324.5 kc. around 0020 with weather reports, although they operate every hour on the hour. Reports go to Mr. T. O'Dalaigh, Shannon Aeradio, Ballygirreen, Newmart on Fergus, Co. Claire, Ireland. (WPEØEH, BS)

Japan-The Far East Network's new address is: U.S. Air Force, APO 925, San Francisco, Calif. It has been noted on 6160 and 3800 kc. at 1030-1100 with the "Jack Benny"

program. (WPE1BM, WRH)

Malaya—The BBC Far Eastern Station, Singapore, is noted on 9725 kc. with Eng. news at 0600-0615, on 11,725 kc. with the BBC Overseas Service at 1115, and on 15,345 kc. with a BBC commentary to 0845 s/off. They will verify if the report covers several days; they will not verify "one-time" reports. (WPE6EZ, WPE8HF, RB)

Radio Malaya, Singapore, 7200 kc., has Eng. on Sundays at 0500-1800, Saturdays at 0815-1800, Monday to Friday at 0815-0900. (AK) Mauritius—The 15,062-kc. outlet has been

dropped and replaced with 6101 kc. (10 kw.) and 3325 kc. (1.5 kw.), with the schedule reading 2200-2315, 0300-0430, and 0800-1230 weekdays, 2200-0335 and 0800-1230 Sundays. As of this writing, the 611-kw. channel has been noted in the East at 2200 in French. (WPE1BM, WPE3NF, ZC4PE1A, DXRA)

Middle Congo Republic-The latest schedule from Brazzaville reads: 0000-0205 on



Chrome plated and stainless steel telescoping whip extends to 73" and down to only 23" for easy garaging. Weatherproof, polyethylene enclosed, high efficiency base loading coil includes exclusive Hy-Gain "L" matching network for perfect 50 ohm match. "L" matching network for perfect 50 ohm match. Complete with universal swivel body mount, only one hole to drill for easy mounting.

Model CC-12 Coaxial Kit for mobile .....\$2.95

### **y-gain** Citizen Band Antennas

Citizens	Whip,	Model	CW		\$ 6.95	,
Citizens	Dipole,	Model	CD		12.93	i
Citizens	Ground	Plane,	Mode	el CGP	16.95	i
Heavy D	uty Gro	und Pla	ine, M	odel GI	P-1 29,95	
Citizens	Beam.	Model	113-G		29.95	

SEE YOUR NEAREST DISTRIBUTOR OR WRITE FOR FREE BROCHURE



antenna products

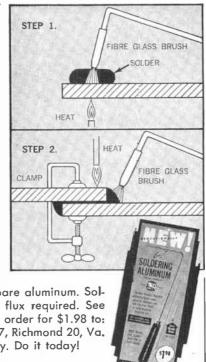
LINCOLN NEBRASKA 1135 NO. 22ND

# Now for the first time! SOLDER ALUMINUM EASILY, INEXPENSIVELY

### with Reynolds new soldering brush kit

At last, you can do a first-class soldering job on aluminum, right in your own workshop-produce strong, clean, corrosion-resistant joints with Reynolds new soldering brush kit. The secret lies in the stiff fibre glass brush which abrades the aluminum oxide on the metal surface

so solder can be readily bonded to the bare aluminum. Soldering is fast, easy, economical . . . no flux required. See your local dealer or send check or money order for \$1.98 to: Mailing Services, Dept. PE, P. O. Box 5027, Richmond 20, Va. Be sure to print name and address plainly. Do it today!





# BAND Reduces Interference and Noise on All Makes Short Wave Receivers. Makes World Wide Reception Stronger, Clearer on All Bands! For ALL Amateur Trans-mitters. Guaranteed for 300 Watts Power for Pi-Net or Link Direct Feed, Light, Neat, Weatherproof Clearer on All Eands! Weatherroof Complete as shown total length 102 (t, with 37 (t, of 72 ohim balanced feedline. Hi-impact moded insulators and sented automatic frequency chanzing resonant traps (Wt. 30.1; 5,5° long). You start the sentence of the sen

EASY TO LEARN CODE

Learn to increase speed with an Instructograph—the Radio-Telegraph Code Teacher that takes the place of an operator-instructor and enables the place of an operator instructor and enables the place of the place of

INSTRUCTOGRAPH COMPANY
IS SHERIDAN ROAD, CHICAGO 40, ILLINOIS
Nest Manchester Ave., Los Angeles 3, Celliornia



27 MONTHS

B.S. degree (27 mo.); Aero.. Chem., Civii, Elec. Mech. & Electronics. E.E. (36 mo.); Aero., Chem., Civil, Elec.. Mech. Metallurgical. B.S. (36 mo.); Math. Chem., Physics. Preparatory courses. Demand for graduates. Campus. 20 bldgs.; dorms. gym. Low rate. Earn board. G. appr., Emier Dec.. March. June.

i. appr. Enter Dec., March, Ju
ept. Catalog.
2311 E. Washington Blvd.
Fort Wayne 2, Ind.
Keeping pace with progress

INDIANA COLLEGE

15,440 kc. (to Madagascar until 0140 and to W. Africa and N.A. from 0145), 11,725 kc. (to Africa), 9730 kc. (N.A.), and 5970 kc. (Africa): 0330-0415 to Madagascar on 15,440 kc.: 0600-0658 on 15,420 kc. (to Mid East), 15,440 kc. (Madagascar); 0700-0750 on 15,440 kc. (Madagascar) and 15.420 kc. (W. Africa and N.A.); 0830-1015 to the Far East on 17,720 and 21,500 kc.; 1100-1300 to E. and S.E. Africa, Madagascar, Mauritius, and India on 11,970 kc.; 1315-1750 to Africa on 11,970, 11,725, 9625 and 5970 kc. (on 9625 kc. at 1400-1430); 1800-2200 on 11,725 kc. (N.A.) and 9625 kc. (to S.A. with s/off at 2015). English newscasts are given at 0015, 0330, 0600, 0700, 0930,

### SHORT-WAVE ABBREVIATIONS

BBCing Corporation X—Distance DX-DX—Distance Eng.—English R.—Rauto IRC—International Reply S.A.—South America s/off—Sign-off kc.—Kilocycles kw.—Kilowatts L.A.-Latin America

-British BroadcastCorporation ORM—Station interference
Distance OSL—Verification
R.—Radio s/on—Sign-on xmsn—Transmission xmtr—Transmitter

1330, 1745, 2015, and 2145. "Paris Star Time" in Eng. is noted on Wednesdays at 2030-2100. (WPE1BM, WPE1TX, WPE2ACO, WPE8MS, WPE9DN, WPE9KM, WPEØEW, VE7PE1R, MAC, BD, TN, SW)

North Borneo-R. Sabah, Jesselton, carries an Eng. xmsn on 5980 kc. at 2330, 0600, and 0730. (WPE1BM)

Norway-Norsk Rikskringkasting carries "Norway This Week" in Eng. on 6130, 11,735, 15,175, 17,825, 21,670, and 25,900 kc. except as noted: at 0700-0725 to Far East, Japan, New Zealand and Eastern Australia; at 0900-0925 to Europe, and Indian Ocean areas (hot on 11,735 kc.); at 1200-1225 to Mid Atlantic areas (also on 9610 kc. but not on 11,735 kc.); and at 1900-1925 to S.A. This may also be heard at 2100-2125 to N.A. and at 0000-0025 (Mondays) to Western N.A., Pacific areas and East Africa on 6130, 9610, 11,735, and 15,175 kc. only. All xmsns are broadcast on Sundays except the ones to Western N.A. (WPE8MS, MA, LB)

Pakistan-Karachi carries Eng. to Turkey at 1315-1400 on 11,674 and 7010 kc. and to England at 1415-1500 on 7010 kc. (formerly 15,205) and 9705 kc. (WPE6FT, WPE $\emptyset$ AE, BR)

Poland-Warsaw is scheduled to N.A. in Eng. at 0630-0700 and 0730-0830 on 17,800, 15,275, and 15,120 kc., and at 1930-2030 and 2130-2230 on 17,800, 15,275, and 11,815 kc. (WPE3IZ, WPE4FY, WPE9DN, JC, AM, NW, and RW)

Rumania-Bucharest carries Eng. to N.A. at 2030-2100 and 2130-2200 on 7195 kc. and at 2330-0000 on 11,937 and 9570 kc. (WPE9DN)

Sierra Leone-Freetown was noted on 3316 kc. at 0140 s/on; Eng. local news at 0144 and native language from 0150. (WPEØEH)

South Africa-Paradys has been noted on 25,800 kc. in Eng. at 1100-1300 and on 3316 kc. around 2330, dual to 4810 kc. Eng. news at 0000. The Afrikaans Service is tuned on 3376 and 4895 kc. with opening at 2330. (WPE1TT, WPE3NF)

Sweden-Stockholm has Eng. as follows: to

The Top Technical Reference To High Fidelity Is Yours For Only \$1.00!

## 1960 HI-FI ANNUAL & AUDIO HANDBOOK

Now on sale at newsstands and electronic parts stores or order by coupon today!

If you're a man with a background in electronics theory and you know your way around hi-fihere's a perfect workshop companion! It's the all new 1960 Edition of the HI-FI ANNUAL & Audio Handbook that will provide you with the latest available technical information. And its cost-just \$1.00.

You'll find over 30 big, definitive articles-prepared under the supervision of the Editors of ELECTRONICS WORLD. Gives you five big sections

- STEREO
- AMPLIFIERS AND PREAMPLIFIERS
- LOUDSPEAKERS AND ENCLOSURES
- FM. TAPE RECORDERS AND **RECORD CHANGERS**
- PLUS GIANT COLOR FOLD-OUT SECTION ON SOUND



Ziff-Davis Publishing Company Department PE119 434 S. Wabash Avenue Chicago 5, Illinois

Please send me a copy of the 1960 Hi-Fi ANNUAL & AUDIO HANDBOOK, I enclose \$1.00 plus 10¢ to cover mailing and handling charges. (Canada and Foreign \$1.25 plus 10¢ postage).

NAME	
ADDRES	s
CITY	ZONE — STATE



maybe you've seen such quality before but

never at these low prices

STEREO COMPONEN

Engineered by one of the nation's foremost independent phonograph manufacturers. These new high fidelity stereo components represent this firm's vast engineering and production experience.



SONIC CUSTOM-CRAFT S-200 12 watt stereo, master control center and dual amplifiers. 6 watts per channel develops 24 watts of peak power. Frequency response, ± 1.5 db from 50 to 15,000 cps. Total harmonic distortion, less than 2% at full rated output. Stereo or monophonic inputs. Internal audible stereo test signal for channel and speaker balance adjustment. 9 separate front-panel controls. 4, 8 and 16 ohm outputs for single, double, or triple audiophile net with enclosure \$49.95



SONIC CUSTOM-CRAFT 5-100 low-priced hi-fi 10 watt stereo, master control center, and dual amplifiers. 5 watts per channel develops 20 watts

of peak power. 50 to 15,000 cps response with less than 5% of total harmonic distortion at full rated power. Hum and noise, 45 db below maximum rated power. 4 stereo or monophonic inputs. 8 ohm outputs for single or double operation. audiophile net with enclosure \$34.95



SONIC CUSTOM-CRAFT MODEL 19 FM-AM TUNER Super-sensitive tuner features drift-free automatic frequency

reatures drift-free automatic frequency control performance and 3-gang tuning capacitor for optimum selectivity. Sensitivity-FM 5 µv for 30 db quieting. Total harmonic distortion at rated output, less than 1.5%. Selectivity bandwidth at 6 db point: FM 200 kc, AM 9 kc. Frequency response, FM ± 2 db of standard de-emphasis curve, AM 20 to 9,000 cps. Function switch AM, FM or FM-AFC. audiophile net less cabinet \$79.95

MODEL 19C with handsome genuine mahogany cabinet, audiophile net \$99.95

sudiophile net \$99,95

SONIC CUSTOM-CRAFT \$-400 (pictured above) Quality combination 40 watt stereo amplifier, master control center, and transistorized pre amplifier. 20 watts per channel delivers 80 watts of peak power. Frequency response, flat from 20 to 20,000 cps ± 0.5 db. Less than 1% total harmonic distortion at full rated output. Built-in stereo test signal to adjust channel and speaker balance as well as speaker phasing. Sonic Stereo Monitor, a precision meter shows when both channels are properly balanced. B inputs and 9 front panel controls handle any program source. 4, 8, and 16 ohm outputs for single, double or triple channel operation.

audiophile net with enclosure \$99.95 audiophile net with enclosure \$99.95

at your local hi-fi dealer, or write PE-11 SONIC INDUSTRIES, INC. 19 Wilbur Street, Lynbrook, N. Y.

#### OR CLEARANCE SALE!!!

2	2N256 2 for 2N176 2 for 2N234A 2 for	\$1.99 4.49 2.89
e	1N48 Diodes2 for 1N64 "2 for	\$ .59 .59
. 1.09	75 Ma. Sel. Rect.2 for 300 Ma. " ,2 for	.99 1.79
vor 1.89	500 Ma. " " ,2 for	1.99

Voltage Variable Capacitor-Herm. Scaled

1 Voltage Variable Capacitor-Herm. Scaled
1 to 500 Megacycles-Peak 200 volts. Only 5 1.39

1 ransistor Radio-6 Transistors 2 Thermistors
1 ther Case-Earphone & Speaker-Long Life Bat
2 Only \$24.99

2 Deferal 402D3699 Bridge Rectifiers—
2 Each for Various Voltages & Applications
2 Only 5 69

GROVE ELECTRONIC SUPPLY CO.

103 W. BELMONT AVE.

CHICAGO 41, ILLINOIS Include 25¢ for Postage—or 50% Deposit, Balance C.O.D.

### EXPERIMENTERS AMATEURS HOBBYISTS

We are again reducing a large inventory of brand new vacuum tubes and this "get-acquainted" offer is limited to the stock on hand. All tubes in each assortment are different, and every tube is brand-spanking new.

10 electron tubes including 3" cathode ray tube only...\$1.95 15 including 5" CRT...\$2.95 20 including 7" CRT...\$3.95 All three of the above assortments for just...\$7.95

Order early and we will include in your assortment a special high voltage rectifier and famous WE-717-A tubes. Your order will be small COD charge. We have many anticipe with the property ment electronic surplus. much of it for sale at prices representing mere pennles on the dollar of cost.

WRITE FOR FREE GOVERNMENT SURPLUS BARGAIN BULLETIN

JOE PALMER

P. O. Box 6188 CCC

Sacramento, California

### ONE CENT SALE Buy One At Our Regular Low Price And Get The Second For Only 1c More

CITIZENS BAND TRANSMITTER (27 MC) chassis complete with crystal. 59,99 ca., two for \$10,00.
TRANSMITTER similar to above but with 5 wast RF stage instead of 1 wast. 516,99 ca. two for \$15,00.
CITIZENS BAND RECEIVER chassis tunable through all 22 channels. Complete with audio amplifer, \$9,99 ca. two for \$10,00.
AWATEUR BAND TRANSCEIVER (14-18 MC) chassis with dual VHF triodes AWATEUR BAND TRANSCEIVER (14-18 MC) chassis with dual VHF triodes COILE-4-all for addiophona. 59,99 ca. two for \$10,00.
COILE CORD 5 condustors 17 telephone cord. Extends to over 4 fs. .99 ca. two for \$10,00.

COLLED CORD 4 conductor 11° telephone cord. Extends to over 41s. 199 cs. two for \$1.00.

KIT OF PARTS for AM-FM VHF radio receiver. Tunable from 80-200 mc. which includes U.S. satellite frequencies. 35,99 cs. two for \$7.00.

SUPER SPECIAL: 25 wast, 30 to 40 mc. crystal controlled FM radiophone mobile transmitter with 8 tubes and dynamotor power supply. Orig. cost over \$300.00. Can be converted to Citizens Band, Used good condition \$24,99 cs. two for \$25.00 F.O.B. Hollis N.Y.

LIMITED QUANTITY—NO LITERATURE OR CATALOG Remit in full. Include sufficient postage. No C.O.D.'s.

VANGUARD ELECTRONIC LABS. Box 12-E11 Polids, 23, N. Y.

### **NEW SILICON 500MA RECTIFIERS**

Input Working Range RMS/ACV Res. or Cap.

rms/p 35/50 36¢		1ms 'piv 70 / 100 54¢	140/200 63c	210/300 81¢	
rms/p 280/46 .99	00	rms plv 350/500 \$1.25	rms/piv 420/600 \$1.60	rms/piv 490/700 \$1.90	
rms/p 560/8	00	rms/piv 630/900 \$2,40	rms/plv 700/1000 \$3.25	rms/plv 770/1100 53.90	

Example: 140V at 500Ma each 63¢ less 20% on \$10 orders or 20 for \$10 PPD. Buy Quy Deduct 20% on \$10 orders. Use in Bridge or C.T. up to 750ma DC. Postpaid 48 states order \$10.

"TAB" IIIPW LIBERTY ST. N. Y. 6, N. Y.

### ADVERTISER'S INDEX

751		~ "	10	-117 -
ADVERTISER	PA	GΕ	NO.	ADY
Aeronetics International			.110	McG
Allied Radlo				Mic
American Basic Science Club	2n	d C	over	Mid
Amperex Electronic Corp				Mil
Arkey International				Mos
Bailey Technical Schools				Nat
Bell Sound Division				Nati
Bigelow Electronics				New
Blonder-Tongue Laboratories				Olso
Brooks Radio & TV Corp				Orr
				Paci
Burstein-Applebee Co				Pac
Capitol Radio Engineering Institute				
Century Electronics Co., Inc.				Pali
Chickasha Electronics				Peri
Cisin, Harry G				Pete
Cleveland Institute of Electronics				Phil
Columbia Products Co., Inc., R				Pict
Cosmos Industries			.127	Pop
Coyne Electrical School			9	Pop
				Port
DeVry Technical Institute				Pro
Electrocoustic Corp.				RC/
Electronics Book Service				Rad
Electrophono & Parts Corp.				Rad
Esse Radio Co				Ree
Garfield Co., Inc., Oliver				Reg
General Cement Mfg. Co				Rek
General Electric Co				Rev
Globe Electronics				Rin
Gonset				
Grantham School of Electronics			.116	See
Gray High Fidelity Division			. 30	Sem
Greeniee Tool Co				
Grove Electronic Supply Company			.126	Son
Hallicrafters				
Heath Company82, 83, 84	, 85	, 8	6, 87	Son
Hershell Radio Co			.115	Spr
HI FI Annual & Audio Handbook				
HI FI Directory & Buyers Guide				
Hy-Gain Antenna Products Co				
I. D. E. A. Inc				
Indiana Technical College				
Instructograph Company				
International Correspondence Schools				
International Crystal Mfg., Co., Inc				
Johnson Company, E. F			102	Val
Kester-Solder Company				Var
Key Electronics Co				3/
Kuhn Electronics				941.4
L. B. Electronics			1U4	
Lafayette Radio				
Lincoln, Martin				
Lincoln, marun				, ,,,,,,,,,,,,,,,,,,,,,,,,,,,,,,,,,,,,,

ADVERTISER	PAGE NO.
McGraw-Hill Book Co	5
Micro Electron Tube Co,	119
Midway Company	
Milwaukee School of Engineering	
Moss Electronics, Inc	
National Radio Institute	
National Schools	
New World Lab	
Olson Radio Warehouse	
Orr Industries, Inc	
Pacific International University	
Paco Electronics Co., Inc	
Palmer, Joe	
Permoflux	
Peterson Radio Company	
Phila. Wireless Technical Institute	
Picture Tube Outlet	
Popular Electronics Subscriptions	109
Popular Electronics Upcoming Contents	
Port Arthur College	
Progressive "Edu-Kits" Inc.	
RCA Institutes, Inc.	
Radio Shack Corp	
Rad-Tel Tube Co	
Reeves Soundcraft Corp	
Rego Shows	
Rek-O-Kut Company	
Reynolds Metals Co	
Rinehart & Co., Inc.	
Rockbar Corporation	
Scott, H. H.	
Semiconductors Inc.	
Sleep-Learning Research Assoc	
Sonic Industries	
Sonotone Corp	
Springfield Enterprises	
Surplus Center	
"TAB"	
Texas Crystals	
Tri-State College	
Tru-Vac Electric Company	
U. S. Air Force	
University Loudspeakers, Inc.	
Valparaiso Technical Institute	
Van Nostrand and Company, Inc., D.	
Video Electronics Co	
Western Radio	
World Radio Laboratories	
WOULD DANIE LEDUCATORIUS	

Far East at 0730-1515 and to S. Asia at 0945-1015 on 17,840 and 15,240 kc.; to Mid East at 1115-1145 on 15,240 and 11,705 kc.; to Africa at 1245-1315 on 15,240 kc. and at 1445-1515 on 11,705 kc.; and to Europe at 1530-1600 on 7210 kc. Also, to Eastern N.A. at 0900 and 2045 and to Western N.A. at 2215 on 17,840 and 11,810 kc. (WPE5AG, WPE9IP, DS)

Switzerland-Berne is now operating on 21,605 kc. at 0945-1130 to India and Pakistan. (WPE6EZ)

Tahiti-Papeete, 6135 kc., has not carried Eng. since last spring and no plans are being made to resume it. It would appear that sev-

#### SHORT-WAVE CONTRIBUTORS

SHORT-WAVE CONTRIBUTORS

Jerry Berg (WPE1BM), W. Hartford, Conn.
David Gale (WPE1TT), Winchester, Mass.
Robert Fink (WPE2TX), Providence, R. 1.
Paul Buer (WPE2ACO), Harrison, N. Y.
Norman Styer (WPE3AA), Elverson, Pa.
Dan Metro (WPE3DS), McKeesport, Pa.
Herbert Campbell (WPE3DS), McKeesport, Pa.
Herbert Campbell (WPE3DS), Baltimore, Md.
Algie Adams (WPE3BNF), New Castle, Del.
Bruce Wrinkle (WPE3UZ), Baltimore, Md.
Algie Adams (WPE4BR), Roanoke, Va.
Jim Maynard (WPE4BC), Lexington, Ky.
Robert Berg (WPE4OG), Norfolk, Va.
William Bing (WPE5AG), New Orleans, La.
August Balbi (WPE6CE), San Diego, Calif.
J. Art Russell (WPE6EZ), San Diego, Calif.
J. W. Bunning (WPE5AG), New Orleans, La.
August Balbi (WPE6EZ), San Diego, Calif.
J. W. Bunning (WPE5BMS), Dayton, Ohio
Mike Kander (WPE8MS), Dayton, Ohio
Mike Rossman (WPE9BMS), Joliet, Ill.
J. P. Arendt (WPE9DN), Aurora, Ill.
Robert Frey (WPE9IP), Kiles, Ill.
A. R. Niblack (WPE9BM), Vincennes, Ind.
John Beaver (WPE9BM), Vincennes, Ind.
John Beaver (WPE9BM), Wheat Ridge, Colo.
Dick Schreiber (WPE9EH), Wheat Ridge, Colo.
Dick Schreiber (WPE9EH), Rampstead, Que.
David Bennett (VE7PE1R), Richmond, B. C.
Middle Eastern Correspondent (ZC4PE1A)
George Alfman (GA), Norwich, Ohio
Michael Amos (MA), South Lyon, Mich.
Larry Belock (LB), Williamsport, Pa.
Ross Brownell (RB), Vancouver, B.C.
Drayton R. Cooper (DC), Edisto Island, S. C.
Doug R. Chapman (DRC), Dayton, Ohio
Joseph Carr (UC), Arlington, Va.
Bob Dritz (BD), Chicago, Ill.
Algis Kaupas (AK), Garden City, Mich.
Billy Mac Donald (MAC), Scottsdale, Ariz.
Mike McAlister (AM), Pomona, Calif.
Tommy Natkin (TN), Stamford, Conn.
Bernard Rachlin (BR), Ottawa, Ont.
Bruce Skogen (BS), Vicenza, Italy
Dan Scanhon (DS), Lawndale, Calif.
Stephen Stanic (SS), Montreal, Que.
Jon Wilkinson (JW), Chicago, Ill.
Nicholas Warburton (NW), Westfield, N. J.
Robert Wilson (RW), Woodbury, N. J.
Steve Wilhelm (SW), Great Neck. N. Y.
DXplorers Radio Association (DXRA) DXplorers Radio Association (D World Radio Handbook (WRH) (DXRA)

eral DX'ers have actually been tuned to VLT6, Port Moresby, New Guinea, 6130 kc., when they reported hearing the purported 0230-0245 Eng. xmsn. (WPEOAE)
Tunisia—R. Tunis, 7210 kc., is operating at

0130-0330 in Arabic and French, with French news at 0135 and 0215. (WPE1BM, WPE3NF, WPE6CW, DXRA)

Vatican City-Vatican Radio has Eng. on 15,120 and 21,515 kc. on Mondays, Wednesdays, and Saturdays from 1100 to S. Asia. English is also noted at 1315-1329 on 15,120. 11,685, and 9646 kc. (WPE3AA, WPEØAE, VE2PE1A, BR, SS) -30-

### BUY IT!—I can't even pronounce it!




### "ah!" ELECTROSTATIC TRANSDUCER...

the 2-in-1 mid-range and super tweeter that brings out "hidden sound" your present cone or piston-type speaker cannot capture!

Make it easy on yourself. Just ask for the "AH!" Speaker and we promise you'll hear sounds you never believed possible with your present Hi-fi set-up. Your conventional tweeter cannot and does not give you complete high frequency response, due to its inability to recover quickly enough from abrupt frequency change. The AH! electrostatic transducer, of course, is based on a completely new electronic principle and reacts instantaneously to all frequency change-no matter how abrupt-so, areas of "Hidden Sound" are revealed with the "AH!". Just one minute of your listening time at your dealer's will convince you.

The 2-in-1 AH! is a mid-range and super tweeter to give you full response from 600 cps to past the limit of audibility. And, the AH! is complete. Nothing else to buy-R/C crossover network and AC power are built in. To prove our confidence in AH's superior quality we guarantee the elements for 5 full years.

> Only 49.95



Send for FREE booklet "8 unusual Hi-Fi and stereo arrangements with the AH!" Complete with schematic diagrams and wiring instructions.

### Cosmos Industries, Inc.

31-28 Queens Blvd., Long Island City I, N.Y.

### **ELECTRONICS MARKET PLACE**

ger word. Minimum 10 words prepaid. January issue closes November 4th. Send order and remittance to POPULAR ELECTRONark Ave., New York 16, N. Y.

### FOR SALE

ELECTRONIC Surplus Monthly. Wholesale and retail. 12 issues, \$1.00. Box 784, Wash. 4, D. C.

GOVERNMENT Surplus Receivers, Transmitters, Snooperscopes, Parabolic Reflectors, Picture Catalog 10¢. Meshna, Malden 48, Mass

TRADE-IN Television Sets \$9.95 Plus Shipping. Jones TV, Sanatoga, Pa.

TELEVISION & Radio Tubes, Parts and Supplies. Guaranteed. Hi-Quality Tube Co., Inc., 284 Lafayette St., Rahway, New Jersey.

TUBES.—TV, Radio, Transmitting and Industrial Types at Sensibly Low Prices. New, Guaranteed 1st Quality Top Name Brands Only. Write for Free Catalog or Call Walker 5-7000. Barry Electronics Corp., 512 Broadway, New York 12N, N. Y.

DIAGRAMS for repairing radios \$1.00, Television \$2.00. Give make, model. Diagram Service, Box 672-PE, Hartford 1, Conn.

FM TUNERS, 88-108 megacycles, 4 tubes complete, \$14.95. Grutman, 1 E. 167 St., N. Y. 52, N. Y.

PROFESSIONAL Electronics Projects—Organs, Timers, Counters, Intercoms, etc.—\$1 each. List Free. Parks, Box 1665, Lake City, Seattle 55, Washington.

TRANSISTOR and printed circuit board for ministure radio, parts list, instructions \$1.65 postpaid. Free brochure on custom made printed circuit boards. Electronic Aids, Box 137,

Stamford, Conn.

GOVERNMENT Sells: Surplus Electronics; Test Equipment; Oscilloscopes; Transceivers; Jeeps; Boats; Aircrafts; Misc.—Send For U.S. Depot Directory & Procedure \$1.00—"Government Surplus Sales," Box 425-PE, Nanuet, N. Y.

METAL Locator Kits and Assembled Models from \$39.90. Transistorized and Underwater Models Available. Free Catalog. Electronics Applications, Dept. E, Box 8, Arlington 10, Virginia.

BARGAINS galore! Electric motors, magnet wire, insulation, motor parts, instruction manuals. Catalog 10¢. Modern, Box 8715, Kansas City 14, Mo.

BOOK—200 Electric Stunts \$1. Spectroscope \$3. DeCutting, 26278 Arastradero, Los Altos, Calif.

1.B.M. Electric Typewriters \$49.95. Continental Distributors, Box 71, Temple City, California.

ELECTRICIANS! Bend conduit easily, correctly. Latest "Simplified System" \$3.00. William Goforth, Box 455A, Clarksville, Tenn.

POLICE Calls from Car Radio with this precision designed, transistorized converter. Simple Installation Requires No Internal Connections. State frequency. \$29.95. Free brochure. Robin Radio, 13229 Red Fern, Dallas 30, Texas.

2-METER Springfield Walkie Talkies for Sale. Lattanzi, Brockton, Pa.

WALKIE-TALKIE, Citizen's band portable radiotelephone for \$20.00. Plans \$1.00. U. S. Electronics, 7400 Jackson, Birmingham, Michigan.

RADIO, T.V. Amateur Repairs. New 23/4"x43/4"—6 Transistor Pocket Radios completely assembled in cast with speaker and ear jack. Need slight adjustment. Retail for \$39.95. Parts value \$14.00. \$7.50 each. 3 for \$21.00. 25% deposition and C.O.D.'s. Postage prepaid on advance payment. Cees Trading Co., Inc., 1344 S. Halsted, Chicago 7, III.

RADIO & TV Tubes at Manufacturers' Prices! 100% Guaranteed! Brand New! No re-bands or pulls! United Radio, Box 1000, Newark, N. J.

NEW! "10 Tested Crystal Set Plans"—25¢, with Transistor experlments, catalog. Laboratories, 1131-L Valota, Redwood City, California.

CRYSTAL radio kit \$1.00; Preassembled \$1.25; Phone \$1.75; catalogue. Clearco Crystal Company, 2966 N. 4th, Milwaukee, Wisconsin.

COMPLETE TV sound cut-off kit; install yourself, \$2.00 prepaid or C.O.D. Warren, 106 E. 46th, Austin 5, Texas.

### WANTED

CASH Paid! Sell your surplus electronic tubes. Want unused, clean transmitting, special purpose, receiving, TV types, magnetrons, klystrons, broadcast, etc. Also want military & commercial lab test and communications gear. We swap too, for tubes or choice equipment. Send specific details in first letter. For a fair deal write, wire or telephone: Barry, 512 Broadway, New York 12, N. Y. WAlker 5-7000.

CASH for used short-wave Ham Receivers, Transmitters and Accessories. Treger, W91VJ. 2023 N. Harlem Ave., Chicago 35, TUxedo 9-6429.

CYLINDER and old disc phonographs. Edison Conqueror, Idelia, and Oratorio models. Berliner Gramophones and Zono-o-phones, Columbia cylinder Graphophones, and Coin-operated cylinder Phonos. Want old catalogues and literature on early phonos prior to 1919. Will pay cash or trade late hi-fi components. Popular Electronics, Box 50, 1 Park Ave., New York 16, N. Y.



RECORDERS, Hi Fi. Free Wholesale Catalogue. Carston, 125-P East 88, N.Y.C. 28.

DISGUSTED with "HI" Hi-Fi Prices? Unusual discounts on your High Fidelity Requirements. Write Key Electronics, 120 Liberty St., New York 6, N. Y. EVergreen 4-6071.

FOR Garrard 88 and 98: make your own "Record Repeater," an easily made accessory that repeats a record at will. Complete instructions: \$1.00. Audio Fidelite, 176 Saint-Charles, Jonquiere, Que., Canada.

### **BUSINESS OPPORTUNITIES**

RADIO Parts Stores and Hi-Fi Salons! Someone "borrowing" your personal copy of Popular Electronics each month? You ought to be taking advantage of Popular Electronics' convenient re-sale plan. Sell copies in your store. . . perform a good service for your customers . . with no risk involved. For details, write: Direct Sales Department, Popular Electronics, One Park Avenue, New York 16, New York.

### TAPE & RECORDERS

HIGHEST Trade-In Allowances Toward Ampex, Concertone, Crown, Ferrograph, Presto, Pentron, Components. Accessories. Catalog. Boynton Studio, 10-PE Pennsylvania, Tuckahoe, N. Y.

RECORDS From Your Tapes, LP's—78's—45's 12 inch LP— \$6.00; 3/\$15.00. I. M. P., Box B, 1266 Oak Bluffs, Mass.

RECORDERS, Tapes, HiFi Components, Four Track Stereo Replacement Heads. Catalogue, Efsco, 270-P Concord, West Hempstead,

TAPE Recorders, Recording tape, Bell tape decks, hi-fi equipment, Norelco speakers. We Will Not Be Undersold! Send for our discount catalog and see why! Commissioned Electronics, 1776 Columbia Road, Washington, D. C.

TAPE Recorders, Hi-Fi Components, Sleep Learning Equipment, Tapes. Unusual Values. Free Catalog. Dressner, 69-02F, 174 St., Flushing 65, N. Y.

### **PLASTICS**

NEW Liquid Casting Plastic, clear colors. Embed real flowers, minerals, biological specimens, delicate instruments, electronic parts. Also cold-setting resin and fiberglass for laminating, casting, molding, coating. Manual 25¢. Castolite, Dept. M-108, Woodstock, Illinois.

ENGRAVED Plates, Metal and Plastic Panels. Send Sketch for price. Baumco, 925 11th St., N.W., Washington 1, D. C.

### INSTRUCTION



DETECTIVE Profession. Home Study. Badge, Certificate, Future. Box 41197-AG, Los Angeles 41, California.

ALGEBRA or Calculus, Powerful Modern Mathematics, Easy Practical Lessons, First Four \$1, Mathco, 4256-8 Minmor, Cincinnati 17, Ohio.

LEARN While Asleep, Hypnotize with your recorder, phonograph or amazing new Electronic Educator endless tape recorder. Catalog, details free. Sleep-learning Association, Box 24-ZD, Olympia, Washington.

TV-Fringe Area? Build Your Own Antenna. Works Where Others Fail. Proven, Hundreds in Use. \$2.50 for Complete Drawings & Instructions. To: "Antronics," 134 Birch Ave., Hawthorne, Calif

ATTENTION "Citizen Banders." Citizen Band Vertical Beam. Build Your Own. Complete Instructions \$2.50. To: "Antronics," 134 Birch Ave., Hawthorne, Calif.

SENSATIONAL Discovery—Any normal human has ability to do job of Electronic device, without electric power. Nothing to buy. Dollar brings complete detailed instructions. Satisfaction guaranteed. Stillwater, Box 337, Morris Plains, New Jersey.

COMPLETE Correspondence Course in Radio, TV, & Electronics. Only 12 sections. Includes 1st Class License Prep. Very low rates. Ascot School of Electronics, Box 29092, Los Angeles 29, Calif

"X-RAY Eyes." Entire course. Adults. \$3. Satisfaction or refund. Clarion, Box 9309-X8, Chicago 90.

HAVE siren burglar alarm in your car! Instructions—diagrams \$1.00. Ryco, 15402 Corkhill, Maple Heights 37, Ohio.

TELEPHONE Extension in your car. Answer your home telephone by radio from your car. Complete diagrams and instructions \$1.25. C. Carrier Co., 5880 Hollywood Blvd., Hollywood 28, Calif.

EAVESDROP With a pack of digarettes. Miniature transistorized radio transmitter. Complete diagrams and instructions \$1.25. C. Carrier Co., 5880 Hollywood Blvd., Hollywood 28, Calif.

POLICE Radar Detector. Stop before those radar speed traps. Foolproof, legal system. Complete diagrams and instructions \$2.75. C. Carrier Co., 5880 Hollywood Blvd., Hollywood 28, Calf.

BE a Spy! Correspondence course in whre tapping, bugging, recording techniques, microphotography, invisible and remote photography, telescopic and aerial photography. Lessons in surveillance, tailing and use of equipment. Complete course \$22.50. C. Carrier Co., 5880 Hollywood Blvd., Hollywood 28, Calif.

STUDY To be a doctor of psychology, metaphysics, divinity or philosophy. Correspondence courses only. The Neotarian Fellowship, Desk 18, Kansas City 6. Mo.

LEARN world interlanguage endorsed by Unesco. Free lesson. Esperantist, Middleton, Wisconsin.

November, 1959

### **PATENTS**

SAVE High Fees. Apply for your patent yourself. New Kit now makes it easy. Free "Registration form." Miss Clare Ardun, 806 Wm. Penn Annex, Philadelphia 5, Penna.

### INVENTIONS WANTED

INVENTIONS wanted. Patented: unpatented. Global Marketing Service, 2420 77th, Oakland 5, Calif.

INVENTIONS wanted for immediate promotion. Patented; unpatented. Casco, 703 Bernley Building, Philadelphia 7, Penna.

### MISCELLANEOUS

METERS and test equipment repaired. Meter sales. Free list. Bigelow Electronics, P. O. Box 1, Bluffton, Ohio.

CANADIANS Heath, Eico Kits wired, tested. LW Electronics, Strathroy, Ontario.

IDENTIFY Your Equipment with personalized Decals. 50 Decals \$1.00. Robert Keran; 6620 East 79th Ave.; Derby, Colorado.

AMAZE your friends with simple-to-build binary device that will indicate their age. Plans and instruction 50¢, Kit \$7.95. Wired and Tested \$9.95. D&C Electronics, P.O. Box 824, Rome, N. Y.

### SHOPPING GUIDE Classified

A HANDY REFERENCE TO PRODUCTS AND SERVICES NOT NECESSARILY ELECTRONIC, BUT OF WIDE GENERAL INTEREST.

# PHOTOGRAPHY—FILM EQUIPMENT, SERVICES

OPTICAL Bargains—Request Free Giant Catalog "CJ." 120 pages —Astronomical Telescopes, Microscopes, Lenses, Binoculars, Kits, Parts. Amazing war surplus bargains. Edmund Scientific Co., Barrington, New Jersey.

ALASKA—Hawaii—Yosemite—or Yellowstone. Eight Colorslides \$1.00. Eddings, Roberts Avenue, Corning, N. Y.

FREE! Blackhawk's big sale cataleg 8mm., 16mm. movies, 2"x2" color slides. Biggest selection anywhere! Projectors, cameras, supplies—big discounts! Get free, every three weeks, 12-page newspaper size bargain list! Blackhawk Films, Davenport 24, lowa.

### STAMPS & COINS

A Real Bargain. Washington Bicentennial, complete set of 12 stamps, 25¢ with interesting approvals. Superior Stamp, Dept. 511, Box 53. Cathedral Station, New York 25, N. Y.

WARTIME Chrome V-ictory nickels with freedom torch and secret code inscriptions. \$1.30. KellIngton, 2859 W. 33rd., Van. 13, B. C.

POLYNESIA girl, Ryukyu lion, Chiang birthday, Czecho mushrooms. Israel musicians, Ghana Nkruma, only 10¢. Albums, catalogs, many others free our approvals buyers. Bell Stamp Service, PE9, Bell, California.

COMPLETE British Colony Set, with fine Foreign approvals for 10¢ postage. Orne, Pinehurst, Wash.

FREE United States Plate Block List. Atlantic Stamps, 45-PE Bromfield Street. Boston. Mass.

FREE! Colorful 215-Different Stamp Collection! With Adult, bargain approvals. Rush 10¢ postage. Philatelics, Dept. DE, New Paltz, N. Y.

100 DIFFERENT Stamps, 10¢ with approvals. Smith, 5081 Brooks, College Station, Texas.

60 DIFFERENT U. S. (30 Commemoratives) 25¢. No approvals. Seidenbergh, Appleton, Wisc.

### FOR SALE

FREE Fluorescent Bargain Catalog—Fixture kits, Fixtures, Circlines, Parts. Shoplite, 650 E Franklin, Nutley 10, New Jersey.

RUBBER Stamps—Print Sketch of wording desired; Baumco, 925 11th Street N.W., Washington 1, D. C. Remit \$1.00 per line of wording

PHONOGRAPH Records cheap, postpaid. Catalogue. Paramount, Box 2026-E, Pine Castle, Fla.

FREE catalog. Latest books. All subjects. Shorelands, Dept. E, Plaistow, N. H.

NOW'S Time for Profitable Weather-stripping. Write E-Z-On PE, 1009 Harvard Terr., Evanston, III.

CYPRESS Knees—For Lamps, arrangements, gifts. 10-16" sassorted \$5.75, postpaid, guarantee. Gipple's, DeLeon Springs, Florida.

HANDMADE Western Boots. Free Catalog. Apleta Boots, Box 815R, Apleta, Texas.

RUBBER Stamps, Made to order 3 Lines, name and address. Special \$1.00 Post Paid. Complete price list on request. D. J. Hemingway, 25 Oak Knoll Road, Natick, Mass.

### LEATHERCRAFT

FREE "Do-It-Yourself" Leathercraft Catalog. Tandy Leather Company, Box 791—D31, Fort Worth, Texas.

### **EMPLOYMENT INFORMATION**

JOBS Overseas! Janecek Development Co., 109 Hub Station, New York 55, N. Y.

OVERSEAS Employment. American Firms and United States Government. Comprehensive Job Information \$2.00. Foreign Opportunities, Box 172, Columbus 16, Ohio.

FOREIGN Employment Information—\$1. Parks, Box 1665A, Lake City, Seattle 55, Wash.

OVERSEAS American Jobs. High Pay. Men, Women. Transportation Paid. Free Information. Employment Headquarters, 79 Wall Street, Dept. E-1, New York 5.

### **BUSINESS OPPORTUNITIES**

GROW Mushrooms. Cellar, shed and outdoors. Spare, full time, year round. We pay \$4.50 lb. dried. We have 29,000 customers. Free Book. Mushrooms, Dept. 334, 2954 Admiral Way, Seattle, Wash.

VENDING Machines—No Selling. Operate a route of coin machines and earn amazing profits. 32-page catalog free. Parkway Machine Corporation, Dept. 12, 715 Ensor St., Baltimore 2, Md.

EARN extra money selling advertising book matches. Free samples furnished. Matchcorp, Dept. MD-119, Chicago 32, Illinois. EARN Big Weekly commissions soliciting delinquent accounts, No investment required. General Finance, Desk 21, Pickwick Bldg., Kansas City 6, Mo.

SELL Slide Rules to college students! Hoffman, 662-E, Passaic, New Jersey.

\$100 WEEKLY Mailing Our Circulars. Details 25¢. Horems Mailorder. Box 383-E. Bethpage, New York.

SELL new 2-Year Light Bulbs to homes, offices, factories. Burns 450% longer than ordinary bulbs or replaced free! "Guaranteed Profit Plan." Details free. Solar Electric Products, 366 Fifth Ave., Dept. 1124, New York.

MAKE \$25-\$50 Week, clipping newspaper items for publishers. Some clippings worth \$5.00 each. Particulars free. National, 81-DG, Knickerbocker Station, New York City.

EARN Money At Home raising fishworms for us! Backyard, garage, basement. We buy your crop! Inquire: Oakhaven—103, Cedar Hill, Texas.

### MISCELLANEOUS

SONGPOEMS And Lyrics Wanted! Mail to: Tin Pan Alley, Inc., 1650 Broadway, New York 19, N. Y.

"WINEMAKING: Beer, Ale Brewing." Illustrated. \$2.00. Eaton Books, Box 1242-C, Santa Rosa, California.

HIGHEST Cash For Old Gold, Jewelry, Gold Teeth, Watches, Diamonds, Silverware. Free Information. Rose Refiners, 29-PK East Madison, Chicago 2.

71,000 ADVERTISING Novelties, Fifteen samples—\$1.00. (Refundable.) Adelphia Specialty, 212 Yellowstone Rd., Plymouth Meeting, Pa.

FREE catalog. Costume jewelry parts. Supplies. Reasonable prices. Fast service. Guaranteed quality. Unique merchandise. Folson's, Box 52, Medford 55, Massachusetts.

"HYPNOTIZE . . . One word . . . One fingersnap," on stage. Satisfaction — or refund. \$2. Hypnomaster, Box 9309-S8, Chicago 90.

### coming soon...

The Big, Exciting RIGO

### HIGH FIDELITY MUSIC SHOWS

and displays of the very latest in hi-fi and stereo equipment!

- BUFFALO—Oct. 30, 31, Nov. 1. Statler Hotel
- SEATTLE—Nov. 6, 7, 8. New Washington Hotel
- PORTLAND, ORE.—Nov. 13, 14, 15 New Heathman Hotel
- PHILADELPHIA—Nov. 20, 21, 22 Benjamin Franklin Hotel

All shows open to the public Fri., Sat., Sun., 1 to 10 P.M.
Admission 75c, children free.

### RIGO Enterprises, Inc.

500 N. Dearborn St. . Chicago 10, III.




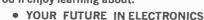
Chart your course in the exciting, ever-changing world of ELECTRONICS... with the brand-new edition of

### YOUR CAREER IN ELECTRONICS!

On sale now at your favorite newsstand, or use coupon below today!

Here's your chance to explore the field of the future—Electronics! Your Career In Electronics sums up the wonderful array of opportunities open to you, with informative articles, colorful charts, helpful tips...all geared to your own needs.

You'll enjoy learning about:



- ELECTRONIC CAREERS IN COMPUTERS, ARMED FORCES, AUTOMATION, PATENT LAW, STANDARD MEASUREMENTS, and much, much more
- HOW TO PLAN YOUR CAREER...SCHOOLING...JOB HUNTING
- HOW TO MAKE MONEY IN SPARE-TIME ELECTRONICS
- And many more authoritative, helpful features

Pick up your copy of the 1960 Edition
of Your Career In Electronics
now at your newsstand
or radio parts store—or order by mail
using handy coupon below. Only \$1.00

Ziff-Davis Publishing Company Department PE 119 434 S. Wabash Avenue Chicago 5, Illinois
Please send me a copy of the 1960 YOUR CAREER IN ELECTRONICS. I enclose \$1.00, the cost of YOUR CAREER IN ELECTRONICS, plus 10¢ to cover mailing and handling charges. (Canada and Foreign, \$1.25 plus 10¢ postage).
NAME
ADDRESS
CITYSTATE

# SHIPPED ON APPROVAL NO MONEY WITH ORDER — NO C. O. D.

SUPERIOR'S NEW MODEL 83

**ALL BLACK AND WHITE TUBES** 

From 50 degree to 110 degree types —from 8" to 30" types.

—from 8" to 30" types.

• Model 83 is not simply a rehashed black and white C.R.T. Tester with a color adapter added. Model 83 employs a new improved circuit designed specifically to test the older type black and white tubes and all color picture tubes. • Model 83 provides separate filament operating voltages for the older 6.3 types and the newer 8.4 types. • Model 83 employs a 4" air damped meter with quality and calibrated scales. • Model 83 properly tests the red, green and blue sections of color tubes individually—for each section of a color tube contains its own filament, plate, grid and cathode. • Model 83 will detect tubes which are apparently good but require rejuvenation. Such tubes will provide a picture seemingly good ently good but require rejuvenation. Such tubes will provide a picture seemingly good

**ALL COLOR TUBES** 

Test ALL picture tubes—in the carton out of the carton-in the set!

out of the corton—in the set!
but lacking in proper definition, contrast
and focus. To test for such malfunction,
you simply press the rej. switch of Model
83. If the tube is weakening, the meter
reading will indicate the condition. eRejuvenation of picture tubes is not simply
a matter of applying a high voltage to the
filament. Such voltages improperly applied
can strip the cathode of the oxide coating
essential for proper emission. The Model 83
applies a selective low voltage uniformly to
assure increased life with no danger of
cathode damage. cathode damage.

Housed in handsome portable
Saddle Stitched Texon case—
complete with sockets for all
black and white tubes and
all color tubes. Only

Model 83-C.R.T. Tube Tester Total Price \$38.50

(3)

6 1

9

Terms: \$8.50 after 10 day trial, then \$6.00 monthly for 5 months if satisfactory. Otherwise return, no explanation necessary.

Superior's New Model TV-50A GENOMETER

## Signal Generators in One!

...\$47.50

**√** R.F. Signal Generator for A.M. **√** Bar Generator

**V** R.F. Signal Generator for F.M. **V** Cross Hatch Generator **√** Audio Frequency Generator

**V** Color Dot Pattern Generator

**√** Marker Generator

This versatile All-Inclusive GENERATOR Provides ALL the Outputs for Servicing:

A.M. Radio • F.M. Radio • Amplifiers • Black and White TV · Color TV

R. F. SIGNAL GENERATOR: The Model TV-50A Genometer provides complete coverage for A.M. and F.M. alignment. Generates Radio Frequencies from 100 Kilocycles to 60 Megacycles on funda-mentals and from 60 Megacycles to 180 Megacycles on powerful harmonics.

VARIABLE AUDIO FREQUENCY GEN-ERATOR: In addition to a fixed 400 cycle sine-wave audio, the Model TV-50A Genometer provides a variable 300 cycle to 20,000 cycle peaked wave audio signal.

BAR GENERATOR: The Model TV-50A projects an actual Bar Pattern on any TV Receiver Screen. Patterns will consist of 4 to 16 horizontal bars or 7 to 20 vertical bars.

Total Price.

tian necessary.

Model TV-50A GENOMETER

\$6.00 monthly for 6 months if sotis-

foctory. Otherwise return, no explano-

CROSS HATCH GENERATOR: The Model TV-50A Genometer will project a cross-hatch pattern on any TV picture tube. The pattern will consist of non-shifting, horizontal and vertical lines interlaced to provide a stable cross-hatch effect.

MARKER GENERATOR: The Model TV-50A includes all the most frequently needed marker points. The following markers are provided: 189 Kc., 262.5 Kc., 456 Kc., 600 Kc., 1000 Kc., 1400 Kc., 1600 Kc., 2500 Kc., 3579 Kc., 45, Mc., 5 Mc., 10.7 Mc., (3579 Kc. is the color burst frequency).

DOT PATTERN GENERATOR (FOR COLOR TV) Although you will be able to use most of your regular standard equipment for servicing Color TV, the one addition which is a "must" is a Dot Pattern Generator. The Dot Pattern projected on any color TV Receiver tube by the Model TV-50A will enable you to adjust for proper color convergence.

The Model TV-50A comes absolutely complete with shielded leads and operating instructions. Only

We invite you to try <u>before</u> you buy any af the models described on this and the following pages. If after a 10 day trial you are campletely satisfied and decide to keep the Tester, you need send us only the down payment and agree to pay the balance due at the monthly indicated rate. NO INTEREST OR FINANCE CHARGES ADDED!

If not completely satisfied, you are privileged to return the Tester to us, cancelling any further obligation.

MOSS ELECTRONIC, INC.

Dept. D-675 3849 Tenth Avenue, New York 34, N. Y.

PRINTED IN U.S.A.

# TRY FOR 10 DAYS

before you buy!

Model 82A-Tube Tester

Terms: \$6.50 after 10 day trial, then \$6.00 monthly for 5 months if satisfactory. Otherwise re-

turn, no explanation necessary.

**Total Price** 

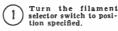
00 0.0.0

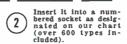
\$36.50

then if satisfactory pay in easy, interest free, monthly payments. See coupon below.

Superior's New Model 82A truly do-it-yourself type

### TEST ANY TUBE IN 10 SECONDS FLAT!





Press down the quality button -3

THAT'S ALL! Read emission quality direct on bad-good meter scale.

#### **FEATURES:**

• Tests over 600 tube types. • Tests OZA and other gas-filled tubes. • Employs new 4" meter with sealed air-damping chamber resulting in accurate vibrationless readings. • Use of 22 sockets permits testing all popular tube types and prevents possible obsolescence. • Dual Scale meter permits testing of low eurrent tubes. • 7 and 9 pin straighteners mounted on panel. • All sections of multi-element tubes tested simultaneously. • Ultra-sensitive leakage test circuit will indicate leakage up to 5 megohms. megohms.

Production of this Model was delayed a full year pending careful study by Superior's en-gineering staff of this new method of testing gineering star of this new method of testing tubes. Don't let the low price mislead you! We claim Model 82A will outperform similar looking units which sell for much more—and as proof, we offer to ship it on our examine before you buy policy.

Model 82A comes housed in handsome, portable, Saddle-Stitched Texon case. Only ....

\$36<sup>50</sup> Net

Superior's

R ı

ı

ı

#### **STANDARD PROFESSIONAL**

### New Model

- Tests all tubes, including 4, 5, 6, 7, Octal, Lockin, Hearing Aid, Thyratron, Miniatures, Sub-miniatures, Novals, Subminars, Praximity Fuse Types, etc.
- Uses the new self-cleaning Lever Action Switches for individual element testing. All elements are numbered according to pin-number in the RMA base numbering system. Model TW-11 does not use combination type sockets. Instead individual sockets are used for each type of tube. Thus it is impossible to damage a tube by inserting it in the wrong socket.
- · Free-moving built-in roll chart provides complete data for all tubes. Printed in large easy-to-read type.

NOISE TEST: Phono-jack on front panel for plugging in either phones or external amplifier detects microphonic tubes or noise due to faulty elements and loose internal connections.

EXTRAORDINARY FEATURE
SEPARATE SCALE FOR LOW-CURRENT
TUBES Previously, on emission-type tube testers, it has been standard practice to use one scale for all tubes. As a result, the calibration for low-current types has been restricted to a small portion of the scale. The extra scale used here greatly simplifies testing of low-cur-

rent types.
Housed in hand-rubbed oak \$4750
Net cabinet



#### Model TW-11-Tube Tester **Total Price** \$47.50

Terms: \$11.50 after 10 day trial, then \$6.00 monthly for 6 months if satisfactory. Otherwise return, no explanation necessary.

We invite you to try before you buy any of the models described on this page, the preceding page and the following pages. If after a 10 day trial you are completely satisfied and decide to keep the Tester, you need send us only the down payment and agree to pay the balance at the monthly indicated

### NO INTEREST OR FINANCE CHARGES ADDED!

If not completely satisfied, you are privileged to return the Tester to us, cancelling any further

# SEE OTHER

CUT OUT AND MAIL TODAY!

MOSS	ELECTR	ONIC,	INC.						
Dent	D-675	3849	Tenth	Ave	New	York	34.	N.	Y.

Please send me the units checked on approval. If completely satisfied I will pay on the terms specified with no interest or finance charges added. Otherwise, I will return ofter a 10 day trial positively cancelling all further abligation.

- Model 83 . Total Price \$38.50 \$8.50 within 10 days. Balance \$6.00 monthly for 5 months.
- Model TV-50A .. Total Price \$47.50 \$11.50 within 10 days. Balance \$6.00 monthly for 6 months.
- ☐ Model TW-11 ....Total Price \$47.50 \$11.50 within 10 days. Balance \$6.00 monthly for 6 months.
- ☐ Model 82A...Total Price \$36.50 \$6.50 within 10 days. Balance \$6.00 monthly for 5 months.
- Model 77 Total Price \$42.50 \$12.50 within 10 days. Balance \$6.00 monthly for 5 months.
- Model 79 Total Price \$38.50 \$8.50 within 10 days. Balance \$6.00 monthly for 5 months.

Name	 	 	
Address	 	 	

Zone. ....State....

All prices net, F.O.B., N. Y. C.

# SHIPPED ON APPROVAL NO MONEY WITH ORDER — NO C. O. D.



Model 77-VACUUM TUBE VOLT-

METER. Total Price...\$42.50 Terms: \$12.50 after 10 day trial, then \$6.00 monthly for 5 months if satis-METER. foctory. Otherwise return, no explonation necessary.



Model 79-Super Meter

**Total Price** 

\$38.50

Terms: \$8.50 after 10 day trial, then \$6.00 monthly for 5 months if satisfactory. Otherwise return, explanation necessary.

### New Model 77

WITH 6'' FULL-VIEW Compare it to any peak-to-peak V. T. V. M. made by any other manufacturer at any pric

• Extra large meter scale enables us to print all calibrations in large easy-to-read type.

• Employs a 12AU7 as D. C. amplifier and two 9006's as peak-to-peak voltage rectifiers to assure maximum stability. • Meter is virtually burn-out proof. The sensitive 400

AS A DC VOLTMETER: The Model 77 is Indispensable in Hi-Fi Amplifier servicing and a must for Black and White and color TV Receiver servicing where circuit loading cannot be tolerated.

AS AN ELECTRONIC OHMMETER: Because of its wide range of measurement leaky capacitors show up glaringly. Because of its sensitivity and low loading, Intermittents are easily found, isolated and repaired.

AS AN AC VOLTMETER: Measures RMS values if sine wave, and peak-to-peak value if complex wave. Pedestal voltages that determine the "black" level in TV receivers are easily read.

micro-ampere meter is isolated from the measuring circuit by a balanced push-pul amplifier. • Uses selected 1% zero tempera ture coefficient resistors as multipliers. Thi assures unchanging accurate readings on al ranges.

#### SPECIFICATIONS

SPECIFICATIONS

DC VOLTS—0 to 3/15/75/150/300/750/
1,500 volts at 11 megohms input resistance.
AC VOLTS (RMS)—0 to 3/15/75/150/
300/750/1,500 volts. AC VOLTS (Peak to Peak)—0 to 8/40/200/400/800/2,000 volts.
ELECTRONIC OHMMETER—0 to 1,000 ohms/10,000 ohms/10,000 ohms/100,000 ohms/1 megohms/100 megohms/1,000 megohms/100 megohms/1,000 megohms/100 megohms/1,000 megoh

Comes complete with operating instructions, probe leads, and stream-lined carrying case. Operates on 110-120 volt 60 cycle. Only......

SUPERIOR'S NEW MODEL 79

### UPER-

WITH NEW 6" FULL-VIEW METER

A Combination VOLT-OHM MILLIAMMETER Plus CAPACITY, REACTANCE, INDUCTANCE & DECIBEL MEASUREMENT Also Tests SELENIUM & SILICON RECTIFIERS, SILICON & GERMANIUM **DIODES** 

The model 79 represents 20 years of continuous experience in the design and production of SUPER-METERS, an exclusive SICO development. It includes not only every circuit improvement perfected in 20 years of specialization but, in addition includes those servicing the ever-increasing number of new components used in all phases of today's electronic production. For example with the Model 7: SUPER-METER you can measure the quality of selenium and silicon rectifiers and al types of diodes — components which have come into common use only within the passive years, and because this latest SUPER-METER necessarily required extra metein scale, SICO used its new full-view 6-inci meter.

● D.C. VOLTS: 0 to 7.5/15/75/150/750/
1.500. ● A.C. VOLTS: 0 to 15/30/150/300/
1.5003,000 ● D.C. CURRENT: 0 to 1.5/15/
150 Ma. 0 to 1.5/15 Amperes ● RESISTANCE: 0 to 1,000/100,000 Ohms, 0 to 10
Megohms. ● CAPACITY: .001 to 1 Mid., 1 to
50 Mid. ● REACTANCE: 50 to 2,500 Ohms,
2,500 Ohms to 2.5 Megohms. ● INDUCTANCE: .15 to 7 Henries, 7 to 7,000 Henries,
● DECIBELS: —6 to +18, +14 to +38, +34
to +58. The following components are all tested for QUALITY at appropriate test po-

tentials. Two séparate BAD-GOOD scales on the meter are used for direct readings. All Electrolytic Condensers from 1 MFD to 1000 MFD. All Germanium Diodes. All Selenium Rectifiers. All Silicon Diodes. All Silicon

Model 79 comes complete with operating instructions, test leads, and streamlined carrying case.
Use it on the bench—use it

FIRST CLASS

Permit No. 61430

New York, N. Y.

VIA AIR MAIL

BEFORE you buy THEN if satisfac

> pay in easy, interest free, monthly payments. See coupon inside.

We invite you to try before you buy any of the models described on this and the preceding pages. If after a 10 day trial you are completely satisfied and decide to keep the Tester, you need send us only the down payment and agree pay the balance due at the monthly indicated rate. (See other side for time payment schedule

### NO INTEREST OR FINANCE CHARGES ADDED!

If not completely satisfied, you are privileged to return the Tester cancelling any further

obligation. CUT OUT AND MAIL TODAY!

BUSINESS REPLY CARD No Postage Stamp Necessary if Mailed in the U.S.

POSTAGE WILL BE PAID BY -

MOSS ELECTRONIC, INC.

3849 TENTH AVENUE

NEW YORK 34, N.Y.