

# STUDIO EQUIPMENT



ELECTRONICS, INC.

4100 NORTH 24th STREET QUINCY, ILLINOIS 62301 TELEPHONE (217) 224-9600

# New Modern Office and Manufacturing Plant



#### Dear Customer:

Broadcast Electronics, Inc., producers of Spotmaster<sup>®</sup> tape cartridge equipment, audio consoles and studio systems, is now located in a new fully air-conditioned 31,000 square foot (300m<sup>2</sup>) plant in Quincy, Illinois. This modern facility, situated on 10 acres of land, provides us with the space necessary to support our growth plans.

In nearly 20 years of service to the broadcasting industry, this is the largest and most comprehensive catalog we have published and reflects the expanded product line developed in recent years.

Since 1958 when Broadcast Electronics introduced the first tape cartridge machine, almost 20,000 Spotmaster units have been delivered to broadcast stations and other users in over 100 countries. Today, we continue to offer the world's most comprehensive line of single and multiple deck tape cartridge equipment. Our audio console line now includes 15 different models and we offer a broad selection of audio processing amplifiers and studio accessories.

Broadcast Electronics is one of the Filmways Companies. With headquarters in Los Angeles, California, Filmways Inc. is a diversified company engaged in television and motion picture production and distribution, publishing, operation of recording studios and manufacturing. Included in the Filmways corporate family are such well known companies as Grosset & Dunlap, Inc., Wally Heider Recording, Heatter-Quigley Inc., and Filmways Radio.

You will find everybody in the Broadcast Electronics organization fully experienced in radio and TV broadcasting and audio systems. The top management personnel are career broadcast people and have over 100 years of combined experience in broadcast operation or broadcast equipment manufacture.

I hope that you will find this new catalog useful and, whether it is a total studio package, a cart machine or an audio console, that you will bring your equipment needs to B.E. Each and every member of the B.E. organization will do his best to justify the confidence placed in us.

Sincerely,

Towrence J. Cervon

President

# TABLE OF CONTENTS

Tape Cartridge Equipment		Processing Amplifiers
3000 Series Single Deck 4000 Series Single Deck 5300A Three Deck 5500 Five Feck Ten 70 Mechanical Release 2000 Series Economy	. 5 I . 6 / . 8 /	AM-400, AM Compressor/Limiter  FM-601, FM AGC/Limiter  AM-500, AM Compressor/Limiter/Expander  AD-1B, Audio Distribution Amplifier
500 Series, Compact	12	Studio Equipment
303/305 M ni Series, Multi Deck	15	Furntable Preamplifier, BETMS-100/200
Special Systems TELCO Telephone Answering Equipment	17	Tone Arms
Audio Switthers	19 (	Control Room Furniture
The state of the s	20 N	Microphones
Splice Detertor	21 F	Baffles & Speakers
Cartridge St trage Racks		Audio Power Amplifiers
Audio Consoles	F	Recorders, Reel-to-Reel — Scully, Revox
5 BEM-100, 8BEM-100 5 & 8 Mixer Dual-Channel, Mono	A	Audio Test System, AT-51
5BES-100, EBES-100 5 & 8 Mixer Stereo		Distortion Meter, 410
5BEM-200, 3BEM-200 Deluxe 5 & 3 Mixer, Dual Channel, Mono	E	Audio Step Generator, 1760
5BES-200, § 3ES-200 Deluxe, 5 & B Mixer, Dual Channel, Stereo	32 F	Turntables, Technics
4BEM-50, Four Mixer, Mono	35	peakers, Technics
4BEV-50, Four Mixer, Rack Mount, Versa Conso e	۲	latch Cords
ML-4000 Mc no,	41	
SL-4000 Ste eo	41	BROADCAST ELECTRONICS, INC.
SL-3010 Mona 10-Mixer, Vertical Fader, Dual Channel		— A FILMWAYS COMPANY —
SL-3110 Ste 30	45	

. 49 . 50 . 52 . 53

. 54 . 55 . 55 . 56 . 57 . 58 . 59 . 60 . 60 . 61 . 61 . 62 . 63 . 63 . 63 . 63

. 63 . 64 . 64 . 65 . 65



- A PROFESSIONAL QUALITY CART MACHINE WITH A FULL RANGE OF FEATURES AND OPTIONS
- DIRECT DRIVE MOTOR, AIR DAMPED SOLENOID
- PHASE LOK III HEAD BRACKET
- LOW VOLTAGE SOLENOID SWITCHING

Model 3200 RPS Stereo Record/Playback

#### **GENERAL DESCRIPTION**

Series 3000 machines have all the standard features: a direct-drive hysteresis synchronous motor, an air damped solenoid with excellent reserve capability, and a 1/2-inch thick machined aluminum deck. In addition, these machines are loaded with Spotmaster exclusives: the Phase Lok III head bracket; low voltage solenoid switching; advanced integrated circuit/solid-state design with exceptionally wide dynamic operating ranges; high quality Nortronic heads; and an outstanding set of performance specifications.

PHASE LOK III HEAD BRACKET — Phase Lok III is Spotmaster's answer to stereo phasing problems. This unique head bracket has an azimuth adjustment which is totally independent of height and zenith and offers the most precise head positioning possible. All stereo playback models are also equipped with a dummy head to insure correct stereo tracking.

**SOLENOID CONTROL CIRCUIT** — A key feature of the Spotmaster design is the solenoid control circuit. This is a low-voltage, current regulated source which is applied through a solid-state switch. With this circuit, solenoid operation is not affected by ac line variations, heat dissipation is reduced; and the combination of low voltage and solid-state switching significantly enhances reliability. A further benefit is the elimination of a potential source of noise that is present with high level ac switching.

The overall reliability inherent in this design has been demonstrated in life cycle testing programs which

have, on a number of occasions, cycled this machine through two million operations without failure.


CARTRIDGE GUIDANCE SYSTEM — The cartridge guidance system provides very precise positioning. The cartridge is directed down into the head by a tapered side guide and locked in place by a beryllium clamp which insures positive locking regardless of variations in cartridge thickness. The tensile strength of this clamp is exceptional and it will retain this strength throughout many years of use.

RECORD CIRCUITRY — The record circuitry has balanced transformer inputs followed by high performance IC operational amplifiers. These input circuits have extremely wide dynamic operating ranges which allow them to cleanly handle a greater range of signals than any competitive machine. This high level of signal handling ability, which is inherent throughout the design, contributes significantly to the high quality of reproduction which is characteristic of the 3000 Series.

PLAYBACK CIRCUIT — The playback amplifier consists of wideband IC operational amplifiers, FET muting circuits, and output amplifiers with wide dynamic range. The amplifiers have an exceptionally wide adjustment range for compensating for head wear; a feature which prolongs useful head life. The solid-state output amplifiers will deliver output levels of up to +20 dBm before clipping, thereby minimizing the potential for distortion with high level signals.



Model 3100



Model 3200



Model 3300

#### AVAILABLE MODELS

Series 3000 is a family of tape cartridge machines with the industry's widest choice of models and options. This series offers the Broadcaster an exceptional degree of flexibility in customizing a record/playback system for a particular studio.

Model 3100 Slim Line is a space saving design for playback of A size cartridges. It is available in mono and stereo. 3100's are only 5-7/8" wide and three units can mount side-by-side in 19" of rack space.

Model 3200 is a full feature machine available with complete record/playback capability for A and B cartridges, yet it is only 8-3/4" wide. Two machines can fit into 19-inches of rack space. It is available in mono and stereo, record/playback and playback only.

Model 3300 is available to handle A, B and C-size cartridges. It is available in record/playback and playback only for both mono and stereo.

#### **AVAILABLE OPTIONS**

Secondary and Tertiary Cue Tones — Option includes front panel indicator switches, oscillators (record models) and detectors for 150 Hz and 8 kHz tones; contact closures are provided for external control.

Manual Fast Forward — Spring loaded front panel switch, when pressed advances the tape at 3x normal speed to next cue tone.

Automatic/Manual Fast Forward (includes secondary and tertiary cue tones) — In automatic operation machine detects end-of-message (150 Hz) cue tone and automatically advances at 3x normal speed to next cue tone (audio is muted during advance). Manual Operation, as described above, is included in this option.

Remote Control Unit — Four models available: offers duplication of essential front panel functions.

Other Options — Microphone input; 220V 50 Hz power; IEC, CCIR equalization, rack mounting; 3-3/4 ips tape speed.

#### **SPECIFICATIONS**

#### Tape Speed:

7.5 ips (19.0! cm/s).

Timing Accuracy (at 7.5 ips):

Fast-Forward Tape Speed (optional): 22.5 ips (57 c n/s).

Tape Start/St p Time:

0.1 second meximum.

Wow and Fluster:

0.15% peak weighted 0.2% RMS un weighted.

Noise (Reproducer):

Monophonic: 62 dB or better below reference (f 400 Hz at 3% THD; 54 dB belc w 160 n Wb/m at 1 kHz. Stereophonic: 60 dB or better below reference (f 400 Hz at 3% THD; 52 dB belc w 160 n Wb/m at 1 kHz.

#### Distortion:

2% or less recard to playback at 160 n Wb/m at  $1\,\mathrm{kHz}$ .

#### **Equalization:**

NAB, IEC, CCIR as specified.

#### Frequency Re ponse:

±2 dB from 50 Hz to 15 kHz exclusive of head contour effect.

#### Crosstalk (magnetic head limited):

Cue channel to program channel, mono-

150 Hz: -50 dB or better 1000 Hz: -55 dB or better 8000 Hz: -50 dB or better

Stereo, crosstalk between program channels; better than 50 dB, 50 Hz to 15 kHz.

#### Input Impedance (Recorder):

Microphone (optional): 150 ohms (transformer) balanced floating.
Line: 50 k ohms (transformer) balanced

floating.

#### Input Levels:

Microphone (optional): -70 to -24 dBm Line: -24 to +20 dBm (50 mV to 7.7 V).

#### Audio Output:

Maximum adjustable level +8 dBm from 160 n Wb/m at 1 kHz; 600 ohms (transformer) balanced.

#### Peak Output Level:

+20 dBm before clipping.

#### Cue Signals:

Relay contact closure for external control (150 Hz, 8 kHz). External cue/input/output. available at remote control for other control functions.

#### Ambient Operating Temperature:

0° to 55° C (32° to 132° F).

#### Power Requirements:

 $105\ to\ 125\mbox{V/}210\ to\ 230\mbox{V};\ 50\ or\ 60\ Hz.$   $45\ to\ 50\ W\ maximum.$ 

#### Mounting:

Desk top standard. Adaptors for rack mounting optional.

#### **External Connectors:**

Mating plugs furnished.

#### Dimensions:


3100: 5%" H, 5-7/8" W, 15%" D (13.3 x 14.9 x 39.4 cm) 3200: 5%" H, 8%" W, 15%" D (13.3 x 22 x 39.4 cm) 3300: 5%" H, 11%" W, 15%" D (13.3 x 29.8 x 39.4 cm) (Add 3/8" to height for rubber feet.)

#### Weight (packed):


3100: 28 lbs. (12.7 kg) 3200: 33 lbs. (15.0 kg) 3300: 37 lbs. (16.8 kg).

#### ORDERING INFORMATION:

See price list for listing of model and part number.



The Tape Transport



Model 4300 RPS Internal View



The Phase Lok III Head Bracket

#### DESIGN AND CONSTRUCTION FEATURES COMMON TO BOTH SERIES 3000 AND SERIES 4000

provides additional head shielding.


HIGHLIGHTS OF THE SERIES 3000 AND 4000 TAPE TRANSPORTS — include Phase Lok III Head Bracket; mu-metal electromagnetic shield; highly tensile beryllium clamp for locking the cartridge in place; tapered side guide which directs the cartridge down into the head; a precision one-half inch thick aluminum deck; under-the-head electromagnetic shielding provided by a steel plate which is recessed into the deck for optimum cartridge seating; and a large air damped solenoid with exceptionally reliable chain linkage. Not visible in the picture is the steel plate on the underside of the deck which

MECHANICAL PACKAGING — both the 3000 and 4000 Series are designed for ease-of-service and maximum transient noise suppression. The record and playback circuits, as well as the low-level logic switching circuits, plug into card edge connectors and have gold-plated contacts. These cards are completely surrounded and shielded by a steel case. All necessary adjustments are accessible from the top of the machine through the card cage and are clearly labeled. Cards are clamped into position to prevent shifting during transportation or from operational vibration.

#### FOR OPTIMUM ADJUSTMENT OF STEREO PHASING --

these machines have the Phase Lok III Head Bracket. Phase Lok III is the only head bracket to have an azimuth adjustment which is completely independent of the height and zenith adjustments. Adjustment is achieved through a very unique head mounting configuration which lets the head swivel without any change in height, head penetration, or zenith. It is simply the best available.





Model 4300 RPS Stereo Record/Playback

Model 4200 P Playback

- SUPERIOR HEAD ASSEMBLY
- SOLID-STATE SWITCHING
- LOW VOLTAGE SOLENOID

- SUPERB ELECTRONICS
- HIGHER OUTPUT CLIPPING LEVEL
- WIDER RECORD INPUT RANGE

GENERA. DESCRIPTION — the new Series 4000 family of cartridge machines employs up-to-date superior electrical design built into the familiar wide mechanical packaging. Inside the Series 4000 you will find modern innovative electronic, a direct-drive hysteresis synchronous motor, an air dariped solenoid and a 1/2" thick machined deck. Unequalle I standards of performance and reliability are assured by this advanced Spotmaster Series 4000.

ADVANC D CIRCUIT DESIGN — Series 4000 features an up-to-date integrated circuit/solid-state design. Characteristic of this design is exceptionally wide dynamic operating ranges which contribute to high quality reproduction. The input and output circuits will accept and deliver, without introducine distortion, a greater range of signals than any competitive machine. Balanced transformer output with FET switching permits paralleling of machines.

AVAILABLE MODELS — Series 4000 machines are available in six models and two size configurations: the Model

4200 in mono or stereo playback for A and B cartridges; and the Model 4300 in mono or stereo playback only or record/playback for A, B and C cartridges. The Model 4200 occupies 1/2 rack width and the 4300 is full rack width.

#### LOW VOLTAGE SOLID STATE SOLENOID SWITCH-

ING — to improve reliability, we have developed a unique solenoid control circuit which utilizes solid-state switching and a low-voltage, regulated current source. With this circuit, solenoid operation is smooth and unaffected by ac line variations, heat dissipation is reduced, and the combination of low voltage and solid-state switching significantly enhances reliability.

AUTOMATIC/MANUAL FAST FORWARD — the available options include manual fast forward, automatic/manual fast-forward, secondary and tertiary cue tones, microphone input, remote control panels and rack mounting.

#### **SPECIFICATIONS**

Identical to he Series 3000 with the following exceptions:

#### Dimensions:

4200: 5-1/4 ' H x 8-1/2" W x 12-1/8" D (13.34x21.49x30.80 cm). 4300: 5-1/4 ' H x 17" W x 12-1/8" D (13.34x43.13x30.80 cm).

(Add 3/8" to height for rubber feet)

#### Weight (pacl ad):

4200: 30 lb . (13.6 kg) 4300: 42 lb . (19.0 kg)

#### ORDERING INFORMATION

UNDERING INFUNICION			
MODEL	STOCK NO.	DESCRIPTION	
4200P	906-4200	Mono, Playback Only, A & B Cartridges	
4200PS	906-4202	Stereo, Playback Only, A & B Size Cartridges	
4300P	906-4300	Mono, Playback Only, A, B & C Size Cartridges	
4300RP	906-4301	Mono, Record/Playback, A, B & C Size Cartridges	
4300PS	906-4302	Stereo, Playback Only, A, B & C Size Cartridges	
4300RPS	906-4303	Stereo, Record/Playback, A. B. & C. Size Cartridges	



- PLUG-IN DECKS
- SAVE SPACE WITH THREE MACHINES IN ONE
- DIRECT DRIVE MOTOR WITH NEW ULTRA-STABLE CAPSTAN POSITIONING
- PLAYS A AND B SIZE CARTRIDGES
- STEREO OR MONO OPERATION
- COMPANION RECORDING AMPLIFIER



#### GENERAL DESCRIPTION

THE MODEL 5300A is the most advanced multi-deck cartridge machine on the market. It is a top-of-the-line professional machine which features: solid-state/integrated circuit design, a direct-drive hysteresis synchronous motor, air damped solenoid, and a one-half inch thick machined aluminum deck.

Features unique to this multi-deck design are plug-in decks, computer ribbon cabling, rear panel LED service aids, and run lights adjacent to each deck.

**NEW MECHANICAL DESIGN** — The Model 5300A has a new internal mechanical design which insures stable and accurate deck and capstan positioning. The motor mounting and the top capstan bearing mounting are mechanically supported by a sturdy aluminum bulkhead insuring consistent mechanical alignment independent of front panel reference.

ADVANCED ELECTRONICS — This machine has all the latest Spotmaster features: ultra-reliable, low-voltage solenoid switching, wide dynamic operating ranges, Phase Lok III head bracket, accurate cartridge positioning and modular design. All stereo models are equipped with a dummy head to insure correct stereo tracking.

The solenoid control circuit utilizes solid-state switching and a low-voltage regulated current source. With this circuit, solenoid operation is smooth and unaffected by ac

line variations, heat dissipation is reduced, and the combination of low voltage and solid-state switching significantly enhances reliability.


A characteristic of this machine is exceptionally wide dynamic operating ranges which contribute to high quality reproduction. The companion recorder input circuits and the 5300A output circuits will accept and deliver, without introducing distortion, a greater range of signals than any competitive machine. Balanced transformer output with FET switching permits parallelling of machines.

**ADDITIONAL FEATURES** — The 5300A is available in four basic models as shown under Ordering Information. The secondary and tertiary cue tones are made available by changing a PC card. Thus, a unit originally purchased with only the primary (1 kHz) cue tone can be field modified by simply replacing the PC card.

The recorder amplifier is available in either mono or stereo. Each unit has the standard 1 kHz cue tone. Secondary (8 kHz) and tertiary (150 Hz) tones are available for the recorder as an option.

The standard recorder has two input circuits: a high-level 50K ohm balanced transformer and a low level microphone input. The recorder amplifier has an automatic meter switching capability. During recording the meter indicates the record level and in playback the meter indicates the playback level on deck number 3.

#### **PLUG-IN DECKS**



The 5300.  $\mbox{$^{\uparrow}$}$  front panel is hinged, the decks pull out, and all electrical connections to the deck are made through a single plug in connector (A).

This photograph also shows the top bearing support (3) and the alumir um bulkhead which provides the mechanical reference for the motor and the decks.

#### **RECORD UNIT**



Model 5310

RECORDING UNIT - The optional recording amplifier (mono Model 5309 or stereo Model 5310) is available for recording on deck # 3 independent of the other two decks. Thus, the 5300 can operate as three separate machines; a record/playback deck and two playback only decks. Another optional unit is an audio switcher which automatically provides a balanced output from the last started deck while muting the other decks.

#### **SPECIFICATIONS**

#### Tape Speed:

7.5 ips (19.(5 cm/s).

Timing Acci racy (at 7.5 ips):

#### Tape Start/Stop Time:

0.1 second maximum.

#### Wow and Flutter:

0.15% peak /eighted,

#### 0.2% RMS unweighted.

Noise (Reproducer):

#### Monophonic 62 dB or better below refference of 4 00 Hz at 3% THD; 54 dB

below 160 r Wb/m at 1 kHz.

Stereophonic: 60 dB or better below reference of 4(1) Hz at 3% THD; 52 dB below 160 r Wb/m at 1 kHz.

#### Distortion:

2% or less record-to-playback at 160 n Wb/m at 1 k lz

#### Equalization

NAB, IEC, COIR as specified.

#### Frequency Response:

±2 dB from ! 0 Hz to 15 kHz exclusive of head contour effect.

#### Crosstalk (magnetic head limited):

50 dB.

#### Audio Output:

Maximum ad ustable level +8 dBm from 160 n Wb/m it 1 kHz; 600 ohms (transformer) balar ced.

Peak Output .evel:

+20 dBm before clipping.

Cartridge Size A and B.

#### Cue Signals:

Relay contact closure for external control (150 Hz, 8 kHz). External cue input/output available at remote control for other control functions.

## Ambient Operating Temperature: 0° to 55°C (32° to 132°F).

#### Power Requirements:

105 to 125 V or 210 to 230 V 60 Hz. 105 to 125 V or 210 to 230 V 50 Hz (optional). 120 watts maximum.

#### Mounting:

Desk top standard. Adaptors for rack mounting optional.

#### Dimensions:

10-5/8" H x 8-5/8" W x 13-3/8" D (27 x 22 x 34 cm).

#### Weight (packed):

43 lbs. (19.5 kg).

#### RECORDER AMPLIFIER

#### Input Impedance:

Microphone; 150 ohms, (transformer)

balanced floating

Line; 50K ohms (transformer) balanced floating

#### Input Levels:

Microphone; -70 to -24 dBm

Line; -24 to +20 dBm (50 mV to 7.7 V)

#### Power Requirements:

105 to 125 V/210 to 230 V; 50 or 60 Hz Dimensions:

5-1/4" H x 8-5/8" W x 13-1/2" D (13.3 x 22 x 34 cm)

Weight:

16 lbs. (7.25 kg.)

#### NC

ORDERING	INFORMATIO
MODEL	STOCK NO
5301A	906-5301A
5302A	906-5302A
5303A	906-5303A
5304A	906-5304A
5309	906-5309
5310	906-5310
	906-5508
	906-5311

#### DESCRIPTION

Mono Playback

Mono Playback with cue tones

Stereo Playback

Stereo Playback with cue tones Recorder, mono for 5300 Series Recorder, stereo for 5300 Series

220V/50 Hz Power Conversion

Secondary and Tertiary Q Trips for

Mono or Stereo Recorder



- FIVE DECKS IN ONE SPACE-SAVING PACKAGE
- DIRECT DRIVE MOTOR
- LOW VOLTAGE SOLENOID SWITCHING
- INDEPENDENT ELECTRONICS FOR EACH DECK

#### **GENERAL DESCRIPTION**

Model 5500 is a totally new Spotmaster 5-deck machine incorporating the latest Spotmaster design features: solid-state/integrated circuit design, direct-drive hysteresis synchronous motor, solid-state, low-voltage solenoid switching, and the unique Phase Lok III head bracket.

MECHANICAL DESIGN - Mechanical and structural innovations include the use of a hinged front panel which folds down to provide complete access to the decks. The top four decks slide out independently for adjustment and routine cleaning. Each deck is a solid piece of machined aluminum designed to insure consistent alignment between the tape cartridge and the PHASE-LOK III head bracket.

The electronic circuits are constructed on printed circuit cards contained in a completely removable package located behind the decks and accessible from the rear panel of the unit. Front panel controls are connected to this package using modern ribbon cable eliminating bulky multiple wire harnesses.

#### **SPECIFICATIONS**

#### Tape Speed:

7.5 ips (19.05 cm/s).

#### Timing Accuracy (at 7.5 ips):

#### Tape Start/Stop Time:

0.1 second maximum.

#### Wow and Flutter:

0.15% peak weighted, 0.2% RMS unweighted.

#### Noise (Reproducer):

Monophonic: 62 dB or better below reference of 400 Hz at 3% THD; 54 dB below 160 n Wb/m at 1 kHz.

Stereophonic: 60 dB or better below reference of 400 Hz at 3% THD; 52 dB below 160 n Wb/m at 1 kHz.

2% or less record to playback at 160 n Wb/m at 1 kHz.

#### Equalization:

NAB, IEC, CCIR as specified.

#### Frequency Response:

±2 dB from 50 Hz to 15 kHz exclusive of head contour effect.


#### Crosstalk (magnetic head limited):

#### Audio Output:

Maximum adjustable level +8 dBm from 160 n Wb/m at 1 kHz; 600 ohms (transformer) balanced.

#### Peak Output Level:

+20 dBm before clipping.



**OPTIONS** – A choice of options allows the broadcaster to customize his unit to his specific needs in mono or stereo, with or without cue tones. The cue tone option package includes the 150 Hz and 8 kHz sensors for sequential switching or other cueing assignments in addition to the 1 kHz stop tone provided on each machine.

ACCESSORIES - Complete remote control duplication of front panel functions and audio switchers are available. A recording amplifier, (mono Model 5309A or stereo Model 5310A) is available for recording on deck #5 independent of the other four decks.

#### Cartridge Size:

Size A.

#### Cue Signals:

Relay contact closure for external control (150 Hz, 8 kHz). External cue input/output available at remote control for other control functions.

# Ambient Operating Temperature: $0^{\circ}$ to $55^{\circ}$ C (32 $^{\circ}$ to $132^{\circ}$ F).

#### Power Requirements:

105 to 125 V or 210 to 230 V, 60 Hz; 105 to 125 V or 210 to 230 V, 50 Hz (Optional). 120 watts maximum.

Desk top standard. Adaptors for rack mounting optional.

14-3/4" H x 5-3/4" W x 17" D  $(37.5 \times 14.6 \times 43.2 \text{ cm})$ 

#### Weight (Packed):

52 lbs. (23.6 kg).

#### ORDERING INFORMATION

Mo	del	Stock No.	Description
55	01	906-5501	Mono Playback
55	02	906-5502	Mono Playback with cue tones
55	03	906-5503	Stereo Playback
55	04	906-5504	Stereo Playback with cue tones
		906-5508	50 Hz Power Conversion
		906-5309A	Recorder, Mono for 5500 Series
		906-5310A	Recorder, Stereo for 5500 Series
		906-5311	Secondary & Tertiary Q Trips



- PLUG IN DECK
- LOGIC SWITCHING
- ADJUSTABLE PRECISION HEAD BRACKET
- DIRECT DRIVE SYNCHRONOUS MOTOR
- MECHANICAL RELEASE DECK
- FAST : @RWARO IS STANDARO



#### GENERAL DESCRIPTION

THE SPC TMASTER TEN/70 is available in playback only, record/pl yback and mono or stereo configurations. These machines feature a removable deck assembly; a permanently lubricated, two-speed, direct-drive hysteresis synchronous nator; and solid-state switching. Construction is modular and a flip-type cover provides access to the head assembly and drive systems.

TAPE TRANSPORT - Features of the tape transport include a removable deck, a direct-drive hysteresis synchronous motor, automatic pressure roller engagement and mechanical cartridge release. Stereo units have the Phase Lo ( II head bracket with an independent azimuth adjustmer t for optimum stereo phasing. The micro-adjust precision lead bracket is used in mono units.

BUILT-IN DIAGNOSTICS - The front panel VU meter, which is supplied with all record units, provides switch selectable measurement of cue tone and bias levels as well as record levels.

MIXING CAPABILITY - A unique feature of the mono record units is the capability of mixing the line and the optional microphone inputs. This is facilitated by the front panel gain control provided on each input.

REMOTE CONTROL - The TEN/70 may control or be controlled by external switches. Every front panel pushbutton may be controlled remotely and all associated indicator light voltages are available for remote indication. With the auxiliary cue-tone outputs, the units can control other equipment.

MAJOR OPTIONS - Available options include secondary (150 Hz) and tertiary (8 kHz) cue tones, automatic fast forward, and microphone input. (Automatic fast forward available in 117V, 60 Hz version only.)

#### ORDERING INFORMATION

MODEL 1070-P 1070-RP 1070-RP/DL 1070-PS 1070-RPS	STOCK NO. 900-1070 900-1084 900-1072 900-1074 900-1073	DESCRIPTION  Monophonic Playback  Monophonic Record/Playback  Monophonic Record/Playback/Delay with Remote Delay Mute  Stereophonic Playback  Stereophonic Record/Playback
1070-SDL	900-1073	Sterephonic Delay Programmer with Remote Delay Mute

#### SPECIFIC ATIONS

7.5 ips (19. 5 cm/s).

Timing Accuracy (at 7.5 ips):

0.1%

Fast-Forwa 1 Tape Speed:

22.5 ips (57 cm/s).

Tape Start/Stop Time:

0.1 second maximum.

Wow and Flitter:

0.15% peak veighted; 0.2% RMS inveighted.

Noise:

-54 dB or terter at 160nWb/m at 1 kHz.

Distortion:

2% or less record to playback at 160 n Wb/m at 1 kHz.

Equalization:

NAB, IEC, CCIR as specified.

Frequency Response:

±2 dB from 50 Hz to 15 kHz, exclusive of head contour effect.

Crosstalk:

Cue/Program -55 dB or better.

Recorder Input:

Line: -15 dBm to 0 dBm or 0 dBm to +5 dBm switchable at 10,000 ohms bridging balanced.

Mike (optional): 0.1 mV at 150 ohms

balanced.

**Audio Output:** 

-10 dBm/0 dBm/+8 dBm switchable. Adjustable 10 dB. Peak output +18 dBm. Output Impedance:

600 ohms balanced. Alternate strapping for 150 ohms.

**Cue Tones:** 

1 kHz standard, 150 Hz optional, 8 kHz optional.

Capacity:

Size A or B NAB standard cartridge.

Power Requirements:


105 to 125VAC, 60 Hz, 50 watts. 115 to 220VAC, 50 Hz, optional.

8-3/8" H x 12" D x 8 1/2" W  $(21.2 \times 30.5 \times 21.6 \text{ cm}).$ 

Weight (packed):

16 lbs. (7.2 kg).

- FIVE AVAILABLE MODELS, INCLUD-ING MONO AND STEREO UNITS
- TWO CUE TONES ARE STANDARD
- PLUG-IN RECORD AND AUDITION MODULES FOR MONO UNITS
- ADVANCED SOLID-STATE INTE-GRATED CIRCUIT DESIGN
- ECONOMICAL PRICE
- BROAD APPLICATION



Model 2000RP Mono Record/Playback

#### GENERAL DESCRIPTION

**ECONOMICAL PRICE** — Series 2000 machines are economy priced yet they contain many of the features and performance characteristics of the higher priced Spotmaster designs. Among these features are solid-state control switching, integrated circuit amplifiers, active cue tone filters and a wide selection of models.

**AVAILABLE MODELS** — These machines are available in mono and stereo, playback and record/playback configurations. All units accept A and B size cartridges and when used in a table-top situation they will also accept the wider C size cartridges.

ADVANCED ELECTRONICS — Series 2000 is an up-to-date design featuring the latest in solid-state/integrated circuit techniques. The electrical performance of these machines is better than competitive designs and compares favorably with our top-of-the-line 3000 and 4000 Series. The audio output is a balanced 600 ohm transformer and the output level is continuously adjustable to +8 dBm with clipping occurring at +16 dBm. Noise and distortion characteristics are very good; better than 54 dB down and 2% respectively. The power supply is fully regulated and protected. FET muting is incorporated in all stereo units.

**AUDITION MODULE** — A well accepted feature of the mono unit is a front panel plug-in audition module which provides a convenient way of listening to tapes prior to their use. This module has a small speaker and a 5 watt

amplifier for driving a large external speaker. A record module can also be used in the same place and a mono unit can be used for both record and audition purposes by simply switching these modules.

RECORD AMPLIFIER — The record amplifier has both high and low-level inputs which are selected by jumper changes on the circuit board. Both inputs have exceptionally wide dynamic operating ranges and can accept a wide range of signals without introducing distortion or clipping.


CUE TONES — The 1 kHz and 150 Hz cue tones are standard in all Series 2000 machines. As an option the 150 Hz tone can be 8 kHz.

MECHANICAL CONSTRUCTION — Series 2000 machines use an indirect drive hysteresis synchronous motor, the micro-adjust head bracket with Nortronic heads, a thick steel deck with additional support brackets, automatic pressure roller engagement and mechanical release. These mechanical features are evolutions of Spotmaster designs which have been proven in thousands of machines in use throughout the world. Their reliability and performance are well established.



Model 2000P Mono Playback


#### STEREO MODELS



Model 2000PS Stereo Playback



Model 2000PA Mono Playback/Audition



Model 2000RPS Stereo Record/Playback

#### SPECIFICATIONS

Tape Speed:

7.5 ips (19.05 cm/s).

Timing Accil racy (at 7.5 ips):

Tape Start/Stop Time:

80 milliseco ds maximum.

Wow and Fl⊢tter:

0.2% RMS (I nweighted), 0.15% peak

(unweighted .

Noise (Reproducer):

Monophonic 62 dB or better below reference of 4 10 Hz at 3% THD; 54 dB below

160 n Wb/rrat 1 kHz.

Stereophonia 60 dB or better below reference of 4 I/O Hz at 3% THD; 52 dB below

160 n Wb/r at 1 kHz.

Distortion:

2% or less at -16 dBm output.

Equalization

NAB, IEC, CIIR as specified.

Frequency Response:

±2 dB from 50 to 15 kHz exclusive of head contour effect.

Crosstalk (magnetic head limited):

50 dB.

Audio Output:

Maximum adjustable level +8 dBm from 160 n Wb/m at 1 kHz; 600 ohms (trans-

former) balanced.

Peak Output Level:

+16 dBm before clipping.

Drive:

Hysteresis synchronous, indirect.

Recorder Input Levels:

Microphone: -70 to -25 dBm. Line: -32 to +18 dBm.

Cue Tones:

1 kHz and 150 Hz are standard.

#### Remote Control:

24-pin connector, Stop, Start, TELCO telephone answering accessory and 150 Hz cue tone logic ground with 40°ma capability.

Power Requirements: 105 to 125V/210 to 230V; 60 Hz. 105 to 125V/210 to 230V 50 Hz (optional).

Power Consumption:

45 Watts.

Dimensions:

5-5/8" H, 8-1/2" W, 12" D  $(14.3 \times 21.6 \times 30.5 \text{ cm}).$ 


Weight (packed):

20 lbs. (9.0 kg).

#### ORDERING INFORMATION

MODEL	STOCK NO.	DESCRIPTION
2000P	906-2000	Series 2000, Monaural Playback, Compact Unit
2000RP	906-2001	Series 2000, Monaural Record/Playback Compact Unit complete with Factory Installed Record Module and Head
2000PA	906-2002	Series 2000, Monaural Playback/Audition Compact Unit complete with Factory Installed Audition Amplifier Module
2000PS	906-2020	Series 2000, Stereo Playback, Compact Unit
2000RPS	906-2021	Series 2000, Stereo Record/Playback Compact Unit complete with Factory Installed Record Module and Head

- TRADITIONAL FAVORITE
- COMPLETE RANGE OF MODELS AT MODERATE PRICES
- 500 D FEATURES AUTO-MATIC RECORD CANCEL, BUILT-IN MIKE PRE-AMP AND FULL AUXILIARY CUE TONE OPTIONS



Model 500D

#### GENERAL DESCRIPTION

The value and the wide acceptance of the 500 Series is evidenced by the continuing high demand for these machines. Many years after their introduction, they still remain the traditional favorite of many broadcasters. Reasons for their continuing popularity include low initial cost, simplicity of operation, proven reliability, and low on-going maintenance costs.

500 Series machines feature the Micro-Adjust precision head bracket, modular construction, and self-cancelling record pre-set.

CHOICE OF MODELS — The 500 Series is available in mono and stereo, playback and record/playback in desk top or rack mounting units. The rack mounting units are self-contained and require no external adapters.


**DIAGNOSTIC METERING** — All record units have builtin diagnostic metering for monitoring the cue tone and bias levels as well as the record levels.

**ALL CARTRIDGE SIZES** — These machines accept A, B and C size cartridges. One machine can handle all your cartridge requirements.

**RACK MOUNT MODELS** — These are self-contained units with their own heavy-duty chassis slides for installation in a standard 19-inch equipment rack.


MICROPHONE PREAMPLIFIER — This is standard in mono record/playback desk top units and is available as an option in all other record units.

#### **DELAY MODEL**



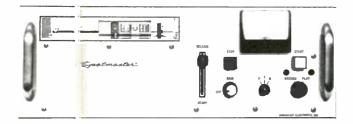
**500 D/DL Record/Playback/Delay.** Records, stores and plays back any program material for pre-determined length on standard cartridges. Also normal record/playback functions.

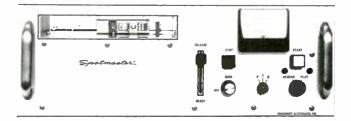
#### STEREO MODEL



500 DS Stereo Record/Playback. Companion Playback Model 505DS also available. Both are desk mount.


#### RACK MOUNT MODELS






500 DR. Rack Mount 500 D in 7" panel height. Chassis rolls out for access. Optional mike pre-amp.

500 DR/DL Record/Playback Delay. Rack mount version of 500 D/DL. Optional mike pre-amp.





505 DR and 505 DRS. Rack mount mono and stereo playback units All rack mount units accept A, B or C size cartridges.

500 DRS Stereo Record/Playback. Full stereo record and playback in a 7" rack unit.

#### ORDERING INFORMATION

MODEL	STOCK NO.	DESCRIPTION
500D	900-0500	Monaural Record/Playback Unit, Compact
500DR	901-0500	Monaural Record/Playback Unit, Rack Mounting with Slides
505D	900-0505	Monaural Playback Unit, Compact
505DR	901-0505	Monaural Playback, Rack Mounting with Slides
500DS	900-0501	Stereo Record/Playback Unit, Compact
500DRS	901-0501	Stereo Record/Playback Unit, Rack Mounting with Slides
505DS	900-0506	Stereo Playback Unit, Compact
505DRS	901-0506	Stereo Playback Unit, Rack Mounting with Slides
500D/DL	900-0502	Delay, Record/Playback Unit, Compact
500DR/DL	901-0502	Delay, Record/Playback Unit, Rack Mounting with Slides

#### SPECIFICA TIONS

Tape Speed:

7.5 ips (19.05 cm/s).

Timing Accur by (at 7.5 ips):

Tape Start/Stop Time: 0.1 second ma cimum.

Wow and Flutter:

0.15% peak w ighted.

0.2% rms unw ighted.

Noise (Reprocucer): 52 dB below 160 n Wb/ m @ 1 kHz.

Distortion:

2% or less record to playback at 160 n Wb/m a 1 kHz.

Equalization:

NAB, IEC, CC R as specified.

Frequency Response: ±2 dB from 50 Hz to 12 kHz exclusive of head contour effect.

Crosstalk (magnetic head limited): 50 dB

Recorder Input (Line): 0.1 Volt minimum.

Recorder Input (Mike):

0.25 Volts (-64 dBm) minimum.

Audio Output:

+4 dBm (600 ohm transformer); peak output +14 dBm.

**Cue Tones:** 

1000 Hz standard; 150 Hz optional;

8 kHz optional.

Power Requirements:

105 to 125 VAC, 60 Hz, 50 watts. 115 to 220 VAC, 50 Hz optional.

Motor Drive:

Hysteresis synchronous, indirect.

Size (500 and 505 desk-top units): 10%'' W x 12%'' D x 6-5/8'' H


 $(26 \times 32.4 \times 16.9 \text{ cm}).$ Size (500DS and 505DS desk-top units):

14"W x 6%" H x 12-5/8" D  $(35.6 \times 15.9 \times 32.1 \text{ cm}).$ 


Size (rack-mount units): 18" W × 16" D × 7" H (45.7 × 40.6 × 17.8 cm).

Weight (packed):

Model 500: 22 lbs. (9.9 kg); Model 500DS; 27 lbs. (12.2 kg); Model 505: 19 lbs. (8.6 kg); Model 505DS: 24 lbs. (10.8 kg).



Model 400 Record/Playback



Model 405 Playback

#### **FFATURES**

 DEPENDABILITY AT LOWEST POSSIBLE COST

- ADJUSTABLE HEAD MOUNTS
- PLAYS A, B AND C SIZE CARTRIDGES

#### GENERAL DESCRIPTION

Still in use and still in demand, the 400 Series offers traditional Spotmaster performance for the economyminded station. These machines feature all-silicon solidstate electronics, zener regulated power supply, a heavy duty hysteresis synchronous motor, ease of service and simplicity of design.

The Compact 400 Series is available in a record/ playback (400B) and playback only (405B) models. Available options include secondary (150 Hz) cue tone, balanced output transformer and microphone preamplifier.

#### **ORDERING INFORMATION**

MODEL	STOCK NO.	DESCRIPTION
400	900-0400	Monaural Record Playback, Desk Top
405	900-0405	Monaural Playback, Desk Top

#### **SPECIFICATIONS**

Tape Speed:

7.5 ips (19.05 cm/s).

Timing Accuracy (at 7.5 ips):

0.1%.

Tape Start/Stop Time:

0.1 second maximum.

Wow and Flutter:

0.15% peak weighted;

0.2% rms unweighted.

Noise (Reproducer): 45 dB below 160 n Wb/m at 1 kHz.

Distortion:

2% or less record to playback at 160 n Wb/m at 1 kHz.

Equalization:

NAB, IEC, CCIR as specified.

Frequency Response:

±2 dB from 50 Hz to 12 kHz (exclusive of head contour effect).

Crosstalk (magnetic head limited):

50 dB.

Recorder Input (Line):

0.1 Volt (bridging).

Recorder Input (Mike/optional):

0.25 Volt (-64 dBm) minimum.

Audio Output:

-10 dBm maximum adjustable level from 160 n Wb/m at 1 kHz, 600 ohms unbalanced (transformer output is optional).

**Cue Tones:** 

1000 Hz standard;

150 Hz optional:

8 kHz optional.

Power Requirements:

105 to 125 VAC, 60 Hz, 45 watts. 115 to 220 VAC, 50 Hz (optional).

Motor Drive:

Hysteresis synchronous, indirect.

Size:

104" W x 124" D x 6-5/8" H  $(26 \times 32.4 \times 16.9 \text{ cm}).$ 


Weight (packed):

Model 400: 22 lbs. (9.9 kg). Model 405: 19 lbs. (8.6 kg).



#### FEATURE:

- 3 AND 5 DECKS FOR A SIZE CARTRI )GES
- MONO AND STEREO MODELS
- SWITCHERS AND AUTOMATIC SE-QUENCE RS AVAILABLE
- INDIRECT DRIVE MOTOR. MODULA CONSTRUCTION
- MECHATICAL RELEASE DECK







RA33 Rack Panel Adaptor

Model 303D

Model 3050

#### GENERAL DESCRIPTION

These machines provide 3 or 5 playback decks in a space-saving compact package for manual operation, or for use in programmed automation systems. All machine functions can be remote controlled.

Units are available with separate outputs from each deck, a sing e-switched output, or a combination of switched and ind /idual outputs. An optional sequencer turns one or mor Mini-Series units into a Mini-Mation system. Other optio is include an audio switcher and auxiliary cue tone sensor. These options can easily be added later in the field; in most cases, little more is required than plugging in a printed circuit board.

The Mini-Series features all solid state, modular electronics. Many of the modules are common to the SPOTMASTER TEN/70 single channel units. Starting and stopping control is solid state logic. Drive is through a single capstan shaft powered by a hysteresis synchronous motor. The deck modules plug in and may be removed without affecting the remaining decks.

Free standing units are supplied with walnut cabinets for desk top mounting. Standard 19-inch rack adapters are also available. Three 303 or 305 systems may be mounted side by side in the standard width rack.

#### SPECIFICA TIONS

Tape Speed:

7.5 ips (19.05 cm/s).

Timing Accuracy:

0.4% or better

Tape Start/St. p Time:

0.1 second maximum.

Wow and Flut er:

0.15% peak weighted, 0.2% RMS unveighted.

Noise:

-55 dB or bet er.

Distortion:

2% or less at 0 JU, Ref. 400 Hz.

Equalization:

NAB, IEC, CC R as specified.

Frequency Response:

±2 dB from 50 Hz to 15 kHz, exclusive of head contour effect.

Crosstalk:

Cue/Program: -55 dB or better at 1 kHz.

**Output Level:** 

-10/0/+8 dBm switchable, +18 dBm peak.

Output Impedance:

600 ohms balanced transformer, alternate strapping for 150 ohms.

Cartridge Size:

Size A.

**Cue Tones:** 

1 kHz standard, 150 Hz optional, 8 kHz optional.

Power Requirements:

105 to 125V, 60 Hz 210 to 230V, 50 Hz optional

303D: 60 watts

305D: 75 watts.

Remote and Accessory Control Connections:

Remote: Amphenol Blue Ribbon (50) pin connector providing remote control and indication of all front panel pushbutton

control functions.

Accessory: Amphenol Blue Ribbon (24) pin connector providing normally open relay contacts from optional 150 Hz and 8000 Hz auxiliary tone sensors.

Size:

305: 14.4" H x 5.5" W x 17.75" D

(36.6 x 14 x 45 cm) 303: 10.5" H x 5.5" W x 17.75" D

 $(27.7 \times 14 \times 45 \text{ cm}).$ 

Weight (uncrated):

305: 42 lbs. (19 kg) 303: 30 lbs. (13.6 kg)

Rack Panel Adapter Size:

RA35 for (3) 305's: 15%"Hx19"Wx18"D (40 x 48.3 x 45.7 cm) RA33 for (3) 303's: 121/4"Hx19"Wx18"D


(31.1 x 48.3 x 45.7 cm).

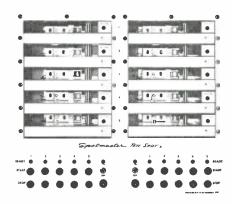
ORDERING INFORMATION

SEE PRICE LIST FOR LISTING OF MODEL AND PART NUMBERS CORRESPONDING TO DESIRED OPTIONS.



- COMPACT DESIGN FOR PLAYBACK OF **5 OR 10 A AND B SIZE CARTRIDGES**
- COMPLETE RANGE OF ACCESSORIES: SWITCHER, RECORDER, REMOTE CONTROL
- INDEPENDENT DECK ELECTRONICS





#### **GENERAL DESCRIPTION**

Model 605D (Five-Spot) and 610CR (Ten-Spot) multiple deck cartridge units are capable of manual operation or may be incorporated into programmed automation systems.

Each deck is capable of independent operation and each deck is independently removable. Pressure roller force and cartridge indexing adjustments may be made from the front without removing the deck.

CUE TONES — Each deck has one or, optionally, two cue tones as required. A third cue tone can be supplied as an external unit.

AUTOMATIC SWITCHER\* - Plug-in facilities are provided on the rear panel for use with the Model SW-5B Audio Switcher. This unit, which has a balanced transformer output, automatically connects one program at a time to the program line and mutes non-active channels.

**REMOTE CONTROL\*** — Remote control circuitry is provided for use when the equipment is installed at a location other than the operating position. The Model BE-106 remote control and sequencer (next event) indicator unit may be used to provide the remote control function.

RECORDING MODULE\* - Removing playback deck #5 and inserting the optional MRM-600A recording module provides this system .with record capability on deck #4.

#### SPECIFICATIONS

Equalization:

NAB standard.

Frequency Response:

+2 dB, 50 Hz - 12 kHz,

Distortion:

2% or less at normal recording level.

Noise:

-45 dB, ref. 160 n Wb/m.

Wow and Flutter:

.2% or less (RMS).

Tape Speed:

7.5 ips (3.75 ips available).

Output Level:

Adjustable to +4 dBm at 600 ohms, peak output +12 dBm.

**Output Load Impedance:** 

600 ohms (emitter-follower). \*600/150 ohms (transformer output).

Cueing Accuracy:

.1 second.

**Cueing Tones:** 

Primary - 1,000 Hz (Stop/Re-Cue). \*Cue Trip No. 1: 150 Hz (end of message). \*Cue Trip

No. 2: 8,000 Hz (auxiliary).

Playing Time:

3 sec. to 16 mins. per deck at 7.5 ips using

NAB-type A&B cartridges.

Capacity:

605C: 5 type A or B cartridges;

610: 10 type A or B.

Power Supply:

Transistor, filtered, zener regulated.

Power Requirements:

108 - 125VAC, 60 Hz.; (115V/50 Hz, or

220V/50 Hz optional).

75 watts - 605, 150 watts - 610.

Dimensions:

605: 9-13/16" W x 14" D x 15-3/4" H

610: 19" W x 15" D x 15-3/4" H

Mounting:

605: Walnut Formica Cabinet (Model 605C).

605: In 19" rack panel with cartridge storage cubicle (Model 605CR).

610: 19" rack (Model 610CR).

Weight:

605: 44 lbs. 610: 89 lbs.

\*Optional

#### **OPTIONAL ACCESSORIES**



SW 5B AUDIO SWITCHER -Provides a single balanced output automatically muting non-active channels.



MRM 600A RECORDING MOD-ULE - Remove one playback deck, insert MRM 600 for instant conversion to record capability.



BE 106 REMOTE CONTROL -Illuminated Start/Stop switches plus "electronic bookmark" sequence indicator.



- SIMULATION AND TRAINING SYSTEMS
- SOUND EFFECTS AND DISPLAY AUDIO
- LDW-BIJDGET AUTOMATION SYSTEMS
- AUTON ATED TELEPHONE ANSWERING SYSTEMS

#### **DESCRIPTION**

Cartridge machines are an extremely flexible and economic; I devices for implementing any system in which pre-recorded audio information is made available to a listening audience.

Broadcast Electronics has a unique capability in designing and implementing such systems. The Spotmaster product line is the most comprehensive of its type. With the widest range of accessories including programmable sequencers, switchers, multi-deck machines, and telephone ans wering equipment, this equipment can be used to implement an endless variety of systems.

SIMULATION AND TRAINING SYSTEMS — Spotmaster type cartridge equipment has, for many years, been used to provide p ogrammable audio commands in sophisticated aircraft simulation systems for pilot training.

SOUND E FECTS AND DISPLAY AUDIO — Amusement parks, museums, and displays can centralize all audio sources in a single or several multiple cartridge machines. Separate outputs from each deck can be routed to individual areas and controlled separately. Or the deck outputs may be combined into a single output. The auxiliary cue tones are used to sequence separate cartridges into a single unified program. The single cartridges are easily changed to vary the program. The auxiliary cue tones may also be used to control associated slide projectors or other devices.

LOW BUDGET AUTOMATION SYSTEMS — Spotmaster cart machines and accessories, including reel-to-reel recorders, can be used to provide a complete format of com-


Pilot Weather Information System — weather conditions at 15 airports are available to the caller.

mercials, station breaks, music, etc., for many hours of air time with limited or no operator intervention. Thus the small station can achieve many of the benefits of automation without the large investment required for a full scale system.

AUTOMATED TELEPHONE ANSWERING SYSTEMS — Cart machines and automatic telephone answering equipment can be used for information desemination systems. Weather information, news bulletins, political statements, or any similar data which can be expressed in a pre-recorded message can be made available to any caller. The messages can be quickly up-dated when necessary and provision can also be made for recording incoming messages from the

caller.

#### MODEL 610CX AUTOMATIC AUDIO SYSTEM



#### SPECIFICATIONS

Frequency Response: ±3 dB, 50 Hz - 12 kHz, ±5 dB, 50 Hz - 15 kHz

Output Level —4 dBm, ±3 dB Cueing Tones 1 kHz, 150 Hz

Tape Speed: 7.5 ips

Drive: Each 4 channel unit is driven by a common capstan thru a

belt and pulle

Power: 108 - I25 VAC, 60 Hz, 200 watts

The SPOTMASTER 610CX is an example of a basic self-contained system which can be used to fulfill many applications. The system consists of six playback and two record/playback channels plus a programmable sequencer. This unit can provide up to two hours of programmable audio. The two record/playback channels may be utilized for recording purposes while the other playback channels are in use. The 610CX may be operated as one 8-channel system, or as two 4-channel systems. A frontpanel "Split-Combined" function switch is provided for the selection of this mode of operation.

The Automatic Audio System is equipped with an integral sequential switcher that may be programmed to automatically playback any of two to eight cartridges in any desired sequence.

Distortion: 2% or less Wow and Flutter: 0.2% RMS

Inputs: (2) microphone, 250 mv sens. low impedance, (2) Line, 0.1

v sens., 2.5 k nom. impedance Cartridges: NAB types A, B

Mounting: Standard 19" rack, 15%" high

Weight: 95 pounds

## TELCO 80/90 Series

- PROVIDES AUTOMATIC ANSWERING AND MESSAGE RECORDING
- MODELS AVAILABLE FOR ALL SPOTMASTER MACHINES

TELCO 80 - BEI 904-0080 — Record/Play Telephone Answering Interface System for use with Spotmaster Cartridge Machine Series 400/500/605/610

TELCO 90 - BEI 904-0090 — Record/Play Telephone Answering Interface System for use with Spotmaster Cartridge Machines Series 1070/370/303/305

TELCO 91 - BEI 904-0091 — Record/Play Telephone Answering Interface System for use with Spotmaster Cartridge Machines Series 3000/4000

**AUTOMATIC PLAY** — In this position the play machine will automatically answer the call at the end of the first full ringing cycle and give out the prerecorded message to the caller. The phone line is released when message recues.

MANUAL PLAY — This is used in conjunction with a telephone handset. The phone can be answered by an operator, the caller can tell operator what message he/she wants to hear. The operator inserts cartridge, pushes manual play and the prerecorded message will play. The operator can stay on line or hang up the phone and be ready for the next call. The phone line is held by the TELCO even if the handset is replaced in the cradle, until the message recues.

**AUTOMATIC RECORD** — In this position the record machine will automatically seize the phone line at the end of the first full ring and record the incoming message. The machine will continue to record until the caller hangs

#### **SPECIFICATIONS**


#### Dimensions:

10-1/8" wide x 2-3/4" high x 8-5/8" deep.

#### Connecting Cable:

Provided with 15 feet of cabling and mating connector for W. E. RDM/RDL Connector. Also provided with 15 feet of cabling and connectors for two Spotmaster cartridge units.

## Telephone Answering Equipment



up. RDL recorder connector is equipped with a silence sensor which will release the phone line after 15 seconds of silence.

MANUAL RECORD — This is used in conjunction with the telephone handset. The phone can be answered by an operator. When the caller is ready, the operator can insert cartridge and push manual record and the caller's message will be recorded. The phone line is held by the TELCO, even if the handset is replaced in the cradle, until the message recues.

AUTOMATIC PLAY AND RECORD — In this position the play machine will automatically seize the phone line at the end of the first full ring and give a prerecorded announcement to the caller. At the end of the recorded announcement a 150 Hz (Q1) prerecorded tone will start the recorder and record the caller's reply. The sequence can be ended in several ways: If the calling party hangs up before the end of the sequence, the recorder connector will release the phone line. At this time, the recorder, if running, will be stopped, but the play unit will be allowed to recue.

#### Power

Required voltage supplied from associated cartridge machine.


#### Play Audio Monitor:

Allows normal use of cartridge machine without disconnecting the TELCO 80/90.

## TELCO III, IV, V and VI Series

- PROVIDES AUTOMATIC RESPONSE TO INCOMING CALLS
- INTERFACES BETWEEN SPOTMASTER<sup>®</sup> CARTRIDGE MA-CHINE AND BELL RECORDER COUPLER

All SPOTMASTER record-playback and playback units can be adapted for Automatic telephone response. Install the Telco between the unit and a standard Bell System RDM Recorder Coupler. Allows pre-recorded messages, advertising, audio reports, etc. to automatically respond to incoming calls. The Telco provides the required signal level and switching interface between the cartridge machine and Bell KS19522-L1 (or L2) recorder coupler. Models are available for automatic or combined manual/automatic operation. Consult Broadcast Electronics price list for additional information on available models.




TC-4 COUNTER — Registers the number of incoming calls to the Spotmaster unit. Counter installs under tape deck lid.



#### **AUDIO S VITCHERS**

Audio switchers are used with multiple cart machines or multiple cleck machines to provide a single balanced output. The switcher selects the last deck started and mutes the other decks. If a wrong deck is started, pressing another start button will immediately mute the first deck and put the newly started deck on the output. The first deck started will continue to run, and will re-cue itself.



#### SW5B

#### ORDERING INFORMATION

MODEL	STOCK NO.	DESCRIPTION
SW5B	904-0005	605/610 Audio Switcher switches any of five audio channels to program line (two required for 610)
SW5C	904-0012	400/500 Series Audio Switcher for up to five units
SW5D	904-0009	2000 Series Audio Switcher for up to five units
SW5E	904-5000	5300A Audio Switcher for three decks. Switchers can be tied together to provide a single balanced output from up to three 5300 A machines.
SW5E	904-5000	5500 Audio Switcher for five decks.

#### REMOTE CONTROL UNITS

Units are available for remote control c practically all Spotmaste cartridge machines.



machines.

for three Series 400 or 500



BE106 - 5 start/stop functions and sequence indicator for Model 605.



SERIES 3000 REMOTE CONTROL PANEL for record/playback unit with cue tones and fast forward option.



RC1070 - Remote Control with all functions.

#### ORDERING INFORMATION

MODEL	STOCK NO.	DESCRIPTION
BE-102	904-0102	400 Series, 500 Series, Remote Control, 3 start/stop functions w/15 ft. cable.
BE-106	904-0106	605 Remote Control, 5 start/stop functions and sequencing indicator, illuminated buttons w/15 ft. cable.
303D	904-0303	303D Remote Control Includes 15' of Cable
305D	904-0305	305D Remote Control Includes 15' of Cable
RC-1070	904-1070	1070 Remote Control, all functions: suitable for adding to console or for rack mounting including 15' cable
3000	906-3016	3000 Remote Control Panel, START for 5 Units
3000	906-3019	3000 Remote Control Panel, Single Record/Playback Model
3000	906-3020	3000 Remote Control Panel, Single Playback (with cue tones)
3000	906-3021	3000 Remote Control Panel, Single Playback (without cue tones)
4000	906-4015	4000 Remote Control Panel, START for 5 Units
4000	906-4016	4000 Remote Control Panel, Single Record/Playback Model

# Spotmaster®





Recording Tape



R-25015 Demagnetizer



Cartridges



200-3C

300C

#### TW-100 Tape Cartridge Winder

The SPOTMASTER Tape Cartridge Winder is a rugged, dependable and field tested tape cartridge winder which fills a need in every station using cartridge equipment. It is no longer necessary to limit your cartridge operation by using only stock sizes or to tie up your conventional tape equipment to load tape cartridges. The SPOTMASTER Winder will handle all reel sizes and runs at 22½" per second. Worn tape in old cartridges is easily replaced. New or old cartridges may be wound to any length. Tape Timer installed, optional.

#### **Specifications**

Size: 10" W x 20" L x 6%" H.

Weight: 9½ lbs.

Power Requirements: 117 V ac, 50/60 Hz, 30 watts.

Winding Speed: 22½ IPS.

Drive Motor: 4 pole induction.

Tape Up Reel: Up to 7¼" dia.

Capacity: Handles supply reel up to 3600'

1 mil lubricated tape.

#### TI-50 Tape Timer

Precise tape or speed measuring device with scale calibrated in minutes and seconds at 7.5 and 3.75 ips. Features time reset knob and strobe disc for speed checks. Use with reel-to-reel decks, cart machines and tape winder.

#### Tape Erasers Model 200-3C and Model 300C

Handy bulk erasers essential for cartridge users to assure clean, noiseless tape. Model 200-3C handheld, easy to use with 6-foot cord and pushbutton thumb switch. Model 300C heavy-duty table top unit for cartridges, and equipped with spindle for reels up to 10.5 inches diameter, 1 inch wide. Both available in 117 or 230 VAC.

#### Head Demagnetizer R-25015

Indespensable for proper head maintenance to insure maximum frequency response, low tape noise . . . Special finished pole piece will not damage head surface . . . High impact molded epoxy case . . . 117 VAC-50/60 Hz.

#### **Lubricated Tape**

World-renowned Scotch Recording Tape type 156 specifically recommended by Spotmaster for tape cartridge use . . . A heavy-duty tape featuring a special lubricated surface for cleaner, longer tape life . . . 1800 feet/7-inch reel or 3600 feet/NAB Hub.

Also available is the Formula-17 tape from Capital Magnetics.

#### Fidelipac Cartridges

Series 300, 600, 1200 available empty or in assorted pre-loaded sizes . . . Custom winding provided . . . Complete stock of cartridge replacement parts.

#### SPLICE D ETECTOR SF-101-B

The SF-1 I1-B utilizes the latest in opto-electronics to detect a s lice in a tape cartridge. An audible tone alerts the operator when the splice is found (tone on/off switch is provide). Upon detection it stops the cartridge reel rotation is mediately to position the splice beyond the recording wint on the tape. Sensitivity may be adjusted to detect tipe kinks, flaws, etc.

Cartridge Size: A, B and C Speed of Operation: 25 to 30 ips

Power Fequirements: 115V, 60 Hz, 85 watts

Weight packed): 10 lbs.

Dimens ons: 7" W x 5" H x 9-1/2" D

#### Model A-2 Audiopak Broadcast Tape Cartridge

Designed to meet all NAB specifications for the type "A" continuous loop tape cartridge, Audiopak Model A-2 offers quality, reliability, and consistently high performance. Available empty or loaded with Formula 17 lubricated tape from 20 seconds to 10.5 minutes playtime.

#### Tape Tags

Handy self-adhesive labels especially die-cut and color-coded for partridge cataloging . . . and is easy to remove . . . Room for three typewritten lines . . . Sheets of 8 tags each . . . Elight distinctive colors.

#### Tape Splice r

#### BE-903 Cleaning Fluid

Our exclus re special blend was developed to meet stringent broadcaster requirements . . . Quickly dissolves accumulated tape paides . . . Will not harm heads or rubber paints . . . Safe to use . . . 16 and 32 oz. cans.

#### **Test Tapes**

Model 3500-TA stereo/mono frequency response and alignment tape and NAB-3 mono frequency response and test tape.



SF-101-B









# Spotmaster®



LS-200



RS-25 Rack Section





DM-20

DM-40



**WIRE UNITS** 

LS-200 LAZY SUSAN — Holds 20C cartridges on rotating stand. Ideal for large storage situations requiring mobility. Equipped with 4 heavy-duty casters and constructed of heavy steel rod finished bright zinc. Each individual RS-25 section is removable. 51½" high, 20½" diameter.

#### **MODULAR UNITS**


DESK MOUNT MODULES — Rotating racks present four-sided storage in attractive Walnut Formica. DM-72 holds 72 cartridges, measures only 22" x 11" x 11". DM-200 provides 200 storage slots. 29½" x 15¾" x 15¾".

DM-40 WALNUT WOODGRAIN FINISHED CABINET — Lazy Susan designed for tabletop operation; holds 40 "A" cartridges. 9-1/2" W x 8" D x 11-7/8" H. Weight 6-1/2 lbs.

DM-20 WALNUT WOODGRAIN FIN-ISHED CABINET — Holds 20 "A" cartridges. Units may be stacked; 9-1/2" W x 4" D x 10-7/8" H. Weight 3-1/4 lbs.

RM-100 WALL MOUNT RACK — Holds 100 "A" size cartridges in minimum space. Walnut Formica trim. 2' x 2' x 4-3/8".

RM-20 is designed for standard 19" rack installation. Put vacant rack space to good use. Holds 20 "A" size cartridges in only 5%" vertical space. Made of aluminum.




DM-200



- PLUG-III AMPLIFIERS
- FET BUS SELECTION
- HIGH O ! LOW LEVEL INPUT
- 8 WATT MONITOR AMP



5BEM-100



8BEM-100

#### **GENERAL DESCRIPTION**

FIVE OR EIGHT MIXER MODELS — The Broadcast Electronics 100-Series dual-channel consoles are available in either fiv - or eight-input mixer models.

SELECTABLE MICROPHONE/LINE LEVEL INPUTS — Identical p ug-in preamplifier modules are used in each mixing channel. These modules can be preset to operate either as low-impedance microphone preamplifiers or to accomm date high-level sources. This feature affords complete flexibility in mixing assignments to meet existing operating equirements or to readily adapt to future changes.

TWO INPUTS PER MIXER — Interlocked, pushbutton selection of two sources per mixer is provided.

FET BUS SELECTION — The preamplifier module circuitry inclu les modern FET output bus selection, permitting silent hannel bus assignment of the mixer preamp output. Dy-contact mechanical switching of low-level audio bus signals is eliminated.

**SPEAKER** MUTING — The 100 Series consoles are supplied with the speaker muting/warning light relay, with a second as a poption. The consoles are prewired for relay

operation in conjunction with Mixers #1 and #2. Muting assignment is easily field-modified for other mixer assignments or extensions.

DUAL OUTPUT CHANNELS AND VU METERING — The output channels are identical in performance. Each plug-in line amplifier module delivers 600 ohm, transformer-isolated, balanced output at a +8 dBm level. Illuminated 3-1/2" VU meters afford continuous visual monitoring of the individual channel outputs. Contact fingers on all plug-in modules are gold-plated.

COMPLETE SYSTEM MONITORING — Monitoring at levels up to 8 watts, rms, affords an aural check of the program or audition channels.

Headphone monitoring of program, audition or cue busses, selectable by pushbutton operation, is standard. A front panel jack and cue gain control permit monitoring up to a 1.0 watt level with 8 ohm headphones.

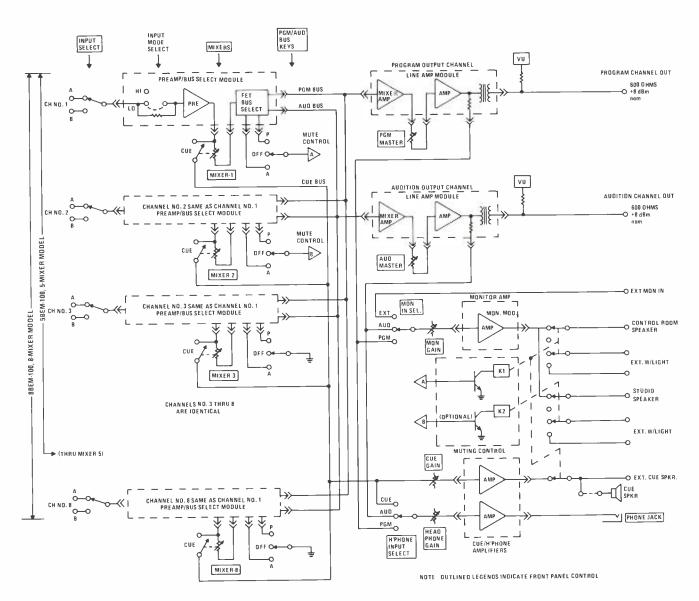
Each input source may be previewed through a cue amplifier/speaker fed from detented cue switch closures actuated at the extreme CCW mixer knob position.


#### **GENERAL DESCRIPTION (Cont.)**

**NEAT-APPEARING SIMPLE INSTALLATION** — All external wiring is made to clearly labeled screw-type barrier strips. Cable access is through openings in the base of the console housing. These features insure simple, neat-appearing installation.

HIGHLY RELIABLE, FUNCTIONAL OPERATION — Reliable, long-term operation, plus attention to human engineering factors for ease of operation and maintenance; further enhanced by warm, yet functional modern styling, insure the 100 Series console user of a highly-professional, yet economically-practical audio console.







#### ORDERING INFORMATION

Model	Stock No.	Description
5BEM-100 8BEM-100	838-0510 838-0810 271-0002	5-mixer, dual channel mono console, sealed-pot mixers 8-mixer, dual channel mono console, sealed-pot mixers Muting Relay
	838-0200	230Vac Power Conversion

#### SPECIFICATIONS.

#### PROGRAM AND AUDITION CHANNELS

#### Inputs

#### Input Impedances (Selectable)/Levels:

Low Mode 150 ohms, -65 dBm nom; -38 dBm max. High Mode 36 K ohms, bal., bridging; -20 dBm nom; +10 dBr max.

#### Frequency Response:

±0.5 dB, 2( Hz to 20 kHz (Reference: 1 kHz.)

#### Distortion:

0.5% or les: +8 dBm output, 20 Hz to 20 kHz.

#### Signal-to-Noise Ratio:

 $65~\mathrm{dB}$  below to +8 dBm output with  $-50~\mathrm{dBm}$  into any low level in sut.

#### Output Impedance/Level:

600 ohms balanced, +8 dBm for zero-VU meter reading; +18 dBm max.

#### Overall Gain:

92 dB.

#### MONITOR CHANNEL

#### Inputs:

Program/At dition/External. Pushbutton selectable.

#### Frequency Response:

 $\pm 0.75~\text{dB}, 5\, \text{\ensuremath{\,^{\circ}}}\, \text{Hz}$  to 20 kHz. (Reference: 1 kHz)

## Distortion:

0.75% or less, 30 Hz to 20 kHz, @ rated rms output and load.

#### Output Power/Impedance:

8 watts rms into 8 ohm load.

#### **CUE AND HEADPHONE AMPLIFIERS:**

1.0 watt rms. Internal cue speaker. Front panel headphone jack and pushbutton program/audition/cue bus selection.

#### MUTING

One muting relay standard. Second relay optional. Standard relay mutes monitor and cue speakers when Mixer 1 activated. Includes terminated contact closure (1A, 125Vac) for warning light operation.

#### POWER REQUIREMENTS:

115Vac, 50/60 Hz (230Vac, 50/60 Hz optional) 50 watt max.

#### **DIMENSIONS:**


5BEM-100: 29.5" W, 13" D, 7.5" H (74.9x33x19.1 cm). 8BEM-100: 32.5" W, 13" D, 7.5" H (82.6x33x19.1 cm).

#### WEIGHT (packed):


5BEM-100: 38 lbs. (17.2 kg). 8BEM-100: 43 lbs. (19.5 kg).



- ADVANCED FET CHANNEL SWITCHING
- MODULAR, PLUG-IN ELECTRONICS
- PRESET HIGH/LOW INPUT SENSITIVITY
- CUE SWITCHES, ALL MIXERS
- MODERN, FUNCTIONAL STYLING
- MONO MIXDOWN AND DUAL CHANNEL OPTIONS



Model 5BES-100



Model 8BES-100

#### **GENERAL DESCRIPTION**

FIVE- AND EIGHT-MIXER MODELS — The Broadcast Electronics 100-Series Stereo Consoles are available in 5-mixer and 8-mixer configurations. Two inputs per mixer, at either microphone or line input levels, are pushbutton selectable.

PROGRAMMABLE MONO/STEREO, HIGH/LOW LEVEL INPUTS — Identical modules are used in each stereo mixer input channel. Modules may be preset for mono/stereo and (or) high/low level to permit the user to gear individual mixing channel operation functions precisely to his programming requirements.

+18 dBM LEFT AND RIGHT CHANNEL OUTPUT CAPA-BILITY — Left and right channel plug-in line amplifier modules deliver +18 dBm balanced stereo outputs, visually-monitored on dual 3-1/2" illuminated VU meters. Adequate "headroom" is insured by the +18 dBm output capability of the line amplifiers.

CONTACT-FREE FET BUS SELECTION — Electronic bus switching, using gated FET techniques, insures fast and

silent operation. Switching is effected by simple, remote application of dc control voltages to the FET circuitry, eliminating mechanical contact closures from low-level audio bus paths.

STEREO MONITOR/HEADPHONE AND SUMMED L & R CUE AMPLIFIERS — Stereo monitoring of program and audition channels, or an external source is pushbutton selected and fed to stereo monitor amplifiers. Stereo headphone amplifier outputs, with pushbutton input selection of program, audition and cue busses, appear on a front panel jack. Through a summed L&R cue bus signal any input may be previewed through the built-in cue amplifier-speaker system.

LONG-LIFE, LOW-NOISE MIXING CONTROLS — Dual potentiometers of sealed, high-reliability, long-life design are used for mixing controls. Dual cue switches, actuated in a detented CCW control position, produce a summed L&R cue bus signal source.

#### GENERAL DESCRIPTION (Cont.)

SIMPLE MUTING LOGIC — Muting of monitor and cue speakers is by transistor-switched relay operation, initiated by the Mixer #1 channel-select key switch. The consoles are prewined for a second optional relay. The relays include terminated contact closures for operation of external warning lights.

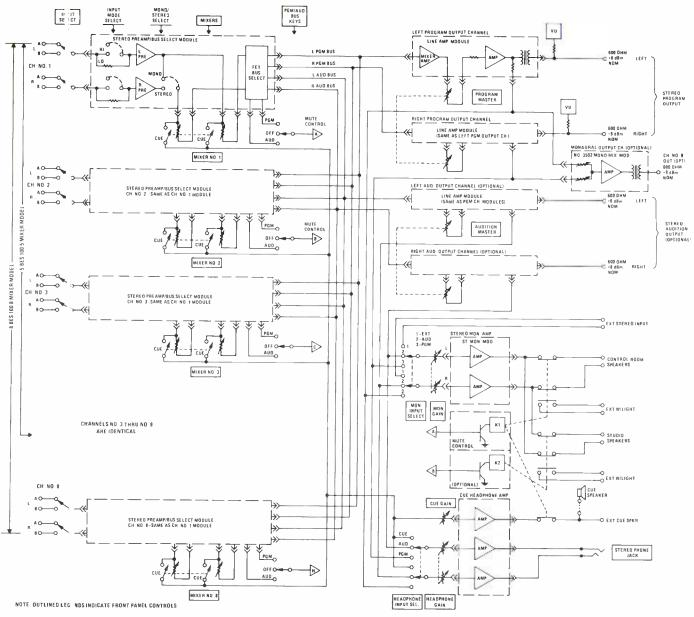
CLEAN, § TRAIGHTFORWARD INSTALLATION — External conjections are made to labelled screw-type barrier strips localed in the cabinet bottom with adjacent cable access openings. This permits an installation completely free from unattractive exposed cables.

#### MONO MIXDOWN/LINE LEVEL AUDITION OPTIONS -

The consoles are prewired to accept optional plug-in modules for line-level monaural or stereo audition outputs where either of these additional operating functions are required. An optional mono program output is also available for simultaneous mono/stereo broadcasting.


**SUPERB STEREO SYSTEM** — The 100-Series Stereo Consoles satisfy the demand for reasonably-priced, professional control equipment, tailored to meet the widely varying requirements of today's stereo broadcaster.

#### **BLOCK DIAGRAM**



## Model 5BES-100 Model 8BES-100

Model 8BES-100 Internal View. As neat inside as outside. Easy to install and maintain.



#### ORDERING INFORMATION

Model	Stock No.	Description
5BES-100	838-0520	5 Mixer Input Stereo Console
8BES-100	838-0820	8 Mixer Input Stereo Console
	918-3504	Audition Channel Line Amplifier Module (2 req'd.)
	918-3502	Mono Mix-Down Amplifier Module
	271-0002	Muting Relay
	838-0200	230 Vac, 50/60 Hz Power Conversion

#### **SPECIFICATIONS**

#### PROGRAM AND AUDITION (OPTIONAL) CHANNELS

Stereo Inputs:

5BES-100 10 into 5 mixers 8BES-100 16 into 8 mixers

Input Impedances/Levels (Selectable):

Low Mode: 150 ohms balanced. –65 dBm, nom., –38

High Mode: 36K ohms balanced, bridging. —20 dBm nom., +10 dBm, max.

Frequency Response:

±0.5 dB, 20 Hz - 20 kHz. Reference: 1 kHz.

Distortion:

0.5% or less @ +8 dBm output, 20 Hz - 20 kHz.

Signal-to-Noise:

Noise (unweighted), 65 dB below +8 dBm output with -50 dBm signal into any low-level input.

Output Impedance/Level:

600 ohms balanced. +8 dBm for zero-VU meter reading. +18 dBm output capability.

Overall Gain:

92 dB.

Monaural Output (Optional):

Same performance specifications as program/audition output channels. Mix ratio adjustable, ±6 dB.

#### STEREO MONITOR CHANNELS

Stereo Inputs:

Pushbutton selectable, program/audition/external.

Frequency Response:

±0.75 dB, 50 Hz - 20 kHz. (Reference: 1 kHz).

#### Distortion:

0.75% or less, 30 Hz - 20 kHz @ 1.5 watts rms into 8 ohm

Output Power/Impedance:

1.5 watts rms per channel into 8 ohm loads.

#### STEREO HEADPHONE AMPLIFIERS:

1.0 watts rms per channel into front panel phone jack. Program, audition and cue pushbutton input select.

#### **CUE AMPLIFIER:**

1.0 watts rms into built-in 8 ohm speaker. Input is summed L+R signal.

#### MUTING:

One muting relay standard. Mutes monitor and cue speakers when Mixer No. 1 activated. Prewired for second optional relay. Relays have terminated contact closures (1A @ 125 Vac) for warning light operation.

#### POWER REQUIREMENTS:

115 Vac, 50/60 Hz (230 Vac, 50/60 Hz optional) 85 watts max.

#### DIMENSIONS:


5BES-100 29.5" W, 13" D, 7.5" H (74.9x33x19.1 cm) 8BES-100 32.5" W, 13" D, 7.5" H (82.6x33x19.1 cm)

#### Weight (packed):


5BES-100 41 lbs (18.6 kg). 8BES-100 48 lbs (21.8 kg).



- STEP T 'PE LADDER ATTEN !! ATORS
- TELEPHONE TYPE CHANNEL KEY SWITCHES
- DUAL, +8 dBm OUTPUT CHANNELS
- MODUL AR, PLUG-IN ELECTHONICS
- CUE SWITCHES, ALL MIXER:
- HIGH/LOW LEVEL INPUT: ELECTION



Model 5BEM-200



Model 8BEM-200

#### GENERAL DESCRIPTION

FLEXIBILITY — Complete flexibility in mixing channel function is a unique feature of the Broadcast Electronics 200-Series, five- and eight-mixer dual-channel monaural consoles. All plug-in input preamplifier modules are identical. They may be preset to accept either balanced, high-level sources or balanced, low-level microphones. Mixing channel assignments may be geared precisely to individual programming requirements with pushbutton preselection of two inputs per mixer.

LADDER ATTENUATORS AND TELEPHONE TYPE SWITCHES — Mixing step-type, ladder attenuators; quiet, telephone-type bus select key switches, and contact-free, FET bus selection contribute to the console's high-grade performance.

**DUAL CH** NNEL DESIGN - A 600 ohm balanced audition chann is equal in performance to the program channel

**HUMAN ENGINEERED** — The uncluttered control panel arrangement affords convenient, error-free operation. Input pushbutton switches are logically grouped for mixer input preselection; program, audition or external source inputs to the monitor amplifier; and program, audition and cue bus inputs to the headphone amplifier. Masters, plus monitor, headphone and cue gain controls are panel mounted. Illuminated, 3-1/2" VU meters continuously display both program and audition channel output levels.

**PLUG-IN ELECTRONICS** — All active circuitry, other than the power supply/relay assembly, is on plug-in modules with gold-plated contact fingers to insure long-term socket mating reliability.

## Deluxe 5 and 8 Mixer, Dual Channel, Mono

#### GENERAL DESCRIPTION (Cont.)

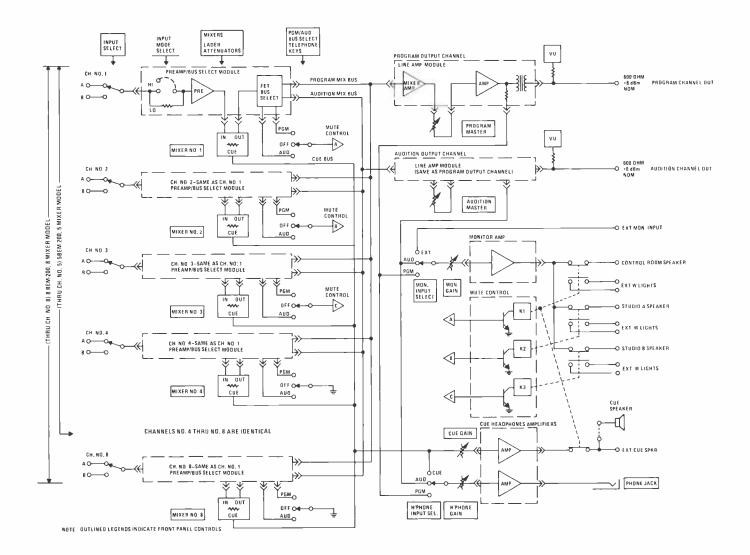
**NEAT AND SIMPLE INSTALLATION** — Completely free from exposed wiring, incoming cables are connected to internal, labelled, screw-type barrier strips with cable access through the base of the cabinet. An outstandingly neat installation results.

FULL MONITORING — An 8-watt monitor amplifier and individual 1-watt headphone and cue amplifiers afford complete operational and preview monitoring capability. Three muting relays equipped with terminated warning light contacts (1A @ 125 Vac) are controlled by channel activation of the first three mixer channel select keys. Muting logic is straightforward and readily field modified for alternative or expanded muting assignments.


**FET BUS SELECTION** — Output channel bus selection is controlled electronically by remote FET dc switching, eliminating mechanical contact closures from the low-level audio bus switching system.

**SUPERB PERFORMANCE** — Guaranteed electrical specifications and logically-positioned operating controls, complemented by attractive modern styling, make the Broadcast Electronics 200-Series Consoles the clear choice to satisfy the most demanding operating requirements.

#### **BLOCK DIAGRAM**



## Deluxe 5 and 8 Mixer, Dual Channel, Mono



#### ORDERIN 3 INFORMATION

Model	Stock No.	Description
5BEM-200	838-0511	5-mixer inputs, step attenuators and telephone type channel keys. Dual mono output channels.
8BEM-200	838-0811	8-mixer inputs, step attenuators and telephone type channel keys. Dual mono output channels.
	838-0200	230 Vac, 50/60 Hz power conversion.

#### SPECIFIC TIONS

#### PROGRAM AND AUDITION CHANNELS

#### Inputs:

5BEM-200 10 into 5 mixers 8BEM-200 16 into 8 mixers

#### Input Impedances/Levels (Selectable):

Low Mode 150 ohms, balanced. -65 dBm nom., -38 dBm max.

High Mode 36K ohms balanced bridging. -20 dBm nom., +10 dBr |, max.

#### Frequency Response:

±0.5 dB, 20 Hz - 20 kHz. Reference: 1 kHz.

#### Distortion:

0.5% of les: @ +8 dBm output, 20 Hz - 20 kHz.

#### Signal-to-Noise:

Noise (unveighted), 65 dB below +8 dBm output with -50 dBm s anal into any low-level input.

#### Output Impedance/Level:

600 ohms lalanced. +8 dBm for zero-VU meter reading, +18 dBm output capability.

#### Overall Gain:

92 dB.

#### MONITOR CHANNEL

Pushbutton Selectable; Program/Audition/External.

#### Frequency Response:

±0.75 dB, 5 Hz - 20 kHz. Reference: 1 kHz.

#### Distortion:

0.75% or less, 30 Hz - 20 kHz @ 8 watts, rms into 8 ohm

#### Output Power/Impedance:

8 watts rms into 8 ohms load.

#### CUE AND HEADPHONE AMPLIFIERS:

1.0 watt rms into 8 ohms loads. Internal cue speaker. Front panel headphone jack and program/audition/cue pushbutton selection.

#### MUTING:

Three relays provided. Prewired for monitor/ cue muting through Mixer No. 1. Relays No. 2 and No. 3 controlled by Mixers No. 2 and No. 3 respectively. Other combination by simple field strapping. Relays have terminated 1A, 125 Vac warning light contacts.

#### POWER REQUIREMENTS:

115 Vac, 50/60 Hz (230 Vac, 50/60 Hz optional). 70 watts maximum.

#### **DIMENSIONS:**


5BEM-200 29.5" W, 14" D, 9.5" H (74.9 x 35.6 x 24.1 cm) 8BEM-200 32.5" W, 14" D, 9.5" H (82.6 x 35.6 x 24.1 cm)

#### Weight (packed):


5BEM-200: 45 lbs. (20.4 kg). 8BEM-200: 56 lbs. (25.4 kg).



- LADDER STEP ATTENUATORS
- MODULAR PLUG-IN ELECTRONICS
- CONTACT-FREE BUS SELECTION
- TELEPHONE-TYPE CHANNEL KEYS
- FOUR LINE-LEVEL OUTPUTS
- MONO MIX-DOWN
   OPTION



Model 5BES-200



Model 8BES-200

#### **GENERAL DESCRIPTION**

THE COMPLETE STEREO CONSOLE — The Broadcast Electronics 200-Series Dual Stereo Consoles, available with either five or eight input mixing channels feature identical line-level output stereo program and audition channels, with VU meter switching to either stereo channel pair. Mixing controls are maintainable, step-type dual ladder attenuators. Quiet-operating, telephone-type channel select switches are used.

MONO- MIX-DOWN OPTION — For applications requiring a summed L+R mono signal in addition to the stereo program outputs, the consoles are prewired to accept an optional plug-in module for this purpose.

INTEGRAL HIGH/LOW LEVEL AND MONO/STEREO MODE SELECTION — Identical stereo preamplifier modules are used in all mixing channels. Modules may be preprogrammed for mono or stereo operation; and for either low impedance microphone, or line-level input service. The user can thus assign mixing channel functions to meet

current operating requirements and can readily change them to satisfy future combinations, without obsolescence.

**DUAL CHANNEL DESIGN** - A 600 ohm balanced audition channel is equal in performance to the program channel.

STEREO MONITOR AND HEADPHONE AMPLIFIERS — High-quality control room and studio stereo monitoring of program, audition or an external input is afforded by 8-watt per channel monitor amplifier modules. Terminated in a front panel jack, headphone monitoring at up to a 1-watt level, of stereo program and audition channels, plus a summed L+R cue bus signal, insures full aural access to critical portions of the console system.

PREFADER PREVIEW, ALL INPUTS — A built-in cue amplifier-speaker system is fed from a summed-stereo bus. Bus signals are applied by dual cue switches on each mixer control, actuated in the detented closed-fader position.

#### GENERAL DESCRIPTION (Cont.)

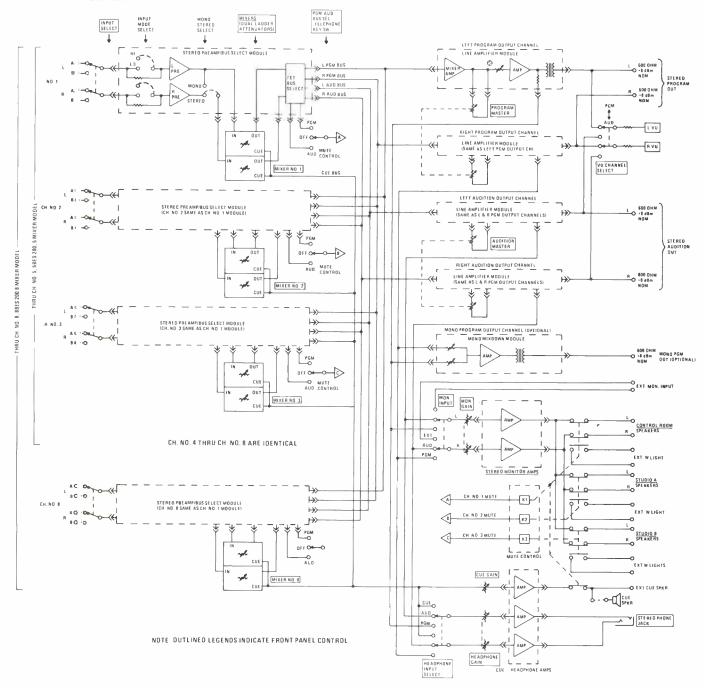
NO EXPCSED EXTERNAL CABLING — With labelled, screw-type barrier strips and adjacent cable access openings, the 200-SI ries Consoles are a pleasure to install. The completed installation is free from exposed incoming wires and cables, with a truly professional appearance.

HUMAN | NGINEERED FOR LONG-TERM SERVICE — Special at ention has been focused on control and switch locations to insure minimum error and maximum operating ease. The 200-Series Consoles are the choice of today's discerning stereo broadcaster. They perform . . . they produce the sound that satisfies the most demanding stereo programm no.


ADVANCED, FET, ELECTRONIC BUS SELECTION — Initiated by remote dc voltage fast-acting, low-noise selection of mixing busses is accomplished by gated-FET, contact-free switching, with no mechanical closures in the relatively low-level audio bus paths.

MUTING — Three muting relays are supplied, each with terminated contact closures for external warning light operation. The relay circuit is wired for individual operation in conjunction with the first three mixers, however the muting logic is simple and accessible for other, or expanded relay interlock arrangements.

#### **BLOCK D AGRAM**



## Model 5BES-200 Model 8BES-200



#### ORDERING INFORMATION

#### 200-Series, Deluxe Dual Channel Stereo Consoles

Model	Stock No.	Description
5BES-200	838-0521	5 Mixer Input Stereo Console
8BES-200	838-0821	8 Mixer Input Stereo Console
	918-3502	Mono Mix-Down Module
	838-0200	230Vac, 50/60 Hz Power Conversion

#### **SPECIFICATIONS**

#### PROGRAM AND AUDITION CHANNELS

#### Stereo Inputs:

5BES-200 10 into 5 mixers 8BES-200 16 into 8 mixers

#### Input Impedances/Levels (Selectable):

Low Mode: 150 ohms balanced. —65 dBm nom., —38 dBm max.

High Mode: 36K ohms balanced, bridging. —20 dBm nom., +10 dBm max.

#### Frequency Response:

±0.5 dB, 20 Hz - 20 kHz. (Reference: 1 kHz)

#### Distortion

0.5% or less @ +18 dBm output, 20 Hz - 20 kHz.

#### Signal-to-Noise:

Noise (unweighted), 65 dB below +8 dBm output withh -50 dBm signal to any low-level input.

#### Output Impedance/Level:

600 ohms balanced. +8 dBm for zero-VU meter reading. +18 dBm output capability.

#### Overall Gain:

92 dB.

#### Monaural Output (Optional):

Same performance specifications as program/audition output channels. Mix ratio adjustable, ±6 dB.

#### STEREO MONITOR CHANNELS

#### Stereo Inputs:

Pushbutton selectable, program/audition/external.

#### Frequency Response:

±0.75 dB, 50 Hz - 20 kHz. (Reference: 1 kHz.)

#### Distortion:

0.75% or less, 30 Hz - 20 kHz @ 8 watts rms into 8 ohm

#### Output Power/Impedance:

8 watts rms per channel into 8 ohm loads.

#### STEREO HEADPHONE AMPLIFIERS:

1.0 watt rms per channel to front panel jack. Program, audition and cue pushbutton input select.

#### **CUE AMPLIFIER:**

1.0 watt rms to built-in 8 ohm speaker. Input is summed L+R signal.

#### MUTING:

Three muting relays. As wired, one relay mutes monitor and cue speakers when Mixer 1 activated. Other two operate with Mixers 2 and 3. Easily field modified for other, or expanded, muting control. Relays have 1A/125Vac terminated contact closures for external warning lights.

#### POWER REQUIREMENTS:

115Vac, 50/60 Hz (230Vac, 50/60 Hz optional) 105 watts max.

#### **DIMENSIONS:**

5BES-200: 29.5" W, 14" D, 9.5" H (74.9x35.6x24.1 cm) 8BES-200: 32.5" W, 14" D, 9.5" H (82.6x35.6x24.1 cm)

#### Weights (packed):

5BES-200 47 lbs. (21.3 kg.). 8BES-200 58 lbs. (26.3 kg.).



- SELECTABLE HI/LO SENSITIVITY, ALL CHANIJELS
- INDIVIDUAL MONITOR, HEADPHONE AND CIE AMPLIFIERS
- STRAIGHTFORWARD, NEAT INSTALLA-TION
- EXCELLENT FOR ON-AIR, NEWSROOM, REMOTE AND PRODUCTION USE



#### GENERAL DESCRIPTION

COMPAC1, PROFESSIONAL PERFORMANCE — Incorporating nodern solid-state technology, the Broadcast Electronic: Model 4BEM-50 4-Mixer Monaural Console affords prefessional performance at reasonable cost. Compact, yet uncluttered, the 4BEM-50, with two inputs per mixer, car handle the selection and level control/mix of up to eight sources.

MICROPH ONE OR LINE LEVEL INPUT SELECTION — Flexibility s a feature. Each mixing channel uses identical input prea implifier circuitry which can be prewired for either low impedance microphone service or for use with high-level input equipment.


COMPLET: MONITORING AND CUE CAPABILITY — Individual monitor, headphone and cue amplifiers with front panel input and level control insure aural monitoring capability • f all critical functions.

RUGGED, LOW-NOISE MIXER CONTROLS — Sealed, high-reliability, potentiometers are used for mixing. These are of special design, intended for applications where continual use is required. All mixers are equipped with cue switches.

MONITOR, CUE SPEAKER MUTING — Monitor amplifier output and the built-in cue loudspeaker are automatically muted whenever Mixer #1 is used. Muting assignment to other mixing channels is easily effected by strapping. Terminated relay contacts (1A, 125 Vac) for warning light operation are included.

**EASY TO INSTALL. NO EXPOSED CABLE** — All incoming cables connect to labelled screw-type barrier strips with adjacent access openings in the bottom of the cabinet. This eliminates exposed wiring.

**EFFICIENT, PROFESSIONAL OPERATION** — High quality performance and clean functional operation highlight the ideal console for production, on-air, newsroom or remote broadcast purposes — or for educational and industrial applications.



Hinged top cover and front panel give full access to the barrier strips for installation and all control switches and components for maintenance.

#### ORDERING INFORMATION

Model No. Stock No. 48EM-50 838-0450

838-0450 4-M 838-0201 230

4-Mixer Monophonic Console 230 Vac 50/60 Hz Power Conversion

Description

#### **SPECIFICATIONS**

#### **PROGRAM CHANNEL**

Inputs:

Two per mixer, total: 8

Input Impedances/Levels (Strappable):

Low Mode: 150 ohms balanced. -65 dBm nom., -38 dBm

max

High Mode: 20K ohms balanced bridging. -20 dBm nom.,

0 dBm max.

Frequency Response/Distortion:

±2.0 dB/0.5%, 30 Hz - 20 kHz (Reference: 1 kHz + 8 dBm)

Signal-to-Noise:

65 dB (unweighted) below +8 dBm output. -50 dBm signal

to any low-level input.

Overall Gain:

90 dB minimum.

Output Impedance/Level:

600 ohm balanced. +8 dBm for zero-VU meter reading.

+16 dBm max.

MONITOR AMPLIFIER

Frequency Response:

±2.0 dB, 40 Hz - 20 kHz (Reference: 1 kHz)

#### Distortion:

0.5% or less, 40 Hz - 20 kHz @ rated output and load.

#### Output Power/Impedance:

1.5 watts rms into 8 ohms load.

#### **HEADPHONE AMPLIFIER:**

1.0 watt rms into 8 ohms load. Front panel jack. Program/cue/external input.

#### **CUE AMPLIFIER:**

1.0 watt rms into built-in 4 ohm speaker.

#### MUTING

Assignable by strapping to any channel input combination.

#### **POWER REQUIREMENTS:**

115 Vac, 50/60 Hz (230 Vac, 50/60 Hz optional) 40 watts

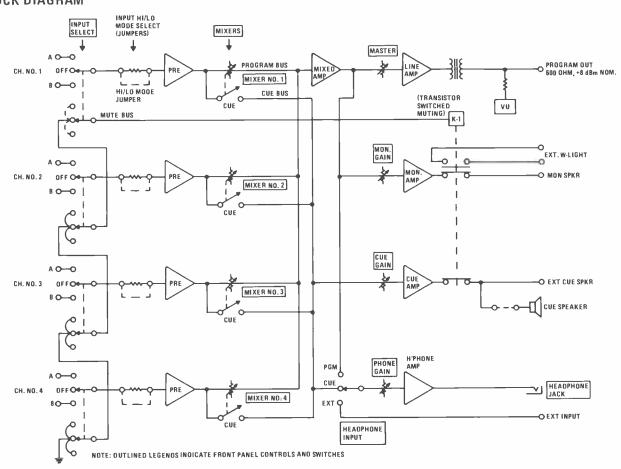
#### **DIMENSIONS:**

18" W, 13" D, 7.5" H (45.8 x 33 x 19.1 cm)


#### **SHIPPING WEIGHT:**

23 lbs. (10.4 kg).

#### **BLOCK DIAGRAM**







- HIGH/LOW INPUT SENSITIVITY SELEC-TION
- CUE SWITCHES, ALL MIXERS
- INDIVIDUAL MONITOR, CUE, HEAD-PHONE AMPLIFIERS
- EXCELLENT PERFORMANCE REASONABLE COST

- 8 STEREO INPUTS
- IDEAL FOR STEREO PRODUCTION OR ON AIR

#### GENERAL DESCRIPTION

ACCOMMC DATES 8 STEREO INPUT SOURCES — The Broadcast lectronics 4BES-50 four-mixer stereo console features quality stereo performance at a practical price. This versat le console allows preselection of eight stereo input sources with intermix and level control of four of these simultaneously.

MICROPHCINE/LINE LEVEL AND MONO/STEREO MODES PILESETTABLE — Each mixing channel stereo preamplifie is identical. By strapping, they may be preset for love-impedance microphone, or high-level input service; and in-phase stereo outputs can be derived from a mono sou ce.

DUAL VU METERS AND STEREO MONITORING — Visual mon toring of left and right channel outputs is by individual Illuminated, 3-1/2" VU meters. Aural monitoring at 1.5 watt rms level, per channel for operating position an I studio loudspeakers, plus stereo headphone 1-watt per channel amplifier outputs, terminated in a front panel jack, insure close surveillance of program quality. In addition to stereo program channel information, an

external stereo source and mono cue bus material may be monitored by headphones.

CUE-SWITCHES ON ALL FADERS — The high reliability, low-noise sealed dual potentiometers used for mixer level control are fitted with cue switches so that each source can be previewed through the self-contained cue amplifier-speaker system.

MUTING LOGIC — Monitor and cue speakers are relaymuted through contact closures on the mixer A-B input select key switches. Normally wired for muting in conjunction with Mixer #1 operation, other assignments are readily made in the field by strapping.

IDEAL FOR STEREO PRODUCTION OR ON-AIR USE — The stereo performance characteristics of the 4BES-50 are excellent and make it an ideal tool in the production of stereo taped material, or where a modest, yet flexible control room/studio operation is involved, totally suited for on-air stereo FM broadcast use.

#### ORDERING INFORMATION

Model No. Stock No. 4BES-50 838-0452 838-0201

#### Description

4-Mixer Stereo Console 230 Vac 50/60 Hz Power Conversion

#### **SPECIFICATIONS**

#### STEREO PROGRAM CHANNELS

#### Stereo Inputs:

Two per mixing channel. Total: 8.

#### Input Impedances/Levels:

150 ohms balanced. -65 dBm, nominal, -38 dBm max. -or- 36K ohms balanced bridging. -20 dBm, nom., 0 dBm max. In-phase stereo outputs may be derived from a mono source. Above modes preset by internal strapping.

#### Frequency Response:

±2.0 dB, 30 Hz - 20 kHz. (Reference: 1 kHz.)

#### Distortion:

0.5% or less, 30 Hz - 20 kHz @ +18 dBm output.

#### Signal-to-Noise:

65 dB (unweighted) below +8 dBm out with -50 dBm low level input signal.

#### Output Impedance/Level:

600 ohms balanced. +8 dBm for zero-VU meter readings. +16 dBm max.

#### STEREO MONITOR AMPLIFIERS

#### Frequency Response:

±2.0 dB, 40 Hz - 20 kHz. (Reference: 1 kHz).

#### Distortion:

0.5% or less, 40 Hz - 20 kHz @ rated outputs and loads.

#### Output Power/Impedance:

1.5 watts rms per channel into 8 ohm loads.

#### STEREO HEADPHONE AMPLIFIERS:

1.0 watt rms per channel into front panel jack. Program/ext/cue inputs.

#### MUTING:

As wired, monitor and cue speakers muted by Mixer 1 A-B input select switch. Assignable, by strapping, to any channel input. Muting relay includes 1A, 125 Vac warning light contacts.

#### POWER REQUIREMENTS:

115 Vac, 50/60 Hz (230 Vac, 50/60 Hz optional) 50 watts maximum.

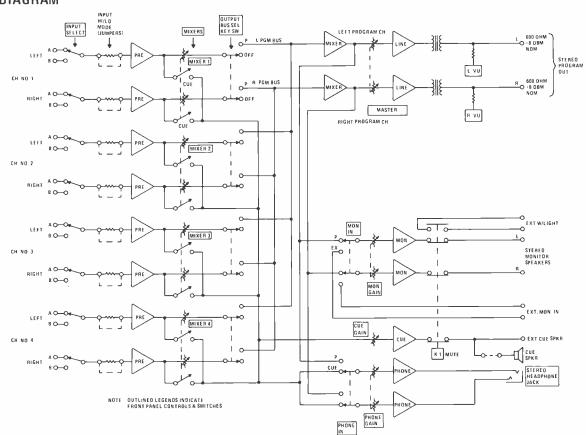
#### **DIMENSIONS:**

18" W, 13" D, 7.5" H (45.8x33x19.1 cm).

#### **WEIGHT (PACKED):**

24 lbs. (10.8 kg).

#### **BLOCK DIAGRAM**







- TRANSFORMER BALANCED INPUTS
- CUE SWITCHES, ALL MIXERS
- FOR BROADCAST, A/V, CCTV AND CATV
- SWITCHABLE MICROPHONE/HIGH LEVEL INPUTS
- INTEGRAL TONE GENERATOR

#### GENERAL GESCRIPTION

#### BROADCAST, A/V, CCTV AND CATV APPLICATIONS-

The Broadc st Electronics 4BEV-50 rack-mount, four-mixer "Versa-Conple" brings, in a self-contained, compact package operating versatility usually expected only in larger, desk-top units. The "Versa-Console" is useful for production and semi-permanent broadcast remote originations. Its multi-input flexibility makes it a valuable tool as the aural complement in audio/visual systems for industrial and educational training purposes or for CATV studio origination.

#### ACCOMMO DATES WIDE CHOICE OF INPUT SOURCES

—The first three mixing channels are identical, accepting either low-impedance microphone or high-level inputs through real panel preset switching. Two inputs may be selected for each mixer by adjacent switch operation. Mixer 4 has additional high-level input capability. It will accept one low-level input or three pushbutton-selected high-level inputs. Thus, a total of ten sources may be selected for up to four simultaneous "mixes."

#### SEALED M XER CONTROLS WITH CUE SWITCHING-

Mixers are lang-life sealed potentiometers, each equipped

with cue switches. This permits preview of input sources through the built-in cue amplifier and speaker. The latter is automatically muted whenever input 1A is activated.

1 kHz TONE GENERATOR — An internal tone generator facilitates quick and accurate output level adjustment.

**HEADPHONE MONITORING/EXTERNAL AMPLIFIER FEED** — Either program output or cue bus information may be monitored through the headphone amplifier with front panel jack output. Program material appears on a rear panel high-impedance output terminal for feeding external PA or monitoring equipment.

**DESIGNED FOR SIMPLE INSTALLATION** — External wiring connections are made to labelled rear-panel screwtype barrier strips or for program output and ground, to binding posts.

COMPACT, COMPLETE, CONTROL CENTER — Astoundingly versatile for its size, the "Versa-Console" is an outstanding unit where selection and mixing of many inputs of either microphone-level or line-level nature are involved.

#### 4-Mixer, Rack Mount, Versa Console

#### ORDERING INFORMATION

Model No.	Stock No.	Description
4BEV-50	838-2000 838-0201	4-Mixer Mono Console, Rack Mount 230 Vac 50/60 Hz Power Conversion

#### **SPECIFICATIONS**

#### **INPUTS:**

Mixers No. 1, 2 and 3 - two per mixer; high or low level. Mixer No. 4 — one, high or low level, plus three pushbuttonselectable high-level inputs. Tone generator — internal level

#### INPUT IMPEDANCES/LEVELS (SWITCHABLE - REAR PANEL)

Low Level Mode: 150 ohms bal. -50 dBm nom., -38

High Level Mode: 20K ohms bal, bridging. -20 dBm nom., +10 dBm max.

#### **OUTPUTS**

#### Program:

600 ohms balanced. +4/+8 dBm switchable for zero-VU meter reading. +18 dBm max.

#### Cue:

1.0 watt rms to internal speaker. FET muted.

#### Headphone:

1.0 watt rms to front panel jack. Program/cue input select.

#### PA:

10K ohms unbalanced. 0.45V @ +8 dBm program out level. Adjustable. Rear panel phono jack.

#### FREQUENCY RESPONSE (PROGRAM & PA OUTPUTS):

±1.5 dB, 30 Hz - 20 kHz (Reference: 1 kHz)

DISTORTION: (PROGRAM CHANNEL):

0.5% or less, 30 Hz - 20 kHz, +8 dBm output.

#### SIGNAL-TO-NOISE (unweighted):

60 dB below +8 dBm out with -50 dBm signal to any lowlevel input.

#### POWER REQUIREMENTS:

115 Vac, 50/60 Hz, 11 watts max.

#### **DIMENSIONS:**

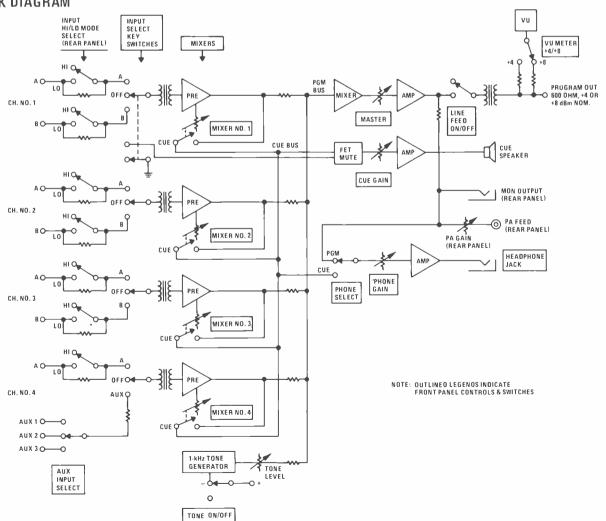
19" W, 10" D, 3.5" H (48.3 x 25.4 x 8.9 cm)

EIA Std 19" rack mtg.

#### SHIPPING WEIGHT:

14 lbs. (6.4 kg).

#### **BLOCK DIAGRAM**





Model SL-4100 shown with eight mic/line mixing channels, two mic/line mixing channels with muting and two remote input channels.

- VERTICAL FADERS
- COMPLETELY-SHIELOED INPUT MODULES
- LOW-NOISE REEO RELAY BUS SELECTION
- 12-INPUT CHANNEL CAPABILITY
- OUAL-CHANNEL OUTPUT, MONO OR STEREO
- MOOULAR PLUG-IN ELECTRONICS
- TRANSFORMER BALANCEO INPUTS

#### **GENERAL DESCRIPTION**

VERTICAL FADER, MULTI-MIX FLEXIBILITY — The Broadcast Electronics 4000-Series modular, dual-channel consoles, a tailable in monaural or stereophonic models, afford the discriminating AM, FM or TV broadcaster a quality ver ical-fader console at reasonable cost. These consoles fill the need for operating situations where a large number of imput sources must be simultaneously mixed and control ed.

THREE MIXING-CHANNEL MODULE TYPES — The consoles accommodate up to 12 input modules of three different functions. The first type houses the components and electronics with provision for pushbutton selection of two source; and output feed to two mix busses. Preset switching establishes channel use for either low-impedance microphone or line-level inputs. The stereo model also includes me no/stereo switching whereby in-phase stereo outputs are produced from a monaural source.

The second type module is essentially identical to the first with the added feature of DIP-switch programmable mutik 3-logic control of up to 16 different combinations of input/mix bus alignments.

The mird accommodates three selectable  $600\Omega$  balanced remote line or network inputs (two stereo, one mono in the stereo model) with provision for program due feed or intercom facilities to the remote origination loca-

tion. The remote feed module is used in conjunction with a standard, unmuted input module and this combination occupies two module spaces.


INDEPENDENT CUE SWITCHING — When a large number of mixing channels are involved it is general practice to predetermine individual channel-fader positions. "End-of-travel" cue switch activation defeats this objective. The 4000-Series consoles feature individual prefader preview switching by utilization of a key-type "operation mode select" switch with program/off/cue indexing.

#### SEPARATE, OR SIMULTANEOUS MIX-BUS SELECTION

- All mix busses are balanced and by color-coded pushbutton selection, the output of each mixing-channel module may be fed to either of two mix busses, or to both.

VU METERING, ALL OUTPUT CHANNELS — Each program output channel operates at a nominal +8 dBm output level with a minimum of 10 dB headroom reserve. Individual 3-1/2" illuminated VU meters assure continuous visual monitoring of all program channels. The monaural model has two meters; the stereo model, four.

The stereo model is prewired to accept two optional mono mixdown modules where a "summed L+R" line-level, monaural output of Mix 1 and/or Mix 2 is desired for simulcast operation.



#### **GENERAL DESCRIPTION (Cont.)**

**FULL-FIDELITY MONITORING** — Key-switch input selection of the program channels and an external source to the input of an 8-watt rms monitor amplifier (two provided in stereo model) produces excellent reproduction of the programming, appropriately muted at the operating position and in the various studios.

HEADPHONE MONITORING WITH PROGRAM-CUE OVERRIDE — Terminated in a front panel jack, headphone monitoring of either mono or stereo program outputs and mono cue bus information at up to a 1-watt rms output level is accomplished.

Program-cue "override" capability is a unique feature. In the cue mode, panel level controls permit intermix of program and cue signal to satisfy individual operating preferences.

CUE/INTERCOM SYSTEM — In addition to the normal cueing function, the 1-watt rms cue amplifier-speaker system is utilized for two-way intercommunication between the operating position and two studios. Small PM speakers in each studio with simple two-conductor interconnection to the console complete the intercom function. "Talk-listen" control is at the console position.

#### COMPLETE MUTING-ASSIGNMENT FLEXIBILITY -

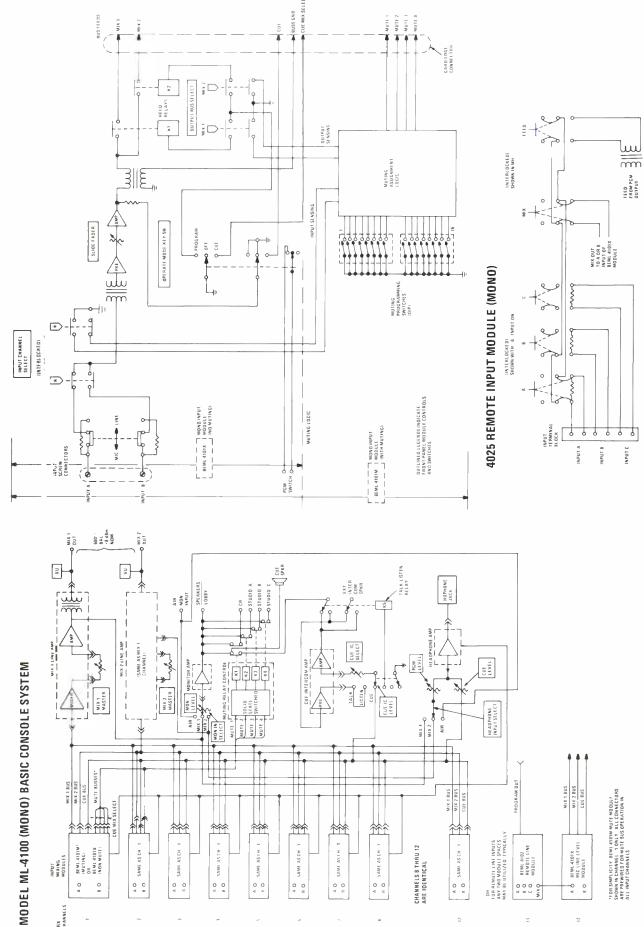
The consoles include four muting relays. Relay actuation is controlled by a C-mos quad and/or select gate system, programmed by dual 8-position DIP-type switches located in the input mixing module. The switches are labelled so that any combination of A-B inputs or Mix 1-2 outputs may be programmed to actuate a specific relay. Normally-open contacts on each relay are terminated for slave operation of external warning-light relays.

AMAZINGLY-SIMPLE INSTALLATION, FULL ACCESSIBILITY FOR MAINTENANCE — For a console of its system complexity, installation is surprisingly simple. External wiring enters through access openings in the console base. All input connections are made to labelled screw-type barrier strips on each module, easily accessible by raising the hinged top lid. Output connections are to similar-type terminals inside the right hand end of the console.

Individual input mixing modules are easily removed for servicing. Pressure-locked under the front-edge, leather-finish padded arm rest, a simple quarter-turn fastener at the top rear of the module allows its removal from a base-mounted printed circuit board socket. The right hand panel containing the VU meters and secondary operating controls hinges forward. The plug-in modular electronics (line output, monitor, cue and headphone amplifiers) are immediately behind this panel area and may be hinged upward for complete access to all system wiring. The console may be mounted tight to a wall without impairing access to wiring.

FLEXIBILITY, OPERATING EASE, QUALITY PERFORMANCE — The ever-increasing complexity of today's programming with its demands for simultaneous level control of many inputs is rapidly placing greater emphasis on vertical fader designs with their expanded manual control capability. Most consoles of this type are either of custom design at prohibitively high prices or are intended primarily for the recording or film industries. The 4000-Series Consoles have been designed by experienced, broadcast-oriented people — for the AM, FM and TV broadcaster. They perform the multi-functions you need — at prices competitive with many rotary-mixer consoles, with their basic "two-hand, two-mixer" limitation.





#### 12-Mixer, Vertical Fader, Dual Channel

#### ORDERING INFORMATION

Model No.	Stock No.	Description
ML-4000	838-4000	Monaural dual-channel console chassis with provision for accepting up to 12 input modules.
SL-4100	838-4100	Stereo dual-channel console chassis with provision for accepting up to 12 input modules.
4021	980-4021	Mono Input Mixing Module, with muting logic.
4023	980-4023	Mono Input Mixing Module, less muting logic.
4025	980-4025	Mono Remote Input Module (feeds mono Input Mixing Module).
4022	980-4022	Stereo Input Mixing Module, with muting logic.
4024	980-4024	Stereo Input Mixing Module, less muting logic.
4026	980-4026	Stereo Remote Input Module (feeds stereo Input Mixing Module).
3502	918-3502	Mono mix-down module for stereo (4100) units.
	828-0200	230 VAC Power Option (either model).

Note: Mono mix-down module—When used, two modules required (one for MIX-1, one for MIX-2). Mix-down module is necessary to use feed function of remote modules in SL-4100 Console.

#### **SPECIFICATIONS**

PROGRAM CHANNELS (Mono: two; Stereo: four) Input Mixing Channels:

12 module spaces provided. Remote input capability requires two spaces: one for remote feed module; one for associated standard input module. Blank face plates are installed on any open module spaces.

Input Impedances/Levels (Preamp Modules):

Low Mode: 150 ohms balanced. -70 dBm nominal;

-30 dBm maximum.

High Mode: 36K ohms balanced, bridging. -20 dBm, nom., +20 dBm maximum.

Input Impedances/Levels (Remote Feed Modules): 600 ohms balanced. -20 dBm, nom.; +20 dBm max.

Mono/Stereo Select (BESL-4006):

In-phase stereo outputs from monaural source.

Frequency Response:

±0.5 dB, 20 Hz - 20 kHz (Reference: 1 kHz).

Distortion:

0.5% or less, 20 Hz - 20 kHz @ +8 dBm output.

Signal-to-Noise (unweighted):

70 dB or greater below +8 dBm output, with -50 dBm input signal.

Output Impedance/Level:

600 ohms balanced, +8 dBm nominal; +18 dBm maximum.

MONAURAL OUTPUT CHANNEL

(Optional, SL-4000):

Same performance as program channels.

MONITOR CHANNEL

(Mono: one; Stereo: two)

Inputs:

Mix 1, Mix 2, External; key-switch selectable.

Frequency Response:

±0.75 dB, 50 Hz - 20 kHz (Reference: 1 kHz).

Distortion:

0.75% or less,  $\,30\,\,\text{Hz}\, \cdot 20\,\,\text{kHz}$  @ rated output and load.

Output Power/Load:

8 watts rms per channel, 8 ohm load.

HEADPHONE AMPLIFIER (Mono: one; Stereo: two)

1 watt rms per channel. Pgm 1/Pgm2/Cue key-switch input selection. Program and cue levels can be intermixed in cue position. Front panel jack.

#### **CUE/INTERCOM AMPLIFIER:**

1-watt rms mono output to panel speaker. Inputs mono or summed L+R in stereo model. Front panel Cue/Talk/Listen and studio intercom select by key switching.

#### MUTING

Four relays standard. Programmable assignment of any input/output bus combination. Relays include N.O. contacts terminated for external warning light operation.

#### POWER REQUIREMENTS:


115Vac, 50/60 Hz (230Vac optional). BEML-4006, 110W; BESL-4006, 130W max.

#### **DIMENSIONS:**

43.5" W, 11" H, 27.5" D (110.5x27.9x69.9 cm)

WEIGHTS (Packed)

ML-4000, 154 lbs. (70.3 kg.) SL-4000, 160 lbs. (72.6 kg.)



Model SL-4100 with top and right-hand front panels open. Input cabling readily terminated on input module top barrier strips. Output barrier strips at lower right. System plug-in electronic modules and secondary front panel controls and switches readily accessible. Installation eliminates all exposed cabling.



- 22 INPUTS TO 10 SLIDE FADERS
- MODULAR PLUG-IN ELECTRONICS
- DUAL HANNEL OUTPUT
- MONO OR STEREO MODELS
- CONTACT-FREE, FET BUS SELECTION
- ECONOMICAL PRICE



Model SL-3110 Stereo Model

#### **GENERAL DESCRIPTION**

REASON/BLY-PRICED, SLIDE-FADER CONSOLE — To satisfy the increasing demand for multichannel vertical-fader flex pility, Broadcast Electronics offer in standard monaural or stereophonic configurations, at prices competitive with rotary-mixer models, the 10-channel ML-3010 mono and SL-3110 stereo dual-channel output consoles.

COMPLETE INPUT FLEXIBILITY — Using the widely-accepted universal modular input preamplifier technique pioneered in B-E rotary-mixer console models, the new consoles deature integral module switching to permit individual input channel use for either low impedance microphone or line-level input service. The stereo model also features mono/stereo selection. Mixers # through #8 accept two inputs per mixer; and #9 and #10, three each. Input preselection is by interlocked pushbuttons. Mixer outputs, by advanced, contact-free FET switching, may be fed separately or simultaneously to the dual output channels.

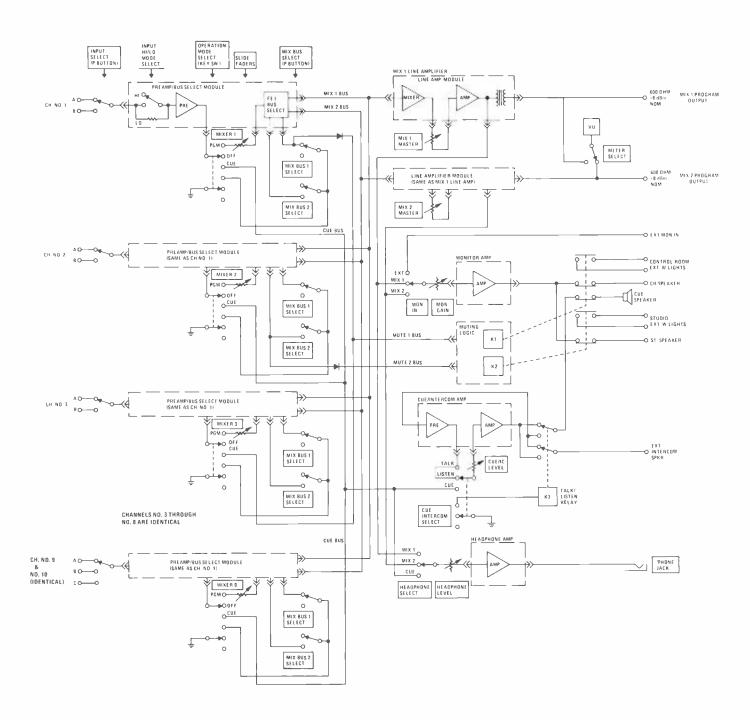
PRE-FADER PREVIEW — Multichannel consoles involving many inputs generally require presetting of the input channel fader positions. Cue switches operate independently of fader position. Separate interlocked pushbuttons, in an "operation mode select" function, determine program, cue or off assignments.

DUAL CHANNEL OUTPUT — The mono and stereo models feature dual line-level output channels; two for mono, four for stereo; with VU meter switching for level monitoring. Standard +8 dBm output levels, with +18 dBm capability to insure adequate "headroom," produce "zero-VU" meter readings. An additional monaural line-level output is a plug-in module option for the SL-3110.

**FULL SYSTEM MONITORING** — 8-watt full-fidelity loudspeaker monitoring of all output channels, plus the convenience of 1-watt level mono or stereo headphone monitoring of the output channels and mono cue bus information assures maintenance of system quality.

#### **BLOCK DIAGRAM - MODEL ML-3010 MONO**

(SL-3110 Stereo: Basic System Essentially Identical, with Individual Left- and Right-Channel Capability)



#### GENERAL DESCRIPTION (Cont.)

CUE/INTERCOM SYSTEM — In additional to conventional inbuilt laudspeaker monitoring of cue bus inputs, the integral 1-watt cue amplifier performs a two-way intercomfunction. With the addition of a small speaker in the studio, controlled at the console position, is possible. The loudspeakers at a smicrophone transducers in the "talk" mode.

MULTICE ANNEL MUTING — Speaker muting is normally assigned to Mixers 1 and 2. By diode matrixing this is readily modified or extended to other mixing channels. Contacts for external warning light operation are included on each relay.

#### IDEAL FOR SOPHISTICATED, MULTIMIX APPLICA-

TIONS — Where simultaneous mixing and level control in excess of the two mixers at a time limitation of rotary fader consoles is a necessity, the multichannel mixing capability afforded by the exciting new B-E 10-input, vertical-attenuator models at their surprisingly low prices, fill the void. Sophisticated styling in an easy-to-operate, human-engineered package make the standard "3000-Series" consoles the obvious choice for complex "on-air," production, or TV studio use.

#### O 3 DERING INFORMATION

Stock No.
838-3010
838-3110
918-3502
838-0200

#### Description

10-mixer, slide-fader, dual-channel monaural console 10-mixer, slide-fader, dual-channel stereo console Mono matrix module, SL-3110 230Vac Power Conversion

#### SPECIFIC ATIONS

PROGRAM CHANNELS (Mono: 2; Stereo: 4)

Inputs:

Two per mixer, Channels 1-8; Three per mixer, Channels 9 and 10. Total: 22.

Input Impedances/Levels (Switchable):

Low Mode 150 ohms balanced. —65 dBm nominal, —38 dB n maximum.

High Mode: 36K ohms Balanced Bridging. −20 dBm nomina #10 dBm maximum.

Mono/Ster to Select (BESL-3006):

In-phase stireo outputs from mono source.

Frequency Response:

±0.5 dB, 20 Hz - 20 kHz (Reference: 1 kHz).

Distortion

0.5% or les @ +8 dBm output, 20 Hz - 20 kHz.

Signal-to-Noise (unweighted):

70 dB below +8 dBm output. —50 dBm signal to any low-level in out.

Output Impedance/Level:

600 ohms Halanced +8 dBm for zero-VU meter deflection. +18 dBm capability.

MONAURAL OUTPUT CHANNEL

(Optional, \$110);

Same performance specification as program channels.

Inputs.

Pushbuttor select. Program output channels and an external source.

Frequency Response:

±0.75 dB, £0 Hz - 20 kHz (Reference: 1 kHz).

#### Distortion:

0.75% or less, 30 Hz - 20 kHz @ rated output and load.

Output Power/Load:

8 watts rms per channel, 8 ohm load.

HEADPHONE AMPLIFIER

(Mono: one; Stereo: two)

1-watt rms per channel. Pushbutton selection of output channels and cue bus.

#### **CUE/INTERCOM AMPLIFIER**

1-watt rms mono output to built-in speaker. Input mono (or summed L+R, 3110). Front panel intercom talk/listen/cue switching.

#### **MUTING:**

Two relays standard. As wired, Relay 1 mutes monitor/cue speakers with Mixer 1 operation; Mixer 2 controls Relay 2. Other combinations, field-assignable. Relays include 1A/125Vac contacts for external warning-light operation.

#### POWER REQUIREMENTS:

115Vac, 50/60 Hz (230Vac operation, optional). BEML-3006: 75W; BESL-3006: 110W.

**DIMENSIONS:** 

42" W, 16.5" H, 25" D (106.7x42x63.5 cm).

WEIGHTS (Packed):

3010: 72 lbs. (32.6 kg). 3110: 78 lbs. (35.3 kg).



#### SPECIFICATION SUMMARY OF AVAILABLE CONSOLES

PROGRAM/ AUDITION	MODELS ML-4000 (Mono)	MODELS ML-3010 (Mono)	100 & 200 Series MONO &	MODELS 4BEM-50 (Mono)	MODEL 4BEV-50			
CHANNELS	SL-4000 (Stereo)	SL-3110 (Stereo)	STEREO 100 Series, sealed	4BES-50 (Stereo)	VERSA CONSOLE			
MIXING CHANNELS	Accepts up to 12 vertical fader plug-in mixing modules	10 Vertical	potentiometers 200 Series, step- type ladders. 5BEM/BES-100/ 200: 5 8BEM/BES-100/ 200: 8	4	4			
Inputs per Mixer	2	Channels 1-8, 2 ea. Channels 9 & 10, 3 ea.	2	2	Channels 1 - 3, 2 per mixer; Channel 4, 4			
Input Impedance Levels	Lo Mode: 150 ohms bal., -70 to -30 dBm Hi Mode: 36K ohms bal. bridging; -20 to +20 dBm	Microphone Mode: 150 -65 dBm nom. to -3 High Level Mode: 36K bridging; -20 dBm no	8 dBm max.	Lo: 150 ohms, bal., -65 dBm nom., -38 dBm max. Hi: 20K ohms bal. bridging; -20 dBm nom., 0 dBm max.	(Rear panel switched) Mic: 150 ohms bal., -50 to -38 dBm High: 20K ohms bal. bridging20 to +10 dBm			
Frequency Response	±0.5 dB, 20 Hz - 20	kHz (1 kHz reference)		±2 dB, 30 Hz to 20 kHz	±1.5 dB, 30 Hz to 20 kH			
Distortion	0.5% or less, 20 Hz - 20	kHz @ +8 dBm out (1 kl	Hz reference)	0.5% or less, 30 Hz - 2	0 kHz, +8 dBm out			
S/N Ratio	70 dB below +8 dBm out, with -50 dBm in	65 dB below +8 dBm or -50 dBm signal to any		65 dB below +8 dBm	65 dB below +8 dBm out with -50 dBm in			
Output Impedance/ Levels	600 ohms balanced. +8 dB capability	m for zero VU meter read	ling. +18 dBm	600 ohms balanced. +8 dBm nom., +16 dBm max.	600 ohms balanced. +8 dBm nom., +18 dBm max.			
MONITOR AMP Frequency Response	±0.75 dB,	50 Hz - 20 kHz (1 kHz re	ference)	±2 dB, 40 Hz - 20 kHz	Does not have integral monitor amplifier. Has			
Distortion	0.75% or less, 30 Hz - 20 kl	Hz @ rated rms output an	0.5%, 40 Hz - 20 kHz	rear panel jack output for adjustable 10K ohm unbalanced feed.				
Output Impedance/ Power	8 watts rms per channel / 8	ohm load	Mono: 8W rms, 8 ohms Stereo: 1.5W rms, per channel, 8 ohms	1.5 W rms, 8 ohms				
HEADPHONE AMP	1.0W rms per channel. Fro	nt panel jack and input s	elect switching		1,0W rms to front panel jack			
CUE AMP:	1.0 watts rms to integral cu functions as intercom ampl				e speaker			
MUTING	4 relays standard. Assignable to any input/output bus combination	2 relays standard. Assigned to Mixers 1 & 2. Other combina- tions readily field modified.	100 Series, 1 relay std. Second optional. 200 Series, 3 relays standard.	1 relay. Assignable to any or all channels	Mixer 1 input controls electronic muting of cue speaker			
DIMENSIONS SHIPPING WEIGHTS AND GENERAL INFORMATION	43.5"W, 11"H,27.5"D 160 lbs. Accepts three basic module types. 4021 mono; 4022 stereo: input mixing module with muting logic. 4023 mono; 4024 stereo: input mixing module less muting logic. 4025 mono; 4026 stereo: remote input module. Each type occupies one module space.	42"W, 16.5"H, 25"D 75 lbs. Modular, plug-in electronics.	5BEM/BES-100: 29.5"W,13"D,7.5"H 41 lbs. 8BEM/BES-100: 32.5"W,13"D,7.5"H 48 lbs. 5BEW/BES-200: 29.5"W,14"D,9.5"H 47 lbs. 8BEW/BES-200: 32.5"W,14"D,9.5"H 58 lbs. Modular, plug-in electronics. VU meters switchable on 200 Series stereo models.	18"W, 13"D, 17.5"H 23 lbs.	19"W, 10"D, 3.5"H 14 lbs. Mounts in 19"EIA standard rack			
POWER REQUIREMENTS	105-125 V, 50/60 Hz	(210-230 V, 50/60 Hz o	ptional)					





- SYMMETFICAL OR ASYMMETRICAL. PROCESSING
- ADJUSTA BLE COMPRESSION RELEASE TIME
- 1-MICROSECOND ATTACK TIME
- +20 dBm OUTPUT CAPABILITY

#### GENERAL DESCRIPTION

MAINTAINS HIGH AVERAGE MODULATION. PROTECTS AGAINST OVERMODULATION — Designed for smooth, noise-free control of AM transmitter peak modulation, the new Broadcast Electronics AM-400 Compressor/Limiter amplifier insures the AM broadcaster against overmodulation while automatically maintaining average modulation at optimum levels.

125% POSITIVE, 100% NEGATIVE OR EQUAL 100% POSITIVE/NEGATIVE PROCESSING — The AM-400 may be ope ated in a symmetrical mode, producing equal positive and negative output peaks, or alternatively in an asymmetrica mode which produces positive peaks at a 25% higher amplitude than the negative peaks.

THREE-MODE OPERATION — The AM-400 may be operated in three basic modes: a) Compression and limiting, b) compression only, or c) as a fixed-gain, conventional line amplifier. This switching, as well as the symmetrical asymmetrical operation, plus power on/off switching are on the rear chassis apron.

TAMPER-PROOF INSTALLATION — Front panel, screwdriver access control of input and output line levels; compression release time; and selection of +4 or +10 dBm output level and relative gain metering permit presetting of all operating functions and parameters, free from subsequent inadvertent misadjustment or tampering.

## QUALITY CONSTRUCTION AND PERFORMANCE — Packaged for rack-mounting in 3-1/2" of space, the com-

pact AM-400 unit contains all of the sophisticated electronic circuitry, with high quality components mounted on a readily-accessible, single printed circuit board. The AM-400 is subtly-styled to blend with other rack-mounted equipment.

Long-term reliability combined with guaranteed, broadcast-grade professional specifications give the AM broadcaster excellent audio signal processing capability at moderate cost.

#### **SPECIFICATIONS**

#### Input Impedance:

600 ohms, transformer balanced.

#### Input Level:

-20 dBm to -20 dBm for +20 dBm output.

#### Frequency Rasponse:

±1 dB, 30 H. -15 kHz (1 kHz reference).

#### Distortion:

0.5% or less, 30 Hz-15 kHz @ +20 dBm output.

#### Signal-to-Noi:e (unweighted):

60 dB below +20 dBm output with -20 dBm input.

#### Output Impedance:

600 ohms, by lanced.

#### Output Level

Adjustable, +20 dBm maximum. VU meter switchable for "zero VU" deflection at +4 dBm and +10 dBm nominal outs ut.

#### Compression Ratio:

30 to 1 max.

#### Compression Release Time:

Adjustable, E to 40 seconds for 20 dB release.

#### Limiter Attack Time:

1.0  $\mu$ second.

#### Controls/Switches:

Front Panel: Input Level, Output Level, Compression Release Time, Meter Switch (+4 dBm, +10 dBm, relative gain reduction).

Rear Panel: Symmetrical/Asymmetrical Modes; Compress/Limit, Compress Only, Test Modes; Power On/Off Switches

#### Power Requirements:

105 to 125 Vac, 50/60 Hz, 10 watts 210 to 230 Vac, 50/60 Hz optional

#### Dimensions:

19" Wide, 3.5" High, 5" Deep (48.3x8.9x12.7 cm) EIA Std. Rack Mtg.


#### Weight (packed):

9 lbs. (4.0 kg).

#### ORDERING INFORMATION

Model AM-400, Stk. No. 837-4001, AM Compressor/Limiter.





- INDEPENDENT COMPRESSION/EXPAN-SION CONTROL
- ADVANCED AUDIO GATING
- SINGLE 5-1/4" RACK PACKAGE

- MONO AND STEREO MODELS
- MODULAR, FRONT ACCESS PLUG-IN ELECTRONICS
- DOLBY-B COMPATIBLE

#### **GENERAL DESCRIPTION**

OVERMODULATION PROTECTION, PLUS FULL PROCESSING CONTROL — The new Broadcast Electronics FM-600 monaural, and FM-601 stereo AGC/Limiter amplifiers allow the FM broadcaster to modulate his transmitter at the highest permissible level and to precisely control the amounts of signal compression and expansion he wishes to maintain a desired station "sound." These amplifiers, unlike many audio processors, do not produce an uncontrollable "sound" of their own. Instead, they permit the broadcaster to smoothly establish the sound he wishes to produce. . whether it be "the loudest sound in town" to the gentle "tailoring" of classical music with wide dynamic range. And this is accomplished with no "thumps," extraneous noise or distortion.

AUDIO GATING—SMOOTH COMPRESSION AND EXPANSION CONTROL — Innovative audio-gating techniques which sample incoming program material, automatically apply signal processing only when needed.

This gated operation mode allows 50 dB of automatic level control. Individual controls establish compression over a 0 to 30 dB range and expansion, if desired, from 0 to 20 dB. These control adjustments have no effect on maximum peak output levels nor on limiter attack time. In their full-on positions output is at nearly-constant amplitude. Thus a combination of control settings, precisely suited to individual station program material, is easily established.

SIMPLE SET-UP AND OPERATING MODE SELECTION— Set-up controls and operating mode switches are mounted on plug-in modules accessible behind the hinged front panel. Mode switch functions include selection of a) 75-microsecond pre-emphasis; b) 25-microsecond pre-emphasis (for Dolby-B compatability); c) flat-frequency response; d) test (unit operates as conventional line amplifier. Convenient for proof-of-performance measurements); d) full gated expansion/compression; and e) limiting only. All mode switching may be controlled remotely by switch closures to ground.

**AUTOMATIC STEREO BALANCE** — Precise stereo balance is insured by matched, ultra-linear, temperature-compensated voltage-controlled amplifiers.

#### COMPACT SINGLE, 5-1/4" RACK-MOUNT PACKAGING

— The new amplifiers replace, in a single 5-1/4" rack-mount package, separate interconnected AGC and limiting amplifiers. This is done without crowding and with front access to all electronics, which are on six labelled plug-in cards. Output levels plus compression and expansion are fully metered.

EASY SET-UP. AUTOMATIC BY-PASS — Set-up is straightforward, requiring adjustment only of input and output level, compression, expansion and expansion return rate controls. Typical of the consideration given to practical operating situations is built-in, automatic, bypass switching in the event of power interruption and fully-regulated, self-protected power supplies.

#### SPECIFICA TIONS

Input Imperance:

600 ohm, transformer balanced.

Input Level

-20 dBm tc +26 dBm for +20 dBm output (-20 dBm input yields +20 dBm output with zero compression or expansion.

Frequency Response:

±0.5 dB, 20 Hz - 20 kHz (1 kHz reference).

Distortion:

0.5% or less 20 Hz - 20 kHz @ +20 dBm output.

Signal-to-No ise:

70 dB or greater below +20 dBm output with -20 dBm input.

Output Imp @dance:

600 ohm, transformer balanced.

Output Levil:

Adjustable, +20 dBm maximum.

Overall Gain:

60 dB with full expansion.

Compression Range:

0 to 30 dB.

Expansion Range:

0 to 20 dB.

Expansion Recovery Rate:

Adjustable, 5 to 40 seconds for 20 dB expansion.

Average/Peak Ratio:

Adjustable, 35 dB minimum, 1 dB maximum.

Limiter Attack Time:

5 microseconds or less for 10 dB of limiting.

Equalization:

Normal Mode: 75 microseconds, 25 microseconds, or flat response (50/25  $\mu$ sec or flat optional).

Test or Limit Only Modes: Flat response.

**Operating Temperature Range:** 

00 to 55°C.

Power Requirements:

105 to 125 or 210 to 230 Vac (switchable), 50/60 Hz,

Dimensions:

19" Wide, 5.25" High, 10" Deep (48.3 x 13.3 x 25.4 cm)

EIA Std. Rack Mounting.

Weight (packed):

16 lbs. (7.2 kg).

ORDERING INFORMATION

Model Stock No. Description

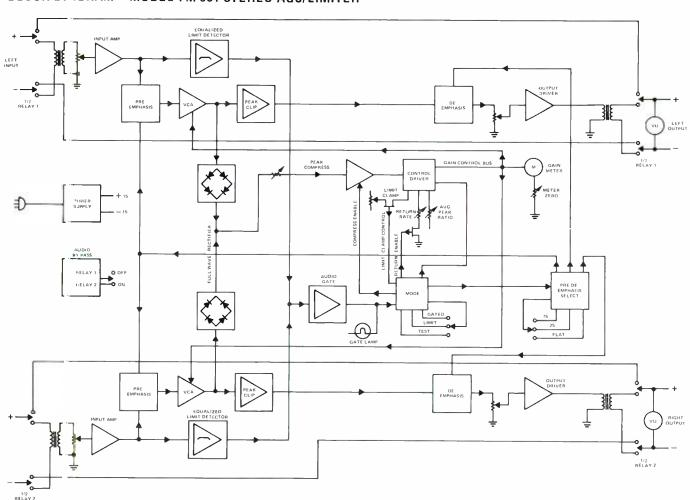
FM-600 837-0600 Mono FM AGC/Limiter

w/mating 24-pin female conn.

FM-601 837-0601 Stereo FM AGC/Limiter

w/mating 24.pin female conn.

#### BLOCK DIAGRAM - MODEL FM-601 STEREO AGC/LIMITER







- OVERMODULATION PROTECTION
- SYMMETRICAL OR ASYMMETRICAL MODES
- ADVANCED AUDIO PROCESSING TECHNIQUES

#### GENERAL DESCRIPTION

ADVANCED AUDIO PROCESSING-SYMMETRICAL OR ASYMMETRICAL OUTPUT - The Broadcast Electronics AM-500 utilizes advanced audio processing technology to produce an output of controllable, overall dynamic range that complies precisely with individual AM broadcast station programming objectives. Simultaneously, shortduration program peaks are restricted so as to minimize the possibility of overmodulation. The AM-500 may be operated in either a symmetrical (100% positive, 100% negative) or an asymmetrical (125% positive, 100% negative) output mode.

THREE MODE OPERATION - The AM-500 may be operated in three basic modes: 1) Compression, limiting and expansion, 2) compression only, or 3) as a fixed gain, conventional line amplifier. This switching, as well as the symmetrical/asymmetrical operation, plus power on/off switching, are on the rear chassis apron.

AUDIO GATING FOR OPTIMUM LOW NOISE OPERA-TION - Since extended periods of relatively low-level program material, or its total absence, would cause the comparator to sense a need for an extremely high degree of expansion, with a resultant increase in hiss, hum or background noise, this condition is avoided by audio gating circuitry which holds the processor gain constant for a maximum 17-second period, then automatically reverts to the processor's fixed gain point. Whenever higher-level programming resumes, normal operation continues instantly.

**OVERMODULATION PROTECTION** — Protection against high-amplitude program peaks of short-duration is by means of a peak clipper. Only those peak signals which occur prior to peak level detection, generally a single cycle, will be clipped. Subsequent cycles will not, since the peak level detector rapidly senses these as a "compress command" to the comparator which, in turn, reduces overall gain.

EASY, STRAIGHTFORWARD "SET-UP" - Installation and set-up is simple. Input and output controls are adjusted, consistent with input source level and transmitter audio input requirements to produce the desired degree of either symmetrical or asymmetrical maximum modulation. A convenient test/operate switch is incorporated. In the test position, the AM-500 operates as a conventional line amplifier for conducting proof-of-performance measurements.

#### **SPECIFICATIONS**

Input Impedance:

600 ohms, transformer balanced.

Input Level:

-20 dBm to +20 dBm for +20 dBm output.

Frequency Response:

±1 dB, 30 Hz to 15 kHz (1 kHz reference).

Distortion:

0.5% or less, 30 Hz - 15 kHz @ +20 dBm output.

Signal-to-Noise (unweighted):

60 dB below +20 dBm output with -20 dBm input.

Output Level:

+20 dBm max. (adjustable).

Output Impedance:

600 ohms balanced.

Maximum Overall Gain:

60 dB (full expansion).

Maximum Expansion: 20 dB.

Maximum Compression:

30 dB.

Compression Ratio:

30 to 1 max.

Compression Release Time:

Adjustable, 5 to 40 seconds for 20 dB release.

Limiter Attack Time:

1.0 usec

Limiting Modes:

Symmetrical (equal positive and negative) or asymmetrical (positive 25% greater than negative) peak limiting.

Controls/Switches:

Front Panel: Input level, output level,

compression release time.

Rear Panel: Symmetrical/Asymetrical modes; compress/limit/expand, compress only, test; power on/off.

Indicators/Meters:

(Front Panel) gain reduction meter indicates nominal gain, and relative compression or expansion: audio presence and power line presence indicators.

Power Requirements:

105 to 125 VAC, 50/60 Hz, 11 watts; 210 to 230 VAC, 50/60 Hz, optional.

Dimensions:

19" W x 3.5" H x 9" D (48.3 x 8.9 x 22.9 cm.)

Weight (packed):

9 lbs. (4.1 kg.).

#### ORDERING INFORMATION

Model AM-500 (Stock No. 837-0500) AM Compressor/Limiter/Expander

#### AD-1B Audio Distribution Amplifier

#### GENERAL DESCRIPTION

The AD'B Audio Distribution Amplifier distributes an audio input to multiple points within a studio system or to telephone lines. Facilities for visual and aural monitoring of the incoming signal are provided on the front panel by means of a VU meter and a headphone monitor jack. The meter and headphone jack also monitor the output from each channel. Locking-type controls are provided or adjusting each output channel.

Five highly isolated output channels are provided on the tasic AD1B. Frequency response is essentially flat from 40 to 20,000 Hz. Distortion is well below 1% at rated output and peak overload handling capacity is in excess of 12 dB. Noise is better than 60 dB below rated output with 60 dB isolation between channels.

FIVE CHANNEL EXTENDER - The AD1B-X Extender is designed to expand the number of output channels provided by the basic AD1B unit if more than five output channels are needed. Each AD1B-X Extender provides five additional output channels and up to four Extenders may be added to each basic AD1B unit. Metering and audio menitoring are automatically provided to the



AD1B-X Extenders by strapping between the basic AD1B unit and the AD1B-X Extenders.

INPUT AND OUTPUT IMPEDANCE - Both the AD1B and AD1B-X standard units are shipped with 600 ohm unbalanced emitter follower outputs for operation into 600 ohm or higher load impedances. If ordered with balanced transformer outputs, units are shipped with transformers connected for operation into 600 ohm or higher load impedances. Transformers may be reconnected for operation into 150 ohm load impedances, if desired.

Input transformers are standard on all units. Input circuitry may be operated either bridging or matching. balanced or unbalanced.

#### SPECIFIC ATIONS

AD1B (BASIC UNIT)

Input Impelance:

600 ohms niatching, 10,000 ohms bridging,

Output Load Impedance:

Emitter-Follower-600 ohms or higher. Optional transformer output 600/150 ohms.

Maximum 1 put Level:

+30 dBm.

Minimum Ir put Level:

-26 dBm matching, -10 dBm bridging.

Output Level Per Channel:

+4 dBm (+1 I dBm max.).

Gain:

30 dB (matching), 14 dB (bridging).

Frequency Hesponse:

±1 dB 30-1!,000, ±2 dB 20-20,000 Hz.

Distortion: Less than 15 Noise:

65 dB or better below rated output.

Channel Separation:

60 dB @ 400 Hz.

Maximum Ambient Temperature:

55°C.

Power:

115V, 50/60 Hz, 50 watts or optional 220V. 50/60 Hz, 50 watts.

Dimensions:

19" W x 5¼" H x 7-1/8" D.

Weight: 91/2 lbs.

Mounting:

19" rack.

Controls:

1 Gain, 5 Output Level, 5 Momentary

Meter Switch.

AD1B-X (5 CHANNEL EXTENDER):

Input Impedance:

1200 ohms, unbalanced.

Input Level:

+5 dBm.

Gain:

Unity

Output Level Per Channel:

Power:

115V, 50/60 Hz, 40 watts or optional 220V,

50/60 Hz, 40 watts.

Dimensions:

19" W x 5%" H x 7-1/8" D.

Weight:

8 lbs.

Controls:

5 Output Level, 5 Momentary Meter Switch.

#### **GENERAL DESCRIPTION**

The BEM-10 is a conservatively rated wide power-bandwidth 10-5 watt rms audio amplifier. It is designed for system sound applications requiring one microphone and one program source. As many as twenty speakers (tapped 1/2 watt) may be driven from the 25 or 70.7 volt balanced output, or a single four-ohm speaker system may be driven to a full 15 watts rms from the unbalanced output.

The 3EM-10 features a fully electronic page mute system.

## **BEM-10** Monitor Amplifier



#### **SPECIFICATIONS**

Power Outpit:

10 watts rms -16 ohms unbalanced 25/70,7 volt balance: line. 12.5 watts rms-8 ohms unbalanced. 15 watts rms -4 ohms unbalanced.

Frequency Fesponse: ±1 dB, 50-1!,000 Hz. Hum & Noise:

Mic: 60 dB below 10 watts output. Pgm: 70 dB below 10 watts output.

Program/Line Input:

25K ohm unbalanced; or 600 ohms balanced.

Mic Input:

150 ohms balanced (internal transformer). Screw Terminals

Power Requirements:

115VAC, 50/60 Hz, 30 watts.



- FIVE OPERATING MODES
- PHASE REVERSAL CAPABILITY
- +8 dBm OUTPUT
- MONAURAL OR STEREO

## TURNTABLE PREAMPLIFIER GAIN MOND RIGHT PHASE OUT - OFF OUT - OFF OUT - OFF

#### GENERAL DESCRIPTION

The B.E. Turntable Preamplifier models BETMS-100 and BETMS-200 have been designed for today's professional studios. Employing the latest integrated circuit techniques, these preamplifiers provide accurate reproduction, outstanding reliability, and versatile operation.

**OPERATING MODES** — Both the BETMS-100 and BETMS-200 are dual channel units for use with monophonic or stereophonic phono cartridges. Either model operates in five modes:

- As a single stereo preamplifier with stereo in/stereo
   out
- 2. As a dual monophonic unit with two mono in/two mono out
- 3. As a single monophonic preamp with one mono in/one mono out.
- 4. As a stereo to mono converter with stereo in/one composite mono out.
- 5. As a dual stereo to mono converter with stereo in/two composite mono out.

This operational versatility means the BETMS preamplifier is never obsolete. It also provides a true composite mono signal mixed from a stereo pick-up required for many records.

HIGH PERFORMANCE STANDARD — The BETMS does not sacrifice performance. Specifications are conservatively rated at the intended operating figures to truly reflect the unit's performance. As an example, the BETMS is rated for +8 dBm output with a 5 millivolt input signal, the output level of today's high compliance stereophonic phono cartridges. Noise, cross talk, and distortion are all specified from this operating condition.

PHASE REVERSAL FEATURE — The right channel phase reversal capability simplifies installation in stereo facilities. In monophonic facilities this feature permits correction of improperly mixed records.

INTEGRATED CIRCUIT DESIGN — The integrated circuitry of the BETMS provides trouble-free operation for the life of the unit. This circuitry also provides stable operation which ensures rated operation without field adjustment.

#### **SPECIFICATIONS**

Output Level:

+8 dBm nominal, +16 dBm peak, into 600 ohms. Each output continuously adjustable.

Output Impedance:

BETMS-100: 150 ohms unbalanced.
BETMS-200: 600 ohms balanced, 150 ohms balanced (wiring option).

Input Sensitivity:

5mV for +8 dBm output, at 1 kHz, full output.

Input Impedance:

47,000 ohms resistive (50 pf parallel).

Signal-to-Noise:

65 dB or better for 5mV input, +8 dBm output, 1 kHz.

Equivalent Input Noise:

2.8 microvolts (116 dB below output with 600 ohm load).

Channel Separation:

65~dB or better for +8 dBm output, 1 kHz into 600~ohms, with 5mV input.

Frequency Response:

 $\pm 1$  dB of RIAA equalization curve, 50 - 15,000 Hz.

Distortion:

Less than 0.25% THD at 1 kHz, +8 dBm output into 600 ohms.

Equalization:

Standard NAB/RIAA Disc Reproduction.

Front Panel Controls:

Power on/off, Left Output Level, Right Output Level, Mono/Stereo Mode Switch, Right Channel Phase Reversal Switch.

Rear Panel Connections:

Right input, Left input, Right output, Left output, Ground terminal, 3-wire Power Cord.

AC Power:

100 to 135 VAC, 50/60 Hz, 200 to 270 VAC, 50/60 Hz (optional), 6 watts max.

Dimensions:

9%" W x 6%" D x 3" H (24.1x16.5x7.62 cm).

Weight:

3.5 lbs. (1.6 kg).

#### ORDERING INFORMATION

Model No.	Stock No.	Description
BETMS-100	827-0100	Monaural/Stereo Equalized Pre-amplifier (less transformer output) phase reversal feature
BETMS-200	827-0200	Monaural/Stereo Equalized Pre-amplifier (w/ transformer output, phase reversal feature
	827-0220	220 VAC/50 Hz Power Conversion Installed



#### THREE SPEED OR TWO SPEED MODELS

The Cue-Master 3-speed and the Studio-Pro 2-speed are professional quality turntables designed and manufactured 10 the highest standards of the broadcast industry.

OPERAT 'NG FEATURES - These include no slip starting, a smooth responsive speed control lever which allows speed change while the platter is in motion and easier, more positive cuein I (when the lever is in neutral, the platter spins freely for hard to cue records). The drive system is a neoprene idler wheel transmitting power direct from the stepped capstan on the motor shaft to the inside platter

QUALITY DESIGN - A heavy duty synchronous motor, a solid cast aluminum chassis, a heavy duty aluminum platter and the use of oilite bronze bearings throughout insure quiet operation and a long maintenance-free life. Each turntable as only three moving parts.

PLATTEF OFFSET - Permits more compact turntable arrangeme it. Permits free movement of tone arms when units are installed side-by-side.

#### CUE-MASTER SPECIFICATIONS

Weight of entire unit		16 pounds
Weight of patter		5½ pounds
Chassis dim Insions	15½ by	15½ inches
Depth requirements below chassis		61% inches

- The unit is powered by a heavy duty synchronous motor. Operating voltage 115V, 60 Hz. Also available for 220V, 50 Hz.
- Three spireds 33, 45, 78 RPS's.
- Acceleration is extremely fast, average results are 1/16 revolution of latter at 33 RPM's . . . 1/10 revolution at 45 . . . 1/2 revolutie a at 78.
- Chassis a laptable to any 12" tone Arm.
- Wow and flutter, less than 3/10 of 1%.
- Rumble (both vertical and lateral) minus 36 dB down from standard MAB level.



Standard color is pearl grey with grass green felt platter cover. Special felt colors to match studio decor available on special order at slight additional cost.

#### STUDIO PRO SPECIFICATIONS

Weight of entire unit										20 pounds
Weight of platter										6½ pounds
Chassis dimensions						1	51	2 I	οу	15½ inches
Depth requirement below c	hass	is .								7½ inches

- Unit is powered by a heavy duty synchronous motor. Operating voltage 115V, 60 Hz. Also available for 220V, 50 Hz.
- 2 Speeds 45 & 33 RPM's.
- Detachable tone arm mounting plate adaptable to any 12" tone
- Acceleration, extremely fast, average results, 1/16 revolution of platter at 33 RPM's, 1/10 revolution at 45 RPM's.
- Wow and flutter less than 2/10 of 1%.
- Rumble (both vertical and lateral) minus 38 dB down from standard NAB level assures the finest sound reproduction.
- Standard color is pearl grey with grass green felt platter cover. Special felt colors to match studio decor available on special order at slight additional cost.

#### GENERAL DESCRIPTION

The Micro Trak 303 and 306 tone arms provide the low mass recessary for high compliance performance and al also provice the strength necessary for 24 hour a day, online operat on.

Features such as the impregnated wood body, laminated for high strength, the plug-in memory balancing head, sapphire jewel bearings for virtually frictionless vertical rotation, the fluid anti-skate nechanism, and the overall rugged simulicity of design make the models 303 and 306 arms the best buy available today.

#### SPECIFICATIONS

#### 303 PROF ESSIONAL TONE ARM, 12"

Dimensions: 12-1/2" overall (317.5 mm) 8-5/16" spindle to pivot (211.1 mm)

2.7/8" from pivot to back of arm (73 mm)

Weight: 1 lt (.454 kg.)

Overhang: C 682" spindle center to stylus

Resonance: Less than 10 Hz 1/2 Gram at 30 x 10<sup>-6</sup> CM/DYNE Compliance

Tracking Err r: 3.0 in radius 0° 0′ 3.75 in radius 1° 28′

4.75 in radius 0° 0′ 5.5 in radius 2° 0'

Minimum Trucking Force: 1/10 Gram

#### Professional Tone Arms



#### 306 PROFESSIONAL TONE ARM, 16"

Dimensions: 14-5/8" overall (37.15 cm) 8-5/16" spindle to pivot (21.11 cm)

3" from pivot to back of arm (7.6 cm)

Weight: 1.25 lbs.

Overhang: 0.5333" spindle center to stylus (13.5 mm) Resonance: Less than 10 Hz 1/2 Gram at 30 x 10

Tracking Error: 3.0 in radius 0° 0'

3.75 in radius 0° 53′ 4.75 in radius 0° 0′ 5.5 in radius 1° 15′


Minimum Tracking Force: 1/10 Gram







Dual Turntable Cabinet



- MODULAR DESIGN FOR COMPLETE FLEXIBILITY
- SINGLE AND DUAL TURNTABLE CABINETS
- **DESK TOP SECTION MOUNTS ON CABINETS OR METAL LEGS**

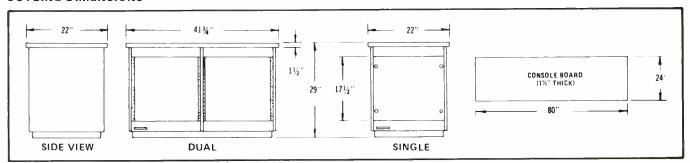
#### DESCRIPTION

A new look is offered in this modular control room furniture. This modular design provides a unique solution to the problem of providing functional workspace in the

broadcast studio. Turntables, tape cartridge machines, cueing, and switching control panels may all be located within arms reach of the main control board. This "human engineered" system provides almost ultimate flexibility in a group of off the shelf components used to make your custom studio installations.

Durable, color keyed, suede formica covered side panels (in a summer pecan wood grain finish) and tops (in French Blue) create an exciting attractiveness. Formica, with its inherent resistance to damage from coffee stains, cigarette burns, and the like insures that your furniture will maintain its initial beauty for many years. (Special colors available at extra cost.)

#### OUTLINE DIMENSIONS



#### **SPECIFICATIONS**

#### **DUAL TURNTABLE CABINET**

Size:

41-3/4" wide x 22" deep x 29" high

Finish:

"Summer Pecan" wood grain formica on vertical surfaces, French Blue formica on cabinet top. (Special colors available on order at extra cost.)

Construction:

Panels fabricated from high density particle board 3/4" thick (front and rear closure panels 5/8" thick) with formica press bonded using urea type heat activated adhesive.

Panel Space:

CTOCK NO

Two 17-1/2" high panel openings front and rear to accommodate standard 19" E.I.A. style equipment panels on steel mounting rails

DESCRIPTION

#### Weight:

117 lbs. Includes complete cabinet with wood grained closure panels for front and rear openings.

#### SINGLE TURNTABLE CABINET

**Size:** 22" wide x 22" deep x 29" high

Finish:

"Summer Pecan" wood grain formica on vertical surfaces, French Blue formica on cabinet top. (Special colors available on order at extra cost.)

Construction:

Panels fabricated from high density partical board 3/4" thick (front and rear closure panels 5/8" thick) with formica press bonded using urea type heat activated adhesive.

#### Weight:

66 lbs. Includes complete cabinet with wood grained closure panels for front and rear openings.

#### **DESK TOP**

Size:  $80^{\prime\prime}$  wide x  $24^{\prime\prime}$  deep x  $1-1/2^{\prime\prime}$  high

Finish:

French Blue formica

Mounting:

Mounts on top of single or double bay cabinets with brackets provided on or separate bright metal legs

Height Mounted:

29 inches.

#### ORDERING INFORMATION

STUCK NU.	DESCRIPTION
833-0001	Single Turntable Floor Cabinet (22" x 22" x 29")
833-0002	Dual Section Floor Cabinet (42" x 22" x 29")
833-0003	Console Desk Top (80" x 24" x 1½")
833-0101	Leg, chrome, tapered (4 req'd. for free-standing console section)
833-0103	Spacer block to mount desk top to floor cabinet, includes hardware.



#### Quartzinatic Studio Clock

#### **FEATURES**

- LARGE | 2" DIAMETER FACE (GLASS LENS PROTECTED) WITH 1- /2" NUMERALS, RED SWEEP SECOND HAND
- PRECISED N ACCURACY ±1 MINUTE IN ONE YEAR
- 1 YEAR FACTORY WARRANTY
- POWERI D BY 2" BATTERIES FOR 1 YEAR BATTERY LIFE
- WHITE ( R TAN FACE WITH CHARCOAL NUMERALS IN WOODHUE CASE 2-7/8" DEEP x 14-1/8" DIAMETER

Combines quartz crystal technology with sophisticated electronic circuity to create one of the world's most accurate clocks.



#### ORDERING INFORMATION

BECL-200

MODEL	STOCK NO.
BECL-100	835-0100

835-0100 835-0100A

DESCRIPTION Quartzmatic, white face

Quartzmatic, tan face

#### Warnir g Light

#### **FEATURES**

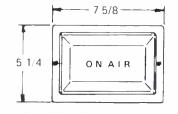
- OPTIONAL "ON-AIR" OR "AUDITION" SILK-SCREENING
- HORIZO LTAL OR VERTICAL FORMATS
- UNIQUE DESIGN READILY ADAPTABLE TO ANY OFFICE/ STUDIO IECOR

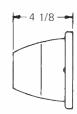


25 watt red bulb and "Attention-Getter" flasher. Rated at 120V, 100 watts; UL approved.

#### **ORDERING INFORMATION**

MODEL	DESCRIPTION
835-0001	ON-AIR Light, Vertical Format
835-0002	ON-AIR Light, Horizontal Format
835-0003	AUDITION Light, Vertical Format
835-0004	AUDITION Light, Horizontal Format





#### Digital Cue Clock

The Care Clock is a digital timing unit with a capacity of 99 minutes and 59 seconds count down or count to time. Thun bwheel switches let you select the preset time while a separate selector indicates count up or count down.

Four push-button selectable inputs let you choose the source of the remote signal used to start the dlock. Once started, the rigital timer displays the count down or to the preset time When the CUE light illuminates, a signal is sent to the 8 pin connector on the rear panel for use as a triggering signal to any external circuit function.

The Cae Clock's versatility makes it an ideal tool for many time elated tasks including record intro's for Disk



Jockeys, time delay or delayed start of program material and as a standard electronic stop watch for timing commercials or announcements.

Simple, rugged construction, integrated circuits selfcontained power supply and no relays make this unit a dependable part of any system.

#### SPECIFICATIONS

Max. Time: 99 min. 59 sec Freq. Std.: 120 VAC/60 Hz Line Controls: Count Up/Col at Down Start Stop Set Remote Start Helector Thumbwheel & w. Array to Program Start/Stop Info

Readouts: Four Digit Readouts for Time. GREEN LED for SET Indication RED LED for "UE Indications

#### Outputs: 1 Hz Clock Pulse

60 Hz Clock Pulse Equipment Start Signal Equipment Stop Signal +18 VDC +5 VDC GRD Remote "SET" Indicator Signal Remote "CUE" Indicator Signal

Timer Start Input Levels:

Accepts up to four "START" signals independently. These can be from 5V AC/DC to 120V AC/DC with the proper attenuator (2 Attenuator for 120 VAC supplied).

#### Power Source: 120 Volts, 60 Hz, 10 Watts.

Circuitry: Solid State NO RELAYS

Size: 9%'' Deep x 4%'' High x 10'' Wide

Weight: 61/2 lbs.

Ordering Information: Stock No.: 829-1000

Description: Digital Cue Clock



#### **ELECTRO-VOICE MICROPHONES**

RE10: Similar in design and construction to RE15, but for applications with slightly less rigid performance tolerances. Response: 90 - 13 kHz. Impedance: Lo-Z. Output: -56 dB.

635A: Smooth, carefully chaped response yields "flat effect" when used close up. Built-in four-stage pop and breath blast filter. Cable and mounting clamp furnished. Response: 80 to 13,000 Hz. Lo-Z. Output level: -55 dB.

DO54: Excellent professional recording, broadcast, and sound reinforcement — including band, orchestra, piano, vocal music, and speech with outstanding uniformity between microphones of the same model. Frequency response: 50 to 15,000 Hz. Dynamic element: —58 dB output.

664: Designed for quality tape recording, communications, and public address applications. Cardioid at all frequencies. Response: 60 to 15,000 Hz. Output: -58 dB. Stud mount with on/off switch. Cable furnished. Satin chrome.

664A: 664 with non-reflecting gray finish. Shipped connected Lo-Z.

664G: 664 with gold finish.

664P: 664 wired Hi-Z with phone plug at end of cable.

RE85: Quiet Lavalier — extremely free from friction or shock noise. Internal element suspended in compliant rubber. Response in chest-lavalier position: 90 to 10,000 Hz. Output: —61 dB. Omnidirectional. Lo-Z. 30' cable. Finish: Non-reflecting champagne. Length, 2-5/8". Dia., 15/16". Neck cord assembly, tie clasp assembly, belt clip, and zipper pouch furnished.

649B: Smallest dynamic lavalier only 2-1/4" I., 3/4" dia. Response is carefully tailored to compensate for lavalier acoustic conditions so resulting signal perfectly matches signal from other microphones. Response: 70 to 10,000 Hz. Impedance: 150 ohms. Output level: -61 dB. 30' cable. Finish: Non-reflecting gray. With neck cord, belt clip, mounting clamp, and suede pouch.

RE15: Highest quality professional super cardioid. Most uniform polar pattern at all frequencies ever offered in a cardioid microphone. Integral bass compensation switch. Cable and mounting clamp furnished. Response: 80 to 15,000 Hz. Impedance: Lo-Z. Output level: —56 dB. Finish: Fawn beige Micomatte.

630: Famous for quality at low cost. Unaffected by heat or humidity. Dual Lo-Z or Hi-Z. E-V QC -4M cable connector allows easy change of impedance by moving a single pin. Response: 60 to 11,000 Hz. Output: -55 dB. On/Off Switch. Satin chrome finish. Cable furnished.



#### SHURE MICROPHONES

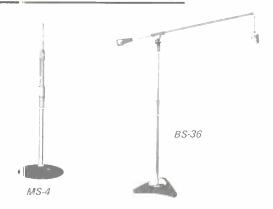
SM7: The SM7 features a wide-range, very smooth frequency response, with graphic response-tailoring switches that allow the user to select four different microphone response curves: (1) extremely flat response; (2) low-frequency roll-off; (3) mid-frequency boost; and (4) a combination of both low-frequency roll-off and mid-frequency boost.

SM61: Combines outstanding noise isolation with a small,lightweight, handsome design especially for hand held applications in which mechanical shock, wind and cable noises must be controlled. A built-in shock mount reduces cable handling and mechanically induced noise to a negligible minimum. Model A57D Swivel Adapter included. Frequency Response: 50 to 14,000 Hz.









#### MICROPHC NE STANDS


ATLAS MCIDEL MS-4. Special height stand, adjusts from standard to extra low heights for seated performers or children. Height: 25" - 65".

ATLAS MC DEL BS-36. Professional boom stand. Boom length 62". Adjust able vertical height from 48" to 72". With cable hangers for guiding make cable.

#### LUXO MIKI ARMS

MODEL LN 1. For mikes weighing up to 1 lb. Two extension arms for 45" leng  $h_{\rm c}$ 

MODEL LN  $\cdot$ 3. For mikes weighing up to 1 lb. Three extension arms for 60° length.



#### SHURE DESK STANDS

MODEL S33B MODERN DESK STAND. Black finish. For use with Microphone Models 330, 415, 430, 533, 545, 546, 548, 556S, 566, 571, 576, 578, 579, 580, 585 and 588.

MODEL S37A MODERN DESK STAND. Non-reflective, textured gray finish. For use with all microphones with swivel connector assemblies.

**MODEL S38B ROUND STAND.** Black finish. For use with Models 245, 275, 415, 430, 515, 533, 545, 546, 548, 565, 566, 575, 579, 580, 585, and 588 series.

MODEL S39A VIBRATION-ISOLATION STAND. For all applications where vibration is a problem. Fits all Shure microphones.



M67



#### SHURE MIC ROPHONE MIXERS

M67. For recording, studio or remote broadcasting amplification. Provides 4 be anced mike inputs, one line input. Headphone monitor jack, illu ninated VU. AC or battery power. Noiseless, automatic switch ver to battery if AC fails. Frequency response: 20-20,000 Hz  $\pm$  dB. Noise: -125 dBV. Distortion: less than 1%.

M68 SERIE: Separate volume controls for each input, plus a master control for gain of all inputs. Frequency response: 30 - 20,000 Hz. Hoise: -70 dB.

 $\mathbf{MODEL}\ \mathbf{M61}^{\bullet}$  . Phone jack microphone inputs for high impedance microphones

MODEL M61FC. Female Cannon XLR-3-13 type input connections.

MODEL M6/1RM. Provides adjustable reverberation to simultate large concert half, etc.

#### SHURE LIN MATCHING TRANSFORMERS

MODEL A9:4 — Male Cannon XL-3-12 input and Amphenol MC1M plugs istalled. Mating connectors supplied.

MODEL  $A^4$  5F – Same as above but female Cannon XL-3-13 input.

MODEL A98 P — Male Cannon X L-3-12 input with mating connector suppl sol. High impedance output terminates in phone plug with locking leg.

MODEL A9 $^{\circ}$  (FP - Same as above but female Cannon XL-3-13 input.

#### SHURE MICROPHONE ACCESSORIES

A series of 7 in-line microphone attenuators, equalizers and adapters plug in to give instant modification of response and performance. Size:  $\ ^3\!\!4''$  dia. x  $41\!\!4''$  long. Color coded nameplates; 3-pin female input, male output Cannon XL connectors.

MODEL A15A MICROPHONE ATTENUATOR — Prevents input overload,

MODEL A15PR PHASE REVERSER — Reverses the phase of a balanced line.

MODEL A15HP HIGH PASS FILTER — Provides a low frequency cut-off.

MODEL A15RS RESPONSE SHAPER — Provides sibilance filtering.

MODEL A15LA LINE INPUT ADAPTER — Converts balanced low impedance mike input to line level input.

MODEL A15BT BRIDGING TRANSFORMER — For matching, bridging or isolating balanced or unbalanced devices of different impedances.

MODEL A15TG TONE GENERATOR — Portable, self-powered, microphone level signal source that generates 700 Hz sinusoidal signal; capable of driving low impedance balanced lines.

MODEL A15PA PRESENCE ADAPTER – Adds "presence" to vocals or instrumentals.



A15A



A95A

## STUDIO EQUIPMENT



Sentry V



EVS-13B



THINLINE WALL BAFFLES - Attractive, wider, but a third thinner wall baffles with heavy-duty PA-quality speaker installed and wired; screw terminals. Top, sides and bottom covered in heavy, wood-grained vinyl; specify blond or walnut. Cane grille. Front angle 10°. Impedance: 8 ohms.

WITH 8" DUAL-CONE SPEAKER — Rated 10 watts. 4.8 oz. ceramic magnet. Size: 12-1/4" wide x 4-3/8" deep x 9-3/4" high. Argos No. WB-408CS — With speaker. Argos No. WB-408CST — With 70.7 volt transformer.

WITH 12" JENSEN SPEAKER - Rated 15 watts; 10 oz. ceramic magnet. Size: 16-1/4" wide x 6-1/4" deep x 14" high. Argos No. WB-212CS — With speaker.

Argos No. WB-212CSV - Same, but with L-pad.

Argos No. WB-212CST - With 70.7 volt transformer.

Argos No. WB-212CSVT - Speaker, L-pad and 70.7 volt

transformer included.

Argos No. WB-212C - Baffle only; for speaker 4-5/8" d.

#### Baffles and Speakers

SENTRY V TWO-WAY MONITOR SYSTEM - A new loudspeaker system designed to replace Sentry IA and IIA. The Thiele-tuned low-frequency section permits a reduction in overall size of more than 30% and extends low-frequency performance more than 15 Hz relative to the Sentry IA and IIA. The low-frequency section is driven by a new 10-inch direct cone radiator installed in a vented enclosure. Frequency Response: 32 - 18,000 Hz when using the SEQ equalizer; 45 - 18,000 without equalizer. Impedance: 6 ohms, nom.; 4 ohms. min. Power Handling Capacity: 30 watts. Size: 28 -1/2" high x 20" wide x 11-3/4" deep. Weight: 52 lbs.

EVS-13B, 8" 2-WAY - Acoustic suspension system delivers outstanding bass for a system of diminutive size. A two-way design with separate 2-1/2 inch tweeter divides the audible spectrum, further reducing distortion and improving high-frequency dispersion. Continuously variable level control for tweeter. The enclosure is constructed of high-density panels permanently laminated to a quality vinyl covering. Response: 50 - 18,000 Hz. Crossover Frequency: 1500 Hz. Impedance: 8 Ohms. Power Handling Capacity: 70 Watts peak. Dimensions: 10" x 19"; 8½" deep.

MODEL MCA 8" LOUDSPEAKER — Radax<sup>TM</sup> design provides extended highs and wider dispersion. Frequency Response: 50 13,000 Hz. Resonance: 75 Hz nom. Crossover: Mechanical, at 6000 Hz. Impedance: 8 ohms. Program Capacity: 24 watts peak. Size: 8-1/4" dia. x 3-1/16" deep behind panel; fits 7" baffle opening. Shipping Weight: 5 lbs.

MODEL MC12A 12" LOUDSPEAKER - Disperses crisp, clear highs and powerful bass, yet is shallow enough for wall mounting. Frequency Response: 40 - 14,000 Hz. Resonance: 60 Hz nom. Program Capacity: 40 watts peak. Impedance: 8 ohms. Size: 12-1/4" dia. x 3-1/2" deep behind panel; fits 11" baffle opening. Shipping Weight: 6 lbs.





Thinline Baffles

#### Headphones

HD 424 DELUXE - Frequency Range: 15 -20,000 Hz. Distortion at 1,000 Hz; less than 1% at a sound pressure level of 126 dB. Impedance: 2000 ohms per channel.

HD 414 - Frequency Range: 20 - 20,000 Hz. Distortion at 1000 Hz; less than 1% at a sound pressure level of 126 dB. Impedance: 2000 ohms per channel.

HD 44 - Frequency Range: 50 - 10,000 Hz. Distortion at 1000 Hz; less than 1% at a sound pressure level of 118 dB. pedance: 600 ohms per channel.



HD424



HD414



HD44



STANTON DYNAPHASE FORTY HEAD-PHONES - This is an advanced speaker system designed for the head. Its unique, wide-range dynamic reproduction system is correctly acoustically mounted to precisely channel all audio signals into each ear. Its large and specially designed plug assures reliability even with rough handling. Frequency Response: 60 Hz - 10 kHz ±3 dB. Maximum Permissible Power Input: 0.5 Watts rms. Distortion: Less than 1% @ 115 dB SPL. Input Impedance: 8 ohms nominal.



#### **POWER AMPLIFIERS**

MODEL D-150A STEREO POWER AMPLIFIER — Single or dual channel. Extremely low harmonic and intermodulation distortion with very low noise. Capable of a 50-volt balanced line output. Output completely protected against shorted, mismatched or open loads.

MODEL D-60 STEREO POWER AMPLIFIER — Extremely compact; fits into only 1%" of rack space. Amplifier is invulnerable to short or open circuits, mismatch and RF energy. Power Output: 30 Watts RMS per channel at 8 ohms. Frequency Response: ±0.1 dB, 20 - 20,000 Hz up to 30 Watts at 8 ohms. Harmonic Distortion: Below 0.05%, 20 - 20,000 Hz.

#### **ESE DIGITAL TIMERS**

ES 142/144 DIGITAL CLOCK/THERMOMETERS — ES 142 (1.2 hr.) and ES 144 (24 hr.) are MOS, solid state digital clock/thermometers. Display simultaneously: 6 digits of time (hours, minutes, seconds) and 3 digits of temperature (-50°F to +150°F or -45°C to +66°C) in planar, gas discharge displays. 55" high. Attractive aluminum case with top and sides simulated walnut. Temperature sensor on 25 ft. cable included; attaches to rear-mounted connector. Dimensions: 2½" high x 10" wide x 6" deep. Electrical: 12 W max. 117 VAC, 60 Hz. (220 V, 50 Hz optional.)

ES 302 T MER — Elapsed time indicator and can count both down and up. The ES 302 user can preset times with lever-wheel type switches. Dimensions: ES 302: 2½" high x 10" wide x 6" deep. Case: Etched anodized aluminum w/simulated walnut sides and top. Electrical: 117 VAC, 60 Hz, 7 W max. (220 V, 50 Hz optional.)


ES 510 S XTY MINUTE TIMER — A four digit, sixty minute tin er (59 - 59) with start, stop and reset controls (single pole, momentary, push-button). Runs continuously unless stopped or reset. If stopped, display will hold time reading and when restarted will continue with next count from last isplayed figure. Reset returns display to all zeros. Car reset while running or stopped. Dimensions: 2-1/2" high x 6" wide x 5-5/8" deep. Case: Etched Aluminum Electrical: 117 VAC, 60 Hz, 10 W max. (220 V, 50 Hz optional.)



ES142/144



ES302



ES510

#### SCULLY PROFESSIONAL TAPE RECORDERS/ REPRODUCERS



280B - Designed for professional mastering service or general recording and reproduction. Available with choice of A.C. hysteresis capstan motor or printed circuit D.C. servo motor. "Selective synchronization" permits precise alignment of sequentially recorded segments on separate tracks.

#### ORDERING INFORMATION

Model	Description
	'Reels for Rack Mounting
280B-FT	Monophonic, full track
280B-1	Monophonic, half track
280B-2	Stereo 2 track, 2 channel
280B-4	Quad 4 track, 4 channel
280B-2A	Stereo qtr. track, 2 channel
280B-4A	Quad 4 track, 4 channel
Series 280B (SP-1	4) 14" Reels for Rack Mounting
280B-1/SP-14	Monophonic, half track
280B-2/SP-14	Stereo 2 track, 2 channel
280B-24/SP-14	Stereo Qtr. track, 2 channel Above available 3.75 - 7.5 or 7.5 - 15 IPS (Specify when ordering).





255

250 - A compact, moderately priced 10.5" broadcast recorder/reproducer. Features low-noise dependable electronics with synch control for adding a track to alternate channel. Transport has all touch-button control logic and two-speed hysteresis synchronous direct drive capstan motors.

225 - A competitively-priced reproducer designed for continuous operation in automation systems and other applications. Extremely rugged, with TTL control logic and precision-milled cast deck plate. Built with typical Scully craftsmanship.

Model	Description
250-FT	Full Track, Mono
250-1	Half Track, Mono
250-2	Two Track, Stereo
250-24	Quarter Track, Stereo

Two Speeds - Specify: 7.5 - 15 in/s (19.05 - 38.1 cm/s) or 3.75 - 7.5 in/s (9.52 cm/s) when ordering.

Model	Description
255-FT	Full Track, Mono
255-1	Half Track, Mono
255-2	Two Track, Stereo
255-24	Quarter Track, Stereo

Single Speed -7.5 in/s (19.05 cm/s) Standard; 3.75 in/s

(9.52 cm/s) available upon request.

#### **REVOX**



MODEL A77-MARK IV - Broadcast version of the renowned Revox A77 stereo/mono tape recorder. An electronically regulated (servo) capstan motor. No belts or idler wheels are employed. Speed change effected electronically. Electromagnetic servo braking system. Optical end-of-tape switch. Electromagnetic pressure roller. Professional three-head design for on/off tape monitoring


as well as provision for mixing, multi-track and echo effects. Reel motor defeat switch for manual reel handling during editing. Tape Speed: 3-3/4 and 7-1/2 IPS, max. deviation from nominal ±0.2%. Wow and Flutter: Total rms, weighted 0.04% at 7-1/2 IPS and 0.05% at 3-3/4 IPS. Weighted peak to peak flutter as per DIN 0.08% at 7-1/2 IPS and 0.1% at 3-3/4 IPS. Spool Diameter: Up to 10-1/2 inches (minimum hub diameter 2-3/8 inches). Frequency Response: Via Tape at 7-1/2 IPS; 30 Hz to 20 kHz +2/ -3 dB; 50 Hz to 15 kHz  $\pm 1.5$  dB. Distortion: Measured via tape at 1 kHz peak level and at 0 VU respectively, 7-1/2 IPS less than 3% or 1.0% respectively.

#### ORDERING INFORMATION

Model	Description
1302B	Revox reel-to-reel tape recorder, 10½"
	ctoreo

#### Proof of performance equipment

## ST JDIO EQUIPMENT




AT-51 AUDIO TEST SYSTEM — Consists of AG-51 Audio Generator and AA-51 Audio Analyzer. Measures harmonic distortion, intermodulation distortion, voltage, dB, signal + noise/noise ratio, wow and flutter, stereo phasing, and differential gain in stereo channels. Features transformerless stereo outputs (balanced or unbalanced), source resistance of 150 or 600 ohms, automatic signal leveling, precision step attenuators, RFI shielding, automatic "set level" and "balance" circuits, scope display of distortion products and output level monitor.

MODEL 210 AUDIO OSCILLATOR — A source for low distortion ignals from 10 to 100,000 cycles. Frequency response is  $\pm 1$  dB over entire range when connected to 600 ohm load, referenced at 5 KC. Other specifications are: calibration  $\pm 2\%$  over entire range; power output: up to 10 V into Li00 ohms; waveform distortion: less than .2% at 5 volts output from 50-20,000 ips.


MODEL 410 DISTORTION METER — Measures audio distortion, noise level, audio gain or loss in dB and ac voltages. Distortion ranges provided are: 1% full scale, 3%, 10%, 30% and 100%. Calibration is in 1 dB steps from 0 dB to -15 dB. Attenuator provides additional ranges from -60 dB to -50 dB in 10 dB steps.








Model 410 Distortion Meter



MODEL 1: 60 AM, 1760 FM AUDIO STEP GENERATOR — Nine precise crystal-controlled frequencies instantly available for use in proof of performance measurements. Frequencies may be stepped manually or automatically, making possible one-man line checks. Features very low

distortion, precision output attenuator and front panel output jack. The Model 1760 AM has a top frequency of 7.5 kHz while the Model 1760 FM provides frequencies extending to 15 kHz for FM checks.



TWO TONE EBS GENERATOR — Provides two tone attenuation gnals (853 Hz and 960 Hz) for the Emergency Broadcast system. Tones are generated by digital diversion and filtering of two highly stable crystal oscillators. The 960 Hz to e is divided and gated to give an accurate 22.5 second timing interval. Accuracy is better than 0.5 Hz and

distortion is less than 5%. Features include compact 1-3/4" panel height, positive action reed relay switching, heavy rf shielding for use at transmitter sites, and individual level controls. Available units: a. Two-tone encoder; b. Matching encoder; c. Encoder and decoder, and d. Dual redundant model.



#### Professional Studio Equipment by Technics

## PROFESSIONAL TURNTABLE SERIES DIRECT DRIVE TURNTABLE WITHOUT TONE ARM



SP-10MKII

•33-1/3, 45 and 78 RPM Speeds

Full speed at 33-1/3 in 0.25 second (25° rotation) ● Brake to standstill in 0.3 sec. (30° rotation) at 33-1/3 ● Quartz controlled phase-locked servo circuit for ±0.002% speed stability (±0.036 second in 30-minute segment) ● Start-up torque = 6 kg/cm ● Wow flutter = 0.025% WRMS ● Rumble = 50 db (DIN A); 70 db (DIN B) ● Brushless DC motor

SH-10B-3

● Base for SP-10M KII

## PROFESSIONAL TAPE RECORDER SERIES REEL TO REEL DECK



RS-1500US

- Single capstan isolated loop transport system open reel deck ● Three-motor direct-drive system ● Quartz control phase-locked DC motor for capstan
- •Stroboscope for tape speed |C logic control Tape tension controlled motor for Reel tapes Editing system DC operation possible (24V)
- ●4 Track 2 channel Playback 4 super Permalloy Heads ● 3 speeds ● Time Counter ● Optional TP-9690-P Remote Control/Carrying Case RP-9100-P /Dust Cover RP-9110-P/Rack joint RP-9130-P/Black Empty, Reel RP-10A-P Available ● Black Metal Cabinet

#### **DIRECT DRIVE TURNTABLE WITH TONE ARM**



 Variable quartz crystal controlled manual turntable ● Isolated dual suspension system ● Pitch control with digital readout ● Wow and flutter 0.025% ● Gimbal suspension tone arm with variable height adjustment.

SL-1500MKII



 Variable quartz crystal controlled semi-automatic turntable ● Isolated dual suspension system ● Pitch control with digital readout ● Wow and flutter 0.025% ● Gimbal suspension tone arm with variable height adjustment

SL-1400MKII



 Variable quartz crystal controlled fully automatic turntable ● Isolated dual suspension system ● Pitch control with digital readout ● Wow and flutter 0.025% ● Gimbal suspension tone arm with variable height adjustment

SL-1300MKII

#### PROFESSIONAL HI-FIDELITY SPEAKERS



sated crossover network • High efficiency • 10" low-frequency driver • 2-3/8" High-frequency radiator • 75 watts peak power • 8-ohm impedance • Black finish

• Linear-phase, 2-way, tube-vented

speaker system • Phase-compen-

 8-ohm impedance Black finish with 2-piece, removable, black, grill-cloth assembly

SB-5000A



- Linear-phase 2-way, tube-vented speaker system ● Phase-compensated crossover network ● High efficiency ● 12" low-frequency driver ● 1¼" dome-type highfrequency radiator ● High frequency level control ● 100 watts peak power ● 6-ohm impedance
- Black finish with 2-piece, removable, black, grill-cloth assembly

SB-6000A



- SB-7000A
- Linear-phase, 3-way, tube-vented speaker system ● Phase-compensated crossover network ● High efficiency ● 13½" low-frequency driver ● 4¾" mid-range radiator
- 1¼" dome-type high-frequency radiator ● 3-position, variable-Q, level controls for high frequencies and mid-range ● 150 watts peak power ● 6-ohm impedance ● Black finish with 2-piece, removable, black, grill-cloth assembly



#### **ADC JACI: PANELS**

Molded of plid phenolic, reinforced with steel to provide maximum r glidity and strength. Jacks are spaced to permit use of any s andard double plug with 5/8" spacing. Mounting brackets furnished with each panel.

#### Specification 3

Panel: Mole ad, thermoset plastic per Mil-M-14F, Type CFG, black.

#### PJ343 (PJ33 Equipped with PJ318 Jacks)

Single Panel Holds 20 jacks — requires 1%" panel space. Brackets for flush rack mounting. All jack mounting holes on 5/8" centers. Mounts on 19" rack.

#### PJ341 (PJ31 Equipped with PJ318 Jacks)

Double Pane . Holds 48 jacks — requires 1%'' panel space. All jack mounting holes on 5/8'' centers. Mounts on 19'' rack.






#### **ADC PAT( H CORDS**

PJ Plugs
PJ-1
PJ-2
PJ-3
PJ-4
PJ-5
PJ-6

## TWO CONDUCTOR SHIELDED, CORD ASSEMBLIES

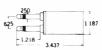
Two tinsel wire conductors plus a braided shield. Overall jacket braided nylon. Black nylon standard. Slate colored jacket also stocked. Green and red available on special order.



## ADC PLUES TWO CONDUCTOR

PJ-1 — Equivalent WE-241. Heavy duty die cas frame. Black phenolic shell. It as self-aligning plug sleeves on ½ /8" centers for use with all stindard jack panels. Two tip col ductors, plus sleeve connection common to both sleeves.





## ADC JACKS TWO CONDUCTOR


ADC jacks feature a one-piece frame which is strong, dimensionally stable and readily interchangeable both mechanically and electrically with commonly used jacks. Plating withstands 50-hour salt spray tests. Coin silver contacts are welded to nickel silver springs. Lugs are hot tin dipped. Insulation is high grade phenolic.



#### ADC MOLDED TERMINAL BLOCKS

Catalog Nc	No. Rows	No. Terminals	Dim. A
PJ-102	2	40	2,250
PJ-104	4	80	2,937
PJ-106	6	120	3,625
PJ-108	8	160	4,312

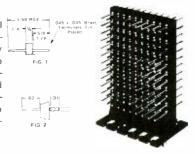
The ADC 20-Pin Terminal Blocks are molded of durable, black, thermoset plastic per Military specifications MIL-F-14F. Terminals are brass with a tin alloy plating for lasting solderability. The PJ-101 series blocks have terminals graduated in length for ease of wiring. All Terminal Blocks are numbered along the top row for easy terminal identification.



#### **WRAPID" TERMINAL BLOCKS**

No. of Terminals	Wrapped Solderless Application Fig. 1 Terminal	Wrapped to Solder or Solderless Application Fig. 2 Terminal	H. Dim
80	PJ-608	PJ-648	2.75
120	PJ-612	PJ-612	3.75

ADC Products' "Wrapid" Terminal Blocks provide for up to 120 connections in a space of 2½" wide by 3¾" high (max.). Ten models in two series offer the proper type and number of connectors for either wrapped solderless or wrapped solder terminals on one side of the block to solder or solderless (wrapped) terminals on the other side.



## **Notes**

#### **HOW TO ORDER**

#### ORDERING PROCEDURE:

All sales are made in accordance with Broadcast Electronics, Inc. Terms and Conditions of Sale. No order shall be binding upon Broad cast Electronics, Inc. until accepted by the company in writing at its home office in Quincy, Illinois. Please order by model, stock number and description as they appear in the price schedule. Orders placed by telephone should be confirmed in writing and must be clearly marked "confirming" or we cannot assume liability for duplicate shipments.

#### PRICES:

Broadcast E ectronics, Inc. endeavors to keep published price lists current; however, prices are subject to change without prior notice.

#### F.O.B.:

Prices are FOB Quincy, Illinois, or point of shipment. No applicable federal, state or local taxes are included. All transportation costs a 3 the obligation of the buyer, unless otherwise stated.

#### PAYMENT TERMS:

Several met ods of payment are available.

- (1) CASH Full payment with the order.
- (2) CCD This method is recommended for small rush orders and emergency shipments.
- (3) OF EN ACCOUNT Orders are accepted from customers with whom we have an established credit line or whose D&B rating is acceptable to Broadcast Electronics, Inc. Open account billing requires payment in full within 30 days of hipment.
- (4) FI JANCE PLAN On major purchases, time financing of the balance after a 25% down payment may be available. Letse plans may be available. Contact Broadcast Electronics, Inc. Sales Department for details.

#### WARRANTY ADJUSTMENT:

Broadcast E ectronics, Inc. warranty is included in the Terms and Conditions of Sale. In the event of a warranty claim, replacement or repair parts will be supplied FOB factory. At the discretion of Broadcast Electronics, Inc., the customer may be required to return the defective part or equipment to Broadcast Electronics, Inc. FOB Quincy, Illinois or FOB a designated repair depo. Warranty replacements of defective merchandise will be billed to your account. This billing will be cleared by a credit issued upon return of the defective item.

#### RETURN, HEPAIR OR EXCHANGES:

Do not return any merchandise without our written approval and Return Authorization. We will provide special shipping instructions and a code number that will assure proper handling and prompt issuance of credit. Please furnish complete details as to circumstances and reasons when requesting return of merchandise. Custom built equipment or merchandise specially ordered for you is not returnable. Where return of unused merchandise is at the request of, or for the convenience of the customer, a restocking fee of 15% will be charged. No unused merchandise will be accepted for return later than 30 days after shipment. All returned merchandise must be sent freight prepaid and properly insured by the customer. When writing to Broadcast Electronics, Inc. about your order, it will be helpful if you specify the Broadcast Electronics, Inc. factory order number or invoice number.

#### SHIPPING METHOD:

Unless spec fically stated by the buyer, we will exercise our judgment as to method of shipment. A full range of shipping services is a allable. All goods are either insured or declared for full value and the cost thereof is included as part of shipping charges. Purchaser assumes all responsibility for and risk of loss of, or damage to equipment upon shipment from Broadcast Electronics, Inc. shipping point(s). Should you receive merchandise damaged in shipment, it is your responsibility to file a damage claim immediately with the delivering carrier.

#### AFTER SA .. E SERVICE:

Broadcast Electronics, Inc. has supported its products with factory technical service since 1959. In addition to a technically qualified Customer Service Department at its factory, a coast to coast network of "Spotmaster Parts & Repair Depots" are available to assist you. Technical assistance is available by letter or telephone or telegram. For equipment requiring repair or overhaul arrangements must be made with the Customer Service Department for Return Authorization prior to shipping.

#### PRODUCT CHANGES:

Broadcast Electronics, Inc. reserves the right without advance notice to make engineering and production changes including substitution of vendor sources for components which may modify the design or specifications of its products, provided said modifications will not materially affect the performance of the product.

#### **OTHER**

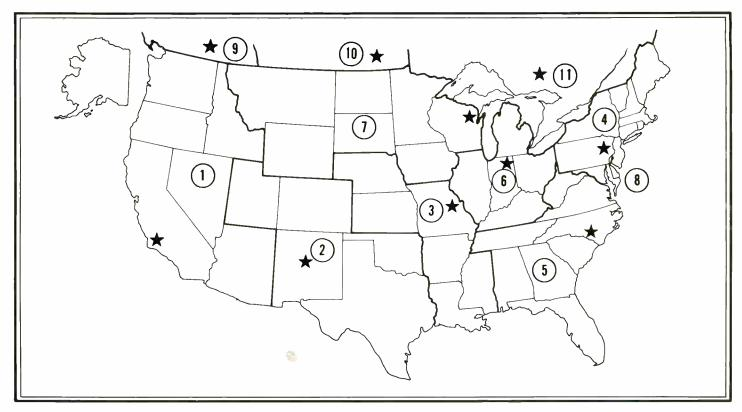
In no event s Broadcast Electronics, Inc. liable for consequential damage resulting from late or non delivery, or malfunction or failure of ts products.

#### ADDITION 4.L INFORMATION

Additional information and product literature are available from your SPOTMASTER Distributor or Broadcast Electronics, Inc.

## **AUTHORIZED SERVICE CENTERS**

- Equipped to serve you with Spotmaster parts and repairs — both in and out of warranty
- Regional depots reduce parts delivery time and repair turn-around time



#### **UNITED STATES**

1. Riggins Electronics 3272 E. Willow St. Long Beach, CA 90815 Ph: (213) 598-7007 George Riggins States Covered: Alaska Nevada

Alaska Nevada Arizona Oregon California Washington Hawaii

2. Dyma Engineering
Route 1, Box 51
Taos, NM 87571
Ph: (505) 758-2686
Carroll Cunningham
States Covered:
Colorado
New Mexico
Oklahoma
Texas
Utah

3. TV Engineering Corporation 519 Rudder Road Fenton, MO 63026 Ph: (314) 343-5605 Jack Vines States Covered:

Arkansas Missouri
Kansas Mississippi
Louisiana Nebraska

4. Communication Medias 1223 Tilghman Street

Allentown, PA 18102 Ph: (215) 437-0607 Bill Davies

States Covered:

Connecticut
Delaware
Maine
Maryland
Massachusetts
New Hampshire

Micro Road

New Jersey New York Pennsylvania Rhode Island Vermont Washington, DC

5. Broadcast Services, Inc.

Micro, NC 27555 Ph: (919) 284-2102 Al Moore States Covered:

Alabama Florida Georgia North Carolina South Carolina Tennessee Virginia West Virginia 6. Allied Broadcasting Equipment 124 South 6th St.

Richmond, IN 47374 Ph: (317) 962-8596 Roy Ridge

States Covered:

Illinois Michigan Indiana Ohio Kentucky

7. Electronic Industries

19 East Irving St. Oshkosh, WI 54901 Ph:(414) 235-8930

Bud Tedlie States Covered:

Iowa South Dakota Minnesota Wisconsin Montana Wyoming

North Dakota

8. MCB Laboratories 5151 Wisconsin Ave., N.W. Washington, D.C. 20016 Ph: (202) 244-2345

Mac Burleson States Covered: District of Columbia

#### **CANADA**

9. Nortec West, Ltd.
325 West Fifth Avenue
Vancouver 10, B.C., Canada
Ph: (604) 872-8525
Bob Whitehouse
Provinces Covered:
British Columbia
Yukon Territory

 Nortec West, Ltd.
 7056B Farrell Road Calgary, Alta., Canada Ph: (403) 252-8141
 Ron Hill

> Provinces Covered: Alberta Manitoba NW Territory Saskatchewan

11. J-Mar Electronics, Ltd.

6 Banigan Drive Toronto 17, Ontario, Canada Ph: (416) 421-9080 Bill Woods

Provinces Covered: New Brunswick Nova Scotia Ontario Quebec



BROADCAST ELECTRONICS, INC. 4100 NORTH 24th STREET • QUINCY, ILLINOIS 62301 Telephone: (217) 224-9600 Telex: 25-0142



# Equipment Price List (Domestic U.S.A.)

**EFFECTIVE AUGUST 1, 1977** 

#### BROADCAST ELECTRONICS, INC.

RODUCERS OF Spotmaster TAPE CARTRIDGE EQUIPMENT



### TABLE OF CONTENTS

Tape Cartridge Equipment

4000 Series, Single Deck	FM-601, FM AGC/Limiter	13
5500 Five Deck	AM-400, AM Compressor/Limiter	13
5300A Three Deck	AD-1B, Audio Distribution Amplifier	13
Ten 70 Mechnical Release	•	
2000 Series, Economy		
500 Series, Compact	Studio Equipment	
400 Series, Compact	Stadio Equipitient	
303/305 Mini Series, Multi Deck 5	Turntable Preamplifier, BETMS-100/200	14
605/610CR, Multi Deck 6	Turntables	
TELCO Telephone Answering Equipment	Tone Arms	
Audio Switchers	Control Room Furniture	
Remote Control Units	Clocks	
ACCESSORIES	Microphones	
Tape Cartridge Winders 8	Microphone Accessories	
Demagnetizers and Erasers 8	Baffles & Speakers	
Bulk Cartridge Tapes	Audio Power Amplifiers	
Fidelipac Cartridges	Digital Timers	
Empty Cartridges	Recorders, Reel-to-Reel – Scully	
Specially Wound Cartridges	Recorders, Reel-to-Reel, Panasonic/Technics	
Audiopak Cartridges	Recorders, Reel-to-Reel, Revox	
Phase-Lok II Head Bracket	Proof of Performance Equipment	
Cartridge Storage Racks	Patch Panels, Terminal Blocks, Wire and Cable	
out triage octorage macks	rater raneis, reminial blocks, wire and Cable	13
Audio Consoles		
5BEM-100, 8BEM-100		
5 & 8 Mixer, Dual-Channel, Mono		
5BES-100, 8BES-100		
5 & 8 Mixer, Stereo		
5BEM-200, 8BEM-200		
Deluxe 5 & 8 Mixer, Dual Channel, Mono		
5BES-200, 8BES-200 Deluxe, 5 & 8 Mixer, Dual Channel Stereo		
4BEM-50, Four Mixer, Mono		
4BES-50, Four Mixer, Stereo	AND THE PARTY OF T	
4BEV-50, Four Mixer, Rack Mount.	BROADCAST ELECTRONICS, INC.	
Versa Console	- A FILMWAYS COMPANY -	
ML-4000 Mono.		
12-Mixer, Vertical Fader, Dual Channel		
SL-4100 Stereo		
12-Mixer, Vertical Fader, Dual Channel		
ML-3010 Mono		
10-Mixer, Vertical Fader, Dual Channel		
SL-3110 Stereo		

Processing Amplifiers

AM-500, AM Compressor/Limiter/Expander . . . . . . . 13



MODEL	STOCK NO.	DESCRIPTION	PROFESSIONAL NET	CODE
		SERIES 3000 TAPE CARTRIDGE MACHINES		
3100P	906-3100	Mono, Playback Only, A Size Cartridges	\$ 750.00	Α
3100PS	906-3101	Stereo, Playback Only, A Size Cartridges	860.00	Α
3200P	906-3200	Mono, Playback Only, A & B Size Cartridges	755.00	Α
3200RP	906-3201	Mono, Record/Playback, A & B Size Cartridges	1,325.00	Α
3200PS	906-3202	Stereo, Playback Only, A & B Size Cartridges	850.00	Α
3200RPS	906-3203	Stereo, Record/Playback, A & B Size Cartridges	1,560.00	Α
3200RP/DI	906-3204	Mono, Delay Programmer, A & B Size Cartridges	1,450.00	Α
3200S/DL	906-3205	Stereo, Delay Programmer, A & B Size Cartridges	1,700.00	Α
3300P	906-3300	Mono, Playback Only, A, B, & C Size Cartridges	825.00	Α
3300RP	906-3301	Mono, Record/Playback, A, B, & C Size Cartridges	1,335.00	Α
300PS	906-3302	Stereo, Playback Only, A, B, & C Size Cartridges	925.00	Α
300RPS	906-3303	Stereo, Record/Playback, A, B, & C Size Cartridges	1,570.00	Α
≈ACTORY	INSTALLED O	PTIONS		
	906-3000	Q Trip I & II (150 Hz and 8 kHz), Playback Only Models	60.00	А
	906-3001	Q Trip I & II (150 Hz and 8 kHz), Record/Playback Models	85.00	Α
	906-3002	Adjustment of Equalization to IEC/CCIR Specifications	NC	Α
	906-3003	Microphone Input Option, Mono Record/Playback Models	75.00	Α
	906-3004	Microphone Input Option, Stereo Record/Playback Models	100.00	Α
	906-3005	Manual Fast Forward, All Models	100.00	А
	906-3006	Automatic and Manual Fast Forward, Playback Only Models*	175.00	Α
	906-3007	Automatic and Manual Fast Forward, Record/Playback Models*	200.00	Α
		Additional cost for 117 VAC/50 Hz; or 220 VAC/240 VAC/50 Hz; or for alternate 3.75 IPS tape speed.	70.00	А
		*includes Q Trip I & II (150 Hz and 8 kHz)		
ACCESSOF	RIES			
	906-3013	Rack Mount Shelf for EIA 19" Rack	60.00	А
	503-0022	Rack Shelf Filler Panel, 1/3 Rack	15.00	Α
	503-0023	Rack Shelf Filler Panel, 1/2 Rack	20.00	Α
	919-1504	Extender, P.C. Boards	30.00	Α
Note: Acce	essory remote co	ontrols listed on page 8.		
		SERIES 4000 TAPE CARTRIDGE MACHINES		
4200P	906-4200	Mono, Playback Only, A & B Cartridges	760.00	А
4200PS	906-4202	Stereo, Playback Only, A & B Size Cartridges	875.00	А
4300P	906-4300	Mono, Playback Only, A, B, & C Size Cartridges	830.00	Α
4300RP	906-4301	Mono, Record/Playback, A, B, & C Size Cartridges	1,335.00	А
4300PS	906-4302	Stereo, Playback Only, A, B, & C Size Cartridges	925.00	Α
4300RPS	906-4303	Stereo, Record/Playback, A, B, & C Size Cartridges	1,590.00	Α
F 4CTORY	INSTALLED O	PTIONS		
	906-4000	Q Trip I & II (150 Hz and 8 kHz), Playback Only Models	65.00	А
	906-4001	Q Trip I & II (150 Hz and 8 kHz), Record/Playback Models	90.00	A
		(Continued next page)		

MODEL STOCK NO. DESCRIPTION	PROFESSIONAL NET	CODE
SERIES 4000 TAPE CARTRIDGE MACHINES (Cont.)		
FACTORY INSTALLED OPTIONS (Cont.)		
906-4002 Adjustment of Equalization to IEC/CCIR Specifications	NC	А
906-4003 Microphone Input Option, Mono Record/Playback Models	75.00	A
906-4004 Microphone Input Option, Stereo Record/Playback Models	100.00	A
906-4005 Manual Fast Forward, All Models	\$ 100.00	A
906-4006 Automatic and Manual Fast Forward, Playback Only Models*	175.00	A
906-4007 Automatic and Manual Fast Forward, Playback Only Woodels*	200.00	
Additional cost for 117 VAC/50 Hz; or 220 VAC/240 VAC/50 Hz;	70.00	A A
or for alternate 3.75 IPS tape speed. *Includes Q Trip I & II (150 Hz and 8 kHz)		
ACCESSORIES	00.00	
906-4013 Rack Mount for EIA 19" Rack, for mounting two 4200 Series	60.00	A
906-3015 Rack Shelf Filler Panel, 1/2 Rack	20.00	A
906-4014 Mounting Ears for Rack Mounting 4300 Series	15.00 (pair)	A
919-1504 Extender Card, Recorder PCB Section	30.00	A
919-1703 Extender Card, Playback PCB Section	35.00	Α
Note: Accessory remote controls listed on page 8.		
SERIES 5500 FIVE-DECK TAPE CARTRIDGE MACHINES		•
5501 906-5501 Mono Playback (A Size)	2,495.00	В
5502 906-5502 Mono Playback (A Size) with Cue Tones	2,695.00	В
5303 906-5503 Stereo Playback (A Size)	2,925.00	В
5304 906-5504 Stereo Playback (A Size) with Cue Tones	3,100.00	В
SERIES 5300A THREE-DECK TAPE CARTRIDGE MACHINES		
5301A 906-5301A Mono Playback (A & B Size)	1,700.00	В
5302A 906-5302A Mono Playback (A & B Size) with Cue Tones	1,875.00	В
5303A 906-5303A Stereo Playback (A & B Size)	2,025.00	В
5304A 906-5304A Stereo Playback (A & B Size) with Cue Tones	2,200.00	В
ACCESSORIES (FOR 5500 & 5300 SERIES)		
906-5305 Mixer for Single Balanced Output, Mono	125.00	В
906-5505 Mixer for Single Balanced Output, Stereo	175.00	В
SW5E 904-5000 Audio Switcher for 3 Decker	150.00	В
SW5E 904-5001 Audio Switcher for 5 Decker	175.00	В
906-5309 Recorder, Mono for 3 Decker, without Q Trip Option	595.00	В
906-5310 Recorder, Stereo for 3 Decker, without Q Trip Option	695.00	В
906-5311A Secondary (150 Hz) and Tertiary (8 kHz) Q Trips for Mono Recorder	90.00	В
906-5311B Secondary (150 Hz) and Tertiary (8 kHz) Q Trips for Stereo Recorde	r 90.00	В
906-5506 Rack Shelf for (1) to (3) Units, 5 Decker	75.00	В
906-5507 1/3 Rack Filler Panel, 5 Decker	15.00	В
906-5306 Rack Mount (1) Unit, 3 Decker	40.00	В
906-5307 Rack Mount (2) Units, 3 Decker	30.00	В
906-5508 Additional Cost for 220V/50 Hz Power Source	100.00	В
919-1806 Extender PC Board	30.00	В

MODEL	STOCK NO.	DESCRIPTION	PROFESSIONAL NET	CODE					
		TEN/70 SERIES TAPE CARTRIDGE MACHINES							
1070RP	900-1070	Monaural Record/Playback, Compact Unit less Microphone Input	\$ 995.00	В					
1070RP	900-1084	Monaural Record/Playback, Compact Unit with Microphone Input	1,050.00	В					
1070P	900-1071	Monaural Playback Unit, Compact	750.00	В					
1070RPS	900-1073	Stereo Record/Playback Unit, with PHASE-LOK Head Bracket	1,195.00	В					
1070PS	900-1074	Stereo Playback Unit with PHASE-LOK Head Bracket	895.00	В					
1070RP/DL	900-1072	Delay Unit, Record/Playback, Compact (Single Speed)	1,095.00	В					
1070SDL	900-1075	Stereo Delay Programmer (Single Speed) with PHASE-LOCK Head Bracket	1,395.00	В					
FACTORY	INSTALLED C	PTIONS							
		IEC/CCIR Equalization Available Upon Request	_	В					
	912-1020	Installed Cue Trip I Tone Generator (150 Hz for F-F Auto-Cue Automatic Sequencing)	60.00	В					
	912-1022	Installed Cue Trip II Tone Generator (8 kHz) for auxiliary use	60.00	В					
	910-2010	Installed Cue Trip I Tone Sensor (150 Hz)	80.00	В					
	910-2011	Installed Cue Trip II Tone Sensor (8 kHz)	70.00	В					
		Additional cost for 117 VAC/50 Hz; or 220 VAC/240 VAC/50 Hz; or for alternate 3.75 IPS tape speed.	70.00	В					
		t available for Model 1070SDL. 70 available ONLY on 117 VAC/60 Hz Models.							
FIELD INS	TALLATION K	ITS							
	912-1020	Cue Trip I Tone Generator (150 Hz for F-F Auto-Cue Automatic Sequencing)	60.00	В					
	912-1022	Cue Trip II Tone Generator (8 kHz) for auxiliary use	60.00	В					
	910-2010	Cue Trip I Tone Sensor (150 Hz)	80.00	В					
	910-2011	Cue Trip II Tone Sensor (8 kHz)	70.00	В					
Note: Cue	Trip Options no	t available for Model 1070SDL.							
	830-0500	Microphone preamplifier kit (for RP and RP/DL models)	75.00	В					
ACCESSOR	IES								
RA70	921-1070	Rack Panel Adapter for (2) 1070 units or (1) 1070 and (1) RM10, Complete with Chassis Slides (pair)	100.00	В					
RM10	818-0010	Cartridge Rack (10 slot storage) for use with 921-1070 adaptor	35.00	В					
EB103	919-1030	Test Extender PCB Module	24.00	В					
Note: Acce	Note: Accessory remote control and PHASE-LOK head bracket listed on pages 8 and 9.								

)	Series 2000, Monaural Playback, G	Compact Unit	575.00	Α
	Series 2000, Monaural Record/Pla with Factory Installed Record Mo		795.00	Α
2	Series 2000, Monaural Playback/A		695.00	Α

2000PA906-2002Series 2000, Monaural Playback/Audition Compact Unit complete<br/>with Factory Installed Audio Module695.00A2000PS906-2020Series 2000, Stereo Playback, Compact Unit695.00A2000RPS906-2021Series 2000, Stereo Record/Playback Compact Unit complete<br/>with Factory Installed Record Module and Head1,025.00A

**SERIES 2000 TAPE CARTRIDGE MACHINES** 

2000P

1:000RP

906-2000

906-2001

MODEL	STOCK NO.	DESCRIPTION	PROFESSIONAL NET	CODE
		SERIES 2000 TAPE CARTRIDGE MACHINES (Cont.)		
FACTORY	INSTALLED O			
		Additional cost for 117 VAC/50 Hz; or 220 VAC/240 VAC/50 Hz; or for alternate 3.75 IPS tape speed.	\$ 50.00	А
FIELD INS	TALLATION K	ITS		
	830-2000	2000 Mono Record Module, Complete with Record Head and Cue Trip I (150 Hz) Generator to Convert 2000P to Record/Playback	265.00	А
	830-2001	2000 Mono Audio Module, Complete with Amplifier and Speaker to Convert 2000P to Playback/Audition	155.00	А
ACCESSOR	IES			
7100200011	906-2014	Dual Rack Adapter for Two Series 2000 Units	60.00	А
	906-0021	Rack Filler Panel, 1/2 Rack	25.00	A
				-
		SERIES 400/500 TAPE CARTRIDGE MACHINES		
500D	900-0500	Monaural Record/Playback Unit, Compact	\$ 975.00	А
500DR	901-0500	Monaural Record/Playback Unit, Rack Mounting with Slides	995.00	A
505D	900-0505	Monaural Playback Unit, Compact	695.00	А
505DR	901-0505	Monaural Playback, Rack Mounting with Slides	720.00	А
500DS	900-0501	Stereo Record/Playback Unit, Compact	1,250.00	Α
500DRS	901-0501	Stereo Record/Playback Unit, Rack Mounting with Slides	1,325.00	Α
505DS	900-0506	Stereo Playback Unit, Compact	900.00	Α
505DRS	901-0506	Stereo Playback Unit, Rack Mounting with Slides	940.00	Α
500D/D <b>L</b>	900-0502	Delay, Record/Playback Unit, Compact	1,095.00	Α
500DR/DL	901-0502	Delay, Record/Playback Unit, Rack Mounting with Slides	1,125.00	Α
400B	900-0400	Monaural Record/Playback Unit, Compact	725.00	Α
405B	900-0405	Monaural Playback Unit, Compact	550.00	Α
Note: Trans	sformer output	optional in 400B and 405B.		
FACTORY	INSTALLED O	PTIONS		
		Additional cost for 117 VAC/50 Hz; or 220 VAC/240 VAC/50 Hz; or for alternate 3.75 IPS tape speed.	60.00	А
	840-0003	Installed Cue Trip I Sensor (400B Series, 500DS Series) (150 Hz)	90.00	Α
	840-0004	Installed Cue Trip I Sensor (500D Series) (150 Hz)	95.00	Α
	840-0005	Installed Cue Trip I Generator (400B, 500DS, 500DRS, 500DR) (150 H	fz) 70.00	Α
	840-0006	Installed Cue Trip I Generator (500D) (150 Hz)	70.00	Α
	840-0007	Installed Cue Trip II Sensor all models (8 kHz)	90.00	Α
	840-0008	Installed Cue Trip II Generator all models (8 kHz)	70.00	Α
	841-0010	Installed Microphone Preamplifier Option (Models 400B, 500DS Series, 500DR Series)	60.00	А
	841-0002	Installed 600 ohm output transformer (400B, 405B)	50.00	Α
Note: Acces	ssory Remote C	ontrols, audio switcher, and PHASE-LOK head brackets listed on pages 7	, 8 and 9.	
FIELD INST		ITS FOR 500/505C&D SERIES		
	830-0100	Field Installation Kit, Cue Trip I Sensor (all units) (150 Hz)	160.00	А
Note: Dual	•	aces standard single sensor. Credit Issued for single sensor under warranty		•
	830-0101	Field Installation Kit, Cue Trip I Generator (500CR, 500DR, 500C) (150 Hz)	75.00	А
		(Continued next page)		

MODEL	STOCK NO.	DESCRIPTION	PROFESSIONAL NET	CODE				
		SERIES 400/500 TAPE CARTRIDGE MACHINES (Cont.)						
FIELD INSTALLATION KITS FOR 500/505C&D SERIES (Cont.)								
	830-0102	Field Installation Kit, Cue Trip I Generator (500D, 500D/DL) (150 Hz	) \$ 75.00	Α				
	830-0200	Field Installation Kit, Cue Trip II Sensor (All Units) (8 kHz)	90.00	Α				
	830-0201	Field Installation Kit, Cue Trip II Generator (All Units) (8 kHz)	75.00	Α				
FIELDINS	TALLATION K	TS FOR 400B/500C&D SERIES						
	830-0100A	Field Installation Kit, Cue Trip I Sensor (400 Series) (150 Hz)	90.00	Α				
	830-0100B	Field Installation Kit, Cue Trip I Sensor (500 Series) (150 Hz)	90.00	Α				
	830-0101	Field Installation Kit, Cue Trip I Generator (All Units) (150 Hz)	75.00	Α				
FIELD INS	TALLATION K	TS FOR 500/505B,C&D SERIES						
	830-0200	Field Installation Kit, Cue Trip II Sensor (8 kHz)	80.00	Α				
	830-0201	Field Installation Kit, Cue Trip II Generator (8 kHz)	65.00	Α				

# MODEL 303/305 MINI-SERIES MULTI-DECK TAPE CARTRIDGE MACHINES

		Society Miles Moet Deale 17th Earth 11th Deale		
Vote:	All Mini-Series units	furnished with walnut Formica covered wooden side panels unless ordered	d for rack mountin	g.
:03D		MONOPHONIC, Three-Deck Playback Series		
	902-3036	1 Output w/Audio Switcher	1,690.00	В
	902-3037	1 Output w/Audio Switcher, Cue Trip I Sensor (150 Hz)	1,890.00	В
	902-3038	1 Output w/Audio Switcher, Cue Trip I, II Sensors (150 Hz, 8 kHz)	1,990.00	В
	902-3030	3 Isolated Outputs	1,790.00	В
	902-3031	3 Isolated Outputs, w/Cue Trip I Sensor (150 Hz)	1,985.00	В
	902-3032	3 Isolated Outputs, w/Cue Trip I, II Sensors (150 Hz, 8 kHz)	2,295.00	В
∷05D		MONOPHONIC, Five-Deck Playback Series		
	902-3056	1 Output w/Audio Switcher	2,595.00	В
	902-3057	1 Output w/Audio Switcher, Cue Trip I Sensor (150 Hz)	2,795.00	В
	902-3058	1 Output w/Audio Switcher, Cue Trip I, II Sensors (150 Hz, 8 kHz)	2,995.00	В
	902-3050	5 Isolated Outputs	2,695.00	В
	902-3051	5 Isolated Outputs, w/Cue Trip I Sensor (150 Hz)	2,995.00	В
	902-3052	5 Isolated Outputs, w/Cue Trip I, II Sensors (150 Hz, 8 kHz)	3,100.00	В
: 03DS	3	STEREOPHONIC, Three-Deck Playback Series with PHASE-LOK Head	l Bracket	
	902-3046	1 Stereo Output w/Audio Switcher	2,095.00	В
	902-3047	1 Stereo Output w/Cue Trip I Sensor (150 Hz)	2,395.00	В
	902-3048	1 Stereo Output w/Cue Trip I, II Sensors (150 Hz, 8 kHz)	2,495.00	В
	902-3040	3 Isolated Stereo Outputs	2,195.00	В
	902-3041	3 Isolated Stereo Outputs, w/Cue Trip I Sensor (150 Hz)	2,495.00	В
	902-3042	3 Isolated Stereo Outputs, w/Cue Trip I, II Sensors (150 Hz, 8 kHz)	2,595.00	В
305DS	;	STEREOPHONIC, Five-Deck Playback Series with PHASE-LOK Head &	Bracket	
	902-3066	1 Stereo Output, w/Audio Switcher	2,995.00	В
	902-3067	1 Stereo Output, w/Cue Trip I Sensor (150 Hz)	3,295.00	В
	902-3068	1 Stereo Output, w/Cue Trip I, II Sensors (150 Hz, 8 kHz)	3,495.00	В
	902-3060	5 Isolated Stereo Outputs	3,195.00	В
	902-3061	5 Isolated Stereo Outputs, w/Cue Trip I Sensor (150 Hz)	3,395.00	В
	902-3062	5 Isolated Stereo Outputs, w/Cue Trip I, II Sensor (150 Hz, 8 kHz)	3,595.00	В

MODEL	STOCK NO.	DESCRIPTION	PROFESSIONAL NET	CODE
	MODEL 303	3/305 MINI-SERIES MULTI-DECK TAPE CARTRIDGE MACH	INES (Cont.)	
FACTORY	INSTALLED O	PTIONS		
		Additional cost for 117 VAC/50 Hz; or 220 VAC/240 VAC/50 Hz; or for alternate 3.75 IPS tape speed.	\$ 55.00	В
ACCESSOR	IES			
RA33	921-0033	Rack Panel Adapter for (3) 303 units	175.00	В
RA35	921-0035	Rack Panel Adapter for (3) 305 units	195.00	В
EB103	919-1030	Test Extender PCB for 10 pin plug-in modules (303 or 305)	27.00	В
Note: Acce	ssory Remote C	ontrols and Sequencer are listed on pages 7 and 8.		
	N	ODEL 605/610 MULTI-DECK TAPE CARTRIDGE MACHINE	:s	
605C	902-0605	5 Channel Playback Unit in Formica Cabinet w/Emitter Follower Output		В
605C	902-0605A	5 Channel Playback Unit in Formica Cabinet w/Transformer Output	2,395.00	В
605CR	902-0606	5 Channel Playback Unit, Rack Mounting, w/Cartridge Storage Cubicle, Emitter Follower Output	2,195.00	В
605CR	902-0606A	5 Channel Playback Unit, Rack Mounting, w/Cartridge Storage Cubicle and Transformer Output	2,395.00	В
610CR	902-0610	10 Channel Playback Unit, Rack Mounting, Emitter Follower Output	4,250.00	В
610CR	902-0610A	10 Channel Playback Unit, Rack Mounting w/Transformer Output	4,450.00	В
FACTORY	INSTALLED OF	PTIONS		
.,,,,,,,,,,,,,,,,,,,,,,,,,,,,,,,,,,,,,,	387-0040	Installed Power Conversion, 115V/50 Hz, 7.5 IPS (Models 605C, 605CR	55.00	В
	387-0041	Installed Power Conversion, 220V/50 Hz, 7.5 IPS, w/220V/117V step-down transformer (Models 605C, 605CR)	100.00	В
	387-0042	Installed Power Conversion, 115V/50 Hz, 7.5 IPS (Model 610CR)	120.00	В
	387-0043	Installed Power Conversion, 220V/50 Hz, 7.5 IPS, w/220V/117V step-down transformer (Model 610CR)	150.00	В
	387-0044	Installed Speed Conversion, 117V/60 Hz, 3.75 IPS (Models 605C, 605Cl	R) 50.00	В
	387-0045	Installed Speed Conversion, 117V/60 Hz, 3.75 IPS (Model 610 CR)	65.00	В
	387-0046	Installed Power/Speed Conversion, 220V/50 Hz, 3.75 IPS, w/220V/117 stepdown transformer (Models 605C, 605CR)	V 120.00	В
	387-0047	Installed Power/Speed Conversion, 220V/50 Hz, 3.75 IPS, w/220V/117V stepdown transformer (Model 610CR)	V 150.00	В
	387-0048	Installed Power/Speed Conversion, 117V/50 Hz, 3.75 IPS (Models 605C 605CR)	, 80.00	В
	387-0049	Installed Power/Speed Conversion, 117V/50 Hz, 3.75 IPS (Model 610CF	R) 160.00	В
	840-0011	Installed Cue Trip I Sensor (per deck) (150 Hz)	105.00	В
	840-0012	Installed Cue Trip II Sensor Option, less Sensors (Models 605C, 605CR) includes enclosure	145.00	В
	840-0013	Installed Cue Trip II Sensor Option, less Sensors (Model 610CR) include enclosure	s 210.00	В
	910-0032A	Cue Trip II Sensor (up to 5 required with 605C and 605CR; up to 10 with 610CR) (8 kHz)	45.00	В
Note: Cue 7	rip II Sensors m	nounted externally. 840-0012 may be used w/610CR model if only 5 sens	ors required.	
ACCESSOR	IES			
	949-0605	Cue Trip Sequencing Cable for 605B	20.00	В
EB101	919-1010	Test Extender PCB Module	30.00	В
MRM-600A	904-0600	Record Module, plug-in replacement for any 605/610 Playback Deck, w/record head	350.00	В
		(Continued next page)		

MODEL	STOCK NO.	DESCRIPTION	PRO	ESSIONAL NET	CODE		
MODEL 605/610 MULTI-DECK TAPE CARTRIDGE MACHINES (Cont.)							
ACCESSOR	ACCESSORIES (Cont.)						
	840-0014	Installed Cue Trip I Generator for MRM-600A (150 Hz)	\$	50.00	В		
	840-0015	Installed Cue Trip II Generator for MRM-600A (8 kHz)		35.00	В		
	840-0016	Installed Microphone Preamplifier for MRM-600A		60.00	В		
Note: Accessory remote control and Audio Switcher are listed on pages 7 and 8.							

# ${\tt SPOTMASTER}^{\tiny{\textcircled{\tiny{\$}}}} \; {\tt TELEPHONE} \; {\tt INTERFACE} \; {\tt SYSTEMS} \\ {\tt FOR} \; {\tt USE} \; {\tt WITH} \; {\tt BROADCAST} \; {\tt QUALITY} \; {\tt TAPE} \; {\tt CARTRIDGE} \; {\tt MACHINES} \\$

Note: Telco 8	0/90 units used	with Western Electric RDL Coupler		
TELCO 80	904-0080	Record/Play Telephone Answering Interface System for 400/500/600 Series Cartridge Machines includes counter	\$ 225.00	Α
ELCO 90	904-0090	Record/Play Telephone Answering Interface System for 1070 and 370 Series Cartridge Machines includes counter	225.00	Α
ELCO 90	904-0091	Record/Play Telephone Answering Interface System for 3000 and 4000 Series Cartridge Machines, includes counter	225.00	Α
'Jote: Telco	units listed belo	ow used with Western Electric RDM coupler.		
III/B	904-0003	Telco Telephone Answering Accessory for 400/500/600 Series	125.00	Α
III/C	904-0006	Telco Telephone Answering Accessory w/manual-automatic switch and remote start for 400/500/600 Series	150.00	Α
V/B	904-0007	Telco Telephone Answering Accessory for TEN/70 Series	140.00	Α
V/C	904-0008	Telco Telephone Answering Accessory w/manual-automatic switch and remote start for TEN/70 Series	155.00	Α
√/B	906-2015	Telco Telephone Answering Accessory for Series 2000	140.00	Α
<sup>1</sup> /C	906-2016	Telco Telephone Answering Accessory w/manual-automatic switch and remote start for Series 2000	155.00	Α
√1/B	906-3017	Telco Telephone Answering Accessory for Series 3000 and Series 4000	150.00	Α
′1/C	906-3018	Telco Telephone Answering Accessory w/manual-automatic switch and remote start for Series 3000 and Series 4000	155.00	Α
	906-0605	Telco Telephone Answering Accessory, Manual, for 303 and 305	350.00	Α
	906-0305	Telco Telephone Answering Accessory, Manual, for 605 and 610	350.00	Α
°C-4	290-0404	Telco Automatic Counter for Telco, III/B, III/C, IV/B, IV/C, V/B and V/C	35.00	Α
C-4		Telco Automatic Counter, Installed for Telco III/B, III/C, IV/B, IV/C, V/B and V/C	52.00	Α

CEOL	LENICE	DC/CMI	TCHERS	•

SW5B	904-0005	605/610 Audio Switcher; switches any of five audio channels to program line; 600 ohm transformer equipped (use only with emitter follower output units 902-0605 or 902-0606; two required for 902-0610)	290.00	В
:W5C	904-0012	400/500 Audio Switcher for up to 5 units	290.00	В
5₩5D	904-0009	2000 Audio Switcher for up to 5 units	290.00	В
I.SD-15	904-0015	303/305 1 to 15 Deck pre-select sequencer for up to (3) 303 or	360.00	В

Note: ESD-15 requires units equipped with Cue Trip I and single output options.

MODEL	STOCK NO.	DESCRIPTION	PROFESSIONAL NET	CODE
		REMOTE CONTROL		
BE-102	904-0102	400 Series, 500 Series, Remote Control, 3 start/stop functions w/15 ft. cable	\$ 75.00	В
BE-106	904-0106	605 Remote Control, 5 start/stop functions and sequencing indicator, illuminated buttons w/15 ft. cable	295.00	В
303D	904-0303	303D Remote Control Includes 15' of Cable	140.00	В
305D	904-0305	305D Remote Control Includes 15' of Cable	155.00	В
RC-1070	904-1070	1070 Remote Control, all functions: Suitable for adding to console or for rack mounting including 15' cable	155.00	В
3000	906-3016	3000 Remote Control Panel, START for 5 Units	45.00	В
3000	906-3019	3000 Remote Control Panel, Single Record/Playback Model	65.00	В
3000	906-3020	Remote Control Panel, Single Playback (with cue tones)	85.00	В
3000	906-3021	Remote Control Panel, Single Playback (without cue tones)	70.00	В
4000	906-4015	4000 Remote Control Panel, START for 5 Units	45.00	В
4000	906-4016	4000 Remote Control Panel, Single Record/Playback Model	65.00	В

# STUDIO AND CARTRIDGE ACCESSORIES

CARTRIDGE	WINDERS				
TW-100	904-0001	Tape Cartridge Winder 115V, 50/6	60 Hz	175.00	В
TW-200	904-0002	Tape Cartridge Winder w/Timer, 1	15V, 50/60 Hz	225.00	В
TW-200A	904-0002A	Tape Cartridge Winder w/Timer 22	20V, 50/60 Hz	275.00	В
TI-50	830-0001	Calibrated Tape Timer		95.00	В
SF-101-B	829-0101	Splice Detector, Opto-Electronic		268.00	В
DEMAGNET	IZERS AND E	RASERS			
R-25015	820-0040	Tape Head Demagnetizer, 115V, 5	0/60 Hz	9.00	В
200-3C	820-0200	Bulk Tape Eraser, Hand Held 115\	/, 50/60 Hz	30.00	В
220-3C	820-0220	Bulk Tape Eraser, Hand Held 220\	/, 50/60 Hz	30.00	В
300C	820-0300	Bulk Tape Eraser, Heavy Duty, Ta	ble Top 115V, 50/60 Hz	75.00	В
330C	820-0301	Bulk Tape Eraser, Heavy Duty, Ta	ble Top 220V, 50/60 Hz	75.00	В
BULK CART	RIDGE TAPES	3			
3M	823-1800	Scotch Lubricated Tape, 1800 ft.,	7" Reel	8.00	В
3M	823-3600	Scotch Lubricated Tape, 3600 ft.,	NAB Hub	15.00	В
		FIDELIPAC C	CARTRIDGES		
LOADED CA	RTRIDGES (A	T 7.5 IPS)			
300 Series	800-0013	20 Seconds (13 feet)		2.89	В
	800-0025	40 Seconds (25 feet)		2.97	В
	800-0044	70 Seconds (44 feet)		3.08	В
	800-0063	100 Seconds (63 feet)	10% DISCOUNT ON QUANTITIES	3.23	В
"A Size"	800-0088	140 Seconds (88 feet)	OF 100 OR MORE CARTRIDGES, ONE TYPE OR MIXED	3.35	В
	800-0132	3.5 Minutes (132 feet)	ONE TYPE OR MIXED	3.65	В
	800-0207	5.5 Minutes (207 feet)		4.11	В
	800-0394	10.5 Minutes (394 feet)		4.95	В
600 Series "B Size"	801-0600	16 Minutes (600 feet)		8.76	В
1200 Series "C Size"	802-1163	31 Minutes (1163 feet)		14.50	В

MODEL	STOCK NO.	DESCRIPT		PRO	FESSIONAL NET	CODE
		STUDIO AND CART	RIDGE ACCESSORIES (Cont.)			
EMPTY CAR	RTRIDGES					
300, A Size	800-0000	Fidelipac Unloaded Cartridge		\$	2.53	В
600, B Size	801-0000	Fidelipac Unloaded Cartridge			4.12	В
1200, C Size	802-0000	Fidelipac Unloaded Cartridge			5.71	В
SPECIALLY	WOUND CAR					
300DL	800-0004	, ,	use with SPOTMASTER delay machines		7.00	В
		Specially wound delay cartrid	ges under 20 seconds (specify time desired	d)	9.00	В
		AUDIOPAK CA	RTRIDGES (A2 SERIES)			
	800-1000	Empty Audiopak, A Size			2.20	В
	800-1013	20 Seconds (13 feet)			2.89	В
	800-1025	40 Seconds (25 feet)			2.96	В
	800-1044	70 Seconds (44 feet)			3.01	В
	800-1056	90 Seconds (56 feet)	10% DISCOUNT ON QUANTITIES OF 96 OR MORE CARTRIDGES.	S	3.07	В
	800-1063	100 Seconds (63 feet)	ONE TYPE OR MIXED IN MULTI-	_	3.12	В
"A Size"	800-1088	140 Seconds (88 feet)	PLES OF 24		3.20	В
7 ( 0120	800-1094	2.5 Minutes (94 feet)			3.23	В
	800-1132 3.5 Minutes (132 feet)		3.38	В		
	800-1752	5.5 Minutes (207 feet)			3.67	В
	800-1207	8.5 Minutes (320 feet)			4.00	В
	800-1320	10.5 Minutes (394 feet)			4.25	В
TAPE TAGS	(8 per sheet)					
., 2 .,	834-0000	Black				
	834-0001	Brown	Quantity:			
	834-0002	Red	1 to 49 Sheets (per sheet)		.16	В
	834-0003	Orange	50 to 299 Sheets (per sheet)		.12	В
	834-0004	Yellow	300 to 499 Sheets (per sheet)		.11	В
	834-0005	Green	500+ Sheets (per sheet)		.10	В
	834-0006	Blue	, and the same of			
	834-0007	Purple				
MAINTENA	NCE ACCESS	ORIES				
R26038	824-0007	Tape Splicer			10.00	В
R23030	824-0376	Mylar Splicing Tape (3/8 x 10	00'')		2.00	В
3E903	832-9032	Cleaning Fluid, 16 oz.			7.00	В
3E903	832-9033	Cleaning Fluid, 32 oz.			9.00	В
	S (in cartridges					_
350STA	808-0004	, , ,	oonse & Alignment Tape (50 Hz to 15 kH:	z)	39.00	В
NAB-3	808-0003	NAB Mono Frequency Respo	onse & Test Tape		20.00	В
h spece		PHASE-LOI	K II HEAD BRACKET			
Note: Field	Installation Ki	ts. (Head bracket assembled and				
. 1010. 1 10/0	952-7500	For Model 1070PS		S	200.00	В
	952-7501	For Model 1070RPS		7	275.00	В
	302-7001	FOI WOULD TO/ORFS			2/3.00	

MODEL	STOCK NO.	DESCRIPTION	PROFESSIONAL NET	CODE
		STUDIO AND CARTRIDGE ACCESSORIES (Cont.)		
		PHASE-LOK III HEAD BRACKET		
	952-7701	For Mounting One Head with Tape Guides and Hold Down Spring (Head not included)	45.00	В
	952-7702	For Mounting Two Heads with Tape Guides and Hold Down Spring (Heads not included)	65.00	В
	952-7703	Dummy Head with Mounting Kit	30.00	В
		SPOTMASTER® CARTRIDGE STORAGE RACKS		
RM20	818-0020	Stores 20, A Size Cartridges, Rack Mounting (5¼" high)	70.00	В
RS25	816-0025	Wire Rack Section, holds 25 A Size cartridges	14.50	В
RM100	810-0100	Wall Mounting, Formica Covered, holds 100 A Size cartridges	90.00	В
DM20	812-0655	Wall or Table Mounting; walnut cabinet, holds 20 A Size cartridges	15.00	В
DM40	812-0650	Table Top Lazy Susan, holds 40 A Size cartridges	33.00	В
DM72	812-0072	Lazy Susan Module, Formica Covered for table top use, holds 72 A Size cartridges	86.00	В
DM200	812-0200	As per above, holds 200 A Size cartridges	150.00	В
LS200	814-0200	Lazy Susan Wire Unit, floor stand w/heavy duty casters, holds 200 A Size cartridges	170.00	В

MODEL	STOCK NO.	DESCRIPTION	PROFESSIONAL NET	CODE
		100 SERIES MONO AUDIO CONSOLES		
5B <b>E</b> M-100	838-0510	SPOTMASTER 5-Mixer Monophonic Console, sealed Pots, Dual	1,050.00	А
8BEM-100	838-0810	SPOTMASTER 8-Mixer Monophonic Console, sealed Pots, Dual	1,650.00	Α
OPTIONS A	ND ACCESSOR	RIES		
	838-0200	Additional Cost for 230 VAC/50 Hz Power Source	60.00	Α
	838-0230	Step Type Attenuators Installed in 5 BEM-100	265.00 Per Set	Α
	838-0231	Step Type Attenuators Installed in 8 BEM-100	425.00 Per Set	Α
	918-3510	RIAA Equalized Phono Preamplifier Module	150.00	Α
	271-6007	Muting Relay	30.00	Α
		100 SERIES STEREO AUDIO CONSOLES		
5BES-100	838-0520	SPOTMASTER 5-Mixer Stereophonic Console, sealed Pots	1,495.00	А
8BES-100	838-0820	SPOTMASTER 8-Mixer Stereophonic Console, sealed Pots	2,395.00	Α
OPTIONS A	AND ACCESSOR	RIES		
	838-0200	Additional Cost for 230 VAC/50 Hz Power Source	60.00	Α
	838-0232	Step Type Attenuators Installed in 5BES-100	\$ 425.00 Per Set	Α
	838-0233	Step Type Attenuators Installed in 8BES-100	675.00 Per Set	Α
	918-3502	Mono Matrix Card for 5BES-100 and 8BES-100	75.00	Α
	918-3504	Line Amplifier for Stereo Audition Channel 5BES-100 and 8BES-100 (2 Required)	75.00	А
	271-0002	Second Muting Relay for 8BES-100 and 5BES-100	30.00	Α
	918-3510	RIAA Equalized Phono Preamplifier Module	150.00	Α
		200 SERIES MONO AUDIO CONSOLES		
58EM-200	838-0511	SPOTMASTER 5-Mixer Deluxe Monophonic Console, Step Type Attenuators, Dual	1,595.00	Α
8BEM-200	838-0811	SPOTMASTER 8-Mixer Deluxe Monophonic Console, Step Type Attenuators, Dual	2,650.00	А
OPTIONS A	AND ACCESSOI	RIES		
	838-0200	Additional Cost for 230 VAC/50 Hz Power Source	60.00	Α
	918-3510	RIAA Equalized Phono Preamplifier Module	150.00	Α
		200 SERIES STEREO AUDIO CONSOLES		
iEES-200	838-0521	SPOTMASTER 5-Mixer Deluxe Stereophonic Console, Step Type Attenuators	2,250.00	А
:BES-200	838-0821	SPOTMASTER 8-Mixer Deluxe Stereophonic Console, Step Type Attenuators	3,495.00	Α
OPTIONS A	AND ACCESSOI	RIES		
	838-0200	Additional Cost for 230 VAC/50 Hz Power Source	60.00	Α
	918-3510	RIAA Equalized Phono Preamplifier Module	150.00	Α

MODEL	STOCK NO.	DESCRIPTION	PROFESSIONAL NET	CODE
		50 SERIES MONO AND STEREO CONSOLES		
4BEM-50	838-0450	SPOTMASTER 4-Mixer Monophonic Console	650.00	А
4BEM-50R	838-0451	SPOTMASTER Rack Mount 4-Mixer Monophonic Console	675.00	Α
4BES-50	838-0452	SPOTMASTER 4-Mixer, Stereophonic Console	1,050.00	Α
4BES-50R	838-0453	SPOTMASTER Rack Mount 4-Mixer Stereophonic Console	1,075.00	Α
	838-0201	Additional Cost for 230 VAC/50 Hz Power Source	60.00	А
		VERSA AUDIO CONSOLE		
4BEV-50	838-2000	4 Mixer Mono Console with Rack Mount Adapters	595.00	А
102 4 00	000 2000	Additional Cost for 220 VAC/50 Hz Power Source	60.00	A
		4000 SERIES SLIDE MIXER AUDIO CONSOLES		
ML-4000	838-4000	Monaural dual-channel console chassis with provision for accepting up to 12 input modules. (Select modules as required.)	1,085.00	В
SL-4100	838-4100	Stereo dual-channel console chassis with provision for accepting up to 12 input modules. (Select modules as required.)	1,375.00	В
4021	980-4021	Mono Input Mixing Module, with muting logic.	350.00	В
4023	980-4023	Mono Input Mixing Module, less muting logic.	335.00	В
4025	980-4025	Mono Remote Input Module (feeds mono Input Mixing Module).	185.00	В
4022	980-4022	Stereo Input Mixing Module, with muting logic.	450.00	В
4024	980-4024	Stereo Input Mixing Module, less muting logic.	430.00	В
4026	980-4026	Stereo Remote Input Module (feeds stereo Input Mixing Module).	195.00	В
3502	918-3502	Mono mix-down module for stereo (4100) units.	75.00	В
	828-0200	Additional Cost for 230Vac Power Option (either model).	60.00	В
		dule — When used, two modules required (one for MIX-1, one for MI. If function of remote modules in SL-4100 Stereo Console only.	X-2). Mix-down module	e is
	determine selling dules up to 12.	price of complete 4000 Series consoles, add to basic console price an	y combination of input	
		EXAMPLE		
		Monaural Audio Console, Dual Channel with slide controls aput modules, to include:		
	(2) 980-4	1000 Basic Console Chassis @ \$1,085.00 1025 Mono Remote Input Modules @ \$185.00 1021 Mono Input Mixing Modules with muting logic @ \$350.00	1,085.00 370.00 2,100.00	

(1)	838-4000 Basic Console Chassis	@ \$1,085.00	1,085.00
(2)	980-4025 Mono Remote Input Modules	@ \$185.00	370.00
(6)	980-4021 Mono Input Mixing Modules with mut	ing logic @ \$350.00	2,100.00
(4)	980-4023 Mono Input Mixing Modules less muti	ng logic @ \$335.00	1,340.00
			4.895.00

# 3000 SERIES SLIDE MIXER AUDIO CONSOLES

ML-3010	838-3010	10-mixer, slide-fader, dual-channel monaural console	2,795.00	В
SL-3110	838-3110	10-mixer, slide-fader, dual-channel stereo console	3,695.00	В
3502	918-3502	Mono matrix module for SL-3110	75.00	В
	838-0200	Additional Cost for 230Vac Power Source	60.00	В



MOD	DEL	STOCK NO.	DESCRIPTION	PROFESSIONAL NET	CODE
			AUDIO PROCESSING AND DISTRIBUTION AMPLIFIER	S	
AM-	500	837-0500	AM-500 Compressor-Limiter-Expander for AM Broadcasting or Mono Recording	795.00	А
FM-	600	837-0600	FM AGC/Limiter for Mono	1,495.00	А
FM-	601	837-0601	FM AGC/Limiter for Stereo	1,795.00	Α
		837-0605	FM-600, for Mono-European STDS	1,495.00	Α
		837-0606	FM-601, for Stereo European STDS	1,795.00	А
		919-1908	Extender Board	35.00	Α
AM-	-400	837-4001	Compressor-Limiter Amplifier, rack mounting, Mono	595.00	Α
AD?	1B	903-0010	Audio D.A.; 1 in, 5 out, rack mounting, Emitter Follower Output	425.00	Α
AD'	1B/T	903-0011	Audio D.A.; 1 in, 5 out, rack mounting, Transformer Outputs	495.00	Α
AD′	1BX	903-0012	5-Channel Extender for use with AD1B, rack mounting, Emitter Follower Output	295.00	А
AD′	1BX/T	903-0013	5-Channel Extender for use with AD1B, rack mounting, Transformer Output	415.00	А
			Additional Cost for 230Vac/50 Hz Power Source for AM-400, AM-500, AD1B	50.00	Α
BΕΛ	√I-10	837-0100	Monitor Amplifier, 10 watt, rack mounting	160.00	Α

MODEL	STOCK NO.	DESCRIPTION	PROFESSIONAL NET	CODE
		TURNTABLE PRE-AMPLIFIERS		
BETMS-100	827-0100	SPOTMASTER Monaural/Stereo Equalized Pre-amplifier (less transformer output) phase reversal feature	175.00	А
BETMS-200	827-0200	SPOTMASTER Monaural/Stereo Equalized Pre-amplifier w/transformer output, phase reversal feature	195.00	А
	827-0220	Additional cost for 220 VAC/50 Hz Power Conversion	60.00	Α
_			<u></u>	
		PROFESSIONAL TURNTABLES		
	821-0001	SPOTMASTER, Studio Pro-B, 12" direct-drive 2 speed turntable (33-1/3, 45) w/hys. syn. motor	294.00	В
	821-0007	SPOTMASTER, CueMaster, 12" direct-drive 3 speed turntable (33-1/3, 45, 78) w/hys. syn. motor	253.00	В
	821-0010	Additional cost for Power Conversion to 50 Hz	35.00	В
SP10MKII	821-7000	Direct drive turntable without tone arm	700.00	В
SH-10B3	821-7001	Base for SP10MKII	300.00	В
SL-1500 MKII	821-7002	Direct drive turntable with tone arm, Manual	350.00	В
SL-1400 MKII	821-7003	Direct drive turntable with tone arm, Semi-Automatic	370.00	В
SL-1300 MKII	821-7004	Direct drive turntable with tone arm, Automatic	400.00	В
		MICRO-TRAK TONE ARMS		
	AK (GRAY) TO	DNE ARMS  12" Micro-Trak Arm	05.00	
303 306	821-0303 821-0306		85.00	В
206S	821-0306	16" Micro-Trak Arm 12" Tone Arm, Viscous damped	89.75 75.50	B B
	SES, TONE AR		75.50	В
500AA	821-5002	Stanton Cartridge, .5 mil stylus	35.00	В
500AL	821-5002	Stanton Cartridge, .5 mil (extra heavy duty) stylus	30.00	В
681A	821-6810	Stanton Cartridge, .7 mil (extra reavy duty) stylus Stanton Cartridge, calibration standard, .7 mil stylus	72.00	В
681EE	821-6812	Stanton Cartridge, 2 x .7 mil elliptical stylus	78.00	В
		out trage, t. in omption styles	70.00	U
D5107A	821-5003	Stylus for 500A Cartridge	12.00	В
D5107A	821-5004	Stylus for 500A Cartridge Stylus for 500AA Cartridge	18.00	В
D5103AA	821-5004	Stylus for 500AA Cartridge Stylus for 500AL Cartridge		В
D6807A	821-6811		12.00	В
D6807A	821-6813	Stylus for 681A Cartridge Stylus for 681EE Cartridge	32.00	
POOODEE	021-0013		39.00	В
		(Additional Models; Other Manufacturers Available)		

### STUDIO EQUIPMENT CONTROL ROOM FURNITURE  #### CONSOLE FURNITURE, FRENCH BLUE TOP WITH PECAN CABINETS (FORMICA NO. 422 CORTENA)  ### 333-0001	MODEL	STOCK NO.	DESCRIPTION	PROFESSIONAL NET	CODE
833-0001   SPOTMASTER Single Turntable Floor Cabinet (22" x 22" x 29")   190.00   B   833-0002   SPOTMASTER Dual Section Floor Cabinet (42" x 22" x 29")   300.00   B   833-0003   SPOTMASTER Console Desk Top (80" x 24" x 12")   120.00   B   833-0101   SPOTMASTER Leg, chrome, tapered (4 req'd. for free-standing   11.00   B   console section)   SPOTMASTER Leg, chrome, tapered (4 req'd. for free-standing   11.00   B   console section)   SPOTMASTER Spacer block to mount desk top to floor cabinet,   5.00   B   includes hardware   STUDIO CLOCKS (Battery Powered — C Cell)   SPOTMASTER Spacer block to mount desk top to floor cabinet,   5.00   B   STUDIO CLOCKS (Battery Powered — C Cell)   SPOTMASTER Quartzmatic, white face   65.00   B   SPOTMASTER Quartzmatic, white face   65.00   B   SPOTMASTER Quartzmatic, tan face			STUDIO EQUIPMENT CONTROL ROOM FURNITUR	ΙE	
833-0001   SPOTMASTER Single Turntable Floor Cabinet (22" x 22" x 29")   190.00   B   833-0002   SPOTMASTER Dual Section Floor Cabinet (42" x 22" x 29")   300.00   B   833-0003   SPOTMASTER Console Desk Top (80" x 24" x 12")   120.00   B   833-0101   SPOTMASTER Leg, chrome, tapered (4 req'd. for free-standing   11.00   B   console section)   SPOTMASTER Leg, chrome, tapered (4 req'd. for free-standing   11.00   B   console section)   SPOTMASTER Spacer block to mount desk top to floor cabinet,   5.00   B   includes hardware   STUDIO CLOCKS (Battery Powered — C Cell)   SPOTMASTER Spacer block to mount desk top to floor cabinet,   5.00   B   STUDIO CLOCKS (Battery Powered — C Cell)   SPOTMASTER Quartzmatic, white face   65.00   B   SPOTMASTER Quartzmatic, white face   65.00   B   SPOTMASTER Quartzmatic, tan face	CONSOLE	FURNITURE	FRENCH BLUE TOP WITH PECAN CABINETS (FORMICA NO. 422	CORTENA)	
833-0002   SPOTMASTER Dual Section Floor Cabinet (42" x 22" x 29")   300.00   B   833-0003   SPOTMASTER Console Desk Top (80" x 24" x 1%")   120.00   B   833-0101   SPOTMASTER Leg, chrome, tapered (4 req'd, for free standing   11.00   B   SpOTMASTER Eleg, chrome, tapered (4 req'd, for free standing   11.00   B   SpOTMASTER Spacer block to mount desk top to floor cabinet,   5.00   B   Includes hardware   SpOTMASTER Spacer block to mount desk top to floor cabinet,   5.00   B   Includes hardware   STUDIO CLOCKS (Battery Powered — C Cell)   SpOTMASTER Quartzmatic, white face   65.00   B   SPOTMASTER Quartzmatic, white face   66.00   B   SPOTMASTER Quartzmatic, white face   65.00   B   SPOTMASTER Quartzmatic, white f		•			В
833-0003   SPOTMASTER Console Desk Top (80" x 24" x 1%")   120.00   B   833-0101   SPOTMASTER Leg, chrome, tapered (4 req'd, for free-standing   11.00   B   833-0103   SPOTMASTER Spacer block to mount desk top to floor cabinet,   5.00   B   11.00   S   S   11.00   S   S   11.00   S   S   11.00   S   S   S   S   S   S   S   S   S			•		В
833-0101   SPOTMASTER Leg, chrome, tapered (4 req'd. for free-standing   11.00   B   233-0103   SPOTMASTER Spacer block to mount desk top to floor cabinet,   5.00   B   includes hardware   SPOTMASTER Spacer block to mount desk top to floor cabinet,   5.00   B   includes hardware   SPOTMASTER Spacer block to mount desk top to floor cabinet,   5.00   B   SPOTMASTER Cuartzmatic, white face   65.00   B   SPOTMASTER Quartzmatic, white face   65.00   B   SPOTMASTER Quartzmatic, white face   65.00   B   SPOTMASTER Quartzmatic, tan face   65.			, , ,		
Note: Add \$15.00 for turntable cut-out. Specify exact location of cut-out and type of turntable to be mounted.    STUDIO CLOCKS (Battery Powered — C Cell)			SPOTMASTER Leg, chrome, tapered (4 req'd. for free-standing		В
STUDIO CLOCKS (Battery Powered — C Cell)		833-0103	·	5.00	В
BECL-100   835-0100   SPOTMASTER Quartzmatic, white face   65.00   B	Note: Add	\$15.00 for turi	ntable cut-out. Specify exact location of cut-out and type of turntable	to be mounted.	
BECL-100   835-0100   SPOTMASTER Quartzmatic, white face   65.00   B			STUDIO CLOCKS (Battery Powered C Cell)		
BECL-200   835-0100A   SPOTMASTER Quartzmatic, tan face   65.00   B	BECL-100	835-0100	·	65.00	В
835-0001				65.00	В
835-0001			,		
S35-0002   ON-AIR Light, Horizontal format   48.00   B			ON-AIR STUDIO LIGHTS		
S35-0003   AUDITION Light, Vertical format   48.00   B		835-0001	ON-AIR Light, Vertical format	47.00	В
### CUE CLOCK  ### Special Lettering, Specify Horizontal or Vertical  #### Special Lettering, Specify Horizontal or Vertical  ###################################		835-0002	ON-AIR Light, Horizontal format	48.00	В
Special Lettering, Specify Horizontal or Vertical   60.00   B		835-0003	AUDITION Light, Vertical format	48.00	В
### CUE CLOCK    829-1000   SPOTMASTER Digital Timing Clock, Remote Control, 4 selectable inputs, visual cue indicator plus digital display. 99 minute, 59 second capacity count down or count to.    BROADCAST AND RECORDING MICROPHONES — Electro-Voice		835-0004	AUDITION Light, Horizontal format	48.00	
SPOTMASTER Digital Timing Clock. Remote Control, 4 selectable inputs, visual cue indicator plus digital display. 99 minute, 59 second capacity count down or count to.			Special Lettering, Specify Horizontal or Vertical	60.00	В
Inputs, visual cue indicator plus digital display. 99 minute, 59 second capacity count down or count to.    BROADCAST AND RECORDING MICROPHONES - Electro-Voice			CUE CLOCK		
635A         825-0635         Microphone, omnidirectional dynamic         64.00         B           D054         825-0054         Microphone, omnidirectional slim-trim         84.00         B           664         825-0664         Microphone, Cardioid, dynamic         81.00         B           649B         825-0649         Microphone, Lavalier         91.00         B           RE10         825-0010         Super Cardioid (90 Hz to 13 kHz)         116.00         B           RE15         825-0015         Super Cardioid, highest quality (80 Hz to 15 kHz)         182.00         B           RE85         825-0085         Shock Mounted Lavalier         98.00         B           630         825-0630         Low cost omnidirectional, w/switch         65.00         B           SM7         825-0007         Microphone, boom, selectable response         308.00         B           SM61         825-0061         Microphone, hand-held         89.00         B           MICROPHONE ACCESSORIES           400         825-0062         Mike Desk Stand for 664 and D054         14.00         C           MS-4         825-0063         Mike Floor Stand, 25" to 65"         32.00         C           BS-36         825-0064         Mike		829-1000	inputs, visual cue indicator plus digital display. 99 minute, 59 seco		В
D054         825-0054         Microphone, omnidirectional slim-trim         84.00         B           664         825-0664         Microphone, Cardioid, dynamic         81.00         B           649B         825-0649         Microphone, Lavalier         91.00         B           RE10         825-0010         Super Cardioid (90 Hz to 13 kHz)         116.00         B           RE15         825-0015         Super Cardioid, highest quality (80 Hz to 15 kHz)         182.00         B           RE85         825-0085         Shock Mounted Lavalier         98.00         B           630         825-0630         Low cost omnidirectional, w/switch         65.00         B           SM7         825-0007         Microphone, boom, selectable response         308.00         B           SM61         825-0061         Microphone, hand-held         89.00         B           MICROPHONE ACCESSORIES           400         825-0062         Mike Desk Stand for 664 and D054         14.00         C           MS-4         825-0063         Mike Floor Stand, 25" to 65"         32.00         C           BS-36         825-0064         Mike Boom Stand, 62" Boom         139.00         C           LM-1-41A         825-0001         Luxo Arm	_		BROADCAST AND RECORDING MICROPHONES -	Electro-Voice	
D054         825-0054         Microphone, omnidirectional slim-trim         84.00         B           664         825-0664         Microphone, Cardioid, dynamic         81.00         B           649B         825-0649         Microphone, Lavalier         91.00         B           RE10         825-0010         Super Cardioid (90 Hz to 13 kHz)         116.00         B           RE15         825-0015         Super Cardioid, highest quality (80 Hz to 15 kHz)         182.00         B           RE85         825-0085         Shock Mounted Lavalier         98.00         B           630         825-0630         Low cost omnidirectional, w/switch         65.00         B           SM7         825-0007         Microphone, boom, selectable response         308.00         B           SM61         825-0061         Microphone, hand-held         89.00         B           MICROPHONE ACCESSORIES           400         825-0062         Mike Desk Stand for 664 and D054         14.00         C           MS-4         825-0063         Mike Floor Stand, 25" to 65"         32.00         C           BS-36         825-0064         Mike Boom Stand, 62" Boom         139.00         C           LM-1-41A         825-0001         Luxo Arm	635A	825,0635			R
664         825-0664         Microphone, Cardioid, dynamic         81.00         B           649B         825-0649         Microphone, Lavalier         91.00         B           RE10         825-0010         Super Cardioid (90 Hz to 13 kHz)         116.00         B           RE15         825-0015         Super Cardioid, highest quality (80 Hz to 15 kHz)         182.00         B           RE85         825-0085         Shock Mounted Lavalier         98.00         B           630         825-0630         Low cost omnidirectional, w/switch         65.00         B           SM7         825-0007         Microphone, boom, selectable response         308.00         B           SM61         825-0061         Microphone, hand-held         89.00         B           MICROPHONE ACCESSORIES           400         825-0062         Mike Desk Stand for 664 and D054         14.00         C           MS-4         825-0063         Mike Floor Stand, 25" to 65"         32.00         C           BS-36         825-0064         Mike Boom Stand, 62" Boom         139.00         C           LM-1-41A         825-0001         Luxo Arm with Portable "C" Type Mounting Clamp         35.00         C			,		_
649B         825-0649         Microphone, Lavalier         91.00         B           RE10         825-0010         Super Cardioid (90 Hz to 13 kHz)         116.00         B           RE15         825-0015         Super Cardioid, highest quality (80 Hz to 15 kHz)         182.00         B           RE85         825-0085         Shock Mounted Lavalier         98.00         B           630         825-0630         Low cost omnidirectional, w/switch         65.00         B           SM7         825-0007         Microphone, boom, selectable response         308.00         B           SM61         825-0061         Microphone, hand-held         89.00         B           MICROPHONE ACCESSORIES			·		В
RE10       825-0010       Super Cardioid (90 Hz to 13 kHz)       116.00       B         RE15       825-0015       Super Cardioid, highest quality (80 Hz to 15 kHz)       182.00       B         RE85       825-0085       Shock Mounted Lavalier       98.00       B         630       825-0630       Low cost omnidirectional, w/switch       65.00       B         SM7       825-0007       Microphone, boom, selectable response       308.00       B         SM61       825-0061       Microphone, hand-held       89.00       B         MICROPHONE ACCESSORIES         400       825-0062       Mike Desk Stand for 664 and D054       14.00       C         MS-4       825-0063       Mike Floor Stand, 25" to 65"       32.00       C         BS-36       825-0064       Mike Boom Stand, 62" Boom       139.00       C         LM-1-41A       825-0001       Luxo Arm with Portable "C" Type Mounting Clamp       35.00       C			·		В
RE15         825-0015         Super Cardioid, highest quality (80 Hz to 15 kHz)         182.00         B           RE85         825-0085         Shock Mounted Lavalier         98.00         B           630         825-0630         Low cost omnidirectional, w/switch         65.00         B           SM7         825-0007         Microphone, boom, selectable response         308.00         B           SM61         825-0061         Microphone, hand-held         89.00         B           MICROPHONE ACCESSORIES           400         825-0062         Mike Desk Stand for 664 and D054         14.00         C           MS-4         825-0063         Mike Floor Stand, 25" to 65"         32.00         C           BS-36         825-0064         Mike Boom Stand, 62" Boom         139.00         C           LM-1-41A         825-0001         Luxo Arm with Portable "C" Type Mounting Clamp         35.00         C	RE10	825-0010		116.00	В
630         825-0630         Low cost omnidirectional, w/switch         65.00         B           SM7         825-0007         Microphone, boom, selectable response         308.00         B           SM61         825-0061         Microphone, hand-held         89.00         B           MICROPHONE ACCESSORIES           400         825-0062         Mike Desk Stand for 664 and D054         14.00         C           MS-4         825-0063         Mike Floor Stand, 25" to 65"         32.00         C           BS-36         825-0064         Mike Boom Stand, 62" Boom         139.00         C           LM-1-41A         825-0001         Luxo Arm with Portable "C" Type Mounting Clamp         35.00         C	RE15		Super Cardioid, highest quality (80 Hz to 15 kHz)	182.00	В
SM7         825-0007         Microphone, boom, selectable response         308.00         B           SM61         825-0061         Microphone, hand-held         89.00         B           MICROPHONE ACCESSORIES           400         825-0062         Mike Desk Stand for 664 and D054         14.00         C           MS-4         825-0063         Mike Floor Stand, 25" to 65"         32.00         C           BS-36         825-0064         Mike Boom Stand, 62" Boom         139.00         C           LM-1-41A         825-0001         Luxo Arm with Portable "C" Type Mounting Clamp         35.00         C	RE85	825-0085	Shock Mounted Lavalier	98.00	В
SM61         825-0061         Microphone, hand-held         89.00         B           MICROPHONE ACCESSORIES           400         825-0062         Mike Desk Stand for 664 and D054         14.00         C           MS-4         825-0063         Mike Floor Stand, 25" to 65"         32.00         C           BS-36         825-0064         Mike Boom Stand, 62" Boom         139.00         C           LM-1-41A         825-0001         Luxo Arm with Portable "C" Type Mounting Clamp         35.00         C	630	825-0630	Low cost omnidirectional, w/switch	65.00	В
MICROPHONE ACCESSORIES           400         825-0062         Mike Desk Stand for 664 and D054         14.00         C           MS-4         825-0063         Mike Floor Stand, 25" to 65"         32.00         C           BS-36         825-0064         Mike Boom Stand, 62" Boom         139.00         C           LM-1-41A         825-0001         Luxo Arm with Portable "C" Type Mounting Clamp         35.00         C	SM7	825-0007	Microphone, boom, selectable response	308.00	В
400       825-0062       Mike Desk Stand for 664 and D054       14.00       C         MS-4       825-0063       Mike Floor Stand, 25" to 65"       32.00       C         BS-36       825-0064       Mike Boom Stand, 62" Boom       139.00       C         LM-1-41A       825-0001       Luxo Arm with Portable "C" Type Mounting Clamp       35.00       C	SM61	825-0061	Microphone, hand-held	89.00	В
400       825-0062       Mike Desk Stand for 664 and D054       14.00       C         MS-4       825-0063       Mike Floor Stand, 25" to 65"       32.00       C         BS-36       825-0064       Mike Boom Stand, 62" Boom       139.00       C         LM-1-41A       825-0001       Luxo Arm with Portable "C" Type Mounting Clamp       35.00       C	4 192		MICROPHONE ACCESSORIES		
MS-4       825-0063       Mike Floor Stand, 25" to 65"       32.00       C         BS-36       825-0064       Mike Boom Stand, 62" Boom       139.00       C         LM-1-41A       825-0001       Luxo Arm with Portable "C" Type Mounting Clamp       35.00       C	400	92E 0062		14.00	C
BS-36         825-0064         Mike Boom Stand, 62" Boom         139.00         C           LM-1-41A         825-0001         Luxo Arm with Portable "C" Type Mounting Clamp         35.00         C					
LM-1-41A 825-0001 Luxo Arm with Portable "C" Type Mounting Clamp 35.00 C			·		
	LM-1-41C	825-0002	Luxo Arm with Table-Top, Permanent Screw Down Mount	35.00	С

(Continued next page)

MODEL	STOCK NO.	DESCRIPTION	PROFESSIONAL NET	CODE
		MICROPHONE ACCESSORIES (Cont.)		
LM-3-40A	825-0065	Mike Arm, Three Extensions to 60" with "C" Clamp	40.00	С
LM-3-60C	825-0066	Mike Arm, Three Extensions to 60", Screw Down	45.00	С
S33B	825-0067	Mike Desk Stand, Black	14.00	С
S37A	825-0068	Mike Desk Stand, Grey	13.00	С
S38B	825-0069	Mike Round Stand, Black	8.00	C
S39A	825-0070	Mike Vibration-Isolation Stand	38.00	С
A15A	825-0071	Microphone Attenuator	20.00	С
A15PR	825-0072	Mike Phase Reverser	20.00	С
A15HP	825-0073	Mike High Pass Filter	20.00	С
A15RS	825-0074	Response Shaper	20.00	С
A15LA	825-0075	Line Input Adapter	20.00	С
A15BT	825-0076	Bridging Transformer	20.00	С
A15TG	825-0077	Tone Generator	26.00	С
A15PA	825-0078	Presence Adapter	20.00	С
M67	825-0079	Microphone Mixer, 4 Input	388.00	С
M68	825-0080	Microphoner Mixer, XLR-3-14 Conn.	211.00	С
M68P	825-0081	Microphone Mixer, Phone Jack Input	164.00	С
M68FC	825-0082	Microphone Mixer, XLR-3-13 Conn.	227.00	С
M68RM-2E	825-0083	Microphone Mixer, Adj. Reverberation	288.00	С
A95A	825-0084	Line Matching Transformer, XL-3-12	28.00	С
A95F	825-0086	Line Matching Transformer, XL-3-13	32.00	С
A95P	825-0087	Line Matching Transformer, High Imp. Out	31.00	С
A95FP	825-0088	Line Matching Transformer, High Imp. Out	35.00	С
		BAFFLES AND SPEAKERS		
SB-5000A	829-2001	Loudspeaker, 75 watt, with cabinet	160.00	С
SB-6000A	829-2002	Loudspeaker, 100 watt, with cabinet	300.00	С
SB-7000A	829-2003	Loudspeaker, 150 watt, with cabinet	400.00	С
Sentry V	829-2004	Loudspeaker, 30 watts, 4 - 6 ohms	300.00	С
EVS-13B	829-2005	Loudspeaker, 70 watts, 8 ohms, 8"	88.00	С
MC8A	829-2006	Speaker, 8", 24 watts, 8 ohm	35.00	С
MC12A	829-2007	Speaker, 12", 40 watts, 8 ohm	46.00	C
WB212C	829-2008	Baffle only, for Speaker 4-5/8" D.	17.00	С
WB212CS	829-2009	Baffle with Speaker, 12"	39.00	С
WB212CSV	829-2010	Baffle with Speaker & L Pad, 12"	42.00	С
WB212CST	829-2011	Baffle with 12" Speaker, 70.7 volt Tfr.	47.00	С
WB212CSV		Baffle with 12" Speaker, 70.7 volt Transformer and L-Pad	50.00	С
WB-408CS	829-2013	Baffle with 8" Speaker	25.00	С
WB-408CST		Baffle with 8" Speaker and 70.7 volt Transformer	34.00	С
HD-424	829-2015	Headset, Deluxe, 2000 ohm	85.00	С
HD-414	829-2016	Headset, 2000 ohm	53.00	С
HD-44	829-2017	Headset, 600 ohm	32.00	C
5740	829-2018	Headset, Dynaphase Forty, 8 ohm	45.00	С
-		POWER AMPLIFIERS		
D-60	827-0060		200.00	C
		Stereo Power Amplifier, 30 watts, 8 ohm/ch	299.00	C C
D-150A	827-0150	Stereo Power Amplifier, 75 watts, 8 ohm/ch	499.00	C

MODEL	STOCK NO.	DESCRIPTION	PROFESSIONAL NET	CODE
		DIGITAL TIMERS		
ES142/144	829-0142	Digital Clock/Thermometer	241.00	С
ES302			254.00	С
ES510	829-0510	Timer, Sixty Minute, Four Digit	134.00	С
		REEL-TO-REEL TAPE RECORDERS (SCULLY 250 SERIES)		
250-1	822-2501	Recorder/Reproducer, 1/4", Half Track Mono, 2 speed (7.5 · 15) or (3.75 · 7.5)	1,895.00	В
250-2	822-2502	Recorder/Reproducer, 1/4", Two track, Stereo, 2 speed (7.5 - 15) or (3.75 - 7.5)	1,995.00	В
255-1	822-2551	Recorder/Reproducer, 1/4", Half Track, Mono, Single Speed 7.5 Standard, 3.75 Optional	1,200.00	В
255-2	822-2552	Recorder/Reproducer, 1/4", Two Track, Stereo, Single Speed 7.5 Standard, 3.75 Optional	1,200.00	В
ACCESSOF	RIES/OPTIONS	FOR 250/255 SERIES		
202993-01	822-2553	Microphone Preamp (Plug-In) (Recorder Only)	75.00	В
202994-01	822-2554	Bridging Input Transformer (Plug-In) (Recorder Only)	30.00	В
202986-01	822-2555	25 Hz Tone Sensor (Reproducer Only)	125.00	В
202988-01	822-2556	Balanced Output Transformers (Rec/Rep)	25.00	В
	822-2557	Remote Control (Recorder or Reproducer)	On Request	В
203002-01	822-2558	Portable Case (Recorder Only)	225.00	В
	822-2559	50 or 60 Hz - 117V or 220V (Specify)	No Charge	В
		SCULLY 280 SERIES		
280B-1	822-2800	Recorder/Reproducer, Mono, Half Track, 2 speed, 3.75 - 7.5 or 7.5 - 15 IPS, AC Motor	2,995.00	В
280B-1	822-2801	Same, except with DC Servo Capstan Motor	3,395.00	В
280B-2	822-2802	Recorder/Reproducer, Stereo, 2 Channel, 2 Track, 2 speed — 3.75 · 7.5 or 7.5 · 15 IPS, AC Motor	3,795.00	В
280B-2	822-2803	Same, except with DC Servo Capstan Motor	4,195.00	В
ACCESSOF	RIES/OPTIONS	FOR 280 SERIES		
200600-03	822-2804	Console Mount for 280B Series	350.00	В
200925-01	822-2805	Standard Remote Control in Box for 280B	190.00	В
200600.03	822-2806	Standard Remote Control, Rack Mount for 280B	165.00	В
	822-2807	220V/240V, 50 Hz (Specify)	No Charge	В
Note: Spec	cify Sp <mark>ee</mark> ds, Equ	ualization, AC or Servo Drive, Line Frequency		
		SCULLY 400/4400 SERIES		
414L	822-4140	Recorder/Reproducer, Single Logger, 1 Channel, Auto, 4 Pass, Single Speed	2,199.00	В
422L	822-4220	Recorder/Reproducer, Single Logger, 2 Channel, Auto, 2 Pass, Single Speed	2,299.00	В
441L	822-4410	Recorder/Reproducer, Single Logger, 4 Channel, One Pass Single Speed	2,399.00	В
414L-2	822-4142	Same as 414L, except Dual Logger	6,198.00	В
422L-2	822-4222	Same as 422L, except Dual Logger	6,398.00	В
441L-2	822-4412	Same as 441L, except Dual Logger	6,598.00	В
4400L	822-4400	Time Code Generator/Reader, Rack Mount, 117V - 60Hz, w/Line Lock	1,525.00	В
4400BX	822-4401	Time Code Generator/Reader, Rack Mount, 117V-60 Hz, w/Crystal Oscillator, Battery & Charger	1,745.00	В

MODEL	STOCK NO.	DESCRIPTION	PROFESSIONAL NET	CODE
		REEL-TO-REEL TAPE RECORDERS—SCULLY (Cont.)		
ACCESSOR	IES/OPTIONS	FOR 400/4400 SERIES		
ALC	822-4403 Automatic Level Control, per channel		28.00	В
VOX	822-4404	Voice Operated Relay, 4 Channels	110.00	В
201404-01	822-4405	Erase Feature for 441L, per transport	110.00	В
201399-01	822-4406	Auto Transfer Circuits for Coupling Loggers	71.00	В
020202101	822-4407	220/240V, Unregulated Transformer, per transport	88.00	В
201353-02	822-4408	Portable Case for Single System Plus Time, Black	325.00	В
201231	822-4409	Timer Clock for Preset Start/Record (Specify 50 Hz or 60 Hz, Single or Dual)	49.00	В
201455-05	822-4410	Deluxe Cabinet with Lockable Plexiglass Front Door, Dual Systems	673.00	В
	822-4411	For 15/16 IPS Transport Speed Modification	29.00	В
Note: Spec	rify: Speed, Lin	e Frequency.		
	REI	EL-TO-REEL TAPE RECORDERS — PANASONIC / TECHN	ICS	
RS-1500US	822-1500	Recorder/Reproducer, 4 Track, 2 Channel, 3 Speed	1,500.00	В
TP-9690P	822-1501	Remote Control	75.00	В
RP-9100P	822-1502	Carrying Case	240.00	В
RP-9110P	822-1503	2-1503 Dust Cover		В
RP-9130P	822-1504	Rack Mounting Joint	30.00	В
RP-10RP	822-1505	Empty Reel, Black	16.00	В
1301B	822-1301	SPOTMASTER/Revox, 10½" reel-to-reel Tape Recorder, Mono 3.75 - 7.5 ips, full track	\$1,145.00	В
1301B/HS	822-1301A	SPOTMASTER/Revox, same as 1301B except high speed	1,291.00	В
1302B	822-1302			В
1302B/HS	822-1302A	SPOTMASTER/Revox, same as 1302B except high speed	1,291.00	В
1304B	822-1304	SPOTMASTER/Revox, 10½" reel-to-reel Tape Recorder, Stereo/ Mono 3.75 · 7.5 ips, 4 track	1,145.00	В
1304B/HS	822-1304A	SPOTMASTER/Revox, same as 1304B except high speed	1,291.00	В
1101C	822-1101	Revox Tape Deck, same as 130B except desk mount with cabinet	1,145.00	В
1102C	822-1102	Revox Tape Deck, in walnut cabinet (2 track)	999.00	В
1104C	822-1104	Revox Tape Deck in walnut cabinet (4 track)	999.00	В
1122C	Revox Tape Deck in walnut cabinet w/8 watt dual power amplif (2 track)		1,275.00	В
1124C	822-1124	Same as 1122C except 4 track	1,275.00	В
1222S	822-1222	Revox Tape Deck in suitcase, with amplifiers and speakers, 2 track	1,355.00	В
12248	822-1224	Same as 1222S except 4 track	1,355.00	В
FACTORY	INSTALLED O	PTIONS		
HS77		High Speed Option, 7.5 - 15 ips, add HS77 to Model No. and AD	D 146.00	В
Full Track		Full Track Head Option; only available with high speed ADD	146.00	В
Sel-Sync		Allows separate synchronized recording of 2 master channels in addition to existing externally wired sound-on-sound, echo, etc AD	125.00 D	В
Variable Pito	ch	External Potentiometer Control of servo motor ( $-10$ to $+15\%$ variation of selected speed) ADD	75.00	В
Dolby B		Available only with standard speed units (3.75 - 7.5 ips) ADD	150.00	В

MODEL	STOCK NO.	DESCRIPTION	PROFESSIONAL NET	CODE
	SPOTMASTER/REVOX REEL-TO-REEL TAPE RECORDERS-MAR		K IIIB (Cont.)	
OPTIONA	L ACCESSORIE	S		
_	822-0001	NAB Locking Reel Adaptors (Pair)	20.00	В
	822-0005	5.50	В	
1605	822-0005 10½" Empty Reels, ½" Centers  822-1605 Mechnical Remote Control w/Self-Locking play-record button, 15 ft. cable		45.00	В
1610	822-1610	As per 1605, w/30 ft. cable	55.00	В
_	822-0006	Plug-in Power Amplifiers, (2 furnished), each 8 watt RMS	148.00	В
_	822-0002	Service Manual	17.00	В
_	822-0007	Tinted Dust Cover	18.00	В
_	822-0008	Waterproof Cover	10.50	В
		PROOF OF PERFORMANCE EQUIPMENT		
AT-51	829-0051	Audio test system, consists of AG-51 Audio Generator and AA57 Audio Analyzer	2,295.00	С
210	829-0210	Audio Oscillator	395.00	С
410	829-0410	Audio Distortion Meter	465.00	С
1760AM	829-1760	Audio Step Generator, AM	1,015.00	С
1760FM	829-1761	Audio Step Generator, FM	1,300.00	С
575A	829-0575	·		С
575B	829-0576	Decoder for 575A EBS Encoder	140.00	С
575C	829-0577	575A Encoder and 575B Decoder in Single 1%" Rack Unit	395.00	С
575D	829-0578	Dual Redundant EBS Encoder	650.00	С
		PATCH PANELS, TERMINAL BLOCKS, WIRE AND CAR	BLE	
PJ-343	829-4000	Single row jack strip, 24 jacks or 12 pairs (no jack mat required)	\$ 68.00	С
PJ-341	829-4001	Double row jack strip only, 48 jacks or 24 pairs, less mat	105.00	С
PJ-11	829-4005	Double patch cord, 1 foot	28.00	С
PJ-12	829-4006	Double patch cord, 2 feet	29.00	С
PJ-13	829-4007	Double patch cord, 3 feet	30.00	С
PJ-14	829-4008	Double patch cord, 4 feet	31.00	С
PJ-15	829-4009	Double patch cord, 5 feet	27.00	С
PJ-16	829-4010	Double patch cord, 6 feet	32.00	С
PJ-1	829-4100	Double plug, black	10.00	C
PJ-318	829-4101	Jack, 2 conductor	2.00	С
PJ-102	829-4102	Terminal block, 2 rows, 40 terminals	14.00	С
PJ-104	829-4103	Terminal block, 4 rows, 80 terminals	18.00	С
PJ-106	829-4104	Terminal block, 6 rows, 120 terminals	23.00	С
PJ-108	829-4105	Terminal block, 8 rows, 160 terminals	28.00	C
PJ-608	829-4105	Terminal block, 8 rows, 100 terminals  Terminal block, solderless, wrapped, 80 terminals	9.00	С
PJ-612	829-4107	Terminal block, solderless, wrapped, 30 terminals	12.00	С
		Terminal block, wrapped to solder, 80 terminals	17.00	С
PJ-648	829-4108		22.50	С
PJ-652	829-4109	Terminal block, wrapped to solder, 120 terminals		С
8412	829-4200	Microphone cable, 2 conductor, stranded, 20 AWG braided shield, cotton wrap, heavy rubber jacket, 500 ft. roll	112.00	C

(Continued next page)

MODEL	STOCK NO.	DESCRIPTION	PROFESSIONAL NET	CODE			
PATCH PANELS, TERMINAL BLOCKS, WIRE AND CABLE (Cont.)							
8428	829-4201	Microphone cable, 2 conductor, stranded, 18 AWG braided shield, heavy duty neoprene jacketed, 500 ft. roll	148.00	С			
8437	829-4202	Audio wire, 2 conductor, solid, 22 AWG w/drain wire and braided shield, black vinyl jacket, 500 ft. roll	46.00	С			
8450	829-4203	Audio wire, 2 conductor, solid, 22 AWG w/drain wire, foil shield, vinyl jacket, 500 ft. roll	27.00	С			
8451	829-4204	Audio wire, 2 conductor, miniature, 22 AWG, stranded, w/drain wir foil shield, vinyl jacket, 500 ft. roll	e, 32.00	С			
XLRP	-	Audio cable connector, plug	5.00	С			
XLRJ	_	Audio cable connector, jack	5.00	С			
XLRJ-CM	_	Audio cable connector, chassis mount, jack	8.00	С			

# **HOW TO ORDER (Domestic U.S.A.)**

#### ORDERING PROCEDURE:

All sales are made in accordance with Broadcast Electronics, Inc. Terms and Conditions of Sale. No order shall be binding upon Broadcast Electronics, Inc. until accepted by the company in writing at its home office in Quincy, Illinois. Please order by model, stock number and description as they appear in the price schedule. Orders placed by telephone should be confirmed in writing and must be clearly marked "confirming" or we cannot assume liability for duplicate shipments.

#### PRICES:

Broadcast Electronics, Inc. endeavors to keep published price lists current; however, prices listed herein are subject to change without prior notice.

#### F.O.B.:

Prices are FOB Quincy, Illinois, or point of shipment. No applicable federal, state or local taxes are included. All transportation costs are the obligation of the buyer, unless otherwise stated.

#### **PAYMENT TERMS:**

Several methods of payment are available.

- (1) CASH Full payment with the order.
- (2) COD This method is recommended for small rush orders and emergency shipments.
- (3) OPEN ACCOUNT Orders are accepted from customers with whom we have an established credit line or whose D&B rating is acceptable to Broadcast Electronics, Inc. Open account billing requires payment in full within 30 days of shipment.
- (4) FINANCE PLAN On major purchases, time financing of the balance after a 25% down payment may be available. Lease plans may be available. Contact Broadcast Electronics, Inc. Sales Department for details.

#### WARRANTY ADJUSTMENT:

Broadcast Electronics, Inc. warranty is included in the Terms and Conditions of Sale. In the event of a warranty claim, replacement or repair parts will be supplied FOB factory. At the discretion of Broadcast Electronics, Inc., the customer may be required to return the defective part or equipment to Broadcast Electronics, Inc. FOB Quincy, Illinois or FOB a designated repair depot. Warranty replacements of defective merchandise will be billed to your account. This billing will be cleared by a credit issued upon return of the defective item.

## RETURN, REPAIR OR EXCHANGES:

Do not return any merchandise without our written approval and Return Authorization. We will provide special shipping instructions and a code number that will assure proper handling and prompt issuance of credit. Please furnish complete details as to circumstances and reasons when requesting return of merchandise. Custom built equipment or merchandise specially ordered for you is not returnable. Where return of unused merchandise is at the request of, or for the convenience of the customer, a restocking fee of 15% will be charged. No unused merchandise will be accepted for return later than 30 days after shipment. All returned merchandise must be sent freight prepaid and properly insured by the customer. When writing to Broadcast Electronics, Inc. about your order, it will be helpful if you specify the Broadcast Electronics, Inc. factory order number or invoice number.

## SHIPPING METHOD:

Unless specifically stated by the buyer, we will exercise our judgment as to method of shipment. A full range of shipping services is available. All goods are either insured or declared for full value and the cost thereof is included as part of shipping charges. Purchaser assumes all responsibility for and risk of loss of, or damage to equipment upon shipment from Broadcast Electronics, Inc. shipping point(s). Should you receive merchandise damaged in shipment, it is your responsibility to file a damage claim immediately with the delivering carrier.

### AFTER SALE SERVICE:

Broadcast Electronics, Inc. has supported its products with factory technical service since 1959. In addition to a technically qualified Customer Service Department at its factory, a coast to coast network of "Spotmaster Parts & Repair Depots" are available to assist you. Technical assistance is available by letter or telephone or telegram. For equipment requiring repair overhaul, arrangements must be made with the Customer Service Department for Return Authorization prior to shipping.

## PRODUCT CHANGES:

Broadcast Electronics, Inc. reserves the right without advance notice to make engineering and production changes including substitution of vendor sources for components which may modify the design or specifications of its products, provided said modifications will not materially affect the performance of the product.

#### THER:

n no event is Broadcast Electronics, Inc. liable for consequential damage resulting from late or non delivery, or malfunction or failure of its products.

## ADDITIONAL INFORMATION

'vidditional information and product literature are available from your SPOTMASTER Distributor or Broadcast Electronics, Inc.