43 GREAT CB ARTICLES, PROJECTS & FEATURES



the citizens band journal



December 1963

LARGEST NUMBER OF CB FEATURES
EVER IN ONE MAGAZINE!



Executive REMOTE CONSOLE

for International Model 50 and Model 100 Citizens Band transceivers



A brand new compact control unit that permits the installation of transceivers in the automobile trunk or other out-of-the way space. Unit mounts under auto dashboard and gives you complete remote control of transceiver.



- MOBILE OR BASE STATION OPERATION
- **■** EASY INSTALLATION
- TURNS TRANSCEIVER ON AND OFF
- CHANNEL SWITCH
- ILLUMINATED DIAL
- DIMENSIONS: 21/2" H x 7" W x 5" D
- RUGGED CONSTRUCTION

SPECIFICATIONS:

The International Executive Remote Console is designed as a companion accessory for remote operation of the Model 50 and Model 100 transceivers. The console contains the receiver/converter stages (uses the printed circuit board from your present Executive) plus a new transmitter oscillator. The attractive console blends with and compliments your auto instrument panel. Console panel includes illuminated dial, 0n-Off switch, volume control, squelch, transmit and receive indicator lights, push-to-talk microphone socket.

TWO MODELS AVAILABLE

Model RM0-9 . . . a deluxe unit with 9 transmit and 9 receive channels. Complete with channel switch, but less crystals \$57.50

SEE THE EXECUTIVE REMOTE CONSOLE AT YOUR INTERNATIONAL DEALER . . . TODAY!



NOW...THE MOST POWERFUL ANTENNA EVER FOR CITIZENS BAND...



- Delivers Tremendous 12.7db Forward Gain
 - SWR at Resonance 1.05:1
 - Rotates with Heavy Duty TV Rotator

Now... base station-to-mobile or point-to-point, you can multiply your power 10 times—give your CB transceiver the effective radiating power of a 50-watt rig—with the installation of Hy-Gain's all new Long John 5-element beam. Check the phenomenal performance figures developed by the Long John when vertically installed: 12.7db forward gain; 25db front-to-back ratio; 40db front-to-side ratio. Receiving or transmitting, the Long Lohn is positively the highest gain directional antenna system commercially manufactured for Citizens Band.

Here's an important consideration... Hy-Gain subjected the Long John to exhaustive field tests just as they do with all of their products. It was determined that a vertically polarized installation on 27 to 30 Mc delivers performance far superior to that attainable with a horizontally polarized installation. On Hy-Gain's 5.5 mile test range, vertically polarized installations proved as much as 25db stronger than horizontally polarized installations. This performance difference is due to ground absorption losses and other accumulative ground effects. Where circumstances require, the Long John is adaptable to horizontal installation without modification. However, maximum performance and range can be attained only when it (or any other beam) is installed vertically.

Structurally, the 30 pound Long John has five 16'6" heavy wall aluminum elements which are mounted on a 24'x2" O.D. heavy gauge boom. Vertical turning radius is 12'; horizontal 15'. Insulators are of high impact cycolac plastic and all steel parts are iridite treated to MIL specs. The Long John features Hy-Gain's exclusive Beta Match and comes to you factory pretuned for 52 ohm feedline. SWR at resonance is 1.05:1. For much improved signal-to-noise ratio and lightning protection, the driven element of the Long John is at DC ground.

Easy to assemble and install, the incomparable Long John will vastly extend the coverage and readability of your Citizens Band signals. It's reasonably priced, too ... Hy-Gain's Model 115B... only \$69.95 Net.



Where space is a factor choose hygain's Model 113B 3-Element Beam MULTIPLIES POWER 8 TIMES

Expressly designed to develop maximum performance in minimum space... 16'6'' elements on a 9' boom with a vertical turning radius of $4\frac{1}{2}$ ' and a horizontal turning radius of 8'. Weighs only 15 lbs. Has same quality construction and features found on the Long John—gain is slightly less due to reduced size. Will positively out-perform any beam of comparable size at only...\$3\$.50 Net.

STACK 'EM FOR ADDITIONAL RANGE

Stacking two 115B's or two 113B's will give you an additional 3.5db gain literally re-doubling the power increase you get from installing a single unit. Complete instructions for stacking included with every Hy-Gain beam.

See them today at your favorite Hy-Gain Distributors or write for the name of the Hy-Gain Distributor nearest you.

HY-GAIN ANTENNA PRODUCTS CORPORATION

8466 N.E. Highway 6, Lincoln, Nebraska



the citizens band journal

300 West 43rd Street

New York 36, N. Y.

1963

Reader Mail	You 4
The Final Plea?	Tom Kneitel, KBG4303 7
"CQ en Once Metros"	Rafael L. Corcuera, XB3 9
Memoirs of a Mexican CB'er	
A Drooping Ground Plane Antenna	Martin Cunningham, 13Q0947 10
Give Me The Simple Life S9's special brand of CB foolery	The Ol' Timer 12
A 10¢ Lightning Indicator	Gilbert Osmond, 1W3324 13
How useful should it be for only 10¢?	//
Mobile Installation Hint	Kent A. Mitchell, KCF0147 13
A lump of clay and thou Uncle Sam Goes CB	John C Bookman 12W/1010 16
Cheap and Dirty CB receiver from surplus unit	John G. Borkman, 1244 1919 10
HIGH VOLTAGE	Maurice Kirkwood, 16Q0364-17
Get the shock of your life if you don't read this	
The "Sneaky Pete" Antenna An apartment dweller's dream come true	Robert McAire, KIC7608 18
FREE CB Club Publicity It can be done but there's a "Catch"	Peter Pattieson, KBG8911 20
CB Direction Finding Loops Build either of 2 of them here	Vincent Crummles, 12Q1291 23
11 Meter Crystal Receiver	George Webb, KEJ7214 24
Good for short distance work Filter for CB Converters	Laurence Templeton, 4Q1405 25
Rinse the "garbage" out of your converter	A4-1-T1 10\A/2140-24
Line Noise Filter Darn thing really works, and it's cheap!	Mark Tapley, 10vv3140 26
Ignition Alarm Don't let them swipe your mobile unit	Rod Hudson, 11Q5362 26
The "EL Cheap-o" Lightning Arrestor Interesting use of an auto spark plug	Gilbert Osmond, 1W3324 28
CB-Delity	Mark O. Kraljevic, 1882326 28
If you think you've seen "far out" schemes, read this A \$1 CB Beam	Paul Meyerhofer, KHH4055 30
Some TV twin lead and a few bamboo poles	
Card Swappers Unlimited There are many new listings this round	
The NUVISTAPLUGPRESELCTOR	Philip Nolan, KEA2905 38
Greatly increases receiver sensitivity The Coaxial "Stripper" Antenna	Al Rosal 6W6229 20
Probably the world's simplest antenna	AI BOICE, 0440320 39





Designing Your QSL Card Useful advice for that next batch of wallpaper	Richard Saunders, KHB4307	40
The Band Blaster, Jr. Fantastic audio gain from only 1 transistor	Bill Sikes, KEG5051	42
Build The MINIWATTER	Hank Miltenberg, 2W9299	44
Part 15 Broadcast Band Transmitter The Gift of Life	Dick Turpin, KCF2700	46
There Was A CB'er (Part II)	William Haymon, KBG5891	48
CB Chit Chat	John Krejc, 2W4586	49
Abbreviated version for this month The Rock Rack	Fred Blechman, K6UGT	50
Stop those wandering crystals RF Filter For 115 Volt Lines	Peter Dendin, 17W6366	51
Stops a major source of TVI CB Shop Talk		
8 Helpful hints for your CB shack Where Did My Signal Go?	Ed Noll, KCC2618	54
I dunno, where did it go? FREE Field Strength Meter Free if you own a VTVM, that is		55
Jiffy Co-ax Connector	Robert Herrick, 20Q1731	55
Chintzy version of an expensive co-ax connector CB Chuckles Must be seen to be believed		56

STAFF

editor Tom Kneitel, KBG4303

editorial asst. Lilia Neira contributing editor Lee Aurick, 2W2870 contributing editor Ed Noll, KCC2618 contributing editor Edwin Frederick, 2W4580 contributing editor Paul Arnovitz, XM52127 contributing editor John Krejc, 2W4586

advertising representative Dick Cowan advertising representative Jack Schneider, 2W5669 circulation manager Hal Weisner , KBG4528 production manager Cary L. Cowan, KBG4036 edit. production Sol Nussbaum, KBG4903

publication consultant David Saltman

S9 (title registered U.S. Past Office) is published monthly by Cowan Publishing Corp. Executive, editorial and advertising offices at 300 West 43rd Street, New York 36, N. Y. Telephone JU 2-4460. Subscription Rates: One year \$5.00, two years \$9.00, three years \$13.00 in United States and Possessions, APO, FPO, and Canada.

Printed in U.S.A. Entire contents copyright 1963 by Cowan Publishing Corp. S9 does not assume responsibility for unsolicited manuscripts. We regard all material sent to us in CB club publications as being intended for publication in S9 as a public relations gesture of the club. We cannot pay for the use of this public relations material, although we do pay for editorial material which is specifically written for us and accepted for publication.

Controlled Circulation Postage Paid at New York, N. Y.

POSTMASTER: SEND FORM 3579 TO: S9, 300 WEST 43rd STREET, NEW YORK 36, N. Y.

READER MAIL

RAGES AND OUTRAGES

Dear Tom:

First, let me congratulate you on the deserved success of \$9. I hope for your continued good

I am writing mainly to comment on the anti-FCC movement sponsored by another CB publication. I had hoped that CB would come of age by itself, but it seems that bootleggers, moonlighters and other misfits will continue to seek an organization that caters to their kind. That is not to say that all members of this type of organization are sympathetic with the lawbreakers-far from it. Most join these clubs in good faith, then later find that they have been duped. Some never do. I joined the so-called "National Citizens Radio League." I also talked my company into sponsoring ten "Rallies," later to find that we had been taken.

I hope that you keep up your present editorial policy. We need someone with enough courage to speak up. Our company has cancelled all advertising with the other CB publication. We don't want to change their policies-if they think they are right, they should continue their chosen path. We simply no longer want our firm associated with this type movement. March on Washington, indeed! Who are they kidding! I think you can look for a step up in our \$9

advertising.

Jack Craven The James Knights Company Sandwich, Ill.

Sirs:

I'm a disgusted member of ACBA. That sure was a buck fed to the birds.

Bill Jones, KBA8553/K1MUJ Putnam, Con.

Dear Mr. Kneitel,

Congratulations to you and your staff for an interesting and honest publication. It's too bad that we CR'ers are being represented by some other publications which are doing more damage to the CB population than anything else. Many of their articles are anti-FCC in my opinionnot to mention their famous "Pink Slip Club." John W. Reninger, KGC1019

Los Alamos, N. M.

Tom.

Enjoy your rag each month, especially since your attitude has been one of stressing the obeyance of the law, rather than contra same (as is currently being done elsewhere).

Karl Kopetzky, KHB4291/K9AOI Chicago, Ill.

Mr. Kneitel.

You always make your readers think about things which aren't at first apparent. You handle every situation with poise and good common "horse sense." Best of all the way you handled this ACBA situation and told them what you thought of them in no uncertain terms.

I believe that the ACBA is a form of socialism. By that I mean that they are planning to "take over" many radio clubs and form them into one union. Thanks for keeping us posted with the truth. It's most refreshing-and hard to get in a CB magazine today.

Donald Lowe, KEA2152 Little Rock, Ark.

Tom:

I don't know, of course, how you answered Mr. Brown Thornton (KDB5075) whose letter was in the November S9 Reader Mail Column. I'll tell you how I (and most other CB'ers) would answer him. I'd let him know that I am in full support of any attempt by anybody to "destroy the ACBA."

I am truly thankful that the FCC realizes that the ACBA does not represent more than a pathetic handful of unfortunates.

Hank Gavit, 20Q5491 Stony Creek, N. Y.

Kneitel:

BRAVO on having the guts to tell your readers the frank and honest truth.

Ed Grubgeld, Jr., KEJ0733 Solvang, Calif.

KBG4303.

I could not agree more wholeheartedly with your sentiments on ACBA.

George O. Kunzman, KIC1000 Johnson City, N. Y.

Reader mail has overwhelmed us in support of our policy of bringing out the many "hidden truths" of the ACBA. See this month's "KBG-4303 Rides Again" column to get the scoop on what may very well be the final gasps of this warped little group.

THE COST OF GOOD LIVING

Dear Tom.

I recently finished the September issue of \$9. Your Washington Outlook was quite interesting,

especially since it concerns me.

Many of the local CB'ers know that a Mr. Popkin has been monitoring in the area. I wrote to the FCC to inquire as to the validity of his monitoring but I never did receive any type of answer. Your article answered my questions.


As to what you called a "likely candidate to get a monetary forfeiture," it looks like I was elected. I was informed that as of September 30th I have an apparent liability to the U.S. Government of \$100.00.

All in all, S9 is very enjoyable and informative. The technical articles and projects are the best part. Keep it up.

Craig Kleinfeld, KBG8570 Bridgeport, Conn.

When experience counts, it's \$9 every time!

Meet the magnificent new transistorized CB-5 Mark I



P5-120 AC Power Supply. Slim matching pedestal for C8-5 MARK II. Size: 10½" x 2½" x 6¾". Optional at just \$44.95.



HA-14 Portable Pak. Either 1.5 or 5watt capability, depending on batteries. Two alkaline or single nickelcadmium—both types rechargeable. Fiber glass whip included.



Precision engineering throughout—and a genuine engineering breakthrough in noise immunity.

A high-performance citizens band transceiver, reflecting the most advanced and practical concept of transistor design.

An entirely new principle of noise suppression—the result of many months of experimental work—employing a new nickel alloy high-permeability toroid filter has virtually eliminated conducted noise pick-up.

Automatic series noise limiter improvements have cut radiated noise so dramatically that no external noise-stopping device is necessary.

Six crystal-controlled channels • Provision for HA-15 built-in selective call (optional at \$54.95, available now) • 100% modulation capability. **\$219.95**.

- SPECIFICATIONS -

5 watts input; 100% modulation capability; 6 crystal-controlled channels; 1 µv sensitivity for 10 db. S/N ratio; 45 db. adj. channel rej.; PTT ceramic mike; 6 kc. selectivity at 6 db.; 18 transistors, 9 diodes, 3 instant-heat transmit tubes.

If you're sold on tube equipment, the field-proven excellence of our eight-channel, dual-conversion CB-3A will be verified in detail by your CB dealer. \$159.95.



hallicrafters

5th & Kostner Aves., Chicago, III., 60624

Overseas Sales: Export Div., Hallicrafters. Canada: Gould Sales Co., Montreal, P. Q.

FEATURE FOR FEATURE - DOLLAR FOR DOLLAR YOUR BEST BUY IN CB RADIO

THE NEW RCA **Mark VIII**

27-Mc CITIZENS BAND 2-WAY RADIOPHONE

CONVENIENT ACCESS TO CRYSTALS FOR QUICK CHANGING.

UP TO 9 FIXED, CRYSTAL-CONTROLLED TRANSMIT-AND-RECEIVE CHANNELS.
PLUS ALL-CHANNEL TUNABLE RECEIVER.



PUSH-TO-TALK CERAMIC MICROPHONE with coiled cord.

EXCELLENT VOICE REPRODUCTION-high intelligibility.

EXCELLENT TRANSMITTER
MODULATION CHARACTERISTICS

IMPROVED AUTOMATIC NOISE LIMITER reduces effects of ignition and similar interference.

COMPACT AND LIGHTWEIGHT 3½" high, 9 pounds. Fits easily under any auto dashboard.



Continuously tunable receiver picks up any of the 23 C-B channels. Tunes either by channel number or frequency.



Illuminated working channel. Pilot lamps behind the fixedchannel dials show the channels being worked.



Separate mobile power supply. (Optional) 6- or 12-volt, for car or boat. All units contain AC power supply.



Channel-marker kit. Select channels best for your area, then mark them with the selfadhering labels included.

ONLY \$14950*

*OPTIONAL LIST PRICE


RCA ELECTRONIC COMPONENTS AND DEVICES

The Most Trusted Name in Electronics

City		Zone	State	
Address				
Name		-		
Please send mo	ore information o	on the RCA N	fark VIII C-B I	Radiophone
415 South Fif	in direct, name	3011, 111 31		

Get all the Facts Before You Buy.

S9 = more news, more authors, more value!



editorial

XBG4303 rides again!

by TOM KNEITEL EDITOR, S9

THE FINAL PLEA?

Well it looks as if the short lived anti-FCC club, the ACBA, is taking its last few gasps of breath. In spite of the frantic campaign (akin to beating on the bottoms of pots and pans with spoons) to announce "We are taking in more members than" "We are the world's biggest . . . ," and so on. However, the actual facts are that the club has laid a monstrous egg-one so big that an executive of a closely associated company has confessed to at least one CB manufacturer, "Starting the ACBA was probably the worst mistake we ever made." The only thing actually accomplished by this club is a deep and severe dislike for the club by the people at the FCC, most of whom bristle at the mere mention of the letters "ACBA.

Member recruitment pitches have been changed in a drastic manner to meet this growing threat. What they now say is that if you don't like the ACBA you should join the change the group the way you would like to see it. I can just see the Communist Party soliciting memberships from the John Birch Society by saying, "If you don't like Russia, what better way to change what's going on there than by joining up and doing something about it?"

In another last ditch bid to rally public sympathy and support, they have been reduced to showing up humbly, hat in hand, to ask us to lend S9's name to the dying ACBA in an attempt to plug up the holes in the dike. Yes, the latest pot-and-panning is a so-called "free standing offer" to meet with yours truly at my convenience, pleading that there is "plenty of room for both publications" and wanting to "patch up the rift," establish a "united CB front for the industry," and provide for "a unique working relationship between both publications."

Somewhere along the line there is a bit of razzle-dazzle double talk which looks quite good at first, but curdles after a few minutes of exploration. In the first place, the ACBA is being lumped together with its associated publication into a "package deal" in the foregoing paragraph. They are begging for mercy for both under the guise of one under the philosophy of, "Love me, love my dog."

We, quite frankly, are far too involved with S9's highly specialized production and publication to accept their request to join into what they call a "unique working relationship between both publications. For one thing this smacks of collusion, for another, we already belong to CEMA, a CB industry organization. We feel that our CEMA membership, which gives us a "unified front" with *all* CB publications and manufacturers, is as about as "unified" as we wish to be at this point. I realize that this probably sounds as anti-social and ungrateful as the dickens, but we just do not choose to go merrily skipping down life's highway arm and arm with a competitive publication. While we are always interested in maintaining a cordial business relation-ship with all CB publications, we cannot possibly see that there would be any advantage to S9's readers if we "teamed up" with the publication in question. As a matter of fact, the circulation of the other publication is considerably less than that of S9 so we can see an advantage only to the other publication, which could trade on the advantages of publicity in S9; larger circulation.

However, just to give the folks at ACBA moral reassurement that we at S9 aren't just a bunch of narrow-minded buggers, we will agree to accept their offer to examine

Continued on page 58

Is it time to renew your S9 subscription?

December 1963 • \$9 • 7

EXPERIMENTER, SWL or RADIO AMATEUR

Select your receiver, transmitter, or VFO from easy-to-build International AOC kits.

Simple step-by-step instructions show you how to assemble factory prewired units. Designed for top performance at a low cost!



RECEIVER KITS

This new line of International receiver kits cover a wide range of amateur, citizens band and special frequencies. Designed for AM, CW, or SSB reception, this basic receiver using a superheterodyne circuit* with regenerative second detector may be expanded to a more elaborate receiver by the addition of other Add-On-Circuits. Sensitivity usable to below 10 microvolts for voice and 1 microvolt for code. Nuvistor rf amplifier, mixer, oscillator, I.F. transformer, detector/1st audio, and power audio amplifier. Tube lineup: 6DS4 nuvistor, 6BE6, 6U8, 6AQ5. Shipping weight: 15 lbs.

Receiver kit includes 4" speaker and power supply.

1, 0020, 000	, ortage. empping	weight. To inc
Kit	Frequency	Price
A O R-40	Special	\$69.0
AOR-41	150 kc 450 kc	62.5
A 0 R-42	2 mc — 6 mc	62,5
AOR-43	6 mc 18 mc	62.5
AOR-44	80 meter/40 meter	62.5
ADR-45	15 meter/10 meter	62.5
AOR-46	6 meter	66.5
AOR-47	2 meter	66.5
AOR-48	Citizens 27 mc	62.5
*A0R-41	uses a tuned of circu	it with 6BA6

TRANSMITTER KIT

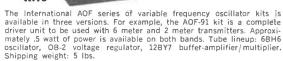
A compact package delivering a plate input of 50 watts for CW operation on 80 or 40 meters. 12BY7 crystal oscillator-6DQ6 power amplifier. Pi-network final. When used with AOR-44 receiver, transmitter operates from receiver power supply. Meter and TR switch.

AOT-50 transmitter kit less power supply and key, but with one 40 meter novice band crystal. Shipping weight: 5 lbs.



KITS

AOP-100 350 volts, 150 ma intermittent or 100 ma continuous service, 6.3 volts @ 5 amps. Shipping weight: 8 lbs.....\$18.56 AOP-200 650 volts, 250 ma intermittent or 200 ma continuous service, 6.3 volts @ 10 amps. Shipping weight: 10 lbs. \$32.50



Kit Frequency VFO 8 mc — 9 mc and buffer VFO 8 mc — 9 mc plus buffer Price \$22.00 AOF-90 multiplier and 6 meter output 29.00 AOF-91 VFO 8 mc - 9 mc plus buffer multiplier, 6 meter/2 meter output 36.00

INTERNATIONAL CRYSTAL MFG. CO., INC. 18 NORTH LEE, OKLAHOMA CITY, OKLAHOMA

Please ship... I enclose \$_ Send free catalog (print)) Address _ Zone___ _ State_ Include sufficient remittance to cover postage. See shipping weight.



"CQ EN ONCE METROS"

CONFIDENTIAL MEMOIRS OF A MEXICAN CB'ER

by RAFAEL L. CORCUERA, XB3

(Translation by Lilia Neira, S9 Staff)



I first found the need for CB when I realized that it would be a handy thing to have (for safety reasons) on my small boat. I decided to obtain a few Lafayette HE-23 rigs and put them into this service.

One unit was immediately installed on my boat, plus one in my office. Both installations were made so that the units could be removed and re-installed elsewhere, thus I may also use the units in my office, home, car, or pickup truck. They certainly come in handy for local communications around Guadalajara, where I live. Eventually we all became so dependent upon CB that we had to obtain additional equipment. We added some Lafayette HE-20 rigs to the network recently.

Here in Mexico there is no regulation on the use of 11 meter CB stations. As in the United States, it used to be a Ham band, but now the CB'ers have taken it over. Since there are no such things as Mexican CB licenses, operating restrictions, or other regulations, I was forced to select my own callsign of XB3, although the government is aware of my CB operations and of the callsign which I use.

There are 380,000 residents in Guadalajara (it's the second largest city in Mexico) and we have about 100 CB'ers in this area. It is the common practice of Mexican CB'ers to "call CQ" and conduct "ham type" communications with DX and local stations, however since there aren't any regulations against this type of operation (as in the U.S. and Canada), we aren't molested by the government. Mexico is really a great place for DX, and I have worked into Caracas, Callo Hueso, and Argentina and have been called by scores of American and Puerto Rican stations. It's a pity that most of the DX I hear is from American stations; a pity because I don't want to work them and get them in trouble with the FCC.



My first real DX contact occurred one day when I was mobile. I was driving home from a fiber glass factory which I own. I called "CQ-11" and was shocked when I was answered by a station in Coro, Venezuela. His name was Anderson and we chatted for about 10 minutes. He was as strong as a local.

Although I am not in the habit of working American CB stations, I have received reception reports from North and South Carolina, California, Texas, Indiana, and New York. I even received a reception report from Canada once. Apparently my ground plane is doing a good job because most of the reports said that I was really blasting through.

Although I am a member of the "Radio Aficionados de Occidente," a Ham club

When experience counts, it's \$9 every time!

with a 250 watt transmitter, I still get a lot of pleasure from my 5 watt CB operations. Sometimes I have initiated a contact on 11 meters and then have switched over to work the station on another band with the 250 watt Ham station. I have found that a great many Latin American CB'ers are also Ham operators.

I sincerely hope that American CB'ers will be able to get permission to contact Mexico and the other countries on CB. It is certainly an easy way to make new friends, and that doesn't have to be the complete extent of it, because CB is a great way to

perform many humanitarian services, or to provide immediate attention to emergency situations.

If any of the American or Canadian CB'ers are in Guadalajara I hope that they will come to see me. I'm a great publicity agent for Guadalajara and will be only too happy to provide all sorts of interesting facts on the city. All CB'ers have a waiting friend at station XB3. My 10-20 is: Rafael L. Corcuera, Station XB3, Prisciliao Sanchez No. 416, Guadalajara, Jal., Mexico.

S9

A DROOPING GROUND PLANE

CHEAP 'N EASY WAY TO RADIATE

by MARTIN CUNNINGHAM, 13Q0947

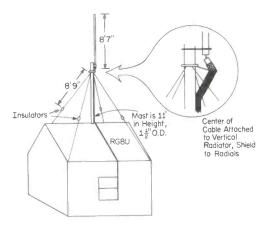
The sketch shows a simple version of the ground plane antenna that is easy to build, not too conspicuous, and one which has excellent electrical characteristics.

There are a lot of us who are faced with restricted antenna space. Many CB'ers are further restricted by a landlord or neighbors who are quick to howl long and loud about anything as complex as one of the more sophisticated commercially made units.

The drawing shows a method of using the drooping ground plane on 11 meters to everyone's satisfaction (including your own). It's an easy one man job and can be constructed from a mobile CB whip, a few insulators, a mast and some wire. The end result looks as harmless as a simple broadcast antenna—a natural where CB'ers aren't welcome.

WHOLESALE ON ALL BRANDS Direct to dealers and industrial accounts. We handle every known major brand of CB radio, antenna and accessory. We do service and installation work for Los Angeles area CB'ers. Open 8:30 to 5 P.M. six days per week. 11W7159 on channel 1.

Write for latest list Los Angeles 15, California



Instead of an actual whip, you might try using a length of ½-inch aluminum electrician's conduit, or, for a little more money, the same size tubing made of the stiffer alloys of aluminum.

The main requirement is that the mount used to hold the vertical radiator to the mast be of sufficient strength to accept leverage from the whip when there is a stiff wind blowing. I used a 24¢ Allied type 91C275 mount and was satisfied with the results.

Subscription form between pages 48 and 49!





GW-52-1 WATT 10-transistor, 2-diode circuit; ½ uv sensitiv-ity; built-in charger; \$20 rechargeable bat-tery included. Pair \$139.95; Each \$74.95



GW-30-100 MILLIWATTS 4-transistor curcuit: uv sensitivity: tery lasts to 75 hours. Pair \$35; Each \$19.95



GW-21-100 MILLIWATTS 9-transistor, 2-diode circuit; 1 uv sensitiv-ity; 9-v. battery lasts to 75 hours. Pair \$84.95; Each \$44.95



Heathkit, pioneer name in citizen's band radio . . . the name found wherever fast-moving, dependable 2-way radio communications are functioning . . . the name associated with quality at great savings. Whether you use citizen's band radio for your work or recreation, there is a Heathkit CB model to fit your purpose and budget. Five different 5-watt basic transceiver models are available with various power supply options. Three different walkie-talkie units are ready to keep you "in touch" . . . each in a different power and price class. And all Heathkit CB equipment is available as do-it-yourself kits or factory-assembled and tested . . . either way, you save more, get more for your money with a Heathkit. See the Heathkit Catalog for full details on the very model you need to put you





HEATH COMPANY / Benton Harbor 43, Michigan Please send my free 1963 Heathkit catalog

Zone___State_

Name Street

Prices and specifications subject to change without notice. Dealer & Export prices slightly higher.

GIVE ME THE SIMPLE LIFE

EXCLUSIVE INTERVIEW WITH "JOE CB'ER"

by THE OL' TIMER

"You are a Citizens Radio operator, I believe, is that right?"

"I'm a CB'er, yes."
"I take it, CB'er and Citizens Radio operator mean the same thing."

"What does that mean? That's radio code, isn't it?"

"Roger!"

"Do you always say Roger when you agree with someone?"

"Not always, sometimes I say O.K., or fine business, or . . .'

"But all of those sayings mean that you concur?"

"Check."

"Is that your transmitter over there on the desk?"

"That's my CB rig."

"Is that what you call it, your CB rig?" "Not always. I call it my Tin Can, or the Pile of Junk.

"I must say that it certainly has many tubes in it."

"Please, those are not tubes; they are bottles."

"Are all radio tubes referred to bottles?"

'Just the big ones, the little ones are

called transistors."

"Now tell me, just what is the purpose of this radio broadcasting station of yours.

"I CB with it." "You mean that you are in communica-

tion with other similar instruments."

"I have Qew-soes with my other units, yes."

"Do you always Qew-soe when you talk?" "Sometimes I give them a buzz, or a shout, or I work them."

"Where are these stations that you talk

"I work only my own units. I'm not allowed to work DX.

"What do you mean by DX?"

"That means they're not locals. They have DX calls. They come in on skip.'

"You mean that the operators out of town skip and jump to contact you?"

"Well, I guess that you could apply that thinking to some of the DX stations.

"You mean that despite their athletics, you still are not permitted to communicate with them?"

"Roger."

"You know, ever since I entered your radio room . . .

. . . you mean, radio shack."

"Since I've been in here I've been curious as to the significance of that heavy black cable that runs through the wall up

"That's part of the sky hook."

"Oh, I thought that it was part of your aerial.'

"It's coax, a 52 ohm line to suck up RF." "Why did you just throw that switch on the apparatus?"

"I just kicked it on."

"But you turned the switch on with your hand. You didn't kick it at all."



"I always kick the rig on with my hand." "What are you doing there now?"

"I'm going to flip across the band."

"Do you always flip across the band?" "Sometimes I just read the mail."

"Say, that's a loud station you have on the radio there now."

"He's twenty DB over nine."

"You mean, you measure the strength of

Is it time to renew your S9 subscription?

the stations you hear?"

"I've got an S-meter. That's how I can tell."

"You've got a weak station on there now. I can just barely make out what he's saying. How does he measure on the meter?"

"He's only ten DB over nine."

"Then your meter doesn't go much below nine, I take it.'

'It's a liberal meter."

"What's that station saying, he's calling all those letters and numbers?

"He's my Unit 2 trying to get through to me. 10-23 a second, I'll throw on my transmitter and go back to him.'

"What was that blinding flash?"

"My final went west."

"Is that what caused the flash?" "Either that or the audio section."

"I take it your station is inoperative now." "Roger."

Curtain

Sall

A 10c LIGHTNING INDICATOR

INTERESTING DEVICE USES ONLY 1 COMPONENT

by GILBERT OSMOND, 1W3324

The 10¢ lightning indicator consists of a type NE2 neon bulb with one of the wire terminals connected to a 100 foot long wire antenna, and the other wire terminal connected (by means of as short a length as possible of heavy) to a cold water pipe ground.

The bulb will flash whenever a nearby stroke of lightning produces voltage on the antenna. It takes about 60 volts to cause the NE2 to flash, and with the antenna and ground acting like the plates of a capacitor, the charge builds up electrostatically. When

it hits 60 volts-bingo!

If you don't want to sit in a dark room to watch the pretty little light, you can



place the bulb inside a small cardboard tube, cutting a hole in the side of the tube.

This scientific gimmick has no practical value, but will give you an idea of the electrical potential which builds up on your CB antenna. One interesting thing we noticed was that we were able to watch the bulb flash during several heavy snow storms last

MOBILE ANTENNA HINT

MOBILE ANTENNA INSTALLATION SOLVER

by KENT A. MITCHELL, KCF0147

While installing a bumper antenna mount for my mobile rig, I came across the problem of how to bring the coax from inside the trunk to the antenna base. Drilling a hole in my Lincoln Continental was out of the question . . . so, the only other route was through the crack between the trunk lid and the body. However, how could I be certain that the clearance would be sufficient to prevent the coax from being crushed when the lid was closed?

The problem was solved with a small wad of modeling clay. Placed at the critical spot, the lid is closed on the clay and then opened ... and the clearance is measured by the height of the compressed clay.

More people read more things in S9!

December 1963 • 59 • 13

THE NEW CITIZEN BAND ANTENNA
THAT WILL OUT PERFORM ANYTHING
COMPARABLE ON THE MARKET TODAY

MOSLEY

HAS PROVEN IT AGAIN

THE ALL NEW "SUPER" A-511-S

will out perform any five element CB beam, mounted vertically or horizon-tally, available on the market today. Regardless of claims by others, the A-511-S delivers a crushing 9.5 db forward gain over a reference dipole or 11.6 db gain over an isotropic source* or effective power multiplier of 14.5. * See Foot Note.

This All New Mosley A-511-S with elements at optimum spacing on a heavy duty 24 foot boom delivers the highest directive gain available. Excellent low SWR and 52 ohm match is achieved through the use of the proven gamma match. Front to back ratio, 25 db or better. Improved signal to noise ratio and lightening protection is achieved through the grounded driven element.

SPECIFICATIONS AND PERFORMANCE DATA:

Radiation - Uni-Directional.

- Number of Elements 5
- Antenna Weight 16.5 lbs.
- Boom Length 24 ft.
- Maximum Element Length 18' 8%'
- Vertical Wind Load 112 lbs.
- Horizontal Wind Load 62 lbs.
- Type Matching Gamma.
- Impedance Point 52 Ohm.

Mosley's A-511-S CB Beam is superior in performance as well as tops in quality and design - second to none. Easy to assemble and install, antenna comes complete in light weight, easy-to-carry-home carton. Be the first in your area to enjoy the advantages of the New Mosley A-511-S CB Beams. Order yours NOW at your favorite Mosley dealer or write department UA-17, Mosley Electronics Inc. for the name of your nearest Mosley dealer.

*REFERENCE: JOHN D. KRAUS PH.D., (Antennas) Mc Graw-Hill Book Co. Inc. 1950, Page 54.

Wosley Electronics Inc 4610 N. Lindbergh Blvd., Bridgeton, Mo. 63044.

OUTSTANDING

especially

designed

with the

CB'er

in mind.

Model UL-27

Here is an Omni-Directional Vertical Ground Plane antenna which over shadows all other antennas of similar type available today..... Why? . . because of an extreme low angle radiation. A completely revolutionary matching system, featuring Grounded Element for lightning protection and drastic reduction of Rain Static Noise. These superior features combined with the world famous Mosley Construction assures the CB'er of an outstanding antenna for dependable communications.

SPECIFICATIONS & PERFORMANCE DATA:

- Gain over standard ground plane UP TO 4 Db.
- VSWR 1.5: 1 Over Entire Band.
- Feed Point Impedance -

52 Ohm Coax Unbalanced Line.

- Assembled Weight 8 Pounds.
- Wind Load (EIA STD.) 50 Pounds.
- Antenna Height Less than 20 Feet.
- Number Radials Three.
- Antenna Mounting fits masts up to 1½ inches.

FREE Stacking Instructions Included With Each Mosley A-511-S LIXE AR

The World's Leading Manufacturer of Communication Antennas

UNCLE SAM GOES CB

PUTTING THE SURPLUS BC-455 RECEIVER ON CB

by JOHN G. BORKMAN, 12W1919

Although getting scarcer each year, the venerable old World War receiver known as the BC-455 ARC5/R27 is still to be found on the shelves of surplus electronic dealers. This inexpensive unit can be easily made into a nifty little CB superhet.



The going price for a used, but excellent condition, BC-455 is about \$10, plus a power supply to operate the receiver from 117 volts AC. It will have to furnish 6.3, 12.6 or 24 volts for the filaments and 250 volts for the plates (these are also available on the surplus market. The only other parts you will need are a phone jack, plate switch, midget 25,000 ohm pot, a 5 prong socket with male plug to match power connections at the rear of the chassis and a splined turning knob.

The first step is to remove the small can insert at the bottom of the front panel. This can contains male and female plugs which are clipped free of all wires close to the plug terminals. This will allow room for the controls which are mounted on the front plate. The midget pot, which is to serve as an RF gain control, is mounted in the center with the B + control switch on one side and the phone jack mounted on the other side.

The filament circuit is then rewired to match the power supply you will use. The BC-455B was initially designed for a 24-28 volt supply using 12.6 volt tubes. With a 12.6 volt supply the filaments will need to be rewired for parallel connections. 6 volt equivalents may be substituted while again rewiring for parallel operation.

At this point the biggest job in the conversion is to reduce the capacity of the tuning capacitors. This will be a much easier task if the capacitor section is completely removed temporarily from the chassis. By heating the point of mounting of the plates, they can be easily removed. Care should be exercised to avoid bending or misaligning those plates which are to be left in the gang. Leave only one rotor plate (the middle one). Leave only two stator plates (the ones on either side of the remaining rotor plate). Also remove the front rotor sections of the trimmers on the mixer and oscillator variables, and all but 3 rotor plates from the remaining trimmers on the three sections. Do not touch the oscillator series padder capacitor. Center the tuning plates by adjusting the centering screws on the sides of the capacitors, remount the capacitor and resolder the connecting wires.

The next step is to rewind the coils. The oscillator grid coil is changed to a double spaced 5-turn winding using the same wire and the same spacing for coupling to the adjacent winding. Take the mixer coil and remove the large winding of fine wire at the top of the form and replace it with 4-turns of No. 24 enamelled wire. Change the grid winding to a double spaced 6-turn coil leaving a space of approximately 1/8" from the smaller one, being sure that both windings are in the same direction. Rewind the RF form to duplicate the mixer grid winding and the 2-turn antenna coupling coil of covered buss white (No. 18) on top of the 6turn coil at its center. If a single wire antenna is to be used, ground one end of this winding at the plug on the chassis, connect the other terminal to the antenna post, first removing the small capacitor in series with the former antenna lead-in. An SO-239 coax socket may be used to replace the antenna post if desired.

Prior to starting the realignment process it is best to drill out the rivets in the coil shield cans. Enlarge the holes to ¼" in both the can and the mounting bracket. This provides access to the slugs for alignment.

Preferably a signal generator feeding a 27 mc/s signal into the mixer grid should be used to start the realignment. Set the dial

at 6.5 mc/s and adjust the oscillator trimmer and slug until a signal is heard. Next feed the 27 mc/s signal into the RF stage through the antenna post and tune the mixer and RF slugs for maximum signal output. An output meter should be used rather than tuning solely by ear. Now turn the signal generator to 29 mc/s and pick up the signal by rotating the receiver tuning dial. At this point tune the RF and mixer trimmers for maximum signal output. Do not retune the slugs at the high end, nor the trimmers at the low end, as this will upset the tracking of the mixer and oscillator. Repeat the two settings until the tracking is accurate. Then remove the shield cans and

replace the slug locking tabs. If care has been exercised in replacing the locking tabs the tuning should still be correct. Sometimes it may be advantageous to align the IF transformers with a 27 mc/s signal as the last step.

The 25,000 ohm midget pot is wired into the circuit to replace the external gain control of the BC-455B. The arm and one side of the pots are grounded and the other side is connected to pin I on I3, or pin 3 (outside view) on J3.

The end result is a CB and 10 meter Ham receiver with 6 my sensitivity. The IF frequency of this unit is 2830 kc/s.

THIS GADGET

PROTECT YOUR LIFE

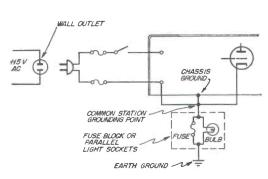
by MAURICE KIRKWOOD, 16Q0364

All radio equipment must be grounded that is the first rule of safety. An ungrounded metal chassis or cabinet, or an ungrounded power circuit, can be as dangerous as a poisonous snake. A connection to a water pipe will suffice for the ground connection; but a heavy wire connecting to a pipe driven into the ground is to be preferred, for it offers a more certain connection.

Since one side of the 115 volt lighting circuit is always grounded, it is necessary that the radio equipment be connected to the power line with the proper polarity, for reversed connection would put a direct short on your power line.

Most of us depend on a plug in a wall outlet for our power connection. Any time it is removed, whether accidentally or not, the whole process of polarizing it correctly must be gone through again, checking with a lamp or volt meter before plugging into the outlet again.

A permanent arrangement that facilitates reconnecting the power lead, and also protects the equipment any time the power plug might be removed and replaced incor-



rectly, is shown in the diagram.

A fuse block of the type designed to hold two screw fuses is installed permanently in the station; and the two fuse sockets are connected in parallel. All ground connections from the radio equipment are bound to a common point and connected to one side of the fuse sockets. The other side of the sockets is connected to the earth ground. Thus the only connection from the common

Is it time to renew your S9 subscription?

December 1963 • S9 • 17

ground point of the equipment to the earth ground is through the fuse sockets.

When the line plug is inserted on the wall outlet, a light bulb is screwed into one of the fuse sockets. If it lights, the polarity is *wrong* and the AC plug must be turned over

If the lamp does not light, which indicates proper polarity of the line plug, a fuse of low amperage rating, say 3 amps, is screwed into the other socket in parallel with the lamp. This provides a good low-resistance ground connection as long as the line polarity is correct; but if the line plug

should be removed and plugged in wrong, the fuse will blow; and then the lighted plug will give the warning of trouble.

Incidentally, the brightness with which the bulb lights when the polarity is wrong indicates the efficiency of the earth connection. If it is a good connection to moist soil, the bulb will light with almost normal brilliance.

Remember, *always* unscrew the fuse befor replacing the plug in the wall outlet; and if the bulb does not light, screw the fuse in again.

THE "SNEAKY PETE" ANTENNA

GETTING AROUND A "NO CB ANTENNA" RESTRICTION

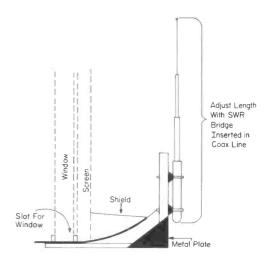
by ROBERT McAIRE, KIC7608

Living in a big city can be fun, but it can be miserable if you're a CB'er and the landlord (or neighbors) raise a fuss at the sight of a CB antenna adorning your abode. Being faced with this very same situation, I decided to take the bull by the antenna and work up a solution to the problem.

The best way to solve the dilemma was to find an antenna which would be small, as efficient as possible (under the circumstances) and able to be ripped from its mounting and hidden in the closet upon short notice. The first antenna tried was a standard ¼-wave whip which was stuck into a spring mount on my window-sill. This worked alright because the whip could be unscrewed when it was not in use, however when the neighbors started pounding on the door it made for panic because the whip "froze" in the mount during the winter months.

The method eventually adopted was to mount an auto whip on a specially built window mount. The auto whip is capable of being telescoped down during off-the-air periods, or removed entirely when desired. The best place, I found, to mount the

The best place, I found, to mount the whip was near a spot where I could obtain a ground for the shield side of the coaxial cable. The whip used was one which designed for side cowl auto use, it has 4 sections and opens up to 100 inches. The whip mount was a 2-stanchion type, to which I added my own refinements for the window mount.



A mounting brace was made out of 1" pine wood, as shown in the illustration. This brace is held in place by the window being closed down on the "U" shaped section. The antenna is fed with RG-58/U, with the shield (in my particular instance) being connected to the window screen in back of the whip. I suppose that a connection to a radiator or water pipe would give better results, however none happen to be convenient to the window I am using. As short a lead as possible to "ground" is suggested.



The best mobile CB rig on wheels.

Planning to buy a Citizens Band mobile transceiver? Don't make a move until you've seen the Browning Drake M-523. It's the smallest 23-channel mobile rig you can buy, only 8"x 9"x 3". The Browning Drake will fit perfectly under the dash of your car, no matter what make, and still leave plenty of knee room. Or you may choose the M-506, the six channel version of the Drake. Either way, you get the communication reliability and range you want because the Drake has the same tubes, components and circuitry

that made the Browning base station nationally famous. You can see the Drake and other Browning CB equipment at over 125 franchised service centers across the nation...

Write us for the name of the one nearest you.



For home, office or business use, see the complete Browning CB base station equipment.



Dept. S9 , 100 Union Ave., Laconia, New Hampshire 03246

FREE CB CLUB PUBLICITY

IT'S EASIER TO GET THAN YOU MIGHT THINK

by PETER PATTIESON, KBG8911

Newspapers receive and print many "free" items. These are called free because the group or individual sending these news items are not paid or charged. Your CB club can take advantage of this practice to get some free publicity.

THE "CATCH"

This free publicity is not as easy to get as it may seem. Of the total material sent in to a newspaper, only a small percentage ever appears in print. This article seeks to help you increase your chances of having your club's news printed.

HOW IT'S DONE

1. Interest. The main commodity of a newspaper is news—that's what the newspaper sells. Therefore, any publicity release you send in should contain some newsworthy fact. Among the possible stories are: emergency communications, public services, elections, awards made to members, and speakers scheduled for meetings. Any event to which the general public is invited is always a good story.

2. Style. The newsworthy fact should always be contained in the very first sentence of the story. This is called the lead, and contains the classic five W's: Who, What, Where, When and Why. For example, if your club has an election, the story you send the paper should begin: "Four Lompoc men (or local men) were elected officers of the Lompoc CB Radio League here last night."

The next paragraph should identify the men by name, age, and street address. Callsigns may be included, but will probably be of no interest to the average newspaper reader, and could even bring the poor club officer some TVI aggravation.

In the following paragraphs, you can tell the reader a little bit about the club, in terms of that which will show them, such as public services normally performed by the club, recent emergencies handled, etc.

A good news story is written like an inverted pyramid. That is, the prime interest comes at the top, the opening lines, of the column. Other information follows in order

of its importance. This is done because surveys have shown that the average reader reads only the first few lines of a story to see if it will interest him. If something in those opening lines doesn't catch his eye, he's going to pass the whole thing right by.

Unless a person is known to nearly everyone in the community, his name should never begin the story.

Bad: John J. Jameson, 24, of 4778 Elm Street (reader reaction: "Ho-hum, who's he?" turns page, reads Peanuts).

Good: A local Citizens Band radio operator has been nominated to receive a special award from the Lompoc CB Radio League for his work during the recent hurricane.

(Second paragraph) The nominee, John J. Jameson, 24, etc.

Every newspaper has style rules. These have mainly to do with such matters as abbreviations and capitalization. Do they write street, st., St., or Str.? Do they abbreviate Pennsylvania as Pa., Penn., or Penna.? These may seem minor, but it will help your chances of having a story printed if you follow the style of the paper, for all good-sized newspapers have a copy desk which examines every story and corrects errors, spelling, and makes the story conform to the paper's style.

A word now on the use of technical terms. Use them as if it cost you a quart of blood for each one. The ordinary reader will not know what a colinear antenna is, nor will he be a bit interested in a local man getting written up in S9, unless you let him in on what these things mean.

The quart of blood price goes also for adjectives. If you describe the work of a CB'er in an emergency situation as heroic, that is editorializing; a capital sin, and strictly verboten! Tell the reader what the CB'er did and all the pertinent circumstances, and let him decide whether or not it is a case of heroism.

3. Form: Here also you can increase your chances of being printed. All material *must* be typewritten. Even Mr. Palmer of shorthand fame could not expect handwritten

copy to be accepted. Triple spacing or at least double spacing should be used. Leave generous margins (left 2 inches, right 1 inch).

The story begins halfway down the first page to leave space for a headline to be written. Never allow a sentence to run over to the next page. Even a paragraph should not do so. Remember to number each page. Use 8½" x 11" paper, with a club letter-

head as the first page.

4. Photographs: Because it costs a bit to make an engraving for a picture, and because non-professional photos usually lack quality, very few pictures are used in a free story. However, a good photo does have a chance. Photos should be at least 5" x 7", but 8" x 10" is the preferred size. Many papers prefer not to work with Polaroid shots.

All persons in the picture should be identified. All other necessary information is included with the identification and

pasted to the back of the photo.


5. Etc.: Newspapers print such free material when and where they have to space to fill after they get through commenting on the day's Senate doings, Castro quotes, murders, clubbings, scandals and revolutions. Generally speaking, the hardest paper

to try to make is the Saturday edition, since it is so small. The Monday paper is probably the easiest, because not too many good murders take place on Sunday and there's very often not enough real news to fill it. Find out from the city editor when all deadlines are. Always have your material in well ahead of a deadline. It is advisable to bring your story in yourself in order to answer any questions the editor might have (but make your stay as brief as possible because editors are usually busy fellows and can "sour" on your story if you overstay your welcome).

If your paper does outside printing work, you can create good will by having them print your club letterheads, club newspaper,

QSL's, etc.

S9



13WG210

CARR PLASTICS.

Quality materials. 1½ x 3/16 molded Gold/Black/Red or White figures on Black/White /Yellow or Green bevelled panel. Specify. Clear, Solid plastic base. \$3.50—postpaid U.S.A.

Box 18222-S. Indianapolis, Ind. 46218.

Solve your Christmas shopping problems with the

TURNER

Yes, here's the perfect Christmas gift for any CBer — the Turner Combo Pack. Two fine Turner microphones in one package — the 350C mobile microphone and the 254C base station microphone. They're the perfect combination for insuring top performance at both ends of any CB rig. Do your Christmas shopping at your Turner dealer's — get the Turner Combo.



MICROPHONE COMPANY

945 17th Street N.E. Cedar Rapids, Iowa

FREE!

CLIP THIS AD, send it to us with the guarantee cards from your Combo Pack, and we'll send you absolutely free a copy of Howard Sams \$1.95 book, "ABC's of Citizens Band Radio."



hallicrafters gives you the basic superior performance you need for just \$159.95...

All the gadgets ever invented wouldn't improve the tremendous basic performance and reliability of the CB-3A. You get 8-channel, crystal controlled convenience . . . 100% modulation capability . . . 40 db. min. adjacent channel rejection . . . less than 1 µv. sensitivity . . . 6 kc. selectivity . . . removable accessory panels and built-in accessory jack-plus a reliability record unequalled in the field.



...and lets you decide which extras you want











HA-9 S-Meter Kit, Illuminated. Complete hardware; installs in minutes in removable CB-34 front panel. Universal, \$8.95.

HA-11 Noise Eliminator. "Racket of CB-3A; front panel. Universal, \$8.95.

HA-3 Noise Suppression Kit, Pass HA-12 Encoder/Decoder. Full condensors, ground braid, etc. Minited on discovered to the panel thumb control. \$15.95.

SP-3 spark plug suppressor, \$2.95.

SP-3 spark plug suppressor, \$2.95.

only, \$44.95.

the new ideas in communications

are born at . . .

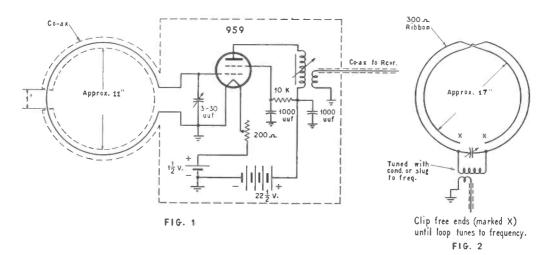
5th and Kostner Avenues . Chicago 24. Illinois

Overseas Sales: International Division, Halficrafters . Canada: Gould Sales Co., Montreal, P.Q.

CB DIRECTION FINDING LOOPS

PINPOINT MOBILE UNITS AND BASE STATIONS

by VINCENT CRUMMLES, 12Q1291



CB'ers have requested information and construction information on direction finding loops to use in locating mobile units, determining the direction of base stations, for tracking down sources of interference.

Here are schematics of two loops. Figure 1 illustrates a loop with an RF stage in a box at the loop, and Fig. 2 shows the construction of a loop feeding directly to the receiver portion of a transceiver. The loop in Fig. 1 is preferred because of its increased sensitivity.

The loop is made of coaxial cable, copper tubing or any convenient material which will "stay put." There is nothing particularly critical about any of the components, or adjustment.

In Fig. 2, the loop should be tuned for maximum S-meter readings by trimming off the free ends of the 300-ohm ribbon a fraction of an inch at a time (at points "X").

tion of an inch at a time (at points "X"). When using the loop in Fig. 1, the sensitivity control (the 200-ohm pot) is particularly important since greater nulls can be obtained when approaching the source of a signal. When about ½-mile from a strong signal, the filament current of the 959 tube is turned off. For best results, always use the DF loops with an S-meter. If

you are using the loops from your mobile unit, the regular CB whip should be removed from the vehicle or tied down while direction finding, although when taking the first bearing it is left in normal operating and used as a "sense" antenna.

Do not attempt to use these loops for transmitting. They are connected to the receiver at the "receive" side of the transmit/receive relay. The coax.

The output circuits are as follows:

Loop in Fig. 1. Miller 20A686RBI slug tuned coil. The center lead of the coax is wrapped around the coil 3 times and then grounded.

Loop in Fig. 2. Output circuit consists of a Miller RFC-144 choke and a 20 mmf variable capacitor. The center lead of the coax is wrapped around the choke 3 times and then grounded. Tune the variable capacitor for maximum S-meter reading.

The type 959 tube is an acorn job and is generally available inexpensively on the military surplus market. I picked one up from Barry Electronics (512 Broadway, New York, N. Y.) for \$1.50. These tubes usually sell for more than \$10 in the commercial market, if you can dig one up.

S9

More people read more things in \$9!

11 METER CRYSTAL RECEIVER

SHORT RANGE CB'ING IN A MATTER OF MINUTES

& A FIELD STRENGTH METER

by GEORGE WEBB, KEJ7214

Chances are there are many times you'd have found a pocket sized CB receiver a very handy assist. In erecting antennas, checking field strength, adjusting antennas, checking TVI, or for just plain eavesdropping in the vicinity of a CB rig, this little crystal receiver will prove itself a worthwhile evening's project. If you get tired of listening to the station, you can plug in a meter and watch it for a while because this unit doubles as a field strength meter.

The original crystal receiver was housed in a 3 x 4 x 5 utility box which happened to be on hand, but a smaller box is large enough, and in any case, all parts are mounted on one cover. The back cover supports a sheet metal clip, bent to hang the

receiver from the belt.

A 75 mmfd APC screwdriver type capacitor was chosen, since the bumps and jars of portable use might require frequent resetting if a shaft type were used.

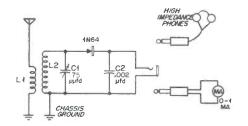
The coil is composed of eight turns from a #3003 B&W Miniductor, with four turns of #22 enamel wound on the ground end for the antenna link.

A short cowl mount antenna was found adequate, and is conveniently compact

when telescoped.

The circuit is standard for crystal receivers, and leaves small need for comment, except perhaps the usual reminder to use care in soldering to the germanium diode leads.





PARTS LIST

L₁ 4 t. #22 e. on ground end of L2

2 8 t. #20 enam. ½" diam. ½" long (B&W #3003)

C1 75 mmfd APC screwdriver type (Hammarlund)

C₂ .002 ceramic or mica Germanium diode 1N64

Utility box, 2 section side cowl auto ant., single circuit phone jack, high impedance phones, 0-1 ma meter (optional)

The unit was used to position a TV antenna located seven hundred feet away, and out of sight of the shack. It was possible for the operator to observe the screen and report via the shack transmitter when the antenna was properly aimed for best reception.

Using an efficient CB installation, reception should be good for about a quarter of a mile over hilly terrain. On level ground the receiver should be useful at greater distances. Of course, a longer antenna could be used to even increase these ranges.

By replacing the headphones with a 0-1 milliammeter the device becomes an effective field strength meter. For purposes of adjusting antennas it serves admirably in a dual capacity, both as a receiver and a field strength meter.

To prospective builders of this unit, the author suggests the possibility of providing plug-in coils, making it an all-band receiver to make it adaptable for other uses.

I hope you have as much fun with your 11 meter crystal receiver as I've had with mine.

24 • S9 • December 1963

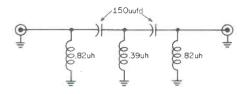
When experience counts, it's \$9 every time!

FILTER FOR CB CONVERTERS

FILTER OUT THOSE
BROADCAST STATIONS

by LAURENCE TEMPLETON, 4Q1405

I'm one of those CB'ers who uses a broadcast receiver in conjunction with an 11 meter converter for CB reception. Living in a large city, I have been plagued with all manner of chirps, heterodynes, whistles and birdies ever since I began trying to convert CB to the broadcast band. The problem was because the powerful broadcasting stations were still feeding through and being received along with the CB signals. There was only one solution, a high pass filter which would trap the unwanted broadcast band signals, while still permitting the CB signals to pass.



The circuit shown in the accompanying diagram is just such a filter. It consists of two 150 mmfd capacitors, two Miller type 9230-18 chokes, and a Miller type 9230-10 choke.

The filter is constructed in a Bud CU-3015-A Minibox, with the chokes spaced as far apart as possible to prevent any coupling between them.

The unit is located in the circuit between the T/R relay and the converter.

S9



\$2.00 GIFT

if you subscribe this month!

Yes, it's true! If you subscribe to S9, the largest circulating CB publication, during the current month we will give you, absolutely FREE, a 20 word non-commercial classified advertisement in any one of the next 6 issues of S9. Here's the chance to clean out the CB shack of that gear you no longer use and turn it into immediate cash, the chance to deliver a message to the majority of CB'ers who read CB publications.

S9 classifieds have long earned the reputation of being among the top response-pullers in the elec-

tronics field.

Here's how to get your FREE 20 word classified ad: When you send in your subscription, enclose a slip of paper with the words "Bonus Ad for _____ issue of S9." Then write out the ad you want us to run. Don't forget to specify the issue in which you want your ad to run. If you want to "buy now, advertise later" you can subscribe now and send in your ad any time within the next 6 months (be certain to let us know the serial number on your S9 mailing label when you send in your "late ad").

Check the classified ad ("CB Shop") section in this issue for deadline dates. Ads received after a deadline will be run in the fol-

lowing issue.

By the way, besides the FREE ad, you will be getting 12 (or more) months of dynamic CB coverage. There's a postage-free envelope for you to use between pages 48 and 49 of this issue.

LINE NOISE FILTER

ELIMINATE MOST INTERFERENCE FROM POWER LINES

by MARK TAPLEY, 10W3140

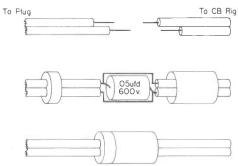
Did you ever try to hear a distant (and weak) CB station when suddenly a period of prolonged static took out the other station? It's pretty aggravating, but there's a solution for you at the bargain price of about \$1.15—and I'm sure that you would probably pay several times the buck fifteen while your being serenaded by the static.

This type of prolonged heavy static generally enters the CB rig through the 115 volt power lines—being sent there by electric razors, oil burners, refrigerators, vacuum cleaners and any one of several dozen

other household contrivances.

Most of this type of interference can be eliminated by the insertion of an Aerovox type P123ZNG capacitor rated at .05 mfd, 600 WVDC (Lafayette 3CG-326, Allied 11L846) in the power cable of your CB rig.

The connection is simple, the capacitor is simply placed across the leads as shown in the diagram. For protection against short circuits and shocks, it is suggested that you enclose the connected capacitor within one



of those cylindrical plastic pill bottles which most drug stores keep in stock. A hole is drilled in the bottom of the bottle and also in the cap and these are placed on the power lead before the capacitor is connected. The bottle must be at least I" long by ½" in diameter to enclose the capacitor.

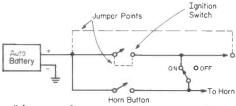
If you can locate the motor which is causing the interference, you can also place one of these filters there for an extra touch of

noise filtering.

39

IGNITION ALARM SYSTEM

DON'T LET THEM STEAL YOUR MOBILE



It's one thing to get your mobile rig stolen, but it's another thing when the car is still attached. The easiest method (and most commonly used) is to short circuit the ignition switch with a piece of wire.

You can protect your mobile unit against this type of shenanagins by connecting your car's horn to the ignition circuit so that the by ROD HUDSON, 11Q5362

horn sounds when current flows through the circuit. A switch is provided to permit your own (quiet) operation of the vehicle.

The system shown in the schematic actually provides double protection because it will set off the horn whether the thief tries to "jump" the circuit by running a wire from the battery to the coil or by doing it right under the dashboard directly at the ignition switch.

The on/off switch can be placed in the

glove compartment.

S:

26 • S9 • December 1963

S9 = more news, more authors, more value!



COURIER 1-M

NOW!

QUIETEST

MOST POWERFUL MOST POWERFUL C.B. UNIT!

HEAR IT TO BELIEVE IT!

Write for Free Brochure \$229.50 list, slightly higher west of Rockies.



electronics communications, inc. 325 no. macquesten pkwy, mt. vernon, n. y.

THE "EL-CHEAPO"

Last summer I had occasion to get a first-hand look at the results of a lightning storm on a CB antenna. Needless to say, the antenna was crumpled up like a giant spider.

Looking for an immediate solution to the lack of lightning protection at my own station, and not wanting to spend any money (as usual), I borrowed a trick learned while in the South Pacific (where Texas sized

lightning storms are commonplace).

The whole thing is strictly from scrounge-ville and consists of a coax "Tee" connector, a few PL-259 connectors, a spark plug, a short length of No. 14 Nyclad magnet wire, and some copper tubing. As shown in the diagram, a convenient place (near the ground) is selected on the coax lead-in and the coax is clipped. Next, a PL-259 is connected to each of the two coax ends which you created. A "Tee" connector is then inserted between the two PL-259's.

Next, solder the No. 14 wire into the center connection of another PL-259. After that, drive the copper tube into the earth to a depth of at least 3 feet and then fit the bot-

by GILBERT OSMOND, 1W3324
casion to get a
ts of a lightning
Needless to say,
up like a giant
e solution to the
at my own stabend any money
ck learned while
ere Texas sized
complace).
y from scrounge"Tee" connector,
a spark plug, a
ad magnet wire,

tom of the spark plug snugly into the top end of the tube (make sure that the tubing you use is of sufficient diameter to receive the spark plug). The final connection is when you place the free end of the No. 14 wire to the top of the spark plug.

There are a number of these now in use in this area, although I suspect that there are probably 150 times as many in the South Pacific.

CB-DELITY

by MARK O. KRALJEVIC, 18B2326

The thought struck me one day that there might be some clever new use to which I could put my little 11 meter super-whizbang transceiver. Let's see, I had already worked it as a PA system, I had found that it was a dandy paperweight, and once in a while I found that it could pinch hit as a means of transmitting and receiving CB messages.

Having what was left of an ancient phonograph in the garage, I decided that it was time to see if I could get the rig to double as a phono amplifier, while still re-

taining its use as a transceiver.

There was, I found, a very simple way to accomplish this feat. This way was to run a simple connection from the phonograph pickup cartridge right into the volume control of the transceiver. Here is how this is accomplished; Under the chassis of the rig the volume control can be seen, with its associated on/off switch (which is mounted directly on the back of the volume control). There are three contacts on the volume control switch, with one of the end contacts going to a tube and the contact on the op-

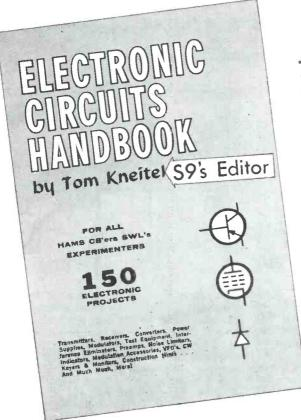
posite end going to an IF can.

Take a length of coaxial cable (RC-58/U or RG-59/U) and solder the center conductor to the volume control contact which goes to the IF can. Solder the braid of the coax to the chassis of the transceiver. Now mount an RCA phono plug on the rear of the transceiver chassis, connect the other end of the piece of coax, and you're all set to hook up your phonograph.

With the phonograph output plugged in here, turn on the transceiver and locate a relatively dead spot on the band (disconnecting the antenna helps if you live in a crowded area where there is no one particular channel in the clear). Now play the phonograph and, if you have wired up the thing correctly, you should be able to hear the phonograph through the CB rig, and be able to control its volume with the volume control.

Don't expect too much in the way of HiFi from this lash-up. I like to call my system "CB-delity," and its sounds surprisingly well.

PERFECT Holiday Gift



Here's just a sample of what you'll find in its chapters:

- · Mike preamps
- · Speech Clippers & Filters
- · Speech Compressors
- Novice Ham Transmitters
- VOX circuit
- · Walkie Talkie
- · 2 Watt CB Transmitter
- · Transmitting Tube Rejuvenator
- Code Practice Oscillators
- · Crystal Receivers
- · All-Band Receivers
- · Broadcast Tuner for CB Rigs
- · Receiver Preselectors
- · CB Preamplifiers
- · Noise Limiters
- · Q-Multipliers
- · Heterodyne Eliminator
- Weak Signal Detector
 - Modulation Indicators
- · Dummy Loads
- · Field Strength Meter
- · S-Meters
- · Line-Noise Filters
- . TVI Filters
- Mobile Unit Burglar Alarm
- · Schematic Symbols Chart

Here is the book we've all been waiting for! By "Mr. CB" himself, S9's Editor, Tom Kneitel, KBG4303. Tom has compiled a book which presents and discusses in detail 150 of the most often needed circuits around the shack. Beginners, old timers, Hams, and experimenters will find many valuable circuits for construction projects. There's even a chapter which tells how to make all construction projects "a snap." Here's a book which is a MUST for each and every CB'er, written by the leading authority on the subject! Get yours NOW!

COWAN PUBLI 300 West 43rd New York 36,	
Sirs: My check (Please send me book (cat. #12)	money order) for \$ is enclosed. copies of Electronic Circuits Hand-).
Name	
Address	
CityNew	Zone State York City Residents Add 4% Sales Tax

PRICE: \$3.00

RUSH YOUR ORDER TODAY

AVAILABLE

NOW!

When experience counts, it's \$9 every time!

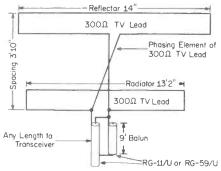
December 1963 • S9 • 29

A \$1.00 BEAM FOR 11

A SPOOL OF TV LEAD & A HUNK OF COAX

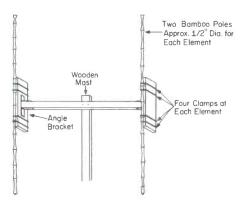
by PAUL MEYERHOFER, KHH4055

Some months back, I was informed by a very learned colleague that my tattered, but faithful 11 meter whip-on-the-roof was obsolete. This bit of wisdom, and the strong desire to be up to date, prompted much catalogue-paging in search of my "dream antenna," a beam. One was selected and ordered, but by then the "beam bug" had bitten me so hard that I just had to get some sort of "Mickey Mouse" beam on the roof to experiment with until the commercial model arrived. So a stack of ragged CQ Magazines came from the hall closet for hopeful inspection. Luckily, near the top was an issue with a description of a neat, and easily constructible, beam for the 10, 15 and 20 meter Ham bands. A few computations on the back of an old ACBA press release (had to steal it from the bottom of the bird cage) and I was certain that this little beam would be ideal for 11 meter use, providing 7 DB gain-about a 50% increase in groundwave coverage potential over my whip, and the beam's weight and size would allow use with a low cost TV rotor. But most interesting perhaps, was the fact that these advantages were available for as little as one dollar.



My computations determined that the reflector length (computed for the center of the band) should be 14 feet, the radiator 13 feet 2 inches, the spacing between elements 3 feet 10 inches, and the matching balun (to convert the 300 ohm antenna impedance to 75 ohms for use with coax) length 9 feet.

The construction of the antenna is simple. Bamboo rods carry the 300 ohm TV twin



lead elements, as shown in the construction diagram. The twin lead is fastened with electrical tape to the bamboo rods. However there should be at least two good coats of waterproof paint on the rods to lessen dielectric losses when the rods are wet or covered with snow. To hold the bamboo rods in position I used three pieces of ¾" x 1" x 24" pine, joined with 1¼" dime store brackets and 8 clamps. A U-bolt was used for the mast mounting. The hardware is worth about 40¢ and the lumber needn't be counted as any self respecting CB'er can beg it from a local lumber company scrap pile.

By the way, if you have difficulty in finding bamboo poles, you can use 3/8" dowl rods.

The feedline and balun were also taped to the construction.

Construction time, from start to finish was just a few hours (most of it spent waiting for the paint on the elements to dry, and, as a matter of fact, it was still tacky when it went up on the roof).

Refinements to this antenna are possible, but since excellent results were obtained here I applied "Meyerhofer's Law" ("Always quit while you're ahead") and left well enough alone. For the cost and construction involved this beam is surprisingly sturdy and efficient. So much so, that I eventually sold it to one of the members of our club when my commercial beam arrived.

S9

TR-70C

TWENTY-THREE CHANNEL MOBILE TRANSCEIVER

The TRAM TR-70C is a quality communications instrument, constructed to give you the ultimate performance in the mobile situation. An audio spotting system as sures you of "on-the-button" tuning of the entire citizen's band. Regardless of location, noise level or range, you can depend on your TRAM mobile to get through.



TWENTY-THREE CHANNEL BASE STATION

TR-27E



The TRAM 23 base station, renowned for its superior performance and dependability under the most exacting conditions, is now offered in an improved model, the TR-27E. In addition to the many features that are standard on all TRAM units, you will find:

- The "s" meter is now a D'Arsonval moving coil type with an illuminated panoramic scale, accurately calibrated to 60 db over \$9.
- · The cabinet now has an extra durable wrinkle finish.
- The 23 channel selector switch carries the channel number illuminated in the panel.
- The receiver overload characteristic is improved by 20 db.
- Adjacent channel rejection is improved by approximately 5 db.
- And in many other respects the overall excellence of TRAM equipment has been given extraordinary consideration and effort.

ALSO AVAILABLE:

TR-27D, 8 channel Base Station TR-70B, 8 channel Mobile

Transmitter

70% or <u>better</u> Transmitter efficiency provides 3.5 watts guaranteed <u>minimum</u> RF Output with 100% High Level Modulation. (Keyed Compression - Base Station)

Receiver

Sensitivity - .1 uv. for 300 milliwatts of audio Selectivity - 5 kc. 44 6 db. Adjacent channels 60 db. down Signal to Noise Ratio - .3 uv. for 10 db.

Winnisquam, N.H., 03289		
Please send by return mail at and specifications on TRAM	no obligation, detailed information Citizens Band equipment.	
Name	Call No.	
Street		
City	Zone	
-	2000	

P.O. BOX 187, DEPT. 12 B WINNISQUAM, N.H., 03289 TEL. 603-524-0622

S9 = more news, more authors, more value!

December 1963 • S9 • 31

Way-out new horizons for your base station signal!

Antenna Specialists proudly present

Model M-117 SUPE

that gives you at least 10%

Unprecedented 3.75 db. true omni-directional gain . . . minimum of 6 db. signal-to-noise improvement ... verified in comparative antenna farm and laboratory measurements!

Reach out like you've never reached before with the incomparable new SUPER MAGNUM Base Antenna! Verified omni-directional gain is 3.75 decibels over reference (standard true ground plane antenna) - an actual 10.3% improvement over the best competitive omni antenna on the market! Equally important is the SUPER "MAGGIE'S" tremendous signal-to-noise improvement of 6-20 db., giving you the cleanest reception possible as well. Easy as a Magnum (and that's the easiest!) to assemble. quick to install, with all the great quality features and lifetime construction that have made its pamesake the most popular CB base antenna in the world by far. See the magnificent new SUPER MAGNUM today!

> full 1/2-wave "solid state" radials for maximum RF decoupling!

We simply mean solid aluminum, 108" radials (four of 'em!) for maximum RF decoupling of radiator, easiest nstallation — and greatest load bearing.



3 MAGNUM

MORE TRUE GAIN

citizens band base station antenna

than any other omni-directional CB base antenna made!



new "stati-lite" noise reducer!

Drastically reduces receiver noise by continuous dissipation of static discharge. Exclusive orbital design — no pointed ends to create sparking.



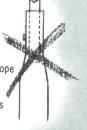
super "Power-Play" transformer!

Super-heavy coil permanently encased in water-proof, rugged plastic housing. Forward power measurement: full five watts. VSWR: a fabulous 1.17 — best by far! Heavier mounting hardware takes masts up to 1½"!



far more rugged construction!

Over twice the contact area at te escope joints (no swaging!) — far stronger. Heavier-gauge seamless tubing than any other brand. Screws on both sides for firm electrical connection.



TURN YOUR MAGNUM INTO A **SUPER MAGNUM** IN 15 MINUTES — GET 3.75 TRUE DB. GAIN!



Complete conversion kit contains four 108" radials; "Stati-lite" Noise Reducer and all hardware.

See your DB dealer (oops! we mean CB!) for all the facts today!



antenna specialists co.

12435 Euclid Ave., Cleveland, Ohio 44106 Export Div. 64-14 Woodside Ave., Woodside 77, N. Y

® Stripes of Quality

CARD

SWAPPERS UNLIMITED

2Q1011 2Q1911 2Q2301 2Q6776

500577

This month we have a request from Bill Jones. KBA8553, Putnam, Conn. Bill wants to know why we don't offer awards such as PX-125, PX-150, etc. We would if we thought that anybody out there in CB Land could qualify for it. Bill also asks if it is necessary to list all your cards if you are going in for the next step in an award. For instance, if somebody qualifies for PX-75 and then wishes to try for PX-100, would they have to write out the original 75 cards all over again? The answer is "no," we will accept the PX-75 award as qualification towards the PX-100 award. Likewise, any other awards may be used to apply for graduated awards of the same general type (SSC-1 for SSC-2, etc.). By the way. Bill received 800 cards from having his name in the September issue.

The fellows and gals who received QSL Swappers' Awards this month are:

The fellows and gals who received QSL Swappers' Awards this month are:

SACA #8 Ed Gruber, KIC4127, Horseheads, N. Y. #9 Seth Paull, KBC8691, Bristol, R. I. #10 Louis Lamanna, KID1431, Pitts., Pa. #11 Jack Washington, KID1889, Pitts., Pa. #12 Joan Webster, 19W9480, Romulus, Mich. #13 L. D. Davis, KDD4342, Marion, N. C. PX-25 #38 Greg Smith, KFA0763, Glendale, Calif. #39 Barry Schaffer, KBG8599, New York, N. Y. #40 James Upton, KCC3964, Allentown, Pa. #41 Calvin Hibbs, KH84523, Sturgis, Ky. #42 Jeffrey Weiss, KBI3023, S. Orange, N. J. #43 R. DeShong, KCI0448, McConnelsburg, Pa. #44 Harold Channell, KCF1224, Alexandria, Va. #45 James McClure, KHI2703, Yawkey, W. Va. #46 Bill Siefkin, KFA0753, Glendale, Calif. #47 George Kaneshige, 21W0225, Honolulu, Hawaii #48 James Greaser, KFD1330, Hanford, Calif. #49 Bob Guma, KEB0400, New Orleans, La. #50 L. D. Davis, KDD4342, Marion, N. C. #51 Bob Wallenburg, KEA2853, New Orleans, La. #52 Casey Durso, 1202962, Santa Clara, Calif. #54 Wayne Stroh, KHB2858, Avilla, Ind. #55 Arno Feltner, KED0775, New Braunfels, Tex. #56 Guy Jackson, Jr., KDD3451, Atlanta, Ga.

PX-50 #27 Sheldon Marion, Richmond, Va. #28 Calvin Hibbs, KHB4523, Sturgis, Ky. #29 Raymond DeShong, KIC0448, McConnelsburg, Pa. #31 Marshall Britt, Sol1803, Matthews, N. C. #33 George Kaneshige, 21W0225, Honolulu, Hawaii #34 Greg Smith, KFA0763, Glendale, Calif. #33 L. D. Davis, KDD4342, Marion, N. C. #35 Bob Wallenburg, KA2863, New Orleans, La. #37 Bob Pacheco, KFD2078, Santa Clara, Calif. #38 Wayne Stroh, KHB2858, Avilla, Ind. #35 L. D. Davis, KDD4342, Marion, N. C. #38 Bob Pacheco, KFD2078, Santa Clara, Calif. #38 Wayne Stroh, KHB2858, Avilla, Ind. #33 L. D. Davis, KDD4342, Marion, N. C. #38 Bob Pacheco, KFD2078, Santa Clara, Calif. #39 Wayne Stroh, KHB2858, Avilla, Ind. #31 James E. Miller, KHC1006, Mattoon, III. #14 L. D. Davis, KDD4342, Marion, N. C. #15 Bob Wallenburg, KD225, Honolulu, Hawaii #13 James E. Miller, KHC1006, Mattoon, III. #14 L. D. Davis, KDD3421, Atlanta, Ga. PX-75 #9 Marc Joondeph, KBG93040, Ridge

#6 George Kaneshige, 21W0225, Honolulu, Hawaii #7 L. D. Davis, KDD4342, Marion, N. C. MSA #4 George Gruber, KC14126, Horseheads, N. Y. #5 L. D. Davis, KDD4342, Marion, N. C. SSC-1 #5 Ed Gruber, KIC4127, Horseheads, N. Y. #6 Raymond DeShong, KIC0448, McConnelsburg, Pa. #7 L. D. Davis, KDD4342, Marion, N. C. SSC-2 #2 L. D. Davis, KDD4342, Marion, N. C. SSC-6 #1 Dan Gutherie, KDB1435, Spruce Pine, N. C.

You probably qualify for one or more of these snazzy 3-color award certificates. Want to get a free copy of the rules? Send your name and address, together with a stamped, self-addressed envelope to: Swappers' Awards, S9 Magazine, 300 West 43rd St., New York, N. Y. 10036.

If you want to be listed as a swapper in the February S9, send us your card (no letters please) by December 12.

Here are the December swappers:

are the December 12.

are the December swappers:

Jim Mott, 40 Narragansett Ave., Wakefield, R.I.
Costas Broutzas, 86 W. Rosemont Ave., Manchester, N.H.
Tom Howarth, 52 Lincoin St., Esmond 17, R.I.
George Brown, 24 Van Buren Ave., Norwalk, Conn.
Howard Gokey, 315 Riverside Ave., Torrington, Conn.
Gerry Lecours, 34 Bridge St., Monson, Mass.
Arthur Hamm, Church St., Philmont, N.Y.
Les Strassman, 530 Olive Terr., Union, N.J.
William Plog, 11 Gould Rd., Centereach, L.I., N.Y.
Al Augustyn Jr., 2029 Caroline Ave., Linden, N.J.
Bernie Pinkard, 61 Norwood Ave., Linden, N.J.
Bernie Pinkard, 61 Norwood Ave., Terryville, N.Y.
John Krejc, 60 Division, Garfield, N.J.
Bert Endress, 161 East 4th St., Cliffon, N.J.
Walt Drake, 229 Wynnewood Ave., Lansdowne, Pa.
Fred Harris, Rt. 3, Gate City, Va.
Bobby Morehead, Rt. 2, Shelby, N.C.
Lester Wycoff, P.O. Box 92, Marmaduke, Ark.
Ralph Tucknies, Rt. 1, Booneville, Ark.
Chuck Holt, 426 Main St., El Segundo, Calif.
Roger Ledig, Rt. 2 Box 189, El Centro, Calif.
Jim Conner, 2293 Alberta Dr., Napa, Calif.
Ralph Sorensen, P.O. Box 131, Bay City, Wisc,
Jack Doggert, 8060 Dema Dr., Des Moines, Iowa
Jack Schaaf, 1300 E., 65 No., Kansas City, Mo.
A. Polley, 1608 East Nevada, Marshalltown, Iowa
Jack Bosgert, 8060 Dema Dr., Des Moines, Iowa
Jack Schaaf, 1300 E., 65 No., Kansas City, Mo.
A Polley, 1608 East Newada, Mar 107315 1W1619 1W7223 2Q0602 2Q0920 2W4586 2W9623 3W2369 6W2675 BW 0820 8W 0821 11Q0676 11Q2237 12W1890 16Q1960 17Q1339 17Q3732 17Q3947 18A4352 18 80339 18Q3647 18Q0434 18Q9633 18W3782 19A5964 19Q1001 19Q4389 19Q7698 19Q9941 19W3804 19W4980 20Q5576 20W4590 21W0225 24W 0566 KBA0105 KBA4936 KBA5557 KBA6387 KBA8553 KBA8595 KBA8788 KBA9566 KBC0209 KBC0670 KBC1024 KBC2451 KBC2969 KBC2994-3 KBC3484 KBC6087 KBC6415 KBC6617 KBC7505 KBC8446

KBC8691 KBG1130	Seth Paull, 701 Hope, Bristol, R.I.	
KBG1441	John Flynt, 3441 Jackson Ave., Wantagh, L.I., N.Y. Ben Majka, 137 Stanley Dr., Centereach, N.Y. Ed Orisak, Walnut Ave., Box 55, E. Norwich, N.Y.	HY-GAIN FOR CB
KBG3153 KBG3659	Ed Orisak, Walnut Ave., Box 55, E. Norwich, N.Y. Marvin Badler, 310 Windsor Place, Brooklyn, N.Y.	
KBG3817	Paul Calderio, 199 Lincoln Place, Garfield, N.J. Tom Kneitel, 300 West 43rd, New York, N.Y.	WITH A HOLIDAY BONUS!!
KBG4303 KBG4657	Tom Kneitel, 300 West 43rd, New York, N.Y.	
KBG4952	Fred Wuthrich, 64 Camp St., Sidney, N.Y. Al Aronowitz, 91 Haussler Terr., Clifton, N.J.	****
KBG5752 KBG6474	Art Kisselburg, 11 Brick Row, Athens, N.Y. Maureen Ackermann, P.O. Box 219, Shrub Oak, N.Y.	MODEL CLR II (ALL NEW-HIGH STRENGTH)\$29.97
KBG8950	Donald Meverback 2524 E Second Brooklyn N Y	plus Double Bonus; 1. 50 ft. RG-8u Foom Cable
KBI1163 KBI1168	Ruth Wuthrich, 64 Camp St., Sidney, N.Y. Benjamin Levine, 574 Georgia Ave., Brooklyn, N.Y. Earl Kirn, P.O. Box 666, Port Ewen, N.Y.	2, \$2.95 CB Mobile Handbook
KBI1456	Earl Kirn, P.O. Box 666, Port Ewen, N.Y.	 MODEL GCLR II — GOLDEN COLINEAR (ALL NEW HVY DUTY) \$39.95
KB13589 KB13603	Roy Overbaugh, 542 Vischer Ave., Schenectady, N.Y. Charles Nelson, 881 Saratoga Ave., Brooklyn, N.Y.	plus double Bonus: 1.50 ft. RG-8u Foam Cable
KBI4170	Louis Bonanta 270 Walton Ave S Openso N I	2. HPF — High Poss Filter
KBI5302 KBI5577	Pat Overbaugh, 542 Vischer Ave., Schenectady, N.Y. Bob Ellmer, 71 Main St., Millburn, N.J.	MODEL 115-B = 5-ELEMENT BEAM (10 TIMES POWER INCREASE) \$69.95
KB16584		
KCC0599 KCC1578	Rajph Herr, 508 Fremont, Lancaster, Pa. Don Davis, 1013 N. Clayton, Wilm, Del. Jim Mansfield, 103 Stamm Blvd., New Castle, Del.	plus Double Bonus: 1, 100 ft, RG-8u Foam Cable
KCC1998	Jim Mansfield, 103 Stamm Blvd., New Castle, Del.	2. \$2.95 CB Mobile Handbook
KCC2384 KCC2467	Walt Fisher, 930 N. Plum St., Lancaster, Pa. Harry Bowen, 85 Delaware Ave., Penns Grove, N.J. Ginger Mansfield, 103 Stamm Blud, New Castle, Del. Frank Lake, 1101 Laurel Rd., Beverly, N.J.	• MODEL 113-B — 3-ELEMENT BEAM (8 TIMES POWER INCREASE) . \$31.50
KCC2653	Ginger Mansfield, 103 Stamm Blvd., New Castle, Del.	plus Double Bonus: 1. 50 ft. RG-8u Foom Cable
KCC3224 KCC3541	Bob Haves, 1101 Laurel Rd., Beverly, N.J. Bob Haves, 1109 Prospect Ave., Bellefonte, Wilm. Del.	2. \$2.95 CB Mobile Handbook
KCC3964	Frank Lake, 1107 Laurel Rd., Beverly, N.J. Bob Hayes, 1109 Prospect Ave., Bellefonte, Wilm, Del. Jim Upton, 827 N. 10th, Allentown, Pa. David Ball, 7924 Rugby, Philadelphia, Pa. Barbara Woodring, 4100 Verona Dr., Klair Estates, Wilm, D. Virginia Lake, 1101 Laurel Rd., Beverly, N.J. Norman McFadden, 124 Meadowburn Lane, Media, Pa. Cladus Wilms. Soundawn Pd. Media et al.	
KCD0207 KCD0627	Barbara Woodring, 4100 Verona Dr., Klair Estates, Wilm, D	
KCD0851 KCD1490	Virginia Lake, 1101 Laurel Rd., Beverly, N.J.	HY-GAIN TOPPER SERIES OF TOP-LOADED WHIPS
KCD1808		(Combination Offer — with CBC (AM-CB Coupler) by Command)
KCD1888 KCD2124	Norwood Fowler, 833 Delview Dr., Folcroft, Pa. Bud Thomas, Box 27, Blain, Pa.	MODEL TLWR — OMNI-TOPPER — ROOF MOUNT\$11.97
KCD2249	Frank Dowler Jr., 5144 Whitehall Dr., Clifton Hgts, Pa.	TLWR plus CBC COUPLEROnly \$14.47
KCD2649 KCF0329	Jack Dagui 25 Dunginame Dr. Coventry New Castle Del	MODEL TLWM SINGLE HOLE — TOP MOUNT
KCF0823	Willie Lindsey, 2 Pershing Ave., Glen Burnie, Md. Jim Cross, 755 S. Potomac St., Hagerstown, Md.	TLWM plus CBC COUPLEROnly \$11.45
KCF1224 KCF1781	Jim Cross, 755 S. Potomac St., Hagerstown, Md. Harold Channell, 306 East Duncan Ave., Alexandria, Va. Reggie Martin, 124 Scott Dr., Manassas Park, Va. Ken Ermer, 924 N. Marlyn Ave., Baltimore, Md. Paul Kline, 308 Vale St., Hagerstown, Md. Lew Reinberg, 4118 Kathland Ave., Baltimore, Md. Maggie Darby, 243 Lincoln Ave., Salisbury, Md. Bill Galliher, Box 494, Saltville, Va. Ben Jones, Rt. 2, Winston Salem, N.C. Jack Burk, 505 Fort Bangch Rd. Pagrashurg, Va.	MODEL TLW-TM — TELESCOPING TLWM ANTENNA
KCG0700	Ken Ermer, 924 N. Marlyn Ave., Baltimore, Md.	TLW-TM plus CBC COUPLEROnly \$11.45
KCG0769 KCG0774	Paul Kline, 308 Vale St., Hagerstown, Md.	MODEL TLW WHIP ONLY — STANDARD ADAPTOR 5 6.96
KCG1437	Maggie Darby, 243 Lincoln Ave., Salisbury, Md.	TLW plus CBC COUPLER
KC12621 KC14043	Bill Galliher, Box 494, Saltville, Va. Ben Jones Rt. 2 Winston Salem N.C.	MODEL TLWT — TELESCOPING TLW ANTENNA
KC16123		
KCI6637 KCJ0456	Bill Wynne, 2619 South Alston Ave., Durham, N.C. Harry Alvis, Lake Court Ave., Lynchburg, Va.	TLWT plus CBC COUPLEROnly \$ 9.70
KCJ2269	Frank Anderson, 73 Bishop Ave., Danville, Va.	
KCJ2292 KCJ3489	Hazel Stubbs, P.O. Box 1076, Rockingham, N.C. Tom Marvin, 3207 Garland Ave., Richmend, Va.	The same of the sa
KCJ3695	Jack Shortt, 1511 Cottage Lane, Lake Charles, La. Aubrey Breen, 1510 Briarfield Rd., Hampton, Va.	HY-GAIN CB ACCESSORIES:
KCJ4759 KCJ5092	Aubrey Breen, 1510 Briarfield Rd., Hampton, Va. Doug Paynter, 1011 East Jefferson, Charlottesville, Va.	HY-GAIN HY-LITE — "ON-THE-AIR" INDICATOR Only \$ 8.95
KDB1044	Doug Paynter, 101 East Jefferson, Charlottesville, Va. Richard Davis, P.O. Box 1524, Columbia, S.C. Daniel Guihrie, Box 362, Spruce Pine, N.C. John Dillard, 202 E. Commercial Ave., Monterey, Tenn. Howard Tripp, 1821 Reynolds Ave., Charleston Hgts, S.C.	MODEL BPR — STAINLESS STEEL BUMPER MOUNT Only 5 6.57
KDB1435 KDB3123	John Dillard, 202 E. Commercial Ave., Monterey, Tenn.	MODEL JM JIFFY BODY MOUNTOnly \$ 3.15
KDB4538 KDB6242	Howard Tripp, 1821 Reynolds Ave., Charleston Hgts, S.C.	(Mounts in trunk groove, door edge, hood groove, etc.)
KDB7538	Mac McCauley, Weaver, Ala. W. Mays II, 1221 9th St., Augusta, Ga. Ralph Scott, 918 West Howell, Hartwell, Ga.	MODEL DCGK — HY-GAIN'S UNIVERSAL STATIC ARRESTER. Only \$ 1.65
KD B7758 KD B8688	Ralph Scott, 918 West Howell, Hartwell, Ga. J. T. Bragg, Box 243, Crossville, Tenn.	
KDB9391	Carl McIntyre, Rt. 2 Box 196B, Cherryville, N.C. Red Howard, 336 Meridian Ave., N. Augusta, S.C.	
KDD0309 KDD0550	Red Howard, 336 Meridian Ave., N. Augusta, S.C. George Hoover, P. O. Box 86, Polkville, N.C.	PHASE 'EM FOR GREATER RANGE
KDD0748	Mike Iones 711 Bollingwood Pd Aikon S.C.	WITH HY-GAIN'S REVOLUTIONARY CO-PHASER!!!!!!
KDD0847 KDD0969	Harold Shavin, P.O. Box 436, Summerville, Ga. Sonny Mock. 930 Walker St., Augusta, Ga.	Double Your Effective Radiating Power with Two Colinears
KDD1439 KDD2019	Wayne Cash, 521 South St., Erwin, Tenn.	and Hy-Gain's Co-Phoser.
KDD2019	Tom Watson, 502 S. Plymouth Rd., Huntsville, Ala.	ADD ONE CLR II COLINEAR ANTENNA to your present Colinear \$29.97
KDD2257 KDD3270	Wayne Cash, 521 South St., Erwin, Tenn. Robin Miller, 640 Durrett Dr., Nashville, Tenn. Tom Watson, 502 S. Plymouth Rd., Huntsville, Ala. James Lee, 1016 21 Aye., Tuscaloosa, Ala. Johnie Trawick, 708 Hull, Ozark, Ala. Joshavin, P.O. Box 436, Summerville, Ga. Guylarkean, L., 1420 Brook Valley in, Atlanta, Ga.	ADD HY-GAIN'S NEW CO-PHASER\$14.95
KDD3380	Jo Shavin, P.O. Box 436, Summerville, Ga.	• ADD A GIANT BONUS OF 100 FT. RG-8u FOAM COAXIAL CABLEBonus
KDD3451 KDD4060	Mike Fitzgerald 421 West Outer Dr. Oak Ridge Tenn	YOUR TOTAL
KDD4342	L. Davis, 826 Tate St., Marion, N.C. Faye Smith, 601 7th Ave., Athens, Ala.	
KDD4500 KDD4800	Faye Smith, 601 7th Ave., Athens, Ala. James Vickery, 309 Vickery, Hartwell, Ga.	
KDD5488	James Vickery, 300 Vickery, Hartwell, Ga. Syble, Howard, 336 Meridian Ave., N. Augusta, S.C. Bob Beans, 13 Butler St., Rome, Ga.	COMPLETE DATA AVAILABLE ON ALL HY-GAIN ANTENNAS!!!!!
KDD5502 KDD5848	Bob Beans, 13 Butler St., Rome, Ga. Jerry Scott Rt 1 Toccoa Ga	Check items wanted. Return ad ar order with check or money order.
KDD5936 KDD6136	Jerry Scott, Rt. 1, Toccoa, Ga. Sam Blackwell, 12 Washington Ave., Asheville, N.C. Donald Davis, 103 Kathleen Pk., Marion, N.C.	Include pastage, excess refunded. 50¢ service an orders under \$5.00.
KDD6136 KDD7143	Georgia Cash, 521 South St., Erwin, Tenn,	Beams and large antennas shipped Roilway Express. 50% deposit on
KDD8765 KDD9108	John Johnson 8031 Asheville Highway Spartanburg S.C.	
KDH0242	Brobson Lutz, 1205 Levert Ave., Athens, Ala. Jim Prideaux, 2535 9th Ave. W., Bradenton, Fla.	C.O.D.'s. Send for latest Grove catalog.
KDH1201		CB DEALERS: Write for Quantity Prices.
KDH1611 KD10770	Ethel Coupland, 1121 Dove Dr., Orlando, Fla. Charles Clayviellie Jr., Rt. 1 Box 16, Niceville, Fla. Earl Davis, P.O. Box 687, Gainesville, Fla.	
KD11206 KD11736	Earl Davis, P.O. Box 687, Gainesville, Fla.	
KD12362	Lew Shacklee, 301 Cortez Rd. E., Bradenton, Fla. Bill Viehman Jr., 2307 Raehn Ave., Orlando, Fla.	I
KD12568 KEA2368	Bill Viehman Jr., 2307 Raehn Ave., Orlando, Fla. Dan Henry, Rt. 2 Box 28-1, Ocaia, Fla. Cox Fulmer, 4407, Flysse Way, Penacola, Fla.	GROVE ELECTRONIC SUPPLY CO.
KEA2853	Coy Fulmer, 4407 Ellysee Way, Pensacola, Fla. Bob Wallenburg, 4911 Western, New Orleans, La. Joseph McKee, 300 Nonnamaker Dr., Fayetteville, Ark.	4115 W. Belmont Ave. Rush items checked
KEB2043 KEB2460	Joseph McKee, 300 Nonnamaker Dr., Fayetteville, Ark.	Chicago, III. 60641 Send New Giant 1964 Catalog
KEB2565	John Pfeiffer Jr., 1257 E. Avery, Pensacola, Fla. Dick Womelsdorff, 2408 Stanton St., Lake Charles, La.	Sold 100 Class 1704 Cololog
KED1495 KEE0134	H. Stiers, P.O. Box 443, Kemah, Texas Chuck Oliver, 7703 Junior, Houston, Texas	Name
KEE0592	Bernard Whittle, 1306 East 27, Bryan, Tex. Robert Stubbs, P.O. Box 2624, San Antonio, Tex.	110110
KEE1092 KEE1423	Robert Stubbs, P.O. Box 2624, San Antonio, Tex. Terry Whittle, 1306 East 27th Bryan Tex	Address
KEE1484	Terry Whittle, 1306 East 27th, Bryan, Tex. Joe La Rue, 118 Watson Lane, Bryan, Tex. Walter Young, Box 732, Wharton, Tex.	Address
KEE1505 KEG1327	Fred Hout, 5620 Watauga Dr., Keller, Tex.	7 0.
KEH0131 KEH0221	Fred Hout, 5620 Watauga Dr., Keller, Tex. Richard Cline, 915 S.E. 1 St., Mineral Wells, Tex.	City Zone State
DE110661	Texas Catfish, P.O. Box 9345A, Ft. Worth, Texas	

Spud Murphy, P.O. Box 44, Plainview, Tex.
Ralph Wailis, P.O. Box 378, Bartlesville, Okia.
Peggy Wallis, P.O. Box 378, Bartlesville, Okia.
Davis Fair, 1911 Vincent, Brownwood, Texas
Larry Goldberg, P.O. Box 3571, Van Nuys, Calif.
Ed Gagnon, P.O. Box 203, Wildomar, Calif.
Gerald Gibert, Box 142, Whiteman AFB, Mo.
Frank Neal, 220 T. St., Bakersfield, Calif.
Gerald Gibert, Box 142, Whiteman AFB, Mo.
Frank Neal, 220 T. St., Bakersfield, Calif.
Gill, Greg Smith, 1232 Graynold Ave., Glendale, Calif.
Gers Smith, 1232 Graynold Ave., Glendale, Calif.
Carry Merritt, 5303 Penfield, Woodland Hills, Calif.
V. Ashley, Box 851, East Las Vegas, Nevada
Jane Hintz, P.O. Box 4, Atwater, Calif.
Fred Maxwell, 124 Scenic Way, Vallejo, Calif.
Jack Brown, 6224 Larry Way, North Highlands, Calif.
Dan Watrous, 211 Portola Way, Tracy, Calif.
Vic Naglik, 699 Clubhouse Dr., Aptos, Calif.
Jean Conner, 2293 Alberta Dr., Napa, Calif.
Elmer Lindquist, 4003 E. 14th St., Vancouver, Wash.
L. S. Knowlton, White Salmon, Wash.
Albert Belles, Cook, Washington
John Trago, R. R. 1 Box 74, Willamina, Oreg.
Winona Vandervest, 211 E. Monico St., Rhinelander, Wisc.
Earl Hintz, P.O. Box 4, Atwater, Calif.
Wayne Tysver, 401 Cecil Ave., E. Fergus Falls, Minn.
David Radrinski, Rural Rt. 1, Rhinelander, Wisc.
Joyce Tysver, 401 Cecil Ave. E., Fergus Falls, Minn.
Bob Vandervest, P. O. Box 41, Rthelander, Wisc.
M. Pickens, 4032 12th Ave. S., Minneapolis, Minn.
John Moore, 2017 S. 107 St., Omaha, Nebr.
Jack Schaaf, 1300 E. 68 No., Kanasa City, Mo.
Carl Paulston, Rt. 1, Ft., Crook, Nebr.
Ida Polley, 1608 East Nevada, Marshalltown, Iowa
Arlene Doggett, 8080 Denna Dr., Des Moines, Iowa
Bill Roney, Lot 31 Pine St., Andrews A.F.B., D.C.
John Mailey, Box 312, Two Rivers, Wisc.
Bing Risley, R.F. D. 4, Mt. Carmel, Ill.
Join Stokes, 512 E. Williams St., Lebanon, Ind.
Claudia Malley, P.O. Box 312, Two Rivers, Wisc. KEH0325 KEH2042 KEH3926 KEH4108 KEJ1462 KEJ1690 KFA0669 KFA0753 KFA0763 KFA4192 KEC1671 KFC4494 KED0130 KFD3638 KEE0851 KFF130 KFG1204 KGF1247 KGE1613 KGE2311 KGF0559 KGF0626 KGH0731 KGH1666 KGH2155 KGH4099 KG10466 KG13013 KG14987 KG15771 KHAD395 KHA3225 KHA5527

KHA5770 KHA5784 KHA6702

KHA7385

KHA8376

KHAR748

KHB2113

KHB3435

KHC1006

KHC1123

KHC1455

KHC1607 KHC1936

KHC2581 KHC4217 KHC4225

KHC5262

KHC5371

KHC6697

KHC7022

KHC7850 KHC8267

KHC9072 KHC9167

KHD0231

KHG0236

KHG1697

KHG2492 KHG4493 KHG5796

KHG6668

KHG7520

KHG769

KHG8600

KHG9779 KHH1585 KHH1667 KHH2049 KHH3318

KHH4313 KHH4415 KHH4490 KHI 1458 KH11889 KHT2136 KHI2703 KH13547 KH13751 KHI4276 KHI5455

KH16684 KH17349

KH19185 KH19405 KHJ0748

KHINGES

KHJ 0965 KHJ 1415 KI C0172 KI C0517 KI C1183 KI C2553 KI C2583 KI C2881

KIC3500 KIC4702 KIC5174 KIC6623

KID0007

KID0343 KID0802 KID0918 KID1299 KID 1328 KID1405 KID1889

KID2220

KTD2617

KID3472

KID4375 KID4446 KID5905 KID6092

KID6094 KID6404

KID6908 KJF0163 XM11-506 XM11509

XM11958 XM111172 XM13500 XM34079

XM41831 XM41964 XM11808

XM11979 YY5-179



TRURITE SERVICE

Your full time CB & Business Radio House, RD #1, Trenton Road, Utica, N. Y.

QUE TOUR DE LE CONTRACTION DE LA CONTRACTION DE SALES & SERVICE

ECI · Sonar · Regency Polytronics • Trio Courier

XMAS SPECIAL FOR S9 READERS

• 10 Channel xtal bank, will work in grounded or jungrounded sets. Only \$6.95 if you enclose the \$9 symbol from page 2 of this issue. Sent postpaid.

Hours: M-F 10 A.M.-11 P.M., Sat, 10 A.M.-6 P.M.

Call us: KB|5446, Monitor 14 Land line: 516-LO-1-1055

KBG ELECTRONICS

16 W. Merrick Rd. Valley Stream, L. I., N. Y.

Out of town CBers—Buy by mail, our prices make monkeys out of everyone else. Write or call for quotes! CONTRACO DE CO



FOOP G

FOOP may not mean anything but we got you to look at our ad for wild, willd QSL cards. Four wacky styles, only \$1.00 per 100 cards, \$2.00 for 250, \$3.50 for 500. Add 10c per 100 cards for postage. Add your own call letters and you're in business. Samples, 10c,
Nussbaum 1440A - 54th Street 8'klyn 19, N.Y.

North.263 WPE6EVJ Cent. 1490

S9 = more news, more authors, more value!



SHOWN ACTUAL SIZE

MOST VERSATILE NEWEST

MOST POWER OUT!



at your distributor's See "Messenger III" or write for full color literature.



about what a Citizens Band unit should offer! Tiny, all transistor, it's Other transistor-type units equalled but didn't exceed the performance The 11 Channel "Messenger III" will change every idea you ever had really quiet, really hot! Interchangeable for base or mobile-use it as a full 5-watt battery powered portable pack set or a 3-watt PA system. of tube-type units—but the "Messenger III", with an aero-space tran-

extended range with your initial settings. Furnished with dynamic microphone with "full-grip" push-to-talk bar. Full line of accessories available for selective sistor developed for the "Relay" communications satellite, delivers more power provides excellent spurious and image rejection. Set-and-forget "Volume" and "Squelch" controls make it possible for the first time to work "close-in" or at output with maximum legal input! Double conversion receiver with high 1st IF calling, portable field pack, or public address use! Catalog No.

\$189.95 \$29.95 250-823-1 AC Power Supply 242-150 "Messenger III"

COMPANY Waseca, Minnesota E. F. JOHNSON ® 7012 Tenth Ave. S. W.

Is it time to renew your S9 subscription?

NUVISTAPLUGPRESELECTOR

NO, IT'S NOT A NEW DISEASE,

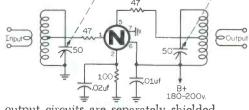
IT'S LOW NOISE 11 METER PRESELECTOR

by PHILIP NOLAN, KEA2905

In response to practically no requests from fellow CB'ers I have designed an 11 meter preselector which uses an ultra lownoise Raytronics Nuvistaplug cascode amplifier. The Raytronics Nuvistaplug is a 2 Nuvistor plug-in unit which is designed to replace most 7 pin miniature pentodes in RF amplifier circuits. See page 15 of the November, 1962, issue of S9 for details of this unit.

The unit used in this circuit was a model 62 Nuvistaplug, which is available from many local parts shops or from Raytronics, % S9 Magazine, 300 West 43rd Street, New York, N. Y. 10036. The Raytronics Nuvistaplug costs \$19.95.

Both input and output circuits are tuned by a 50 mmf midget variable capacitor (Hammarlund type MCD-50-M). Input and



output circuits are separately shielded.

Both the input and output circuit coils are wound on 11/8" ceramic forms and consist of 8 turns of #20 DCC spaced 7/8" and center tapped. Input and output links are 2 to 21/2 turns on the cold end of each coil. A 10K pot may be inserted in series with the 100 ohm resistor for a gain control.

The unit is connected between the receive side of the transmit/receive relay and the grid of the RF amplifier ("front end") tube of the transceiver, with the input end of the

unit towards the relay.

Here's an interesting experiment you can try if your set uses any of the following tube types in the front end: 6AH6, 6AK5, 6BH6, 6CB6, 6CE6, 6CF6, 6DC6, 6DE6 or 6BZ6. You can remove this tube, insert it in the Nuvistaplug preselector, removing the Nuvistaplug and placing it in the receiver's tube socket. You might get such good results that you can leave the circuit connected in this manner.

If you are CB'ing on a budget and don't want to invest in a Nuvistaplug, you can build the circuit without a Nuvistaplug; substituting any of the foregoing tubes in its place. You won't have the advantages of the low noise characteristics of the Nuvistaplug but you will give your receiver considerably more "soup."



WITH NEW LINEAR R.F. AMPLIFIER



Now you can receive and call from greater distances with a stronger signal. Together with Sonar BR-20 Business Radio or any other transmitter capable of 1-10 watts drive you will be able to communicate with ease. Designed for top performance and de-pendable service when you need it. This power packed matching BR-21 has features to spare: 1-10 watts R.F. to operate • automatic standby/transmit keying • covers entire 25-50 MC range • Forced air cooled for continuous duty • Weight, 12 lbs. • Size: 4¾Hx8¼Wx10¼D. • Increased range for low power base stations and mobile*

BR-21 Linear R.F. Power Amplifier complete with co-axial cable and connectors \$15950 *available for 12V at a slightly higher price

SONAR RADIO CORPORATION 73 Wortman Avenue Brooklyn 7, New York

CB IN MASSACHUSETTS

Globe, Pearce Simpson, Utica, ECI-Courier, Dewald, Cadre. Service and installation work close by Cadre. Service and installation work close by.
Wholesale and retail. 1W2538 standing by channel
6. Drop by 9-5:30 Mon. to Saturday.
BURNS ELECTRONIC SUPPLY CO.

349 Kempton Street New Bedford, Massachusetts

00

THE COAXIAL "STRIPPER"

IS IT THE WORLD'S SIMPLEST CB ANTENNA?

by AL BORAK, 6W6328

What with CB'ers always on the move, taking rigs along on business trips, vacations and the like, it seemed to me that there should be an ultra-simple, ultra-compact, ultra-transportable type of CB antenna which could be homebrewed and then chucked in the car's trunk for use when necessary. Here it is, I call it the "Stripper" coaxial antenna.

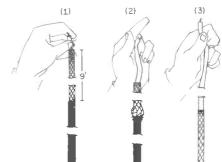
The "stripper" is essentially a quarterwave radiator extending above a quarterwave "skirt." The latter acts as the remaining half of a dipole and at the same time does an excellent job of preventing radiation from the coaxial feedline. It is also well known as a low-angle radiator.

Although most coaxial antennas require considerable machine work I was inclined to think that the same radiation efficiency could be obtained from a simple variation of the main idea. I used RG-8/U cable to make up both the transmission and the radiating element.

To construct an antenna of this type, begin by measuring 9 feet. This will be used as the radiator. Strip the black outer covering off the cable and then push the copper braid back down over the remaining coaxial cable, this then becomes the "skirt." You will notice that with the black outer coating stripped off the coax, the copper braid is able to expand in diameter when it is squeezed lengthwise. When pushing the braid over the remaining coax, it will be necessary to expand it in this manner so that it can be easily "peened" back. See accompanying illustration. I found that best results were obtained when the radiator measured 8 feet 7 inches.

When purchasing the RG-8/U, check to see that the type which you will use does not have the "soft" type of center insulation. The braid adheres to this stuff and makes "peeling back" the braid a little ticklish.

The problem of supporting this type of antenna is left to you with a few thoughts which may be of some help. We started at the ground end of a discarded telephone pole. The antenna was then simply taped to the side of the pole using Scotch electrical tape. Make certain that the top of your antenna does not extend more than 20 feet above the ground in such an installation.



If you want, you can place a glass insulator at the top end of the "Stripper" and hang it from a tree or other object—however if this method is used you will have to cut your radiator an inch or two longer to have some wire to "waste" wrapping around the insulator.


NOW! THE FIRST "UNIVERSAL" SHIELDING KIT FOR AUTOMOTIVE IGNITION SYSTEMS!

Break the strangle-hold ignition noise puts on two-way communications . . . improve AM, FM broadcast receiver performance! NOT A SUPPRESSION KIT — but a complete ignition shielding kit to control both radiated and conducted interference. Easy to install — utilizes shielding techniques and materials used in "customized" systems by police, taxi and other operators of two-way radio equipped fleets.

6 Cylinder \$2995 Kit.....\$ 8 Cylinder \$3850 Kit....



E. F. JOHNSON CO. 7006 10th Ave. S.W. - Waseca, Minn.



When experience counts, it's \$9 every time!

December 1963 • \$9 • 39

DESIGNING YOUR QSL

HOME-BREW YOUR OWN DISTINCTIVE QSL

by RICHARD SAUNDERS, KHB4307

The QSL card seems to have gained a rather unique stature in CB-land. For this reason many operators go to some lengths to secure designs for their cards that are worthwhile, attractive, and outstanding.

Due to the specialized nature of the QSL, its design can generally best be handled by persons familiar with the purpose and requirements thereof. Most CB'ers are capable of making their own layout, particularly if they have a few concise facts to guide them.

LAYOUT CONSIDERATIONS

Effective layout requires some portions of the text to be subordinate to the more important portions that are to be emphasized. Equally important is the allowance of plenty of space around the printing itself. A few moments spent in thumbing through the advertising section of any magazine will bring out both of these points clearly. It should be noted that large national advertisers almost always leave large quantities of space around the key words, with the balance of the message grouped and paragraphed attractively in such a manner that it does not detract from the major part of the advertising. These are well-founded principles based on long usage and are directly applicable to the design of the QSL card.

put a

KHG-9638

Contoon

Lare

Done Scheen


38 South MAIN

WAYNESVILLE OHIO



Typical pencil layout as given to the printer and the QSL card as printed.

Type face, or style of lettering, can also have a subtle but noticeable influence in delivering the printed message. Obviously a solid, blocky, boldface type would be much more suitable for the use of a contractor or a blacksmith than it would be for a jeweler, the latter deriving better representation from a graceful style of type or script. Few people not engaged in the printing industry are aware of the fact that type styles change from time to time in much the same way that clothing styles vary. It is, therefore, wise to check on the type faces selected to see that they are of fairly recent issue.



Good examples of bold and conservative layouts. Both are nice.

THE COLOR SCHEME

The choice of colors is, to a great extent, a matter of personal opinion and taste, but in all cases, combinations should be selected that give a good clear contrast between the print and the card. Some colors are known to have definite effects—for instance, reds are "exciting," yellows and oranges are "warm," blues are "cool," greens and browns are generally considered to be "neutral," purple suggests royalty, and grey is "sober." Colors of opposite effect can often be combined to give very attractive results. Red on warm grey, and brown on medium yellow are well known examples. Avoid combinations of similar characteristics like dark blue



Preparation of a QSL design suitable for a line cut or negative. The design is always in proportion to the finished size and generally twice as large.

on a light blue card, which lacks strength, or bright red on a yellow card, which appears garrish and cheap.

YOUR CARD

To prepare the layout for a QSL printer, draw the outline around a postcard and pencil in the wording as you expect it to appear. Such a layout is shown in the accompanying illustration, together with the printed result. In this case it was required that the printer furnish a cartoon "cut." Most printers have a selection of radio-type cartoons which they will be glad to work into the layout on request. If a photo of the station or operator is wanted, a cut must be made for the purpose. If the printer does not do this himself, he can tell you where to have it done. Clear sharp photos are needed for the making of a cut, and the 8" x 10" professional size is preferred.

Shown here is a rather good contrast between a bold layout and a comparatively modest type of card, the latter using the correspondence space on the address side for the station information data. Although considerably different, both cards are very nice and are quite typical of contemporary design.

It is practical to have a cut made for the entire QSL card. This necessitates an artist's drawing, as shown here. This drawing should be made twice the size of the finished dimensions. For postcards this is 7" x 11" and the reduction is made in the manufacture of the cut. Most commercial sign shops can produce very nice drawings of this sort, and of course commercial artists do this sort of work regularly. An inexpensive way is to do it on a typewriter, or by "borrowing" the print from another card.

PHOTOGRAPHIC CARDS

Another method of printing QSL's from an artist's drawing is the photographic contact printing with a "line negative." In this



A line negative used for the contact printing of postcard QSL's on sensitized stock.

case the drawing is sent to the photo shop where a postcard-size negative is prepared, as shown in the accompanying illustration. A blank space in the lower left hand corner has been left for the operator to insert a negative of the station. The card that finally results from such a process is shown here, printed on sensitized postcard stock available most photo supply houses with the instructions for contact printing. Any photo shop will do the printing at the usual rates; however in many cases a saving may be made by home printing. The line negative is inexpensive, and this feature is of value to the operator who changes designs frequently. The insert negative may be changed at will, a point that may have value in certain instances. The address side of the sensitized postcard has the prepared correspondence space in which the QSO data may be recorded.



Finished QSL printed from the line negative. A corner was removed and a snapshot negative inserted to put the station photo on the card.

In filling out QSL's for mailing, regardless of the type card in use, nothing contributes more to the appearance and permanence of the written message than the use of black ink. India ink, in particular, is jet black and waterproof and will look good on the other fellow's wall for years to come.

\$9 = more news, more authors, more value!

December 1963 • \$9 • 41

H TOROID-TENNA

IT'S HERE! The Rolls Royce of all CB mobile antennas.

The most efficient quality antenna ever designed for max. performance from your CB rig.

IT GIVES 30 TO 70% GREATER TRANSMITTING DISTANCE. BECAUSE it uses a unique highly efficient toroidal transformer instead of the usual inefficient loading coil that has little or no external magnetic field putting the power in the whip not the base.

2 IT HAS LESS OUTSIDE NOISE PICKUP.
BECAUSE the transformer and military type capacitor are completely shielded.

IT IS MANUFACTURED TO STRICT MILITARY SPECIFICATIONS. For quality assurance it is manufactured under strict compliance with Mil Q9858.

IT HAS HAD OVER 2,000,000 MILES OF FIELD TESTING FOR EVALUATION AND COMPARISON. It has been field tested and compared to other antennas for over 2 years by independent labaratories under all weather and terrain using all popular tranceivers and antennas.

5 IT CANNOT AND WILL NOT CORRODE.

BECAUSE: it is all brass and stainless steel construction, and chrome plated to strict military specifications.

IT OPERATES IN ALL KINDS OF WEATHER.
BECAUSE: Teflon wire is used on all transformer windings with Mylar for insulation.

7 IT DOES NOT REQUIRE DETACHING OR TIE DOWN WHEN GARAGING. BECAUSE: taper ground 42" flexible stainless steel whip bends to small radius.

PING FOR TUNING. A small recessed screwdriver slot adjusts for perfect match in seconds.

9 IT MOUNTS AT ANY CONVENIENT LOCA-TION. BECAUSE: Standard PL-259 fitting connects to many existing mounts or may be mounted anywhere with Standard UG363U fitting.

\$2|95

42 3

A LUXURY YOU CAN AFFORD

F.O.B. Los Angeles

ELECTRO-WINDERS CO., INC. PR Antenna Systems Division	59
854 West Front St., Covina, California	i
Enclosed is my check (money order) for \$21.95 fo a Toroid-Tenn a. (In California, add 4% sales tax.)	r i
Name	-
Address	- 1
City & State	-

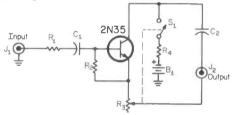
THE BAND BLASTER,JR

40 DB AUDIO GAIN FROM 1 TRANSISTOR

by BILL SIKES, KEG5051

It's almost hard to believe that this little mike preamp will deliver anywhere from 11 to 40 DB gain from one single \$1.20 transistor, BUT . . .

Yes, the old, old, Sylvania type 2N35 (which has been around since Methuselah was in knickers) really does a bang-up job here. The entire circuit can be constructed in a tiny 1½" x 2" x 2½" box in a jiffy time and the end results will equal a number of high priced commercially made mike preamps.



PARTS LIST

C_{1, 2} 1 ufd capacitors R₁ 68,000 ohm resistor R₂ 150,000 ohm resistor

R₃/S₁ 10,000 potentiometer with switch (Lafayette VC-28 or equiv.)

R₄ 100,000 ohm resistor

J₁/J₂ use the same type connectors now on your mike and rig

B₁ 22.5 v. battery (RCA VS-084 or equiv.) 2N35 transistor

Bud CU-3000-A Minibox chassis

The pot, R₃, varies the amount of gain. This will prove handy, allowing you to make your signal as conspicuous or *in*conspicuous as the QRM warrants at any particular time.

The jacks, J₁ and J₂, will vary from installation to installation—you should use the type connectors which currently exist on your CB rig.

Is it time to renew your \$9 subscription?

NEW WRL "DX'ER" 5-WATT CB TRANSCEIVER ENGINEERED FOR GREATER "TALK POWER" HOME • BUSINESS • MOBILE • INDUSTRY

100% MODULATION Full 5 Watts Power Ш Ш Built-in Three-way Power IV Illuminated "S" and Modulation Meter V Double conversion VI Push-to-talk ceramic mike VII superheterodyne receiver Instant switching for 12 transmit channels **VIII** All channel tuning IX Unique "Spot Ouick" control.

IT'S NEW!

Powerful 5-watt "DX'er" WRI's New Transceiver offers more performance extras than ever before at this low price — \$119.95. Completely hand wired and made in U.S.A. to WRL's specific high standards. Deluxe Extras include DOUBLE CONVERSION CIRCUIT. This feature with its tuned circuits and IF stages offers 5 kc receiving selectivity, freedom from unwanted spurious signals, .3UV @ 6 DB S/N sensitivity, crystal controlled conversion oscillator gives minimum drift. ALL CHANNEL TUNING as found in more expensive transceivers, makes drift-free tuning E-Z. Also allows the best reception tuning to each station without a channel selector. EXCLUSIVE "SPOT QUICK CONTROL" indicates instant "on channel" transmitting position as you tune the dial by the peak position on the "S" meter. This feature eliminates any need for separate receiver crystals. COMPACT, RUGGED steel cabinet attractively finished in dark grey and white. Size: 12-1/2 x 7-1/4 x 4-1/4. Wt. 17 lbs. Complete with a channel 9 transmit crystal, mike with hanger and 117 VAC power cord.

86SO66—MOBILE Mounting Brackets

(underdash mt.) \$2.95 ea. 86SO65—6/12 Volt DC

Power Cord\$2.95 ea.

SEND FOR FREE CATALOG



\$119.95 FULLY WIRED

\$6.00 A MONTH BUY A PAIR AND SAVE TWO FOR \$225 NO MONEY DOWN USE WRL'S CHARGE-A-PLAN



TWO-WEEK
HOME TRIAL*
MONEY-BACK
GUARANTEE
LESS
TRANSPORTATION
CHARGES

WRL — CB Transceiver

Made in U.S.A, to WRL's Strict specifications

* on DX 12 only

FIVE MONEY SAVING PACKAGES

- 1. Base Station Package Save \$7.49
 You get: DX'er Transceiver, Push-to-Talk Mike, AC Cord, Crystal for Channel 9, Hy-Gain VP-TI Antenna, 50' RG-58/U, Two PL-259 Plugs, Two UG-176 Adapters. Wt. 27 lbs. ZZSO29 Base \$139.95 \$7.00 per mo.
- 2. BUY TWO Save \$29.84 \$265.00 \$14.00 per mo.
- 3. Mobile Station Package Save \$6.87
 You get: DX'er Transceiver with built-in DC Supply,
 Push-to-talk Mike, Cord, Crystal for channel 9,
 New-Tronics FGB-27 Cowl-Mount whip with cables
 & plugs, 6/12 V Power Cord, Underdash Mounting
 Bracket, Wt. 23 lbs.
 ZZSO30 \$124.95 \$6.00 per mo.
- 4. BUY TWO Save \$28.64 \$235.00 \$12.00 per mo.
- 5. Buy One Base Station & One Mobile Station ZZSO31 Save \$31.69 \$247.55 \$12.00 per mo.

WORLD RADIO LABORATORIES, INC. ● 3415 WEST BROADWAY ● COUNCIL BLUFFS, IOWA

THE MINIWATTER

PART 15 BROADCAST BAND TRANSMITTER

by HANK MILTENBERG, 2W9299

You aren't going to break any DX records with the Miniwatter, but it is a good project for the new electronic experimenter and will give surprisingly good results, pipsqueek that it is.

The Miniwatter is an ultra-miniature transmitter which operates under the FCC's Part 15 and will transmit within the standard broadcast band. The unit is constructed in a small metal box and should cost you

no more than \$12 to build.

Central component of the Miniwatter is a sub-miniature tube which Raytheon manufactures for hearing aids. Known as the CK526AX, it is available from large scale tube suppliers for about \$4.60, and it's the most expensive component in the circuit. It is mounted in a Cinch-Jones type 2H5 subminiature socket.

The other compents are garden variety and should be readily available from most electronic suppliers. The only homebrew part is the coil L_1 which consists of about 200 turns of No. 30 enam. wire scramble wound and center tapped on a form %" in diameter and $\frac{1}{2}$ " long.

A pot (R₁) provides for variance of the modulation and the variable capacitor (C₁) offers you a choice of most frequencies within the broadcast band (you will be better off at the high end of the band).

CERTIFICATE OF COMPLIANCE WITH FEDERAL COMMUNICATIONS COMMISSION REGULATIONS, PART 15, PAR. 205

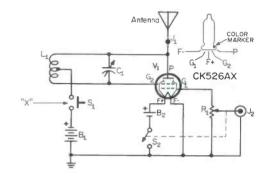
S9 Magazine certifies that this low power transmitting device can be expected to comply with the requirements of Paragraph 15.205 of the FCC regulations under the following conditions: (A) When this device is assembled according to the diagrams and instructions published by this magazine, using components of the exact specifications described. (B) When in use for the purpose and in the manner indicated in the instructions. (C) When operated on a frequency between 510 kc/s to 1600 kc/s and using an antenna limited to a single element not more than 120" long.

I hereby certify that I have assembled and adjusted this device in strict accordance with the above.

Owner's signature.

Date:

The finishing touch! To comply with FCC regulations it will be necessary for you to sign this tag, cut it from the magazine, and paste it firmly on the rear of the unit.



PARTS LIST

C₁ 10.3 to 200 uufd variable (Hammarlund MC-200M or equiv.)

R₁/S₂ ½-Meg pot with SPST switch (Lafayette VC-39 or equiv.)

L₁ see fext

SpST momentary push button switch (Hart & Hegeman 3391 or equiv.)

J₁ Antenna terminal (GC Electrocraft 33-196 or equiv.)

J₂ Phono jack (Cinch-Jones 13-A or equiv.)
B₁ 22.5 v. battery (RCA VS-084, Sonotone 212

B₁ 22.5 v. battery (RCA VS-084, Sonotone 212, Eveready 412)

B₂ 1.35 v. battery (RCA VS-145, Eveready E400, Burgess Hg-400R)

V₁ Raytheon CK526AX, sub-miniature tube Misc. wire, knobs, tube socket, hardware, and chassis

A crystal high output mike is to be used with the Miniwatter; it is inserted in J₂. The antenna, which fits in J₁, must not exceed 10 feet in length (including lead in) in order to comply with FCC regulations. Compliance with FCC regulations also calls for you to cut the accompanying coupon from S9, sign it, and paste it to your completed Miniwatter.

As a precaution to make certain that the Miniwatter is functioning within the FCC's regulations, check Point "X" in the completed Miniwatter with a milliameter. Point "X" is at S₁, which is the push-to-talk switch. The milliameter inserted at this point in the circuit will give a misleading reading, which, thankfully is correctable. To comply within FCC power limits, the plate current should not exceed .44 mils; however you should get a reading of .56

When experience counts, it's \$9 every time!

mils. This is because you will be getting a dual reading of both the plate and screen currents. The screen current is .12 mils, and this amount should be deducted to compute the proper plate current. If the plate current (after subtraction) is .44 mils, you have built the unit correctly and it complies with Part 15. It runs 99 milliwatts.

Switch S_2 , the on/off switch for the filaments, is part of R_1 .

Here are some hints. I found that increased range could be obtained with a loading coil in the antenna and a good cold water pipe ground on the chassis. When wiring up the unit, keep all leads as short as possible, and make certain that the antenna does not short onto the chassis.

CB SALES & SERVICE

for N. J., N. Y. Area. Sonar, Courier Exec, Hammarlund, Hallicrafters, Eico, Sony, De Wald, Polycomm, Regency, Citi-Fone, Webster (Antennas, Xtals and Accessories), 2Q0352, Channel 11,

LYNDHURST CAMERA HOUSE,

213 Stuyvesant Ave., Lyndhurst, N. J., 9 to 6:30, Fridays-9 to 9-939-4260.

LOWEST PRICES ANYWHERE ON

Johnson Tuneables-Xtals & 11/2 Watt Handie-Talkie 'Nuff Said!

Webster Band-Spanner-440 & 412-Real Luxury!

Tele-Mate-The first all transistorized unit with MUSCLES!

TINY-TIGER-Now hear this: Puts out 300 watts of 120 V-AC and yet weighs only 12 lbs. PERFECT FOR CIVIL DEFENSE.

TOROID-TENNA-The only mobile antenna with a toroid transformer in its heart, 1:1 match-easily. No cutting.

MOSELY BEAMS—3, 4 & 5 elements. A stacked Mosely is the most sophisticated CB antenna available.

ANTENNA SPECIALISTS-Including the MIGHTY MAG-NUM and the matching "MAGGIE MOBILE" (M-67)

STINGERS-Tried, true and beautiful!

Dealers-If you need a reliable source, quick service, with a decent profit for you, try us!

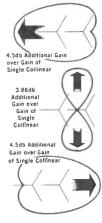
C-B SUPPLY

299 Washington Reno, Nevada

P.O. Box 8071

Phone: 329-9519 Area Code 702





Now...with Hy-Gair's revolutionary Co-Phaser, phased collinear antennas will virtually double your effective radiating power in a multidirectional pattern. This handsome little gray box of magic produces additional gain as it should be produced...by combining the natural optimum performance characteristics of two phased collinear antennas and discriminately directing their power to where you want it. With a flip of the compass rose calibrated dial, the Co-Phaser transfers you from 3 86db additional broadside gain to 4.5db additional "end-fire" gain off of either end of your phased array. The Co-Phaser also cuts out

co-channel interference...gives you a stronger and clearer signal in all directions and expands your range far beyond present "fringe" areas. It requires no external power... has no tubes or circuitry to introduce additional noise or interference.

For greater range...discriminate signals without the use of expensive rotators...you'll want Hy-Gain's sensational new Co-Phaser. Easily installed and modestly priced at only\$14.95 Net

Get yours today from your favorite Hy-Gain Distributor or write for address of Distributor nearest you.

HY-GAIN ANTENNA PRODUCTS CORP.

8444 N.E. Highway 6-Lincoln, Nebraska

Subscription form between pages 48 and 49!

December 1963 • S9 • 45

CO-PHESER

THE GIFT OF LIFE

TRICK-OF-THE-TRADE CAN DOUBLE TUBE LIFE

by DICK TURPIN, KCF2700

Could you be happy with 250 volts constantly being turned on and off inside of you? Well the tubes in your CB rig aren't holding any celebrations about it either. Each time you turn your rig on and off you chop a little piece of life expectancy from

each and every tube in the unit.

When the set is turned off the tubes are cold. Suddenly you turn on the set—a surge of electricity and heat tears through the filaments, they expand with the heat, they glow red. High voltage from the rectifier tube surges through the plates of tubes before amplifier tubes are warmed up. Other components could be affected too. When you turn off the set you have some of the same conditions, only in reverse. The heat-expanded filaments are suddenly left without sufficient heat to maintain their size, they quickly cool and change size again, and so the process goes.

Learned electronic genius-types have actually discovered that this operating cycle is probably one of the most important factors in governing the life of tubes, possibly second most important thing in tube life, next to actual physical damage (like drop-

ping one).

It seems that as long as the filaments get a chance to warm the tubes for 10 to 30 seconds before the high voltage hits the plates the tubes will last much longer. This is especially true in high powered transmitting tubes. Most Ham transmitters, therefore, have provisions for turning on the filaments ahead of the plates, with instructions for the operator to allow for some time to pass before hitting the high voltage switch.

This is all well and good, but we still, under these conditions, must live with the compromise of the filaments being constantly turned on and off—and the filament is still known as one of the weakest links in

the tube.

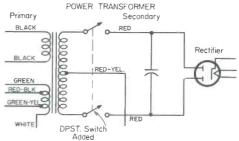
Not too many years ago a few TV sets came on the market with filaments which were constantly "on." Yes, as soon as you plugged the set into the wall the tubes lit up. The on/off switch on the front panel served only to throw the high voltage on.

These sets were "instant starting" and required no warm-up time. They did not drift as they warmed up.

I applied this same principle to my CB rig and found that since I made the change, several years ago, I haven't had to replace one single tube. The filaments have been burning 24 hours a day, too. The cost of operating the filaments is almost nil, and leaving the filaments on all the time is, surprisingly, far easier on them than the constant turning on and off they would have normally received.

The conversion is amazingly simple and requires only a double pole single throw switch which can handle 250 volts (or whatever B + your particular transceiver uses)

uses).



In my Globe CB-100 rig, which has a typical power supply (shown here) I used a Cutler-Hammer 7360-K7 type toggle switch placed across the high voltage leads of the power transformer. These are the red leads. The switch was mounted on the front panel of my rig and was the switch used for turning the rig on and off. The combination volume control on/off switch was then used only as the volume control. Heavy leads are used between the transformer leads and the switch, and all connections are taped with electrical tape. Be certain to unplug the set from the house current when performing this minor operation.

Although my CB-100 is a fixed channel rig, this modification would eliminate receiver warm-up drift which is present in many tunable rigs. That's just a bonus

blessing.

HAMMARLUND'S

IX



Whatever the intended use; casual, commercial or industrial, the SOLID CB-Six offers the inherent dependability of Hammarlund design and super-rugged construction. Built to withstand the jarring. day-after-day jolts of trucks and heavy duty construction equipment. this ruggedly constructed unit offers the sophisticated CB'er outstanding sensitivity and remarkably efficient circuit design for full use of maximum legal power.

Hammarlund's SOLID CB-Six is a dual conversion superheterodyne transceiver featuring six crystal controlled channels for receive and transmit. Suitable for both mobile and base station use, it incorporates a built-in power supply for use with 12 volt DC and 117 volt AC operation. Optimum sensitivity with razor-sharp selectivity is combined with an effective dual diode series-type noise limiter for reliable reception under all operating conditions.

A microfine ±3KC vernier tuning control on the front panel assures peak signal reception on all receive channels—a Hammarlund extra to compensate for minor frequency variations in other CB transmitters.

Send for complete technical literature today—or see the SOLID 'Six at your nearest Hammarlund CB Dealer.

Includes Crystals For One Channel.

HQ-105 TRS



With one unit you get both Ham and CB coverage-and can listen to short wave stations all over the world. This is a quality communications receiver with a built-in 5 watt transmitter-which can easily be retuned for 10 meter use when you get your Ham ticket.

\$22450



HAMMARLUND MANUFACTURING COMPANY.

A Giannini Scientific Company

53 West 23rd Street, New York 10, N.Y.

"THERE WAS A GB'ER..."



by WILLIAM HAYMON, KBG5891

There was a CB'er named Kevin, Who monitored Channel 7. With squeals and with moans, whistles and groans, It was still quite better than 11.

There was a CB'er named Jack, Who installed a rig on his back. In one pocket a dime, in the other S9, He was the world's most portable shack.

A hungry CB'er from Winnetka, Swallowed a coax connecta, He nibbled S9, gulped hookup line, Now he's munching his channel selecta.

CB at the North Pole is great, Without it Santa'd be late. Under each tree, he puts S9 you see, As he scoots from state to state.

And you can play Santa too, Here's all that you have to do. Twixt pages 49 and 48, is a form so great, Just sitting and waiting for you.

As you've guessed, we're at it again, And you must admit to us, friend, S9 is the one with the data and fun, Only 5 bucks for this jazzy new blend.





HAPPY HOLIDAYS

CB CHIT-CHAT

INDIVIDUALS AND CLUB MEMBERS!! SEND US ITEMS FOR THIS COLUMN!

TO JOHN KREJC, 2W4586

ATTENTION ALL A. P. R. E. — CB CLUBS — CLUB PAPERS — CB'ERS & READERS OF S9.

59, Club Editor, John F. Krejc, 2W4586, has moved to another 10-20. Please forward all mail to 60 Division Ave., Garfield, N.J. If you haven't already changed your mailing list, please do so. My postman's pencil is not as sharp as it was.

Starting with the January issue, your CB CHIT-CHAT column will be changed to meet the demands of our readers. Look for a more interesting and informative items. See you in January with the Big Change.

Over 800 attend Shuppes Grove Jamboree—Better than 800 CB'ers from the Penna, New York, New Jersey, Maryland and Delaware area attended the 2nd Annual CB Jamboree at Shuppes Grove near Reading, Pa. A caravan of a dozen or more cars from the Keystone 11 Meter League, Pottstown, were led to the Grove by Jim Rowland, 3W4471, in his newly painted Jeep, complete with the club banner.

Elections of the Dade County REACT, Inc, Florida, shows James Kickert, Director, 7Q0256. A short time after the election, the Dade County REACT answered an emergency call involving a lost child, Tony Jenson, a three year old male wandered off on a Sunday morning after Church. Quick action by the REACT unit, the child was found 45 minutes later.

Officers of the CB RADIO PATROL, Burlington, Vermont are President Dick Gendron, 1Q0928, Fice President, Leon J. Lestage, 1Q4551, Secretary, Robert E. Gendron, 1W6011, Treasurer, William A. Gendron Jr., 1Q0929. The regular monthly meeting is held every second Thursday of the month.

The North Area Emergency Radio Team (N.A.E. R.T.) has spent the past three week-ends patroling the Riverside Drive-In in Riverside, Missouri. Their job has been to aid local police in preventing brawls and breaking-up fights, as well as preventing sneakins. The N.A.E.R.T. has started a membership drive to attract CB'ers to join their club. You need not be in the North Area to be a member. They are hoping to attract men from all over the greater Kansas City area. Contact Jack Schaaf, 17Q3732. or Harvey Bates, 17W0654 if interested. N.A.E.R.T. monitors channel 21.

The Jacomo CB Radio Club in conjunction with the Independence C.D. (Civil Defence) unit held their monthly get together at Lake Jacomo in Jackson County, Mo. Anyone interested in belonging to this growing group should contact Joe Elrod (KGH1032) for dates and places. The Jacomo Club monitors Ch 11 and are located in Independence, Mo. to aid CB'ers in the area.

One of the well organized and very active REACT Units in the state is the Trace "C" Beams of Tracy, California. The numbers about 25, and are active and respond quickly to every emergency. The club is affiliated with the California Citizens Band Coordinating Council of Northern California. The REACT emergency teams monitor channel 11 around the clock. President of the fine club is Spencer Lamb, KFC3883.

News reaches us of another fine start for a new CB Radio club in Stockton, California. The membership as of Sept. was 40 chartered members. The club will be known as the Stockton CB'ers. President is George Pauline. All CB'ers in the area are invited to visit the new clubs meetings. We are sure we will hear more from this club in the near future.

The valley-wide Hi-Desert CB Radio Club has set in operation its 24 hour ALERT NET to cover emergency needs on the highway. Monitoring channel 11 around the clock by three members in the three principle towns, is another public service the Radio Club has launched to serve fellowmen in the time of need.

A newly born CB Club in Brooklyn, N.Y. is known as the Brothers on Four Relay League. President of the club is Dr. O. Lewis Levitt, KBG8240. The club's aim is at technical goals rather than social. Most of the group are working on their Commercial license. The club is located at 4716 New Utrecht Ave., Brooklyn, N.Y. Any interested parties should contact Dr. O. Lewis Levitt. Looks like a really interesting club. Could benefit CB'ers.

August 10th-11th were the dates the Coosa Valley CB Radio Club held their 2nd Annual Jamboree, at Lake Rhea, in Attalla, Ala. Crowds started to roll in Friday evening and continued until Sunday. There were quite a few units camping out. 10 States were represented. Over 2000 CB'ers attended this gala event. Olsen Hibbs, 6Q6533, President of the Coosa Valley CB Radio Club and all officers and members are to be commended for their work in getting the Jamboree to go off so smoothly. They are hoping for a bigger and better one next year.

WANTED—One stolen Hammarlund CB-23 Serial #2177. The gear was stolen from Mr. James Hungaski, 254 Flax Hill Road, South Norwalk, Conn., while in New York recently. Seems that Jim is a musician, and while one of his breaks, he decided to check on his mobile, only to find that the roof was cut and the rig stolen. Anyone knowing its where-abouts contact Jim, pronto.

Recently, Georgia CB history was made. Through the efforts of former Dixie Communications Club President, Bud Horton, 6W1458. The Hilltoppers of Atlantic, Georgia, and the Atlantic CONTAC Club met with the joint idea of forming a Union of CB Clubs. It was interesting to note that each representative has the same ideas and feelings toward the purpose of establishing some type of association for the betterment of CB. The Dixie club monitors channel 15.

\$31



Citizen Band Class "D" Crystals

CITIZEN BAND CLASS "D" CRYSTALS

3rd overtone - .005% tolerance - to meet \$7 95 all FCC requirements. Hermetically sealed HC6/U holders. ½" pin spacing. .050 pins. (Add 15¢ per crystal for .093 pins).

All 23 megacycle frequencies in stock: 26.965, 26.975, 26.985, 27.005, 27.015, 27.025, 27.035, 27.055, 27.065, 27.075, 27.085, 27.105, 27.125, 27.235, 27.235, 27.235, 27.235, 27.235, 27.235

Matched crystal sets for ALL CB units (Specify y equipment \$5.90 per set make and model numbers)

CRYSTALS IN HC6/U HOLDERS

SEALED OVERTONE

.486 pin		ng0	050 dia	meter —	.005%
15 to 30 30 to 40 40 to 60	MC			\$3 \$4	.10 ea.

FUNDAMENTAL FREQ. SEALED

From 1400 KC to 2000 KC .005% tolerance From 2000 KC to 10,000 KC, any frequency, .005% tolerance \$5.00 ca.

Specify frequency. .05 pins spaced ½" (Add 15c for .093 pins). \$2.95 ea. RADIO CONTROL. 15c for .093 pins). ..



QUARTZ CRYSTALS FOR EVERY SERVICE

All crystals made from Grade "A" imported quartz—ground and etched to exact frequencies. Unconditionally guaranteed! Supplied in:

FT-243 holders Pin spacing 1/2" Pin diameter .093

MC-7 holders Pin spacing 3/4 Pin diameter .125

CRIA/AR holders Pin spacing 1/2 Pin diameter .125

FT-171 holders Pin spacing 3/4" Banana pins

MADE TO ORDER CRYSTALS . . . Specify holder wanted 1001 KC to 1600 KC: .005% tolerance 1601 KC to 2600 KC: .005% tolerance 2601 KC to 850 KC: .005% tolerance 2601 KC to 850 KC: .005% tolerance 8651 KC to 11,000 KC: .005% tolerance \$4.50 ea. \$3.00 ea. \$3.00 ea. \$3.75 ea.

Amateur, Novice, Technician Band Crystals

20c ea.

IF YOUR PARTS DEALER DOESN'T STOCK Texas Crystals, order direct and send us his name.

TERMS: All items subject to prior sale and change of price without notice. All crystal orders must be accompanied by check, money order or cash with payment in full.

> TWO PLANTS TO SERVE YOU RUSH YOUR ORDER NOW TO

Div. of Whitehall Electronics Corp.

1000 Crystal Drive. Fort Myers, Florida, Area 813 Phone WE 6-2100 4117 W. Jefferson Blvd., Los Angeles, Calif., Area 213 Phone 731-2258

FOR SHIPMENT VIA FIRST CLASS MAIL AT NO EXTRA COST ATTACH THIS ADVT. TO YOUR ORDER!

ROCK RACK

NEW HOME FOR WANDERING CRYSTALS

by FRED BLECHMAN, KOUGT

If you operate a CB rig, and want to utilize more channels than are provided for in the transceiver, you must know what a bother it is to keep track of your transmitting crystals. Small enough to be easily misplaced, these "rocks" always seem to be scattered around the operating area, with the one you want invariably missing. The Rock Rack, brainchild of Ham operator Hank Wagner, WA6BHC, is a boon to CB'ers because it will solve this problem once and for all.



The Rock Rack is merely a short length of 1 x 2 inch wood stock with holes appropriately drilled to accept the pins of the type crystal holder you use. Most CB crystals are of the HC/6U type with .050" pins spaced .486" apart, although some have fatter pins (.093").

An added convenience is to label the crystals with a Dymo Home Labelmaker (Lafayette Radio HG-222), since the stamped frequency is difficult to see on most HC/6U cases. By labelling the Rock Rack with the proper frequency by each set of holes, each "rock" will have a home of its own, to have and to hold, till your little "harmonics" do them part.



CB-3D CALL SIGNS

Order your call in neat 2 inch die cut letters with base. Just right for the shack. You assemble. Letters: 3/32" silver show-card stock. Base: Satin finish black plastic. Price \$1.50 Postpaid.

NEW PRODUCTS Dept. C Box 481 Grand Haven, Mich.

50 • S9 • December 1963

Subscription form between pages 48 and 49!

FILTER FOR 115 VOLT LINES

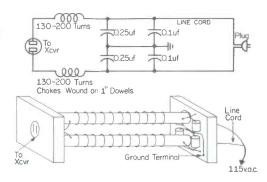
TRAP RF BEFORE IT LEAKS INTO THE POWER LINES

by PETER DENDIN, 17W6366

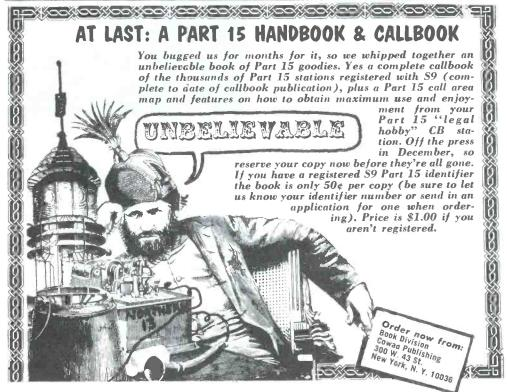
I recently built one of these units when I found that RF from my CB rig was leaking into the power lines and causing TVI, BCI, HiFi-I, and even electronic organ "I."

I wound 133 turns of No. 16 enameled, double cotton covered wire on 15/16th inch broom sticks (more turns might even be better). Then I tried various capacitors until the RF feed-back (and resulting interference) was at a minimum. (Different values of capacitors should be tried for each particular installation.)

After winding the chokes, I fastened a block of wood on the ends (as shown) and placed the AC socket on one end-plate, and the capacitors and ground terminal on the other. I drilled a hole through the block with the capacitors and ran the AC line cord through this block.



For double protection, I used this gadget in conjunction with the "BCI Trapper" which was described in the August, 1962, issue of S9. No more problems and everybody is happy now!



S9 = more news, more authors, more value!

December 1963 • \$9 • 51

SHOP TALK

8 CB HINTS

by LEE AURICK, 2W2870

An old solder spool makes a fine rest for your soldering iron. It is only necessary to bend-up the flange on each side to form a shape that cannot roll away from you.



Have you ever tried to replace a tip in one of the small "pencil-type" irons? If you have, and it was stuck due to corrosion, next time try this easy remedy before inserting the new tip. Carefully tin (cover lightly with solder) the threads of the new tip before inserting it into the holder. The tinning will improve the efficiency of the new tip and it will only be necessary to heat the iron to remove the tip with a slight twist of your pliers.

The conventional soldering iron has a tendency to corrode between the tip and the metal shank which encloses the heating element. After a period of time, the set screw which holds the tip in the iron will be found to be pushing a smaller part of the tip against the opposite side of the shank. This may be corrected by filing both tip and inside of shank until they are clean, and then wrapping the tip with a single layer of aluminum foil. The foil will prevent much of the corrosion, and will provide a more even transfer of heat to the tip.

While there are several good rules to follow for good soldered connections, perhaps the first one is to start with a clean iron. You will never have to worry again about this rule if you will nail a small soap dish to your workbench. A pad of steel wool (the kind without soap) placed in the dish will keep your iron sparkling if you will remember to frequently touch the tip to the pad while you are soldering.



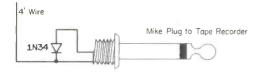
Always hunting for parts? Here's an idea we've used for years to keep parts, nails, and screws always within easy reach. Empty coffee jars provide an almost limitless storage space when their covers are fastened to the basement floor joints. The covers may be nailed to the beams with two nails (to prevent the covers from turning) and the jars easily screwed to the covers when the contents are not in use.



If you've ever wondered how you actually sound on the air, or if you ever have oc-casion to suspect that something may be wrong with your modulation, there is one easy way to find out-if you have a tape recorder. Obtain an extra microphone plug just like the one presently used with your recorder, and a 1N34 germanium diode. An inch or so of "spaghetti" (insulated tubing) should be passed over the diode leads, and the ends of the diode connected to the terminals of the microphone plug. It is possible to house the diode entirely within the plug. A four foot piece of wire is then connected to one side of the diode to act as an antenna. The rest is very simple. The closer the wire is to the rig or to the station antenna the more signal it will pick up. Adjusting this distance, as well as the recording level, for optimum performance will

52 • S9 • December 1963


Is it time to renew your \$9 subscription?



give you a reliable reproduction of your voice and signal as it sounds at other stations. It will be possible for you to determine accurately, for example, the best distance at which you should hold the microphone, as well as how loudly you should talk. It would be best to make these observations while talking with another station in the course of your normal contacts. No attempt should be made to broadcast this recording over the air.

Some commercial beams, and not a few home-made models, are subject to severe flutter of the elements. In the worst condition, we've had beams that have literally torn themselves apart even in a gentle breeze. At best, the condition produces an annoying rattle or humming sound. Here's how to stop it entirely. Obtain some rubber grommets that will pass into the ends of the beam elements, and will not be too tight. Next, select several woods dowels of a diameter such that the grommets will fit very tightly on the dowel. Placing the grommets every 18 inches on the dowel, and then inserting the dowel into the elements, will cure the most stubborn case of flutter. One three foot dowel in each element-end should be sufficient. The dowels are available in most foot dowl in each element-end should be sufficient. The dowls are available in most hardware stores, and if the grommets can't be found there they are certain to be located in any electronic supply house. Simple cases of howling, due to wind blowing across the element-ends in the fashion of a whistle, may be cured by inserting corks of the appropriate size into the ends of each element.





"TONE GUARD SYSTEM"

PATENTED DISCRIMINATOR
 SIZE 4½ x 3¾ x 2½



"CITI-FONE" Model CD5A

- PREAMPLIFIER FOR GREATER "TALK POWER"
- PREWIRED CONNECTOR FOR "TONE GUARD SYSTEM"
- "NOISE IMMUNE" STEEP ACTION SQUELCH
- VOLTAGE DOUBLER POWER SUPPLY



C.B. NET PRICE \$139.50

NET PRICE

\$44.95

MULTI-ELMAC COMPANY

STATE

21470 COOLIDGE HWY.

OAK PARK 37, MICH.

Please send information to:

NAME

ADDRESS

CITY_

ZONE

December 1963 • \$9 • 53

More people read more things in S9!

WHERE DID MY SIGNAL GO?

TRANSMISSION-LINE LOSSES

by ED NOLL, KCC2618

Transmisison-line losses are worthy of consideration because of the limited CB power output. There are three major transmission line losses; these are conductor, dielectric and radiation losses. Theoretically the radiation losses from a transmission line of the coaxial type should be negligible. In practice, however, such radiation can be considerable for a poor antenna installation. If there is a strong standing-wave on the line as a result of mismatch the line radiation can become high. If the antenna is a beam type such line radiation can have an adverse influence on the antenna pattern. It is possible that the directional lobe can be shifted or changed in magnitude. Pick-up and transmission in undesired directions can be increased because of the influence of the transmission line.

A popular style of CB antenna is the quarter wavelength vertical. Such an antenna uses a mirror ground at the actual mounting position of the antenna. A good mirror ground is a ground-plane or some other type of available ground close to the antenna mounting site. In a typical example, a standard quarter-wave whip antenna was mounted on a vent pipe, the vent pipe being used as a ground right at the antenna mounting position. By so doing both transmission line radiation and standing wave ratio were greatly reduced as compared to a mounting position on the apex of the roof a considerable distance away from a good ground.

Conductor losses are mainly resistive and results from the flow of current along the transmission line between the CB unit and the antenna. Dielectric losses are a result of the voltage stress placed between the two conductors of the line. These two quantities determine the attenuation of the various types of transmission line. Value is usually given in terms of db per hundred feet. Attenuation increases with frequency.

The db loss per 100 foot of line is as follows for the two popular CB types.

TABLE I					
	IMPEDANCE	ATTENUATION			
	OHMS	27 MC	HUNDRED FEET)		
RG-58/U	53.5	2.2	10.4		
RG-8/U	52	1	4.8		

The above attenuation figures apply to a perfectly matched line. The presence of a standing wave on the transmission line will result in a further attenuation of the signal. When there is a standing wave on the line, there is a higher current flow and therefore a greater conductor loss. Likewise there is a higher voltage on the line and a greater stress across the line dielectric. It is apparent then that line loss is kept to a minimum by proper matching of line to antenna system.

In most cases the line loss as a result of mismatch is unimportant for SWR values of 2 to 1 and lower. Also the influence of a mismatch is more pronounced when there is a low over-all line attenuation.

What are some typical line loss figures? The figures of Table I will give you an introductory glimpse into the influence of line loss. When using a 100 foot length of RG-8/U cable on the CB band there will be a loss of I db. This is comparable to a power decline to the 79.4 per cent level. If the output of the transmitter is 3.6 watts this means that there will be only 2.86 watts delivered to the antenna (3.6×0.794) . When RG-58/U cable is used instead of RG-8/U the power delivered to the antenna would be only 2.16 watts (3.6×0.602) . A 2.2 db loss corresponds to a drop to the 60.2% level.

The losses on the 465 megacycle band would be very much greater. For example, 100 feet of RG-8/U cable will only deliver 33.1 per cent of the input power to the antenna. For lengths of line under 50 feet at 27 mc/s the losses are quite unimportant. Note that the losses in the chart are based on matched conditions. There can also be significant losses in radiation as a result of poor SWR ratio.

For long lengths of line losses become quite significant. For lines of 200 feet and greater, one can expect to lose half of the power in the transmission line. It is important then to choose a long line carefully and route it over as short a path as possible. In fact, it is readily possible to lose the gain advantage of a more expensive antenna because a mounting position is selected that requires an exceptionally long length of transmission line.

FREE FIELD STRENGTH METER

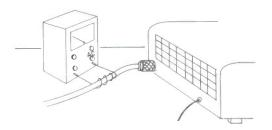
ALL YOU NEED IS A V.T.V.M.

by WILLIAM LATCH, KCI6808

A vacuum tube voltmeter is a piece of test gear which is becoming popular around CB shacks. A good V.T.V.M. is expensive. A field strength meter is a piece of gear which, although inexpensive, is not to be found in as many CB shacks as need them (judging from the signals heard on the band).

Here's an almost unknown way to make any V.T.V.M. double as a field strength meter—at a total cost of nothing.

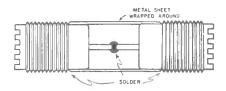
The adaptation consists of switching the meter to the AC voltage position and plugging a length of wire into the AC input



jacks. Actually the wire should be twisted into a loop of several turns and placed near the rear of the transceiver or wrapped loosely around the coaxial cable.

JIFFY COAX CONNECTOR

by ROBERT HERRICK, 20Q1731



The connection of two or more lengths of RC-58/U or RC-59/U coax frequently becomes necessary and requires the use of a PL-275 straight through adapter which can be difficult to procure on short notice, and costs about \$2.30 when you do find one. Chassis type receptacles, SO-239, are usu-

ally more plentiful, quite a bit cheaper, and very frequently already lying around the CB shack.

A very practical straight adapter can be made by removing the flanges from two SO-239 chassis receptacles either in a lathe or with a hacksaw and filing flush with the diameter of the connector. The normal protruding connections are then soldered together, keeping both pieces as close on centerline as is possible. Then wrap a piece of sheetmetal completely around and over the gap overlapping the start of the sheet slightly. Do not try to use kitchen type aluminum foil wrap for this purpose. Now solder along all the edges.

Subscription form between pages 48 and 49!

December 1963 • S9 • 55

WE WILL NOT BE UNDERSOLD!

Tremendous savings on most new CB equipment - we handle all major brands. Write for specific quotation. Cash or Budget.

GRAHAM RADIO INC.

Dept. E., 505 Main St. Reading, Mass., tel. 944-4000.

RCA Personal Com. 300

with rechargeable Batt. & Charger, list price \$99.50 ea. RPS Special \$44.50 each (new factory Warranty.)

Write for latest list of equipment.

RI 8-1271

Radio Product Sales · 1501 So. Hill Street

Los Angeles 15, California *********

HHEERENE HHERERENE HERERENE HE

Alex and Vince Electronics, Inc.,

112 Rexford St., KIC3721, Ch. 12, Rochester 21, N. Y., Ph. HO 7-1017, Open daily 10-8, Sat. 10-6. HHAHHHHHHHHHHHHHHHHHHHH

FOR CITIZENS BAND

- Auguin's BASE STATION AND MOBILE ANTENNAS FOR CITIZENS BAND



If you're working Citizens Band... if you're looking for optimum performance from your antenna system if you're looking for an antenna to fit a particular space requirement or a special purpose Hy-Gain's GOT IT! They're all pictured and fully described in Hy-Gain's exciting 16-page catalog the fabulous CLR II ... famous "Topper" mobile whips... Beams that deliver 8 to 10 times power increase...a unique solid-state CB-AM coupler...the world's first lifetime Lightning Arrester...the fantastic Co-Phaser...and, many, many more. Get your free copy of Hy-Gain's Citizens Band Antenna Catalog today...see the line with a record of "firsts." At your favorite Hy-Gain Distributors or write:

HY-GAIN ANTENNA PRODUCTS CORP

8445 N.E. Highway 6, Lincoln, Nebraska


CB CHUCKLES



"I sympathize with you on your ignition noise, but I haven't had any problems along those lines."



"No, I couldn't cure the TVI but I did the next best thing."



\$9 = more news, more authors, more value!

Built to really take it! #/hugain's all new GOLDEN CLR II

Model GCLR II

- Delivers Unequalled CLR II Performance
- Defies Corrosive Deterioration
- Challenges 100 MPH Winds
- Built to Rigid Commercial Specifications

A new standard in durability

The new Model GCLR II features the same rugged 12" double grip mast bracket—the same new technique of taper-swaging aluminum tubing for greater strength—the same molded high-impact Poly-Styron insulators impregnated with tough durable fiberglas as those used in Hy-Gain's fabulous CLR II...

PLUS

Ever-enduring GOLD IRIDITING applied to all surfaces of the antenna to provide maximum resistance against corrosion.

Extra heavy gauge seamless tubing reinforced with double wall thickness at points of greatest stress—solidly anchored into the massive mast bracket to provide extra rigidity and maximum strength under hurricane-like conditions.

A new standard in performance

Like Hy-Gain's Model CLR II, which set a new standard in performance superiority, the new Model GCLR II delivers 8db gain in all directions—DOUBLES THE EFFECTIVE RADIATED POWER OF THE ANTENNA.

3.4db Omni-Directional Gain in Measured Field Strength Intensity

The GCLR II, with its 19'10'' (maximum legal height) radiator which is electrically extended to a full % wave length, provides maximum legal signal capture aperture. Four full ¼ wave length (9') horizontal radials serve as a perfect ground plane system for the % wave length radiator to work against in producing the lowest possible angle of radiation—directing the maximum amount of energy along the horizon for greatest possible range.

6db Circuit Gain...Low SWR

Another feature built into the GCLR II is Hy-Gain's unique static arrester which prevents static build-up-greatly reduces atmospheric noises in the receiver-provides gains in signal-to-noise ratio of 6 to 20db.

SWR of less than 1.2:1 is accomplished with the GCLR II by Hy-Gain's new moistureproof Solid State Matcher which is permanently weather protected and features a recessed 52 ohm coax connector...as extra insurance against electrical failure.

Unmatched in Performance... Unrivaled in Mechanical Durability Hy-Gain's New Model GCLR II \$39.95 C.B. Net

See it today at your favorite Hy-Gain Distributors or write for the name of the Distributor nearest you

HY-GAIN ANTENNA PRODUCTS CORPORATION

or write for the name of the Distributor nearest you 8446 N.E. Highway 6 at Stevens Creek Lincoln, Nebraska

KBG4303 RIDES AGAIN

Continued from page 7

their problems and see if we can save the group from complete oblivion, but only un-

der certain conditions.

From several usually reliable sources we have heard that the ACBA is falsely claiming far more members than are actually enrolled. We understand that they have nowhere near the "almost 10,000 members" claimed. We would like to see conclusive evidence of the ACBA's claimed size and stature with acceptable proof that "almost 10,000" CB'ers had specifically requested membership in ACBA, completed the membership applications and paid the \$1 membership fee to belong, as of the date of the first "almost 10,000 member" claim.

Further, we would have to see records to the effect that the membership funds which have been solicited are in accordance with U.S. Post Office regulations, plus assurance that "almost 10,000" dollars allegedly paid in membership fees has actually been received and handled in a proper and legal manner, as certified to us by a leading ac-

counting firm in any large city. With these assurances that we will be dealing with a legitimate operation we would accept ACBA's invitation, although it still escapes by understanding as to why the ACBA has singled me out of the 460,000 CB'ers in the country to perform this noble service. I'm just a guy with a personal opinion which was formed by reading the ACBA literature, and the ACBA publication has already said that there are a lot of Tom Kneitels in this land.

Presuming that my opinions would actually be of invaluable aid to the success of the ACBA (which I personally doubt), then why weren't they asked for *prior* to the announcement of the club's principles and tactics—before the damage was done at the FCC? I've been kicking around with all

sorts of opinions on CB since 1959.

I really don't know the behind-the-scenes motives of this surprising invitation, but the whole thing doesn't sound particularly kosher. Rest assured that I will exercise the utmost caution in any dealings with these fellows. However, I have *strong* doubts that the ACBA will be able to furnish adequate information regarding their membership rolls and funds to substantiate their past claims so I guess that you won't be seeing too much more about them in our pages. So far the only benefit to members has been a lot of talk, talk, talk, and promises galore.

If you aren't certain about the issues in-

volved, by the way, they are spelled out in recent issues of S9. The ACBA platform has been expounded very heavily in recent issues of CB Horizons under the by-line of the "President" of the club, although the material was all actually written by the club's self-appointed "Administrator." Other ACBA literature is signed by "Kenn C. Bostick," who is actually the brother of the "Administrator." Mr. Bostick's real name is Kenn B. Cooper.

By the way, we previously announced the resignation of ACBA officer Ernest L. Walker, and the following month the resignation of ACBA officer Vernon Jackson. This month we see two more high echelon ACBA'ers have left the fold—the President of the club, Paul Thacker, and Richard Bromley, Vice President. Looks like about the only officer left is the club's self-styled "Administrator." Maybe if they ever get around to holding elections, even he won't be there anymore.

As often stated in S9, we feel that our primary function is to provide CB'ers with informative and entertaining reading and to keep them on the right track. This turns out to be a full time job for our staff and we haven't found the time (or need) as yet for the operation of a national club for CB'ers to be run under our auspices. Good reading is all we try to offer, but (as they say in the TV commercial) "that's really quite a

bit when you think about it."

PRESS TIME FLASH

As we go to press we are informed that an apparent flood of irate mail and phone calls has caused some changes regarding the ACBA. As you know, the ACBA was established as a side-line of another publication.

The violent policies of the ACBA have caused more headaches than profit, and reader indignation has advanced to what may be considered to be "beyond the point of no return." In what looks like an effort to try to reverse the gears, those employees of the publication who have been associated with ACBA are no longer employed by the publication. There will probably be a polite announcement made that said personnel have "resigned to devote their full time to the ACBA."

IT'S OFFICIAL

S9 has been informed by Joe Verdi, President of the Citizens Band Radio League, Inc., that we have been accepted as the official club publication. This means that S9 now replaces the club's former publication, "The Relay," as the means of club communication with its 1,000 active members.

The CBRRL has 10 chapters throughout the nation and has been in operation since mid-1959. A group subscription rate for S9 has been arranged with the club for the benefit of members. The 10-20 of the CBRRL is 2265 65th Street, Brooklyn 4, New York. The land line is 212-CL-9-4326. There will be a special section of our "CB Chit Chat" column for CBRRL news as it's received from HQ. Glad to have the CBRRL aboard.

If there are any other clubs who are interested in similar arrangements, please contact us.

THIS MONTH


You may have noticed that we don't have several of your favorite columns this month. This is because of the fact that this is a special issue. They will all be back with us next month.

AFAYETTE

RADIO ELECTRONICS ASSOCIATE

OWNED BY L. INC

942 W. EL CAMINO REAL (½ MILE FROM MATHILDA TOWARDS PALO ALTO) SUNNYVALE, CALIFORNIA 245 - 7520 1480 MARKET STREET AT VAN NESS SAN FRANCISCO 2, CAL UN. 3-9050



TO BE SOLD

A complete set of \$9 Magazines, 18 issues from July, 1962, through December, 1963, book bound in a hard cloth cover. Distinguished in maroon with 24 karat gold lettering. Will last for years. Limited supply, first come first served. 1136 pages of pure CB for only \$20, postpaid. Shipment early in January. Order now from \$9 Magazine, Book Division, 300 West 43rd Street, New York, N. Y. (10036).

When experience counts, it's \$9 every time!

INCREASE

RANGE

AND QUALITY

with specifically engineered

Master Mobile

"CE

"CB" Antennas

Giant Q-11 BASE STATION CUBICAL QUAD

ONLY \$3995 NET

Tailor made to increase range in limited CB band. Tough, lightweight components permit use with most TV-type rotors. Easily assembled on ground or tower.

SPECS: Forward Gain; 8 db; Front to Back.

up to 40 db; Feed Type, 52 ohm coax; Polarization, horizontal or vertical; Longest Element, 9'8"; Boom Length, 65 1/2".

GET ON THE BEAM





positive lock
MMM-75 Adjustable for
curved surface
mounting

\$13_{NET}

"AIR-SENTRY" CBS - 311





for Class D-27mc

Communication Top Loaded Fiberglass

SPECS: 52 ohms, 60 watts maximum power, RG-58 or equivalent, SWR-1.1 to 1 at resonant frequency. Complete with either mount.

48" Antenna with mount of your choice

AIR SENTRY "Shorty" Model CB-1 \$10.95 NET

Complete with mount as shown

TWX-213-737-1315

Designed for car installation to cover all 23 channels. Top

loaded fiberglass complete with shock spring, mount and 12' coax cable. Whip, 18" — overall, 23"—terminates in coax plug PL-259.

"MASTER MOBILE" ORDER DIRECT AND SEND HIS NAME SEND FOR "ANTENNA BUYER'S FREE! With over 200 Antennas. Dept.S9 Div. OF WHITEHALL LOS ANGELES, CALIF. AREA 213, 731-2251

CB CENTERS THROUGHOUT U.S.

Buying CB equipment and accessories? Consult the experts! Shop Parts Unlimited Electronic Centers for value & price.

PARTS UNLIMITED FLECTRONIC CENTERS

New Jersey / New York / Bridgeport, Conn. / Jack-sonville, Fla. / Cleveland, Ohio / Allentown & Pittsburgh, Pa. (For your nearest dealer see the Phone nandaran da manan ang manang manan ang manang manang manan ang manang manang manang manang manang manang manan

Wholesale for Arizona & California

We handle all Major Equipment. Latest in two-Way commercial Gear State City & County Installations Mobile Service & Installations Frequency Checks and Repairs Sales, Leases, Terms.

GIL SEVERNS

40400 Florida, Hemet, Calif. 658-5115, Ch. 11 & 16 W6QR-11W0802-KDE 324, Mon. thru Sat.

dimminimization in a second

WE NEED CB DEALERS!!

AS distributors handling all Major brands of CB equipment, antennas, and accessories we can offer local dealerships to aggressive CB dealers and installers. Write at once for information and your costs on the brands you prefer to handle.

KNOX ELECTRONIC SUPPLY, INC. 67 N. Cherry St., Galesburg, Illinois. mmmmmmmmmmm

FANTASTIC MODULATION



Hundreds of CB'ers throughout the U.S. and Canada are now blasting through the QRM thanks to the COMTRAN C-II COM-PRESSION AMPLIFIER, Hooks into your rig in a minute without any internal rewiring, fully transistorized, operates on a selfcontained 9 volt battery. The COMTRAN C-II has created a sensation in every area it has been used. Only \$29.95. Order now or write for further details. Dealer inquiries invited.

COMTRAN ASSOCIATES INC. 2847 Cropsey Ave.

Brooklyn 14, N. Y. Tel. 212-266-1490

NAME	 CALL
ADDRESS	
CITY	STATE

Rates for CB SHOP are 10¢ per word for advertising which, in our opinion, is obviously of a non-commercial nature. A charge of 25¢ per word is made to all commercial advertisers or business organizations. A 5% discount is in effect for an advance insertion order for six consecutive months

We do not bill for advertising in CB SHOP. Full remittance must accompany all orders and orders sent in otherwise will not be run or acknowledged.

Closing date is the 15th of the 2nd month

receding date of publication.

We reserve the right to reject advertising which we feel is not suitable.

Because the advertisers and equipment contained in the CB SHOP have not been investigated, the publishers of S9 cannot vouch for the merchandise or services listed therein.

ATTRACTIVE CBL's: Large variety of styles; cartoons, colors. Samples 25¢ (deductible). Levin, K2MTT, 1460 Carroll St., Brooklyn, N. Y. 11213.

CB QSL CARDS-100 two-color \$3.00 postpaid, samples—10¢. Rusprint, Box 7575, Kansas City, Missouri 64116.

Quality OSL's—New Low Prices. Samples 10¢. 25¢, 50¢. Savory, 172 Roosevelt, Weymouth,

CB LOG BOOKS-50 pages BIG, loads of entries per page, space for all needed information. This is THE ORIGINAL CB log book-best seller since 1960. Only \$1 postpaid. Harewood , 1536 Lexington Avenue, New York 29, N. Y. (limited supply at this price)

HAM SACRIFICE—Deluxe Hallicrafters 6&2 meter ham transceiver, top condition, orig. cost \$395.00. Internal AC supply. Best offer. Box D, S9 Magazine, 300 West 43rd St., New York, N. Y.

SHORTWAVE RECEIVER—Hallicrafters Model SX-42 AM/FM super receiver, covers CB, AM-BC, FM & police bands. Needs minor work but is clean outside. A real beauty. Best offer. Box D, S9 Magazine, 300 West 43rd St., New York, N. Y. 10036.

Hi-Fi AMPLIFIER —Grommes 10 w. Model 55-C mono amplifier in top notch condition, sounds beautiful. In metal cabinet. Only \$20. Box D, S9 Magazine, 300 West 43rd St., New York, N. Y. 10036.

UNWANTED CB gear kicking around your CB shack? Everybody has some! Turn it into fast cash with an inexpensive (10¢ per word, no minimum) S9 classified ad which will be read by more CB'ers than an ad placed anywhere else at any price. You'll probably be deluged with checks. Closing dates on the 15th of the 2nd month preceding date of publication.

FREE SAMPLES—CB QSL CARDS—\$2.50 per 100 in 3 colors, POSTPAID. Garth Printing Company, Box 51S, Jutland, New Jersey.

Subscription form between pages 48 and 49!

ATTRACTIVE CBL's: Guaranteed largest selection of INDIVIDUAL styles. Samples 25¢ (deductible). Levin, K2MTT, 1460 Carroll St., Brooklyn, N. Y.

CB QSL Cards. New, Kute, Klever, Komical designs. Reasonable prices. Brilliant colors, including beautiful silver and gold. Samples Free. M. Hellwig, Box 425, Lake Wales, Florida.

FCC WARNING DECAL Against Unauthorized Use . . . 2 x 3 . . . 35¢ 4/1.00, 3 x 4 65¢ 2/1.00. Box 457, Encino, California.

LOG BOOK for the CB'ers. Over 1100 lines 17 inches long in plastic ring binder. S9 call map printed on inside cover. \$1.00 postpaid. CAROLINA CAMERA PUBLISHERS, Post Office Box 1728-S Wilmington, N. C. 28402.

CB'ers—Our easy-do Dual Conversion adapter kit improves selectivity, increases sensitivity. Often copied but never duplicated. For HE-15, A, B; 800; 910, A, B, C; Mark VII; 770, 1, 2; Messenger; GW-10 etc. \$15.50, with tubes \$17.50. Also, Speech Clipper-kit complete \$17.85 or \$5.00 deposit plus COD. Results! Not promises. There is a difference. Free literature Dept. #12S, Bainbridge Radio Electronics, 2839 Briggs Avenue, New York 58, N. Y.

FOR SALE:-Ray-Tel TWR-1 and TWR-2, write J. Edwards, 28-C Woodland Terrace, Columbia.

TNS MOBILE NOISE ELIMINATOR—No Coils. uses 6AL5-12AX7! Schematics, parts list, step-bystep instructions \$1:00. FRANKEL, Box A-143, Wantagh, New York.

CB QSL SWL Cards that are different. Quality Card Stock. Samples 10¢. Home Print, 2416 Elmo, Hamilton, Ohio.

CB-QSL's over 100 designs, samples-10¢. Rogers, KOAAB, 961 Arcade, St. Paul 6, Minn.

NOW-cards of distinction for discriminating CB'ers. Your photo on cards from snapshots or send us your ideas and designs for custom work by professional artist, samples 25¢. Dick McGee, 1444 Home Street, Jacksonville 7, Fla.

WALKIE-TALKIES, Telecon Line, Direct from Japan 100 mw and 1 Watt Units. Catalog and Order Form Airmailed. Write Rotoken Corporation, 18 Mikawadai-Cho, Minato-ku, Tokyo.

CB QSL's, 100 for \$3.00, samples 25¢, Redbird Printers, Freedom, Indiana.

QUESTION—Want to design a QSL card? Sampler Instruction Kit 25¢ Wow! What cards you can create. \$1.50 and up 100. Samco Box 203, Wynantskill, N. Y.

WALKIE-TALKIE RADIOS: CITIZEN BAND EQUIP.; INTERCOMS; RADIO-TV PARTS FREE CATALOGUE—ALLEN ELECTRONICS. 4142A Main, Flushing 55, N. Y.

CB QSL's 100 three colors \$2.00 samples dime. Bob Garra, Lehighton, Penna.

S9 = more news, more authors, more value!



With all the deluxe features and performance you could possibly want. A new dual conversion 6 channel crystal controlled transceiver with tunable receiver. S meter and signal strength output indicator, external crystal socket, auxiliary speaker terminal and universal power supply are only a few of the many plus features that make the T & C II outstanding. Deluxe chrome cabinet 199.95

10% down \$2000 (\$199.95)

Order Today From Hamateur Headquarters

THE LEW BO	nn			
Distributors of Nationally Known Amateur Equipment Dept. \$912 67 South 12th \$t., Minneapolis 3, Minn.				
Call, write or use could have a	1			
Enclosed find \$ Send complete specification I & C II Transceiver				
] 	Call letters			
CityZone	_State			

December 1963 • \$9 • 61



Alex & Vince Electronics	
Antenna Specialists Co.	
Browning Labs	
Burns Electronics	
CB Supply	
Carr Plastics	
Comtran Assoc.	
e.c.i. electronics communications, inc.	
Electro-Winders Co.	
Electronic Circuits Handbook	
General Radiotelephone Corp.	
Gil Severns	
Graham Radio	
Grove Electronics	
Hallicrafters	
Hammarlund	
Heath Co.	
Hy-Gain Antenna ProductsCover 3, 1, 4	
International Crystal Mfg. Co.	
Jay's CB Service	
Johnson, E. F. Co.	37, 39
KBG Electronics	36
Knights, James, Co.	24
Knox Electronics	60
Lafayette Radio	64
Lafayette Radio Assoc.	59
Lew Bonn	61
Lyndhurst Camera House	45
Master Mobile Mounts	59
Mosley Electronics, Inc.	14, 15
Multi Elmac Co.	53
New Products	50
Part 15 Handbook	51
Parts Unlimited	60
RCA Electronic Components & Devices	
Radio Product Sales	10, 56
Raytronics	63
S9 Bound Volume	
S9 Subscriptions	25, 48
Sonar Radio Corp.	
Texas Crystals	50
Tram Electronics	
Trurite Service	
Turner Microphones	
World Radio Labs	

New "Audio-Aid-All" Clipper-Filter kit, fits any transceiver, boosts modulation, aids reception, \$10.99. Hy-Gain Mark II Colinear, \$29.95. Omni-Topper, \$10.97. Best buy: DP = 2 BC/CB antenna coupler, \$4.99. Noisejector, NJ-7, \$4.49 Postpaid! For Heathkits, our preamps double reception! SK-3 Preselector kit fits GW-10, GW-11 \$8.99. SK-4 Preselector kit fits GW-12, \$8.99. Wired, \$11.99. Postpaid! HOLSTROM ASSO-CIATES, Box 8640-S, Sacramento, California, 95822.

ALL NEW 3 COLOR 1964 CB MAPS—Yes the famous red-on-white S9 map has been sold out. We've reprinted it in striking red and black on a gold background, big $8\frac{1}{2}$ " on 11" size, and on heavier paper too! You won't want to miss this CB value, and they will be gone before you know it. These are only 35ϕ each, postpaid. Bulk orders of 10 or more, only 25ϕ each. Order now! Send to: Wall Certificate, S9 Magazine, 300 West 43 St., New York, N. Y. (10036)

CB QSL's—CALL LETTER D-CALS. SUPER FAST SERVICE ON ORDERS AND REORDERS. 15 Samples—25¢. Dick, 19QA0625, Route S9-4, Gladwin, Mich.

CB QSL SAMPLES 20¢ (refunded). America's finest!!! Sakkers, S9, W8DED, Holland, Michigan.

CLUBS: NEW ILLUSTRATED LITERATURE. BADGES—DECALS AND ALL THE "GOOD-IES." WRITE—1W6216 % Errol Engraving, Westfield, Mass.

CB transmitters \$6.00. Other bargains, send 10¢ for list. Vanguard, 190-48—99th Ave., Hollis 23, N. Y.

CB QSL Cards. Samples 10¢. Malgo Press—Box 375—Toledo, Ohio, 43601.

CB—HAM—QSL—Eyeball Cards, Samples & Price List 20¢, refundable. Dave—KHG9638, Box 291, Waynesville, Ohio.

ATTENTION! Quality CB and QSL cards that demand attention. Send for catalog and samples. 25¢ (deductible). Dunnahoo Graphic Services, Dept. S. 64 Wilbraham Road, Springfield, Massachusetts.

QSL's. Gorgeous 5 and 6 color rainbows for 2 color prices. Beautiful quality. Immediate service. Samples 10¢, refundable. Harms, KDI1143, 905 Ferneld, Edgewater, Florida 32032.

QSL Cards—100 2-color glossy, \$2.50, postpaid. Samples, dime. Ramsbottom Printing, Box 2375 Kirksville, Mo.

FREE CB QSL SAMPLES. From \$2.00 per 100. Radio Press, Box 24S, Pittstown, New Jersey.

CRYSTALS, Mailed Anywhere. Any channel, any set all \$2.25 each. Thousands in stock. Shipped same day. Cash orders shipped postpaid. Worcester County CB Sales, 110 Worcester St., No. Grafton, Massachusetts.

CB-QSL CARDS, 45 designs, Free brochure. Woody, 2611 Shenandoah, St. Louis 4, Mo.

Is it time to renew your \$9 subscription?

USED TRANSCEIVERS: Cadre 500, channels 4, 11, 15, Excellent Condition. \$159; Johnson Viking* Excellent \$79; CD-5*, Good, \$69; Eico 762, Good, \$55. All transceivers include crystal (s), microphone, bracket except*, and 12/115 volt power supply. GUARANTEED 90 DAYS. California Automobile Radio, 1047 East Colorado Blvd., Pasadena, California, MU 1-6449.

QSL's. Top quality, reasonable price. Samples 20¢. CB Press, Box 281, Oak Park, Illinois 60303.

PHOTOSTAMPS OF YOUR CB STATION GUM-MED BACK FOR CARD SWAPPERS 100-\$1.50, SAMPLES 10¢. MORGAN, 433 Euclid, Akron, O. 44307.

QSL'S Class D & Part 15. See our NORTHERN 880 QSL in September's Part 15 Korner. Four nutty styles, you put in your own call. Cards navy blue on white hi-quality matte stock. Lowest prices for highest quality: only \$1 for 100. Samples 10¢. Nussbaum, 1440—54th Street, Brooklyn, N. Y., 11219.

CB QSL's—BROWNIE W3CJI/3W1974. 3111D Lehigh, Allentown, Pa. 18103. Catalogue with samples 25¢.

Picture of yourself, home, equipment etc., on CB—QSL's made from your photograph. 250-\$7.50 or 500-\$10.00 postpaid. Samples free. Write to Picture Cards, 129 Copeland, LaCrosse, Wis.

GLOSSY 3-COLOR QSL CARDS. 100-\$4.50. Free Samples. Rutgers Vari-Typing Service, Thomas Street, Riegel Ridge, Milford, N. J.

CB QSL's. Samples 10¢. Sunset Print Shop, Barnett Hill, Walpole, N. H. 03608.

Q-STAMPS ADD A SMILE TO YOUR CBL's! Your photo in either of two postage-stamp sizes: 100 small or 50 large, \$2.00 per gummed-back, perforated sheet. FREE SAMPLES! Send self-addressed stamped envelope to Q-STAMPS, Box 149, Dept. 5A, Gary, Indiana 46401.

\$1.49 BUYS AMAZING NEW TOOL. 2" curved lucite tip bends light from pocket flash enabling instant inspection of tubes, sockets, resistors, etc., 101 uses! Complete with batteries. Satisfaction guaranteed. Mail to LuLight, Box 212, Glendale, California.


CALL CARDS—BADGES—DECALS—"GOOD-IES." ILLUSTRATED LITERATURE WITH SAMPLES 25¢. 1W6216 % Errol Engraving, Westfield, Mass.

Convert the inexpensive surplus BC-659 to CB with crystal filter, AVC, squelch bias, Pi coupling, electronic push to talk, xtal controlled receiver, 2 RFs, 14 tube operation. Conversion parts kit and plans \$20.60. Plans only, \$2.00. Jay's CB Service, P.O. Box 173, Citrus Heights, Calif.

New HI-GAINER, tremendous penetration, BIG sound audio punch. Highest quality fully transistorized audio-compressor-clipper and amplifier. Chrome plated case. Ready to use. FREE Literature. \$22.95 postpaid. Dealer Inquiries Invited. CONTROL LABS, 123 Avenue U., Brooklyn, N. Y.

More people read more things in \$9!

Jhis is the NUVISTAPLUG



The NUVISTAPLUG is a highly effective nuvistor amplifier designed as an exact replacement for the present rf amplifier tube in most communications receivers.

The NUVISTAPLUG will replace 7 pin miniature pentodes only. It will operate in almost 80% of all receivers using a 7 pin miniature pentode as the rf amplifier, reducing the noise level quite noticeably, and thus making weak signals popout above the noise level.

The NUVISTAPLUG is sold on a money-back guarantee in the event that it doesn't improve your particular receiver. More than 2,000 Nuvistaplugs are currently in operation, and the manufacturing facilities have been stepped up heavily.

NUVISTAPLUGS are now available in large quantity for immediate delivery. Be certain to specify exactly which model is desired. Don't delay! Your receiver most likely will be greatly improved by adding a NUVISTAPLUG. You'll never know unless you try it.

ONLY \$19.95

postpaid (No C.O.D.'s)

RAYTRONICS

% S9 MAGAZINE 300 West 43rd Street New York 36, N. Y.

N.Y.C. Residents add 4% City Sales Tax

December 1963 • S9 • 63

LAFAYETTE LEADS in CITIZENS E 0

LAFAYETTE HE-75 1-WATT 13-TRANSISTOR "WALKIE TAI KIE

2 for 129.00

Imported

- Variable Squelch Circult Crystal-Controlled Receiver and Transmit
- Uses Powerful Silicon Output **Transistors**
- Push-Pull Audio Dutput Runs on Penlight cells or Optional Nickel Cadmium Rechargeable

Battery Pack Meets FCC Requirements for Licensed Operation Part 19

NEW! LAFAYETTE

HE-29C 9-TRANSISTOR

CB "WALKIE TALKIE"

CITIZENS BAND **TRANSCEIVER**

LAFAYETTE HE-20C

Officially Approved for Use In CANADA Type Approval No. 169361029



FOR THE YOUNGSTERS **NEW! HA-70 3 TRANSISTOR**

"WALKIE TALKIE

- Range Up to 1/4 Mile
- Effective Super-Regen Circuit Completely Wired-

Ready to Operate

for 21.00

8 Crystal-Controlled Transmit Positions plus 8 Crystal Controlled Re-ceive Positions

Tuneable over all 23 Channels Built-in Power Supply for 110V AC or 12V DC

Complete with Matched Crystals for Channel 9

LAFAYETTE HE-100 12-TRANSISTOR "WALKIE TALKIE"

with Noise Squelch

Imported

2 for 78.88

- Separate Microphone and Speaker for Better Modulation and Increased Range
- Crystal Controlled Transmit & Receive
- Superhet Receiver Has AVC, Push-Pull Audio Output
- Optional Plug-In 117 volt power pack Complete with Leather Case, Ear-
- phone Batteries and Antenna
 - No License Required (FCC Reg. Pt. 15)

Imported

SYOSSET, L. I., N. Y. NEWARK, N. J. PLAINFIELD, N. J. JAMAICA, N.Y.

NEW YORK, N. Y. BRONX, N. Y.

SCARSDALE, N. Y.

MAIL THE COUPON FOR YOUR FREE 1964 LAFAYETTE

CATALOG

PARAMUS, N. J.

BOSTON, MASS.

NATICK, MASS.

2 for 49.95 Transmits & Receives up to 1.5 Miles Push-To-Talk Operation Crystal-Control Both on Transmit & Receive 115V to 9V Power Pack Optional At Extra Cost Complete with Earphone, Leather Case, Antenna and Penlight Batterles

> LAFAYETTE RADIO ELECTRONICS DEPT. S91-3 P.O. BOX 10, SYOSSET, L.I., N.Y.

enclosed for stock No. shipping charges collect.

I would like to open an EASY PAY Account for above order.

Send me the Free 1964 422 Page Lafayette Catalog

Name

No License Required

(FCC Reg., Pt. 15)

Address

Zone

hugain does it again...

the new improved GLR II BASE STATION ANTENNA FOR CITIZENS BAND

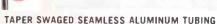
- 8db Gain in All Directions
- Large Signal Capture Aperture
- Rugged Double Grip Mast Bracket
- Unique Static Arrestor
- Taper Swaged Seamless **Aluminum Tubing**
- Quickly and Easily Installed

NEW MECHANICAL SUPERIORITY

Structurally, the CLR II is rugged. Every component part has been subjected to exhaustive and exacting laboratory and field testing to insure maximum durability.

RUGGED DOUBLE GRIP MAST BRACKET

Heavy gauge mast bracket binds the CLR II solidly to the mast. Provides two separate points of support to bottom 12" of the radiator and top 12" of the mast. Locks CLP. II in erect position at all times.



New engineering design tapers tubing diameter abruptly with strategically located swagings. Decreases wind load and gives added strength to the antenna. CLR II will stand gale-force winds.

COMPARATIVE PERFORMANCE CHARTS DOCUMENT THE PERFORMANCE SUPERIORITY OF THE CLR II!

Write for yours today.

Only **\$29.95** CB Net

HY-GAIN ANTENNA PRODUCTS CORPORATION

World's Largest Manufacturer of Communications Antennas 8442 N.E. Highway 6 Lincoln, Nebraska

NEW ELECTRICAL SUPERIORITY Performance-wise the CLR II delivers an

unparalleled 8db of omni-directional gaindoubles the effective radiated power of the antenna.

3.4db OMNI-DIRECTIONAL GAIN

3.4db of omni directional gain in measured field strength intensity is achieved through using maximum legal aperture (greatest possible signal capture area). By using maximum legal height for the radiator (1910"), the radiator is electrically extended to % wave length. Full 1/4 wave length (9') horizontal radials provide a ground plane system. The % wave length radiator working against the 1/4 wave ground plane system produces the lowest possible angle of radiation-directs a maximum amount of energy along the horizon for greatest possible range.


6db CIRCUIT GAIN

6db gain in improved signal-tonoise ratio is accomplished with Hy-Gain's unique built-in static arrestor. Reduces atmospheric noises - prevents static build-up. Reduction in static build-up results in gains in signal-to-noise ratio of 6 to 20db while minimizing lightning hazard to your equipment.

NEW SOLID STATE MATCHER

New Solid State Matcher is permanently weather protected. Recessed 52 ohm coax connector, imbedded in moisturesafe housing, insures against electrical failure, SWR is less than 1.2:1.





PUNCH to your antenna!

GO SIDEBAND WITH THIS GENERAL ALL-STAR TEAM!!

A. General 615-B Multifunction Bridge: Complete transmitter and antenna system analysis! This precision instrument measures true power, standing wave ratio, and relative field strength. The 615-B also calibrates and checks the performance of any 2-way radio from 27 MC to 54 MC... \$39.95.

B. General SBT-3 Sideband Generator: The newest concept in two-way communications! Simply plug the SBT-3 into General's MC-5 Sidebander or any CB-transmitter. The SBT-3 automatically generates a double sideband suppressed carrier signal for greater range. 50 watt double sideband construction*. 25 watt AM construction*..\$99.95.

C. General MC-5 Sidebander: The world's most advanced 11 meter two-way radio! Highlight features: 15 WATT CONSTRUCTION*; Sideband receiver adapter for SIDEBAND RECEPTION; 3.2 watts minimum output; New Zener diode shunt noise clamp and series gated limiter circuit for highest noise limiting ever achieved; New ultra-low drift oscillators for unsurpassed stability; New high level tone signal; 6V, 12V, 115V operation...\$229.95. MC-5 (less Sideband adapter kit)...\$199.95.

Under present rules part 19,32 the FCC does not provide for more than five (5) watt input in the Citizens Radio Service (26,965-27,255 MC Band)

10% Down! Up to 3 years to pay! See your local General Dealer or write: Dept. S12,

GENERAL Radiotelephone Company

3501 West Burbank Boulevard, Burbank, California Phone: 849-6891 Area Code: 213

S9

300 West 43rd Street New York 36, N.Y.

Controlled Circulation Postage Poid at New York, N. Y.

62M13-64DEC 65

AL BROWDY-1103968 1962 S STEARNS DR LOS ANGELES 34 CALIF