Communications Engineering Digest/The Magazine of Broadband Technology

October 1983



- Scrambling for pay TV: moving to the front burner
- Upgrades make dollars and sense
- New section: Teledelivery

## TEGEN

for Immediate Availability of all CATV equipment



TELE-NIRE SUPPLY

7 MICHAEL AVENUE, EAST FARMINGDALE, NEW YORK 11735

IN NEW YORK 516-293-7788

TOLL FREE 800-645-9510

**CALIFORNIA** 415-794-1821

**FLORIDA** 813-371-3447

**PENNSYLVANIA** 717-282-2340

TEXAS 214-988-3226

4. 2. 2 B A A B B

## IT'S EASY TO SEE WHY WE SELL SO MUCH PIII.

NEW DOUBLE-CLAD™ CENTER CONDUCTOR CORROSION PROTECTION WITH STRIPPABILITY.

IMPROVED, FOAM POLYETHYLENE DIELECTRIC.

TOUGH, DURABLE POLYETHYLENE OUTER JACKET.

CO-EXTRUDED COLOR TRACERS IN VARIOUS COLORS AND COMBINATIONS. because we're making it better than ever.
And our new anti-corrosion, Double-Clad
center conductor treatment is just the latest improvement.

ouble-Clad is an innovative treatment involving both a pre-coat and a newly developed compound which combines with the copper surface of the center conductor to lower its corrosive potential. The result is a two-level conductor protection system. When the conductor is cleaned, the first level is easily removed. However, the second level of protection stays with the clean center conductor and remains bonded to the conductor surface for a long-lasting barrier against corrosion.

ur advanced extrusion technology has created a micro-cellular foam polyethylene dielectric with improved uniformity of cell structure. The result is a cable that's easier to handle and tougher to damage, with superior structural return loss performance.

ur linear, low-density polyethylene outer jacket is tougher than ever and can include co-extruded tracers at no extra cost. The tracers are available in various colors and color combinations. In multiple cable hookups they can drastically reduce the time required to make sure the right cable makes the right hookup. PIII is available in a variety of configurations, including dual .500 and .625 to meet even the most demanding customer requirements. And every reel is 100% sweep-tested.

re're continually improving quality and maintaining competitive prices. That's why PIII continues to be your best buy in coaxial cable.



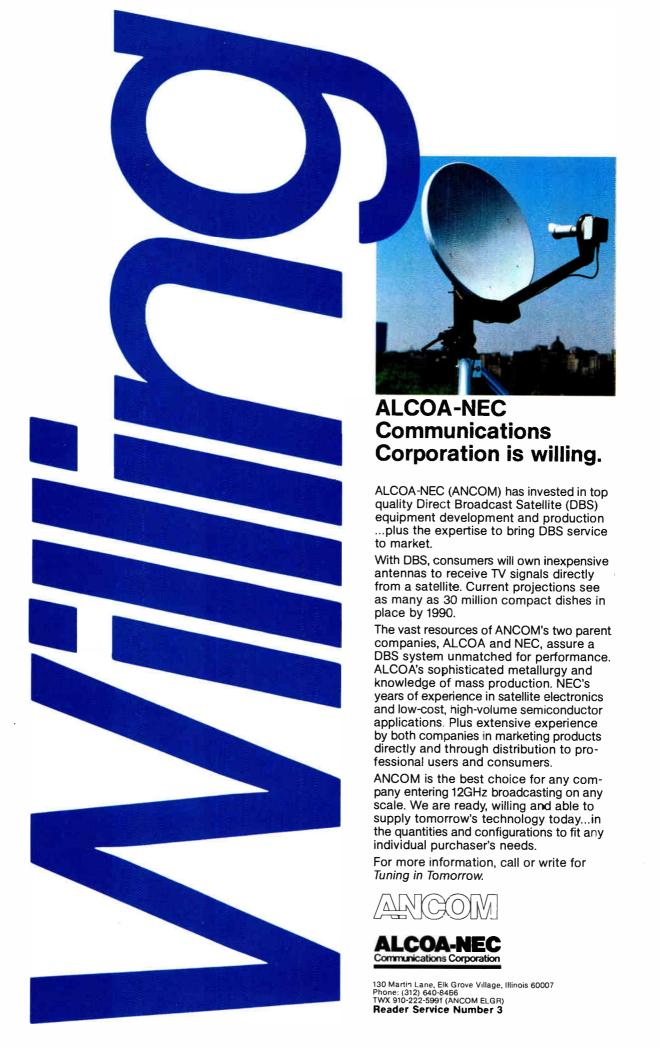
CABLE HOME GROUP

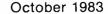
Comm/Scope CATV Coaxial Products

P.O. BOX 1729 HICKORY, NORTH CAROLINA 28603 800-438-3331 TELEX: 802-166

Reader Service Number 2

SIE COS COSSIMUOL





VIDEOCIPHER



Reader Service Cards available in this issue.

## COMMUNICATIONS NEWS

## Hughes sends second satellite up

**13** 

Galaxy II, dedicated to data, voice and teleconferencing purposes, was successfully launched Sept. 21.

## INTERFACE

## AT&T, Coleco join forces

24

In an attempt to get videogames into homes more efficiently, Coleco plans to send games over phone lines to subscribers.

## **COVER STORY**

## **Headend encryption**

30

Scrambling of signals is taking on increased notice and application. A review of state-of-theart encryption decoding is supplied.

## 1

M/A-COM LINKABIT's Video Cipher.

## TECH II

## **Underground construction**

**37** 

Underground is replacing aerial construction especially in new markets. Restoration of property after the cable is buried is a must.

## PRODUCT PROFILE

## Trenchers, plows, backhoes

42

A listing of the manufacturers offering this product.

## FEATURE STORY

51

## **Upgrades make dollars and sense**

Industry construction consultant Michael Morris examines the most efficient way to upgrade

a system to gain additional channel capacity.

## TELEDELIVERY 62

A new feature section, written by teletext expert Gary Arlen, highlights the latest videotex/teletext news.

### DEPARTMENTS

Techscope	7	Ad Index	68
Seminars	9	Product News	70
In Perspective	11	People	72
Classifieds	66	In Orbit	74





About the cover

Photographer Rob Stuehrk captured the analogy of scrambled pay services by cooking up three dozen eggs and adding to his gas bill in order to convey the idea behind this month's cover story.

## Roart

A CLOSER LOOK AT ROART'S REINFORCED PEDESTAL

— Now Competitively Priced and Superior to Steel —

Multiple Layers...

## Multiple Advantages...

- NON-CORROSIVE Fiberglass cannot rust and is favored in coastal, tropical, and alkaline soil areas.
   Reduce maintenance costs by not having to replace unsightly, rusted-shut or structurally-affected pedestals.
- SHAPE MEMORY Fiberglass is impact resistant and will not dent. Always remains easy to open and close.
- LOW PROFILE Less obtrusive in field. Roart pedestals can be custom-made to your height requirements.
- EXCELLENT INSULATOR Decreases the chance of shorting circuitry or signal interference.
- HEAT RESISTANT Fiberglass will chemically extinguish flames. Fiberglass dissipates heat and, unlike steel's oven effect, fiberglass maintains a lower inside pedestal temperature.
- LIGHTER WEIGHT Reduces shipping costs, and installers prefer our lightweight pedestals which reduce fatigue and increase productivity.

 UNIQUE PATENTED INTERLOCK-ING DESIGN — Seals out weather and insects, while allowing easy entry.

— STRENGTH — Pound for pound, fiberglass is stronger than steel. Fiberglass is used in boats, refinery tanks, stairways, ladders, and more.

Fiberglass vs. Steel — there's no comparison.
Call your local distributor or contact us directly for additional information.

Roart's Fiberglass
Reinforced Pedestal...
Extra advantages
without extra cost.

UNIQUE INTERLOCK DESIGN

provides environmental protection but permits instant cover removal. Loosen one bolt and the cover lifts off. Close-tolerance construction shuts out dust, dirt, rain, snow, and insects.





DIAMOND COMMUNICATION PRODUCTS, INC. 500 NORTH AVENUE, GARWOOD, N.J. 07027 • (201) 789-1400

## **Techscope**

## A standby warning

A federally issued warning on power assemblies has been made public to cable operators and other companies that use standby power equipment. The Occupational Safety and Health Administration announced the hazard alert, declaring that there are "substantial hazards associated with the operation and servicing of battery-operated standby power supplies such as those used by cable television firms." Such batteries, the agency stated, should be equipped with adequate venting apparatus plus an overcurrent protective device. Without such safety valves, OSHA said, batteries could develop potentially explosive hydrogen gas or release corrosive fumes. While OSHA has not established a rule nor law requiring the addition of the suggested safety equipment, Tab Wilson of Cable Safety Systems, which offers safety venting systems for standby battery supplies, said only 1,000 out of an estimated 51,000 standby power supplies in use in the U.S. are equipped with OSHA's recommended equipment. Cable Safety Systems is located at P.O. Box 20428, San Jose, Calif. 95160, (408) 268-0908.

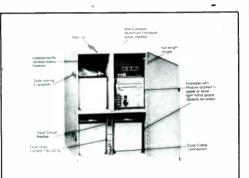
## Ad-supported videotex service to debut

VideoLog, an ad-supported business-to-business videotex service, will be unveiled at the WesCon Electronics Conference and Exhibition Nov. 8-11 in San Francisco. The new offering will serve as an on-line product catalog for the electronics industry, according to officials at Videotex Information Corp. Personal computers, ASCII terminals and

AT&T Sceptre videotex terminals will be able to access VideoLog using telephone lines. However, the company later plans to expand the service to cable as well. According to President Alan Brigish, when that expansion takes place will be a function of how fast two-way interactive headend technology develops. "It will happen as soon as the systems become available," he said.

## Sammons signs security agreements

Sammons Communications has made two recent moves in the security realm; one with the Dallas police and another with Cableguard Inc., an independent purveyor of cablerelated security services. The arrangement Sammons concluded with the Dallas police called for the installation of new cable lines and use of a strand already in place for a closed circuit television security surveillance system, nicknamed "video cop." The system, which Sammons developed with the Dallas police, operates in a four-block radius of shops and businesses in the University Park area of the city. Video signals from six remote cameras installed in three locations in the area are transmitted via cable to the police station, where the monitoring takes place. The agreement in principle Sammons reached with Cableguard Inc. allocates one channel in the Sammons system to Cableguard for the provision of security services. According to Jim Rosene, director of public relations for Sammons, the company formerly provided its own security services to subscribers, but due to a variety of factors and principally to an inability to capitalize on efficiency in numbers, Sammons decided to lease the channel to Cableguard.




## Standby Power

## **Features**

- Compact Size
- Modular Design
- Rugged Construction
- Ultra-Reliable
- Maximum Standby Time
- Inverter
- Cycle Battery Charger
- Corrosion-Resistant
- Optional Remote Status-Monitoring and Over-Ride Control

## Wilk Power and Video

16255 Ventura Blvd., Suite 1001 Encino, CA 91436 (213) 788-2338



## Messed Up.



## Dressed Up.



CWY created a way to make tangled, inefficient multiple dwelling enclosures orderly, secure and easy to service

...the revolutionary new from the enclosure. Omni-Rack™system\*. The Omni-Rack's leads...no unique panel and rail missing labels... design means easy auditing. connecting, STAMPED NUMBERS disconnecting and changing subscriber status. Leads connected to the underside of Omni-Rack punched

panels are labeled permanently by stamped numbers on the tops of the panels. Once leads are connected, they need never be touched again—checking or changing status means handling only jumper

D-RING/

F-FITTING

cables. Plus, for additional security, the Omni-Rack comes with exclusive aluminumcoated log cards which may be kept away

No danalina DEBOSSED I.D no searching quick and for the right lead Any combination of punched and perforated panels may be attached in any of five rail positions...the

Omni-Rack's inherent design flexibility means you've finally got a secure, easy to service system. Service personnel save time...and that saves you money.

ALUM. CARD

To find out more about Omni-Rack and CWY's complete line of CATV solutions, call or write today.

\*Patent pending

## Not just supplies. Solutions.



## Seminars

## October

- 2-4: The annual convention of the Pacific Northwest Cable Communications Association will be held at the Sheraton Hotel in Spokane, Wash. Contact Hank Sexton Jr., (206) 357-9381.
- 3-5: The third annual conference on videotex sponsored by Ohio State University will be held at the Hyatt Regency Hotel in Columbus. Contact W. Wayne Talarzyk, (614) 422-5725.
  3-6: The Eight Data Communications Symposium, jointly sponsored by IEEE Computer Society, IEEE Communica-

sponsored by IEEE Computer Society, IEEE Communications Society and The Association For Computing Machinery, will be held in Cape Cod, Mass. Contact Andreas Salazar, (201) 834-3740.

3-7: A Community Antenna Television Association advanced technical training seminar co-sponsored by the Texas Cable Television Association will be held at LaQuinta Motel in San Antonio, Texas. Contact (305) 562-7847.

**4-6:** A **Bionder-Tongue** MATV/ CATV/LPTV/TVRO technical seminar will be held at Ceasar's World in Atlantic City, N.J., in conjunction with **L-C-A Sales**. Contact Craig Kemper, (201) 679-4000; or L-C-A, (914) 961-4700.

**4-6:** LPTV East, sponsored by the **National Institute for Low Power Television**, will be held at the Sheraton Washington (D.C.) Hotel. Contact Darlene Geller, (203) 852-0500.

5-7: University of Wisconsin—Extension, Department of Engineering & Applied Science is conducting a tutorial on "Community Antenna Television Service: Equipment Availability, System Design, Terminology." Contact Francis P. Drake, (608) 263-7427.

8-10: The '83 Sat Expo sponsored by Xorrox Corp. and University Graphics Inc. will be held at the Red Lion Inn, San Jose, Calif. Contact Andy Gibbs, (408) 978-8212; or Lloyd Covens, (303) 759-1099.

10-11: The annual convention of the lowa Cable Television Association will be held at Stouffer's Five Seasons Hotel in Cedar Rapids. Contact Neil Webster, (319) 252-1343, or Jon Lash, (319) 395-7801.

10-14: The Fiber Optic Communications and Local Area Networks Exposition organized by Information Gatekeepers will be held at Bally's Park Place Hotel in Atlantic City, N.J. Contact (617) 739-2022.

11: The Bay Area Cable Club and the San Francisco Bay Area Chapter of Women In Cable will sponsor their third "Channeling Into Cable" seminar on the technical aspects of cable TV for the non-technical at Gallagher's in Oakland, Calif. Contact John Cribb, (415) 785-6077; or Patricia Trosclair, (415) 485-0813.

11-12: A seminar on "Telephone Bypass Technologies and Economics" sponsored by **TeleStrategies Inc.** will be held at the Hyatt Arlington in Washington. Contact (703) 734-7050. 11-13: The fall convention of the **Alabama Cable TV Association** will be held at the Grand Hotel in Point Clear, Ala. Contact David Dea, (205) 476-7657.

11-13: A Jerrold technical seminar will be held in Williamsport, Pa. Contact Diane Bachman, (800) 523-6678 or (215) 674-4800.

11-13: A workshop on "CATV Management, Engineering and Operating Principles" sponsored by **abc TeleTraining Inc.** will be held in Chicago. Contact (312) 879-9000.

12-14: Magnavox CATV Systems will hold a field training seminar with its Mobile Training Center in Richmond, Va. Contact Laurie Mancini, (800) 448-5171; in New York, (800) 522-7464.

17-19: Magnavox CATV Systems will hold a field training seminar with its Mobile Training Center in Richmond, Va

Contact Laurie Mancini, (800) 448-5171; in New York, (800) 522-7464.

18: A meeting of the International Association of Satellite Users will be held at the Twin Bridges Marriott Hotel in Washington. Contact Donna McCaughey, (703) 437-5457.

18-19: The sixth annual Newport Conference on Fiberoptic Markets will be held at the Sheraton-Islander Inn, Newport, R.I. Contact Kessler Marketing, (401) 849-6771.

18-20: The 26th annual convention of the Mid-America Cable TV Association will be held at the Hilton Plaza Inn, Kansas City, Mo. Contact Rob Marshall, (913) 887-6119.

19-21: The eighth annual conference of the Public Service Satellite Consortium and Services by Satellite will be held at the Washington (D.C.) Hilton Hotel. Contact (202) 331-1154 or 331-1960.

25-27: A Jerrold technical seminar will be held in Nashville, Tenn. Contact Diane Bachman, (800) 523-6678 or (215) 674-4800.

26-27: A seminar on "Cable Video Conferencing: Institutional and Municipal Uses" sponsored by Berks Community Television will be held at the Sheraton Berkshire Inn, Reading, Pa. Contact Ed Ciesla, (215) 374-3065.

**30-Nov. 1:** The "1983 National Over-the-Air Pay TV Conference and Exhibition" sponsored by the **Subscription Television Association** and the **MDS Industry Association** will be held at the Century Plaza Hotel in Los Angeles. Contact Lavonne Meyer or Valerie Scarbrough, (213) 821-3598.

## November

- 1-3: The Atlantic Cable Show will be held at Atlantic City Convention Hall in Atlantic City, N.J. Contact (609) 848-1000.
- 1-3: The Western Design Engineering Show & Conference, to be held at the Los Angeles Convention Center, will be sponsored by **The American Society of Mechanical Engineers**. Contact Western Design Engineering Show & Conference, (212) 370-1100.
- 1-3: A Blonder-Tongue MATV/ CATV/LPTV/TVRO technical seminar will be held at the Ramada-Court of Flags in Orlando, Fla., in conjunction with **Enjay Associates**. Contact Betty Karas, (201)679-4000; or Enjay, (813) 953-9843.
- **2-3: Titsch Communications** will sponsor a seminar entitled "Financial Opportunities in Mobile Communications" at The Union League Club in New York. Contact Beverly Mang or John Winsor, (303) 295-0900.

## Looking ahead

Nov. 1-3: Atlantic Cable Show, Convention Hall, Atlantic City, N.J.

Dec. 11-12: NCTA's National Cable Programming Conference, Biltmore Hotel, Los Angeles.

**Dec. 13-15:** Western Cable Show, Anaheim Convention Center, Anaheim, Calif.

Jan. 18-20: Texas Show, San Antonio Convention Center, San Antonio, Texas.

Feb. 6-8: National Mobile Communications Expo, Disneyland Convention Center, Anaheim, Calif.

March 5-7: Society of Cable Television Engineers Cable-Tec Expo '84, Opryland Hotel, Nashville, Tenn.

June 3-6: National Cable Television Association convention, Las Vegas (Nev.) Convention Center.

# Texscan CORPORATION Texscan

Texscan Computing



Texscan Danner

Texscan MST

Texscan de Mexico

Texscan
THETA-COM

Texscan is dedicated solely to the cable television industry.

Texscan places all of its manufacturing, engineering, research and development, and service energies into providing you with the highest quality products at the lowest possible cost.

Texscan provides you with the technical expertise of specialists located at each division.

And Texscan has grown solely to serve the cable industry.

Since 1976, Texscan has acquired companies which provide you with strong, established cable product lines, and at the same time, lower system costs. While each of these divisions is part of the Texscan family, each is operated like a smaller company, maintaining its own separate customer service department, sales and engineering staff, manufacturing facilities, and inventories. And each is backed by the Texscan 18 year reputation for quality, innovation, low cost, and responsive sales service support. When you need answers quickly, you get them. No waiting. No passing the buck. And no getting lost in the large company shuffle.

From test equipment to character generators to distribution equipment to addressable and non-addressable converters and more, Texscan brings you the most complete selection of cable products anywhere. All backed by the world's largest independent supplier of proprietary cable television equipment. For more information, call our toll-free number or write:

Texscan Corporate Headquarters 3102 North 29th Avenue Phoenix, Arizona 85061 (602) 252-5021 (800) 528-4066

Programming is expected to be available by January 1984, although converters will not be installed until February of that year. Estimated subscriber fees are set for \$6.00 per month per home.

The announcement signalled a major order for Pioneer Communications, which has experienced a good year, according to Larry Shredl, sales manager for Pioneer. "Business has been good," he said. "Standard converters have picked up and so have the 36- and 58-channel boxes."

Pioneer's philosophy is to offer converters for a broad spectrum of cable systems, from the sophisticated Warner Amex QUBE operations, which features the company's premium BT-1300 two-way addressable system, to the smaller converters serving systems from 12 channels up.

"With small systems upgrading from 12 channels who have anywhere from 5,000 to 10,000 subscribers, they're not interested in buying a \$100 box, but will put their money into a \$30 box," Shredl said.

Nevertheless, Pioneer is not lost on the

value of larger capacity converters geared for 450 MHz systems. At the Eastern Show, the company introduced its new wireless remote 67-channel converter that will be labeled the BC-4000 series. The BC-4000 incorporates the quality and reliability of Pioneer's BC-2000 series converters, while the full remote keyboard and special features add convenience for subscribers and greater flexibility for operators, such as a parental control feature. Another feature is the "favorite channel memory" with capacity for 10 programmable channels that the subscriber can enter to scan his preferred programs. The converter will be available in December 1983.

Shredl commented on the Just For Listening proposal and the growing interest in audio services as new revenue sources. "The cable operator is looking for inexpensive ways to get in the customer's house for less money. With Durborow's plan and our boxes, it will cost the operator about \$25 per home. That's very efficient."

## **Profile**

## **ComSonics surges ahead**

Having completed expansion to its facilities, ComSonics charges forward with plans to enter new markets

HARRISONBURG, Va.—Contrary to the cautious, "wait and see" approach adopted by many cable hardware manufacturers and suppliers during this period of industry slowdown, ComSonics, an employee-owned and -run firm located in Harrisonburg, Va., is surging ahead with plans to enter new markets and extensive additions to its headquarters recently completed.

ComSonics is a service company as well as a manufacturer. Strand mapping, system design, signal survey, FCC testing and equipment repair are but a few of the services it provides the cable operator. The company also manufactures test equipment and other related hardware and sells equipment that it refurbishes.

The additions to its Harrisonburg facilities, which were completed this June, effectively quadrupled the size of the company's previous operations. Such expansion, claims Carl Hensley, Com-Sonics vice president of sales and corporate development, does not represent a sudden rise in business, but rather signifies a long overdue resolution to a problem that had been plaguing the company for some time-the need for more space. With the two new wings, the company now can house its research, design and development department under the same roof as its management, repair and other company departments. The additional space also accommodated expansion of the company's repair labor-



Carl Hensley, (left) ComSonics vice president of sales and corporate development, consults with members of the firm's R & D group on new equipment design.

atory, equipment inventory and shipping and receiving areas.

Commensurate with, but not a direct result of its building expansion, was the company's decision to extend its repair services to include video exciters and to offer a one-year warranty on all extended bandwidth equipment 270 MHz and up that it repairs. When asked if the warranty's coverage would apply to other types of equipment in the future, Hensley said, "We're going to offer it on some of the test and headend equipment — the latest generation stuff. Of course, we can't warranty a calibration on a meter for a year because they just don't hold that long. But

we can warranty against defects in parts."

While the one-year warranty has generated only a "few takers" to date, Hensley excuses the less than enthusiastic response to the fact that "we haven't really pushed it (the warranty) in the media yet. We're making sure we have all the wrinkles out."

According to Hensley, ComSonics is considering augmenting the repair end of its business, which comprises about 50 percent of its annual sales, with the provision of turnkey service. The service, if implemented, could take any number of forms and might even involve operating with a contractor, in which case ComSonics would supply some refurbished equipment while also providing strand mapping, system design and final system proofing services.

Data communications is another area that has captured the company's attention. A few products which officials declined to identify are already on the drawing board or in various prototypical stages of development. These products most likely will offer applications for interactive systems and institutional networks. According to Hensley, however, the company feels no pressing need to rush the development of these products since "there's not much going on (there) right now."


Aside from data, an R&D project involving the monitoring of complex machinery through the use of microprocessors has also just been completed. As in the former case, Hensley refuses to elaborate on the project's nature, saying only that "It was a monitoring of some complex equipment, monitoring different parameters and giving it certain instructions to make it more energy-efficient and to be more self-diagnostic." ComSonics hopes to start production on these units in the next month or two.

Hensley was far from reticent, though, when describing his company's feelings toward the computer and microprocessorbased test equipment fields: "We're heading that way (into the development of computer-related equipment) as fast as we can go. We think it's a natural. Even in this industry, more and more of the test equipment is becoming microprocessorbased. And I think it's a natural on interactive systems to have these devices talking, so to speak, to each other."

In addition to these pursuits, ComSonics plans to continue its endeavors in the repair and test equipment arenas and is currently investigating alternative means of financing a Western equipment repair operation. Delivery on a new type of status monitor system that works in conjunction with the company's well-known "sniffer" device is scheduled to begin soon. The company has also indicated interest in the European markets with efforts to affiliate itself with at least one European nation already underway.

—Constance Warren

## "CHERRY PICK" SINGLE **CHANNELS** WITH **CADCO'S CHANNEL CONVERTER**



CADCO'S CHANNEL CONVERTER, Model CC 550 allows cable operators to "Cherry Pick" and rearrange single channels from a fully loaded cable system providing limited cable service to hotels, motels, hospitals, apartments, and other bulk buildings at a modest cost. This is the only processor in its price range that can accomodate a fully loaded 54 channel input. The CC 550's companion model, DATA CONVERTER DC 500 is designed for forward and reverse data transmission.

Features Include:

Input frequency range 6-440 MHz IF filtering, SAW AGC or manual Output level 60dBmV max. Hybrid Amp Input levels 10 to 20 dBmV



2706 National Circle Garland, Texas 75041 214-271-3651

Reader Service Number 13



Α EPU-202 UHF Tuner Ch. 14-83 75 ohm Input В EPU-303 VHF Tuner Ch. 2-13 75 ohm Input C

PIF-45MO1 Picture IF. (45.75 MHz)

D RF-3400 RF Modulator Video 1VPP Audio .5 EPU-253 UHF Tuner Ch. 3 Output

ELECTRONICS INC.

16921 S. Western Ave., #110 Gardena, CA 90247 Telex: 691738 EPD GARDENA

(213) 515-4996

Reader Service Number 14

 The Board of Directors of NCTA has announced the appointments of new committee chairmen to serve on NCTA's 1983-1984 Engineering Committee. In addition, Cox Cable Senior Vice President Gary Tjaden was reappointed as chairman of the committee. New committee members include:

Bradford Anderson, Wideband Data Corp.;

Alex Best, Scientific-Atlanta:

Frank Bias, Viacom International;

Henry Cicconi, Sammons Communications: Frank Dejoy, Suburban Cablevision;

Robert Dickinson, E-COM;

Brian Garrett, Comm/Scope:

Geoffrey Gates, Cox Cable Communications; James Grabenstein, Microdyne Corporation: Stan Guff, Oak Communications Corp., Inc.:

Michael Jeffers, Jerrold; Bradley Johnston, Group W Cable; Jeffrey Krauss, M/A-COM Laboratories; Bernard Lechner, RCA Laboratories; Robert Luff, UA Cablesystems;

F. Ray McDevitt, Warner Amex; William Petty, Capital Cities;

Thomas Polis, Communications Construction

Joseph Preschutti, C-COR Electronics Inc.; Frank Ragone, Comcast;

Robert Rast, American Television & Commu-

nications Corp.; Cliff Schrock, CableBus Systems Corp.; Abe Sonnenschein, Hughes Microwave: Gary Stanton, Southern Syndicated Systems; Dom Stasi, Warner Amex Satellite Entertain-

ment Co.: James Stilwell, TeleService R & D;

Scott Tipton, Home Box Office: Joseph Van Loan, Viacom Cablevision; Norman Weinhouse, Hughes Microwave Communications: and

Seymour Yusem, Columbia Broadcasting System.

- Magnavox CATV Systems Inc. has named Labgear Ltd., Cambridge, England, a distributor of its CATV systems equipment. Labgear, which began distributing Magnavox equipment in early August, now will distribute Magnavox equipment exclusively throughout the United Kingdom.
- Mycro-Tek has signed Video Midwest Inc. as a distributor for the Mycro-Vision™ video information display system. The distributorship agreement was announced by Mike Burton, Mycro-Tek's national sales manager.
- Texscan Corp. has announced that construction has begun on a new facility in El Paso. Texas. The 125,000 square foot, dual-level building will be located at 1440 Goodyear Drive and will provide approximately 75,000 square feet of warehousing space, with another 50,000 square feet allocated for engineering, data processing, purchasing, accounting, and material control.

Texscan also has announced a major sales agreement with Cablentertainment, an Iselin, N.J.-based MSO. According to the agreement, Cablentertainment will use Texscan's distribution equipment in the construction of over 200 miles of cable plant and will also purchase a large supply of Texscan MSI character generators,' according to Robert Baum, Cablentertainment's president.

■ Cable TV Supply Co. Inc. is negotiating an agreement with TPM to market TPM products to the CATV industry. Pending the signing of the agreement, Cable TV Supply anticipates making TPM products, which are currently being developed, available to the cable television industry in the spring of 1984.



General Cable's 13.0mm (.500") Fused Disc M-III coaxial cable is now (1) listed and classified for plenum installation. Receipt of (1) listing for all sizes is anticipated in the near future.

Contact your General Cable Sales
Representative for a catalog and a sample
or call the Customer Service Center at
800-526-4385 or in New Jersey 201-636-5500.



A GK Technologies Company



## "SUPPORT SEED SYSTEMS" NUMBER #1 IN STANDBY POWER "YOUR ALL POWER SUPPLIER"

The Leading Supplier Nationally For Emergency Power To Microwave Communication Sites

\* VEHICLE

\*PORTABLE

\*PRIME

\*STANDBY

\*U.P.S. SYSTEMS
\*BATTERY OPERATED STANDBY

We size, recommend and supply the proper generator or systems for your needs. Various brands of equipment are used so that we can supply the right system for your needs.

Give us a call and we do all the rest!

## SPARKS EQUIPMENT COMPANY

(209) 245-6946

P.O. Box 413, Plymouth, California 95669

## TFC'S ADVANCED ENGINEERING BRINGS YOU A MOISTURE-PROOF DIELECTRIC WHICH STRIPS CLEAN QUICKLY.

T4 coax cable has a precisely extruded moisture barrier which provides long term protection—yet it strips cleanly from the center conductor. The integrity of T4's copper cladding need not be compromised by repeated cutting or scraping; or by melting with a propane torch and wiping with an abrasive pad, as actually proposed by a leading competitor for stripping their cable.

T4's homogeneous moisture barrier, with TFC's specially

formulated chemical bonding and coating agents, is readily removed with the foam during stripping, leaving no deceptive, transparent residue. This results in the most efficient use of splicing labor for fast, perfect terminations without compromising connector performance.

You will never have to trade off easy strippability for mois-

ture resistance with T4. To get a hard, moisture-proof dielectric that strips clean for long-term reliability, specify T4 coaxial cable from TFC.

To obtain a sample of this remarkable new T4 cable, please contact TFC today at P.O. Box 384, Wallingford, CT 06492, (203) 265-8482. In Canada, call (416) 475-1412.





## **AT&T, Coleco join forces**

AT&T & Coleco Industries plan to distribute video games via phone lines

HARTFORD, Conn.—This past month, American Telephone & Telegraph Co. (AT&T) and Coleco Industries Inc., a toy and game manufacturers based here, announced plans to collaborate in an effort involving the distribution of video games and entertainment software via telephone lines.

According to officials from both firms, the joint venture entails the development of a modem capable of transmitting video games and other software services through standard twisted pair telephone wires to subscribers' home computers and videogame players. If all evolves as planned, the modem will be able to interface with a variety of home computers and video players and thereby overcome one of the major shortcomings afflicting similar types of services on the market today: the inability to communicate with more than one or two manufacturers' computers or video players.

While the specifics of the plan, delegation of responsibilities and actual roles each firm will assume in the plan's implementation have not yet been disclosed, many believe it is safe to assume that AT&T, with its technical expertise, will produce the modems, while Coleco, with its software inventory and ingenuity in programming, will provide the accompanying programming and software services. Marketing of the video game system will probably be handled by both firms through their own and other companies' distribution outlets.

Despite the high rate of success one might envision for this type of service, electronically-delivered games in the past have not been blessed with overwhelming good fortune and prosperity. Mattel Inc. and General Instrument Corp.'s PlayCable, a 24-hour video game channel that debuted in 1981, has fewer subscribers than at once anticipated and rumors abound that the service will soon shut down. Similarly, Control Video Corp., which manufactures a \$60 modem capable of transmitting games by phone to owners of Atari videogame players and Coleco adapters, has claimed a total of 1,500 subscribers over the two-month period since it first introduced the service.

Although AT&T and Coleco are in a position to benefit from the mistakes made by others before them, many of the pitfalls that confronted Mattel, General Instrument and Control Video could conceivably endanger the AT&T/Coleco

project as well. Software developers afraid that electronically-delivered games will threaten their businesses might be reluctant to release titles. A second fear is that phone lines may be tied up too long during the transmission of games to encourage subscribers to continue the service.

Regardless of what obstacles the venture may face, a variety of factors exist in the project's favor. First of all, both AT&T and Coleco bring strong reputations and proven experience in the computer and high-tech fields to the venture. Secondly, the two companies together possess access to a large distribution

network and a few hundred distribution outlets that undoubtedly are capable of reaching most prospective clients.

Both firms stand to profit indirectly from the venture as well. Coleco will gain increased exposure to videogame and home computer owners, which should help it procure marketing rights for software. AT&T, on the other hand, will be able to establish a presence in the home computer market through the venture and thereby prove its commitment to diversify and expand into new fields not directly associated with the telephone industry.

Coleco expects the modem to be completed sometime next year and the service to be made available shortly thereafter. Reports from the financial community estimate the modem to cost less than \$100. Coleco and AT&T, however, have yet to confirm these conjectures.

-Constance Warren

## **UCLA** invades telco turf

By owning world's largest private phone system, UCLA adopts new role

LOS ANGELES—By setting what appears to be an industry record, The University of California at Los Angeles has overstepped the boundaries normally ascribed educational institutions and augmented its image as purveyor of knowledge with a new role as telecommunications trend-setter.

Last July 15, the university completed installation of its own private telephone system. According to Sandra Hardy, associate architect for UCLA, the UCLA system boasts a total of some 900 miles of cable and is capable of accommodating 26,000 hand sets, although only 21,000 have currently been installed. However, what is most important about the system, Hardy explains, is that it is presently the largest operational privately owned telephone system in the world. At least for the time being, she adds.

UCLA first became interested in the idea of installing its own phone network when it realized the significant cost savings involved. Current university projections forecast cost savings in the neighborhood of \$15 million over a 10-year period through use of its own system over that of AT&T.

Installation of the network, which Hardy estimates cost somewhere around \$30 million, required construction of approximately half-a-dozen duct banks in the university's underground utilities system, which connects most of the school's buildings; a 24-count duct bank to


connect the hospital to the main building; and new duct systems in some of the older buildings where existing ducts were inadequate for telephone networking purposes. Extensive underground conduiting also was necessary as was the installation of a special cable, insulated with DuPont's "teflon" FEP fluorocarbon resin, in building plenums. This type of cable enabled the university to comply with existing building codes while saving \$ 5 million over other cable insulating techniques.

Northern Telecom was the prime contractor for the system, selected by the University several years earlier. As part of its bid, Northern Telecom built the UCLA network based on its SL-100 system.

UCLA is currently using the electronic switch, which is the core of the entire telephone network, for telecommunications purposes only, Hardy explains, although she admits the system "does have the capacity to transmit data."

When asked if the university had plans to integrate the telephone system with the school's computer facilities at some later date, Hardy was noncommittal and skirted the question somewhat, saying only: "I suppose there's always a possibility. That would probably be a political question in telecommunications."

Perhaps the most intriguing aspect of the UCLA system is the way it is set up, as a private phone company operating within the confines of a large university. The



## Here's all you need to turn your CATV cable into a data communications network.

If you already have CATV broadband cable installed, you're very close to having a data communications network. All you need now are high speed, point-to-point broadband modems from Ungermann-Bass.

Synchronous or asynchronous two-way operation at up to 19.2, or 56 Kbps. Point-to-point or multi-drop connections. Thousands of these modems are delivering trouble-free, easy operation in installations of all kinds: host-to-terminal, office-to-office, building-to-building—anywhere fast, dedicated data communication is an advantage. Anywhere, for example, you're now leasing expensive phone lines for point-to-point communication when CATV access is available.

If you already have a switched broadband network going, our high speed modems are an inexpensive, efficient way to augment your system with dedicated channels between points where contention-free service is desirable.

And because we are the Net/One® Company, our cable design and testing services can help you get your data network moving in the right direction, no matter where you are now.

Both the 19.2 and 56 Kbps models are available for immediate delivery. Please call or write for Broadband Network Modem specifications: Ungermann-Bass, Inc., 2560 Mission College Boulevard, Santa Clara, California 95050. Telephone (408) 496-0111. Or call our Broadband Technical Support Group, Burlington, Massachusetts, (617) 273-5858.


Ungermann-Bass U

system, more appropriately referred to as the UCLA Telecommunications Department, bills each one of the university departments separately for their phone use. Upon receipt of their respective phone bills, each department becomes responsible for paying the Telecommunications Department for their phone use in much the same manner they would pay AT&T or any other service company. As a distinct entity, the UCLA phone department is, in turn, responsible for issuing the bills, maintaining the system, training and hiring employees and for operating within the confines of its own budget.

As of yet, no students have received phones or been linked up to the service. Hardy believes this is because the UCLA Telecommunications Department doesn't "want the liability of giving them (the students) phone bills."

Phones, however, have been installed in residential hall offices and students have access to a general telephone system that operates in student dormitory rooms. Both systems interface with outside and long distance lines.

According to Hardy, other institutions have expressed interest in copying UCLA's system. Among those she cited as having interviewed UCLA officials involved in the project were representatives from Stanford University, Lockheed Aircraft, McDonnell Douglas and Ford



Northern Telecom contractors install UCLA's private phone system.

Motor Co.

Elizabeth Downing, marketing communications specialist at DuPont, says her firm has been contacted by at least one university interested in fo'lowing UCLA's example. According to Browning, this university, whose name she prefers not to divulge, is contemplating installing a system that would interconnect 107 buildings, using DuPont's teflon cable in the buildings' interiors.

If these organizations do decide to implement their own phone services, as both Hardy and Downing predict is highly likely, UCLA's current reign in the telecommunications domain will become precarious indeed. Perhaps, in that case, the university will have no other choice than to settle with its more traditional role as teacher and disseminator of scholarly information

## Time Inc. retrenches

Time announces intention to drop teletext project

NEW YORK—"Change" seems to be the word that most accurately epitomizes the current mood prevailing within the corridors and offices of the multimillion-dollar conglomerate Time Inc.

On Sept. 15, the company surprised the cable industry with its abrupt announcement that it would discontinue TV-Cable Week, its weekly cable guide. One week later, Time made news again when its president, Richard Munro, indicated that the firm plans to withdraw from the teletext venture it initiated not too long ago.

## THAT'S WHAT WE ARE AT THE FISHEL COMPANY. JUST LOOK.

## - CURRENT PLACEMENTS -

## LOUISVILLE, KENTUCKY

65 miles of underground single cable

## LOUISVILLE, KENTUCKY

130 miles of aerial single cable

## PHOENIX, ARIZONA

400 miles of single and dual underground cable

## INDIANAPOLIS, INDIANA

5 miles of downtown street sawing and bridge crossings

## DALLAS, TEXAS

Cable placement in 100 apartment complexes

Times Mirror-Communications Properties, Inc.

Storer Cable Communications

Storer Cable Communications

ATC-American Cablevision

Storer Cable Communications

MSOs Send us your card and we'll send you a copy of our VCR showing

Fishel's current work.

THE FISHEL COMPANY 1170 Kinnear Road Columbus Ob 4321 Columbus, Oh 43212 (614) 486-5211

## SON OF DYNATEL

This is our new Dynatel 573A/C. It has the best shield to earth fault and buried CATV cable locating performance specs in the business.

The improvement over its predecessor is that it has 3 operating modes. You select the right one for the job you have to do.

The RF mode helps you solve most shield to earth fault and center conductor cable locating problems. On short isolated cable runs and in complicated joint service areas. The RF tracer tone is put on the cable without direct coupling too. That saves you time and money.

The AUDIO mode
helps you work over extended distances on trunk
cable routes. Even on runs
over a mile long. Or use it
on long haul fiber optic systems that incorporate metallic

strength conductors.

With its POWER mode, you just use the hand-held receiver to trace induced AC voltage sources that interfere with the TV signals on your cables. Or trace the energized power cable itself.

In short, we've put every known method for shield to earth fault and cable locating into one easy-to-use tool for the CATV industry user. Instead of the two or three you're stuck with now.

A 3M Dynatel 573A/C will pay off on your next underground job. Call toll-free 800/634-0004. In California call toll-free 800/526-0006. We'll show you how to get and keep the picture.

Dynatel® is a registered trademark of 3M.

## **Dynatel Department**

TelComm Products Division/3M

3M Hears You...



Munro labeled the service "a research and development item that is too early" to be introduced for consumer business and referred to results of a recent test that estimated potential subscriber usage for the service at an average of only 15 minutes per day.

Perhaps, Time officials, who two years ago touted teletext as a profitable complement to other Time entertainment services on the market, were discouraged by these statistics, which, when considered along with the \$1,000 price tag on the home computer necessary to receive the service, suggests a less than economically viable future for the teletext service.

Munro and Time officials, however,

were careful not to imply that an economically viable future for teletext does not exist. On the contrary, Munro and other Time officials argued that the service could become feasible from an economic standpoint if the cost of the home computer or other unit required to receive the service dropped to \$150 or less.

Munro also emphasized that Time wouldn't abandon the project immediately or abruptly: "You'll see us winding (teletext) down. We got into it too soon." He added, "I'm not announcing the closing of teletext today."

Other companies currently offering teletext services are, for the most part, concentrated in the broadcasting industry,

with CBS and Westinghouse among the firms with the largest interests in the field.

As for what future actually does lie, ahead for teletext, officials observing the industry have different opinions. Some believe teletext holds potential in the advertising world as a new advertising medium; others expect the service to glean revenues as a pay TV subscription service. Still others envision a less optimistic future for the service and feel it will be surpassed by home computer networks using cable television or phone lines as the conduit in which information for games, computer programs and other applications is transmitted.

Whatever the case may be, Time hasn't indicated it will close the door forever on teletext. As one official noted, "We believe the field holds long-term promise."

## Florida network

## Florida constructs an 800 mile intrastate network

BOCA RATON, Fla.—Construction of an 800-mile intrastate communications network is underway, according to officials from Microtel, the firm that concluded negotiations this July with the Florida East Coast Railroad for jurisdiction to lay the network under the railroad's right-of-way.

Once completed, the system wil extend from Miami to Jacksonville, with links to be provided between Tampa and Naples and from Orlando to Lake City. An east/west connection from Tampa to the Titusville area will also be installed.

The network will use 12-fiber "ChannelMax™" fiberoptic cable manufactured by Valtec and FT3C lightwave terminal equipment from M/A-COM, DCC.

## **Common delay**

## Albuquerque Cable fights common carrier status

ALBUQUERQUE, N.M.—The cable system serving this capital city is still awaiting a final decision from the State Corporation Commission on whether it must call itself a common carrier when offering data transmission services. Albuquerque Cable, a Tribune Co. system, has been experimenting with data transmission via cable with one local business.

The commission, acting on a request filed by Mountain Bell, which wants a statewide probe of cable data transmission, will delay its vote on Albuquerque Cable's status until the system begins offering data service on a commercial, wide scale basis. One cable official said the move to a commercial status could be within months, provided the service is feasible and cost-effective.



Reader Service Number 21

- The KEYFAX joint venture between Satellite Syndicated Systems and Keycom Electronic Publishing, has approved the sale of KEYFAX decoders for special cable TV industry use. According to Southern Satellite Systems Inc., the company marketing the system, a limited number of units will be made available for purchase by each company interested in experimenting with the new text service. The purpose of the offering is to allow the overall members of the cable industry an opportunity to become familiar with this new medium. Southern Satellite Systems claims the KEYFAX service is the only national, commercially active teletext project in the United States
- US WEST has reached agreements with NEC Telephones Inc., Technicom International Inc. and TIE/Communications Inc. to supply communication systems and terminals to US WESTS's yet to be named business communications subsidiary. The company also said preliminary agreements were in the works with Ztel Inc. and AT&T Information Systems for similar equipment and communications systems to be supplied to the US WEST subsidiary. The NEC agreement calls for US WEST to market the recently announced "NEAX" 2400 information management systems. US WEST will offer the 416 from Technicom, and specialized business terminals, larger key systems and the digital voice data systems from TIE. Once agreements with Ztel and AT&T are solidified, US WEST will offer the PBX from Ztel and the Merlin from AT&T Information Systems.
- Skylink Corp. is offering a personal satellite phone, a five-pound cordless communicator that provides basic communication to isolated parts of the U.S. The system will serve individuals, vehicles and unattended equipment located at or traveling in areas beyond the reach of existing telephone systems.


Skylink also has filed an application with the FCC to construct and launch a high power satellite to relay voice and data signals from the personal satellite phones back into conventional telephone networks. In the plan submitted to the FCC, local telephone companies would act as the primary retail outlets for the new service.

- RCA American Communications Inc. is marketing a long-distance satellite private line telephone service linking the San Antonio area to other major U.S. business centers. The service offers savings, RCA Americom reports, of up to 40 percent over comparable terrestrial services. The service also can be used for business-to-business message, data and facsimile transmission.
- Campus Network Inc. has purchased five video centers from Scientific-Atlanta. These video centers use Scientific-Atlanta's new multiplex analog components (MAC) system. The order represents the first application of MAC for video transmission. Campus Network plans to install the video centers on college campuses by October 1983. According to S-A officials, the sale represents the first phase of Campus Network Inc.'s planned nationwide network of satellite-delivered entertainment and educational programs to colleges and universities.

■ Harris Corp. has been awarded a contract from Waterway Communications System Inc. (WATERCOM), Jeffersonville, Ind., for the design, manufacture, construction and maintenance of a marine telephone system covering more than 4,000 miles of inland waterways. Total value of the turnkey contract is estimated at \$12 million. When completed, the system will provide commercial vessels on the Mississippi, Ohio and Illinois rivers and the Gulf Intracoastal Waterway with automatic, direct-dial telephone service. The network will incorporate a TDMA (time-division-multiple-

access) controlled signaling channel and radio-telephones to interconnect the network with conventional land-based telephones.

Harris Corp. also is planning to build a new 230,000 square-foot plant in Malabar, Brevard County, on Florida's east coast. A ground-breaking ceremony for the \$20 million facility was held last month. Construction is scheduled to be completed by September 1984. The plant will be used for manufacturing, assembling and testing of advanced information processing and communication systems for the U.S. Government.



## Whether you switch... or generate. Wilk offers superb performance at low cost.

Wilk's complete line of audio/video distribution and routing equipment offers superb performance at competitive prices. Design technology features state-of-the-art solid state electronics and virtually "transparent" operation where distribution or switching of audio and video signals is required. The 350 Series is based on a standard EIA rack frame with power supply, utilizing any Wilk audio/video distribution module or accessory. The "transparent" routing switchers comprise a series of basic switchers with separate video and audio matrices, which can be utilized to fit most switching requirements.

Wilk's line of Video Precision character generators and production titlers are available as either a desk top unit, or with separate keyboard and chassis. The 3300 Series is available with dual fonts, character tilt, eight-color background, two-speed crawl, 62 page memory, and audio cassette and RS-232 interfaces, as well as many more features available in more complex and higher-priced units. In the 3500 Series, each chassis can be accessed by a multiple number of remote keyboards and is available as either a single or dual channel unit, and features eight-color background, time and temperature, programmable fixed title or two-speed elastic length crawl, and 184 pages of memory.

For demanding character generation and switching applications, Wilk offers the best value for all your equipment needs. For more information call toll-free: (800) 828-7641.



변.S. Corporate Offices: 16255 Ventura Blvd., Suite 1001, Encino. CA 91436 • (213) 788-2338 • Toll free: 800-828-7641 Eastern Regional Offices: 12 Terhune St., Oakland, NJ 07436 • (201) 337-8158 • Toll free: 800-828-7641

## **Headend Encryption and Signal Security**

Removing pirates' "key" to theft of service

### By Tony Wechselberger Director, Advanced Engineering Oak Communications Inc. Rancho Bernardo, Calif.

Encryption, based on cryptographic techniques developed for the military and diplomatic communities, can be combined with advanced baseband scrambling to provide improved security in systems that are in the user's home, and, even more importantly, systems that cannot be breached easily by products that can be mass produced.

Encryption requires that the message information be digitized. Once digitized, it is then encrypted using an invertible transformation determined by a digital word called the "key." The encrypted message is transmitted and then encrypted using the same key.

These new technologies are aimed at plugging the drain in operator profits, referred to as theft of service and estimated by Showtime to be as high as \$391 million yearly, thus making extensive legal programs for prosecuting pirates unnecessary.

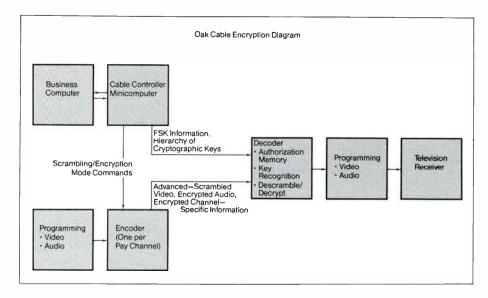
## **Cable Security**

There are two alternatives open to the person who would steal cable programming. The pirate can either tamper with his or her decoder to receive pay services, or he or she can buy or make pirate equipment and tap the cable line to receive programming. The result is the same—reduced profits for the cable operator. A secure system would not be outwitted by either of these approaches.

Cable system suppliers have focused on both physical and electronic security. Physical approaches include making it difficult for a home user to get into a decoder box, or difficult to alter the wiring once inside. Electronic approaches have until recently concentrated on analog scrambling techniques. Encryption is now being applied to cable security and holds the promise of creating highly secure systems cost effectively.

Security is a matter of degree. When developing a security system, one must ask these questions about the pirate:

- How intelligent is he or she?
- What resources does the pirate have?
- How much information about the system will the pirate be allowed?
- What is the pirate's motive?



In the most secure system imaginable, the answers to these questions would not matter. In the real world, a truly secure system will be one that cannot be defeated by:

- a bright electronic engineer;
- with substantial financial and technical resources;
- whose motive is to profit by producing pirate decoders.

When these criteria are applied to the different technological approaches to securing cable signals, the relative weaknesses and advantages of each approach begin to separate them.

In contemporary addressable systems, there are three kinds of information transmitted through the cable: video, audio and control; two realms in which to secure this information: analog and digital; and two places the security can be implemented: in the modulated radio frequency (RF) carrier or the unmodulated baseband signal.

Those techniques that allowed the easiest encoding at the headend and decoding at the receiving end (analog scrambling at RF) were the first choices of the fledgling cable industry because they were relatively less expensive than the alternatives. But ease of illicit decoding made these systems prey for pirates. (For a review of scrambling technology, refer to Karl Stephan's article in the July 1981, issue of CED.)

### RF Video Scrambling

RF video scrambling was originally

popular in the cable industry because it does not require demodulation and remodulation in the decoder. Therefore, it reduces hardware expense. RF scrambling achieves its end by altering the videomodulated carrier by adding to, subtracting from, or multiplying the wave form so that it is not recognized in the normal fashion by the television receiver.


In square-wave sync suppression, for example, the normal video-modulated RF signal is multiplied by a scrambling signal, which is an unsymmetrical square wave phase-locked to the horizontal sync frequency. This square wave causes a variable attenuator to switch between two different values of attenuation. The active video part of the signal goes through at the normal level, but during the blanking interval, just before and after the sync pulse, the signal (horizontal blanking pulse) is attenuated so that is falls below the normal video.

When the receiver's sync clipper reads the signal, it interprets the active video portion of the signal as the sync pulse, and the true sync pulse falls across the middle of the screen image as a wavy bar. The image is practically unviewable.

In descrambling, the signal is multiplied by an inverse square wave, which boosts those parts of the signal the first wave attenuated. The decoding timing information is usually transmitted on the scrambled channels' audio subcarrier.

While this does an admirable job of scrambling the signal, it is vulnerable to attacks from both box tamperers and

## Coax-Cablecon® cable-in-duct system for CATV trunk, feeder and drop lines installs quickly, saves \$\$\$.



Coax-Cablecon duct is extruded over single, dual or multiple coax cable. Duct protects coax during shipment and in the ground.



Coax-Cablecon makes for a fast installation: it arrives at your job site on reels, pre-cut to 1200 or 2400-foot lengths. Small back-lot tractors can plowin Coax-Cablecon up to 60% faster than other in-duct buried systems: in-field demonstrations have averaged 60-feet per minute in medium density soils.



Coax-Cablecon can be plowed-in or laid in open trench if soil will not accept cable plow. Either way, continuous one-piece Coax-Cablecon beats hand work required with metal or PVC duct.



If trench depth exceeds minimum bend radius of Coax-Cablecon, no sweeps or elbows are needed for easy, continuous duct termination. Transition fittings are available for joining to other systems.



Cablecon has been thoroughly proven since the 1960s in utility distribution, street and highway lighting applications. Coax-Cablecon is manufactured specifically for the CATV Industry.

## NATIONAL SALES REPRESENTATIVE:

Channel Commercial Corporation 620 West Foothill Blvd. Glendora, California 91740

Call toll-free: 800-423-1863 In California: (213) 963-1694

© 1983 Integral Corporation/5398



Telecommunications Division P.O. Box 11269 Dallas, Texas 75223 (214) 826-0590

pirate box manufacturers. The decoder is fairly simple and easy to understand, so the pirate can easily alter the decoder to receive additional pay channels. Moreover, the components are inexpensive and easily assembled. So a cottage industry in pirate decoder boxes has been born.

## **Time Varying Scrambling**

There are a number of other ways to scramble the RF video carrier, including video inverson, the interfering-carrier system and sine-wave sync suppression. And there are variations possible within these types.

This makes "time varying" scrambling possible. Time varying is a characteristic of a scrambling system that changes so that a decoder operating at some time N will not properly descramble at time N+1 unless it adapts to the change.

With time varying scrambling, the system's security is determined by which characteristic changes, how often and according to what pattern it changes, and the degree of difference between N and N+1. These changes are usually simple perturbations between degrees of sync pulse suppression, alterations of the scrambling tone, and so forth, and give the pirate box the added difficulty of having to follow the changing modes of scrambling in order to decode properly.

## **Encryption**

In encryption, the characteristic that changes (the key) is now a digital word. In an addressable system, the key can be easily changed, and our figure of merit, the distances between N and N+1, can vary enormously since the number of possible keys is large, and the keys can be frequently and easily varied.

The encrypting transformation is chosen from a family of transformations or algorithms. The algorithms are implemented in computer hardware or software in the (headend) encoder and the decoders, and enable a very large number of different encryptions through the application of the key variable selected by the headend controller. The algorithms, key variables and key distribution methods and their implementation, are known as the cryptographic system and must be planned carefully.

The total number of keys in the system is known as the key space, and each transformation has its own key. So the controller selects an encryption key, tells the encoder to encrypt in that key, and tells the decoder to decrypt in the same key by sending the decoder the selected key.

The separate keys are, of course, kept secret, but can be changed if they are compromised. Since the secrecy of the keys is essential to the system, the keys too are encrypted during transmission.

Although the number of keys is finite,

the number of keys possible in a word with N bits is 2<sup>n</sup>. So the number of possible keys rises very rapidly with the number of bits in the word. If it should turn out that someone has the computer time and programming ability to determine the key, the keys themselves can be easily changed by the headend and would be as a normal precaution anyway.

## **Oak Encryption**

Oak's scrambling concepts were originally developed for its STV systems in Dallas and Portland and field tested for two years; they have also been applied to Oak's Orion satellite security system. They are applicable to cable operations and, considering current revenue losses to signal theft, can be an excellent solution to the problem.

It would be ideal to encrypt both the video and audio information transmitted over the cable. But that would be prohibitively expensive in dollars and bandwidth. Instead, Oak applies advanced baseband scrambling techniques to the video, digitizes and encrypts the audio, and requires proper encoding of encrypted control channel information in real time to undo these processes.

The Oak system does not just suppress the horizontal sync pulse, it completely eliminates it as well as the vertical sync pulse information from the headend scrambled signal. The video signal also is treated with random inversion on scene change. (This maintains the quality of the descrambled picture by avoiding flicker.) The end result is the undecoded signal is severely scrambled and requires precise and difficult to regenerate timing to descramble.

The other program information carried by the cable is the audio, which can be digitized without overly expanding the bandwidth. Once digitized, the information can be encrypted. Oak embeds the digitized and encrypted audio in the baseband video at the location where the horizontal sync pulse normally is.

Also embedded in the video is channel-specific encrypted digital information, which is necessary to decode the particular channel. This information is carried in the first few lines of each field, where the vertical sync pulse informaton would normally be.

General authorization control commands, which are frequency-shift key (FSK) modulated, are sent out globally on a carrier at 104.75 or 112.7 MHz. Both channel specific and FSK information sent to the decoders includes "digital signatures" which authenticate that the information has been sent by the system controller and not by some other controller or tampering device.

Therefore, the decoder must be authorized from the headend to decrypt, and it must receive specific information contained in the control channels to enable it

## Privacy, not piracy

With scrambling technology taking on more importance, a number of companies are positioning themselves in an attempt to attract businesses principally from the remaining pay services that have yet to select a particular encryption system.

Among those companies that are the most prominent is M/A-COM LINKABIT, Inc., which received the lucrative HBO contract to provide the pay service with a scrambling device. LINKABIT will provide its VideoCipher System to 5,000 HBO affiliates as specified in its contract. LINKABIT will use two fully redundant uplinks and secure the west coast feed in early 1984 and do the same for the east feed later that year, according to Mark Medress, assistant vice president of the video products group. Field tests begin in October, stretching on to November with the company "right on schedule.

The VideoCipher scrambles the video signal by a time-shuffling technique controlled by the Data Encryption Standard algorithm of the National Bureau of Standards. This complex process renders the picture completely unintelligible to all but the properly authorized descramblers, making the video signal many times more secure than other techniques such as line rotation, line inversion or sync suppression.

LINKABIT originally manufactured equipment for digital modulation, error coding and encryption for the U.S. military and NASA. However, the company became interested in applying its technology to commercial use and demonstrated its VideoCipher security system to HBO in late 1982. Medress said that HBO had been formulating scambling plans for three years. HBO selected LINKABIT in early 1983.

At this point, the company is fulfilling its order with HBO and is seeking additional contracts with the other pay

"Naturally, we'd like to see the other pay services select the VideoCipher," Medress said. "This would create a defacto standard system for the industry, with the advantage that operators can shift the equipment around."

LINKABIT has not ignored the DBS market and is at work now to develop VideoCipher II, a modified version of the existing system, which will be available in September 1985.

A second company that has much experience in the scrambling industry is Videonet Inc., which handles all the

Continued on p. 34

We started with the most advanced Sweep Recovery System available, and then surrounded it with options that make it even better. You can do the same thing.

Start with the Model 1855 65. You'll be able to sweep your system with microprocessor precision and ease—just turn it on and you're sweeping. The display shows the trace with 0.1 dB resolution (no other system even comes close).

Simple controls and an alphanumeric readout let you do peak to valley measurements in a fraction of the normal time. Just press a

single button and Model 1855/65 does the rest.

But sooner or later you'll want to take advantage of your Sweep Recovery System's more sophisticated capabilities.

For instance, you can add the Card Read Writer and store traces for later review or comparison. Or use the Polaroid camera to make an immediate hard copy of the results.

The powerful Memory Expansion option lets you store seven traces internally, includes automatic correction for system tilt, and provides an averager to give you an

instantaneous average of the amplitude trace.


You can also add an AC Adapter heavy duty battery charger, a transmitter battery backup, notch filters, and a variety of cable equalizers and simulators.

For a detailed listing of all the options available with the Model 1855 65 system, contact Wavetek Indiana, Inc., 5808 Churchman, P.O. Box 190, Beech Grove, IN 46107. Phone Toll Free 800-428-4424. In Indiana (317) 787-3332. TWX 810-341-3226.

WAVETEK



Cable TV Services, (214) 494-3348, TX,AR,LA,OK • CATV Services, (415) 651-4331, CA,OR,WA,AK,NV ComSe Sales, (404) 963-7870, GA,AL,NC,SC,TN,MS,FL • CWY Electronics, (317) 448-1611, IN,MI,WI,IA,IL,KY NCS Industries, Inc., (215) 657-4690, Wash.DC,,MD,DE,E. PA,VA,S. NJ • Cable Technology Associates, Inc., (315) 422-9012, NY,CT,RI,MA,VT,N. NJ,NH,ME



EMERGENCY ALERT SYSTEMS

from Monroe Electronics, Inc.



Several different Override Systems are available.



### Model 3000P-9 PROGRAM TIMER

Monroe Electronics manufactures other head end controls: Agile Receiver Controllers, Cue Tone Switches, Cue Tone Receivers and Remote Control Cue Tone Encoders.

Write or phone for literature or further information.



MONROE ELECTRONICS, INC.

216 Housel Ave. Lyndonville, NY 14098 Phone: 716/765-2254 to do so. The authentication procedure ensures that the itinerant pirate cannot feed false information to the decoder to defeat the system. The authentication information is encrypted, as are the audio decryption keys and the keys can be changed frequently.

Decoding this encrypted and scrambled signal requires precise timing, which has only been made economically possible by the development of custom large-scale integrated circuits. Even if the pirate were able to reproduce a decoder, he would certainly require a great deal of time and money to do so, and it would not be profitable to go into business manufacturing boxes or kits. Such a system has required a great many years of experience to perfect.

Moreover, the pirate who buys service and wishes to increase his or her service level at the cable operator's expense would find it very difficult to do so because of the encrypted channel-specific information and the global update of decoder authorizations from the headend controller.

The object of the system is to put the cable operator in control. This approach allows for user-specific pay tiering, because each channel has its own decrypting informaton. The system also allows for varying levels of security through different mechanizations of audio and encryption control by a choice of two key distribution scenarios.

Briefly, this is Oak's view of encryption's value to the cable industry and an overview of its new SIGMA system which implements these ideas. With a system that combines digital encryption techniques for audio and control information, advanced baseband video scrambling with both horizontal and vertical sync pulse removal and encrypted video inversion commands, the cable operator can protect and increase revenues by using advanced technology rather than embarking on costly legal problems to apprehend and prosecute cable pirates.

The technology will have them beat.

## Multi-purpose 'MAAST'

MAAST is a "multiple applications addressable secure television" system developed by Telease Technology Inc., a subsidiary of Telease Inc., for the broadcast, cable, MDS, SMATV and DBS markets.

The system, which Telease claims can access 16 million subscribers through individual decoders and one MAAST box located at the headend, uses a proprietary technique, called TIES, to transmit encrypted information from the headend to the subscriber's decoder.

Various levels of security are provided by the system through a tiered-key system and a choice of operating modes. The tiered-key system is comprised of four keys—a master key for preventing

## Continued from p. 32

scrambling services for the boxing industry. Videonet works with all fight promoters—Don King, Top Rank, Main Events, RSVP—using the Orion system developed by Oak. Videonet is itself a part of Oak Industries, which controls the majority interest and also handles the scrambling of Oak's On TV stations and horse racing events from several states.

Videonet started out in 1979 carrying satellite seminars before moving to videoconferencing. When the company realized that most of its clients were businesses that required confidential meetings, it decided to enter the scrambling field. Videonet's first scrambled boxing event was the Larry Holmes-Jerry Cooney fight in June 1982. The company intends on staying in the scrambling business to serve principally "intermediate networks that can't afford a full scale scrambling system off the bat," said David Badoud, Videonet's national marketing manager.

In addition, Scientific-Atlanta, California Microwave and Vitek all offer signal security systems. S-A's multiplex analog components (MAC) system was developed by its subsidiary, Digital Video systems, which also uses a DES algorithm. It is designed to offer large screen projection of direct satellite transmission. S-A recently announced that Campus Network Inc. had purchased five MAC systems to be installed on campuses where it holds exclusive franchises for programming.


California Microwave formally announced in early September its mode CD5800 Digital Encryption System operating from 75 bps to 5 bps for government and industrial applications in data, voice and voice networks. In addition, the company keyed its announcement with the receipt of a \$1.1 million order from "a Fortune 500 corporation," according to a company spokesman.

Vitek calls its signal security "Paysaver," which it says is an "inexpensive way to secure signals." The Paysaver is a specially constructed trap which reinforces the security of converter/descramblers.

In this age of increased theft of service, stemming from home-built converters and taps to full scale piracy, the moves toward securing signals either at the home or by satellite, are beginning to make inroads on the accountability of pay services' signals. As pay TV and ultimately basic services, select the scrambled and encryption route, the potential for maintaining the privacy of signals is greatly increased.

CED

## Doggone it.




There are a million ways to break a converter and PTS Servicenters nationwide to repair them.



Call 812-824-9331 for your free copy of the PTS converter repair data file.

Only one company can be the largest independent electronics rebuilder in the world. **Only One.**PTS Corporate Headquarters: P.O. Box 272, Bloomington, IN 47402



"When it comes to performance...DATA I outshines the others!"

No other stand-by power system gives you so many advantages.

- Cycle charging for extended battery life
- Constant regulated output in both modes
- Self resetting short circuit protection
- High speed switching to accommodate data transmission
- Input lightning and surge protection

## ... PLUS the reliability of the Control Technology name.

Look for the Data I at booth Numbers 147 and 148 at the Atlantic Cable Show in Atlantic City on Nov. 1 - 3.

Call Toll-Free 1-800-527-1263
In TX 214-272-5544

**Control Technology, Inc.** 

1881 State St. Garland, Texas 75042

Reader Service Number 27

© Copyright 1983 by Control Technology, Inc.

unauthorized migration of MAAST decoders; a unit key that is unique and permanently associated with each decoder; a month key specifically encrypted for each decoder and down-loaded each month for billing purposes; and a program key for identifying each program—and an initializing vector that synchronizes "pseudo random binary sequence" generators for scrambling and unscrambling audio.

The operator can attain the highest level of security by choosing to operate in the SvR (svnc removal) video mode. In this mode, encrypted information contained in the four keys and initializing vector is continuously sent to the subscriber's MAAST decoder, which receives the transmitted information, verifies the subscriber's status, establishes the legitimacy of his request and, if the request is proven legitimate, creates the synchronization signal necessary to produce a normal picture on the subscriber's TV set. According to David Block, manager, licensee services for Telease, this type of "military level" security effectively precludes theft since subscribing to the service is less expensive than duplicating the LSI circuitry that enables the terminal to decode a specific program or audio channel

Security is not the only service the MAAST system purportedly offers subscribers and operators alike. A control lock on the decoder provides the subscriber with the ability to "lock out" an undesired channel, to categorize and "lock out" programs according to a 10-tier increasingly restrictive rating system and to "lock off" the decoder's impulse payper-view feature.

Through an LED display on the decoder, MAAST alerts the subscriber to the coming of a pay-per-view event. If interested, the subscriber can press a cost button on the decoder, which displays the price of the event on the LED. The subscriber then either presses twice on the accept button, if he wishes to view the event, or switches to another channel.

Other capabilities MAAST offers include an electronic credit limit (which the operator determines himself), five in-band audio channels, a control network and seven-day programmability.

While production of the system is not scheduled to start until the beginning of 1984, Telease has already signed an agreement with NEC, which gives NEC exclusive rights to manufacture the system for the DBS market and to authorize licenses to manufacture the system to other DBS companies.

Negotiations with two other DBS firms and two SMATV companies are currently underway and Block expects these deals to be solidified shortly. He also noted that some telcos have expressed interest in the system.


—Constance Warren

CED

CED's feature supplement and Product Profile

October 1983

## **Underground construction:**



Over the past few years years there has been an influx of new cable designs for CATV, MATV and STV applications. These new designs have required an increase in the crimp tool hex dimensions. CABLE-PREP® has kept up with these changes and now offers six different HCT crimp tools necessary in the CATV, MATV & STV fields. We have also expanded our line to cover Standard RF Connector Applications with over ten Hex Crimp Tools (HCT) available, giving us the Broadest line of tools to insure a proper crimp.

Besides the availability of just about any size hex, CABLE-PREP® continues to offer a commercially economical tool with quality workmanship. Each HCT tool is equipped with Compression

Adjustment for longer life. A ratchet closure is specifically omitted in order to avoid the crimping of an improperly placed connector or crimp ring.

When ordering your CABLE-PREP® Hex Crimp Tool (HCT) be sure to specify the proper hex dimensions recommended by your connector supplier — or send for our catalog sheet with a complete listing of tool, connector and cable sizes.

CABLE-PREP® — Made in the USA and proven for Quality and Dependability.


COMMUNICATION PRODUCTS CO

304 BOSTON POST ROAD, P.O. BOX AS, OLD SAYBROOK, CTRéader Service Number 36

**Percentages up:** Restoration important

## **Product Profile:**

Plows, trenchers, **backhoes** 



## TECH II

## **Facing Heavy Underground**

With higher percentages of underground plant in both new and existing builds, the industry must turn to other construction methods

Ask any cable operator if he plans to do further construction to either a new or existing system and he will answer "Yes." Ask him if the majority of that additional plant will be underground and he will again reply in the affirmative.

And while construction forecasts and declining profits signal less emphasis being placed on newbuild, the potential market for rebuilds and upgrades is substantial within the cable industry. Indeed, as many older systems seek to expand their present boundaries, the trend is to bury cable, especially in the more suburban communities where telephone poles and overhead lines are quickly becoming a thing of the past. It is true, unfortunately, that underground construction is more costly and time consuming than stringing aerial cable, but with new equipment designed to ease the underground building burden becoming available to the operator and contractor, the construction period is shortening.

### **Hesitation**

In today's economy, operators are hesitant to invest not only in new plant, but also new equipment. However, there is a wide variety of plows and trenchers available on the market, and prices are competitive among them. Naturally, one factor an operator must weigh is the cost difference between

purchasing underground equipment and hiring a contractor or turnkey operation to build or upgrade his system. The type of equipment the contractor or turnkey company uses is one consideration for the operator. Its reliability and capabilities in burying the cable and restoring the area after construction are two important points. Digging through a potential customer's yard, or in front of his driveway, must be done quickly and professionally, but most of all, diplomatically, to prevent any disturbance to that person's cherished property, or that which the customer may think is his own.

That's why an operator must consider the type of equipment that will bury cable as one of the most important factors in sustaining his business and growth. No customer or block of potential customers will support a cable system that leaves an unsightly trail of unflattened and unmanicured tracks through their neighborhood. Additionally, the placement of power supply boxes must be done judiciously. and more importantly, with an eye for the aesthetics. No resident wants to find a pedestal sitting in the middle of his front lawn or placed between his prized azaleas. Therefore, the cable operator must make sure that his construction crew consults with the homeowner to determine a location for

the box that is both in line with the buried cable and placed in a spot that does not disrupt the composition of the resident's landscape.

Such procedures are mainly headaches to the cable operator, especially in newbuild situations when he is faced with a deadline, but they are important considerations when the operator is interested in building goodwill at the same time he is building his system.

Underground construction offers less advantages than overhead, but ,as previously mentioned, tends to be the only option an operator has in many residential areas. Naturally, drops to homes are out of the question in such cases, leaving the installer to rely on piercing tools and the other smaller trenchers that build pathways to the customer's home. When underground is the only way the builder can go, he must be prepared to find many obstacles when burying cable. Some of those obstacles tend to be gas, water and sewage lines, plus telephone and electricity. If the operator can plan ahead and has both sufficient cable financing, he may want to prewire each home and place his cable in the same conduit and/or hole in which the telephone and/or electrical lines are placed. Placing cable near or next to water and gas lines is too hazardous and should be out of the question, if




## **Caveat Emptor\***

## Anybody who buys drop cable ought to try this little test.



Measure the overall outside cable diameter with a micrometer. If it is not .242", connectors may not fit properly and performance might be affected.



Carefully strip jacket off one inch of cable. If you ordered 67% braid, make sure 2/3 of the foil is covered by braid—not 1/2 or less.



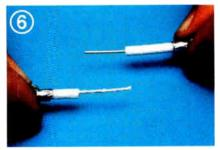
Check the braid impression on the underside of the removed jacket. A deep impression indicates a jacket which is too tight. This may cause difficult "F" connector installation. An extremely shallow impression indicates a jacket which is too loose.




Now, strip off some jacket and braid, and expose the foil. If the aluminum/mylar shield peels off easily, it is not bonded. Duobond II\* provides a strong bond to prevent the foil from pushing back during termination.



Measure the core in several places to make sure it is .143". On foil cables, measure over the foil to make sure it is .148". If out of tolerance, the connectors may not fit properly.



Remove a few inches of dielectric. If you find "fuzz" on the center conductor, intermittent contact may result. If the installer scrapes off the fuzz with a knife he runs the risk of damaging the copper cladding. Belden\* cable stays smooth and clean every time.



On messengered cable, make sure the messenger separates without tearing into the jacket and exposing the shield.




Is every reel of cable 100% sweep tested? All Belden® drop cable is (RG 59, 23 dB min.; RG 6, 26 dB min.). You don't have to accept anything less.



Count your callbacks due to cable or termination problems. The little extra that it costs to use Belden gives you a big extra in performance reliability and value.

Reader Service Number 30



Don't believe everything you hear—or read. Even this. Test it for yourself. For more information, contact: Belden, Electronic Wire and Cable, P.O. Box 1980, Richmond, IN 47374. Phone: 317-983-5200.

\*Let the buyer beware especially when it comes to drop cable.



**BELDEN** 

# Cores and Strips in one operation!





- Ratchet handle for fast, easy operation
- Manual operation or 3/8" power handle
- All metal—no plastic to crack or chip
- Operation is simple, fast and easy

"CST" is available in all 6 cable sizes—from .412 to 1.000. Available from your local Cablematic Tools Distributor.

## RIPLEY COMPANY, INC.



UTILITY TOOL DIVISION CROMWELL, CT 06416 (203) 635-2200 TWX 710 428 9567 RIPLEYCO CREL

Reader Service Number 33

## TECH II

not illegal. In many new residential areas, however, it is becoming standard policy, and may even be written into the franchise, to prewire each new home and install hook-ups in the house in anticipation that the new owner or tenant will subscribe to cable. This is especially true in areas where townhouses are being built, where the cable can be laid more efficiently and splitters used to prewire each attached home, and in areas where residences are being built that are designated rental property. The high turnover rate in these cases almost necessitates prewiring, or at the least, leaving the cable within the home for the next resident, rather than having to remove it.

Another example of goodwill might be for the operator to approach either the owner/contractor of a new residential dwelling or private home and inquire about prewiring, if this isn't a part of the franchise. If the operator can sell the owner on his cable service. he can offer to bury the cable while the lawn has yet to be landscaped, thus saving time on his part. A salesman for the cable system may want to inspect where new houses are going up and then approach the owners about taking the service. Not only can a potential sale be made, but savings can be realized by the prewiring.

Running into rocks underground or other hard obstacles can also prove to be a time consuming and costly exercise in construction. However, there are several products presently on the market that are called underground piercing tools and are designed to efficiently cut through such obstructions. In addition, these tools easily go under sidewalks and other areas preventing the disruption and subsequent repair of such coverages. Some of those tools have also earned unusual names, but builders find they have

Allied Steel & Tractor Products Inc. produces what the company calls a "Hole Hog" piercing tool that is used to make small diameter tunnels to lay cable and other lines. The tool is powered by a small compressor and travels under streets, walks, lawns and other surface obstructions.

proved their value.

In addition, other companies such as Elephant Industries Inc., which features the E-4, a lightweight, compact pipe and cable installer that can pull one-inch to four-inches of cable, and McLaughlin Manufacturing Co., which offers a boring system called "Mighty Mole," are among those that manufacture equipment designed for ease of underground digging. Mighty Mole can drill to any desire depth and is equipped with either a 6 Hp manual or

electric-start engine. Other products available to the contractor include Pow-R Devices' PD-4 pipe pusher puller designed to operate in confined areas, and the appropriately named "Pneumagopher," which is a pneumatically-operator drill.

The companies that build plows and trenchers that are used primarily for backyard or residential digging include many of the big names in construction equipment. They are: Ditch Witch, J I Case, Turfco, Vermeer, Burkeen and other manufacturers such as American Trencher, Seaman-Parsons, Auburn and Midmark. John Deere Co., well-known within the farming industry as a manufacturer of large machinery, supplies many of the diesel plants used by these companies.

The contractor must also consider the kind of duct he plans to use to cover his buried cable. Duct or covers are especially important to protect the cable for no matter how deep the cable may be buried, and averages tend to run from six to eight inches, if the path is not clearly marked, chances are high a homeowner will accidentally cut into the cable while digging. And while most ducts cannot withstand the strength of a pick, most are durable enough to protect the cable and keep out moisture. Integral Corp.'s Coax-Cablecon cable-in-duct system is one such product available that is extruded over single, dual or multiple cable.

With the cable industry moving toward a higher percentage of underground construction, operators must make adjustments to their standard procedures of building—less reliance on aerial stringing. Indeed, more than 60 percent of newbuilds in large suburban and urban systems will require underground construction, some of it will be easier as operators are granted access permits to use ducts and conduits already in existence in tunnels, bypasses and subterranean passageways. Such access will lessen the time involved in digging.

But whether the percentage of underground build is 60 or six percent, an operator and/or contractor must be prepared to confront all the potential problems, procedures and emergencies that can appear when digging. Having the right equipment and taking all precautions can prevent accidents, time delays and unnecessary expenses. Training crew members to handle the machinery and emphasizing the need to replace and restore all property belonging to a wary resident must also play a prominent role for the operator. Together, these policies and preparations will make the task of underground construction go more smoothly.

## THREE SHORT YEARS

That's how long it took Zenith to become the leader in cable baseband technology.

How come so fast? Because Zenith has 65 years of electronics ex-

perience. We have the expertise, range of products and the engineering know-how





to offer the most advanced and proven baseband cable system on the market.

Write us and learn about the Zenith Z-TAC addressable system. With unequaled

program security, feature-packed, in-home terminals and versatile headend systems.

Zenith Cable

Products. 65 years in the making.

The quality goes in before the name goes on



## TECH II

## **Product Profile**

## **Plows**

Burkeen Manufacturing Co. has developed a vibratory plow, the DP-30, which can be used to lay cable under soil, roads and highways. The unit comes equipped with a plow blade to plow at greater depths and a cable reel carrier that facilitates the loading of the cable reel. All controls are mounted on the operator's side of the machine to eliminate the need for reaching across the machine. Other system components include a HATZ 30 HP two-cylinder diesel engine and a heavy-duty hydrostatic four-wheel drive system. A boring and trencher attachment, roll bar and seat, rolling cutter, and various sizes for reel carriers are optional.

Burkeen DP-30 vibratory plow			
Height	53"	Weight	2700 lbs.
Machine plow- ing length	104"	Engine	Hatz Z790
Width	35"	Number of cylinders	2
Max. plowing depth	18-24" (depending on soil conditions)	Hydraulic capacity	5.4 gal.

Burkeen Manufacturing Co. 11200 High Point Cove Olive Branch, Miss. 38654 (601) 895-4150

**Ditch Witch** describes its V252 vibratory plow as a "productive alternative to trenching." The V252, for use in installing cable, power service lines and plastic pipe, uses a four-weight unitrolly vibrator to increase force output. Other features include lever-operated power steering, a hydraulically-operated plow lift, ground drive powered by two hydraulic motors, controls marked for easy identification, self-lubricating and replaceable bushings located in the plow-linkage joints and a blot-on upper arm pivot joint for positioning. A hydraulic boring unit and blades for cover from 12 to 13 inches are optional.

		The V2	252		
Transport height	42"	Max. depth soil cover	13"	Number of cylinders	2
Max. length plowing	85"	Max. speed	2.84 mph	Bore	3.56"
Max. length transport	82"	Plow turn- ing radius	102"	Stroke	3"
Plow width	36"	Operating weight	1370 lbs.	Displace- ment	60 in <sup>3</sup>
Max. depth penetration	16"	Engine	Onan NHC- MS	Hydraulic system capacity	7.5 gal

Ditch Witch The Charles Machine Works Inc. P.O. Box 66 Perry, Okla. 73077 (405) 336-4402 Seaman-Parsons offers the DP-60 saber plow for use in burying plastic pipe, cable or other conductors eight inches wider in diameter than the width of the unit itself. Reels up to seven-feet in diameter can be handled by the unit, which weighs approximately 4,000 lbs. Other features of the unit include an 80 HP John Deere diesel engine, two-speed transmission and infinitely variable hydrostatic drive, which permits transport speeds up to 6 mph. In addition, the plow can dig holes as deep as 30 inches at speeds up to 1.3 mph.

The DP-60 saber plow			
Plowing Plowing depths to 30" speed 0-1.3 mp			0-1.3 mph
Transport speed	0-6 mph	Engine	80 HP John Deere diesel
Number of speeds	2	Weight	max.: 4,000 lbs.

Seaman-Parsons Corp. P.O. Box 25309 Milwaukee, Wis. 53225 (414) 781-8900

## **Trenchers**

American Trencher offers a complete tractor trencher unit that is comprised of the Bradco 600C trencher, a 700 blade and a 9MD backhoe. Standard features are dual pivot convenience, which permits sidewalks to be undercut and the operator to dig at 90° without forcing him from the tractor seat; durable chains; safety features including an R.O.P.S. seatbelt and safety trench surfaces; trencher and backhoe transport locks; and tie downs. A sideboom, offset mounting, rock and frost teeth, pengo teeth, mud teeth and a dual chain are optional.

	Bradco 600C trencher			
Trench depth	4'10" (1.45m) 6'4" (1.93m)	Transport width w/ blade	7'	
@ 90 angle	7'10" (2.39m)	Diade	,	
Trench		Transport		
depth	3'10" (1.15m)	height		
@ 60° angle	5'2" (1.57m)	6' boom	12'10"	
<b>.</b>	6'5" (1.96m)	4' boom	10′	
Trench		Operating		
width	6" (152.4mm)—	height	8'4"	
	18" (457.2mm),			
	(4' & 5' only)			
Boom		Tread		
travel		width	5′1″	
up	69°			
down	106°			
Max. trenching		Angle of		
angle	90°	departure	45°	

## TECH II

 Length
 Angle of transport
 19' (6' boom)
 approach
 24°

 16'6" (4' boom)
 19' (6' boom)
 24°

American Trencher Inc. P.O. Box 266 Delhi, Iowa 52223 (319) 922-2981

Auburn Consolidated Industries Inc. manufactures a variety of trenchers for use in cable installation. A utility trencher for JD301 and JD401 John Deere tractors and an "XL" utility trencher for HI International 2400-2500 tractors are among those units currently available for cable applications. The utility trencher features 16 speeds for trenching, backfilling, loading or transporting; a hydraulic boom control; auxiliary transmission; a heavy duty digging unit; and digging chains and a bit forged from alloy steel. The "XL" utility trencher offers eight forward speeds from which to choose and four reverse speeds. Other system components include a heavy duty digging unit, a hydraulic boom control unit and a power take-off angle drive. A crumber and grader that cleans and contours the bottom of the trench while also maintaining grade level when tiling is available with both units.

_	The utility trencher	The "XL" utility trencher
Trenching width	6-14"	6-14"
Trenching depth	6′	6′
Number of speeds	16	8 forward, 4 reverse
Digging bits		alloy steel, heat treated, Pent-A-Bits available
Trench speed	controlled through tractor transmission, taking advantage of all speeds	
Depth control	regulated by two-way	hydraulic control valve
Weight	approx. 1,750 lbs.	approx. 1,750 lbs.
Pent-A-Bits	available in 5", 8",	11" and 14" widths

Auburn Consolidated Industries Inc. 2100 South J St. Auburn, Neb. 68305 (402) 274-4911

JI Case markets a variety of trenchers, including the DH4, DH5 and 30+4 trencher. These three trenchers can be used in a myraid of cable laying applications and can dig to different depths and widths, depending on what's needed. The DH5 digs trenches from 6 to 16 inches wide and from 36-72 inches deep. The DH4 trenches to a maximum width of 16 inches and depth of 72 inches, while the 30+4 trencher digs from 4-16 inches wide and from 24-60 inches deep. Each of these

trenchers features different standard components and capabilities. Optional equipment is available with all models.

	DH4	DH5	30+4 trencher
Engine	4DQ50	Case 207	Wisconsin VH4D
Power	50 HP (gross 60 rated)	HP (gross rated)	30 HP
Travel speed	transport- 7.17 mph working- 2.92 mph	0-3.2 mph (forward and reverse, in- finitely vari- able)	transport: infinitely vari- able to 4.8 mph working: infin- itely vari- able to 3.4 mph
Weight	3,500 lbs.	4,800 lbs.	N/A
Trenching width	max. 16"	max. 16"	max. 16"
Trenching depth	max. 72"	max. 72"	max. 60"
Transport height (w/backhoe)	84.6-96.7" (depending on choice of backhoe)	83.1-96.7" (depending on choice of backhoe)	81"
Digging depth	11.8-136"	74.3-97.3"	77.7" max.
Loading height	64.3-71.6"	62.9-71.6"	61" max.
Digging reach	11.8-136"	N/A	113.5"

J I Case Construction Equipment Division 700 State St. Racine, Wis. 53404 (414) 636-6011

Midmark Corp. offers at least three trenchers for the cable industry—two are propelled by the operator and the other is self-propelled. The two non-riding trenchers are the "Powermatic" 140 and 108 trenchers. Both units feature hydrostatic power and provide a variable digging chain speed to accommodate diverse soil conditions. The 108, however, digs to a maximum depth of 30 inches, while the Powermatic 140 can trench to 36 inches. Midmark's 321 self-propelled trencher is available in a variety of models, including 18, 20, 30 and 37 HP four-wheel versions. Similar to the "Powermatic" and 108, the 321 is powered by hydrostatic power. A boom, power digging chain and backfill blade are standard components, while boring, plowing, backfilling and backhoeing tools are optional.

	108	Powermatic 140	321
Engine	Wisconsin Robin EY27W 7.5 HP	Wisconsin S14D 14 HP	Wisconsin 30 HP
Fuel capacity	1.45 gal.	2.75 gal.	10.6 gal.

Working speed	road trans- port: variable to .5 mph trenching: varies	road trans- port: infinitely variable to 2.8 mph; trench- ing: varies	road trans- port: infinitely variable to 5 mph; trench- ing: varies dozing: vari- able to 5 mph
Turning radius	N/A	4½' (1.4m)	9½' (2.9m)
Trench sizes width depth	2½-8" 30-34"	4-8" 24-36"	6-12" 30-48"
Weight	800 lbs.	1290 lbs.	3250 lbs.

Midmark Corp. Versailles, Ohio 45380 (800) 643-6275

Seaman-Parsons manufactures a variety of trenchers for cable applications, including the T80, T120 and T750

Both Parsons' T80 and T120 trenchers feature a hydraulic boom lift control to raise and lower the digging boom and infinite speed control. In both units, travel speed is controlled by regulating the plow to the hydraulic motor for

forward and reverse drive. The T80, however, features a 7.5 HP engine, while the T120 uses a 11.2 HP engine. Digging parameters for both trenchers are 36 inches deep and six inches wide.

Parsons T750 trencher uses heavy-duty right angle drive to permit higher trenching speeds. Other features of the trencher include a 75 HP John Deere diesel engine, fourwheel hydrostatic drive, a combination of articulation and automatic steering to improve maneuverability and twospeed transmission to provide digging speeds of 2.6 mph and transport speeds up to 12.5 mph. The trencher can also dig to depths of 108 inches and widths of 18 inches.

	T80	T120	T750
Digging depth	24-30"	24", 30" or 36"	108"
Digging width	4-6"	4-6"	6-18"
Engine	Wisconsin Robin Air	Wisconsin Robin Air	John Deere 4219
Fuel capacity	1.45 gal.	1.6 gal.	16 gal.
Drive, type	fully hydraulic ground drive	fully hydraulic ground drive	four-wheel hydrostatic
Working speed	0-25 fpm	0-25 fpm	0-2.6 mph

## When you depend on them every working day . . .



- Cable Benders
   Trailers
- Multi-blocks
- Strand brakes
   Pullers
- Reel brake
- Corner blocks
   Shotgun

- New ground rod driver

Distributed by:

Anixter Communications Cable TV Supply Co. **CWY Electronics** Graybar Electric Co. Larry Borson Co.

Midwest Corp. Power & Tel Supply Poleline Corp. Telewire Supply Corp. S. A. L. Cable Comm

Rollers


Setups



## Jackson Enterprises

Post Office Box 6, Clayton, Ohio 45315 Phone (513) 836-2641

What makes a good trencher great?



The boom. It's the heart of the trencher system. It's also the big difference between other trenchers and Vermeer.

Take the Vermeer end idler for example. You can actually see the difference! Heavier. Larger. Less snap on the cutters. Less machine vibration. Greater bearing life. Far more stability in the digging operation.

Check out the cutters. Bolted to both chain side bars. Takes the "side strain" off the cutters and gives you more positive digging action. Or, discover the positive chain tension with the rugged rock guide that delivers the support and alignment you need no matter what the conditions.

Sure, you can buy a cheaper trencher...with a cheaper boom. But can you really afford "cheap?"

Call today! (800)247-2347\*

See your Vermeer dealer today, or call (800) 247-2347 for information.

\* (In lowa, call collect (515) 628-3333)



Vermeer Manufacturing Co. 10510 New Sharon Road Pella, Iowa 50219 ●Telex 478 309

Reader Service Number 35





# Follow TV Watch to new revenue streams.

TV Watch is cutting a new path in cable programming and local ad sales. We call it the TV Watch Program and Shopping Guide of the Air.™

Combining comprehensive program information with full video ads, the TV Watch Program and Shopping Guide of the Air is the only cable channel that can provide you with complete local ad sales representation, video production and billing services. In addition to 75% more local ad time than the average cable network offering local spot avails. And seven times the exposure for your advertiser!

All with the help of the smartest ad system in the industry: The Stationmaster.

For more information, call Dennis Campo at (404) 355-0100.

TV WATCH

М

TV Watch 1819 Peachtree Road, N.E. Suite 707, Atlanta, Georgia 30309 Telephone: (404) 355-0100



# TECH II

Transport speed	0-68 fpm	0-68 fpm	0-9.3 mph
Width	32"	32"	76", without blade & with max. tires
Height	38"	44"	transport: 9'9" loading: 8'0"
Swing arc	N/A	N/A	180

Seaman-Parsons P.O. Box 25331 Milwaukee, Wisc. 53225 (414) 781-8900

Turfco Manufacturing Inc. has designed what it refers to as a "trenchless trencher." This unit, better known as the "pipe piper," can be operated by one man to bury flexible or semiflexible pipe, cable or wire. Through an oscillating action, the unit can cut cleanly through turf, leaving only a "slightly" noticeable slit in the turf after burying is completed. The pipe piper is available in three models to accommodate different ground conditions and depth requirements and is equipped with a standard blade that reaches to depths from 5 to 12 inches. Longer blades and tunneling points for pulling pipe, cable and wire in 7/8-2 1/4 inches are also available.

	The P	ipe Piper	
Model	100-A &	140-A &	180-A &
	100-B	140-B	180-B

Engine	10 HP,	14 HP,	20 HP, 2
	4-cycle	4-cycle	cylinder
	Briggs &	Kohler	Kohler
	Stratton		
Max.	Model	Model	Model
speed	100-A:	140-A:	180-A:
	50 ft./min.	75 ft./min.	50 ft./min.
	Model	Model	Model
	100-B:	140-B:	180-B:
	100 ft./min.	150 ft./min.	150 ft./min.
Gears	one forward	two forward,	two forward,
	and neutral	neutral and	neutral and
		power	power
		reverse	reverse
Net			
weight	565 lbs.	916 lbs.	1275 lbs.
Dimensions	60'l x 34" w	70"l x 35" w	78"I x 36" w
	x 41" h	x 47" h	x 50" h
Controls	and left traction switch, gear s	on control leve shift lever, bla	ener clutch), right rs, throttle, off/on de depth adjust- odels 180-A and
Gear case	heat treated bi running in oil	ronze worm ge	ar and steel gears
Lubrication	eccentric bear	ear case, gr rings, oscillationer points of fi	

# CONCENTRATE

To stay ahead of the competition you really have to concentrate. We at Triple Crown have concentrated our efforts on providing the most technically advanced, yet cost-effective television reception and distribution systems available ... but a true example of our ability to concentrate is demonstrated by the all-new Channelizer system of power supplies, channel modulators and satellite receiver modules. As many as seven of these small modules may be mounted on a single 12"X 19" rack panel ... how's that for concentration?

As for technical flexibility, the Channelizer system is a major break-through for the SMATV and institutional television market. It provides satellite reception at 4GHz, modulation for

adjacent channel operation in the VHF band and power supplies from a battery or 'hot standby' and it does all of this in the most economical package ever offered.

The Triple Crown Channelizer is a concentration of engineering expertise, quality manufacture and dedication to service!...call us first ... because we are!



# TRIPLE CROWN ELECTRONICS INC.

PHONE (416) 629·1111 TLX 06·960·456

Reader Service Number 37

4560 Fieldgate Drive, Mississauga, Ontario, Canada L4W 3W6

# Introducing the LPR A Low Cost Satellite TV Receiver.



# Heavyweight performance for a lightweight price.

Lean, lightweight and low cost. That's the new Microdyne 1100-LPR Satellite TV Receiver! Yet it delivers the same deluxe performance you'd expect from a Microdyne receiver.

The 1100-LPR compromises absolutely nothing on Microdyne's performance, quality and dependability. You get synthesized 24-channel tuning that's stable to one part in 10<sup>6</sup> per three months. Plus 80 dB IF rejection. IF demodulation is linear to

within ±1% over ±18 MHz. And it features state-of-the-art SAW filtering technology. All this is backed up by Microdyne's 48-hour service policy.

Yet the 1100-LPR lets you settle for less. Less weight. Less size. Less power.



It weighs but 5 lbs., measures just 10 in. deep and consumes only 20 watts. Which means this compact unit lowers your first costs, your operating costs, even your expansion costs.

Find out more about the new Microdyne 1100-LPR . . . the one receiver priced to perform for your bottom line with top-of-the-line reception. See your nearest Microdyne distributor about it today. Or contact us for his name, address and telephone number.

Microdyne Corporation

# TECH II

**Drive**V-belt from engine, worm gear drive to four, inline front wheels

Turfco Mfg. Inc. 3456 Washington Ave., North Minneapolis, Minn. 55412-2688 (612) 588-0741

Vermeer Manufacturing Co. offers the cable constructer many trenchers from which to choose. Due to space limitations, only three will be covered here. The 300B features 30 horsepower, semi-cleated 10-inch tracks, positive chain alignment, alloy cutters and a split digging chain drive sprocket. It is designed to trench next to buildings and other obstructions. The V-440, on the other hand offers applications for a wide variety of underground functions, or so the company claims. Backhoe, reel carrier and dozer blade attachments are available with the unit. The Vermeer 600D trencher is for heavy duty jobs. It's equipped with a seven-foot diameter wheel and 90 carbide-tipped rotary cutters and can penetrate hard surfaces such as most rock and solid reinforced concrete.

	T-300B	V-440	T-600D
Engine	Wisconsin	Ford	GM
_	VH4D	98	4-53
Length	160"	93"	204"
Width	47"	71½"	95"
Height	77''	91½"	82"
-	(operation)		(operation)
Turning	139" (boom	tractor	N/A
radius	horizontal)	only-177",	
	106" (boom	w/backfill	
	up)	blade-192"	
Fuel tank			
capacity	9.9 gal.	16.5 gal.	30 gal.
Trench			
depths, max.	60''	60"	72"
Trench	6-16",	12"	24"
width, max.	depending		
	on chain		
Digging			
chain side	1957	2481M	1713 <b>K</b>
Max. horse			
power	29	44	123

Vermeer Manufacturing Co. P.O. Box 200 Pella, Iowa 50219 (515) 628-3141

### **Backhoes**

American Trencher manufactures a variety of backhoes, of which at least two can be used for cable laying purposes. The "utility special" is for those jobs which require digging to depths of eight feet or more. This unit can be mounted on a %-ton truck or on heavier vehicles and is available with an optional hydraulic accessory circuit that is equipped with a built-in pressure compensated variable volume flow control device and a direct reading flow meter.

Another American Trencher backhoe specifically designed for utility digging purposes is the 31 TLB, nicknamed the

"tough little backhoe." This unit is for those applications where deep digging is not required but mobility is. This backhoe features a nine-foot ICED digging depth backhoe, a mechanical self-leveling loader and hard nose radiator protection.

	Utility special 8 foot	Utility special 12 foot	31 TLB
Digging depth	8′	12'2"	108"
Swing arc	180°	180°	180°
Reach from center of swing	11'9"	16'6"	142"
Digging force bucket cyl. dipper cyl.	4999# 2860#	4560# 1835#	6438# 4265#
Fransport neight	6'8"	8′11″	80"
oading neight	6′8′′	11′6″	70"
Bucket otation	180°	180°	180°
Swing	180°	180°	180°

American Trencher Inc. P.O. Box 266 Delhi, Iowa 52223 (319) 922-2981

Line Ward Corp.'s L-1 cable line layer is a one-man self-propelled four-wheel drive machine that buries cable, telephone wire or sprinkling pipe at depths of 6 inches and 13 inches, depending on soil conditions. A choice of high, low and reverse speeds is provided along with a "tracks" system that matches the machine's speed to ground conditions to achieve a compensating variable ground speed. According to the company, the unit was designed to slice the ground, lay the cable and backfill and compact the slot in one trenchless operation while simultaneously keeping vibration away from the operator. Feed, pull and ripper blades are available.

	L-1 cable	e line layer
Transport height	44"	Engine 16 HP Kohler gasoline
Length	50"	Max. speed transportation 140 fpm
Width	24½''	Burying speed 58-88 fpm
Max. depth penetration	13"	Weight 800 lbs.

Line Ward Corp. 157 Seneca Creek Rd. Buffalo, N.Y. 14224 (716) 675-7373

- 2. Type of trunk cables.
- 3. Distance in feet between all trunk amplifiers.
- 4. Type of passives in trunk line, i.e., DC-8, DC-16, two-way, three-way
- 5. Power supply locations and voltage rating.
- 6. Alternate routes which may reduce cascade lengths.
- 7. Potential trunk routes through growth areas.

The system map and amplifier schematic will define the architectural structure of the system. This verifies the location of physical facilities and helps to extrapolate cascade lengths and resultant system performance.

### Trunk analysis

The physical location of the signal reception facilities and the trunk backbone of the system are integral to the performance of the upgraded plant. The current locations of these facilities may not be suitable for an upgrade. The headend hubs or earth stations may require relocation for optimal performance of the system, or additional hubs may be needed to provide acceptable cascade lengths for an upgrade.

Generally, the most effective upgrade will use existing trunk amplifier locations with an adjustment of trunk levels to accommodate additional channel loading and increased frequency bandwidth. This can typically be accomplished by increasing the amplifier output levels which will overcome the increased attenuation of cable at higher frequencies.

By installing amplifiers with a greater output capability, such as Century III's feed-forward amplifier, improved chips or distributed gain chips, output capability can be increased with reduced third order distortion contribution and improved S/N performance. Another upgrade approach increases input levels by reducing attenuation between amplifiers by replacing existing cable with lower loss cable.

Both approaches are superior to the respacing of trunk amplifiers which typically increases the number of actives in the system.

# Feeder analysis: "drop-in vs. respacing"

The feeder upgrade (from a preliminary viewpoint) can best be evaluated by determining the total number of line extenders per mile. Older systems frequently were designed and built as turnkeys. As a result, the manufacturer's design typically used low LX output levels

of 35-38 dB, which typically resulted in four to six LX's per mile. The obvious drawback to an amplifier "drop-in" would be the large number of line extenders and the associated labor cost. The not so obvious drawback is new line extenders often draw more current and require additional power supplies.

The alternative to a line extender "dropin" is a line extender respacing. This approach increases output levels to (typically) 48-50 dB out, significantly reducing the total number of actives in the cable system. This will decrease overall power consumption, improve system reliability and lower maintenance and operating expenses by reducing the total number of actives in the system. (Typically, distribution actives can be reduced to two or three per mile.)

### Additional considerations

An increase in line extender output levels may require the replacement of subscriber taps to achieve proper signal levels. If the existing taps have interchangeable face plates, it's a simple matter to replace them. However, it may be necessary to replace non-sleeved connectors with integral mandral radiation sleeves to meet FCC radiation limits. If this is required, the simultaneous installation of new taps will complement a line

# THE DATUM COMMITMENT: Time Generation, Reading, Recording, and Display for Video Applications



## SMPTE TIME CODE EQUIPMENT

- Longitudinal and Vertical Interval Time Code generation and reading
- Jam sync, dubbing and external control capabilities
- NTSC/EIA RS170A and PAL/EBU 3079-E color video signal compatible
- Internal character generation of decoded or generated frame number and time-of-day or user bits



### NETWORK SOURCE IDENTIFICATION CODE ENCODERS AND READERS

ורוכונות וו נוזו זו זו כוכוכוכוני

- Encodes Input SMPTE Serial Time Code and 8 bit source number into the 48 bit SID code
- Reader automatically scans the vertical blanking interval and, displays and outputs the decoded source number and time

## DIGITAL TIME DISPLAYS

- Up to nine decimal digits on 7-segment LED display
- Up to 2 inch high LED display configurations
- Parallel BCD input at TTL compatible levels
- · Can be shelf, rack cabinet, wall or ceiling mounted

# **Datum Inc** Timing Division

1363 State College Blvd., Anaheim, CA 92806 (714) 533-6333

Reader Service Number 40



# **AUTOMATIC VIDEO MAGNETIC TAPE SEARCH SYSTEMS**

- · Remotely controls operation of attached video magnetic tape recorder/reproducer
- Automatic searching for selected start and stop times by reading and comparing time code recorded on video magnetic tape

  Industry standard computer compatible interfaces available for
- programmable control of tape search operations

TD109

extender respacing and decrease the total number of actives in the system.

The savings in line extenders and labor minus the total cost of replacing taps and connectors will result in an adjusted cost for upgrading a feeder system.

Depending on total LX's and taps per mile, the capital cost for respacing LX's could be less than an amplifier "drop-in" using existing output levels. Coupled with reduced power consumption, improved reliability and reduced maintenance, reducing actives in a cable system can produce substantial savings.

For example, reducing a system's actives by 30% and compounding savings in power consumption over a 15-year period-assuming a 10% increase in power cost annually-could result in a \$150,000 savings in a 500-mile system. Reduced maintenance and improved reliability make the feeder respacing an even more attractive alternative. Engineers often assume an amplifier "drop-in" is the fastest, simplest and most economical approach to an upgrade. However, the analysis just outlined suggests that each system should be evaluated on its own merits and a respacing of line extenders should not be eliminated prematurely.

## **Preliminary evaluation**

The information provided so far is sufficient to make a preliminary evaluation of the system architecture and its ability to meet the operator's upgrade objective. This evaluation should include:

- Analysis of current headend and earth station sites for compatibility.
- Comparison of various distribution plans—AML, VFM and super trunks (as required).
- Calculations of total cascade in dB's using various cables as required to provide optimal cascadibility at the design frequency.
- 4. Selection of the best amplifier for the system's needs.
- 5. Selection of a drop-in approach or a cable replacement.
- Calculation of trunk actives and/or cable costs required to upgrade the system.
- Calculation of feeder, active, passive cable costs for the distribution upgrade.
- 8. Extrapolation of system performance specifications.

# Upgrade alternative—capital costs

A number of alternatives exist in determining a technically feasible upgrade method. While several methods may produce similar technical performance, it is unlikely that costs will be identical. Now that the engineer has

adequate information to select an upgrade from a technical standpoint, he should compare the various approaches on a capital cost basis.

### Trunk switch evaluation

Evaluation of alternatives for upgrading the trunk system should include an amplifier drop-in, (determine amplifier type to be used), a trunk cable overlash with a lower loss cable and trunk respacing.

If the exisitng trunk cable is capable of meeting bandwidth requirements, an amplifier drop-in should be considered. Utilizing improved performance amplifiers, a drop-in can be completed quicker and at a lower cost than a trunk cable overlash. Although trunk respacing is an option, it is usually applied only to a transportation run. The logistical and feeder-related problems in populated areas prohibit this approach where trunk and feeder are jointly lashed.

## Feeder system evaluation

Once a preliminary decision has been made to upgrade the trunk system, the feeder system can be evaluated on a capital cost basis. Again, a cost comparison of a drop-in and line extender respacing should be completed. This should include a capital comparison plus a long-term comparison reflecting savings in reduced power consumption and maintenance. This evaluation should be considered preliminary and should only be used to select the most viable technical and economic aproach for the upgrade. Remember, the results of a preliminary evaluation may change after an in-depth analysis of the system and its individual components is completed.

## Component evaluation

It is absolutely essential that component evaluation be accurate and documented. No two upgrades are identical, so each segment of the system, i.e., strand, hardware, cable passives, taps and electronics, must be evaluated separately, yet as a whole with an end objective in sight. Component testing is not to be confused with system testing. The purpose in testing individual items is to ensure valid testing techniques in a laboratory situation since testing oversights can adversely affect the outcome of an evaluation. This does not diminish the importance of system testing; the two need to go hand in hand. However, if component testing conclusively indicates unacceptable performance, the need for system testing would be minimal.

The component evaluation should proceed as follows:

### Strand and hardware

- 1. Size and type.
- 2. Corrosion, pits or other structural damage.
- 3. Excessive stretching caused by adverse weather conditions.
- Tensile strength evaluation of typical segment of strand. (These tests can be completed by mechanical testing laboratories and should be done if any doubt exists as to the structural integrity of the strand or hardware.)
- Additional loading capability of strand.
- 6. Overlashing with telephone company.
- Ground clamps and lashing wire clamps in place and in good condition
- Complete bonding and grounding which meets current bonding and grounding requirements.
- System properly guyed; guys and anchors in good condition and up to utility specifications.

# Cable trunk feeder (mechanical integrity)

- Determine age, type, size and mechanical structure of the cable. (An original specification sheet is generally helpful for a comparison to actual tests.)
- Physical condition of the cable, i.e., pitted, corroded, cracked or sheath damage.
- Seven- or eight-foot segments of cable including an expansion loop from representative sections of the plant removed and sent to a testing laboratory. Cable manufacturers typically have the capability and may perform the following tests on request:
  - a) Temperature cycling: total number of expansion and contraction cycles before cable failure.
     This number represents the number of months or years the cable should last before mechanical failure.
  - b) Water migration: Has water gotten into the cable? If so, how far?
  - c) Dialectric to sheath adhesion: Is the dialectric well bounded to the sheath?
  - d) Dialectric to center conductor adhesion: Is the dialectric well bounded to the center conductor?
  - e) Ovality: What is the tolerance of the cable as compared to perfectly circular cable and are connectors easily available and within the tolerance range of the cable?

# The Right Stuff

# The magazine of broadband technology goes further in covering cable engineering, data transmission, business communications and text services

# Soon, CED will become COMMUNICATIONS ENGINEERING & DESIGN



# Titsch Communications Inc.

a subsidiary of International Thomson Business Press P.O. Box 5727 T.A. Denver, CO 80217 (303) 295-0900

Look for the November issue on modems

# Non-Corrodibles

Stainless Skeel Splitters and Directional Taps















Last Twice As Long Under Most Corrosive Conditions

Reader Service Number 51



TELEPHENE OF WAITE FOR IMMEDIATE DELIVER

RMS ELECTRONIES, INC./CATV BIVISION 50 ANTIN PLACE, BRONX, N.Y. 10462 TOLL FREE (600) 223-8312

(Continuental U.S.S. Puntto Rico, U.S. Virgin Isranda 1212) PSE-1008 Call Collect (New York State)

set HMS Electronics, Inc.

## Drop cable

Frequently the replacement of drops due to poor shielding efficiency, attenuation or aging is overlooked. However, the replacement of drops can contribute significantly to the cost of an upgrade. Accurate testing can provide valuable information about the percentage of drops that will require replacement and the resultant cost. The following tests should be done on a random sample of drops of 100 feet or more.

- Messengered on non messengered: If non messengered, how is the cable supported? Is there sheath damage?
- Cable shielding efficiency.
- 3. Cable attenuation.
- 4. Cable useable bandwidth.
- 5. Is cable braid or foil?

## Amplifiers (truck & distribution)

- 1. Manufacturer and model;
- 2. Are amplifiers single-ended or push-pull?
- 3. Amplifier specifications including gain, minimum input, output capability, noise figure, second order and third order specification.
- Power consumption.
- 5. Availability of push-pull upgrade

- 6. Amplifier physical condition, i.e., corrosion, RFI shielding, gasketing, water tightness and mechanical soundness.
- 7. System's original design specifications.
- 8. Do design specifications match levels as physically measured in plant?

# Passives and taps

A random sample of taps and passives should be bench tested to determine performance parameters. It is essential that these items be removed from the field. Do not test unused inventory since aging and other elements can affect the electrical performance of the device being tested. Tap testing should be done with tap ports terminate and unterminated since many older taps will respond differently. Tests should include the following:

- Attentuation.
- Return loss.
- Response.
- Directivety. 4.
- Isolation.
- Ability to accept connectors. Are connectors integral to the tap or
- Is the device two-way capable?
- 8. Can the device accept negative

- traps without modification?
- If original powering is at 30, how will the tap react if voltage is increased 60 volts? Do additional failures occur or does hum increase? If so, how much?
- 10. What is the overall mechanical condition of the tap? Is it reusable?

## Power supplies

- 1. Type of power supply.
- 2. Current and voltage rating of power supply.
- 3. Can the power supply be switched from 30 to 60 volts by modification?
- 4. Power supply efficiency rating.
- 5. What is the average loading per supply?
- 6. Power supply physical integrity.

When the foregoing information has been gathered and testing is complete, it can be determined which components (if any) may be reusable in the upgraded system. If the strand and hardware are mechanically deficient, it is of little use to salvage cable, connectors and other items which have low salvage value.

Under these circumstances, system testing would provide little additional information on the upgrade and a total rebuild would be the obvious course of action.



General representative for Europe: Catec AG Luzern/Switzerland, Habsburgerstr 22. Tel. 041-23-90-56 Telex: TELFI 78168



# It took foresight to see the need for standby power.

# It took Lectro.

Long before most cable system operators recognized the need for a reliable standby power supply, Lectro was busy perfecting one.

With that kind of jump on the competition, it's easy to see why today Lectro has placed more standby power supply units in the field than anyone else.

Along with protection from power outages, Lectro standby power supply systems offer low maintenance modularity and a surprisingly low per unit cost.

Advanced plug-in modules also provide cable operators with computerized status mon-



itoring and remote control maintenance capabilities.

Don't let a local power outage catch you off-guard. Call one of our sales representatives today. We'll explain why a Lectro standby power supply is the best storm insurance you can buy.

# A BURNUP & SIMS CABLE PRODUCTS GROUP COMFANY.



Southeast Region (404) 353-1159 Northeast Region (800) 222-5388 Midwest Region (906) 542-6231 Southwest Region (817) 599-6241 Western Region: (206) 824-2448

Reader Service Number 42

# System testing Cable (trunk & feeder) electrical

System testing has purposefully been segmented from component testing to allow the engineer to gather information without being physically on site. Once component testing and information gathering are complete, the engineer can place emphasis on segments of system testing according to his preliminary evaluation.

To maintain quality and accuracy, all system testing should be completed by a qualified technician using the same calibrated test equipment throughout the information gathering process. The use of different test equipment and technicians may provide erroneous information which can inappropriately affect the engineer's decision. The following information now should be gathered and collated:

- Input and output levels at all trunk amplifiers with flat loss and type and size of cable specificed in cable spacings.
- Input and output levels on a random sample of LX's to determine average inputs.
- 3. Cable attenuation. Does it follow manufacturer's spec sheet?
- DC loop resistance of the cable.
- Does the cable follow an attenuation curve which meets manufacturer's specifications or follows B1/B2?
- 6. Overall cable bandwidth. Is it linear?
- Sweep response of the cable. Does the cable sweep with acceptable results?
- 8. Cable return loss.
- Are there irregularities that may cause a response problem if the bandwidth of the system is extended?
- 10. Are there any other irregularities or peculiarities that might affect the operation of the system such as nonlinear temperature coefficient?

## System ingress testing

Integral to the in-depth testing of the physical plant is a thorough evaluation of ingress and egress in the system. The results of the ingress/egress testing can identify system components that will require replacement.

The use of 108-136 MHz and 225-400 MHz is regulated by the FCC in conjunction with the FAA. Unauthorized use not in compliance with federal regulations can result in significant fines, loss of channel assignments and possible imprisonment for the operator. Before any channels in these bandwidths are activated, a thorough analysis of system radiation should be completed.

This can be accomplished by tracking ingress/egress related service calls. This tracking program should be set up well in advance of the decision-making process.

This can provide detailed cost and performance data if proper tracking mechanisms are instituted from the inception of the construction project.

The program can be easily performed by service technicians. Through the course of normal service calls, the technicians should make Field Strength Meter (FSM) readings on certain channels as defined by the project engineer. Channels tested should include two or three FM stations which are not carried on the cable system and any VHF channels vacated due to direct pick-up problems.

If the system segment is ingress free, no reading will be measureable on the channels in question. If a reading in excess of a signal threshold, determined by the engineer, is measured at the subscriber terminal, an ingress problem exists

The technician can then take a reading at the tap and determine if the problem is a drop- or plant-related problem. In either case, the problem should be localized and corrected. Drops replaced can be viewed as a percentage of drops tested. Extrapolation then provides an estimate for the total number of drops which will have to be replaced in the system.

As plant problems are corrected, valuable insight can be gained into areas that required special attention such as tap or connector failures. If is imperative that the program be in operation long enough to provide a sufficient sample to provide valid statistical data on ingress in the system. If the sample is valid, the derived data can and should be used in the upgrade analysis.

## Test phase

By now a significant amount of information has been gathered reflecting economic analysis and in-depth component and system testing, which will allow the engineer to determine what components, if any, will be reuseable. Once this detailed information is collected and analyzed, the design of an upgraded system is not unike that of a new system.

The job of the engineer is to use existing equipment which is functional and combine it with new equipment to provide technical performance that meets the upgrade objective. This can best be accomplished by selecting a test phase to put into practice the engineer's hypotheses.

### **Decision making**

Clearly, a test phase is crucial to the success of any upgrade. The geographic area selected should be representative of the entire plant. Occasionally, separate approaches may be necessary in different segments of the plant. Once a valid test phase has been selected an engineer should do the following:

- A sample design should be completed with a calculated amplifier input level and end-of-line reading.
- A well-defined tracking mechanism for cost and performance must be instituted.
- 3. Construction should begin.
- 4. The plant should be swept and balanced with sweep photographs at all actives and end of lines. FSM readings can be taken as required to localize problem areas such as defective passives, cable and connectors. Percentages and qualities should be determined for all items replaced which were not originally recognized.

Proper tracking of the test phase will provide information which will determine the feasibility of the approach.

### Conclusion


After all defective components have been replaced, the actual cost including material, labor and overhead can be calculated and converted to a per mile cost. However, this number is not yet definitive. Calculated levels should be compared to actual system levels. If a substantial difference exists, the design criteria should be reevaluated. Discrepancies may be caused by cable or passives which exhibit a consistently lower attenuation than used in the design. Changing these parameters can affect the cost per mile of the upgrade.

Perhaps the single most important factor in the success of an upgrade is the ability of the project engineer to evaluate and track the cost and technical performance of the system on a continuing basis. It is entirely likely that the results in different phases may vary. If they do, the engineer must be flexible enough to reevaluate each segment individually and pursue whatever approach is most feasible.

In Sept. 1982, after a 10-year stint at American Television and Communications Corp., Michael Morris left ATC to form his own company, known as MorComInc. The Denverbased firm provides a variety of CATV services including: upgrade and rebuild system analysis, sweep and balance and equipment repair.

During his ten years at ATC, Morris served in numerous capacities including regional engineer, franchising engineer\_and as corporate project engineer with responsibility for ATC's Eastern cable systems.

# CENTURY III DISTRIBUTION SYSTEMS ARE BEST!



# COMPARE FOR YOURSELF.

Compare the flexibility of Century III feedforward amplifiers and see why they're the best choice for your new build, rebuild, or upgrade.

22 dB, 26 dB, or 30 dB spacing. 220 MHz to 450 MHz. Sub-split, mid-split and high-split. Century III feedforward gives you the most flexible, efficient system — from the headend to the subscriber.

Match our specs against any other equipment. Century III feedforward outperforms them all at lower total cost per mile.

Need more proof? Don't wait. Call today for complete specifications on Century III's complete line of amplifiers.

	450 MHz 60 Ch. Loading	Cent System	tury III Ac Operating	ctual g Levels	Other Equipment
	Trunk Spacing	22dB	26dB	30dB	
	Output Level	+33dBmV	+36dBmV	+40dBmV	
Trunk	Composite Triple Beat	-102dB	-96dB	-88dB	
	Cross Modulation	-102dB	-96dB	-88dB	
	Output Level	+47dBmV	+49dBmV	+49dBmV	
Bridger	Composite Triple Beat	-74dB	-70dB	-70dB	
	Cross Modulation	-74dB	-70dB	-70dB	
	Output Level	+47dBmV	+49dBmV	+49dBmV	
Line	Composite Triple Beat	-74dB	-70dB	-70dB	
Extender	Cross Modulation	-74dB	-70dB	-70dB	

CENTURY III ELECTRONICS INTERNATIONAL, INC. HEADQUARTERS, USA: 610 NEPTUNE AVE., BREA, CA 92621, PHONE (714) 671-2800

Western U.S. 610 Neptune Ave. Brea, CA 9262 I Phone: (7 I4) 671-2800 Eastern U.S. 530 Pleasantdale Business Center 4025 Pleasantdale Rd. Atlanta, GA 30340 Phone: (404) 441-0411 Canada 1580 Rand Ave. Vancouver, B.C. V6P 3G2 Telex: 04-55490 Phone: (604) 263-0911

Europe Electro Service, N.V. Meine Nieuwendijk 40 B-2800 Mechelen, Belgium Phone: (015) 20.95.75





# Teledelivery

specific operating details have not yet been worked out. ICS says it hasn't decided whether individual services will be bundled together or how customers will be billed for Transtext offerings. Details about who will make the gray box or how much it will cost are also undetermined.

At the technological heart of the Transtext system is a "superswitch gateway," which is a revised version of the Local Area Data Transport (LADT) packet-switched network being used in the south Florida Viewtron videotex system. In addition, a "system manager" software-intensive package enhances the system and transmits instructions through telephone lines to the cable TV headend, which feeds data and video to the at-home gray box. ICS says it has taken all seven levels of standard communications protocols and modified them so that they can function together to create the Transtext package of services.

ICS defines its role as a "facilitator," coordinating the specific services, which include banking, shopping and entertainment being offered by individual vendors. Additionally, the system is powerful enough to encompass home security and home automation as well as information retrieval and other teleservices. As such, it could become a powerful centerpiece in the long-awaited "home of the future," replete with its work-at-home electronics center. The partner companies all apparently have something to gain from the development of such a product—be it order processing and system management of teleshopping and telebanking services or the engineering of homes and business structures that are prebuilt with the gray box capacity.

Clearly ICS is not the only organization looking for the magic formula for hybrid interactive services. The attractiveness of such facilities is certain to increaseespecially in the coming era of higher priced and time-metered telephone service. For example, a recent test of hybrid two-way service found that during a 20-minute interactive session, less than 30 seconds was actually spent in communications from the user terminal to the headend. With a program downloaded into the home terminal and off-line user processing, it only takes a few moments to feed information back upstream. Certainly in a video-on-demand system, where there could be intense contention for bandwidth among hundreds or thousands of subscribers, it will be desirable to keep them off line as much as possible. That's why the powerful consortium behind ICS is so fascinating. The identities of the few partners who are known-and

the mystery of the other players—suggest that maybe they *have* found some answers to the hybrid questions that so many have been asking during the past few years.

# Notes

# **Enhancing games**

The Games Network, a cable TV videogame channel that will debut later this year, is already considering additional services that could offer information, education—and possibly a system to drive a home videodisc player for full-video displays. On two-way cable TV systems, the service could also handle electronic mail and other fully interactive services.

The Games Network tested its service earlier this year on a Group W Cable system in Fullerton, Calif., using a less sophisticated terminal than the one it now plans to offer. Its new device will allow The Games Network to offer adventure games, strategy, board and card games in addition to the familiar arcade-type videogames.

The Games Network will use a bit-map graphic system to obtain high-resolution graphics. The software-driven system will allow the service to offer any computer programs that can be downloaded into the proprietary terminal that the company has developed, called "The Window."

### Tariff troubles

A new telephone modem tariff in Oklahoma could impede home online information services. It also offers a potential clue to what the new local telephone companies plan to do to carve new revenue sources out of the communications boom. Southwestern Bell has created a \$33 per month tariff for modem connections—an arrangement that hits directly at home users of services such as The Source and CompuServe, who now are faced with monthly telephone bills of \$50 plus long distance charges. The phone company says it has the right to assess the "information terminal rate" under its business communications fee structure.

CompuServe has protested the tariff, charging that it discriminates against residential phone customers—starting with the company's 400 Oklahoma customers.

# Public TV's data-teletext interest

Satellite Network Delivery Corp., which plans to send business-oriented data via the vertical blanking interval of a satellite-

public TV station system, is accelerating its timetable again, with an eye toward a 1984 start-up. SND's Business Teletext Network involves public TV stations in major cities, offering a revenue sharing arrangement that eventually will generate profits for the financially-strapped public TV stations. WNET-TV in New York Citv was the first to join SND's team and is helping to recruit other public TV stations. Several have already signed up, but others are balking at SND's demand for long-term exclusive access to half of each station's VBI lines that are allocated to teletext.

The SND effort comes at the same time as the Public Broadcasting Service steps up its efforts to find revenue-producing ventures for the VBI of its network feed. PBS is advising local public TV stations that it is "too early to make any long term commitments" for teletext. Meanwhile PBS, in cooperation with public TV stations in three cities, is working on a business data delivery system, coordinated by Merrill Lynch.


Politically, PBS officials are sensitive to proposals such as the one by SND. If SND or any other operator successfully recruits major market public TV affiliates, it could stymie future PBS plans to develop any national teletext or data service; that is, by locking up local VBI lines, an outside vendor could lock out a PBS network data service. Alternatively, PBS might have to negotiate with SND to gain use of the public TV station VBI lines. In any case, the process could destroy the unity of the network-and in the process, offer a prototype for what might happen in commercial broadcasting if local stations decide to use their VBIs for their own purposes, rather than relying on what the network plans to feed them.



Gary H. Arlen is President of Arlen Communications Inc., a Washington, D.C. research and consulting firm specializing in interactive communications services. He is editor of INTERNATIONAL VIDEOTEX TELETEXT NEWS and TELESERVICES REPORT, newsletters analyzing developments in those industries.


# PROGRESS











# "Breakaway" from the Crowd

...with Videotek's new RS-10A Audio Follow Video Routing Switcher. Ten bridging video inputs with dual channel audio breakaway make this an extremely versatile switcher. A remote control model is also available.

Distribute the audio and video outputs from the RS-10A or any other source with Videotek's new compact DA's: Video, Audio, Pulse, and Subcarrier. Available in standalone units, or rackmount up to three DA's in a single frame.

Now that's Progress...

# BY·DESIGN

125 N. York Street, Pottstown, PA 19464, (215) 327-2292, TWX: 710-653-0125 9625 N. 21st Drive, Phoenix, AZ 85021, (602) 997-7523, TWX: 910-951-0621



# **Classifieds**

# **HELP WANTED**

## **ENGINEERS/ELECTRONICS**

# JERROLD DIVISION... Encompassing Total Technology For Cable TV Communications!


For more than 30 years, Jerrold's been recognized for leadership in the design, development and manufacture of CATV equipment and systems of the highest quality. Our products impact on the entire spectrum of our industry's needs from signal acquisition and processing, through distribution and on to the subscribers themselves. This variety means diverse engineering challenges in an advanced environment on the cutting edge of electronics development. We seek.

## DESIGN ENGINEERS, MICROPROCESSOR

Requires 3 to 5 years experience in design of 8 bit microprocessor hardware/machine software associated with RS 232 data interface, I/O control functions, RAM, ROM, etc. Familiarity with remote control microprocessor technology and associated digital circuitry and PDP 11/03 controller software a plus.

# SENIOR RF DESIGN ENGINEERS

Requires 3 to 5 years of experience in one or more of the following RF circuit design areas: Amplifier, Filter, Microstrip, Phase Lock Synthesizer, Mixer, FM Modulator/Demodulator technologies to 1 GHz using conventional components or microstrip layouts.



### RF SYSTEMS ENGINEERS

Requires at least 7 years RF systems design/development experience and demonstrated ability to analyze and document same, perform cost and technical tradeoffs and negotiate with internal/external sources. BSEE or equivalent mandatory. Background in consumer product design/development a plus.

We offer excellent salaries, commensurate with experience, a full range of benefits including paid relocation and real advancement opportunity, plus the chance to work with one of the most advanced and exciting high technology companies in the nation. Qualified applicants should send resume, with salary history/requirements to: Marcia Thompson, Dept. CED-40, JERROLD DIVISION, General Instrument Corp., 2200 Byberry Road, Hatboro, PA 19040. An Equal Opportunity Employer, M/F/H/V.

**Jerrold Division** 

GENERAL INSTRUMENT

The "Birdlady's" Back!
Call Suzanne Sparrow
Today

For information on Classified Advertising (303) 295-0900

# ENGINEERING • MANAGEMENT TECHNICIANS • MARKETING • SALES

(MSO or Equipment)



ROBIN SQUIRES
Cable Television Specialist
7100 East Bellevue, Suite 206
Englewood, CO 80111
(303) 779-8890

### **CLERK OF THE WORKS**

Successful applicant must possess a thorough working knowledge of all phases of Cable Television construction procedure, both aerial and underground, including splicing and residential installations.

Exposure to CATV electronics including but not limited to processors, modulators, character generators, modems and amplifiers is essential.

Experience with video recording equipment and techniques would be a definite plus. Person chosen must be able to interpret CATV design maps and recognize discrepancies.

Individual should be capable of working without direct supervision and shall report to the issuing authority or its designee and shall act as a coordinator for the issuing authority.

Two years CATV experience is a minimum requirement which must also include converter knowledge and local origination is preferred with substitution of formal education or combination considered. Ability to interface with both technical

Ability to interface with both technical and non-technical persons an important consideration.

All persons making application are

advised that this is a part-time position of a temporary nature. Working hours are flexible consistent with construction progress. Salary commensurate with ability and experience.

Please send applications and/or resume to:

BOARD OF SELECTMEN TOWN HALL RANDOLPH, MA 02368 by 4:30 P.M. on September 26, 1983

# A MAJOR SELLING CAREER OPPORTUNITY

Poleline Corporation, a subsidiary of RMS. Electronics, Inc., is actively seeking several people interested in a selling career, where hard work and dedication will lead to outstanding earnings, large company benefits, and an opportunity for exceptional growth based on performance.

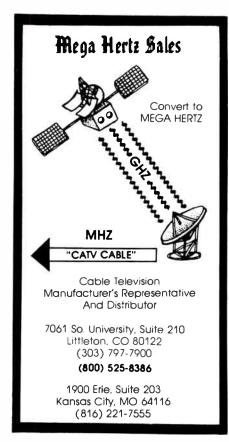
If you presently fall into one of these categories:

A: A construction supervisor or foreman; B: A CATV technician or engineer; or C: A CATV salesman in a dead-end situation.

and you have a knowledge of construction hardware and the ability to relate to people, we can train you on the job with a company that is recognized as an outstanding leader in the CATV industry. Contact Mr. Lee Heller for a confidential interview, or send your resume to: Mr. Lee Heller, Marketing Coordinator, Poleline Corp., 20 Antin Place, Bronx, N.Y. 10462. (800) 221-8857, (212) 829-1070 Call Collect (NY State Only).

Mr. Lee Heiler, Marketing Coordinator, Poleline Corp., 20 Antin Place, Bronx, N.Y. 10462.

(800) 221-8857, (212) 829-1070 Call Collect (NY State Only).



## **CONVERTERS FOR SALE**

RCA Model M003, Cabletenna RC-36P, Antronix block converter BC-U. Very reasonable. TRAPS FOR SALE Channel D, F & H, Channel D & F,

Channel D & H, Channel D and Channel F & H.

Call for prices: Philip Ripa (617) 465-2230

Address Blind Box replies to: (BOX NUMBER) c/o CABLEVISION P.O. Box 5727 T.A. Denver, CO 80217-9929



# **CONVERTER REPAIR**

- Quality Repair
- Prompt Turnaround
- 6 Month Warranty
- Jerrold, Oak, Hamlin, Sylvania and Other Major Brands

Call 1-800-382-BRAD
in New York 518-382-8000
Brad Cable Electronics, Inc.,
Schenectady, NY 12301
THE CONVERTER MARKETPLACE

### **CATV EQUIPMENT REPAIRS**

- Line & Distr Amplifiers
- Field Strength Meters
- Headend & CCTV Gear
- Fast Turnaround
- Quality Workmanship
- Reasonable Rates

All repairs are unconditionally guaranteed. For more information call collect.

VideoTech Service Inc.

4505 D W ROSECRANS AVENUE HAWTHORNE, CALIFORNIA 90250 213-970-9012

# MICROPOWER CATV AC POWER DESIGN

FAST. . EASY . . ACCURATE. . SAVES . . CATV Computer Aided Power Design. Calculate voltages and currents for amplifiers with switching or series regulated power packs in any configuration of cables. Place or move power supplies and AC blocks anywhere in your layout.

Optimize power consumption, eliminate unnecessary power supplies. Can pay for itself the first time you use it. Written in compiled Applesoft for a 48K Apple II/II+computer. Only \$75.00.

Bramall Cable Services Inc. 131 Chisholm Street Oakville Ontario CANADA L6K 3J1

Apple is a registered trademark of Apple Computer Inc.



# USED AERIAL BUCKET TRUCKS

Most units completely rebuilt.

Specializing in CATV use.
Telsta SU34s and T40s Plus other makes
and models.

(Call toll-free) 1-800-343-4614

Leo LeBlanc (617) 893-3900

Colvins Inc. AERIAL TRUCKS 185 Prospect Street Waltham, Mass. 02154 (Boston)

# **FOR SALE**

<b>EQUIPMENT FOR SALE</b>	SALE	S	R	FO	ĮΤ	١	1E	٨	ΙP	u	<b>်</b>	E
---------------------------	------	---	---	----	----	---	----	---	----	---	----------	---

E-STOIL MITHALL I CH	<b>\</b> J/	LL
TEXSCAN THETA-COM EQUIPMENT	QTY	PRICE
XR2HM Line Extender Module w/PS & Filters	348	70.00/ea.
TFLE Line Extender Module w/Filters	34	65.00/ea.
TCLE Line Extender Module TFLE Line Extender	140	80.00/ea.
Module XR2B2 Bridger Module	9	40.00/ea.
only for XR2 Trunk Amps XR2B4 Bridger Module	25	80.00/ea.
only for XR2 Trunk Amps	127	100.00/ea
TEXSCAN THETA-COM PHEONICIAN AMPLIFIERS PCA AGC Trunk only Module w/HSG. PCAB AGC Trunk and Bridger Module w/HSG. PCM Manual Trunk only Module w/HSG. PCMB Manual Trunk and Bridger Module w/HSG. PCIB Int. Bridger Module w/HSG. PCTB Term. Bridger Module w/HSG. THETA-COM XPR60/14 Power Supply	5 28 15 38 31 14	180.00/ea. 250.00/ea. 125.00/ea. 210.00/ea. 180.00/ea. 180.00/ea.
HEADEND EQUIPMENT Scientific Atlanta 6300 Modulators Channels 6,7,8, 10 & 12 Scientific Atlanta 6300PL Modulators Channels 2,4,9 & 11 Jerrold PBF Bandpass Filters Channel 2,4, 6,7,8,9,10,11,12,13,D &H		500.00/ea. 550.00/ea. 40.00/ea.

All of the equipment is in good working condition. It has just been removed from service as part of an upgrade to 330MHz. For inquiries or to purchase this equipment contact:


Garland Thomas 1.V. Systems Inc. 2130-D N. King St. Honolulu, HI 96819 Phone: 808-845-7600

# **AERIAL-BUCKET TRUCKS**

Large selection of T40Bs and SU34 Teistas. Versalifts, Stelcos New Stelco demo's 29 ft. to 45 ft working heights Vans 30 ft to 34 ft Sales—Service—Rentals—Leasing Contact Tom Barger—Gary Waldron UTILITY LINE EQUIPMENT INC 36 Noble Ave. PO Box 5497 Roanoke. VA 24012 (703) 982-8340

	Reader
Advertisers Index Pag	e Service
Alcoa-NEC	_
Alpha Technologies 1	
Anixter Comm 7	
Antenna Development 1	
Brad Cable	
Cable Services Co	
Cadco Inc	
CATV Sub Services	
Century III 6	
Comsonics 1	
Control Technology	6 27
CWY Electronics	
Datum 5	
Diamond Comm	
3M/Dynatel 2	
Eagle Comtronics	
EPD Electronics 1	
Fishel 2	
General Cable 1	
Industrial Tool Dist	
Integral Corp 3	
Jackson Enterprises	
Lectro/Burnup & Sims	
M/A COM Commscope	
Microdyne	
Monroe Electronics	
Polyped Division	
PTS Electronics	
RMS Electronics 57,7	
Sadelco	
Sparks Equip	
Telewire Supply	
Texscan	
Times Fiber	
Triple Crown	17 37
TV Watch	
Ungermann-Bass	25 18
Video Net	
Videotek	35 45
Vitek Electric	50 39
Vermeer	
Wavetek	
Wilk Power 7,2	29 7,22
Winegard	
Tech II	
Belden Corp	30
Ben Hughes	
Line Ward	
Ripley	
Zenith Radio	





# **ENGINEERING:**

# Cornerstone of Winegard CATV Products

Engineering is first and foremost in all Winegard CATV products. We take great pride in our engineering staff, their experience and knowledge. For specifications, quality and performance, we'll match Winegard engineered CATV components against any competitive line. And, our equipment is completely compatible and easy to install and service.

# SYSTEMS DESIGN: Maximum Efficiency

Winegard has professional and experienced system designers who can get the maximum amount of signal out of all your amps and line extenders for the least amount of equipment investment. Whether it's outdoors, indoors, underground or buried we have the capabilities to give you the design and field engineering support you need. Plus, the Winegard system designer is available to answer any questions you have anytime! If you need system design assistance, accurate strand maps, and precise system estimates you can depend on Winegard.

**MANUFACTURING:** Quality Endures

needs for your cable system take a look a

can help you.

Every CATV product we sell is made in the United States using American labor. Our experience in electronics manufacturing goes back 20 years.

Throughout the manufacturing process a close relationship is maintained between engineering and production to assure quality CATV products. This is backed by one of the tightest quality control departments in the industry.

### Quick and Reliable

Whether you need design, troubleshooting, or sales assistance you'll find Winegard CATV people eager to help you solve your problems. Not only will you receive service before the sale but we will back you up after the sale. Your questions will be handled promptly by our CATV experts.

Take a good hard look at all the competition, then consider Winegard. Call or write for product information today. You'll see what you've been missing.



SALES OFFICES: P.O. Box 329 • Montgomeryville, PA 18936 (215) 822-6731 (800) 523-2529

Reader Service Number 46

# Product News



Microdyne Ku-band mobile uplink system

### Microdyne "VideoStar Express"

Microdyne has delivered its first Kuband mobile satellite TV uplink system, the VideoStar Express. to VideoStar Connections of Atlanta, Ga. This fully redundant system consists of a 5-meter Microdyne parabolic antenna mounted to a 30-foot air suspension single axle trailer. video exciters, downconverters, receivers, a 500 watt high power amplifier system, a 30 KVA diesel generator and an assortment of test and monitoring equipment.

For more information, contact Microdyne Corp., 491 Oak Rd., Ocala, Fla. 32672, (904) 687-4633.

### Pioneer demonstrates converter

Pioneer Communications demonstrated its wireless remote 67 converter for systems up to 450 MHz at the Eastern Show in September. This converter, known as the BC-4000 series, offers flexible programmability in channel allocations and a parental control feature. The system also can be programmed to block upper tier video and audio from basic tiers and can be customized to operate with special system programming such as 36 channel, 300 MHz systems without displaying blank channels. Other system features include the company's pace-setting frequency-synthesized phase lock loop circuit, a SAW resonator, wide angle infrared reception and an easy-to-read 16 key keyboard.

For more information, contact Pioneer Communications, 2200 Dividend Drive, Columbus, Ohio 43228, (614) 876-0771.

### Microwave Filter unveils DC inserter

Microwave Filter Co. Inc. has unveiled a D.C. inserter for use in blocking and

inserting D.C. power into downconverters. Given the model number 4408-FM/FF, this inserter has an operating frequency range of 220-720 MHz and comes equipped with one female and one male type F connector. The unit costs \$125.

For more information, contact Microwave Filter Co. Inc., 6743 Kinne St., East Syracuse, N.Y. 13057, (315) 437-3953.

### American Uplink's mobile transmitter

American Uplinks has developed a mobile satellite transmitter which, when mounted on a 24-foot diesel truck, is able to provide more agility than other systems mounted on tractor trailer rigs, or so the company contends. The system features a three port feed that permits reception of satellite signals in two polarities and transmission in one polarity. System components include a five-meter Comtech antenna, second generation Variant transmitters and exciters and receivers designed by Scientific-Atlanta.

For more information, contact American Uplinks, (800) 525-9999.

## Sony/Tek digital storage oscilloscope

Sony/Tektronix, the joint venture established between Sony and Tektronix in 1965, has designed a non-storage and digital storage oscilloscope, the 336, which, when used in store mode, can measure signals up to 50 MHz equivalent time bandwidth, and, in non-storage mode, signals up to 50 MHz bandwidth. Other features include microprocessor control to permit a wide range of waveform processing, a menu system and alphanumeric CRT readout and store and view modes, which allow cursors to make simultaneous voltage and time measurements on digitized waveform gisplays.

For more information, contact Tektronix, P.O. Box 500, Beaverton, Ore. 97077, (800) 426-2200.

### Alpha Technologies new enclosure

Alpha Technologies is offering a new enclosure for standby power supplies. The unit has a slide-out tray in which batteries are contained, which is sealed off to prevent corrosive gases from damaging electronic circuitry and two padlocks, located on each side, to help ensure security. An inspection door is also located on one side of the unit to facilitate wiring, installation and inspection.

For more information, contact Alpha Technologies Inc., 1305 Fraser St., D-5, Bellingham, Wash. 98226, (206) 647-2360.



Alpha Technologies' enclosure

### Modem dials automatically

Concord Data Systems has equipped its new 2400 bps full duplex dial modem with an automatic dialing feature that enables users to initiate telecommunications either manually, by dialing telephone numbers, or automatically, through asynchronous terminal keyboards or software-initiated commands. Modem software, in the manual, automatic or noninteractive modes, provides various levels of call monitoring feedback for realtime viewing and/or record keeping purposes. Other features include an automatic 1200 bps, 212 compatible fallback mode and front panel switches. The modem can also support most widely used protocols and is capable of transmitting at rates of 2400 bps in both synchronous and asynchronous modes.

For more information, contact Concord Data Systems, 303 Bear Hill Rd., Waltham, Mass. 02154, (617) 890-1394.

# We won't walk away

'til it's turned on, and you're satisfied.

See us at the Atlantic Show, Booth 44-6-8


Cable Services can do your entire construction job, including design and field engineering. But our responsibility doesn't end there. We're also a full-line supplier of everything from the head-end to the drop materials. If you need service, we have a



complete repair facility. And, if you need something overnight,we'll get it to you. All of this means fewer headaches


We do the whole job. And we guarantee all of it.

Call TOLL FREE: 800-233-8452 (In PA:) 800-332-8545















# **People News**

mark Harrigan
has assumed the
post of chief engineer
at United Cable Television of Alameda.
Harrigan's previous
experience includes
positions as chief
engineer, chief tech-



nician, technician and installer for the ATC system in Morga, Calif.

- RCA Cylix Communications Network Inc., a medium- to high-speed satellite data communications service company owned by RCA, has elected Richard Simmons to the post of assistant vice president for quality assurance. In his new position, the former assistant vice president of administration will oversee the quality assurance department.
- W. Wesley Howe has been appointed technical manager by Colony Communications Inc. Howe will be responsible for assisting chief technicians throughout the Colony systems, negotiationg all FCC correspondence such as microwave filing and licensing and coordinating corporate engineering efforts for new franchises and system rebuilds. A Colony Communications veteran since June 1980, Howe most recently served as chief technician for Colony's Dynamic Cablevision of Florida Inc.'s system.
- Bruce Stanley has joined M/A-COM Comm/Scope as product manager for the company's network coaxial cables. Among the duties with which Stanley is charged are development and marketing of coaxial cables for data, military and telecommunications applications.
- Doug Frassrand has been named CATV area sales manager of Reliable Electric/Utility Products, with responsibility for the Southern region. Before joining Reliable Electric/Utility, Frassrand was a sales manager for a manufacturer of minicomputer and microcomputers for

the security industry. **Richard Siemens** has also joined the company as CATV product manager. In his new position, Siemans will oversee product development and forecasting of all new and existing products. Siemens



Richard Siemens

previously served as district manager of Anixter Communications.

■ Lee Afflerbach, former vice president of engineering for the Bertman Group Inc., has formed a new company Columbia Telecommunications, that specializes in

- the design of local area networks for public institutions, cable companies, institutional networks and large telecommunications systems.
- Chuck Krone was promoted to Eastern regional manager, converter products, for Anixter Communications. He was most recently Central regional sales manager. TOCOM Inc. announced the opening of a Southern regional sales office in Atlanta, and named Bob Beeman Southern regional sales manager. Beeman was previously with General Instrument, Jerrold Division, as district sales manager—Southern states.
- General Instrument Corp.'s Broadband Communications Group has appointed Frederic LaPointe business development analyst. LaPointe, who formerly worked as a marketing engineer specializing in data communications strategy for Hewlett-Packard, will now oversee investigation and pursuit of new business opportunities for the GTE division.
- Leslie Taylor has joined GTE Spacenet Corp. as director of regulatory affairs. Taylor formerly served as a legal advisor to Ambassador Abbott Washburn and, before that, worked as chairman of the U.S. delegation to the ITU region 2 broadcasting satellite conference and as a FCC commissioner.
- Timothy Vass has been named account representative for Magnavox CATV Systems Inc., with responsibility for selling and promoting the company's CATV products to cable operators in the Mid-Atlantic region. Prior to joining Magnavox, Vaas worked as a sales representative for R.J.G. Enterprises.
- Mycro-Tek has appointed R. Gene McCutcheon product marketing manager. McCutcheon, whose previous cable experience includes posts as vice president of marketing for National Cable-News and as product marketing specialist and newspaper product marketing manager for Mycro-Tek, will now coordinate national marketing efforts for the firm's Mycro-Vision™ video display information system and for developing and implementing new products and product improvements.
- Don DeKoker has been elected to serve as the new director of member services for the National Institute for Low Power Television. DeKoker's previous experience in the field includes an association with the New York-based LPTV Services, a consulting firm specializing in station acquisitions, programming and applicant services.
- Microwave Filter Co. Inc. has elected Richard Jones comptroller and assistant to the president. Jones' duties include

- establishment of accounting policy and procedures, management of financial planning, accounting, purchasing and overseeing credit and collection operations. Other duties Jones assumes are recruiting, training and supervision of all MFC business personnel.
- Henry Waldschmidt has joined M/A-COM Inc. as director of manufacturing planning for the company's integrated digital communications group (IDC). Waldschmidt, who brings to M/A-COM more than 20 years of consumer electronics experience, will supervise the planning and development of a manufacturing facility that will produce commercial products for the five IDC companies.
- Michael Angelo has joined Toner Cable Equipment Inc. and has taken over reponsibility for regional sales of Toner's Electronics Division's CATV equipment. Toner also has announced the promotion of **Phil Young** to regional sales representative for its CATV Electronics Division.





Michael Angelo

Phil Young

- Dimitri Maistrellis has been appointed plant manager of the Wallingford cable operations for Times Fiber Communications. In this post, Maistrellis, who joined Times Fiber five years ago as cable shop production control manager, will oversee all the plant's operations including the manufacturing of fiberoptic glass and cable.
- Thomas Malson has become district sales manager for Eagle Comtronics Inc. with responsibility for the western territory encompassing Arizona, Utah, Nevada, California, Oregon, Washington and Idaho. Malson formerly served as regional sales manager at C-COR, sales manager for Western CATV Distributors Inc. and regional sales manager for Magnavox CATV Systems.
- Sandra Livermore has been named product specialist, passive systems for Magnavox CATV Systems Inc., Livermore, who most recently served as marketing support representative for Continental Information Systems, now assumes overall marketing and technical responsibility for Magnavox's line of passive systems.



# CorePrep 5

The World's Next Generation Dielectric Coring Tool



COMPLETE WITH STORAGE CASE



Makita Model 6010DW 10mm (3/8") Cordless Drill/Screwdriver

QUICK OPERATION FOR FIVE (5) COAXIAL CABLE SIZES: .412", .500", .625", .750", AND .875" O.D. (ONE TOOL ONLY)

- DC clutch handle for easier and faster manual operation
- Chuck adapter provided for power drill operation.
- CorePrep " head adjusts to five cable sizes without changing basic tool.
- Self cleaning and non-clog design speeds cable prep time by 50%.
- Accommodates today's .412". .500", and .750" O.D. cables plus the next generation .625" and .875" O.D. coaxial cables. 85% more affordable.
- Cutting blades are made of alloyed steel that holds edge far longer than carbon.

steel. There is no flat cutting edge to dull as cutting edge is built-into the helix.

SEPARATE MODEL AVAILABLE FOR 1" O.D. COAXIAL CABLE

Reader Service Number 48

PoleLine Corp.

SUBSIDIARY OF RMS ELECTRONICS, INC.

20 ANTIN PLACE, BRONX, N.Y., 10462


TOLL FREE: (800) 221-8857 (Continental U.S.A., Puerto Rico, U.S. Virgin Islands) - CALL COLLECT: (212) 829-1070 (N.Y. State Only)

WESTERN OPERATIONS: 2901 W. GARRY AVE., SANTA ANA, CALIF., 92704 - TEL. (714) 662-1041

# In Orbit

	Day	Start/ Stop	Alert	Trans- ponder	Signal	Day	Start/ Stop	Alert Tone	Trans ponde
Satcom 3	R				ESPN		24 hrs.	048./#	
CSN-The earning Channel		6 a.m./4 p.m	n. 192°/#	16	Eternal World Television Network	Daily	8 p.m./12 p.m.	762*/#	1
rarming Chamler		6 a.m./1 p.m		10	нво	Daily	24 hrs.	None	24 (E,C
P News Cable		24 hrs.	None	6					13 (M,P
RTS	Daily	9 p.m./12 a.	(E,C,M)	1	нти	Daily	4 p.m./4 a.m.	207°/#	
			519°/#(P)		Lifestyle		24 hrs.	None	
able Health Network	•	24 hrs.	361./#	17	Moody Bible		24 hrs.	None	
BN		24 hrs.	414'/#	8	Modern Satellite	Weekdays	10 a.m./1 p.m.	243./#	
nemax		24 <mark>hrs.</mark>	None	20 (E,C) 23 (M,P)	Network		24 bro	421°/#	
NN		24 hrs.	024*/#	14	The Movie Channel		24 hrs.	None	
NN Headline News		24 hrs.	635*/#	15	MTV: Music Television		24 hrs.	None	
-SPAN		24 hrs.	None	19	National Jewish Television Network	Sundays	1 p.m./4 p.m.	None	
aytime	Weekdays	1 p.m./3 p.n	n. 307*/#	22	Nickelodeon	Daily	8 a.m./9 p.m.	311°/#_	
ow Jones	. reemaaye							(E, M, C) 519*/# (P) 749*/#	
Cable News		24 hrs.	None	3,6			04 5		
ectronic Program Guide		24 hrs.	None	3	PTL		24 hrs.	None	
					Reuters News View		24 hrs.	None	6,
		inication: North Am	s Satellites	į	Satellite Radio Network		24 hrs.	None	
	Jei villy i				SCAN		24 hrs.	None	
Location:		5	atellite				24 1115.	None	
							24 bro	676°/#	12 /E /
-	Present				Showtime		24 hrs.	576*/#	
West Longitude	Present	I	Future				24 hrs. 24 hrs.	576°/# None	
-	Present	1		2 (Oct. 84)**	Showtime				
West Longitude 69 70 72	Present Satcom 2-	R	Future Spacenet II Southern Pacific-2		Showtime Spotlight		24 hrs.	None	
69 70 72 74 79	Satcom 2-	R	Future Spacenet II		Showtime Spotlight UPI Cable News		24 hrs. 24 hrs.	None None	10 (M,
69 70 72 74 79 83 87	Satcom 2- Westar-2 Satcom-4 Comstar-D	R	Future Spacenet II Southern Pacific-2 Galaxy-2 (mid 84 Felslar-2 (1984)		Showtime  Spotlight  UPI Cable News  USA Cable Network  USA (during blackout)		24 hrs. 24 hrs. 24 hrs. varies	None None 601'/# 295'/# 601'/#	10 (M,
West Longitude  69 70 72 74 79 83 87 91	Satcom 2- Westar-2 Satcom-4	R	Future Spacenet II Southern Pacific-2 Galaxy-2 (mid 84 Felstar-2 (1984) Spacenet-III	)	Showtime  Spotlight  UPI Cable News  USA Cable Network  USA (during blackout)  WFMT		24 hrs. 24 hrs. 24 hrs. varies 24 hrs.	None None 601'/# 295'/# 601'/# None	10 (M,
West Longitude  69  70  72  74  79  83  87  91  93.5  94	Satcom 2-l Westar-2 Satcom-4 Comstar-D Westar-3 SBS-3**	R (	Future Spacenet II Southern Pacific-2 Galaxy-2 (mid 84 Felslar-2 (1984)	)	Showtime  Spotlight  UPI Cable News  USA Cable Network  USA (during blackout)  WFMT  WGN		24 hrs. 24 hrs. 24 hrs. varies 24 hrs. 24 hrs.	None None 601'/# 295'/# 601'/# None None	10 (M,
69 70 72 74 79 83 87 91 93.5 94 95	Westar-2 Satcom-4 Comstar-D Westar-3 SBS-3** Comstar-D	R (	Future Spacenet II Southern Pacific-2 Galaxy-2 (mid 84 Felstar-2 (1984) Spacenet-III	)	Showtime  Spotlight  UPI Cable News  USA Cable Network  USA (during blackout)  WFMT		24 hrs. 24 hrs. 24 hrs. varies 24 hrs.	None None 601'/# 295'/# 601'/# None	10 (M,
West Longitude  69 70 72 74 79 83 87 91 93.5 94 95 96 97	Satcom 2-I Westar-2 Satcom-4 Comstar-D Westar-3 SBS-3" Comstar-D Telstar-1 SBS-2"	R (	Future Spacenet II Southern Pacific-2 Galaxy-2 (mid 84 Felstar-2 (1984) Spacenet-III	)	Showtime  Spotlight  UPI Cable News  USA Cable Network  USA (during blackout)  WFMT  WGN		24 hrs. 24 hrs. 24 hrs. varies 24 hrs. 24 hrs.	None None 601'/# 295'/# 601'/# None None	10 (M,
West Longitude  69 70 72 74 79 83 87 91 93.5 94 95 96 97 99	Westar-2 Satcom-4 Comstar-D Westar-3 SBS-3** Comstar-D Telstar-1	R (	Future Spacenet II Southern Pacific-2 Galaxy-2 (mid 84 Felstar-2 (1984) Spacenet-III	)	Showtime  Spotlight  UPI Cable News  USA Cable Network  USA (during blackout)  WFMT  WGN  WTBS  The Weather Channel		24 hrs. 24 hrs. 24 hrs. varies 24 hrs. 24 hrs. 24 hrs.	None None 601'/# 295'/# 601'/# None None	10 (M,
West Longitude  69 70 72 74 79 83 87 91 93.5 94 95 96 97 99 100 103	Westar-2 Satcom-4 Comstar-D Westar-3 SBS-3** Comstar-D Telstar-1 SBS-2** Westar-4 SBS-1**	R ( )	Future Spacenet II Southern Pacific-2 Galaxy-2 (mid 84 Felstar-2 (1984) Spacenet-III	)	Showtime  Spotlight  UPI Cable News  USA Cable Network  USA (during blackout)  WFMT  WGN  WTBS		24 hrs. 24 hrs. 24 hrs. varies 24 hrs. 24 hrs. 24 hrs.	None None 601'/# 295'/# 601'/# None None	10 (M,
West Longitude  69 70 72 74 79 83 87 91 93.5 94 95 96 97 99 100 100 100 104.5	Satcom 2-I Westar-2 Satcom-4 Comstar-D Westar-3 SBS-3** Comstar-D Telstar-1 SBS-2* Westar-4	R 33 3 5 6 6 7 7 8 D2	Future  Spacenet II  Southern Pacific-2  Galaxy-2 (mid 84  Felstar-2 (1984)  Spacenet-III  Galaxy-3 (June 84)	)	Showtime  Spotlight  UPI Cable News  USA Cable Network  USA (during blackout)  WFMT  WGN  WTBS  The Weather Channel		24 hrs. 24 hrs. 24 hrs. varies 24 hrs. 24 hrs. 24 hrs.	None None 601'/# 295'/# 601'/# None None	10 (M,
West Longitude  69 70 72 74 79 83 87 91 93.5 94 95 96 97 99 100 03 104.5 106 108.5	Satcom 2-I Westar-2 Satcom-4 Comstar-D Westar-3 SBS-3** Comstar-D Telstar-1 SBS-2* Westar-4 SBS-1* Anik D-1	R ( )	Future  Spacenet II Southern Pacific-2  Galaxy-2 (mid 84  Felstar-2 (1984)  Spacenet-III Galaxy-3 (June 84  GTE-1* (1984)  GTE-2* (1984)  Anik C-1	)	Showtime  Spotlight  UPI Cable News  USA Cable Network  USA (during blackout)  WFMT  WGN  WTBS  The Weather Channel  Satcom 4  BizNet	Weekdays	24 hrs. 24 hrs. varies 24 hrs. 24 hrs. 24 hrs. 24 hrs. 24 hrs. 24 hrs. 7 a.m./2 p.m.	None None 601'/# 295'/# 601'/# None None None None	10 (M,
West Longitude  69 70 72 74 79 83 87 91 93.5 94 95 96 99 100 103 104.5 106 108.5	Westar-2 Satcom-4 Comstar-D Westar-3 SBS-3** Comstar-D Telstar-1 SBS-2* Westar-4 SBS-1* Anik D-1	R ( )	Future  Spacenet II Southern Pacific-2 Galaxy-2 (mid 84 Felstar-2 (1984) Spacenet-III Galaxy-3 (June 84  GTE-1* (1984)	)	Showtime  Spotlight  UPI Cable News  USA Cable Network  USA (during blackout)  WFMT  WGN  WTBS  The Weather Channel  Satcom 4  BizNet  Bravo	Weekdays Daily	24 hrs. 24 hrs. 24 hrs. varies 24 hrs. 24 hrs. 24 hrs. 24 hrs. 24 hrs. 7 a.m./2 p.m. 5 p.m./6 a.m.	None None 601'/# 295'/# 601'/# None None None None None	10 (M,
West Longitude  69 70 72 74 79 83 87 91 93.5 94 95 96 97 99 100 103 104.5 106 108.5 109 114	Satcom 2-I Westar-2 Satcom-4 Comstar-D Westar-3 SBS-3** Comstar-D Telstar-1 SBS-2* Westar-4 SBS-1* Anik D-1	R ( )	Future  Spacenet II Southern Pacific-2  Galaxy-2 (mid 84  Felstar-2 (1984)  Spacenet-III Galaxy-3 (June 84  GTE-1* (1984)  GTE-2* (1984)  Anik C-1	)	Showtime  Spotlight  UPI Cable News  USA Cable Network  USA (during blackout)  WFMT  WGN  WTBS  The Weather Channel  Satcom 4  BizNet  Bravo  FNN: Financial	Weekdays Daily	24 hrs. 24 hrs. varies 24 hrs. 24 hrs. 24 hrs. 24 hrs. 24 hrs. 24 hrs. 7 a.m./2 p.m.	None None 601'/# 295'/# 601'/# None None None None	10 (M,
West Longitude  69 70 72 74 79 83 87 91 93.5 94 95 96 97 99 100 103 104 5 106 108.5 109 114 116 117.5	Satcom 2-I Westar-2 Satcom-4 Comstar-D Westar-3 SBS-3** Comstar-D Telstar-1 SBS-2* Westar-4 SBS-1* Anik D-1 Anik B-1 Anik A-3	R ( ) ( ) ( ) ( ) ( ) ( ) ( ) ( ) ( ) (	Future  Spacenet II Southern Pacific-2  Galaxy-2 (mid 84  Felstar-2 (1984)  Spacenet-III Galaxy-3 (June 84  GTE-1* (1984)  GTE-2* (1984)  Anik C-1  Anik C-2  Anik C-3	4)	Showtime  Spotlight  UPI Cable News  USA Cable Network  USA (during blackout)  WFMT  WGN  WTBS  The Weather Channel  Satcom 4  BizNet  Bravo  FNN: Financial News Network	Weekdays Daily	24 hrs. 24 hrs. 24 hrs. varies 24 hrs. 24 hrs. 24 hrs. 24 hrs. 24 hrs. 7 a.m./2 p.m. 5 p.m./6 a.m. 7 a.m./7 p.m.	None None 601'/# 295'/# 601'/# None None None None None 975'/# 738'/#	10 (M,
West Longitude  69  70  72  74  79  83  87  91  33.5  94  95  96  97  99  100  003  104.5  106  108.5  108.5  114  117.5  119  122	Westar-2 Satcom-4 Comstar-D Westar-3 SBS-3** Comstar-D Telstar-1 SBS-2* Westar-4 SBS-1* Anik D-1 Anik A-3 Anik A-3 Satcom-2	R ( ) ( ) ( ) ( ) ( ) ( ) ( ) ( ) ( ) (	Future  Spacenet II Southern Pacific-2 Galaxy-2 (mid 84 Felstar-2 (1984) Spacenet-III Galaxy-3 (June 84  GTE-1* (1984) Anik C-1 Anik D-2	4)	Showtime  Spotlight  UPI Cable News  USA Cable Network  USA (during blackout)  WFMT  WGN  WTBS  The Weather Channel  Satcom 4  BizNet  Bravo  FNN: Financial News Network  KKGO-FM	Weekdays Daily Weekdays	24 hrs. 24 hrs. 24 hrs. varies  24 hrs. 24 hrs. 24 hrs. 24 hrs. 24 hrs. 7 a.m./2 p.m. 5 p.m./6 a.m. 7 a.m./7 p.m.	None None 601'/# 295'/# 601'/# None None None None None None None None	10 (M,
West Longitude  69 70 72 74 79 83 87 91 93.5 94 95 96 97 99 100 103 104.5 106 108.5 106 117.5 1119 1122 123	Satcom 2-I Westar-2 Satcom-4 Comstar-D Westar-3 SBS-3** Comstar-D Telstar-1 SBS-2* Westar-4 SBS-1* Anik D-1 Anik B-1 Anik A-3	R 33 3 3 3 3 3 3 3 3 3 3 3 3 3 3 3 3 3	Future  Spacenet II Southern Pacific-2  Galaxy-2 (mid 84  Felstar-2 (1984)  Spacenet-III Galaxy-3 (June 84  GTE-1* (1984)  GTE-1* (1984)  Anik C-1  Anik D-2  Anik C-3  Southern Pacific-1	4)	Showtime  Spotlight  UPI Cable News  USA Cable Network  USA (during blackout)  WFMT  WGN  WTBS  The Weather Channel  Satcom 4  BizNet  Bravo  FNN: Financial News Network	Weekdays Daily	24 hrs. 24 hrs. 24 hrs. varies 24 hrs. 24 hrs. 24 hrs. 24 hrs. 24 hrs. 7 a.m./2 p.m. 5 p.m./6 a.m. 7 a.m./7 p.m.	None None 601'/# 295'/# 601'/# None None None None None 975'/# 738'/#	10 (M,
West Longitude  69 70 72 74 79 83 87 91 93.5 94 95 96 97 99 100 103 104.5 106 108.5 109 1114 116 117.5 119 122 123 127 131	Satcom 2-I Westar-2 Satcom-4 Comstar-D Westar-3 SBS-3** Comstar-D Telstar-1 SBS-2* Westar-4 SBS-1* Anik D-1 Anik A-3 Anik A-3 Satcom-2 Westar-5 Comstar-D Satcom-3F	R ( ) ( ) ( ) ( ) ( ) ( ) ( ) ( ) ( ) (	Future  Spacenet II Southern Pacific-2 Galaxy-2 (mid 84  Felstar-2 (1984) Spacenet-III Galaxy-3 (June 84  GTE-1* (1984) GTE-2* (1984) Anik C-1 Anik D-2  Anik C-3 Southern Pacific-1 Spacenet I (Feb. 8	4)	Showtime  Spotlight  UPI Cable News  USA Cable Network  USA (during blackout)  WFMT  WGN  WTBS  The Weather Channel  Satcom 4  BizNet  Bravo  FNN: Financial News Network  KKGO-FM  National Christian	Weekdays Daily Weekdays Daily	24 hrs. 24 hrs. 24 hrs. varies  24 hrs. 24 hrs. 24 hrs. 24 hrs. 24 hrs. 7 a.m./2 p.m. 5 p.m./6 a.m. 7 a.m./7 p.m.	None None 601'/# 295'/# 601'/# None None None None None None None None	10 (M,
West Longitude  69 70 72 74 79 83 87 91 93.5 94 95 96 97 99 100 103 104.5 106 108.5 109 114 116 117.5 119 122 123 127 131	Satcom 2-I Westar-2 Satcom-4 Comstar-D Westar-3 SBS-3** Comstar-D Telstar-1 SBS-2** Westar-4 SBS-1** Anik D-1  Anik-B** & Anik A-3 Anik A-3 Satcom-2 Westar-5 Comstar-D Satcom-3F Galaxy I	R ( ) ( ) ( ) ( ) ( ) ( ) ( ) ( ) ( ) (	Future  Spacenet II Southern Pacific-2 Galaxy-2 (mid 84  Felstar-2 (1984) Spacenet-III Galaxy-3 (June 84  GTE-1* (1984) GTE-2* (1984) Anik C-1 Anik D-2  Anik C-3 Southern Pacific-1 Spacenet I (Feb. 8	4)	Showtime  Spotlight  UPI Cable News  USA Cable Network  USA (during blackout)  WFMT  WGN  WTBS  The Weather Channel  Satcom 4  BizNet  Bravo  FNN: Financial News Network  KKGO-FM  National Christian Network  The Playboy Channel	Weekdays Daily Weekdays Daily	24 hrs. 24 hrs. 24 hrs. varies 24 hrs. 24 hrs. 24 hrs. 24 hrs. 24 hrs. 7 a.m./2 p.m. 5 p.m./6 a.m. 7 a.m./7 p.m. 24 hrs. 24 hrs. 8 p.m./6 a.m.	None None 601'/# 295'/# 601'/# None None None None None 073'/# 869'/#	10 (M,
70 72 74 79 83 87 91 93.5 94 95 96 97	Satcom 2-I Westar-2 Satcom-4 Comstar-D Westar-3 SBS-3** Comstar-D Telstar-1 SBS-2* Westar-4 SBS-1* Anik D-1 Anik A-3 Anik A-3 Satcom-2 Westar-5 Comstar-D Satcom-3F	R	Future  Spacenet II Southern Pacific-2 Galaxy-2 (mid 84  Felstar-2 (1984) Spacenet-III Galaxy-3 (June 84  GTE-1* (1984) GTE-2* (1984) Anik C-1 Anik D-2  Anik C-3 Southern Pacific-1 Spacenet I (Feb. 8	4)	Showtime  Spotlight  UPI Cable News  USA Cable Network  USA (during blackout)  WFMT  WGN  WTBS  The Weather Channel  Satcom 4  BizNet  Bravo  FNN: Financial News Network  KKGO-FM  National Christian Network  The Playboy Channel  SCAN	Weekdays Daily Weekdays	24 hrs. 24 hrs. 24 hrs. varies 24 hrs. 24 hrs. 24 hrs. 24 hrs. 24 hrs. 7 a.m./2 p.m. 5 p.m./6 a.m. 7 a.m./7 p.m. 24 hrs. 24 hrs. 8 p.m./6 a.m. 24 hrs.	None None 601'/# 295'/# 601'/# None None None None 073'/# None 073'/# 869'/# None	10 (M,
West Longitude  69  70  72  74  79  83  87  91  93.5  94  95  96  97  99  100  103  104.5  106  108.5  119  114  116  117.5  119  122  123  127  131  134  136  139	Satcom 2-l Westar-2 Satcom-4 Comstar-D Westar-3 SBS-3** Comstar-D Telstar-1 SBS-2* Westar-4 SBS-1* Anik D-1 Anik B-1* Anik A-3 Anik A-3 Satcom-2 Westar-5 Comstar-D Satcom-3F Galaxy I Satcom-1	R	Future  Spacenet II Southern Pacific-2 Galaxy-2 (mid 84  Felstar-2 (1984) Spacenet-III Galaxy-3 (June 84  GTE-1* (1984) GTE-2* (1984) Anik C-1 Anik D-2  Anik C-3 Southern Pacific-1 Spacenet I (Feb. 8	4)	Showtime  Spotlight  UPI Cable News  USA Cable Network  USA (during blackout)  WFMT  WGN  WTBS  The Weather Channel  Satcom 4  BizNet  Bravo  FNN: Financial News Network  KKGO-FM  National Christian Network  The Playboy Channel	Weekdays Daily Weekdays	24 hrs. 24 hrs. 24 hrs. varies 24 hrs. 24 hrs. 24 hrs. 24 hrs. 24 hrs. 7 a.m./2 p.m. 5 p.m./6 a.m. 7 a.m./7 p.m. 24 hrs. 24 hrs. 8 p.m./6 a.m.	None None 601'/# 295'/# 601'/# None None None None None 073'/# 869'/#	10 (M,
West Longitude  69 70 72 74 79 83 87 91 93.5 94 95 96 97 99 1100 100 100 100 100 1100 1114 116 117.5 1119 1122 123 127 131 134 136	Satcom 2-I Westar-2 Satcom-4 Comstar-D Westar-3 SBS-3** Comstar-D Telstar-1 SBS-2* Westar-4 SBS-1* Anik D-1  Anik-B** & Anik A-3 Anik A-3 Satcom-2 Westar-5 Comstar-D Satcom-3F Galaxy I Satcom-1F	R	Future  Spacenet II Southern Pacific-2 Galaxy-2 (mid 84  Felstar-2 (1984) Spacenet-III Galaxy-3 (June 84  GTE-1* (1984) GTE-2* (1984) Anik C-1 Anik D-2  Anik C-3 Southern Pacific-1 Spacenet I (Feb. 8	4)	Showtime  Spotlight  UPI Cable News  USA Cable Network  USA (during blackout)  WFMT  WGN  WTBS  The Weather Channel  Satcom 4  BizNet  Bravo  FNN: Financial News Network  KKGO-FM  National Christian Network  The Playboy Channel  SCAN	Weekdays Daily Weekdays	24 hrs. 24 hrs. 24 hrs. varies 24 hrs. 24 hrs. 24 hrs. 24 hrs. 24 hrs. 7 a.m./2 p.m. 5 p.m./6 a.m. 7 a.m./7 p.m. 24 hrs. 24 hrs. 8 p.m./6 a.m. 24 hrs.	None None 601'/# 295'/# 601'/# None None None None 073'/# None 073'/# 869'/# None	12 (E,C 10 (M,I

# CATV CONVERTER



Eagle's CATV Converter offers more standard features than any other CATV converter on the market

- Favorite-channel memory provides subscribers with instant access to their most frequently watched channels
   Channel recall allows easy return to the last channel viewed
- Parental-control capability lets parents prevent specific channels from being watched by children
- Infrared cordless remote unit ensures effortless control of channel selection and fine tuning
- TV convenience outlet permuts easy on off set control, using remote unit

All standard features assure you field-proven quality performance.

And all Eagle's CATV Converters come with a special one-year warranty. If any Converter becomes defective during that time period, it will be replaced by a totally new unit. Another excellent reason to feel secure about Eagle products!

# A Secure Investment for System Profitability

OTHER EAGLE QUALITY PRODUCTS...


Addressable Descramblers, Programmable Descramblers, Traps, Taps, Splitters

EAGLE COMTRONICS, INC.

4562 Waterhouse Road, Clay, New York 13041 TO ORDER, CALL TOLL-FREE: 800-448-7474



Reader Service Number 49



Raychem, leader in technology, and Anixter, leader in service and distribution, team up to bring you a totally new, completely different kind of CATV connector. Now being introduced after exhaustive lab and field testing, Raychem's ThermoCrimp™ heatrecoverable connector cuts installation time and provides the reliability you never thought possible!

- Simple two-piece design utilizes unique high-recovery-force compression ring
- ► Eliminates variables of coupling nut adjustment
- ► Improved return-loss characteristics
- ► Immediate visual inspectability
- Stocked and distributed by Anixter's nationwide network

The ThermoCrimp connector is a real winner...and it can help you be a winner too.



# the winning connector from the winning connection

Reader Service Number 50

Raychem

