


Billing services

Communications Engineering Digest/The Magazine of Broadband Technology



18 Construction:
 State of the art
46 Addressable
 interfacing
52 Relational
 database

management

April 1983



and we know how to get them to you when and where you need them!

Take advantage of our know how to half your coordinate and excedite each phase of the return process of the CONFUSION NO DOWNTIME NO LACK OF WORK COMMENICATION WE ARE THE PROFESSIONAL S

TELE-VIRE SUPPLY CORPORATION

7 MICHAEL AVENUE, EAST FARMINGDALE, NEW YORK 11735
IN NEW YORK 516-293-7788 TOLL FREE 800-645-9510

PERMITTENANTA.

THE MAIN STREET

TEXAS

614 AVENUE K EAST GRAND PRAIRIE, TX 75050 214-988-3226 MICHIGAN

P.O. BOX 57346 COWLING ROAD THREE RIVERS, MI 49093 616-273-9534 FLORIDA

6111 PORTER WAY SARASOTA, FL 33582 813-371-3447 CALIFORNIA

5027 DORKING COURT NEWARK, CA 94560 415-794-1821

TFC'S INNOVATIVE ENGINEERING BRINGS YOU AN ULTRA-HARD FOAM CORE CABLE.

To fill your need for a superior coax which better withstands the abuses of installation and use, Times Fiber Communications developed T4: a new generation of polyethylene foam core cable. T4's ultra-hard core is highly resistant to kinking during bending or forming.

T-4's very fine cell structure results from the use of proprietary nucleating agents, much harder polyethylene resins and

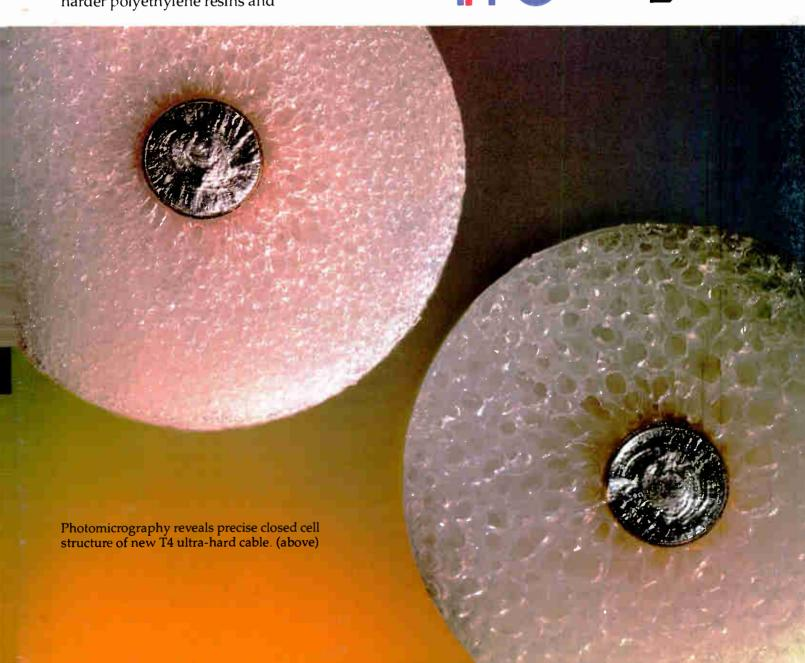
advanced foam processing techniques. With its precise cell matrix, you get vastly improved mechanical integrity both during cable installation and after severe environmental exposure.

T4's attenuation performance is more consistant. Its gradient foam density provides a signal

velocity approaching 90%. Even with the increased "foaming" of the dielectric, hardness is maintained so that ease and reliability of installation are not affected.

For a sample of this remarkable new T4 cable, contact TFC today at P.O. Box 384, Wallingford, CT 06492, (203) 265-8500.





When it's time to justify spending millions on equipment, you can place your confidence in Jerrold.

History is on your side.

Jerrold built America's first CATV system, 34 years ago. Which suggests not only that we knew what we were doing, but that we're around long after the sale.

But there's more to it than that, of course.

In an industry where products seem to appear and disappear with the speed of a bullet, we design equipment that's adaptable to change. We protect your investment.

A case in point: the Jerrold Starline 20 amplifier. When we introduced it in 1968, it was a state-of-the-art 20-channel amp. Today, every Starline 20 we've sold over the past 14 years can be upgraded to 66 channels. And from one-way to two-way. Just by changing modules.


Then, too, there's a case to be made for value received. Jerrold addressable systems, for example, outsell the competition by far. The reason is simple enough: they're the best cost-performance buy in the business.

The reason for that is simple. As a division of the world's leading producer of specialized custom microelectronics, we have access to highly advanced proprietary microprocessor technology.

All of which, and more that you'll be hearing about, add to your bottom line. Whether you're looking back or looking ahead

General Instrument Corporation, Jerrold Division, 2200 Byberry Road, Hatboro, PA 19040

Jerrold. First in cable TV.



GENERAL INSTRUMENT



TECHSCOPE

Scaling new heights

A group of U.S. climbers will record their ascent of Mt. Everest this spring using Panasonic video equipment and a portable earth station to send signals via Intelsat to broadcasters

EDITORIAL

11 Cable and data

Can cable compete with the telcos in the business/data arena? Engineers at the SCTE's Spring Engineering Conference had some sobering thoughts on the subject.

COMMUNICATION NEWS

Cars for SMATV

13

A private cable operator in Dallas was granted a CARS license despite objections from Warner Amex Cable, the Dallas franchisee.

FEATURES

Construction: State of the art

18

Today's construction marketplace has entered a new slow-down that may sustain itself for the next ten years. Despite the slowed growth, our survey of some of the nation's top MSOs shows that today's systems are being built to take full advantage of the technology of the future. Operators with an eye to the future are looking for quality in plant construction and they want the job done right-from the first day of construction.

TECH II

INTRODUCTION

Computer control for CATV systems

No matter what kind of information you need for day-to-day cable operations, the job is made easier with some form of computerized control. CATV business management systems can do more than track accounts receivable

TRENDS

Billing and addressable control

46

Jerrold's "wire link" is an addressable controller that can be tied to nearly 50 brands of customer service computers.

HANDS ON

Relational database management

52

Al Clark, president of Tuned Intelligence Inc., talks about a relational database management system that can be maintained by a non-technical staff.

PRODUCT PROFILE

Billing services

51

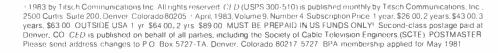
Batch, on-line or in-house, billing services are listed and profiled in our center section this month.

DEPARTMENTS


People **Classified Ads** Ad index

67 Product News


73 In Orbit 82







73



About the cover

Denver's franchise, a joint venture of Daniels and Associates and ATC, is going up despite a general slow-down in construction nationwide. Photo by John Sunderland, courtesy of ATC.

COMMUNICATION PRODUCTS, INC.

Sheds new light on an exclusive quality product line.



Bracket with the unique 1-2-3 Clamping Action.

- 1 Attach brackets to amplifier;
- 2-Temporarily mount amplifiers on strand by simply finger tightening the clamp bolts;
- 3 After making cable connections, permanently secure the brackets to the strand with a quick turn of the wrench.


Available in three different configurations, the Dual Amplifier Bracket is designed to meet any system's amplifier or line extender requirements.

Unlike aluminum brackets, DIAMOND's brackets are manufactured of quality galvanized steel for added strength and corrosion resistance.

For superior engineering and excellent quality, specify DIAMOND on your next order. The Dual Amplifier Brackets are economically priced and available right off the shelf, saving you time and expense.

Contact DIAMOND today for additional information and samples.







500 NORTH AVENUE, GARWOOD, N.J. 07027 ● (201) 789-1400

Techscope

U.S. expedition will record Everest climb

When an expedition of U.S. climbers scales Mt. Everest this spring, they will use a Panasonic Industrial Co. Recam camera/recorder and support system to transmit live and taped pictures back to the U.S. The expedition will include four climbers who are also experienced television cameramen. As the climbers approach the peak, the Recam will transmit signals to the base camp, which will be equipped with Panasonic AU-300 source decks, an AU-A70 editing controller, an AS-6100 switcher and another AU-300 for mastering. From there, a portable earth station will send the signals via Intelsat to broadcasters in the U.S. This is not the first time a video system has been to Mt. Everest. In 1982, a Canadian expedition intended to record the climb and then run the cassettes to a nearby uplink for worldwide viewing. The effort was aborted, following the deaths of three Sherpa guides and a cameraman.

Dish plan hands

The National Cable Television Association recently asked the FCC to deny a request by AT&T for a rules waiver so that it can provide certain receive-only earth stations in conjunction with its satellite offerings. AT&T's request, NCTA said, will "erode the limited protections" of the FCC's Computer II rules, which require AT&T to provide unregulated services through a separate subsidiary. NCTA said AT&T's filling "is nothing more than the latest attempt to chip away at (Computer II)."

Video relief

The FCC is likely to begin authorizing applications for video services using point-to-point microwave frequencies sometime this spring, according to an FCC source. In 1981, the FCC allocated private operational fixed microwave service frequencies in the 2.5 GHz band and above the 13 GHz band for video services. The FCC's Private Radio Bureau unexpectedly was deluged with approximately 1,300 applications for the service. One of the applicants, Spectradyne, an over-air movie business catering to the hotel industry, has asked a federal appeals court to force the FCC to begin authorizing applications. Another applicant, M/A-COM, has been browbeating the Private Radio Bureau to get rolling on the applications. Jeff Krause, M/A-COM's vice president for corporate affairs, said the company has invested around \$250,000 to develop a point-to-point video entertainment service.

Bell cable

Bell operating companies' interest in constructing cable systems and leasing them to cable companies has now extended to the nation's capitol. Chesapeake & Potomac Telephone Co. has told the D.C. Cable Design Commission, which is drafting an RFP, that it is exploring the possibility of building the Washington, D.C. system. C&P sent a letter to the design commission saying that it is examining ways to offer a system using fiber supertrunks and coaxial feeds and drops. District Cablevision, the only cable company that has expressed serious interest in the Washington franchise, is holding discussions with C&P. Media General, the franchise in nearby Fairfax County, Va., also is talking with C&P to see what the phone company could do for them. A growing list of

Bell companies have taken an interest in cable construction. Michigan Bell recently signed a contract to help construct part of the Detroit cable system and Pennsylvania Bell has expressed an interest in doing the same thing in Philadelphia.

Unidentified object may be Satcom III

Evidence gathered by the National Air Force Defense Command and MIT's Millstone Hill radar center suggests that Satcom III, lost four days after its launch on Dec. 6, 1979, may have been found. Last fall, the Air Force began to catalog an unidentified object in orbit. The Millstone Hill radar later "verified the orbit that the Air Force observed." a Lincoln Labs official said. The evidence that the object is Satcom III, the official said, "is just based on orbital information. If we could get some communications with it, that would strengthen it." John Williamson, director of public affairs at RCA, said that "indications suggest, based on the information that has been given to us," that the object is the long-lost satellite. RCA, MIT and the Air Force all were uncertain about the possibilities of a computer-enhanced image of the object being tracked. At the time Satcom III disappeared, analysts said that incomplete or poor AKM burn was the most probable cause. Insurance totaling about \$77 million was paid.

Search narrows for FCC chief scientist

Officials in the personnel department of the Federal Communications Commission are saying now that their search for a new chief scientist may be coming to an end. The word is that the application process should be completed by the end of March, and an appointee may be selected by the end of April, depending on the type of appointment sought. At the present time, the Commission is apparently considering a "non-career" type appointment, which means that the selection process can be streamlined. Approximately 25 hopefuls have submitted their applications for the senior executive service position, the salary for which will range from \$56,945 to \$67,200.



Teleport to be built near Chicago

MILWAUKEE, Wis.—Midwestern Relay Co., a division of the Journal Co. of Milwaukee, publisher of the 'Milwaukee Journal,' is to build a teleport 10 miles north of Chicago in Skokie, Ill. Equipped with three 10-meter antennas to start, the facility is expected to relieve frequency congestion on the path from Chicago to earth stations at Lake Geneva, Wis. Twelve broadband channels will be available between Teleport-Chicago and the Loop. Midwestern operates a television facility in the Merchandise Mart that serves Western Union and RCA satellite systems. Construction is set for completion by mid-1983.



Communications Inc. provides the Cable Television industry nationwide with a full-line of cable supplies. From tools and taps . . . to earth stations and cable. Because S.A.L. is more than just hardware. We're everything a cable system could ever need. With more than 3800 items and five major on-line computer linked distribution centers.

one toll-free call gets your order on its way in 24 hours or less. Anywhere in the United States.

What's more, our Customer Representatives are experienced CATV people, with the background and expertise to help you meet your CATV needs.

No wonder that more and more CATV developers, operators, and

across the country rely on S.A.L. for their complete

systems needs. Including drop materials, passive devices, modulators, converters and electronics.

Remember, for outstanding service, competitive pricing, and a world of quality products, we're more than hardware. we're S.A.L.

S.A.L. CABLE COMMUNICATIONS

Northeast: New York (800) 645-9062 (In Indiana) 317/244-2477 (In New York State) 516/694-7110 Southwest: Dallas (800) 527-1255 Southeast: Atlanta (800) 241-0992 800/442-1581 (In Texas) (In Georgia) 404/981-0050 West: Los Angeles (800) 423-5463 Midwest: Indianapolis (800) 428-3268 (In California) 800/382-5616

Everything you need, everywhere you need it.

S.A.L.



April

4-8: The **Community Antenna TV Association** will conduct an advanced technical training seminar at the Uplander Motor Inn in Upland, Calif. Contact the CATA Engineering Office, (305) 562-7847.

6-8: Magnavox CATV Systems will contact a field training seminar with its Mobile Training Center in Dallas. Contact Laurie Venditti, (800) 448-5171; in New York, (800) 522-7464. **7-8:** A conference on Implementing Institutional Cable Networks sponsored by **Phillips Publishing** will be held at the Meridien Hotel in Boston. Contact (301) 986-0666.

10-13: The annual convention of the National Association of Broadcasters will be held at the Las Vegas Convention Center, Las Vegas, Nev. Contact the NAB, (202) 293-3500.

11-13: Magnavox CATV Systems will conduct a field training seminar with its Mobile Training Center in Dallas. Contact Laurie Venditti, (800) 448-5171; in New York, (800) 522-7464.

12-14: A **Jerrold** technical seminar will be held in Portland Ore. Contact Diane Bachman, (215) 674-4800.

17-19: The annual convention of the Virginia Cable Television Association will be held at The Homestead in Hot Springs. Contact Dick Carlton or Lorraine Whitmore, (804) 358-7060.

19-21: A **Jerrold** technical seminar will be held in Toronto, Canada. Contact Diane Bachman, (215) 674-4800.

19-21: A **Blonder-Tongue** "MATV/CATV/TVRO" technical seminar will be held in Seattle in conjunction with Pacnor Marketing. Contact Chuck Fitzer, (415) 449-0547.

25-27: The International Association of Satellite Users will sponsor SATCOM '83 at the Hyatt Hotel in Orlando, Fla. Contact Ann Roark, (703) 759-2094.

May

2-6: The Community Antenna TV Association will conduct an advanced technical training seminar at the Best Western Coachman in Cranford, N.J. Contact the CATA Engineering Office, (305) 562-7847.

4-6: Magnavox CATV Systems will conduct a field training seminar with it's Mobile Training Center in Kansas City, Kan. Contact Laurie Venditti, (800) 448-5171; in New York, (800) 522-7464

5-7: The **University of Wisconsin Extension** will conduct a seminar on "Municipal Administration of Cable Television" at the Wisconsin Center in Madison. Contact Barry Orton, (608) 262-2394.

6-8: The Society of Cable Television Engineers will hold its first cable TV hardware exposition, Cable-Tec Expo, at the Dallas Convention Center. Contact SCTE, (202) 293-7841.

6-8: The Mountain States Region of the National Federation of Local Cable Programmers will hold its spring conference at the University of Arizona in Tucson. Contact Sam Behrend, (602) 626-7343.

9-11: Magnavox CATV Systems will conduct a field training seminar with the Mobile Training Center in Kansas City, Kan. Contact Laurie Vendetti, (800) 448-5171; in New York, (800) 328-9157.

10-12: ABC TeleTraining Inc. will hold a workshop on "CATV Management, Engineering and Operating Principles" in Chicago. Contact ABC TeleTraining, (312) 879-9000.

10-12: A **Jerrold** technical seminar will be held in Minneapolis. Contact Diane Bachman, (215) 674-4800.

10-12: The spring meeting of the **West Virginia Community Television Association** will be held at Canaan Valley State Park. Contact Raymond Chapman, (304) 846-2551.

11: The spring conference of the **New England Cable Television Association** will be held at the Sheraton Tara in Nashua, N.H. Contact Gary Cain, (603) 224-3373.

16-19: The 26th annual convention of the **Canadian Cable Television Association** will be held at the Calgary Convention Centre in Calgary, Alberta. Contact the CCTA, (613) 232-2631. **17-19: ABC TeleTraining Inc.** will hold a workshop on the topic of "Introduction to Microwave Radio System Engineering" in San Francisco. Contact ABC TeleTraining Inc., (312) 879-9000.

21: A seminar on "Production Lighting Techniques" organized by the Hollywood Section of the Society of Motion Picture and Television Engineers will be held at Universal Studios in Universal City, Calif. Contact Jack Spring, (213) 464-6131; or Howard La Zare, (213) 462-3161.

22-25: Knowledge Industry Publications will sponsor a conference on the "International Program Marketplace" at the New York Hilton. Contact B. Katz, (800) 431-1880; in New York, (914) 328-9157.

25-26: The **Public Service Satellite Consortium** will conduct a workshop in Washington, D.C., on "How To Video-Teleconference Successfully." Contact (202) 331-1154.

June

5-7: The annual convention of **The Microwave Communications Association** "MCA '83: Opportunities in New Technologies," will be held at the Marriott Hotel in Washington. Contact Chris Selin, (914) 576-6622.

12-15: The annual convention of the National Cable Television Association will be held at the Astro Hall in Houston, Texas. Contact the NCTA, (202) 775-3550.

13-14: A "Home Satellite TV" conference and exhibition sponsored by the **University of Wisconsin-Extension** will be held in Madison. Contact Heather Goldfoot, (608) 262-6512 or 262-8953.

Looking ahead

1983

June 27-29: Videotex '83, New York Hilton.

August 11-14: Community Antenna Television Association's CCOS-83, Arlington Hotel, Hot Springs, Ark.

September 7-9: Great Lakes Cable Conference, Indianapolis Convention and Exposition Center.


September 8-10: Eastern Show, Georgia World Congress Center, Atlanta.

September 11-14: The United Kingdom's first "International Cable and Satellite Television Exhibition and Conference, CAST 83," The National Exhibition Centre, Birmingham, England.

October 10-11: The Iowa Cable Television Association 1983 Cable Convention, Stouffers Five Seasons Hotel in Cedar Rapids, Iowa.

Nov. 1-3: Atlantic Cable Show, Atlantic City, N.J.

Double Your Troubleshooting and Testing Productivity . . . Or Your Money Back!



The first scope with push button digital readout. If you use general purpose oscilloscopes for trouble-shooting or testing, we can double your present productivity with the SC61 Waveform Analyzer, the first instrument to turn every conventional scope measurement into an automatic digital readout.

No more graticule counting.

<u>Connect only one probe</u> to view any waveform to 100 MHz. Then, just push a button to read DCV, PPV, frequency and time — automatically!

There are no graticules to count or calculations to make, which speeds every measurement.

The digital readout is from 10 to 10,000 times more accurate as well.

Plus you have everything you want to know about a test point, at the push of a button, which speeds troubleshooting tremendously. A special Delta function even lets you intensify parts of a waveform and digitally measure the PPV, time or frequency for just that waveform section.

And it's neat. No more tangled leads, piles of probes or dangling cords. The SC61 is an entire test station in one unit.

The one and only. There are other scopes with digital readout, but none of them completely automate every conventional scope measurement so you can automatically analyze any waveform without counting one single graticule. Totally automatic waveform analyzing at the push of a button. It will make all the difference in your productivity.

Double your productivity. When we say the SC61 will double your productivity, we're being conservative. We've seen cases of

three, four, even ten time increases in productivity with this first-of-its-kind, automated oscilloscope. Every situation is different, however, so try the SC61 and judge for yourself. Here's our offer.

Money back guarantee. If the SC61 does not at least double your productivity during the first thirty days, you may return it for a full refund, including freight both ways.

Call today. Get the entire SC61 Waveform Analyzer story. Call toll-free today, and ask for our eight page color brochure. It could be the most productive call you make this year!

Phone Toll-Free 1-800-843-3338

Alaska, Hawaii, Canada and South Dakota call collect (605) 339-0100

SENCORE 3200 Sencore Drive, Sioux Falls, SD 57107

Editorial

Cable and data

The era of data communications via broadband coaxial networks is close at hand and cable's ability to move quickly into the market may be predicated on the ability to understand the practical limits of data communications systems and the willingness to battle the telcos despite the existence of their already established network. Engineers at the SCTE's Spring Engineering Conference presented some very sobering thoughts on the ability of cable operators to break into the data arena and make a stand. Many addressed the problem directly, saying that the war with the telcos has already begun in three states, and not only have they initiated competition, but they are trying to keep cable out altogether.

Chief among their concerns was cable ability to market itself as a data carrier, given its long-term reputation as the premiere delivery service of entertainment programming. Again, there were the reminders that the time for "blue sky" daydreaming is past and that we don't want to look back at this and talk about "the one that got away."

Until cable has a proven track record in the area of data and business transmission, no one will be willing to go 100 percent with cable as a delivery service because businesses will want the opportunity to back out. Geoff Gates of Cox Cable emphasized that, as an industry, cable appears to have an inferiority complex; always apologizing for what it is doing technologically, and this manifests itself, he says, in our eagnerness to try new technologies. Gates went on to say that he doesn't believe there is a narrow window for competing with Bell in the data arena. We won't be closed out, he said, because cable already has the plant and the customers and there will be a place in the market, to the extent that we pursue it.

Just to have 10 percent of the telcos' business in data communications would be a marvelous position for any cable operator to be in. The telcos are slow to respond, particularly in the midst of deregulation, but once they decide to respond they can move quickly, utilizing the universal operating parameters they already have in place.

One of the strikes against Bell is that they have a reputation, within the data communications industry, of treating their customers poorly; telling them what they need in lieu of listening to their needs. In cable's favor, on the other hand, is the ability to deliver a number of different services, video teleconferencing and data, as well as enhanced services, at a cost which is significantly lower than that of the Bell network.

If cable is going to mount a significant challenge to the Bell operating companies, cable, as an industry, has to overcome fragmentation between operators and between manufacturers, and cable has to learn data communications from the inside out. Surprisingly, few engineers at the Spring Engineering Conference were members of the IEEE or other professional groups that offer training in the areas of business communications and enhanced services. Currently, there is no depth of manpower for the advent of local, regional or even national delivery of business services via broadband networks, and cable needs all the help it can get in this area.





Volume 9, No. 4

President Robert Titsch Executive Vice President Paul FitzPatrick Vice President, Editorial Pat Gushman Chief Financial Officer Michael Borer Director Of Operations Michael McCready

EDITORIAL OFFICES

Denver

Managing Editor David Murdock Assistant Managing Editor Constance Warren Associate Editor Wayne H. Lasley Editorial Assistants Gretchen Dietsch, Patricia Major, Judith Schwall

Washington

Associate Editor Craig Leddy Legal Affairs Correspondent Gary Witt

PRODUCTION

Production Director Vickie Champion Corporate Art Director Brad Hamilton CED Art Director Shari Wajda Art Staff Earl V. DeWald, Becky Johnson, Brent Veysey, Carol Thompson

ADVERTISING

Denver

Account Executives

Kımberly Korb, Cathy Lynn Wilson Classified Manager Marcia Larson Traffic Manager Toni Harshaw

New York

Associate Publisher Peter Evanow National Sales Manager Catherine Rasenberger Account Executive Woody Sumner Customer Service Donna Briggs

Los Angeles

Account Executive John Winson


CIRCULATION

Circulation Director Jim Stein

OFFICES

Denver Titsch Communications, Inc., 2500 Curtis Street, Denver, Colorado 80205 -or- P.O. Box 5727-TA, Denver, Colorado 80217, (303) 295-0900 Washington Bureau 1701 K Street, N.W., Suite 505, Washington, D.C. 20006, (202) 835-0900 New York Bureau 101 Park Avenue, Fourth Floor, New York, New York 10178, (212) 661-7410 West Coast Bureau 101 North Robertson Boulevard, Suite 206, Beverly Hills, California 90211, (213) 659-3965

Gill Means Success . . .



Sal Balesteri, President Monterey Peninsula TV Cable

Our Clients Say It Best

"Since the GMS on-line system was installed in 1981. Monterey Peninsula TV Cable has reduced its customer service staff from 18 to 14 individuals. At the same time, our primary units are up, our total equivalents are up, and our pay services have increased from 4.000 to over 19.000 units. We made the right choice with GMS!"

Gill Management Services Provides:

On-Line Business Management and Billing Services for the Cable and Subscription TV Industries

Fully supported by industry professionals well versed in cable administration, marketing, and operations

Featuring advanced, fully integrated on-line systems including:

- Order Entry
- Scheduling
- Dispatching

- Equipment Inventory
- Addressability
- Pay-Per-View

Software Licenses for In-House Systems Utilizing IBM Computers



2050 BERING DRIVE ■ SAN JOSE, CA 95131 ■ (408) 998-8078

Communication News

First for private cable

SMATV operator gets CARS license

WASHINGTON—The Federal Communications Commission has affirmed the grant of a CARS license to an SMATV operator in Dallas.

The FCC Cable Bureau originally had granted the CARS license to the private cable company, Cable Dallas, last spring. Warner Amex Cable, the Dallas franchisee, petitioned the FCC to stay the permit and review the Cable Bureau decision. Many cable industry observers questioned the grant, which marked the first CARS license for an SMATV operation.

By a unanimous vote during a meeting March 3, the seven commissioners denied Warner Amex's application for review. The commission said that Cable Dallas fit within the FCC's definition of a cable television system because the company intends to use the CARS microwave facilities to link two clusters of buildings, neither of which are under common ownership.

Under the FCC rules, the term "cable television system" does not include any facility that serves fewer than 50 people or that only serves subscribers in one or more multiple dwelling units under common ownership or management. Based on that definition, much of the franchised cable industry has not considered SMATV operators to be cable operators. The National Satellite Cable Association, the trade group for private cable operators, has maintained that SMATV is part of the cable television industry.

In order for other television technologies to qualify for CARS, the commission

NCTA Engineering Committee meeting April 6-7

WASHINGTON—An NCTA Engineering Committee meeting is scheduled for Wednesday, April 6, 2-7 p.m., and Thursday, April 7, 9 a.m.-2 p.m., in the first floor conference room at NCTA headquarters. Space permitting, attendance is open to members of the cable industry's engineering community who also are members of the NCTA, RSVP to the Science and Technology department, (202) 775-3637.

indicated that coaxial cable must be involved in linking more than one dwelling unit. Observers noted that this likely would result in the crossing of public rights of way, which possibly would subject the company to local franchise regulations.

FCC officials also said the CARS facilities could be used only to link what FCC Cable Branch Chief Steve Ross termed as "clusters" of buildings, which each qualify as a separate cable system. An FCC official said a CARS license would not have been granted if Cable Dallas wished to use CARS to link its one cluster of complexes with a single building.

CARS applications are pending for

SMATV operators in Washington; Dade County, Fla.; Sacramento, Calif.; Austin, Texas; Chicago; and Houston. FCC officials said the Cable Branch would begin reviewing those applications, but that decisions may not come quickly due to the branch's reduced manpower.

In a related matter, the National Cable Television Association filed comments with the FCC on Feb. 23 in support of a petition by Westinghouse Broadcasting and Cable to exclude master antenna systems from CARS use. The use of CARS by MATV will create cable competitors that are otherwise free of regulation, NCTA said.

—Craig Leddy

SCTE Spring Conference focuses on data transmission

LOS ANGELES—Discussion of cable's competition with local telephone companies for data distribution opened the spring meeting of the Society of Cable Television Engineers, attended by 100 engineers at the Biltmore Hotel.

Geoff Gates of Cox Cable pointed out on opening day of the SCTE meeting that the war with telcos already has begun in three states, where telcos are working to prevent cable operators from capturing the local loop. Telcos already have established themselves in the business transmission arena, Gates said. "Until we (cable) have a long-term track record, the customers are going to want to have the option to back out," he added.

Gates claimed that the cable operator will have two advantages over the local telco—the cost and quality of the transmissions. Both should be better than the telcos offer because of the topology of the cable network, Gates said.

In a related panel discussion, attendees discussed the relationship between management and engineering and the ways in which those two groups work together to create final hardware and software products.

Panelists suggested that engineering exists to fulfill management schemes for making money, because that, of course, is the purpose of the business.

Century III's Victor Tarbutton suggested that technology is the main thing and "engineering is the key to accomplishing technological advances."

An impromptu poll of those in atten-



John Kurpinski received the SCTE 1983 Member of the Year award at the Spring Engineering Conference

dance revealed that a high percentage of engineers thought management was receptive to the ideas and alternatives presented by the technology. Viacom's Joe Van Loan said, "It escapes me how an engineering team could not be part of a management team," and that, "to leave out one or the other is a big mistake."

Wendell Bailey of the National Cable Television Association said, "Management is bored by GHz and dB." Cox Cable's Claude Baggett shot back, "I think you're misunderstanding management. They know what dBs are—it means dollar bills."

—David Murdock

M/A-COM, General Inst. sign DBS hardware agreement

BURLINGTON, Mass.—M/A-COM Inc. and General Instrument Corp. have announced they will jointly develop certain antenna hardware and exchange technology relevant to the direct broadcast satellite (DBS) marketplace.

Under the initial phase of the agreement, M/A-COM will provide complete antennas for use in certain advanced DBS satellite systems being developed by General Instrument. General Instrument will supply the low noise amplifiers and block downconverter electronics for incorporation into the antennas.

In Februrary, General Instrument was awarded a \$600 million contract by United Satellite Communications Inc. (USCI) for electronic systems for home reception of entertainment, sports and other television programming via satellite transmission. USCI announced plans in August of 1982 for the world's first direct satellite-to-home pay-television service.

The equipment covered in the agreement between the two companies will be incorporated in the small diameter "earth stations" utilized in the USCI service. Both 1- and 1.2-meter dish antennas will be utilized in the single home service, and

1.8-meter dishes will be utilized for SMATV service.

The companies declined to disclose the number of units or the dollar value of the agreement.

In a related development, M/A-COM has announced that one of it's operating companies, M/A-COM Video Satellite Inc. received a contract from the French group Matra to supply Ku-band satellite receiving equipment for the first operational 12 GHz video application in France.

According to M/A-COM, this order anticipates the early 1984 launch of Telecom I, France's first commercial satellite, by the French Direction General des Telecommunications (DGT). Thirty downlink sites at theatres and auditoriums throughout France will receive cultural and sporting events as well as video teleconferencing for professional groups, and continuing education programs.

M/A-COM predicts that, since all European domestic satellite communications will be in the Ku-band, this initial order may be the first step in addressing an enormous potential market for small diameter TVROs.

M/A-COM won the contract in compe-

tition with six international companies. The initial order for 30 sites includes M/A-COM's 1.8-meter diameter antennas, 12 GHz low noise block downconverters and MA-1003 satellite receivers equipped with 625 line SECAM operation. Delivery is scheduled for September of 1983 and will involve sharing technology with Matra for manufacturing in France.

Matra is a diversified group engaged in space, telecommunications transportation and various other industrial activities. Matra is the first satellite manufacturer in Europe and is the prime contractor for the Telecom I project.

Abstracts abound for NCTA '83 Tech program

WASHINGTON—The Science and Technology department of the NCTA has reported a record number of technical abstracts submitted for the 1983 NCTA convention technical program. According to the department, over 100 top-ranking telecommunications experts, both domestic and international, submitted prospective precis' addressing engineering topics ranging from theft-of-service to the "marriage" of cable communications and consumer electronics.

At the Dec. 1-2 engineering committee meeting, NCTA staff liaison and 1983 Technical Program Subcommittee Chair-

ANY JOB IS EASIER, RESULTS BETTER, IF YOU USE THE RIGHT TOOL!

Florida Automated Resources has the tool you need to solve your billing problems.

On-line or in-house, we have systems for small to large cable operators.

Tired of working with rigid and inflexible companies?

Contact us.

We will tailor a system for you!

FLORIDA AUTOMATED RESOURCES, inc.

28 West Beach Drive P.O. Box 2463 Panama City, Florida 32401 Phone (904) 769-2131



man Wendell Bailey named the members of a subcommittee that will review the papers and coordinate the technical sessions. Members of that subcommittee are: Dr. Joseph Garodnick, Stern Telecommunications Corp.: Joseph Preschutti. C-COR; Robert Luff, Rogers UA Cablesystems; Dom Stasi, Warner Amex Satellite Entertainment Co.; and Brad Johnson, Group W Cable. That group will confer on all aspects of the 1983 convention's technical sessions. This includes selecting abstracts; agreeing upon the number, size and theme of technical sessions, assigning panel moderators and approving a timetable for completing the program. The subcommittee held an all-day meeting on Feb. 22 at NCTA headquarters but was unable to finalize every aspect of the program. According to the Office of Science and Technology, "the quality of the submissions and subsequent lengthy deliberations necessitated a second meeting.

The theme at this year's NCTA convention: Cable: The Competitive Choice.

Business Notes

- Tribune/United of Oakland County, Mich., has chosen Jackson Enterprises, Clayton, Ohio, as the aerial contractor for its entire 850-mile system. According to Jackson Enterprises, strand construction has already begun. An October 1984 completion date has been projected for the system.
- Lewis Research Center, a NASA satellite communications center, has released a Request for Proposal (RFP) for the design, development, building and launch of the Advanced Communications Technology Satellite (ACTS). RFP invites communications satellite builders to bid on the ACTS system, which will consist of a flight spacecraft, ground system and operations. Scheduled for launch by the Space Shuttle in 1988, ACTS will be used for communications experiments for the next two succeeding years.
- After a month long trial in which Oak TC-35 (TotalControl 35-channel) addressable converter/decoders were installed in employee homes. **General Electric Cablevision**, Peoria, III., has taken delivery of more than 10,000 Oak TC-35s. The Oak equipment will be installed in an addressable upgrade of segments of the Peoria system, with GE Cablevision planning to equip all multipay subscribers with TC-35s. GE Cablevision

plans to place additional orders as it increases its multipay penetration. The Oak TC-35 is a second generation Total-Control product and offers operators up to 35 channels of addressable control. It features 16 program tiers, Oak premium scrambling and an optional wired remote control. By choosing to install TC-35s in its system, GE Cablevision of Peoria became the forty-fifth operator to use the Oak TotalControl addressable system.

■ An agreement marking Warner Amex Cable Communications' first commercial use of cable communications in a major metropolitan market has been announced by Westinghouse Electric Corp. of Pittsburgh, Pa. Under the agreement, Warner Amex will provide Westinghouse with a high-speed, all digital cable link to serve three Westinghouse facilities in the downtown area of Pittsburgh. The connection is expected to be completed in the spring of 1983 and will be part of the Westinghouse national communications network that sends and receives satellite-fed information for Westinghouse facilities across the country. According to Warner Amex, the completion of this link will mark the first time a cable communications company has been able to interface successfully with a privately operated microwave system.

It's about time someone made buying a computer system a little easier for Cable Television System Operators.



That's why BSI joined Digital's Authorized Distributor Network.

We know it's hard to find someone who has just the computer system you need. Harder still to find people who understand complex subscriber billings and multiple basic and pay service levels. BSI does.

And, we want to make it easier for you. So when Digital Equipment Corporation established a network of independent computer distributors, we became a member.

BSI will sell the broadest line of business computers offered by any manufacturer. Computers that are backed by the service capabilities of a billion dollar company with more than 12,000 support specialists.

We'll help you define your needs so you can choose the right Digital computer system for your company. Provide you with software tailored to your requirements. And, show you how we've helped manage subscriber receivables, handle multiple levels of service, collect past dues, process disconnects and track converters.

To see how we can help, read our new brochure, "A Strategy For Buying A Small Business Computer." Fill out the coupon or telephone Larry Edwards at (803) 292-0840.

Business Systems, Inc. 2720 Wade Hampton Blvd. Greenville, SC 29615

- Send "A Strategy For Buying A Small Business Computer."
- ☐ Send additional literature on what you can ofter my company.
- ☐ Have a representative call.

My business card is attached. 4/83/CED



When completed, the cable link will provide all digital interfaces to Westinghouse's telecommunications equipment in three of its buildings. It is expected that a fourth Westinghouse building in the downtown area will be included in the link, following a further expansion of Warner Amex's network in the near future.

■ Zenith Radio Corp. has reported a loss for 1982 of \$21.8 million, or \$1.15 per share, compared with net income in 1981 of \$15.6 million, or 82 cents per share. Sales in 1982 were \$1,239 million, compared with \$1,275 million in 1981.

The fourth quarter loss was \$17.2 million, or 91 cents per share. Earnings in the fourth quarter of 1981 were \$1.5 million, or 8 cents per share. Fourth quarter sales were \$311 million in 1982 and \$353 million in 1981.

Severe price competition in consumer electronics was the major factor affecting operating results in 1982. Prices for all Zenith consumer products were significantly lower than in 1981. In the fourth quarter, video cassette recorders accounted for approximately one-half of the year-over-year decline in operating results, caused principally by price reductions and provisions to recognize lower market value and lower volume.

■ Jackson Tool Systems division of Jackson Enterprises has entered into a distributorship agreement with Poleline Corp. to sell aerial cable construction and installation tools. Poleline Corp. already has been stocking tools at its warehouses in Santa Ana, Calif., and in the Bronx, N.Y.

■ Oak Industries Inc. has reported its operating results for 1982 and said it is taking a pre-tax charge of \$23 million against 1982 earnings for write-downs of certain subscription television development costs and other assets. After the write-downs, net income for 1982 amounted to \$4.1 million, equal to 25 cents per share fully diluted. Sales for the year were \$545.7 million.

Oak said that before the charge for write-downs, operations produced net earnings of \$16.4 million, equal to \$1.00 per share fully diluted. Oak said its 1982 earnings were favorably affected by tax credits resulting from high domestic new product costs, investment tax credits and tax holidays granted its Taiwan operations.

■ Anixter U.K., the British based subsidiary of **Anixter Bros. Inc.**, has begun sales to the cable television industry in the United Kingdom. Anixter U.K.'s cable television operations will fully utilize the network of existing sales and warehouse locations, which are being maintained in the U.K. and Europe by the electrical and electronic wire and cable division.

Anixter is stocking British-made product lines as well as its full line of U.S. cable television equipment and products. Products to be stocked in Anixter's distribution centers include: connectors, coaxial

cable, underground enclosures, subscriber materials, power supplies, heat shrink products, CATV passives, safety equipment and tools, and headend and distribution electronics manufactured by Jerrold and Scientific-Atlanta.

Anixter U.K. will be able to supply from a single source the wide variety of products needed in a large cable system. The company also will supply single line items to stage material, and will ship in accordance with customer requirements. Anixter U.K. currently provides the British cable TV industry with 24-hour, 7-day-aweek emergency service.

■ Gill Management Services has announced the formal opening of a GMS Eastern sales office. The office is located directly across from the World Trade Center at 114 Liberty Street, Suite 204, New York, N.Y., 10006, (212) 619-1262. Additionally, Gill announced the completed on-line installation of Falcon TV of Northern California at Atascadero. Over 11,000 subscribers currently have basic service. In addition to the main Atascadero franchise, other areas serviced include Los Osos, Cambria and Guadalupe. There are more than 15,000 homes passed, with plans for more homes to be passed in the future. Atascadero is now the second Falcon TV of Northern California account to be installed with the GMS on-line system. The other is Falcon Cable TV of Gilroy, Calif.



For too many cable TV families, this is the speaker of the house.

Forget all about outdated television speakers and the inferior quality sound they deliver.

Now you can offer cable viewers the next best thing to being there in person -the pure, full fidelity sound of cable TV stree

Wegener's Series 1600 Satellite Audio System expands to provide up to four stereo services in one compact unit. Our plug-in stereo processors and synthesizers now make it easier than ever for cable operators to retain present subscribers and attract new ones with the concert hall realism of stereo sound.

It's time you started getting your share of the market growth and increased profits from stereo TV-the affordable new dimension that is right on target for today's cable subscriber. Call or write

Wegener Communications to find out how you can bring a new "Speaker of the House" to your subscribers.





General Cable's 13.0mm (.500") Fused Disc M-III coaxial cable is now (1) listed and classified for plenum installation. Receipt of (1) listing for all sizes is anticipated in the near future.

Contact your General Cable Sales Representative for a catalog and a sample or call the Customer Service Center at 800-526-4385 or in New Jersey 201-636-5500.



A GK Technologies Company

CONSTRUCTION FOR TRENDS RECONSTRUCTION FOR T

By David Murdock managing editor and Toni Barnett editorial consultant

This construction issue of CED was developed to directly reflect information gathered from engineers at major MSOs in response to our questions concerning construction trends in the industry. Our questions covered a broad range of issues, but we were interested in uncovering specific information on new construction products and techniques; upgrading vs. rebuilding; the future of construction trends and system configurations. Generally, we tried to determine the effect that the overall economy has had on requirements for contractors and competition among contractors, and to some extent, how that same economy has affected the franchising process and the care with which today's systems are being built, i.e., quality vs. the quantity and the speed with which a cable system is put together, as well as more general elements of cable construction as they pertain to a particular MSO.

Many of the answers to our inquiries were not surprising. The construction process of typical tree-configured cable systems has not changed much over the years. Only the tools and the products and the skill-level of construction crews have made great strides. For the most part, utilities-type construction of any kind is still a "trucks and ladders" proposition.

It's obvious that the construction marketplace has entered a slow-down phase. The days of heavy franchise competition are over, at least for the time being, and now, all of the elements of construction are falling under close scrutiny as MSOs take a leaner look at building and operating today's cable systems. System operators are no

longer throwing systems together just to garner subscriber revenues.

We found that most new systems are preparing for the future by building the latest technological innovations into the plant without actually putting those innovations on-line. The smart operator knows that, in the future, there will be little room for systems that cannot effectively deliver the full range of cable's potential. MSOs today cannot afford the "let's just get it up and working" attitude in the hope that they can solve problems later on. That philosophy no longer prevails in the tightly scrutinized franchiseconstruction cycle. System operators who hope to utilize data, security, interactive and other ancillary services are looking for quality in construction and they want the job done right-from the first day of construction. While most of the heavy franchising activity is over, the equipment needed for rebuilds and upgrades promises to keep wellmanaged construction firms busy for an eight- to 12-year period.

Investigations conducted by our sister publication, *CableVision* magazine, show that the industry expects to rebuild about 91,000 miles of plant over the next four years. While MSOs have targeted rebuilding 30,658 miles of that total in 1983, the companies have the option to spread out the construction rebuilds more evenly over the four-year period. *CableVision* figures also indicate the four-year new-build mileage total to be 205,000 miles, including nearly 81,000 miles in 1983.

Anthony DeNigris, president of Nationwide CATV Services Inc., a leading communications contractor in Milford, Conn., believes that the trend of construction activity from mid-'82 into 1983 indicates that the explosiveness of the construction industry isn't going to be what it has been during the last

three years. "Contractors everywhere," DeNigris said, "have been feeling the pinch. There are more construction firms bidding for less contract builds than ever."

DeNigris pointed out that a great number of construction outfits emerged during this past explosion in an effort to jump on the bandwagon. However, cable operators are not rushing into construction decisions and it's becoming obvious that price competition is getting tougher all the time.

While the construction price-cutting war may seem a boon to system operators, DeNigris warns this situation may lead to false security. "With all this price-cutting in an easing market," DeNigris explained, "a grave injustice seems to be taking place. And," he cautioned, "that injustice is going to be felt by the system operator down the road."

Presently, MSOs and independent operators with immediate or near-term construction plans are taking advantage of the price war. While this seems like a reasonable cost-minded approach, operators should be aware of serious repercussions. "If a contractor accepts a build at a cut-throat rate," DeNigris warns, "he is going to be forced to cut corners. Two years down the road, when problems start cropping up that are attributable to the initial construction itself," he cautioned, "only then will system operators realize what they have allowed to happen."

Nationwide CATV Services has adopted a slogan they feel should be among the golden rules of CATV: "The sweetness of a low price is long forgotten after the bitterness of poor workmanship remains."

Critical issues

Not surprisingly, CED received identical responses on various

construction issues from different MSOs. When we asked, "Where do your construction problems start?" one engineer exclaimed, "My God! What do you want, *War and Peace?*" This same response was echoed in just about every conversation we had with system operators.

In the course of our research, it became very obvious that there are several issues critical to good plant constructions. These issues historically have been the bane of system operators:

- Signal leakage and maintenance is of paramount importance in construction projects, especially for two-way requirements.
- Workmanship and safety are perhaps the oldest and still most crucial problems plaguing cable construction. There are still many people hired for construction work who have little or no technical background or experience.
- Of equal importance is construction safety—wearing hard hats, steel-toed boots and other proper attire. Unfortunately, abiding by these rules still raises chuckles in the construction industry.

Improvements

According to one engineer, "If there's one thing that is never going to change in the cable industry, it's the amount of rapid change system operators continually find." The items in a construction toolbox today look entirely different than the items that were in it last year. There are new devices constantly being introduced to facilitate quality construction. The present market offers new crimpers, expansion loop formers and rollers, to name a few.

One of the newest construction devices available is a cable separator that's being utilized in multiple systems. This unit is actually a block of wood, known as a "magic box" in the field. The cable separator is placed in front of the lasher. It keeps the cables separated and in-line with each other along the complete span. The end result is the cable separator secures all cables in tight clusters, reflecting a neat bundled appearance.

Another improvement is the use of flatbottom expansion loops instead of roundbottom loops for improved system performance Good mechanical benders supposedly will prevent problems that the old roundbottom loops caused by kinking in the center of the loop.

While these new devices tend to slow down production (unfamiliarity in using them), the trade-off is that systems are being built with quality vs. speed. Most MSOs and independent operators have finally realized that an initially well-constructed cable system is of paramount importance.

Rogers UA Cablesystems

Robert Luff, vice president of engineering


The number one area of prime concern regarding new-builds and rebuilds is life expectancy and electrical integrity. Signal leakage, its ability to perform and have shielding integrity, is becoming paramount in all of our construction projects. These projects are all two-way, and the two-way requirements for ingress and egress are borders of magnitude beyond what the industry is used to. For this reason, we have gone back and re-tested every device that the signal passes through or is related to, and measured its fueling parameters. Coaxial cable itself and the majority of connectors pass. However, we have found that most of the items on the market (splitters, grounding blocks, power inserters, etc.) are not meeting today's requirements for two-way cable systems. As a result, we have sent letters to the manufacturers with whom we presently do business advising them of our efforts to seek higher performances in this area. We are beginning just now to see some manufacturers responding and meeting the new RFI requirements.

Concerning new construction products, there is hardly a new product that is listed that we don't seek out and do a trial of in

our systems or in our evaluation laboratory to see what applications it may or may not have in our business. There's new crimpers, new expansion loop formers, new rollers; there's new everything on the market and a lot of them are better than what we had before. But the major item is plant. We must get as much life out of the plant as possible. Plant is the single, most expensive item in our business, and getting a few extra years out of a plant because it was well-engineered and well-maintained is going to make the difference down the line between profitability and non-profitability.

New design techniques

Of equal importance are new design techniques that many systems now are implementing. We've looked very carefully at feed forward technology and find some applications whereby we may be able to increase channel capacity without needing a complete coaxial rebuild. That's predicated on the assumption that the system is tight RFI-wise because you need to take advantage of higher output levels. Anytime you have higher than average signal levels on a system, that's an aggravation to any signal leakage problems you may have had in the first place. This is one area management is looking at very carefully because the ability to have continued on page 26



Wearing the proper safety equipment is still associated with being a sissy.

THE PACE 2000

Automate Your Headand with a . . .

Sophisticated . . .

Economical ...

Anyone Can Operate . . .

Di-Tech's new PACE 2000 has taken the advantages and dependability of the years of service our PACE 1000 has provided, to give you even more features:

- Manual modes for maximum flexibility External Interrupts
- Execute 1500 events automatically in a seven day period
- 240 sources / 240 destinations A/V Matrix, X-Y Status Display Emergency Alert Mode of Operation Off-line data storage (optional) Audio breakaway With the proper interface you can control audio and/or video switchers, IF processors, ANY on-off function, satellite receivers, etc...

The PACE 2000 is everything you want in an affordable weekly event controller, including the ease of operation that saves you time, money and ensures prompt and efficient execution of events. Ask for our FREE data sheet and information today!

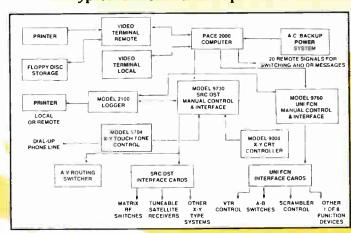
Terminal, Computer and Battery Back-Up

\$ 13,400



Typical PACE 2000 Capabilities





Call or write for more information or our FREE catalog of A V Routing Switchers, AV Pulse Distribution Amplifiers, Audio Monitor Amplifiers, Video Presence Detectors, Touch Tone Systems and more!







SEND THIS CARD TO RECEIVE COMPLETE SC61 INFORMATION

And a year's free subscription to the Sencore News.

- ☐ YES, I'd like a complete SC61 brochure and a free year's subscription to your informative Sencore News.
- ☐ I WANT a free demonstration. Please call me immediately to arrange an appointment.
- ☐ CALL me immediately. I'm ready to order an SC61. Have your knowledgeable sales engineer phone me at ____ a.m./p.m.

Company _ Address State_ Phone: (

> **OR PHONE TOLL FREE** 800-843-3338

See our ad in this issue. CED 4/83



The Sencore News is filled with timesaving, hard-hitting technical articles. 70% of our subscribers say they read EVERY issue COVER TO COVER.





BUSINESS REPLY CARD

FIRST CLASS

PERMIT NO 434

WACO, TX

POSTAGE WILL BE PAID BY ADDRESSEE

Time Manufacturing 7601 Imperial Drive Waco, TX 76710

4/83/CED

NO POSTAGE NECESSARY IF MAILED IN THE UNITED STATES

FLORIDA AUTOMATED RESOURCES YES, I AM INTERESTED IN IMPROVING MY BILLING SYSTEM. ☐ I am interested im my own in-house computer.

☐ I am interested in having Florida Automated Resources process my bills.

☐ I am interested in remmittance processing.

☐ Please send me more information. Name

Address

City, State __

Florida Automated Resources

P.O. Box 2463 Panama City, FL 32401 (904) 769-2131



BUSINESS REPLY MAIL

FIRST CLASS

PERMIT NO. 1097

SIOUX FALLS, SD

POSTAGE WILL BE PAID BY ADDRESSEE

SENCORE

3200 Sencore Drive Sioux Falls, SD 57107 NO POSTAGE NECESSARY IF MAILED IN THE UNITED STATES







Send for complete details

Name_

Title _____ Company.

Address .

City____

y_____State___Zip_

VERSALIFT

Versalift is the standard in the aerial service industry. Elbow or telescopic model, truck or van mounted; wide range of heights and options. Built for durability, economy and efficiency.





7601 Imperial Drive Waco, TX 76710



4/83/CED



BUSINESS REPLY CARD

FIRST CLASS PERMIT NO. 422 DENVER, COLORADO

POSTAGE WILL BE PAID BY ADDRESSEE


Titsch Communications, Inc. P.O. Box 5727 TA Denver, Colorado 80217-9929 NO POSTAGE
NECESSARY
IF MAILED
IN THE
UNITED STATES




PROGRESS

...the new High Resolution Studio12A

Videotek's commitment to progress has resulted in the most versatile RGB/NTSC 12" broadcast color monitor on the market today. The Studio 12A employs an advanced fine-pitch CRT for 43% better resolution; Set-up Controls are now secured in an easy-access Slideout Drawer; and Switchable Comb Filter, Notch Filter, and Analog RGB Inputs have been added to an already-impressive list of standard features found on monitors costing twice as much: High Voltage Regulation, A-B Split Screen, Selective H-AFC, ACC Defeat, Preset Controls. Pulse Cross, Underscan, and more.



TSM-5A Waveform Monitor / VSM-5A Vectorscope available in PAL Standard



...the TSM-5A Waveform Monitor & VSM-5A Vectorscope

New developments in the TSM-5A include: 30% less power consumption for increased efficiency and reliability; Dynamic Focus for critical waveform analysis; and a refined CRT for improved geometry and sensitivity.


Now that's Progress...

BY·DESIGN

125 N. York Street, Pottstown, PA 19464, (215) 327-2292, TWX: 710-653-0125 9625 N. 21st Drive, Phoenix, AZ 85021, (602) 997-7523, TWX: 910-951-0621



THE OPTION THAT KEEPS SUBSCRIBERS HOOKED ON CABLE



TOCOM 55 PLUS® BASEBAND FULL-FUNCTION REMOTE CONTROL

Sometimes cable subscribers are fickle. They may like the cable programming one month, then dislike it the next. Sometimes they think about stopping their cable service ... and sometimes they do stop it. Disconnects are costly and lost revenues are painful to any cable operation.

Every cable operator needs to find as many ways as possible to keep subscribers on cable month ... after month ... after month.

TOCOM's 55 PLUS fullfunction remote control is the smart enhancement that helps keep subscribers hooked on cable. It transforms any TV set into a super set with many excellent state-of-the-art features and provides an outstanding new marketing opportunity for the cable operator.

INSTANT TV UPGRADE

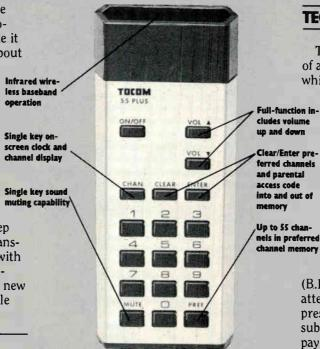
Subscribers who've never had a remote control for their TVs are quickly spoiled by the convenience of wireless control. Subscribers who have owned a remote are impressed with the 55 PLUS, rather than disappointed with a limited-function, no-volume-control RF unit for cable use.

Only baseband operation can provide a truly full-function wireless remote control. TOCOM's remote control has on and off, volume up and down, sound muting, a preferred channels memory and electronic A/B switch. With a touch of the remote's keypad, the subscriber has a digital clock and channel display on the TV screen. And a keypad code allows parental access to adult programs. Excluding the optional electronic A/B switch all of these are standard features with TOCOM's remote control.

TOCOM's two-way addressable systems also offer wireless remote control



On-screen clock and channel number display are standard features of TOCOM's oneway and twoway 55 PLUS



of interactive functions as well.

With so many superior features, the 55 PLUS remote control is easy to market. And once subscribers use it. they won't want to be without it. It's a genuine people pleaser that helps keep them hooked on cable.

NEW REVENUE POTENTIAL

While subscribers are finding that TOCOM's remote control is a valuable enhancement to TV viewing enjoyment, cable operators are generating impressive new revenues.

Operators are selling remote controls for \$45-\$55 and/or leasing them for \$4-\$5 per month. Coupled with TOCOM's new lower prices, the margins are quite attractive. Subscribers find the baseband remote control an attractive bargain with a sale price of about half that of a remote control purchased with a new TV.

A TOCOM sales manager can develop a system cost/revenue analysis of baseband vs. RF addressability for you. He'd like the opportunity to show you how marketing TOCOM remote controls can pay the full cost of a 55 PLUS addressable control system equipped with one-way addressable converters in less than three years.

TECHNOLOGY UNSURPASSED

The 55 PLUS is a compatible family of addressable systems and equipment which deliver a wide range of services.

Full-function includes volume

Clear/Enter pre-

ferred channels

into and out of

Up to 55 chan-

up and down

The 55 PLUS provides the most flexible pay packaging techniques in the cable industry. Channels and programs can be packaged in any conceivable configuration to fit subscriber demand and provide new pricing alternatives. And TOCOM's methods of one-way and two-way pay-per-view delivery are unsurpassed in the industry.

TOCOM's exclusive Baseband **Encoded Scrambling Technique**

(B.E.S.T.) defeats theft of service attempts. And automatic sound suppression and blanked screen eliminate subscriber viewing on unauthorized pay channels.

TOCOM's 55 PLUS baseband design provides four models to choose from: the 5501 add-on addressable baseband decoder (without remote control), the 5504 one-way addressable converter and the completely compatible 5510. equipped either for one-way teletext or in a fully interactive two-way version that can accommodate both a full alphanumeric keyboard and a hard copy printer.



And now the 55 PLUS is the best priced baseband addressable converter system in the industry. For more information, contact Sid Prothro, National Sales Manager, TOCOM, P.O. Box 47066, Dallas, Texas 75247. (214) 438-7691.

TOCOM 55 PLUS - DESIGNED TO LAST

The Leader in Interactive Cable Technology

© 1983 TOCOM, Inc.

really part of the company. One of the weaknesses of a construction operation is that you don't have control over the sub-subcontractors, and if they are not safety-conscious, you'll start seeing erosion in the safety-consciousness of your own employees. Residents of the community cannot distinguish a sub-subcontractor truck parked in the middle of the road creating a safety hazard and other poor safety procedures from your own company and your own employees even though your cable system's name may not be on their trucks.

Speaking of contractors, there is

"Quality control may be the most important factor in construction today."

> —Robert Luff Rogers UA

definitely a shift taking place in our company's evaluation of construction and construction contractor evaluations. We're moving away from the traditional manufacturer turnkey-type of a package. Rogers-UA actually is becoming the general contractor and hiring the subsubcontractors directly, with no middleman. The reason for this is that the technology is beginning to slow down a little bit. We're very comfortable with 400-450 MHz or even 500 MHz bandwidth systems, single trunk, dual trunk, single feeder code-operated switches. We don't have the concern and the need to share the risk, so to speak, with the manufacturer of those devices. All of those bugs have been worked out and it is simply a matter of applying very traditional technology. And, frankly, we think we can save some money by using our own expertise and doing it ourselves.

Rogers-UA has no construction crews. per se, that are a stand-alone SWAT team that will go into a community and be the core of a construction project because our company is very, very decentralized. Each system may or may not have its own construction expertise, equipment and ability. If there is a rebuild, we would hire a construction supervisor and additional staff in that system and rely on our existing regional and divisional engineering management to oversee totally the general management of the build and our corporate quality control department for the day-to-day auditing, inspection and quality assurance roles.

Quality control may be the most important factor in construction today. There are so many things that inadvertantly can happen or are not done properly that don't show up during even a very thorough examination and proof. When it all has the heat shrink tubing on, you can't tell whether the connector was put on properly or not. To cut the boot off is destructive testing, and usually you end up creating more problems by bending the cable. taking it off and rebending it to get it all back on again than you solve by opening it up and looking at it in the first place. The time to do the inspection and build the confidence of your construction work force is while they are actually doing the work before the units are covered up.

To ensure and maintain quality control, our company implements a manual of construction practices. Additionally, we use a separate notebook of electrical and housekeeping performance guidelines that we make available to our operating systems as an aid to use either by example or to give the subcontractors guides, procedures and illustrations with which to ensure the quality of the build and the electrical operation. We have this quality control arm that reports directly to the vice president of engineering, and it's totally independent of the system and the region. This division randomly visits and

"The best aerial lift around is not a copy of Versalift...it's the real thing!"

While some people make copies, we continue to manufacture "the real thing . . ."
VERSALIFT, still the leader in aerial work. Imitation is said to be the sincerest form
of flattery but our proven track record cannot be imitated.

VERSALIFT is built for durability. Its simplicity of design insures low maintenance cost. With VERSALIFT, the national average for parts is less than \$80 per year.

The VERSALIFT safety record has been outstanding. Our continuing engineering review process, operator training programs and exacting design criteria help to insure it.



Lectro Products introduces the Sentry, the first and only cable T standby power supply that contains advanced technology...like standby and ferroresonant modules that plug in...and out, plug-in battery charge and inverter cards, with test points on the control panel, automatic switch-over, surge protection and is available with a status monitoring interface.

We go seyond.

Lectro Products

Burnup & Sure Company

650 Amena Driv . • Athens, Georgia 30601 • (404) 353-1159

performs a technical and visual critique of that system—not only its new-build activity, but its standard everyday operation. And, we have a published list that all of our systems' chief engineers, technicians and managers are well aware of which details what we expect in minimum signal and noise ratios, composite triplebeat, various distortion parameters, percent of hum, right on down-the-line. If their performance has slipped, they receive a written discrepancy report and, depending on the seriousness of the deficiency, they have as little as 24 hours or as much as 30 days to correct the situation.

Higher reliability


Of course, aside from quality control, many other factors must be considered in order to improve design performance. My number one consideration in designing a system is factoring-in higher reliability. What all systems are lacking is the overall reliability of the systems. It used to be that if you added standby supplies, reliability went down, not up, because of all the problems with the added complexity of a standby supply itself and the requirement for good religious maintenance of batteries, etc. That problem is all behind us now. There are many good standby supplies

in the marketplace and we are seeing more of our headends receiving generators to power them; and in a power failure, we're seeing many of our super trunks and major trunks getting into standby supply to protect the majority of the subscribers from a localized power outage in another part of town.

Another question plaguing the cable industry is how to avoid future rebuilds. In my opinion, a system operator is never going to avoid a future rebuild. The equipment only lasts so long. All one can do is postpone the day of reckoning, and there are a lot of methods and procedures that do exactly that. Hardly anybody builds plant today that falls off the pole before he's gone home that night. We're all capable of building very high quality construction that isn't going to be a hazard to navigation and road traffic. What separates the men from the boys is what that plant is going to look like 18-20 years from now. Perhaps, more importantly, how much is it going to cost those last 10 years to keep the plant working reliably with good service to the subscriber?

Regarding new technologies such as data and security, it is possible that the marketplace that will develop will be slightly different than the traditional CATV marketplace, which is primarily residential. We certainly have subscribers and the industrial parks that previously almost have been avoided by cable plants, except where franchises have required that the higher area-regardless of density of homes-per-mile-be constructed. Fortunately, most of the cable companies have been building for the future for many years, and already have wired the industrial parks. But, as we consider data and these other ancillary services on our cable systems, that rule is not just for a privileged few. It's almost an industry standard now to design the system layout with the entire area in mind. It is often very awkward to go back and redesign an area that you have purposely avoided in the initial design. Also, because of these data and other services, traditionally we have had a gigantic amount of signals and capacity going out, but only a sliver of spectrum coming back. That's fine for TV entertainment services, but particularly data may be a little more 50-50, and, therefore, mid-split trunks, as opposed to sub-split trunks, may be more applicable in the future.

My final comments concern future construction trends. I envision that the majority of construction during the upcoming five-year period is going to be rebuilds and upgrading of systems. These situations are actually more complicated than a new build because not only will you have to build with all the problems of putting new cable up, but you also will have to maintain the existing plant on a continuing basis to provide full service to subscribers.



American Television and Communications Corp.



William Brown, vice president of construction

At ATC, we've learned to design and build quality cable systems using state-of-the-art technology. My main concern, however, is to develop the people that it takes to operate and maintain these systems in the long run, and our watchword of the day is personnel and human resources development.

As far as selecting contractors, we have a contracts administrator who carefully screens the contractors. We're interested in their track record, their financial responsibility, the type of equipment that they have, their capability, and we do a reasonably thorough search on what their background and experience is.

We also have our own in-house construction division that we've been training and building for three years. They probably number somewhere between 250-300 workers. We may well be the third or fourth largest construction company in cable construction.

We have our own training center, and to

planning, control and quality supervision. If you plan it, and control it, and you have quality supervisors, you eliminate many problems from the outset. If you work with the supervisors on planning, telling them what you expect them to do and giving them the tools to do it, and then you care enough to go and look at what they are doing and show interest in their problems, then it's all a big family and the family works together. It's pride, it's planning, it's family.

Some plant construction problems you have control over, and some you really don't. In the best laid plans, what happens is that the city decides to widen a street or, what was a residential area that you were going to build through magically became a shopping center overnight. Or, what was

balances. You want the construction person to recognize the problem and identify it, not just ignore it. Once the problem has been recognized, you want to make sure that that doesn't drop in the crack because that's an unplanned event, an unscheduled event. Those things have ways of dropping in the cracks. So, you really want to have someone that tracks all of these problems, especially in a big build

Those are the types of changes that concern us the most today, because I think we've got a handle on the other aspects. These are the surprises we get and that's the nature of the business, you just have to build-in a good tracking systems.

Other construction problems regard

"Connectors have got to be the biggest problem area."

-William Brown ATC

four houses on a corner is now a multiple unit and you need more signal or different tap levels, and these are real time problems.

Recognizing problems

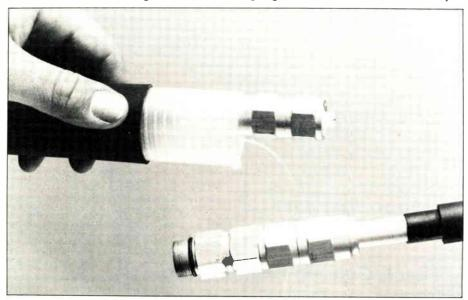
The first problem is to get the person who is doing the construction to recognize that what was designed, based on information that may be six months old, is not going to work now in that area. After you

the use of various devices. Connectors have got to be the biggest problem area. When you go to try to activate them, and the amplifiers are performing like they're supposed to, I'd be willing to bet that 70-80 percent of the time it's a connector problem.

Part of the problem is tightening the connectors. Sometimes a manufacturer will use a very strong bonding agent so that the dielectric sticks to the center conductor, and if you don't get it off, the connection doesn't make a good connection to the center conductor. If you scrape too hard to get it off, you take some of the copper coating off the center conductor and it doesn't perform—particularly at the higher frequencies and sometimes at the low AC frequency.

There is a new product out now that I'm personally very excited about. It's a new connector that Raychem is developing. The reason I'm excited about it is that the key to any construction is splicing, and the connectors that we use today require a relatively high skill level on the splicers. This new connector is reducing the skill level requirement at the same time it is reducing the probability of an error. A large percentage of all the problems we have in activation or getting a plant built are all related to splicing, and if we can find a connector that is going to reduce those problems, I think it is going to be a tremendous asset to our construction.

Another new product I'd like to mention has been introduced by Comm/Scope. They've come out with a new cable that is lighter in weight and is much more flexible. We're doing several test runs with that new cable in Charlotte, and we're evaluating—is it easier to put up, does it put less load on the strand and how tough is it to maintain? We don't know the results



An important aspect of mechanical inspection is making sure that the heat shrink tubing has been applied properly.

the greatest extent possible, we utilize that center in training our in-house crews. But, of all of the construction that we do, I would estimate that probably 60 percent of our construction is done in-house.

The training and workmanship of construction crews leads directly to where construction problems start. It's all

get him to recognize that there has been some change, you have to have a mechanism for evaluating what you do with regard to that change to ensure that the equipment will perform and still do all of the jobs that it's supposed to. Get those changes documented and then get them implemented. It's a series of checks and

Credit Protection Associ

The nation's leading bad debt collection and convertor recovery service designed specifically for the CATV industry.

Association, Inc.

There must be a reason why cable systems in 49 states, representing over 13.5 million subscribers, use our service.

Why not let us work for you?

Credit Protection Association, Inc.
Box 402068
Dallas, TX 75240

Toll Free Number: 1-800-527-CASH

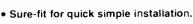
In Texas, Call Collect 214-233-1005



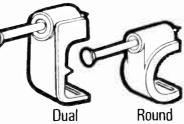
Tower cable clips

for proven quality and economy

Tower-leaders in the industry



- Plated, hardened, flat-headed Steel masonry nails, pre-assembled ready for use.
- Sizes to fit all coaxial cables, including quad and double shielded, both single and dual systems. Available in black, white and grey.
- Sold by most leading distributors Ask for Tower by name.
- Write today for samples, literature and a copy of Tower Cable Clips test results as required by the British Telephone Company, giving name of your supplier.



WELDONE TRADING CO. INC.

1401 Legendre Street W. Suite 106, Montréal, Québec H4N 2S2 (514) 381-8861

EXCLUSIVE UNITED STATES IMPORTERS

me that we add too much weight to the pole, so we've spent a lot of time analyzing that. In some cases, we end up with too much going down one route. So, we ask design to redo it because we don't want to put that much on one pole. When you have dual amplifiers, do you put both of them on one side of the pole or do you put the A amplifier on one side and the B on the other; how do you do that consistently; how do you identify the cables and keep track?

We're working with manufacturers like Comm/Scope on putting paint stripes on the cable. In the absence of paint stripes, we actually may paint the cable ourselves. We just make up a set of rules and we're very consistent in following those rules.

Future construction trends are something all cable operators must take into consideration. System operators are going to have to work smarter, and the trends are going to make construction more like production. If an operator isn't smart enough to build a system, he shouldn't try to do it himself. The trend, in my opinion, should be to leave the construction of the cable system to the professional people that know how to construct cable systems. Don't try to do it yourself.

Capital Cities Cable Inc.



William Fullmore, vice president of plant and facilities

Construction problems start the day that the decision to do construction is made, and our job is to solve them. There are always problems with make-ready; with getting accurate and timely design: with getting people to work; and with materials. We deal with each situation as it comes.

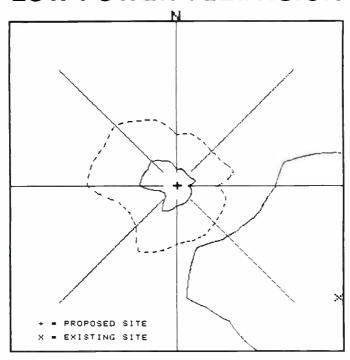
To alleviate some of these problems, we have computerized our inventory system, and we're in the process of implementing it to project material requirements and suggest ordering quantities.

We have also had a quality control program that is currently represented by two inspectors who report directly to me. They spend about a week on the job and in rotation, and go out and inspect the work that is done at every single pole. This is essentially mechanical inspection—are all of the pieces there; was the work done properly; are the tree guards and guy guards in place; have the loops been bent properly; is the cable straight and neat; is the heat shrink applied?—anything that can be visually inspected.

Probably the biggest problem we encounter in construction is getting everything done correctly the first time.

CONFUSED? At Compucon, We're Not

LOW POWER TELEVISION



CONTOUR PLOT

Using actual protected contours for land mobile and licensed full service stations, Compucon can accurately define your optimum system configuration.

- Computerized Channel Search
- Prohibited Contour Overlap Analysis
- Market Research
- FCC Application Preparation
- MX Conflict Resolution

The Commission has now defined the Rules for low power television and established the guidelines for processing applications.

But -

How do the FCC Rules apply to your specific needs?

How can you avoid conflicts with thousands of existing full service and translator stations?

Which system configuration will provide optimum market coverage and enable you to squeeze into a congested interference environment?

Where are the best markets?

What are the alternatives for resolving mutually exclusive pending applications?

Computed has the answers to these questions.

We have the engineering resources, advanced software systems, and market research capabilities which give Compucon a unique ability to provide fast and accurate answers.

We are prepared to help you establish a successful LPTV station. Call Compucon today to find out how to put our expertise to work for you.



A Subsidiary of the A.C. Nielsen Company


Compucon, Inc. P.O. Box 401229 Dallas, Texas 75240 214/680-1000

the best, in five sizes




LEMCO TOOL CORP.

Discover why Lemco has transported more coaxial cable than all other trailer manufacturers combined. Discover Lemco quality and pride. Call toll-free for your catalog of the industry's most complete line of construction tools.











FREE WITH EACH TRAILER

(1) D1196-36 LAY-UP STICK (1) WRT-303 WIRE RAISING TOOL

A \$95.00 VALUE

(EXPIRES JUNE 30, 1983)

POPULAR MODELS IN STOCK AT THE BELOW LOCATIONS

CABLE TV SUPPLY CO. Addison, IL 800-323-1785 — 800-942-2484 (in Illinois)

S.A.L. CABLE COMMUNICATIONS Decatur, GA 800-241-0992 — 404-981-0050 (in Georgia call collect)

TELE-WIRE SUPPLY CORP. Grand Prairie, TX 800-527-1646 — 800-442-9926 (in Texas)

ALSO IMMEDIATELY AVAILABLE FROM FACTORY INVENTORY THRU ALL LEMCO DISTRIBUTORS

call toll free 800-233-8713 That is one of the primary functions of our inspectors and our quality control people. We have found that we are losing a lot of time, which means money, going back to fix something. It is not necessarily a fatal mistake. The plant would probably work and work well, but it isn't correct. It might be missing straps in a spacer, heat shrink which wasn't shrunk down properly, or a quy quard that wasn't put in place.

At Cap Cities, we do most of our construction with an in-house crew. In the event that we need additional resources, we select contractors based on by-the-job bids and the contractors' historical performance. Generally, we use 80-90 percent in-house crews and the balance in contractors. Those percentages are highly variable, depending on the workload. If there's a big lump in the workload, then it makes sense to get contractors rather than for me to try to add more personnel.

To the extent that the workload stays at a constant level, about the only contractors we use are underground contractors, and actually we're getting into that end of the business ourselves.

Regarding new construction products, there are some imported hardware items which we reject when we find them. One item that comes to mind was a cadmiumplated staple rather than a galvanized staple. When the staple was driven home, the plating chipped-off. Those products have been rejected and are not acceptable. There's always somebody that will make something cheaper and try to pass it off. If we find it, we reject it.

Construction techniques

We have been implementing different design techniques in plant construction. Three or four years ago, we changed from putting expansion loops across the face of the pole to placing expansion loops to one side of the pole. And, we do place expansion loops effectively two at every pole because we place one on the span side of the equipment and the other on the opposite side of the pole.

I am also strongly opposed to direct burial of any cable, including armored. The cost of putting the equipment in to provide a re-entriable system is, over the long haul, a wise investment. With direct burial cable, you cannot re-enter a system. There are some new products on the market that will allow you to plow-in the conduit system. We are looking at these new products, but we have not had any experience with them yet.

Corporate battles

The subject of rebuilding versus upgrading is probably the question that strikes the hardest in many battles in corporate headquarters. There are some systems that lend themselves to upgrading, and upgrading can be done efficiently and profitably. There are many other systems where trying to do an



You can enjoy an additional 5% discount on all C-COR CATV amplifier products ordered before June 30 and shipped before December 31, 1983. That's not all. We've revised our volume discount schedule, in your favor, for orders above \$10,000.

Efficiencies in our manufacturing operations allow us to offer these added discounts.

3-Year Warranty Goes Into Effect

A 3-year warranty now applies to all C-COR CATV amplifiers, main line passives, and accessories. Our previous 2-year warranty — unmatched in the industry — verified C-COR's reputation as a leader in design and reliability. Recent experience with installed equipment allows us to extend our warranty perlod by 50%.

YOU CAN AFFORD C-COR RELIABILITY.



60 DECIBEL ROAD • STATE COLLEGE, PA 16801 • 814-238-2461 Call toll free in continental U.S. (except PA) 1-800-233-CCOR



upgrade will simply result in spending more money in the not-too-long-run than biting the bullet and rebuilding the thing. The problem lies in knowing which is which.

There are extremes, obviously. In a system that was first built 30 years ago and is literally falling off the poles with two complete sets of plant lashed to the strand, there is probably not too much question in anyone's mind that it needs to be rebuilt. The system that was built six or seven years ago, and needs only an extension in bandwidth to get another six channels, should probably be upgraded. It's the systems in the big gray area that cause the problems.

Planning to avoid future rebuilds is another major factor. The proper solution to avoiding future rebuilds is to build the plant properly in the first place. It's been my position that it doesn't cost any more to do it right, and in many cases, it may cost less. In terms of technological obsolescense, i.e., plant built with insufficient bandwidth or with a lack of knowledge of what the future is going to bring, there is no real defense. However, the plant that is built mechanically-well has got a much better chance of surviving through one or two upgrades than the plant that was shabbily built. Let me put it this way: Bell Telephone did not get to the financial position that it is in now by rebuilding it's plants every 10 or 15 years. And yet, Ma Bell has gone through many, many technological upgrades.

System performance goals should also be foremost in every operator's planning. I would like to see plant that, as a mechanical plant (span and hardware), should last indefinitely. It should have a life that is up in the 30-40 year range, simply because there is nothing to wear-out. Regarding the electrical plant, there are two aspects to it's life. The first is it's own mortality, because electronics won't last forever. Taps, etc., will eventually die, but more important than that aspect (the electrical plant) is the technological life of the plant. To the extent we can, we would like our plant to last 20 years, and we recognize that in those 20 years it probably is going to have to undergo one upgrading to expand the bandwidth.

I feel there is a great deal of work that can be done to improve the efficiency of plant design. By that, I mean make the amplifiers go a little bit further. All of this ultimately relates to the cost of building a plant—the fewer amplifiers, the fewer dollars are spent. I would like to see and acquire the best possible equipment, and then use as little of it as possible.

improving technology

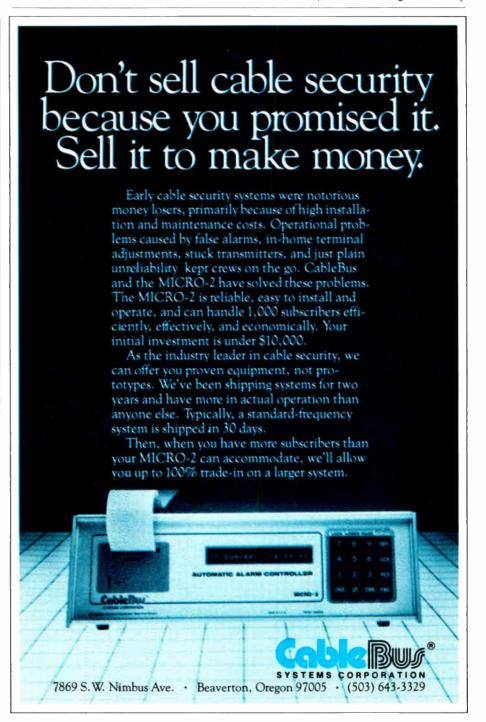
As far as forecasting future construction trends, I suspect that there's inevitably going to be a lessening of new construction because most of the markets are gone.

"...the biggest problem we encounter in construction is getting everything done right the first time."

-William Fullmore Capital Cities Cable

There will be an increase in rebuilds because so many of the plants that were built 15-20 years ago are failing, either for technological reasons or because they weren't built very well to begin with. The improvement in technology is something that could only have been guessed at 10-15 years ago. Some people guessed well, some didn't. The need to rebuild for technological reasons is motivated by the desire to improve service, and hopefully, profits. The motivation to rebuild for mechanical reasons is simply to stay in business.

I would love to see some bright, entrepreneurially-minded engineer establish an independent-testing laboratory



Non-Corrodibles

Stainless Skeel Splitters and Directional Taps















Last Twice As Long Under Most Corrosive Conditions



TELEPHONE OF WHILE POR INCHES

AMS ELECTRONIAS, INC./EATV-BIVISION SO ANTIN PLACE, BRONX, N.Y. 10462

TOTA FREE 4800) 223 8872

(Cohjuncted U.S. &. Picetto Ricc. M.S. Virgin Islands) (2176-972-1050 Cell Collect New York State)

IRAL PMS Thetronics Inc

that would serve the cable industry as does Consumer's Laboratory or Underwriter's Laboratory, where we could be reasonably sure that there is no built-in bias. We need factual input on situations like mean time between failures, true insertion losses measured by, or from, statistically valid samples—what are the mechanical characteristics of cable?; how does it behave under certain conditions?; etc. Presently, the manufacturers' themselves do very little testing. A few do some testing, but most do too little. And, that's because it's not demanded of them. Most companies have no way of corroborating the manufacturers' claims, so they pretty much take what's offered.

United Cable Television Corp.



Al Sharback, engineering manager

At United, we use construction contractors that have been utilized successfully elsewhere in the corporate structure, or those contractors who come very highly recommended by other cable companies. The contractors have to meet the requirements of our construction manual that contains some pretty well-defined policies and procedures in terms of require-

Presently, we use 100 percent contractors and no in-house construction crews. although we have just hired our first inhouse crew. We are just starting-up that department within our own organization. We expect that we will use them to maintain our plant and for small construction projects—five miles or less a month, an extension of a street, etc. If the project becomes too involved; i.e., if a new subdivision opens up, we would wait until we had enough work to hire a construction contractor to do the bigger jobs

In the area of new design techniques, one of the only things we've done regarding changes in design is that for a long time we did as-builts after the plant was turned over and hot. We now are instituting procedures where we do them in the proofing and splicing process before it becomes hot plant. There's a lot of advantages to doing that.

At United, we use a lot of fused disc cable. This type of cable is a little bit more temperamental than standard foam-type cable. We have to insist on more training by our contractors so that they handle the cable with the idea in mind of not producing any ill-effects. That has been a problem for a lot of cable companies—to institute that awareness and training for contractors. Probably the biggest special procedure that we have is the handling that's involved in using the fused disc

Uninformed public

Regarding the broad topic of where construction problems start, these problems begin before you put a stake into the ground. Many, many of these problems have to do with public relations. It's important to inform and educate the residents, particularly in the underground process. I think that the biggest construction problem that I would pinpoint is a lack of an informed public or a misinformed public as to what exactly is going to happen in their backyard, and what the system operator's responsibilities are with regard to restoration of their property.

I don't think we see many equipment problems like loose connectors, crimped cable, etc., because when we see those kinds of problems, we get together with the contractor and get them rectified immediately, otherwise you have a snowball process. I would say that our problems are not so much related to installation but are preparatory problems or finishing-up problems.

No matter how cooperative or how wellwritten your permit is to allow you access to public right-of-ways and easements, there always are going to be people who really oppose your being there, and that's

the kind of thing that creates problems. If

"No matter how well written your permit is...there are always going to be people who really oppose your being there ... "

> -Al Sharback United

the city or county won't back you by escorting you onto the easement and allowing you to construct, then you are forced sometimes to re-design or abandon some cable and are not able to serve some homes because of blockages. It's rare to have total cooperation from everyone in the community. It's very difficult to put in a new ultility without some

There are certain design factors that need to be considered to improve system performance. The obvious design factor, of course, is cascades. In our systems, we are very interested in microwave paths because we are oriented so much around


Hp fuel efficient Hatz Air Cooled Diesel "Replaceable Tip" Plow **Boring Attachment** DP 30 is "The Best Cable Plow in The Business" Duty Exclusive 30 Heavy Compact & Maneuverable Heavy Duty Gear Box Drive Trencher isolated vibratory PLOW - TRENCH - BORE Exclusive spring

Blades

Burkeen Does It

+ OLIVE BRANCH, MS 38654

1200 HIGH POINT COVE



Burkeen DP-30 "IT WORKS

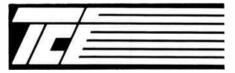
microwave. So, microwave performance is probably the key factor because if you don't start with something good, you're not going to finish with something good. That's the obvious side effect from it. We design around the limitations of the microwave first, and then around the system limitations.

Looking to the future

Concerning new technology designs like security and data, all of our designs and plans are related around what we think the state-of-the-art will be years down the road. You always can't foresee what's on the horizon, but I think every cable operator is looking at addressability. I don't think anyone, though, has come up with a solution that works well for the subscriber as well as for the operator. Therefore, you don't have any real answer on addressability. In as far as the actual system being able to be compatible or carry security and return signals, we design all of our systems so that we can implement them when we need to. We don't necessarily construct a full two-way system, but our systems are certainly designed with that in mind.

I also don't think we're going to see that many new future construction trends emerge. I believe that we are at a point now where the construction side of the industry is not being addressed as stateof-the-art. We still are at the point where they are working on the electronics, and the construction side of it is falling by the wayside. However, I believe construction will play catch-up within the next few years. We'll see construction techniques and personnel quality control come up to spec more than they have been. As we find operators using more and more inhouse construction, we'll find operators with more and more trained personnel that know what's going on as opposed to relying on contractors.

Tele-Communications Inc.



Dave Willis, director of engineering


In discussing construction trends and methods, I believe the first step is contractor selection. Vendor selection for contract construction work is based on several factors: the contractors' reputation for fair dealing and for quality workmanship are very important; his pricing and the way his pricing is structured also are significant factors. Insurance coverage is dictated by our company and is mandated for any successful contract bidder.

Regarding the use of in-house construction versus contractors, we do virtually all of our major construction jobs with a contractor. We feel that dedicated inhouse construction crews, with broad geographical requirements, are relatively inefficient. We think our small line extensions and our maintenance-type construction can be efficiently handled by in-house labor.

In our company, it is mandatory for all of our operations personnel to complete the NCTI installers technician course as an incoming requirement. This course provides some construction training, and when you apply this course in conjunction with our procedural drawings and instructions in the TCI construction manual, the employee gains a fairly complete expo-

dictates the number of channels available for satellite and other services; the age and condition of the existing cable; and the spacing and bridger output levels used in the original system design.

As far as construction problems are concerned, we have encountered few new construction problems. Rather, we find that continual vigilance against the reoccurance of historical problems is really the prime concern. By training the construction crews in proper procedures, our contractors tend to be very experienced cable companies, and they tend to have well-trained crews. When you have a long relationship with the contractor,



The use of mechanical cable shaping devices and cable placement rollers has greatly facilitated cable construction.

sure to proper construction techniques.

As a company policy, we do not recommend one product over another to outside firms unless stipulating that our use of a particular construction product is not possible. We do believe in the use of mechanical cable shaping devices, and in the use of cable placement rollers and cable placement equipment. We feel these devices are mandatory for quality construction. I'd like to note that we absolutely abhor the hand-formed loop.

Constant change

Design techniques today constantly are changing. The necessity of calculating multiple frequency losses for each cable span has enhanced greatly the value of computer system design. Any good design plan will include the simultaneous design of the return path. The broader band of newer systems requires far more attention to relative levels of all frequencies carried on the system. The advent of addressability, however, has interjected additional performance requirements, which must be considered in the system design.

The question of rebuild vs. upgrade is not basically an engineering question. The factors that bear most heavily on this decision are the economics of a specific system; the number of channels required for carriage of must-carry signals, which

their crews become extremely well acquainted with your particular requirements, and they actually perform their function very similar to an in-house construction crew.

Future trends

The prognosis for future construction, at least regarding TCI, is that we're heavily involved in upgrading systems. We will see about 2,000 miles of system upgraded in 1983. And, this effort will continue until our programming needs have been satisfied. We are not pursuing new franchises aggressively, and we haven't been for some time.

Concerning future construction trends, I believe that as long as the franchise requirements remain what they are, cable trends are going to continue the way they have been. You are going to see more use of lower-loss cable; you are going to see extensive use of very broadband AML systems; and you are going to see a big influx of feed-forward type amplifiers. In fact, I expect that probably two or three additional vendors will introduce feed forward equipment this year. I feel this type of activity will be prevalent in the future, assuming that we remain in the extremely broadband area that we are currently in. I also expect to hear of some new higher frequency systems by year's

Call our toll free Converter line today

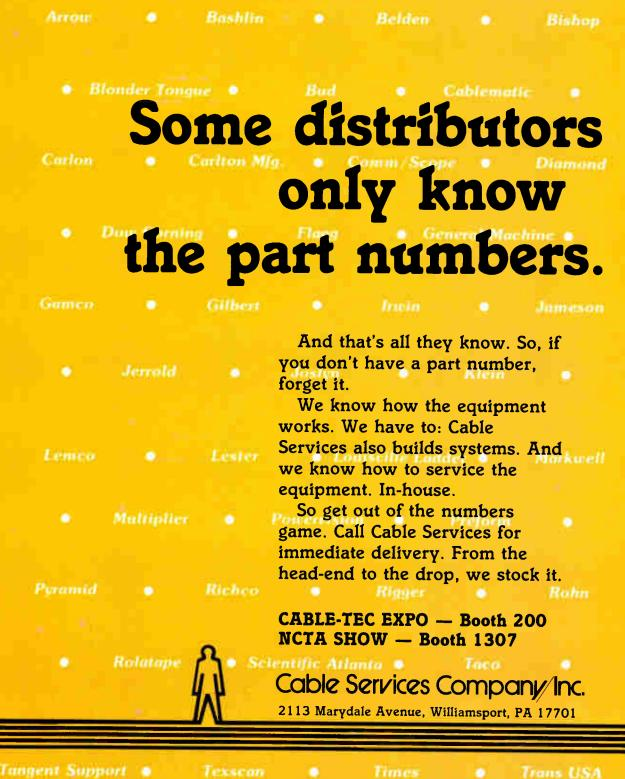
(800) 645-9510



7 MICHAEL AVE.,
SUPPLY CORP.

7 MICHAEL AVE., EAST FARMINGDALE, N.Y. 11735 • 516-293-7788

OFFICES & WAREHOUSES IN TEXAS • CALIFORNIA • FLORIDA MICHIGAN • PENNSYLVANIA



Tangent Support Texson Times Trans US.

Phone TOLL FREE:

800-233-8452
(In PA:) 800-332-8545





CED's feature supplement and Product Profile

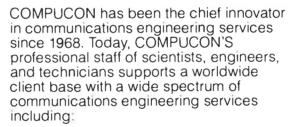
TOPIC:

Interfacing addressable management

INCLUDING:

- □ Wire links
- □ Software development
- □ Billing services

A wide spectrum of communications engineering services.



- Satellite Earth Station Coordination Studies and Site Selection
- RFI Measurements
- Terrestrial Frequency Planning (for Common Carrier, Private, CARS and STL Microwave)
- Field Survey
- Cellular Land Mobile Systems Engineering
- Systems Engineering and Consulting Services

For information about how COMPUCON can work for you, call or write:

COMPUCON, INC Marketing and Sales Department P.O. Box 401229; Dallas, TX 75240 214/680-1000

COMPUCON

where communications mean business!

A Subsidiary of A.C. Nielsen Company

Billing and addressable

management

Interfacing business management systems with billing computers and addressable converters now is one of the industry's hottest topics, and it seems that everyone has a plan for a totally interactive business management system that can handle inventories, scheduling, disconnects, trouble calls, financial data and virtually any other manipulation of a database that an operator needs to extract. Billing services exist either as batch processing centers, online systems, or as stand-alone inhouse business computers. Billing. has become a product or tool of a larger management system.

Developing addressable interfaces is yet another aspect of the business management system and currently there are billing services working with specific manufacturers and vice-versa to develop compatible software that allows a management system to handle pay-perview, connects/disconnects and a number of other addressable functions including interactive and enhanced services. There are no standards in this area, and that is a sore point among software manufacturers, but the lack of standards protects proprietary hardware technologies.

One correction from last month's **TECH II:** Joe Gregory, a microwave staff engineer at UA-Columbia's San Antonio system called to say he'd been misquoted about the number of microwave links he maintains for that system. Gregory is responsible for 34 channels of AML microwave and 20 channels of FM microwave and he has a staff of seven, not five, microwave engineers. We regret any confusion this may have caused.

Interfacing addressable control

The "wire link"

By P.E. Morse

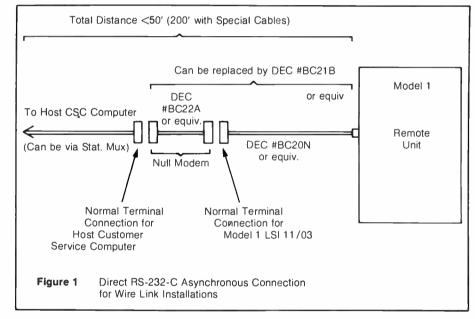
Jerrold Subscriber Systems

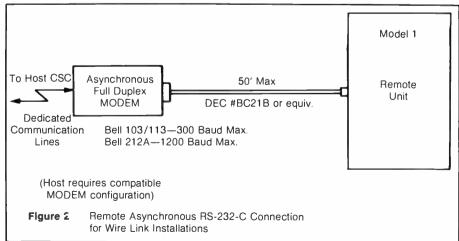
Division of General Instrument Corp.

Data redundancy is a common feature of most addressable cable systems, but it is a mixed blessing. At the cable system business office, both the addressable controller and the customer service computer (CSC) contain information showing the operator which subscribers are paying for what and who is receiving what; however, since data is entered manually and separately into both the CSC and the controller, there is no easy way to ensure that the two data bases are identical.


Tying the addressable controller to a sophisticated billing computer is one way around the problem, but this can mean replacing an inexpensive CSC

with one that might cost as much as \$750,000. To avoid this kind of expense, the Jerrold Division of General Instrument developed a CSC/controller interface dubbed "the wire link." In this scheme, Jerrold provides its customers. or the CSC vendor, with an easily met software specification that allows connection of a \$25,000 Jerrold addressable controller to any one of nearly 50 brands of customer service computers priced from \$750,000 all the way down to \$15,000. Data bases are then synchronized between the two systems. The controller stores information in the event of a power-down, and it either can upline load the controller data base or generate hard copy for entry into the CSC when the system is on-line again. (Addressable continued on page 49





INNOVATE WITH COMM/SCOPE



Comm/Scope's exciting and innovative product ideas have set the standard since Cable Television began. First Comm/Scope introduced Parameter I" coaxial cable. Next came Coppergard" for direct burial, and then the development of Parameter III" direct burial and aerial cable, with advanced electrical and mechanical features. All of these successful innovations are

recognized today as integral components of the best CATV systems.
Comm/Scope's innovative Tri-Shield and Super Shield "dropwire evolved from a family of more than 150 dropwires. The sophisticated constructions offer some of the most effective shielding capabilities now available.

M/A-COM's recent introduction of the all-new Comm/Scope Quantum Reach™ coaxial transmission cable is yet another major addition to the long list of innovations that have made Comm/Scope the consistent leader in the industry.

As the world's largest producer of coaxial cables, Comm/Scope is the manufacturer you can depend on when you construct or expand your CATV system. To give your system the technological edge, turn

to the innovators. Talk to Comm/Scope.

SOUTHWESTERN 10737 King William Dallas, TX 75220 (214) 556-0755

WESTERN

5402 Business Drive Huntington Beach, CA 92649 (714) 898-7711

MIDWESTERN

221 South Franklin Road, 6B Indianapolis, IN 46219 (317) 899-4055

Comm/Scope Marketing, Inc.



P.O. Box 1729, Hickory, North Carolina 28603 (800) 438-3331 · (704) 324-2200 · Telex: 802-166





Trap more profits while securely trapping out non-subscribers. PICO's SUPER TRAP is deeper and narrower, making it possible to receive both upper and lower adjacent channels from Ch. 2 through Ch. I.

PICO's SUPER TRAP can be tap mounted, strand mounted, or

installed on a structure under the eaves.

And PICO's SUPER TRAP is compatible with systems up to 400 MHZ.

So if your game is profit, let PICO be your guide. That's a name you can grow with.



103 Commerce Blvd. Liverpool, NY 13088 (315) 451-7700 continued from page 46

controller and CSC impulse pay-perview interconnection capability will be on-line by the third quarter of this year.) Routine data entry is required only once instead of twice, and if parity between data bases is lost, it is easily restored

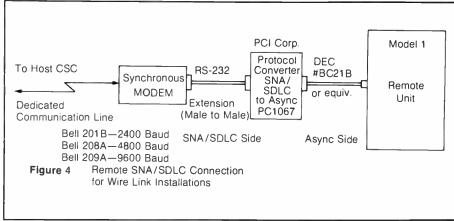
These characteristics are derived from a synchronous or asynchronous EIA standard RS-232-C interface between the addressable controller and the CSC. Direct asynchronous connection is shown in figure 1, remote in figure 2.

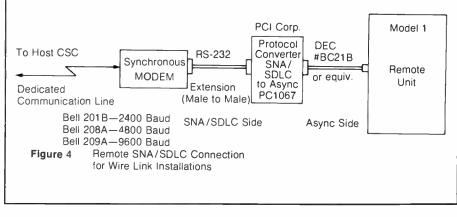
Each 8-bit binary data byte is encoded into two ASCII characters representing its hexadecimal value. The ASCII characters may consist of seven or eight data bits. Data transmission of binary images without encoding also is permitted; these data strings must be 8 bits long. Parity may be even, odd, or no parity. Baud rates range from 150 to 9600 baud, all allowing for either one or two stop bits.

The wire link system can be controlled through a synchronous data link using either 3780 BISYNC or SNA/SDLC communications disciplines. The 3780 BISYNC emulation permits the nontransparent operating mode used to transfer hexadecimal ASCII encoded

continued on page 51

Model 1 AS-2 DEC Protocol To Host CSC RS-232 #BC20N Synchronous Converter Remote 3780 **MODEM** or equiv Unit Extension BISYNC Dedicated to Async (Male to Male) Communication Line Bell 201B-2400 Baud **BISYNC Side** Async Side Bell 208A-4800 Baud Bell 209A-9600 Baud Remote 3780 Emulation Connection Figure 3 for Wire Link Installations







SadelCO.Inc. 75 West Forest Avenue, Englewood, New Jersey 07631 201-569-3323 General representative for Europe: Catec AG Luzern/Switzerland, Habsburgerstr 22, Tel, 041-23-90-56 Telex: TELFI 78168



REMARKABLE POWER
PROTECTION
PROTECTION
PERFORMANCE
LOW PRICE

Designed for small and large systems, the Pioneer addressables are trouble free and tamperproduce a part of a convenient, easy-to-install system ready for all of your addressable functions.

addressable functions.

Call us for more details and delivery dates.

Pioneer addressables, the path to subscriber satisfaction.





THE PIONEER COMIN' AT YOU ADDRESSABLES COMIN' AT YOU

Billing service companies

ADR/CADRE Inc.

Route 206 & Orchard Road, CN-8 Princeton, N.J. 08540 (609) 683-0123

Shortly after a division of Applied Data Research (ADR) developed the CADRE product, a software product that provides accounts receivable and management information to cable TV operators, Storer Communications expressed an interest in investing in the product. This interest led to the formation of an independent corporation, ADR/CADRE Inc., in 1982. ADR/ CADRE is owned jointly by Storer Communications, a cable TV operator, and ADR, a computer software manufacturer and supplier to the business industry. Drawing from the experiences and strengths of its two parent companies, ADR/CADRE is committed to producing the best product possible for the cable industry. It also converts existing data bases from other billing systems for CADRE operation. With a five member board of directors, three of whom are from Storer and two from ADR, ADR/CADRE employs a data processing, cable TV, sales and marketing staff. Through its two offices in Princeton, N.J., and North Andover, Mass., the company also provides complementary sales, customer support and development and maintenance services. While the CADRE product still is under development, portions of it have been released to users, including Storer, Susquehanna Broadcasting Co., Harron Communications and Continental Cablevision. Anticipated release of the full product is due prior to the end of 1983.

Apple/Store Computer Service

P.O. Box 692 Beaver Dam, Wis. 53916 (414) 887-7964

Apple/Store Computer Services began with an idea by its founder, Renee Rosado, to develop a software computerized billing program that would address the needs of the small cable operator. Having accumulated approximately 10 years of experience in cable TV billing, Rosado used her experience to develop this idea and then went out and commissioned professional programmers to make it an actuality. The result was the devel-

opment of a cable TV billing program. Since May 1982, Apple/Store Computer Services has been marketing this cable TV billing program. The program works with the Apple II computer and is accompanied with a manual that Rosado wrote herself. To date, 10 Apple/Store Computer Service software programs and Apple II computers have been installed in cable systems. In addition to the cable TV billing program, the company has developed six other programs for the cable industry, including: a cable system design, inventory control and business management programs. According to the company, it is rewriting its cable TV billing program in Pascal to appeal to IBM and Radioshack computer systems. The company also is working on interfacing with addressable convert-

Business Systems Inc.

2720 Wade Hampton Boulevard Greenville, S.C. 29615 (803) 292-0840

Business Systems Inc. was founded as a private company in 1978 by Larry Edwards. It began as a software house and distributor of various products manufactured by Digital Equipment Corp. (DEC). In 1979, the company entered the cable TV computerized billing market at the suggestion of a business acquaintance of Larry Edwards, who wanted in-house computerized billing for his cable TV system. Since then, the company's interest in the cable computerized billing market has grown considerably, to the point where its sales to the cable industry now comprise 60 percent of its business. In 1982, Business Systems Inc. first became involved with the Jerrold division of General Instrument in a joint marketing effort, when a Business System in-house billing system was installed in a cable system along with a Jerrold addressable converter. This joint marketing effort between Jerrold and Business Systems continues today, with both companies committed to providing the customer with the service necessary for installing an addressable, computerized billing system. Business Systems Inc.'s relationship with DEC, however, is more formal. Business Systems Inc. is an authorized distributor of DEC equipcontinued from page 49

on the synchronous data link. To use IBM's SNA/SDLC communications, a protocol converter is used to emulate a 3767 SNA/SDLC supported terminal. Hexadecimal EBCDIC encoded on the data link is translated to ASCII coding by the protocol unit, resulting in Hexadecimal ASCII data formats at the async port at the remote controller site.

At the controller, for both 3780 ASYNC and SNA/SDLC communication, a protocol converter translates the synchronous data stream back to an asynchronous terminal connection. These configurations are shown in figures 3 and 4.

Operating software conforms to DEC operating system RT-11, which supports a high-priority real-time job in the foreground while running a lower priority job in the background. This system supports both system console and serial line printer peripherals. The foreground program handles SCX11 card control and updates information with the background program. The background program handles communications with the wire link, and the foreground program, maintenance and updating of subscriber and pay services information, handles the system console and printer.

The wire link software also allows configuration options for remote response delay, flow control, I/O byte swapping, text byte swapping, input header, terminal line ID, input trailer, output header, output trailer, and program language.

These software options, along with several hardware interconnection options and implementation versions, make this CSC/controller interface sufficiently adaptable to meet a broad variety of business office applications. Based on proven, standard technology from Digital Equipment Corp., it fits easily with most of the cable system computer equipment now in general use.

The first 17 Jerrold wire link installations have tended to be quick, simple and reliable, according to field reports. The database synchronization of this kind of design dramatically improves reliability while promising substantial labor savings. Hardware investment is reduced significantly, without any sacrifice in redundancy. Judging from this experience, CSC/addressable controller interfaces show every sign of becoming the premier management tool in addressable systems today and into the future.

Paul Morse is marketing manager for addressable, interactive and other computer-based systems at the Jerrold Division of General Instrument Corp.

Relational database management systems

Tuned Intelligence Inc., formerly Cybertech Inc., was started in 1977 and originally produced billing computer systems software exclusively for the cable television industry utilizing micro-based systems and 16-bit minicomputers. Today, as a turnkey OEM software house, Tuned Intelligence is using a relational database management system that can be maintained and modified by a nontechnical staff.

By Al Clark

President, Tuned Intelligence Inc.

Our original philosophy was, and is, that a tremendous amount of computing capability is necessary at the operations level. This ensures responsive, accurate, timely information for business reasons and at the same time. allows sufficient power to support addressability in a one-way or two-way environment. Our computer system is written with a modular architecture such that we can easily modify the control monitor to support any device that a cable operator may choose for one-way or two-way addressability. These modules also are used to structure the methods by which large-. medium- or small- sized cable operators may choose to operate. As an example, a major MSO could have all of his computer power in his main office or at regional locations with CRTs and communications lines running into the local office. Likewise, it is possible that all of the computing power could be at the local site. So the operator has his choice as to how much hardware he wants to place at which location as well as what software modules. He may choose to have work order processing. trouble call processing and inquiry capability along with inventory control at a local level, while retaining billing functionality and payment processing at the home office or in a regional site. This also can be matched with an operator's sense of direction for payper-view.

Our original billing systems were designed for in-house, on-line, real-time processing but did not have the structure to support the broad power and revenue potential of addressability. As early as 1978, we had had experience working with addressable devices. In 1978, we had produced a system that controlled an intelligent

tap and used an audio-response system for automated order-taking from the subscriber. In 1980, we became aware of the direction of Zenith Radio Corp. in addressability. In mid-1981, we negotiated with Zenith and Viacom Cable, defining the functional requirements for the nation's first 400 MHz cable system using one-way addressability. In December 1981, we installed that system for Viacom's two franchises in Milwaukee, Wis. In February 1982, we installed a second system for Viacom in Pittsburg, Calif., and in midsummer 1982, we installed a third system for MultiVisions of Anchorage.

The system that we originally designed on behalf of Viacom was a management control system that offers extensive security and control of addressability. From that experience and insight, we positioned our firm to design one, if not the first, total billing management control system that is integrated into one product. This system is being designed for our first customer, which is MultiVisions. The system for MultiVisions will be the basis for our industry standard product

Our philosophy, after being in cable for approximately six years, is that we need a product that can respond to a very rapidly changing industry. We need a product that is tightly structured for accounting control but is extremely flexible in terms of allowing the operator to get at information that he himself can define on a day-to-day basis. This means that we need tools that are uniquely different from any that have been used in cable previously. We have found flexibility that was required by non-technical people through the use of a relational database management system.

Relational databases store information in computers very differently than

has been the case in the past. Previously, in computer science, if you used a database, it was a very complex piece of software that required a very sophisticated staff to maintain and modify it. The unique difference that relational database structure provides is that the information is all stored in the computer as tables, and therefore new columns of information can be added by non-technical people and information can be accessed without hard coded programming written specifically for that function. Therefore, marketing people, marketing executives as an example, can analyze the history of services throughout a franchise in a very unique and different way as they may feel the needs brought forth by the future. This also allows the cable operator's personnel to add new pieces of information to the database that they could not foresee at the time the software was originally designed.

Another unique feature of this software is that it is being written so it can be ported from one computer to the next through the use of the UNIX operating system. The UNIX operating system was designed and written at Bell Laboratories with the idea that it could run on a multitude of different computer hardware systems. When we write applicational code specifically for the cable industry, that code can be ported to any hardware vendor a cable operator may choose as long as that particular hardware supports UNIX. For those cable operators that currently have hardware in place and want to utilize our software package, the opportunity is there for them to do that also. Today there are over 30 major manufacturers that support the use of UNIX and the number is growing literally every week. It is getting to be the de facto operating standard in the computer industry.

We have postured our product not only to support one-way addressability but two-way as well. We believe that by mid-summer of this year our product will be installed and available to other operators and may serve the industry to a degree that has not been possible in the past.

THE TRACERS

Find signal leakage before the FCC fines you.

RF signal leakage is not a new concern for cable system operators.

Loose connectors, hairline cracks in expansion joints, loose or corroded covers on equipment housing can all lead to signal leakage problems.

What is new is the crackdown on violators of the FCC regulations.

Vitek can help you avoid costly penalties and repairs with the Tracers. Both the compact TR-1 and TR-2 RF Detection Receivers locate and measure leakage and determine whether radiation exceeds FCC limits.

These easy-to-use units operate with any specified cable TV video or pilot carrier. And no separate transmitter is required.

Other features include a crystal controlled local oscillator, front panel frequency trim adjustment, meter display and audible warning tone.

And since they are made by Vitek, you know they will stand up to hard knocks out in the field for a long time to come.

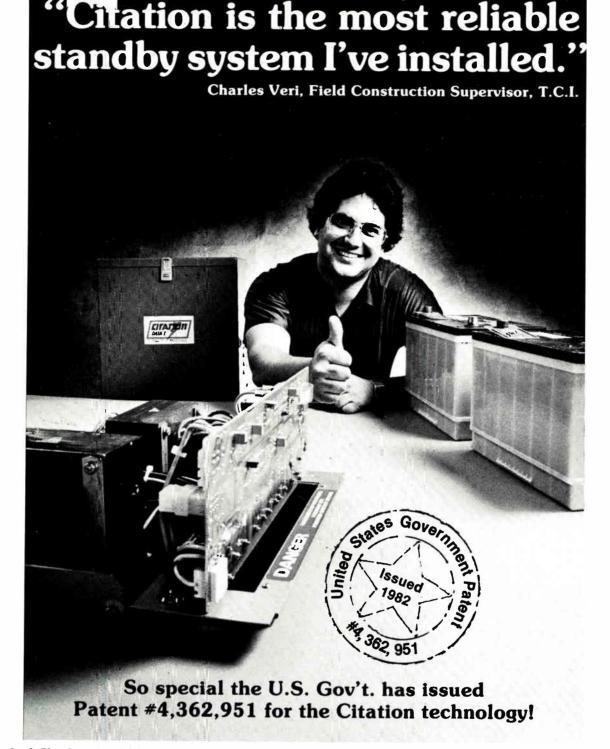


Tracer Model TR-1

Tracer Model TR-2

If you want to find signal leaks before they can put a drain on your financial resources, call Vitek today, and ask for the Tracers.





And Charles should know. He's installed hundreds of Citations in the last year and a half with no recalls or problems. The Citation has stood by him and now he's standing by it.

The Citation is neat—small, compact, easy to install and service. The hinged door unit

smartly swings out for easy access. Battery life is extended with cycle charging (Patented).

Electronically regulated stand-by output maintains constant voltage. And automatic kick-in after line shorting saves trips up the pole! It's ready and steady! Citation. For peace of mind on your cable system.

CITED FOR RELIABILITY
Pax Citation Stand-by Power
Control Technology, Inc.

ment. To date, Business Systems Inc. has installed approximately 18 systems for cable and has eight to 10 accounts currently pending. Its sales and personnel have doubled in the last year. While the company operates out of its South Carolina headquarters, it provides educational, support and installation services for its customers across the nation.

CableData

3200 Arden Way Sacramento, Calif. 95825 (916) 485-2911

Founded in 1965 by Robert Mathews, its current president, CableData began as a company not only interested in the cable TV industry but in the field of computer data processing as well. The company's original objective was to consolidate these two interests and provide the cable operator with the best possible means to control his business.

In 1975, CableData marketed its first on-line computer system, Cable 33. and, shortly thereafter, introduced dispersed data processing, DDP, an on-line software system. Since its inception, Cable 33 has been replaced by Cable 80 and other software products/, and DDP has gone through seven major rewrites of its 144 programs and through dozens of mini releases. One of the company's most recently introduced software products is Pay 80, which allows the MSO to consolidate reports for all of its systems and to break these reports into subscriber and supplier activity categories.

In addition to its Sacramento, Calif., headquarters, CableData has five regional offices—opened in 1980—in Philadelphia, Dallas, Atlanta, Indianapolis and Sacramento. These regional offices provide service, training and other services to CableData customers. Today, the company offers on-line customers a choice of three products: an on-line mini system for small cable operators, an on-line shared system for medium-sized customers, and an online exclusive system that provides cable operators with total on-site control of their respective businesses.

In addition to being a supplier of batch and on-line services, CableData is a full turnkey house, offering the hardware, software and support services necessary for maintaining a complete in-house computerized billing system.

Developments in CableData hardware have kept pace with its software and include CableData's home terminal unit (HTU), a software-driven addressable converter. The company also now offers a pay-per-view product and phone entry processor (PEP) unit. According to the company, the payper-view product alleviates the problems associated with volume ordering, event reporting and inventory control and also allows the cable operator to track services by outlet.

Cablefacts


P.O. Box 11908 Lexington, Ky. 40578 (606) 259-1366

Cablefacts was founded in 1972 and acquired one year later by Tymshare. Since its inception, Cablefacts, now a Tymshare division, has been providing computer services to the cable TV industry. To date, the division has installed 450 systems in 43 states. Cablefacts presently bills more than three million subscribers. Cablefacts' on-line system operates with IBM hardware and is able to interface with the Jerrold division of General Instrument's addressable converters. Plans, however, to interface Cablefacts' system with a TOCOM addressable unit are underway. The Tymshare division also is working on the development of a system in which a stand-alone computer system transmits data nightly from the cable operator's office to its Lexington, Ky., offices. This system would allow billing, dispatching and other functions to be carried out during the night. Another project the company is considering is the development of a new computer terminal for remote batch users. Cablefacts currently employs 90 full-time and 170 part-time employees. According to a Cablefacts' official.

Computel

1623 Front Street Blair, Neb. 68008 (402) 426-9511

Computel was founded in 1975 by Russel Caauwe, a former IBM customer engineer and the current president of Computel, and Robert Hunt. the owner of a group of telephone companies collectively known as Unitel. Originally, Computel did the billing for Unitel and other independent telephone companies in Nebraska and surrounding states. In 1977, due to the telephone industry's association with cable TV, Computel inadvertently started providing billing services for cable TV. While Computel's primary business still is telephone billing, it now offers both batch and on-line services for cable operators and plans to introduce an in-house package by the end of 1984. This in-house package will include an IBM System 23 computer and appropriate billing software. Computel currently provides billing services to cable systems in Nebraska and hopes to expand its market into other states.



• WHO'S WHO IN GOVERNMENT • RULES AND REGULATIONS • PROGRAMMING DIRECTORY • TOP ADVERTISING AGENCIES AND CABLE LERMS • FINANCIAL FIGURES • CABLEVISION CED INDEX • CALL BOOK • CATALOG OF EQUIPMENT AND SERVICES • 35% more SUPPLIERS AND SERVICES than 1982 • TOP MSO'S • 30% more SYSTEMS PROFILES than 1982 • over 5500 cable systems listed.

The standard reference for the Cable T.V. industry.

Titsch Communications, Inc. 2500 Curtis Street Suite 200 P.O. Box 5727 T.A. Denver, Colorado 80217 (303) 295-0900

THIS ADDRESSABLE CONVERTER CAN LEAD YOU TO WHERE THE MONEY IS.

Full headend addressability. That's how Z-TAC® brings cable operators new profit opportunities.

Each Z-TAC converter has its own address, so you can "talk" to over one million individual subscribers from the headend. That means you can turn them "off", turn them back "on", and authorize each converter to receive pay and pay-perview programming. You control the hardware, the hardware controls the premium programs, you receive the profits.

But the more premium programming you offer, the bigger the temptation to pirate. That's where Z-TAC is downright genius. Zenith's advanced baseband system prevents pirating with video inversion, random rate video inversion, sync suppression, random rate sync suppression, and any combination of these.

Zenith's remote control is another money maker. It's full-function with features found only in an advanced base-

band system like Z-TAC, including volume control and mute. And Z-TAC is the only system that lets you turn the remote control capability on and off from the headend Top that off with the best of today's technology—450 MHz capability, dual cable. tiered programming, favorite channel scanning, parental control and Power Reserve, a built-in Ni-CAD battery that eliminates most power failure worries. As for tomorrow, Redi-Plug™ makes the Z-TAC system upgradable to twoway and text.

Z-TAC. The reliable addressable system by Zenith—a world leader in color TV and now a world leader in baseband cable system technology.



The quality goes in before the name goes on:

Z-TAC

FROM THE LEADER IN BASEBAND TECHNOLOGY.

Computer Utilities of the Ozarks Inc.

P.O. Box 1062 Highway 66 South, Route 2 Harrison, Ark. 72601 (501) 743-1616

Computer Utilities of the Ozarks has been providing data processing services to the cable TV industry for nine years. This past January, the company introduced CABLE/I, a management information system designed specifically for those cable TV companies that use the IBM Series I computer. Since its introduction, CABLE/I has been installed in locations throughout the U.S. and Canada and in cable companies with as few as 2,000 subscribers to those with more than 40,000 subscribers. An integral part of CABLE/I is the program PROMPT, which is a set of system development tools that utilize the data base concept. CABLE/I software support is available nationwide through the PROMPT dealer network and hardware is maintained nationally by IBM. Available with a selection of statement formats and billing modes from which to choose, CABLE/I can be modified to conform to any cable operator's needs. In fact, the cable operator or one of his staff can modify the system himself, without needing any prior programming experience. A four-day training session is offered by the company to teach the operator how to use the system and how to modify it to suit his wishes. According to the company, this modification feature distinguishes CABLE/I from other cable software products currently on the market.

First Data Resources Inc.

7301 Pacific Street Omaha, Neb. 68114 (402) 399-7027

First Data Resources Inc. (FDR) was incorporated in 1971 and, since then, has become an independent operating subsidiary of American Express. The company began by providing data processing services to the bankcard industry, and now, according to FDR. is the largest bankcard processing company in the world. There are presently four continents on which FDR systems operate. In addition to bankcard processing, FDR has entered the telemarketing, cable TV and consumer information service industries. FDR's Cable Control System (CCS) is an on-line billing service for the cable operator. It is available with various options that the cable operator can choose to use when he wants. CCS


allows the cable operator to determine his own billing policies and philosophies, and can be used by both small and large cable operators. Training programs, customer service and other services also are included with CCS. FDR currently employs 2,000, with 200 of these employees being system design and programming professionals.

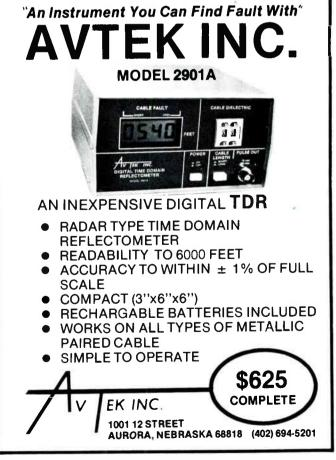
Gill Management Services Inc.

2050 Bering Drive San Jose, Calif. 95131 (408) 998-8078

Surprisingly enough, Gill Industries began as a bakery in San Jose, Calif., in the 1930s. In 1955, Allen Gilliland Sr., the bakery's principal owner, indulged his long-term interest in communications and television by joining a group of investors to build KNTV, Channel 11, in San Jose. Over the next few years, Gill Industries became the sole owner of the San Jose television station.

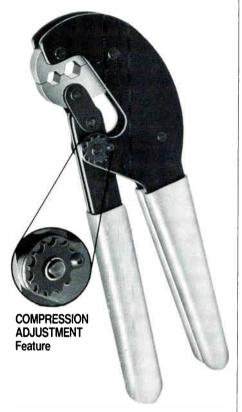
During the 1960s, Allen Gilliland Jr. assumed responsibility for Gill Industries and went on to form Gillcable in 1972. In early 1975, Gilliland Jr. began developing an on-line computer billing system for cable TV. This system





Accu-Crimp

for a perfect crimp everytime!



The CR596B



HEX CRIMP TOOL

- Finer adjustment—5 times better than competition
- Correct adjustment every time
- Sturdier components prevent wear
- No special tools required for adjustment
- Star wheel does not have to be removed for adjustment
- No tricky snap ring to lose and/or break
- Stress in adjustment linkage is reduced

See your distributor for the new Accu-Crimp, CR596B Hex Crimp Tool, one of the many precision tools available from Cablematic.

RIPLEY COMPANY, INC.



UTILITY TOOL DIVISION CROMWELL, CT 06416 (203) 635-2200 TWX 710 428 9567 RIPLEYCO CREL eventually resulted in the formation of Gill Management Services (GMS). In late 1980, Allen Gilliland Jr. contracted the GMS regional system and hired three Xerox Computer Service executives to head GMS. These three executives, two of whom became the GMS president and vice president of marketing, reorganized GMS, consolidating its regional data centers and expediting the conversion of all clients to the new GMS software.

As time progressed, more staff were added, bringing the total number of present-day GMS employees to 85. with 35 of these in the programming and technical support areas. GMS now has added product modules, including trouble call, equipment inventory, addressability and advanced pay-perview functions to its computer system. Long-range plans for GMS project the opening of a nationwide computer network that will be "wired" by satellite and capable of meeting various cable industry needs. GMS also plans to continue with its development of the following products and services: minicomputer systems, communications facilities and hardware, custom software, a user-flexible report writer. turnkey systems and add-on modules. two-way addressability and construction control.

Florida Automated Resources

28 West Beach Drive Panama City, Fla. 32402 (904) 769-2131

Florida Automated Resources has been supplying computer billing services to the cable industry for 12 years. Its present billing system is designed for the small- to medium-sized cable operator. It is made to work with the Burroughs B-20 minicomputer. In addition to providing an in-house computer billing system, the company provides all the necessary support services to install, use and maintain the system. The company also provides an on-line billing service to cable operators.

KMP Computer Services Inc.

703 Central Avenue Los Alamos, N.M. 87544 (505) 662-5545

KMP Computer Services Inc. of Los Alamos, N.M., markets a CATV accounts receivable and billing system to cable TV systems throughout the U.S. The company's principal product is a turnkey in-office system, which includes both hardware and software. While KMP Computer systems are available in a number of hardware configurations, from single-user systems to systems with 16 user stations,

KMP says that its software can run on most microcomputers that use the CP/M or MS-DOS operating systems. The company offers on-site training and installation to back up its system.

As part of its current project to write software that provides an interface from billing systems to front-end computers on addressable converter systems, KMP Computer Services is working on a plan to interface its billing system with the Jerrold addressable converter system. Once this project is completed, KMP will provide interfaces to other major converter manufacturers as well. The company has sold 60 systems to cable companies over the past three years through its numerous sales offices located throughout the country. It considers one of its strong points to be the technical expertise of its staff, who each have an average of 17 years of experience in the computer field. According to KMP Computer Services, each KMP staff member spent 14 out of these 17 years at the Los Alamos National Laboratory. which is reputed to be one of the world's largest computer installations.

LDM Inc.

529 South Second Avenue Covina, Calif. 91723 (213) 967-1506

LDM Inc. began providing computer processing and programming services on a fixed contract basis to the business community in 1966. Since then, the company has expanded its services to include management consultation and total systems development, and extended its markets to include other industries besides the business community. Today, LDM offers several turnkey computer software packages in addition to on-line programming, information and management services. LDM first entered the pay-TV industry in 1978. At that time, the company offered management information and operations support services to the pay-TV industry. LDM now offers the cable operator a choice of computerized billing services: a batch service, a remote batch service, an on-line service and an in-house service. Collectively, these services are called SAS. Subscriber Management System, and each one provides subscriber billing services. The SAS system was designed by LDM to accommodate the cable operator's changing needs and changes in subscriber growth. The SAS inhouse system uses a Burroughs computer in conjunction with SAS software. Various options are available on all types of SAS services. According to LDM, SAS is the only computerized billing system that can access and interface with Zenith Z-TAC converters in a real-time, on-line environment. SAS also can interface with converters presently manufactured by other companies as well.

Parallex Corp.

P.O. Box 30110 Lansing, Mich. 48909 (517) 882-6063

Formed in 1974 to provide information processing services to the CATV industry, Parallex Corp. continues to fulfill this function today. Presently, more than 50 cable systems, encompassing a subscriber base of 350,000, are using Parallex information processing systems and complementary services. The Parallex system is designed specifically to perform billing and accounting functions for cable operators. The data acquired to complete these functions then can be used to produce management reports and the like. According to the company, its system is based on a "parameter driven" design approach, which means that the options a cable operator chooses are automatically chosen by the Parallex computer when it is processing the cable system's information. In that way, the unique needs of each cable system can be addressed and satisfied. Based in Lansing, Mich., Parallex offers both the batch and online computerized billing services. This choice allows cable operators to start with the batch system and then switch to the on-line service when growth warrants.

Station Business Systems


600 West Putnam Greenwich, Conn. 06830 (203) 622-2400

Station Business Systems is a division of Control Corp. and is headquartered in Greenwich, Conn. The company develops and markets inhouse computerized financial and management control systems to the TV and radio broadcasting, cable and subscription TV industries. According to the company, it was first to market in-house, minicomputer-based systems to the radio and TV industries in the early 1970s. Since then, approximately 400 broadcasting stations throughout North America and Australia have chosen to employ Station Business Systems' products. Shortly after introducing its in-house minicomputer system to the broadcast industry, the company introduced a line of automated systems to meet the data processing needs of cable TV operators. The Subscriber Business System 2000 and Subscriber Business System 2000 accounting software are the company's most recent product introductions to the cable industry. The Subscriber Business System provides a variety of services, including billing, and was designed to grow in capacity or capability by adding the appropriate hardware or software. It is based on a computer processor and multiple terminals manufactured and locally serviced by Texas Instruments, plus one or more printers. In addition, company education specialists provide complementary on-site training. Among other options offered with the system is addressability, which interconnects the system with addressable converters so that service can be activated or disconnected from the cable office.

Telease Inc.

1875 Century Park East Suite 930 Los Angeles, Calif. 90067 (213) 552-1055

Robert Block founded Telease Inc. in 1972. The company's original purpose was to develop and license technology that would assure secure transmission by pay-TV broadcast operators. In the mid-70s, such a technology was developed. This technology incorporated the following features: a parental control lock; a phone system that used data, which was collected on those pay-TV events viewed by each subscriber, for billing purposes; and an addressable feature. After entering the international market in the late 1970s, Telease Inc. joined up with a group of advanced communications engineers to form Telease Technology Inc. (TTI). The subsidiary's primary objective was to develop the next generation of pay-TV technology and expand the market area for Telease. Since then, TTI has been involved in the research and development of various advanced applications for pay TV, broadcast TV and cable TV. On Sept. 30, 1981, Telease entered into a License-Option Agreement with MAAST Partners, Ltd., whereby Telease granted to the partnership a development license to certain patents and other proprietary information owned by Telease. This information was to be used for the development of a Multiple Application Addressable Secure Television System, now known as the MAAST system. An early version of this technology has been used by SelecTV since October 1981 in three cable systems in the United Kingdom. TTI, in conjunction with MAAST Partners LTD., developed the system and then redirected its efforts toward the development of a MAAST system with impulse-pay-per-view capability (IPPV). In late 1981, a Research and Development Limited Partnership was



CARPET CUTTER AND DRILL GUIDE

- Makes opening through carpets and floors quickly and neatly.
- Easy to use.Saves time.
- Prevents loose thread entanglement.
- Eliminates insurance claims.

The Carpet Cutter and Drill Guide is 5-3/8" long and comes in two sizes: Part Number 4250 is designed for standard 1/4" drill bits. Part Number 4375 is designed for standard 3/8" drill bits (or carbide tipped 3/8" drill bits for use on concrete or other particularly hard flooring materials beneath the carpeting).

Manufactured by:

COMMUNICATION PRODUCTS CO

304 BOSTON POST ROAD, P.O. BOX AS, OLD SAYBROOK, CT 06475 (203) 388-3559

Barker CATV Construction, Inc.

128 NW Ellison Burleson, Texas 76028 (817) 295-0454

From a modest beginning in Texas, Barker CATV Construction Inc. has expanded rapidly. We are currently working in several states with business offices in Burleson, Texas, Doraville, Georgia and Newhall, California.

Since our beginning in 1979 we have successfully completed construction projects for several major MSO's.

Barker CATV Construction maintains a permanent staff of experts in cable construction and engineering. The key to quality starts with people. Barker has assembled a team of skilled employees who work together productively in our organization.

Barker CATV Construction has both people and equipment available to offer a full line of services including:

Engineering

Strand mapping, pre-franchise ascertainment surveys, new build, rebuilds, system extensions, as-builts

Drafting

Base maps, strand maps, electronics drafted to customer specifications

Design

Sub-split, mid-split, designed to meet customer specifications. Attention paid to lost effectiveness and reliability.

Consulting

System evaluations (construction quality and operational performance). Set up maintenance programs and cost analysis.

Construction

New build, experienced in single, dual institutional and hub-interconnects.

Regional offices:

Barker CATV Construction, Inc. 6555 Button Guinett Road Doraville, GA 30340 (404) 448-2019

Barker CATV Construction, Inc. 22924 Lyons Avenue, Suite #204 Newhall, CA 91321 (805) 254-0030 established to provide additional funds for this development effort. This effort resulted in the introduction of the MAAST B system, which is now available to the cable industry. MAAST B features an electronic billing system that automatically bills each subscriber for either the pay-per-view or payper-view and tiered programs he has watched during the preceding month. Other features of the system include: a Telease Inc. Encryption System (TIES), multiple audio, tiering, impulse-payper-view, decoder control keys, etc. Telease Inc. is an international company based in Los Angeles.

Toner Cable Computer Systems Inc.

969 Horsham Road Horsham, Pa. 19044 (800) 523-5947

A CATV equipment supplier since 1971, Toner Cable first entered the CATV data processing field in 1977 when it founded its own computer division. This division was established for the purpose of bringing data processing into the cable TV office. After hiring a programming staff, the company began to develop its own software. Two years of research and development resulted in the introduction of SMART, Subscriber Management and Accounts Receivable Tracking CATV software. As an OEM distributor of Texas Instruments equipment, Toner combines its CATV software with Texas Instruments hardware to provide computer systems capable of handling as few as 1,000 subscribers to as many as 100,000 or more. According to the company, it is the largest supplier of in-house CATV computer systems. Complementary support services are included with the system.

Tuned Intelligence

3100 Broadway, Suite 1111 Kansas City, Mo. 64111 (816) 561-1800

Tuned Intelligence, formerly Cybertech Inc., was founded in 1977 by its current president, Al Clark. The company began as a manufacturer of computer billing system software for the cable TV industry and currently considers itself to be a turnkey OEM software house. As a turnkey OEM software house, it sells either the software or the complete system, including both the hardware and software. The company's original billing systems were designed for inhouse, on-line, real-time processing and cannot support the broad power or revenue potential associated with addressability. In 1977, the company entered into a joint venture with Zenith

Radio Corp. The agreement gave Zenith the right to market its addressable decoder and Tuned Intelligence's control computer system as a package to cable operators. As a consequence of the agreement, in December 1981, Tuned Intelligence installed a 400 Hz cable system that used one-way addressability for two Viacom Cable franchises in Milwaukee. In February 1982, the company installed a second system for Viacom in Pittsburg, Calif.; and, in the summer of 1982, it installed a system for MultiVisions of Anchorage, Alaska. According to Tuned Intelligence officials, the control system that it designed for MultiVisions is going to be the basis for its standard industry product. On July 20, 1982, Tuned Intelligence entered into another agreement with MultiVisions to add a billing system to the control system that it already had installed. Current company plans include negotiations with Zenith to permit Zenith to market an integrated billing/control system, now represented in the Multi-Vision system. The company also expects that, by this summer, its software, which can be ported from one computer to the next via the Bell Laboratories UNIX operating system, will be installed by and available to even more cable operators.

Billing service companies

ADR/CADRE Inc. Apple/Store Business Systems Inc. CableData Cablefacts Computel Inc. Computer Utilities of the Ozarks Cox Data Services Inc. First Data Resources Florida Automated Resources G&Z Systems Inc. Gill Management Services KMP Computer Services Inc. LDM Inc. Lockwood Association Inc. MICR Data Systems North American Satellite Communications Inc. Parallex RN Services Station Business Systems Telease Inc.

Toner Cable

Tuned Intelligence

Zink & Katich Inc.

WPS CATV Services Division

Warranty Processing Service

Source: CableFile '83

How to avoid those down-time blues.



Whether you're rebuilding your CATV system or starting a new one, avoid frayed nerves and down-time by using an AML Microwave System from your master headend to your hubs. You'll leave behind such cable headaches as vulnerable earthbound poles and amplifier cascade failures that have to be tracked down. And most important: you increase reliability and reduce the amount of down-time in the bargain.

The Fastest MTTRS in Town. You save big, the mean-time-



Los Angeles Times Photo

to-restore-service (MTTRS) is significantly less with AML than with cable. There are immediate hard-dollar advantages too. With AML you don't have to wait months to start the cash flow, worry about right-of-ways, or lay miles of expensive cable before you reach subscribers. And if that's not enough, AML is the fastest and most economical way to the rapidly expanding multiple-dwelling market.

Call Hughes for Accident Insurance. We'd love to prove what we're saying. Give us a call and let us show you exactly

how a reliable and trouble free Hughes AML system can simplify your cable distribution. Contact us today. All you have to lose is down-time.

For more information on Hughes AML systems, write or call. Hughes microwave"


COMMUNICATIONS

P.O. Box 2999, Torrance, CA 90509, (213) 517-6233. After hours emergency service (213) 534-2170 In Canada Anixter-MicroSat Communications, 970 Brock Road South, Pickering, Ontario, Canada L1W 2A1, (416) 839-5182.



HUGHES HUGHES AIRCRAFT COMPANY

Microdyne Satellite TV Receiving Equipment. Nobody Does It Better.



That's because we've been the specialists in satellite TV receiving equipment since satellite TV began. And, our equipment has a well-earned reputation for performance and reliability. We have thousands of terminals installed world-wide.

So whether you want to install a complete new system or simply expand your existing one — Microdyne has a complete line of standard and proven satellite TV receiving equipment.

Like our new 1100 Block Down Converter/Down Converter Receiver System featuring down conversion at the antenna, allowing greater distance from the antenna to the head-end utilizing conventional CATV cables. Complete this system with Microdyne's 1000 LCM high quality, low-cost TV modulators that let you add channels at minimal cost. Fully tuneable Head-End Modulators are also available as a back-up for fixed frequency modulators.

Should you wish to expand your existing system, Microdyne offers the 1100 CSR — a local/remote fully tuneable receiver with automatic polarity switching at a price you'd expect to pay for a fixed frequency receiver.

Microdyne also offers a full line of durable, high performance fiberglass dish antennas. Our new Multi-Feed System allows you to receive a number of satellites with the same antenna. Where dish

antennas won't work — in areas of high microwave interference — we offer our highly selective conical horn reflector antenna — an industry exclusive.

Not only are Microdyne products exceptional, so are Microdyne people. We are responsive to customer needs. We stand behind these products with our 48 hour service policy. Our service depots provide 48 hour turn-around on all returned equipment, in or out of warranty.

We have the experience, the track record for reliability and performance plus the responsiveness you deserve as our customer.

Nobody does it better.

Microdyne Corporation

P.O. Box 7213 • Ocala, FL 32672 • (904) 687-4633 • TWX: 810-858-0307

that knows your business The computer company

Eastchester, NY 87 Main Street (914) 961-1613

Get Cable Vision Weekly

- ☐ Yes, send me CableVision once a week for 102 weeks (2 years) for \$106
- ☐ Send me 51 issues of CableVision (1 year) for \$59
- ☐ NO Sorry. I can't take advantage of the offer
- ☐ Bill Me
- ☐ Check if this is a renewal

(Outside USA add \$30.00 per year postage, \$30.00 per order processing fee. Colorado residents please add 31/2% sales tax.) Please fill out this entire card accurately for audit purposes! Thank you!

Date. Signature_ Company_

State / Zip_

Address -

Cable T.V. System Operators

- B: Cable T.V. Contractors and Consultants
- Pay Television Operator/Programmer/Staff Cable T.V. Investor/Financial Institution
- E: Cable T.V. Component Manufacturer/Distributor
- Microwave/Telephone Companies
- G: Broadcast T.V./Closed Circuit/AM & FM
- H: Educational T.V. Stations, Schools, Libraries
- I: Press/Newspapers/News Services
- Government Agencies-Federal/State/Local

Phone (

- K: Program Producers & Distributors
 L: DBS/MDS/STV Operations
 M: Law Firms/Legal Counsel/Attorneys
- N: Trade Associations/Institutions
- O: Satellite Master Antenna T.V. Operators
- V: Others (please specify)





NO POSTAGE **NECESSARY** IF MAILED IN THE UNITED STATES

C4CD3

BUSINESS REPLY CARD

FIRST CLASS PERMIT NO. 4095 EASTCHESTER, NY

POSTAGE WILL BE PAID BY ADDRESSEE

G + Z Systems, Inc. 187 Main Street Eastchester, NY 10707 Phone: (914) 961-1613

Call to know why you should own your own computer



COMMUNICATIONS-ENGINEERING DIGEST

- ☐ Yes, I'd like to subscribe to CED at the rate of \$26,00 for 1 year (12 issues).
- ☐ Yes, I'd like extra savings. Send me 2 years of CED for only \$43.00.
- □ No; Sorry, I can't take advantage of the offer.

Outside the USA: 1 yr.-\$64, 2 yrs.-\$81, 3 yrs-\$100.

US FUNDS ONLY!! Colorado residents add 31/2% sales tax.

Please circle one appropriate classification

- **CATV System Operators**
- **CATV Contractors and Consultants**
- C: Pay TV
- **CATV Investors** D:
- E: **CATV Component Manufacturers**
- Microwave & Telephone Companies
- T.V., A.M. & F.M. Broadcasters G:
- Educational TV Stations, Schools, Libraries
- Closed Circuit TV Users
- Financial Institutions, Government
- Program Producers or Distributors
- Others Allied in Field

Please fill out this entire card accurately for audit purposes! Thank you!

Name		Title			
Signature				Date	
Company					
Address		Phone _	_		
City			_ State _	Zip	
Chack analoged	CDill ma			•	C4CD3

□ Check enclosed

□Bill me



BUSINESS REPLY CARD

FIRST CLASS PERMIT NO. 422 DENVER, COLORADO


POSTAGE WILL BE PAID BY ADDRESSEE

CableVisi

Titsch Communications, Inc. P.O. Box 5727 TA Denver, Colorado 80217-9929

NO POSTAGE **NECESSARY** IF MAILED IN THE UNITED STATES

10707



187 Main Street Eastchester, NY

The computer company

SISPUS Subscription TV System

A Complete System For Managing TV Subscribers

The right computer, the right software-everything you need to reduce overhead, improve cash flow, reduce subscriber delinquency and solve other problems

- Costs far less than any other system
- · Provides more features than systems costing tens-of-thousands of dollars more



the computer company that knows your business.

(914) 961-1613

Please send me more information.

Company

Phone

4/83/CED



BUSINESS REPLY CARD

FIRST CLASS PERMIT NO. 422 DENVER, COLORADO

POSTAGE WILL BE PAID BY ADDRESSEE



Titsch Communications, Inc. P.O. Box 5727 TA Denver, Colorado 80217-9929

NO POSTAGE NECESSARY IF MAILED IN THE UNITED STATES



Here's the most cost-efficient system yet for measuring frequency response, gain, loss, and input/output return loss. It's only from Wavetek and costs much less than you'd expect.

With our new Bench Sweep System, gain, loss or return loss can be quickly determined by superimposing input and output traces on the Model 1905 Oscilloscope. Time-shared sweep and a set of matched cables (including a built-in cable in the reference channel) eliminate signal-matching problems and

errors caused by system drift. There is also a slope adjustment for each channel.

The signal source is Wavetek's Model 1081, with CW, ΔF , and full sweep modes from 1 to 1000 MHz. It has a digital readout with 1% display linearity, 75-ohm output and a marker system that generates markers at intervals of 1, 10, and/or 100 MHz.

The heart of the system is the Model 1076 Comparator. It features calibrated attenuators, sweep time-sharing, and a logarithmic detector that allows

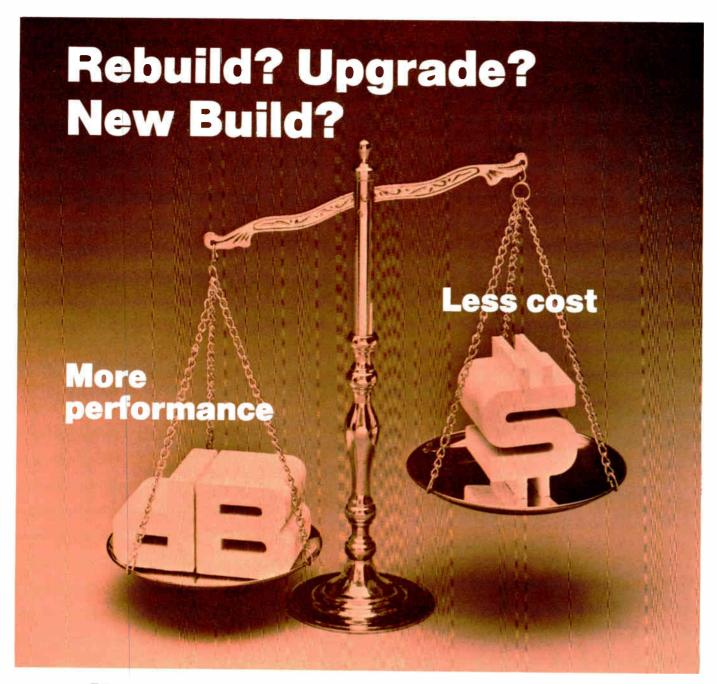
measurement of return loss to 40 dB. An RF Return Loss Bridge completes the system.

Call your representative for complete specifications and applications information. Wavetek Indiana, Inc., 5808 Churchman, P.O. Box 190, Beech Grove, IN 46107. Or call toll-free, 1-800-428-4424. In Indiana, call (317) 787-3332. TWX 810-341-3226.

WAVETEK



Cable TV Services, (214) 494-3348, TX,AK,LA,OK • CATV Services, (415) 651-4331, CA,OR,WA,AK,NV ComSe Sales, (404) 963-7870, GA,AL,NC,SC,TN,MS,FL • CWY Electronics, (317) 448-1611, IN,MI,WI,IA,IL,KY NCS Industries, Inc., (215) 657-4690, Wash.D.C.,MD,DE,E. PA,VA,S. NJ • Northern CATV, (315) 463-8433, NY,CT,RI,MA,VT,N. NJ,NH,ME



Feedforward does more for less.

Weighing the alternatives for rebuilding, upgrading, or building new plant? The complete line of Century III feedforward products will give you vastly improved performance at a lower cost per mile.

Compare performance.
Compare flexibility. Compare reliability. Feature for feature, Century III wins. Century III feedforward can expand your system all the way to 52 channels without respacing... and it will cost you less. In new builds, our feedforward trunk

amplifiers, bridgers and line extenders will greatly reduce the number of active devices required.

For flexible and economical solutions to your expansion or new build problems, call Century III today.
We'll show you how feedforward can improve performance and save you money.



CENTURY III ELECTRONICS INTERNATIONAL, INC.

The feedforward company

Headquarters, USA 610 NEPTUNE AVENUE BREA, CALIFORNIA 92621 PHONE (714) 671-2800

> Western U.S. 610 Neptune Ave., Brea, CA 92521 Phone (714) 671-2800

Eastern U.S. 530 Pleasantdale Business Center 4025 Pleasantdale Road, Atlanta, GA 30340 Phone: (404) 441-0411

Canada 1580 Rand Ave., Vancouver, B.C. V6P 3G2 Phone: (604) 263-0911, Telex: 04-55490

Europe Electro Service, N.V., Kleine Nieuwendijk 40 8-2800 Mechelen, Belgium, Phone: (015)20.95.75

People News

- ■F. Raymond McDevitt has been appointed senior vice president, technical operations for Warner Amex Cable Communications. In his new position, McDevitt will be responsible for engineering, purchasing, standards and practices and technical training. McDevitt joined Warner Amex in 1981 as vice president, technical operations. He previously was director of the fiberoptics laboratory of the electro-optical products division of International Telephone and Telegraph and served as program manager for engineering programs at the Harris Corp.
- ■John Rittenhouse has been named group vice president by RCA Corp. During his 25-year tenure with RCA, Rittenhouse most recently served (since February 1981) as division vice president and general manager for the RCA picture tube division in Lancaster, Pa. In his new position, Rittenhous will be responsible for RCA's government systems division, commercial communications systems division and for the RCA Service Co. In 1958, Rittenhouse joined RCA as an engineer in the company's applied research activity division and went on to earn his master's degree in electrical engineering as a member of the RCA graduate study program. In 1962, he was named leader in the electro-mechanics section of applied research. Since 1964, he has held various managerial and executive positions with the company. Among other programs he has managed for RCA are several programs at the government communications system including: Maroon Shield, a classified government program; recording equipment operations; and radio and transmission systems.
- ■Ray Truluck has joined Standard Communications Corp. as TVRO product manager. Truluck will have complete charge of all product and market planning. He will be based at the company headquarters; Carson, Calif. Truluck's former cable experience was as vice president and co-owner of a company that was founded to design and market home TVRO equipment.
- ■The Games Network has appointed three people to newly created executive positions within the company.

Steve Klein has been named executive vice president, research and development, for the company. Barry Megdal, Ph.D., has been elected to the position of vice president, engineering. According to

the company, Klein and Megdal have been credited with the development of the multifaceted TGN technology, which allows subscribers to play video games over cable TV systems, SMATV and MDS operations.

Jim Summers has been appointed vice president, program acquisitions. To date, he has, contracted over 1500 video game programs for use on the service. In his new position, Summers will be responsible for acquiring additional software, including learning programs and children's educational programs.

■ Tony Barclay has been appointed vice president, Southwest region for Anixter Communications. In his new post, Barclay will direct sales efforts to the cable TV and telephone industries in the Southwestern



United States. Formerly, manager of Anixter Communications' sales and distribution facility in Houston, Barclay has been with Anixter since 1973.

- ■George Mierisch recently joined Toner Cable Computer Systems as Western regional sales manager. Mierisch has 16 years of experience in the CATV industry and has worked for both Magnavox and Scientific-Atlanta. In his new post, he will be primarily responsible for the sale of Toner's Smart™ in-house computer systems to MSOs. Mierisch will be based in the Salt Lake City area and will have a regional office in Salt Lake City.
- ■William Coyle has been appointed vice president of operations for Warner Amex Cable of Dallas. As vice president, Coyle will be responsible for all customer service operations for the Dallas system, including business office, repair/service and installation activities. Coyle, a graduate of SMU's Edwin L. Cox School of Business, comes to Warner Amex from Xerox Corp., where he served for six years as office products branch manager and was responsible for office products sales and support services within a six-state area. Prior to his post with Xerox, he worked with Rockwell International and operated his own real estate development
- ■Computer Video Systems Inc. (CVS) has announced several organizational changes in its sales force for the com-

pany's COMPUVID product line. Among other organizational changes affecting sales representatives and their territories were the addition of two in-house sales managers for the company's Eastern and Western regional offices. Larry Salchow, formerly with DIP Inc., was named sales manager for the company's Eastern regional office, located in Atlanta. Bob Morgan, also formerly with DIP Inc., was elected as the company's Western regional sales manager. The CVS Western regional office is located in Lake Matthews, Calif.

- ■Paul Rozzini has been named vice president of Chyron Corp. by the company's board of directors. As corporate vice president, Rozzini will direct the company's expanding manufacturing operations. Rozzini joined Chyron in 1976 as director of operations of Systems Resources Corp., then a Chyron subsidiary that has since totally merged into Chyron. In June 1981, he became vice president in charge of manufacturing at Chyron's Telesystems Division. Prior to joining Chyron, Rozzini was manager of industrial and manufacturing engineering at Telephonics Corp. He also has worked for several electronics corporations based in Long Island, N.Y.
- The Disney Channel has made two additions to its staff: Peter Giambrone as manager of on-air operations and Joe Zsohar as manager of video tape operations.

Giambrone, a former manger of Warner Amex's quality assurance department, acquired more than three years of experience in program operations management while at Warner Amex Satellite Entertainment Co. Before assuming his post at Warner Amex, Giambrone worked in program management at Courier Cable of Buffalo, N.Y., now known as Cablescope. In his new post with The Disney Channel, Giambrone will be responsible for on-air operations and logs and will monitor programming for the company's new pay-TV service from an operational perspective.

Zsohar, The Disney Channel's new manager of videotape operations, was formerly associated with NBC-TV as a special service representative. While at NBC-TV, Zsohar was responsible for coordinating satellite and ground feeds, helped establish NBC's videotape library inventory control system in New York City and assisted in converting KNBC in Los Angeles to its present computer system.

Classifieds


BUSINESS DIRECTORY/PROFESSIONAL SERVICES

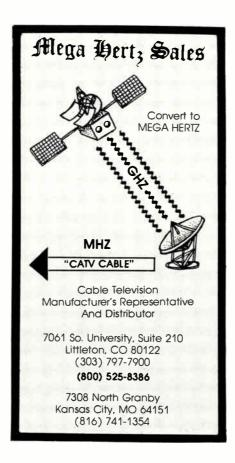
CATV DESIGN Since 1972

- Accurate Strand Maps
- Custom System Design
- Drafting (Let us redraw your old system maps)

References Available
Call for Quotes
"We pride ourselves on the integrity
of the finished product."

28 Eglin Parkway Ft. Walton Beach, FL 32548 (904) 244-1333





Address Blind Box replies to: (BOX NUMBER) c/o CABLEVISION P.O. Box 5727 T.A. Denver, CO 80217-9929





THE PROFESSIONAL CABLE PLACEMENT PEOPLE

Positions available with MSOs, Networks, Regional & Independent Operators, Coast to Coast.

All Levels of Management

Call or write in CONFIDENCE

FEE PAID

DAVID ALLEN

President, Cable Div.

"WE DON'T TALK CABLE, WE KNOW CABLE"

1259 Route 46 Parsippany, NJ 07054 201-263-3355

CATY EQUIPMENT REPAIRS

- Line & Distr Amplifiers
- Field Strength Meters
- Headend & CCTV Gear
- Fast Turnaround
- · Quality Workmanship
- Reasonable Rates

All repairs are unconditionally guaranteed For more information call collect



4505 D W ROSECRANS AVENUE HAWTHORNE CALIFORNIA 90250 213 675 3266



CATV UNDERGROUND CONTRACTOR
157 Seneca Creek • Buffalo, NY • 716-675-6661
• Specializing in Underground House Drops

 Also Trenching, Boring, Vibratory Plowing, Splicing, Pedestal and Vault Placing, and Risers

Complete Underground Service For Feeder and Trunk

CONVERTER CONTROL CORDS

FOR JERROLD & SYLVANIA
JERROLD

RSC & RSX Control Cord Part #651-166-11 \$3.25 JRX Control Cord W/DIN Plug #659-167-00 \$4.79 SYLVANIA

4041 Remote Cord Part #7382553-1 \$3.99

CALL BRAD FOR
QUALITY CONVERTER REPLACEMENT
PARTS

1-800-382-BRADBrad Cable Electronics, Inc.

1023 State Street Schenectady, New York 12304

Schenectady, New York 12304 518-382-8000 or 1-800-382-BRAD THE CONVERTER MARKETPLACETM



O. HOW CAN I RELAX?

A. LET THE LEADER IN SOLVING SUPPLY, EQUIPMENT AND SERVICE PROBLEMS HANDLE YOUR NEEDS.

ONE CALL TO CABLE X-CHANGE PUTS YOU ON LINE TO OUR IBM COMPUTERS WITH OVER 116,000 LISTINGS FROM MORE THAN 3200 SUPPLIERS OF GOODS AND SERVICES ACROSS THE UNITED STATES, CANADA AND MEXICO. REST ASSURED KNOWING YOU HAVE RECEIVED QUOTES FROM A FULL RANGE OF SOURCES FOR ITEMS, NEW AND USED AND SERVICES OF ALL TYPES.

FROM TERMINATORS TO COMPLETE TWO WAY SYSTEMS YOU CAN BUY, SELL OR TRADE IT TODAY IN CABLES MOST ECONOMICALLY ATTRACTIVE MARKETPLACE, CABLE X-CHANGE INC. HANDLES YOUR C.A.T.V. LOGISTICS SO YOU CAN RELAX.

CABLE X-CHANGE, INC.

P.O. BOX 8301 MESA, ARIZONA 85204 (602) 835-0605

PROGRAM HP85 HP86 HP87

Now being used by more than 20 designers. **Calculates**: tap values; DB levels at hi, lo and return frequencies; bill of materials and more.

Commands: insert-replace-delete-cheatand more.

Price: \$400.00-1st copy. \$200.00 ea.-additional copies. Return within 45 days for a full refund if not satisfied. Send check or MO or write to:

Interface Design 2430 So. 20th Street, Ste. #1 Phoenix, AZ 85034 (602) 254-8691

2-1978 TELSTA BUCKET TRUCKS \$13,900 EACH

Telsta SU-34
Aerial Buckets on
1978 Dodge 1-ton chassis.
Clean one-owner trucks.

AUTO WHOLESALERS

Hollidaysburg, PA 16648 (814) 696-4343



CABLE SPLICERS, INC.

Experienced with all types of cable, connectors, and equipment associated with modern cable systems; dual or single with institutional

Aerial or Underground

We do one job and

"We do one job and do it best."

> Contact: Steve Collini Rte. 1 Box 2004 Roscommon, MI 48653 (517) 821-5861

FOR SALE

AERIAL—BUCKET TRUCKS

Large selection of T40Bs and SU34 Telstas, Versalifts, Stelcos. New Stelco demo's. 29 ft. to 45 ft. working heights. Vans 30 ft. to 34 ft. Sales—Service—Rentals—Leasing Contact: Tom Barger—Gary Waldron UTILITY LINE EQUIPMENT INC. 36 Noble Ave., P.O. Box 5497 Roanoke, VA 24012

Personalized Earth Station Awards



Delight acquaintances in the cable industry with this personalized gift. Engraved brass nameplate on a genuine walnut base. This attractive piece is available in desk and wall models. Please inquire about quantity discounts and custom work.

T.D.A. 1424 Lake St. Evanston, Illinois 60201 312/864-2299



Place a classified ad in CABLEVISION and CED.

Call or write Marcia Larson for details. Titsch Communications, Inc., P.O. Box 5727 T. A., Denver, Colorado 80217 (303) 295-0900

EQUIPMENT FOR SALE

- 6- TEST Encoder Generators, Channel D.
- 1- TEST Pre-Emphasis Amplifier (PE), Channel D.
- 12,000-TEST Decoders, Channel D.

Tulsa Cable (918) 665-1990 Pat O'Kelley

AVANTEK LNA'S

In Stock: 120° — \$375.00 In Stock: 100° — \$479.00

Mega Hertz Sales 7061 South University, Suite #210 Littleton, CO 80122 (303) 797-7900 (800) 525-8386



USED AERIAL BUCKET TRUCKS

Most units completely rebuilt.
Specializing in CATV use.
Telsta SU34s and T40s Plus other makes and models.
(Call toll-free)
1-800-343-4614
Leo Le8lanc
(617) 893-3900
Colvins Inc. AERIAL TRUCKS
185 Prospect Street
Waltham, Mass. 02154
(Boston)

RKB CONVERTER REPAIR

518 North Neil Champaign, Illinois 61820

Repair is our only business. Professional Repair on all brands. Fast return.

Call or write for our rates today!

(217) 352-1272 (CALL COLLECT)


on the move?



3 KINDER

Please let us know. We wouldn't want you to miss a single issue. Affix your mailing label to the coupon below and give us your new address. Allow six weeks for processing. Send to Circulation Department, Titsch Communications, Inc., P.O. Box 5727 T.A., Denver Colorado 80217 or call (303) 573-1433.

Affix Label Here



BUSINESS DIRECTORY/EMPLOYMENT OPPORTUNITIES

J—RAND PERSONNEL, INC.

Recruiters for "Blue Chip" Industries Since 1964 2 Bethlehem Plaza Bethlehem, Pennsylvania 18018 (215) 867-4649

Satellite Engineers Transmission Engineers Microwave Engineers R F Systems Engineers Computer Engineers Communications Engineers Fiber Optics Engineers Technicians Systems Managers Manufacturing Engineers **Electronics Engineers** Chief Technicians

- National Listings in Cable Television & Communications Industries
 - Salaries open depending upon experience & education
 - Trainee to Top Management
 - · All Fees Paid By Employers ·

LOOKING TO CHANGE JOBS?????????

Then let the "State-Of-The-Arts" Experts help YOU! We have over 15 years expertise in successful placement of technical personnel. Chief Eng. 2 yrs + , large & small systems

many loc \$30-45K + car ++++

Chief Tech. FCC lic + headend exp to high \$20's K Director of Eng. BSEE. several loc . SOPEN Systems Eng BSEE 2 yrs CATV all sys all loc SSSSSSS Systems Mgr BSEE + sys exp several available \$OPEN

FOR INFORMATION CONCERNING THESE AND MANY MORE CALL LYN WILSON (713) 931-6085 **ENERGY SEARCH INC** PERSONNEL CONSULTANTS 6523 Inwood West

Houston, Texas 77088

ENGINEERING • MANAGEMENT TECHNICIANS • MARKETING SALES

(MSO or Equipment.)



Robin Squires

Cable Television Specialist 5031 South Ulster Suite 430 Denver, Colorado 80237 (303) 779-8890

HELP WANTED/BUSINESS DIRECTORY

ARE YOU READY TO MOVE UP?

Media General has openings for:

- Service Manager
- Installation Manager
- Apartment Installation Manager
- Warehouse Manager

Write to: Media General Cable of Fairfax Department 104 Chantilly, Virginia 22021

Attn: Bob Dattner (Fairfax is a suburb of Washington, D.C.) EOE

COMMUNICATION DESIGN ENGINEER

Degree in electronics engineering, physics, or equivalent education preferred. Must have at least 3 years experience in the design and/or operation of data communication networks. Experience in traffic analysis and network monitoring preferred. Knowledge of cable TV systems, fiber optics and/or local area networks would be a plus, as would knowledge of IBM. Good verbal and written skills a must. Send resume to:

M. Wheeler **Suite 2000** 260 Madison Ave. New York, NY 10016 or call: (212) 685-3715

Ad Index

Alpha Technologies	30
Anixter Communications	84
Antenna Development	74
Apple Store	
	57
	59
Ben Hughes	60
Bud Morrow	32
	41
	15
Cablebus Systems	39
	39 74
	44
Capscan	27
C-COR	37
Century III	66
Compucon, Inc 35	
Control Technology	54
Credit Protection	34
CWY Electronics 33	
Diamond Comm	
Di-Tech, Inc	20
Eagle Comtronics	83
Florida Automated Res 14	,21
General Cable	17
Gill Management	12
G & Z	22
Hooper & Son	57
Hughes Microwave	61
Ingersoll Ind.	76
Jerrold Elec.	. 4
Lectro Procuts	29
Lemco Tool Corp	36
Line-Ward	33
Linx	72
	47
Magnavox CATV	38
Microdyne Corp	
Pico	48
Pioneer Comm	
Ripley Co	58
RMS Electronics 40	
S.A.L. Comm.	
Sadelco	49
Sencore Elec 10	
Tele-Engineering	
Telewire Supply 2	,43
Times Fiber	
Time Mfg 28	,63
TOCOM, Inc 24-	25
Videotek	
Vitek	
Wavetek Indiana	
Wegener	
Weldone Trading	34
Zenith	-00

NEW TAPIN® CLIP ATTACHES COAX CABLE TO CONCRETE! SAVES TIME, EFFORT and MONEY!









NO MORE ANCHORS



NO MORE DRIVE RINGS & PINS



NO MORE WASTED PARTS

- NO NEED TO PRE-SPOT HOLES. Two tempered steel pins easily penetrate poured concrete, cinder blocks, mortar, bricks, hardwood floors and attach coax cable.
- ROUTE CABLE AS YOU INSTALL. Strain relief grip holds TAPIN® CLIP in position on cable while pins are driven and helps eliminate cable droop between fastening points.
- 8 SIZES—to fit all coax cable. Available in long pins for brick and stucco.

CONTACT THE DISTRIBUTOR NEAREST YOU



Centel Supply Company

A Centel Company 770 North Cotner Blvd. Post Office Box 5410 Lincoln, ME 68505 Telephone 402-467-5283 800-527-7443 Inside TX 800-442-9620



S.A.L. Cable Communications, Inc.

5 Hub Drive, Melville, NY 11747: 516-694-7110 or 800-845-9062 Allenta, GA: 404-981-0050 or. 800-241-0992 Indiamapois, IN: 317-244-2477 or. 800-428-3268 Los Angeles, CA: 213-341-9100: inside CA. 800-382-5618 Outside CA. 800-423-5463 Dellas, TX: 214-348-8811 or. 800-527-1225



Illinois Tool Works Inc. 195 Algonquin Road Des Plaines, IL 60016 Telephone 312-296-5469

Product News

C-COR LAN-100 amplifiers

C-COR Electronics has introduced a series of split-band amplifiers, designated the LAN-100 series, that were designed specifically for broadband local area network data systems. These amplifiers provide full-duplex data transmission over a 5-450 MHz bandwidth. The units also offer 35 dB forward gain and 30 dB reverse gain for data communications environments, such as high-rise office buildings with large amounts of flat loss, and for metropolitan area institutional networks where reverse signals are injected into a feeder cable. Other features of the amplifier include; a reverse bandpass of 5-112 MHz; a forward bandpass of 150-400 MHz capable of handling most LAN data transmission requirements; and housings that are made of sturdy, die-cast aluminum. In addition, housings can be installed indoors or outdoors and are fitted with both a silicone rubber gasket and a metal mesh gasket to protect against environmental contaminants and radio frequency interference. C-COR offers a three-year warranty on the LAN-100 amplifiers.

For more information, contact C-COR, (814) 238-2461.

Tektronix 1240 logic analyzer


The Design Automation Division of Tektronix Inc. has introduced its 1240 logical analyzer. The unit is intended to attain the same position in stand-alone logic analyzers as that pioneered by the firm's successful 465 Portable Oscilloscope—long considered the "industry standard" of 100 MHz scopes.

A card-modular mainframe, coupled with ROM and COMM packs, lets the user select the data acquisition channels and speeds, data analysis and communications interface support, with upgradability for future applications. The user can select the level of instrument functionality by choosing from four graduated levels of operation that take advantage of a touch-sensitive display with menu-driven, on-screen soft keys.

The 1240's proprietary "dual timebase" allows data to be acquired concurrently from two separate timebases while its triggering and software analysis tools are optimized for a broad spectrum of software debug problems.

The 1240 features a menu system with four levels of user-selectable operation.

The incorporation of soft keys on a touch-sensitive display eliminates the confusing array of multifunction keys found on the keyboards of competitive



C-COR LAN 100 split-band amplifiers

logic analyzers. The 1240's various functions are presented as rectangular graphic fields containing the menu label, each selectable by touching the appropriate area on the display. Each of the menus uses on-screen selection fields to perform certain operations unique to that display. By making maximum use of the on-screen selection fields, the number of keys on the keyboard has been kept to a minimum.

The 1240 mainframe accepts up to 4 data acquisition modules of two types: The 1240D1, with nine channels and acquisition speeds up to 100 MHz; and the 1240D2, with 18 channels and speeds up to 50 MHz. These modules can be configured in any combination. Up to 72 channels of data acquisition and speeds to 100 MHz can be supported.

Internally, a non-volatile, battery-



Tektronix 1240 logic analyzer

backed CMOS memory holds up to two complete instrument setups. Additionally, RAM packs act as external non-volatile memory to support mass storage of both instrument setups and reference memories—providing for more productive instrument use and facilitating transfer of tests from engineering to manufacturing and service.

For hardware debug, the 1240's triggering includes counters, timers, duration filters and glitch detection down to 5ns. A special auto-run mode aids in locating intermittent problems without continuous user attention.

Available in spring 1983, 1240 configurations range from \$7,500 to \$19,500. The 1240 weighs 26 lbs. and meets rugged MIL-T-28800C environmental Class 3 specifications.

For more information, contact Tektronix Inc., (800) 547-1512, in Oregon, (800) 452-1877.

Chyron Corp. announces new VP-2

The Video Cable Products Division of Chyron Corp. announced its intention to introduce the new Model VP-2 character and graphics generator at the 1983 NAB show.

The VP-2 is the second in the VP series of low cost, high resolution graphics generators. The VP-2 is a compact standalone unit, including a complete keyboard and micro disk drive for composing and storage. The VP-2 utilizes menus and a

CATV ENGINEERING SERVICES

The professional source for a successful cable system!

MAPPING: Urban, Suburban, Rural, As-Builts

DESIGN: Computer-Aided, Two-Way, Feed Forward, Multi-Unit, SMATV

MAKE-READY ENGINEERING: Pole & Conduit Applications, Surveys, Sketching

RESEARCH: Line Extension Surveys, Rebuild/Upgrade Analysis, Data-base

Corrections, House Counts

TAP AUDITS: Computer File Reconciliations, Trapping, Piracy Conversions,

Tagging



Call Tom Tetreault or Charles Brown at (302) 368-2436

CABLE SYSTEM SURVEY COMPANY
9A Peddler's Row • Newark, DE 19702

ANYWAY YOU LOOK AT IT...

ADM HAS YOUR ANTENNA!

AND YOUR TVRO SYSTEM.

Rapid delivery on ADM's superefficient 11-foot polar-mount antenna (includes remote controlled polarization rotation system as well!), plus, packages are available for complete systems including LNA, 24-channel tuneable receiver and cabling. Why wait in a long line when you can get the best, today!





A SUPER TVRO ANTENNA

SYSTEM. High-quality panelized aluminum 11-foot dish and steel polar mount. Dish weighs approximately 200 pounds, mount 265 pounds. Precision designed, easy installation, zinc chromate base primed and heavyduty white top finish. The rotating feed is standard! Easily shipped and installed. Choice openings for dealers and distributors.

Antenna Development & Manufacturing, Inc.

P.O. Box 1178, Poplar Bluff, MO 63901 (1-314-785-5988)

cursor for ease of operation.

Incorporating many features found on more costly and elaborate studio generators, the VP-2 offers 35 nanosecond resolution, a 512 color palette, six-font capacity and sophisticated capabilities for character edging, placement and graphics composition. An extensive library of fonts, as well as custom logos, are also available.

For more information, contact Chyron Corp., 265 Spagnoli Road, Melville, N.Y. 11747


Arvin/Diamond 450 MHz tap

Arvin/Diamond has announced the availability of a new 450 MHz directional tap. The new series 4600 tap features 5 MHz to 450 MHz bandpass capability combined with a new RFI gasket.

According to the company, the series 4600 tap is made of highly corrosion-resistant zinc alloy casting that is zinc chromated and painted with an epoxybased polyurethane paint. Extensive independent laboratory testing has shown this finish to be the most corrosion resistant available.

The new metal mesh/neoprene gasket offers enhanced RFI ingress and radiation protection. Laboratory testing and field usage have proven this gasket's ability to provide signal protection that surpasses the FCC requirements—typically in excess of -110dB.


For more information, contact Arvin/Diamond, (614) 756-9222.



Arvin/Diamond 450 MHz taps

Anritsu test signal analyzer

Anritsu America Inc. will introduce its most recent TV test signal analyzer, the MS349, at the April NAB Show in Las Vegas. The unit, which automatically analyzes TV test signal waveform distortion, can also be used for data processing, analysis of experimental data. record-keeping and other related purposes. Able to be used with the NTSC. PAL and SECAM systems, the MS349 can accommodate the FCC and CCIR test signals and display the measurement results. It also can be used for both insertion test signal (ITS) and full field test signal (FTS) measurements. In the ITS measurement, a test signal is inserted in the field-blanking intervals of TV signals. This method can be used in broadcasting and transmitting stations, microwave



Anritsu TV test signal analyzer

networks, coaxial networks and satellite networks.

In the FTS measurement, a test signal is transmitted in the full field of TV signals. According to the company, this method goes beyond the ITS capability and provides higher accuracy. The method can be used for measuring transmission characteristics in the repeater section of a long-distance network or for making adjustments and conducting performance tests on transmitting equipment, such as VTRs. The MS349 measuring ranges include: input level range of 0.5-2.0 V, peak-to-peak; input impedence of 75 ohms, unbalanced; signal-to-noise ratio of 65-30 dB; low frequency errors of 0-50 percent; color burst amplitude error of +40 percent; and sync transient of 0-50 percent. Deliveries are stock to 12 weeks, while single unit price is \$17,820.

For more information, contact Anritsu America Inc., (201) 568-3838.

Aetna fiberoptic coupler

Aetna Telecommunications Laboratories is offering a fiberoptic coupler that permits bidirectional communication over a single fiber. According to the company. the device, designated the ABD-50, reduces by 50 percent the amount of optical fiber needed to create a point-topoint communication system. Designed for use in CATV systems, local area networks and computer networks, the ABD-50 coupler is available with a premounted emitter and detector, which are factory mounted to obtain 45 microwatts of coupled power. Other features of the coupler include: a meter-long, gradedindex fiber pigtail of either 50/125 or 100/140 micron fiber; 0.25 A/W typical coupler responsitivity; 25 dB typical crosstalk; and a spectral half-line width of 35 nm and maximum forward bias current of 200 mA. In addition, the coupler's premounted emitter can achieve a peak wavelength of 820 nm and a response time of 3 ns. The unit weighs less than 25 grams, is fabricated in one piece for ruggedness and operates efficiently over a wide range of temperatures (from -20°C to +65°C). Prices for the couplers vary, depending on the quantity ordered.

For more information, contact Aetna Telecommunications Laboratories, (617) 366-0400.

Blonder-Tongue multitaps

Blonder-Tongue also has expanded its product line to include directional multitaps that have been designed for use in CATV and MATV systems. All of these taps have a wide frequency range of 5-400 MHz. The DMT model 4041 has two subscriber drop taps while the model 4042 has four. Both models are designed for messenger strand or pedestal mounting. All units have pressure-tight, weatherproof, heavy-duty aluminum cases and a seized center conductor post that, according to the company, can withstand over 100 lbs. of stress caused by thermal contraction. A counter-bore is tapered in all four entry ports to enable the connector gasket to sit perfectly inside the entry port. This allows the metal shoulder of the connector to make total metal-to-metal contact with the entry port, providing 100 percent RFI integrity.

For more information, contact Blonder-Tongue, (201) 679-4000.



Blonder-Tongue directional multitaps

General Optronics adds products

General Optronics Corp. has introduced three new products: a wideband analog fiberoptic transmission system, a series of passive optical couplers that use single mode fibers and a Gallium Arsenide Indium Phosphide Laser Diode.

Models Laserline 8000 and and Laserline 13000 are two versions of the company's newest wideband analog fiberoptic transmission system. Both units can operate at either .8um or 1.3um wavelengths and feature system bandwidths of more than 250 MHz, with corresponding distortion of less than 1 percent over the entire bandwidth. By utilizing a General Optronics laser diode that emits at either .8um or 1.3um wavelengths and a General Optronics PIN FET or APD receiver, both unit models provide a means of fiberoptic analog distribution that requires low noise and low distortion. In addition, laser performance is optimized by a unique peak limit circuit that maximizes linearity. Both models employ an AGC control, which utilizes a pilot tone transmitted independently of the analog information. This control allows link integrity to be maintained regardless of the signals transmitted and can transmit burst data now being used in local area networking. The AGC also can be defeated for operation in a manual gain control mode. According to the company, applications for the Laserlink 8000 and Laserlink 13000 include video trunk and distribution links; studio-to-transmitter links; broadband local area network systems; CATV; and high-speed instrumentation monitoring. Single quantity basic systems are priced at \$5,500 for Laserlink 8000, operating at .8um wavelengths, and \$10,500 for Laserlink 13000, operating at 1.3um wavelengths. Delivery is 6-10

General Optronics' passive optical couplers use single mode fibers, with excess loss below 2 dB. The basic coupler is a "2 in x 2 out" device that splits or combines optical signals and can be used in various fields of fiberoptic engineering. The couplers have fiber leads of one meter in length and are housed in a ruggedized package for use in industrial environments. The two models, GO-SMC8 and GO-SMC13, use single mode fibers with 5 and 9 micron diameter cores respectively for 0.8 and 1.3 micron operation. They can be ordered with a 1:1 splitting ratio or any other ratio up to 20:1. Both couplers can be used in distribution and wavelength division multiplexing. Single quantity prices for both models is \$1,250. Availability from stock to six weeks.

The new Gallium Arsenide Indium Phosphide Laser Diode, model GOLS 6300, has a single longitudinal mode spectral output and can be operated at room temperatures without the use of

Peltier-type thermal electric coolers. The laser features more than 7mW per facet optical power, has typical thresholds of less than 50 mA, operates at 1300nm and is offered in the standard General Optronics dual in-line package, which can be ordered as model GO-DIP 6300. It can be packaged with or without an optional thermal electric cooler and thermistor and with single or multimode fiber pigtails. Optical powers of better than 1 mW (core power) are available with optional single mode fiber pigtails of 5-9um core fiber. The company expects major markets for the model GOLS 6300 to be in long-haul or high-bandwidth telecommunications as well as in some optical sensor applications.

For more information, contact General Optronics Corp., 2 Olsen Avenue, Edison, N.J. 08820; (201) 549-9000.

New time-interval oscilloscope

Offering 50-picosecond accuracy and 10-picosecond resolution, the new Hewlett Packard 1726A time-interval oscilloscope can make fast, reliable timing measurements on complex, repetitive signals.

The HP 1726A combines counter and oscilloscope technologies. It has the viewing and measuring capabilities of a 275 MHz oscilloscope and the ease of a time-interval counter.

Designed to make precise timing

measurements, the HP 1726A uses a crystal-referenced time base (the counter-measurement technique) in conjunction with a CRT and stable triggering circuits (the oscilloscope-measurement technique).


This combination enables the HP 1726A to display the signal being tested as well as measure the designated interval with up to 50-picosecond accuracy.

According to the company, the HP 1726A's technology provides new capabilities, such as first-pulse measurements, with a repeatability characteristic of

+/-30 picoseconds. The HP 1726A's crystal-referenced time base also permits accurate timing measurements with the horizontal-sweep vernier out of calibration. This extends the useful measurement range by a factor of three.

The HP 1726A can be operated in two timing-measurement modes—the overlap mode and the triggered mode. Both operating modes incorporate time-interval averaging, which automatically is controlled through the MAIN TIME/DIV switch on the front panel.

For more information, contact Hewlett-Packard, (415) 857-1501.



Hewlett-Packard 1726A time-interval oscilloscope

Ingersoll Industries, Inc.

Experience includes construction in dual 400 MHz with extensive institutional cable.



Services include:


- Aerial Construction
- Underground Construction
- Splicing
- Servicing Continental U.S.



INGERSOLL INDUSTRIES, INC.

1145 NORTH GREENBAY ROAD LAKE FOREST, ILLINOIS 60045

PHONE: (312) 295-3200



FROM HANDS-ON TO HIGH TECH WITH CED

Find out where the technology's going. Read **CED** (Communications Engineering Digest), the monthly technical journal for the cable television and broadband communications industries. GET YOUR HANDS ON HIGH TECHNOLOGY. GET **CED** TODAY!

To order your subscription call or write our circulation department:

> Titsch Communications Inc. P.O. Box 5727-TA Denver, CO 80217 (303) 295-0900

AEP microminiature connectors

A newly released group of microminiature RF connectors, named the series 7000 microminiature RF connectors, are now available from Applied Engineering Products (AEP). According to the company, these connectors can mate with "Nanohex®-type units and have been manufactured for cable sizes ranging up to .110inch in diameter. Available with either nickel or gold plating, these connectors have a frequency range of DC to 12.4 GHz and can meet both short-and long-run requirements. The units are available in straight plug, right-angle plug, bulkhead jack, front- and rear-mount bulkhead and straight-and right-angle PC board mount configurations. According to AEP officials, the connectors meet special purpose requirements quickly and efficiently. Delivery for the Series 7000, based on run, is six to eight weeks.

For more information, contact Applied Engineering Products, (203) 387-5282.

Flat ribbon cable plugs, sockets


Samtec Inc. is offering color-coded cable plugs from 8 to 64 pin conductor sizes. These single or double end plugs, available with a female socket or with a male plug on one or more ends, come in twisted pair of flat ribbon cable versions. All connections are hand soldered, encapsulated and tested for continuity and shorts. Cable can exit from the top. side or the end of the plugs. Male plugs are G.F. Nylon UL rated 94V-0 with gold plated brass terminals. Female sockets have precision-machined lead sockets with heavy four-finger gold plated inner contacts. Body material is G.F. polyester UL rated 94V-0. Flat cable and twistedpair stranded is #26 awg, PVC insulation. Units are priced from \$1.67 each for 100 units.

For more information contact Samtec Inc., P.O. Box 1147, New Albany, Ind. 47150, (812) 944-6733.


3M tapes

3M's Telcomm Products Division is offering four Scotch brand telecommunication tapes contained in an introductorypriced kit. The tapes are specialized CATV tapes for use in a variety of insulating, sealing, repairing, color coding and related uses. Each kit includes 12 rolls of Scotch brand 88T vinyl plastic tape (1 inch x 36 feet); five rolls of Scotch brand LR linerless rubber tape (3/4 inch x 30 feet); one roll of Scotch brand LR linerless rubber tape (2 inch x 30 feet); one roll of Scotch brand VM vinyl mastic tape (11/2 inches x 20 feet); one roll of Scotch brand VM vinyl mastic tape (4 inches x 10 feet); and nine rolls of Scotch brand 35 vinyl plastic tape (1/2 inch x 20 feet) in nine different colors, including white, slate, yellow, orange, red, violet, blue, green and brown.

Scotch brand 88T vinyl plastic tape is



Applied Engineering's 7000 microminiature connectors



Samtec flat ribbon cable

formulated to meet industry insulation, wrapping and splicing needs. Its vinyl backing also permits the tape to stretch tightly over irregular surfaces, providing physical and electrical protection without puncturing or tearing. The LR linerless rubber tape is self-bonding, needs no adhesive, is highly stretchable and, according to the company, conforms closely to irregular surfaces for void-free permanent seals of insulation. Scotch brand VM vinyl mastic tape, which combines ruggedness and chemical resistance of vinyl film with a thick rubberbased mastic adhesive, is ideal for onthe-job preparation of protective coverings for damaged cable jacket repair.

For more information, contact 3M's Telcomm Products Division, Box 33600, 3M Center, St. Paul, Minn. 55144, (612) 733-9817.

The expandable "Challenger"

Intersat Corp. has unveiled an 11-foot expandable antenna, dubbed the "Challenger." Constructed of thermal compressed fiberglass, the "Challenger" is manufactured under exacting standards on a 3000-ton press and shaped into a perfect parabola. Through the addition of pre-manufactured extender panels, the "Challenger" can expand to 13 feet. The

antenna features an 11-foot diameter prime focus parabolic reflector, is comprised of eight easy-to-assemble sections, can withstand winds of 125 miles per hour and temperatures of -40 degrees (Farenheit) and can accommodate button hook and back splash feeds.

For more information, contact Intersat Corp., 2 Hood Drive, St. Peters, Mo. 63376, (800) 325-6122.


VSA teletext decoder

Videographic Systems of America (VSA) has announced the price and availability of its professional teletext decoder. Priced at \$1,375, the teletext decoder will be available in November 1983 and will operate on the NABTS standard. In November, VSA also plans to introduce teletext decoding boards for manufacturers to build into TV sets, settop adapters and addressable converters. The R-10 board, developed by VSA, will sell for \$561, in quantities of 1-5000, and for \$275, for quantities of over 10,000. It will operate on NABTS, with a 256 x 210 bit map display VLSI.

For more information, contact VSA-Videographic Systems of America, 520 Madison Ave., New York, N.Y. 10022, (212) 682-6300.

Portable test receiver model ESH2

The ESH2 is a test receiver designed by Polarad Electronics Inc. The receiver covers the frequency range from 9 kHz to 1 GHz and can be used for 50 ohm systems in the laboratory and in the field. According to the company, relative and absolute selective voltage measurements are possible even in the presence of many signals. Selective IF filters and lowsideband noise oscillators are used to achieve internal automatic calibration and high-quality receiver selectivity. In addition, four switch-selected IF bandwidths and test outputs simplify signal evaluation. The measurements that the unit can achieve include: low-level signals that are close to high-level signals: SSB two-tone measurements: spurious content or sideband noise measurements on signal generators;



Polarad Electronics ESHZ test receiver

intermodulation distortion measurements; and noise figure measurements. Appropriate accessory equipment extends the unit's applications to include field-strength and interference measurements. Weighing approximately 42 lbs., the ESH2 is compact enough for portable use.

For more information, contact Polarad Electronics Inc., 5 Delaware Drive, Lake Success, N.Y. 11042, (516) 328-1100.

Isolated AC power supply

A low-cost 0-150 volt, two amp continuous output isolated AC power supply has been introduced by the B&K Precision Test Instrument Product Group of Dynascan Corp. The power supply. designated the model 1653, features an isolation transformer, which eliminates shock hazard while servicing "hot chassis" equipment, and a variable AC power source from 0-150 volts with 2A continuous output. All voltage and current readings are displayed on an easy-toread, 31/2-inch over-range protected meter. Accuracy is ±5 percent full scale. Applications for the unit include: troubleshooting equipment that blows fuses at normal line voltage; performance testing at normal-, low- and high-line voltage; testing excessive or normal current drain in equipment against its electrical load specification. Available with a 38-page operation, application, service and maintenance manual, the model 1653 has a

suggested user price of \$165.

For more information, contact B&K Precision Test Instrument Product Group, 6460 West Cortland St., Chicago, III. 60635, (800) 641-4627.

Sencore price cut on model 5061

Sencore has announced a special limited price on its model SC61 waveform analyzer.

Due to the popularity of the SC61, Sencore has doubled its current manufacturing run of SC61s, which has reduced the cost of manufacturing per unit, and Sencore is passing on the savings.

For this limited production run the SC61 will be priced at \$2995, a \$280 savings.

According to the company, the model SC61 waveform analyzer is the first and only instrument to completely automate every conventional scope measurement for faster, more accurate waveform analysis than possible with conventional scopes. This includes a digital readout on both channels for PPV (industry exclusive), DCV on both channels (industry exclusive), frequency and time.

The automatic readout eliminates the time-consuming graticule counting and calculating for all of these conventional scope measurements. This total automatic readout is a Sencore exclusive. Other manufacturers provide scopes with digital readout for some, but not all of these conventional scope readings,

Sola Power Supplies

In stock and available immediately!



- 1. 60/30 volts @ 12 amps
- 2. Fault indicator light
- 3. Short circuit and overload
- 4. Pole or cross-arm mounting
- 5. Combination input circuit breaker and on/off switch
- 6. All aluminum case
- 7. Auxiliary AC convenience outlet
- 8. Input: 85-130 VAC, 60 Hz.

Serving you for 25 years . . .

405 North Earl Avenue Lafayette, Indiana 47904

Call Toll Free 800-428-7596 (Indiana 800-382-7526



INTS INTS PRINTS REPRINTS REPRINTS

Reprints of articles about you, your company or your segment of the industry can be a valuable sales, advertising, marketing, public relations and recruiting tool. They can be used as an excellent promotional piece at conventions and should be used to inform your clients and potential customers about the activities of your company. For information call or write:

Donna Briggs, Customer Service Department Titsch Communications, Inc. 101 Park Avenue, Fourth Floor New York, New York 10178 (212) 661-7410 thereby requiring the user to count graticules for at least one of these measurements

All measurements are made through one probe, available on both channels, eliminating any extra time-consuming lead hookup. PPV, time and I/time are also featured for any waveform section using a variable bar called "delta measurements."

Sencore guarantees that if the added speed and accuracy of the SC61 waveform analyzer does not at least double your testing and troubleshooting productivity during the first 30 days, the instrument may be returned for a full refund, including freight both ways.

For more information on the SC61, contact Sencore, (800) 843-3338.



Sencore waveform analyzer

Augat has new data link, scribes

Augat Fiberoptics has announced the release of its new M25 data link. The M25 system can transmit digital data at rates from DC to a minimum of 25 Mb/s with a bit error rate (BER) of less than 10⁻⁹ With a 16 dB system loss budget, transmission lengths greater than 2 km can be obtained. As an added feature, the M25 can transmit simultaneously an analog signal up to 10 kHz.

Two connector systems are offered, including Augat's DSC, which is designed to meet newly proposed EIA standards.

Pricing for the M25 data link, less cable, is \$259 in 100s. Delivery is four weeks.

Augat also has introduced two new diamond tip scribes. These scribes provide an economical tool for quick fiber end preparation. The scribing surfaces are made of selected industrial grade natural diamond, which is then ground and lapped to provide a well-defined extremely hard tip. This tip is mounted in a convenient pen-style durable holder.

Two tip styles are offered: conicalshaped, 698-SC-T401 and wedge-shaped, 698-SC-T402. Scribes are color-coded for quick reference and are supplied with plastic covers for protecting the tip. Prices are \$44.40 for the conical and \$68.80 for the wedge.

For more information, contact Augat Fiberoptics, (617) 222-2202.

Large core NA "data" fiber

A new large-core, high NA, graded index optical fiber for the data market is now available from Valtec. Designated the LC10, the new fiber features a 100 micron core, a nominal numerical aperture of 0.25 and less than 3.5 dB/km attenuation and up to 400 MHz-km bandwidth at 850nm. Valtec is offering the new fiber designed for use at either the short (850nm) or long (1300nm) wavelengths.

Valtec offers simplex, duplex and multichannel data cables with the LC10 fiber. According to the company, LC10 fiber is ideally employed in long distance applications. Furthermore, the large core and high NA of LC10 fiber allow for the use of inexpensive light sources and detectors.

LC10 fiber specifications are highlighted in a new data sheet available from Valtec.

For more information, contact Valtec, (617) 835-6082.

Parsons walk-along trencher

Parsons Co. has unveiled the T-19, a steerable walk-behind trencher. The trencher was designed for the rental and light construction markets. Its features include a 18 HP Wisconsin TJD engine, a full-circle front caster wheel for maneuverability, hydraulic traction drive and a hydraulic boom lift. Options include a backfill blade, a boring unit and a crumber attachment. According to the company, the T-19 also has a special feature, a 35-inch width for backyard gates.

For more information, contact Parsons Co., P.O. Box 25309, Milwaukee, Wis., 53225, (414) 781-8900.

New low-cost up/down converter

A fully synthesized up/down converter that permits easy selection of transponders for use with C-band satellites is being introduced by TELSAT Corp. of Houston. According to the company, the low cost model SC1010 features compact packaging and microstrip/modular construction for increased reliability, reduced spares and fewer interconnections. An oven-stabilized crystal oscillator provides exceptional frequency stability and lowphase noise. This converter allows up to three channel operation without external power dividers and, according to the company, is intended for use in SCPC or other demanding satellite communication

For more information, contact TELSAT Corp., (713) 270-0081.

Proof of performance program

SBM Communications has developed a computer program that, according to the company, presents the very latest in state-of-the-art system proof of performance, balancing, sweeping and trouble-shooting.

The copyrighted computer program automatically measures and plots the following system parameters and provides a hard copy with a calibrated bar graph for each location.

- Video levels
- Audio levels
- Hum modulation
- Signal to noise
- ■Frequency up to 450 MHz

This program offers a foolproof method to provide a printed readout for your FCC file and complete readout of all amplifers for technicians. A technician cannot "fudge" the results because the procedure is fully automatic.

For more information, contact SBM Communications, (616) 345-0109.



Parsons T-19 steerable trencher

STS satellite video modulator

Satellite Transmission Systems Inc. (STS) has developed a new satellite video modulator for either broadcast and CATV program origination or video teleconferencing purposes. For use with STS synthesized-agile up converters (C or Ku bands), this modulator, the STS model MOD 702, features local or remote switching of 525 line/60 Hz or 625 line/50 Hz video format. It is adjustable for full- or half-transponder video (70 MHz IF output) bandwidths of 36 or 17.5 MHz. Modulator frequency is automatic-phase controlled (APC). According to the company, a new IF filter design reduces delay-amplitude ripple while providing low-delay distortion noise. The MOD 702 accepts standard IV peak-to-peak video signals and can accommodate single, dual or stereo audio, as well as digital subcarrier input formats, which are externally modulated above the video. Primary power input is single phase 115 or 230 VAC, with low power consumption of 25 VA nominal. In addition, the unit contains extensive builtin test equipment (BITE), with relay contact and RS422 data interfaces for compatibility with analog or digital monitor and control systems. Reaching a total height of 31/2-inches, the unit is constructed according to a modular slidedrawer design, which simplifies maintenance and servicing. This design also enables the unit to be mounted in standard 19-inch racks or cabinets. A video input bandpass filter is available as an option.

For more information, contact Satellite Transmission Systems Inc., (516) 231-1919.

Apollo Q-1

National Microtech Inc. has announced the addition of the Apollo Q-1 satellite receiver and down converter to its product line.

According to the company, the Apollo Q-1 satellite receiver/down converter is an outstanding mid-priced receiver.

It features push-button transponder selection, automatic polarity control, an audio IN signal strength meter display and a built-in modulator. It is packaged in a wood-grain cabinet with a black anodized face plate. A separate down converter with an integral LNA power block completes the package.

For more information, contact National Microtech, (800) 647-6144.

Telpar CTI-180

The CTI-180 is a color character text generator from Telpar Inc.. which the company claims, can adapt to any TV system. Equipped with 16 pages of standard text, the unit comes with 32-, 48- and 64-page capacity options. Text is entered into the system via a standard typewriter keyboard. This keyboard has special function keys for color selection, cursor control, centering, character



The MOD 702 video modulator



The Apollo Q1 satellite receiver

flashing, size selection and underlining. Text and backgrounds can be comprised of any combination of eight colors: red, green, yellow, blue, magenta, cyan, black and white. While the user has a choice of 15 lines of 32 characters or seven lines of 16 characters, the last lines of both options display the day, date and time of day. The unit is easily installed and easy to use and, through the use of a modulator, can be made to operate on ordinary TV.

For more information, contact Telpar Inc., 4132 Billy Mitchell Road, Addison, Tex. 75001, (214) 233-6631.

Blonder-Tongue trunkline splitters

Blonder-Tongue Laboratories Inc. has announced the availability of a new line of CATV-type trunkline splitters. The TLS series of power passing, directional couplers feature a wide frequency range (5-400 MHz) and, according to the company, offer excellent backmatch at the tap port, which makes them ideal for two-way CATV systems while meeting FCC radiation standards.

TLS's are versatile, permitting pedestal or messenger strand mounting. They are constructed with a heavy gauge cast aluminum housing with an acrylic based finish for added anti-corrosion protection.

All TLS's have a tapered counter-bore in all entry ports so that the connector

gaskets sits perfectly inside the entry port. This allows the metal shoulder of the connector to make total metal to metal contact with the entry port, providing 100 percent RFI integrity. The seized center conductor posts can withstand over 100 PSI stress caused by thermal contraction.

For more information, contact Blonder-Tongue, (201) 679-4000.

TFT receive/transmit system

TFT Inc. has announced the availability of a new satellite receiver/transmitter remote control and status monitoring system. The TFT 8350 system provides 24-channel control and verification BCD interfaces to two or more satellite receivers and earth station facilities, as well as alarm status monitoring of the satellite receivers. The input and output interface are TTL logic.

Additional features of the new system include optional EPROM 24 line personality modules with binary interface for frequency synthesized equipment, built-in data modems for transmission between the satellite earth station and control point via 3 kHz bandwidth phone lines or bidirectional radio links. External autodial/auto-answer equipment is available as an option. Initial delivery of the 8350 systems is scheduled for May 1983 at a basic price of \$2950 per system.

For more information, contact TFT Inc., (408) 727-7272.

RMS 450 MHz WORKS

The unitap 450 MHz Series



RMS CATY DIVISION

TELEPHONE OR WRITE FOR IMMEDIATE DELIVERY

RMS ELECTRONICS, INC./CATV DIVISION 50 ANTIN PLACE, BRONX, N.Y. 10462

WESTERN OPERATIONS:

2901 Garry Ave . Santa Ana, Calif 92704 • (714) 662 1041 CALL COLLECT

TOLL FREE (800) 223-8312

(Continental U.S.A., Puerto Rico, Virgin Islands) (212) 892-1000 Call Collect (New York State)

Copyright 1981 RMS Electronics, Inc.

In Orbit

ignal	Day	Start/ Stop	Alert Tone	Trans- ponder	Signal	Day	Start/ Stop	Alert Tone	Trans ponde
atcom 31	R				The Movie Channel		24 hrs.	None	
SCN-The earning Channel	Weekdays	6 a m /4 p m	192*/#	16	Modern Satellite Network	Weekdays	10 am /1 pm	243°/# 421°/#	2
		6 a m 1 p m	n 311*#	1	MTV: Music Television		24 hrs.	None	*
RTS	Daily	9 pm /12 an	(E.C.M) 519* /#(P)	'	National Jewish Television	Sundays	1 p.m./4 p.m.	None	
able Health Network		24 hrs	361*/#	17	Nickelodeon	Daily	8 p.m /9 p.m	311°/# (E,M,C)	
BN		24 hrs	None	8	۵			519*/# (P)	
nemax		24 hrs	None	20 (E,C) 23 (M,P)	PTL		24 hrs.	None	h.
NN		24 hrs	024*/=	14		Weekdays	4 a.m./8 p.m.	None	40.45
NN Headline News		24 hrs	635°/# 54,1°/#	, 15	Showtime		24 hrs	576°/#	12 (E 10 (M
-SPAN		24 hrs	195*/#	19	Spotlight		24 hrs.	None	
sytime	Weekdays	1 pm./5 pm		22	USA Blackout Network		O/V after 5 p.m.	295*#	
SPN		24 hrs	048*/#	7	USA Cable Network		24 hrs.	438*/#	
ernal World	Daily	8 pm /12 pm		18	WGN ·		24 hrs.	None	
elevision Network		F P			WTBS		24 hrs.	None	
во		24 hrs	Program 729° # Scramble	24 (E,C) 13, 22 (M,P)	Satcom 4		24 hrs.	None	
	1		835*/# Duplication 940*/#		The American Network	Daily	5 p.m./5 a m.	None	
TN Plus									
i it Flus	Daily	4 pm /4 am	207*/#	16	BizNet	Weekdays	9 a m./2 p.m.	None	
1		*	s Satellites	16	BizNet Bravo	Weekdays Daily	9 a m./2 p.m. 8 p m./6 a m	None None	
Major	Comm	unications North Am	s Satellites nerica	16	Bravo The Entertainment	•			
Major S Location:	Comm	unications North Am	s Satellites	16	Bravo The Entertainment Channel	Daily	8 p m./6 a m 24 hrs	None None	
Major	Comm	unications North Am	s Satellites nerica	16	Bravo The Entertainment	•	8 p m. /6 a m	None None 729*/#	
Major Cocation: Degrees West Longitude	Comm	unication North Am S	s Satellites nerica atellite uture	3)	Bravo The Entertainment Channel	Daily Mon-Fri Saturday	8 p m./6 a m 24 hrs 5 30 a.m /12 p m. 6 30 a.m /5 20 a.m	None None 729*/#	
Major Cocation: Degrees West Longitude	Comm	unications North Am S Fu	s Satellites nerica atellite iture it com 2R (Dec. 8 uthern Pacific-2 (alaxy-2 (Mid 84)	3) Oct. 84)**	Bravo The Entertainment Channel HBO	Daily Mon-Fri Saturday	8 p m./6 a m 24 hrs 5 30 a.m /12 p m. 6 30 a.m /5 20 a m 6 15 a.m /1 a.m.	None None 729*/#	
Major Cocation: Degrees West Longitude 66 70 74 79 83	Present Satcom-4	unications North Am S Fu Sa So Ga Ad	s Satellites nerica atellite iture It com 2R (Dec. 8 uthern Pacific-2 (alaxy-2 (Mid 84) lyanced Westar-2	3) Oct. 84)**	Bravo The Entertainment Channel HBO The Playboy Channel National Christian Network Trinity	Daily Mon-Fri Saturday	8 p m./6 a m 24 hrs 5 30 a.m /12 p m. 6 30 a.m /5 20 a.m 6 15 a.m /1 a.m. 8 p m./6 a.m	None None 729*/#	
Location: Degrees West Longitude 66 70 74 79 83 87 91	Present Satcom-4 Comstar- Westar-3	unication: North Am S Fu Sa So Ga Ad D3 Te	s Satellites nerica atellite iture it com 2R (Dec. 8 uthern Pacific-2 (alaxy-2 (Mid 84)	3) Oct. 84)** ** (Mid 83)	Bravo The Entertainment Channel HBO The Playboy Channel National Christian Network Trinity Broadcasting Network	Daily Mon-Fri Saturday	8 p m./6 a m 24 hrs 5 30 a.m /12 p m. 6 30 a.m /5 20 a.m 6 15 a.m /1 a.m. 8 p m./6 a.m 6 a m /8 p.m	None None 729*/#	
Major Cocation: Degrees West Longitude 66 70 74 79 83 87 91 94 95	Present Satcom-4 Comstar-1 Westar-3 SBS-3** Comstar-1	unications North Am S Fu Sa Sa Ga Ad Ad Ad	s Satellites nerica atellite iture t com 2R (Dec. 8 uthern Pacific-2 (alaxy-2 (Mid 84) lvanced Westar-2	3) Oct. 84)** ** (Mid 83)	Bravo The Entertainment Channel HBO The Playboy Channel National Christian Network Trinity Broadcasting Network Westar 4	Mon-Fri Saturday Sunday	8 p m./6 a m 24 hrs 5 30 a.m /12 p m. 6 30 a.m /5 20 a.m 6 15 a.m /1 a.m. 8 p m./6 a.m 6 a m /8 p.m 24 hrs	None None 729*/#	
Major Cocation: Degrees West Longitude 66 70 74 79 83 87 91 94	Present Satcom-4 Comstar-1 Westar-3 SBS-3**	unications North Am S Fu Sa Sa Ga Ad Ad Ad	s Satellites nerica atellite tture It com 2R (Dec. 8 buthern Pacific-2 (alaxy-2 (Mid 84) lvanced Westar-2 blstar-2 (1984) lvanced Westar-1	3) Oct. 84)** ** (Mid 83)	Bravo The Entertainment Channel HBO The Playboy Channel National Christian Network Trinity Broadcasting Network Westar 4 Eros	Mon-Fri Saturday Sunday	8 p m./6 a m 24 hrs 5 30 a.m /12 p m. 6 30 a.m /5 20 a.m 6 15 a.m /1 a.m. 8 p m./6 a.m 6 a m /8 p.m 24 hrs	None 729*/# 073*/# None	
Major Cocation: Degrees West Longitude 66 70 74 79 83 87 91 94 95 97	Present Satcom-4 Comstar-1 Westar-3 SBS-3** Comstar-1 SBS-2*	Sa Sa Sa Ad D2 & D1 Te	s Satellites nerica atellite iture it com 2R (Dec. 8 iuthern Pacific-2 (alaxy-2 (Mid 84) lvanced Westar-2 elstar-2 (1984) lvanced Westar-1 listar-1 (Mid 83)	3) Oct. 84)** ** (Mid 83)	Bravo The Entertainment Channel HBO The Playboy Channel National Christian Network Trinity Broadcasting Network Westar 4	Mon-Fri Saturday Sunday	8 p m./6 a m 24 hrs 5 30 a.m /12 p m. 6 30 a.m /5 20 a.m 6 15 a.m /1 a.m. 8 p m./6 a.m 6 a m /8 p.m 24 hrs	None None 729*/#	
Major Location: Degrees West Longitude 66 70 74 79 83 87 91 94 95 97 99 100 100 103 104.5	Present Satcom-4 Comstar-1 Westar-3 SBS-3* Comstar-1 SBS-2* Westar-4	Sa So Ga Ad D2 & D1 Te	s Satellites nerica atellite tture It com 2R (Dec. 8 buthern Pacific-2 (alaxy-2 (Mid 84) lvanced Westar-2 blstar-2 (1984) lvanced Westar-1	3) Oct. 84)** ** (Mid 83)	Bravo The Entertainment Channel HBO The Playboy Channel National Christian Network Trinity Broadcasting Network Westar 4 Eros Financial News	Mon-Fri Saturday Sunday Thurs-Sat Weekdays	8 p m./6 a m 24 hrs 5 30 a.m /12 p m. 6 30 a.m /5 20 a m 6 15 a.m /1 a.m. 8 p m./6 a.m 6 a m /8 p.m 24 hrs 11 p.m /2 a m. 10 a m./5 p m 4 p.m /4 a.m.	None 729*/# 073*/# None	
Major Cocation: Degrees West Longitude 66 70 74 79 83 87 91 94 95 97 99 100 103 104.5 106 108.5	Present Satcom-4 Comstar-1 Westar-3 SBS-2* Westar-4 SES-1*	Sa So Ga Ad D2 & D1 Te	s Satellites nerica atellite it com 2R (Dec. 8 uthern Pacific-2 (alaxy-2 (Mid 84) livanced Westar-2 listar-2 (1984) vanced Westar-1 listar-1 (Mid 83)	3) Oct. 84)** ** (Mid 83)	Bravo The Entertainment Channel HBO The Playboy Channel National Christian Network Trinity Broadcasting Network Westar 4 Eros Financial News Network	Mon-Fri Saturday Sunday Thurs-Sat Weekdays Weekdays Weekdays	8 p m./6 a m 24 hrs 5 30 a.m /12 p m. 6 30 a.m /5 20 a m 6 15 a.m /1 a.m. 8 p m./6 a.m 6 a m /8 p.m 24 hrs 11 p.m /2 a m. 10 a m./5 p m 4 p.m /4 a.m. 24 hrs. 8 p.m /4 a.m.	None 729*/# 073*/# None	
Major Location: Degrees West Longitude 66 70 74 79 83 87 91 94 95 97 99 100 103 104.5 106 108.5 109 114	Present Satcom-4 Comstar-1 Westar-3 SBS-2* Comstar-1 SBS-2* Westar-4 SES-1* Anik D-1 Anik C-1	Sa Sa Ad Ad D2 & D1 Te	s Satellites nerica atellite It com 2R (Dec. 8 Iture It com 2R (Dec. 8 Iture) Iture It com 2R (Dec. 8 Iture) Iture	3) Oct. 84)** ** (Mid 83)	Bravo The Entertainment Channel HBO The Playboy Channel National Christian Network Trinity Broadcasting Network Westar 4 Eros Financial News Network GalaVision SelecTV	Mon-Fri Saturday Sunday Thurs-Sat Weekdays Weekdays Weekdays	8 p m./6 a m 24 hrs 5 30 a.m /12 p m. 6 30 a.m /5 20 a.m 6 15 a.m /1 a.m. 8 p m./6 a.m 6 a m /8 p.m 24 hrs 11 p.m /2 a m. 10 a m./5 p m 4 p.m /4 a.m. 2 hrs. 8 p.m /4 a.m. 2 p m./4 a.m.	None 729*/# 073*/# None 975*/# 738*/#	
Major Location: Degrees West Longitude 66 70 74 79 83 87 91 94 95 97 99 100 103 104.5 106 108.5 109 114 116 117.5	Present Satcom-4 Comstar-1 Westar-3 SBS-3** Comstar-1 SBS-2* Westar-4 SES-1* Anik D-1 Anik C-1 Anik B** Anik A-3 Anik C-3	D3 Te Ad An	s Satellites nerica atellite ture t com 2R (Dec. 8 uthern Pacific-2 (alaxy-2 (Mid 84) lvanced Westar-2 elstar-2 (1984) lvanced Westar-1 elstar-1 (Mid 83) FE-1* (1984) FE-2* (1984) lik D-2 (1984) lik C-2 (Mid 83)	3) Oct. 84)** ** (Mid 83)	Bravo The Entertainment Channel HBO The Playboy Channel National Christian Network Trinity Broadcasting Network Westar 4 Eros Financial News Network GalaVision SelecTV SIN	Mon-Fri Saturday Sunday Thurs-Sat Weekdays Weekdays Weekdays	8 p m./6 a m 24 hrs 5 30 a.m /12 p m. 6 30 a.m /5 20 a.m 6 15 a.m /1 a.m. 8 p m./6 a.m 6 a m /8 p.m 24 hrs 11 p.m /2 a m. 10 a m./5 p m 4 p.m /4 a.m. 24 hrs. 8 p.m /4 a.m. 2 p m /4 a.m.	None 729*/# 073*/# None 975*/# 738*/#	
Major Location: Degrees West Longitude 66 70 74 79 83 87 91 94 95 97 100 103 104.5 106 108.5 109 114 116 117.5 119 123	Present Satcom-4 Comstar-1 Westar-3 SBS-3** Comstar-1 SBS-2* Westar-4 SES-1* Anik D-1 Anik C-1 Anik A-3	D3 Te Ad An	s Satellites nerica atellite It com 2R (Dec. 8 Iture It com 2R (Dec. 8 Iture) Iture It com 2R (Dec. 8 Iture) Iture	3) Oct. 84)** ** (Mid 83)	Bravo The Entertainment Channel HBO The Playboy Channel National Christian Network Trinity Broadcasting Network Westar 4 Eros Financial News Network GalaVision SelecTV SIN SPN	Mon-Fri Saturday Sunday Thurs-Sat Weekdays Weekdays Weekdays	8 p m./6 a m 24 hrs 5 30 a.m /12 p m. 6 30 a.m /5 20 a.m 6 15 a.m /1 a.m. 8 p m./6 a.m 6 a m /8 p.m 24 hrs 11 p.m /2 a m. 10 a m./5 p m 4 p.m /4 a.m. 2 hrs. 8 p.m /4 a.m. 2 p m./4 a.m.	None 729*/# 073*/# None 975*/# 738*/#	
Major Location: Degrees West Longitude 66 70 74 79 83 87 91 94 95 100 103 104.5 106 108.5 109 114 116 117.5 119 123 123 123.5 127	Present Satcom-4 Comstar-1 Westar-3 SBS-3** Comstar-1 SBS-2* Westar-4 SES-1* Anik D-1 Anik C-1 Anik A-3 Anik C-3 Satcom-2 Westar-5 Westar-5 Comstar-1 Comstar-1 Comstar-1 Comstar-1 Comstar-1 Comstar-1	Unication: North Am S Fu Sa Sa Sa Ga Ad D3 Te Ad D2 & D1 Te G1 G1 An An So D4 Te	s Satellites nerica atellite ture t com 2R (Dec. 8 uthern Pacific-2 (alaxy-2 (Mid 84) lvanced Westar-2 elstar-2 (1984) lvanced Westar-1 elstar-1 (Mid 83) FE-1* (1984) FE-2* (1984) lik D-2 (1984) lik C-2 (Mid 83)	3) Oct. 84)** ** (Mid 83)	Bravo The Entertainment Channel HBO The Playboy Channel National Christian Network Trinity Broadcasting Network Westar 4 Eros Financial News Network GalaVision SelecTV SIN SPN Westar 5	Mon-Fri Saturday Sunday Thurs-Sat Weekdays Weekdays Weekdays Weekdays Weekdays Weekdays	8 p m./6 a m 24 hrs 5 30 a.m /12 p m. 6 30 a.m /5 20 a.m 6 15 a.m /1 a.m. 8 p m./6 a.m 6 a m /8 p.m 24 hrs 11 p.m /2 a m. 10 a m./5 p m 4 p.m /4 a.m. 24 hrs. 8 p.m /4 a.m. 2 p m /4 a.m. 24 hrs.	None None 729*/# 073*/# None 975*/# 738*/#	
Major Location: Degrees West Longitude 66 70 74 79 83 87 91 94 95 97 100 103 104.5 106 108.5 109 114 116 117.5 119 123 123.5 127 131 135	Present Satcom-4 Comstar-1 Westar-3 SBS-3 Comstar-1 SBS-2 Westar-4 SES-1 Anik D-1 Anik C-1 Anik A-3 Anik C-3 Satcom-2 Westar-5 Westar 2 Comstar-1 Satcom-3	Unication: North Am S Fu Sa Soo Ga Ad Ad D2 & D1 Te GT GT An An So Te An Ga	s Satellites nerica atellite It com 2R (Dec. 8 uthern Pacific-2 (alaxy-2 (Mid 84) lyanced Westar-2 Ilstar-2 (1984) lyanced Westar-1 Ilstar-1 (Mid 83) FE-1* (1984) FE-2* (1984) Ilst D-2 (1984) Ilst D-2 (Mid 83) uthern Pacific-1 (3) Oct. 84)** ** (Mid 83)	Bravo The Entertainment Channel HBO The Playboy Channel National Christian Network Trinity Broadcasting Network Westar 4 Eros Financial News Network GalaVision SelecTV SIN SPN Westar 5 BET	Mon-Fri Saturday Sunday Thurs-Sat Weekdays Weekdays Weekdays Weekends Daily	8 p m./6 a m 24 hrs 5 30 a.m /12 p m. 6 30 a.m /5 20 a.m 6 15 a.m /1 a.m. 8 p m./6 a.m 6 a m /8 p.m 24 hrs 11 p.m /2 a m. 10 a m./5 p m 4 p.m /4 a.m. 24 hrs. 8 p.m /4 a.m. 24 hrs. 24 hrs. 8 p.m /2 a m.	None None 729'/# 073'/# None 975'/# 738'/# None 429'/#	
Major Location: Degrees West Longitude 66 70 74 79 83 87 91 94 95 100 103 104.5 106 108.5 109 114 116 117.5 119 123 123 123 123 123 127 131 135 136 139	Present Satcom-4 Comstar-1 Westar-3 SBS-3** Comstar-1 SBS-2* Westar-4 SES-1* Anik D-1 Anik C-1 Anik A-3 Anik C-3 Satcom-2 Westar-5 Westar-5 Satcom-1 Satcom-1	Unication: North Am S Fu Sa Sa Sa Ga Ad D2 & D1 Te G1 G1 An An So D4 R Ga Sa	s Satellites nerica atellite Iture It com 2R (Dec. 8 Inture (Dec	3) Oct. 84)** ** (Mid 83) 	Bravo The Entertainment Channel HBO The Playboy Channel National Christian Network Trinity Broadcasting Network Westar 4 Eros Financial News Network GalaVision SelecTV SIN SPN Westar 5	Daily Mon-Fri Saturday Sunday Thurs-Sat Weekdays Weekdays Weekdays Weekdays Weekdays Weekdays Weekdays Weekdays	8 p m./6 a m 24 hrs 5 30 a.m /12 p m. 6 30 a.m /5 20 a.m 6 15 a.m /1 a.m. 8 p m./6 a.m 6 a m /8 p.m 24 hrs 11 p.m /2 a m. 10 a m./5 p m 4 p.m /4 a.m. 24 hrs. 8 p.m /4 a.m. 2 p m /4 a.m. 24 hrs.	None None 729'/# 073'/# None 975'/# 738'/# None 429'/#	1
Major Location: Degrees West Longitude 66 70 74 79 83 87 91 94 95 97 99 100 103	Present Satcom-4 Comstar-1 Westar-3 SBS-3 Comstar-1 SBS-2 Westar-4 SES-1 Anik D-1 Anik C-1 Anik A-3 Anik C-3 Satcom-2 Westar-5 Westar 2 Comstar-1 Satcom-3	Unication: North Am S Fu Sa Sa Sa Ga Ad D2 & D1 Te G1 G1 An An So D4 R Ga Sa	s Satellites nerica atellite Iture It com 2R (Dec. 8 Iture) Iture It com 2R (Dec. 8 Iture) Iture Iture	3) Oct. 84)** ** (Mid 83) 	Bravo The Entertainment Channel HBO The Playboy Channel National Christian Network Trinity Broadcasting Network Westar 4 Eros Financial News Network GalaVision SelecTV SIN SPN Westar 5 BET	Mon-Fri Saturday Sunday Thurs-Sat Weekdays Weekends Weekends Daily Weekdays Weekends	8 p m./6 a m 24 hrs 5 30 a.m /12 p m. 6 30 a.m /5 20 a.m 6 15 a.m /1 a.m. 8 p m./6 a.m 6 a m /8 p.m 24 hrs 11 p.m /2 a m. 10 a m./5 p m 4 p.m /4 a.m. 24 hrs. 8 p.m /4 a.m. 24 hrs. 8 p.m /4 a.m. 24 hrs. 8 p.m /4 a.m. 24 hrs. 8 p.m /4 a.m. 27 hrs. 8 p.m /4 a.m. 28 p.m /4 a.m. 29 p.m /4 a.m. 20 p.m /4 a.m.	None None 729*/# 073*/# None 975*/# 738*/# None 429*/# 406*/# 524*/# 531*/#	1 1 1 4x, 7x, 8x,

ADVANCE TRAPS By Eagle

We've created a new generation of Super Traps for Multi Pay-TV Security.

Advanced technology for super band applications.

Until now, CATV state-of-the-art limited the use of traps to low and midband frequencies.

Now, due to a **technological breakthrough**, Eagle's New 5-Pole Advance Traps can be used at higher frequencies including **high band** and **super band**...all the frequency requirements you'll need for the foreseeable future.

No Video Degradation-

Minimal Audio Degradation On Adjacent Channels.

Advance Traps are designed for use with adjacent channels with little or no affect on the audio or video performance of adjacent channels. Clearly, your subscribers will receive exactly what they pay for.

Traps...Still the most reliable, flexible, and economical method to secure Multi Pay-TV Channels.

Traps from Eagle are time proven. And the more subscribers you add, the lower your investment.

With Advance Traps, you are assured of traditional Eagle quality. Our traps are **completely potted to prevent absorption**, are stable over wide temperature ranges (-40° to +140°F) and our machined and interlocked housing is stronger than standard traps with welded or soldered cases

Advanced Traps from Eagle, we've created a new generation just when you need it.

For complete Advance Trap and Tier Filter specifications, call or write for our new security filter brochure.

Specifications-5-Pole Single Channel Traps

Model # 5-NF 2-6.	Rejection Depth	Lower Video	Lower Adj. Soun	\ Adj.	Jpper Adj. Video	
low band	-75db	.5db	-4dt	> \5	-₅5db	
5-NF A-F, mid band	-75db	1.0d	b \ -5¢	db \-	1db	
5-NF G-I, mid band	-75db	1.5	db \-€	odb \	-1db	
5-NF 7-13 high ban	d ∖ -75d b	2.	.0db\-	10db \	-2db	
5-NF J-V super ba		b \3	3.0db	-15db	-3db	



CALL TOLL FREE TO ORDER 800-448-7474



Trial by Fire.



This Hamlin convertor survived a residential fire in Memphis, Tennessee. It was reclaimed by the local cable system operator. Memphis CATV Inc. Back at the headend, one of the system's officials kept it on his desk as a conversation piece, having discovered that it still works!

Today, if you wanted to receive programming on the one lighted channel appearing on this convertor, you could. That's the kind of *reliability* built into every Hamlin Convertor.

So if you want to offer your subscribers a convertor that will withstand trial without tribulation. order Hamlin...because it's the hottest thing on the market!

Our Toll-free Hot Line (1-800-323-0436) is waiting to take your order.

