ABS 4K8 Aguconver, BC 3345 Flagstaff Place Shauna Salisbury

71515 · FEBRUARY 1991 · \$2.95

ALAS AKA CANADA'S HOTTEST NEW BAND SNEAKY JAMES BOB'S YOUR UNCLE

SOLVING GROUNDING GLITCHES THE FUTURE OF MUSIC EDUCATION OPPORTUNITIES IN CHILDREN'S MUSIC



VIDEO: MAKING YOUR OWN VIDEO PRODUCT REPORTS: DIGITECH GSP-21 • RANE GE-30 MESA-BOOGIE MARK IV • SWR BABY BLUE • BOSS SE-50

AKE YOUR FIRST STEP TOWARD A CAREER IN THE IN THE





IN THE WORLD

□ Highly selective, two-year training program

Campuses throughout North America

□ Current theory mixed with practical hands-on training

□ Modern state-of-the-art 24-track recording studios and digital audio labs

□ All classes taught by qualified, working professionals

□ Job placement assistance

□ Financial assistance available

□ Fully accredited by ACCET



6464 Sunset Blvd., The Penthouse, Hollywood, CA, U.S.A, 90028 (213) 467-6800

112 East 3rd Ave., Suite 305, Vancouver, B.C., Canada V5T 1C8 (604) 872-2666

410 Dundas St. East. Toror to Ontario. Canada M5A 2A8 (416) 966-3066

440 Laurier Ave. W., Suite 200, Ottawa, Ontario Canada K1R 7X6 (613) 782-2231

451 St. Jean St., Montreal Quebec, Canada H2V 2R5 (514) 845-4141



CALLING ALL MUSICIAN **DON'T MISS THE 20TH ANNIVERSARY JUNO WEEKEND** IN VANCOUVER



SOME OF THE KEY EVENTS

FRIDAY, MARCH 1 KEYNOTÉ ADDRESS JOE SMITH / PRESIDENT AND CEO, CAPITOL-EMI MUSIC, INC.

SEX, LIES, MUSIC AND THE LAW A PANEL OF LEGAL EXPERTS, MODERATED BY LAWYER AND CANADIAN ACADEMY OF RECORDING ARTS AND SCIENCES PRESIDENT PETER STEINMETZ.

PANEL ON ARTISTS CONTRACTS AND THE PROS AND CONS OF SIGNING IN CANADA SPONSORED BY MUSIC EXPRESS MAGAZINE

KEYNOTE ADDRESS GLOBAL MUSIC MARKETING STEWART McALLISTER / CHAIRMAN AND GROUP EXECUTIVE, HMV INTERNATIONAL

RADIO PANEL A DAY IN THE LIFE OF A PROGRAMMER

SATURDAY, MARCH 2

TALENT, TOURING, SPONSORSHIP SEMINAR LEADING FIGURES IN THE MUSIC INDUSTRY DEBATE THE PROS AND CONS OF SPONSORSHIP AND TOUR PACKAGING VERSUS SHOWCASING AMONG A MYRIAD OF OTHER TOPICS OF INTEREST TO ARTISTS WHO SPEND A GOOD PART OF THEIR LIVES ON THE ROAD.

RADIO WORKSHOP / MARKETING AND PROMOTION

PAT BOHN AND ASSOCIATES

PAT BOHN, VANCOUVER'S LEADING LIGHT IN RADIO CONSULTANCY WHO NUMBERS MANY OF CANADA'S TOP FORTY RADIO STATIONS AS CLIENTS, MODERATES A PANEL OF EXPERTS IN THE FIELD OF RADIO MARKETING AND PROMOTION.

THE RECORD' S MUSIC INDUSTRY AWARDS LUNCHEON

SUNDAY, MARCH 3

MARKETING YOUR MUSIC AND YOURSELF SPONSORED BY CANADIAN MUSICIAN MAGAZINE

MODERATED BY JOE OWENS / VP OF MARKETING BCL ENTERTAINMENT

ADDITIONALLY THERE ARE PLANS FOR ROCK 'N' BOWL AS WELL AS SHOWCASES INCLUDED FOR YOUR EVENING' S ENTERTAINMENT.

RATES: MUSICIAN' S SPECIAL \$100 + \$7 GST:

THIS ENTITLES YOU TO ONE GENERAL ADMISSION PASS TO THE RECORD'S MUSIC INDUSTRY CONFERENCE.

AS WELL AS TO WESTEX, THE WEST COAST MUSIC EXPOSITION.

TO REGISTER BY MAIL, SEND CHECK TO THE RECORD,

BOX 201, STATION M, TORONTO, CANADA, M6S 4T3

MAKE CHECK PAYABLE TO: THE RECORD'S MUSIC INDUSTRY CONFERENCE INC.

TO REGISTER BY PHONE, CALL (416) 533-9417 AND PROVIDE VISA, MASTERCARD OR AMERICAN EXPRESS NUMBER AND EXPIRY DATE.

TO REGISTER BY FAX, (416) 533-0367 AND PROVIDE CREDIT CARD INFO.

\$90 HOTEL RATE AT THE HOTEL VANCOUVER. CALL (604) 684-3131.

STATE THAT YOU WILL BE ATTENDING THE RECORD'S MUSIC INDUSTRY CONFERENCE. CONTACT YOUR TRAVEL AGENT NOW TO BOOK AIR CANADA DISCOUNTED SEATS (REQUEST RESERVATIONS THROUGH AIR CANADA CONVENTION CENTRAL SERVICE AT 1-800-361-7585, QUOTING CONFERENCE **REGISTRATION # 91-230).**


· — · 1991 • VOLUME XIII NUMBER CANADIAN MUSICIAN . FEBRUARY 1

| COVER STORY | ■ ALIAS: STARTING FROM SCRATCH by Don Breithaupt | |
|-------------|--|-------------|
| | A brand new band with an | |
| | illustrious past and a dazzling future. | 32 |
| FEATURES | BOB'S YOUR UNCLE: EVERYTHING'S GONNA BE OKAY by Christopher Gu | dgeon |
| | The road to a recording contract was long and winding for this Vancouver alternative quintet. | 36 |
| | SNEAKY JAMES: MONTREAL'S BEST-KEPT SECRET by David Henman | |
| | A demo tape, dropped off at our offices, lead us to ask the musical question: "Who is Sneaky James, and why don't they have a record deal?" | 38 |
| | | |
| | UNDERSTANDING AND SOLVING GROUNDING PROBLEMS by Richard C Got gremlins in your ground loop? Tempted to use a "cheater"? | тускі 40 |
| | Before you do, read this comprehensive look at grounding. | 40 |
| | OPPORTUNITIES IN CHILDREN'S MUSIC by Elizabeth Finley | |
| | How to succeed in children's music | 44 |
| | including a list of useful contacts. | 44 |
| | THE FUTURE OF MUSIC EDUCATION by Shelagh O' Donnell | |
| | Tomorrow's music students will be using advanced technological | 48 |
| | tools to learn everything from "Smoke On The Water" to Beethoven's Fifth. | 40 |
| DEPARTMENTS | Feedback The human condition; women behind the kit; double or nothing; and more. | 10 |
| | First Takes Music '91; East Coast Music Awards; Make Music Expo; and more. | 12 |
| | Product Reports SWR Baby Blue; Boss SE-50; Alesis 1622; | |
| | Mesa-Boogie Mark IV; Rane GE-30; Digitech GSP-21. | 14 |
| | Product News ADA Vintage Splitstack; BBE guitar preamp; | ~~~ |
| | Ensonic workstation; TASCAM Portastudios; and more. | 68 73 |
| | Classified | 74 |
| | Marketplace | /4 |
| COLUMNS | Guitar Daniel Estulin | 20 |
| | Keyboards Drew Winters | 25 |
| | Bass Dave Freeman (The Critics) | 26 |
| | Percussion Michael Root (Paul Janz) | 28 |
| | Brass Dave Dunlop | 29 |
| | Woodwinds Alex Dean | 30 |
| | MIDI Robert Bailey (Paul Janz) | 60 |
| | Live Sound John K. Young | 63 |
| | Recording Kevin Doyle | 64 |
| | Vocals Holly Cole (The Holly Cole Trio) | 65 |
| | Business Brian Daley (Cinram) | 66 |
| | Video Ian Menzies | 67 |



Michael Dwyer and James Mahaffey (left and centre) of Sneaky James, with David Henman.

COVER PHOTO: ANNA MARIA DI SANTO



Available exclusively at all Long & McQuade Stores:

925 Bloor St. W., Toronto, Ont. (416) 588-7886 828 Wilson Ave., Downsview, Ont. (416) 630-1625 1311 Tecumseh Rd. E., Windsor, Ont. (519) 252-3442 757 Corydon Ave., Winnipeg, Man. (204) 284-8992 445 Simcoe St. S., Oshawa, Ont. (416) 686-0663 10204-107th Ave., Edmonton, Alta. (403) 423-4448 1664 West 4th Ave., Vancouver, B.C. (604) 734-4886 2812 Ouadra St., Victoria, B.C. (604) 384-3622 8790-120th St., Surrey, B.C. (604) 594-9421 1505-17th Ave. SW, Calgary, Alta. (403) 244-5555 2424 Dewdney Ave., Regina, Sask. (306) 569-8501 437-2nd Ave. N., Saskatoon, Sask. (306) 664-1966 1744 Midland Ave., Scarborough, Ont. (416) 751-9709





EDITOR/PUBLISHER Jim Norris

CONTRIBUTING WRITERS Rob Bailey, Don Breithaupt, Richard Chycki, Holly Cole, Brian Daley, Alex Dean, Kevin Doyle, Dave Dunlop, Daniel Estulin, Elizabeth Finley, Dave Freeman, Christopher Gudgeon, David Henman, Steve Hutt, Ian Menzies, Shelagh O'Donnell, Michael Root, Jim Smith, Drew Winters, John K. Young

> ART DIRECTOR Robert Jacksie

PRODUCTION ASSISTANT Tom McMeekin

> ART ASSISTANT Ed Velasquez

GENERAL MANAGER Maureen Jack

ADVERTISING REPRESENTATIVE Marc Bertrand

SPECIAL PROJECTS COORDINATOR Penny Campbell

> BOOK COORDINATOR Andy Charron

ADMINISTRATIVE ASSISTANT Robyn Lisa Burn

EDITORIAL PRODUCTION Corinne Clark

FREE PRODUCT INFO

For more information on products advertised in Canadian Musician, please use the reader service card located opposite page 55.

READER ENQUIRES:

Contact Robyn Lisa Burn at (416) 485-8284, or write to Canadian Musician, 3284 Yonge St., Toronto, ON M4N 3M7.

Canadian Musician is published bi-monthly by Norris Publications, a division of Norris-Whitney Communications Inc., at 3284 Yonge St., Toronto, Ontario M4N 3M7. All rights reserved. Contents may not be reprinted without written permission from the publisher. Subscription rates: Canada: 1 year \$16.00, 2 years \$28.00, 3 years \$38.00, 5 years \$56.00 Outside Canada: 1 year \$21.00, 2 years \$38.00, 3 years 53.00, 5 years \$81.00 Single copies \$2.95. Canadian residents add 7% GST. To change your subscription address, please send your new address with your old address (including former postal code) to Subscription Dept., Canadian Musician at least six weeks before moving. Canadian Musician editorial, advertising and circulation offices: 3284 Yonge St., Toronto, Ontario M4N 3M7 (416) 485-8284 FAX (416) 485-8924. Back issues of Canadian Musician are available in Microform from Micromedia Limited, 158 Pearl St., Toronto. ON M5H 1L3. Please do not send unsolicited manuscripts, artwork, photos. Query only in writing. Canadian Musician takes no responsibility for return of any unsolicited material. Printed in Canada. Second Class Mail Registration No. 4666 Postage paid at Toronto, Ont.

ISSN 0708-9635 Indexed in the Canadian Periodical Index.

Now! Experience the electronics behind the MIDI revolution as you build your own computer-controlled music center

Only NRI's innovative, at-home training in Electronic Music Technology gives you handson experience with the equipment that's revolutionizing the music industry—Atari ST Series computer with built-in MIDI ports, Casio HT-3000 synthesizer with advanced MIDI operations, and ingenious MIDI software that links computer keyboard to synthesizer keyboard to synthesizer keyboard—all yours to train with and keep!

This year, over \$1.5 billion worth of digital electronic music instruments, from keyboards to drum machines, will be sold in the U.S. alone. Enthusiasts everywhere professional musicians and recording technicians, even people who have never touched a musical instrument before—are discovering the excitement of today's electronic music technology.

At the heart of this excitement is MIDI (Musical Instrument Digital Interface), an innovation that's transformed musical instruments into the ultimate computer peripherals...and opened up a whole new world of opportunity for the person who knows how to use, program, and service this extraordinary new digital equipment.

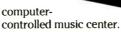
Now NRI's breakthrough Electronic Music Technology course puts you at the forefront of this booming new technology with exclusive training built around a MIDIequipped computer, MIDI synthesizer, and MIDI software you keep.

Dynamic new technology opens up new career opportunities

The opportunities are unlimited for the person who's trained to take advantage of today's electronic music phenomenon. Now you can prepare for a high-paying career as a sound engineer, recording engineer, or road technician... even start your own business selling and servicing today's high-tech musical instruments. Or simply unleash your own musical creativity with the breakthrough training and equipment only NRI gives you.

Only NRI gives you hands-on training with today's MIDI technology

The Atari ST Series computer included in your course becomes the heart of your own

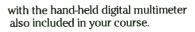


With its tremendous power, superior graphics capabilities, and built-in MIDI interface, the 16/32-bit Atari ST has almost overnight become the computer of choice for today's most knowledgeable electronic musicians.

Your Casio HT-3000 synthesizer features a five-octave, MIDI-compatible digital keyboard with built-in monitor speakers, advanced tone editing and writing, pattern memory, keyboard split, tone and rhythm banks, chord memory, and dozens more state-of-the-art capabilities.

Plus you get ingeniously designed MIDI software that opens up amazing new creative and technical possibilities... you actually build your own 4-input audio mixer/amplifier...and you test the electronic circuits at the core of

today's new equipment



No previous electronics or music experience necessary

No matter what your background, NRI gives you the skills you need to take advantage of today's opportunities in electronic music technology.

With your experienced NRI instructor always available to help, you master the basics of electronic theory step by step, gaining the full understanding of electronics that's now so essential for technicians and musicians alike.

> You move on to analyze sound generation techniques, digital logic, microprocessor fundamentals, and sampling and recording techniques... ultimately getting first-hand experience with today's explosive new technology as you

> > 338-021

explore MIDI, waveshaping, patching, sequencing, mixing, special effects, and much more.

Plus, even if you've never been involved with music before, NRI gives you enough basic training in music theory and musical notation to appreciate the creative potential and far-reaching applications of today's electronic music equipment.

Send today for FREE catalog

If the coupon is missing, write to NRI School of Electronics, 330 Progress Avenue, Scarborough, Ontario M1P 2Z5.

| McGraw-Hill Continuing Edu 330 Progress Avenue, Scarbor Main Office: 4401 Connecticut | cation Center |
|---|-------------------------------|
| Check One FREE Catalog (Electronic Music Technology) | - |
| Microcomputer Servicing | Computer Programming |
| □ TV/Video/Audio Servicing | Desktop Publishing and Design |
| Security Electronics | Fiction/Nonfiction Writing |
| Basic Electronics | Bookkeeping & Accounting |
| Name | Age |
| Address | |

NRI training includes an Atari ST computer, Casio synthesizer, exclusive MIDI software, and much more all yours to train with and keep! (TV not supplied)

City/Prov./Code

Member of Private Career Education Council

| ROLAND | KOF | RG | PE/ | AVEY | VA | LHALA | YAM | AHA K/ | AWA | E | NSO | VIQ |
|------------------------------|---------------|-------------------|---------------|-----------|-------------|---------------|----------|------------------------|-------------|-------------|-----------|-----------|
| DISCOUNT ROM and RAM PRICES! | | | | | | | | | | | | |
| BEST VOICES WORLDWIDE! | n D50/D550 | OLANI D10/20/5 | 1 | | KOR(M3R | π T1/T2/T3 | DPM3 | ENSONIQ VFX / VFXSD | YAN SY55 | AHA SY77 | KA K1 | WAI K4 |
| ROM STYLE | \$40.00ea | \$40.00ea | \$40.00 | | \$45.00 | \$40.00a | \$50.00a | N/A | TBA* | TBA* | \$40.00ca | \$50.00 |
| NEW AGE | V200 | V210 | V220 | M-103 | M-303 | TD-3 | DP-203 | | | | , ioreau | |
| ANALOG | V201 | V211 | V221 | | | | | | | | 1 | |
| ORCHESTRAL | V202 | V212 | V222 | M-102 | M-302 | TD-2 | DP-202 | | S-502 | S-702 | K-102 | |
| TOP 40 | V203 | V213 | V223 | M-101 | M-301 | TD-1 | DP-201 | | S-501 | S-701 | K-101 | |
| DIGITAL | V204 | V214 | V224 | | | | | | | | | |
| PCM | V205 | V215 | V225 | | | | | | | | | |
| EFFECTS | V206 | V216 | V226 | | | | | | | | | |
| ROCK | | | | M-104 | M-304 | TD-4 | DP-204 | | | | | |
| International Gold | \$45.00ea | \$45.00 | \$45.00ea | \$50.00ea | \$50.00 | \$45.00ea | | \$50.00 | TBA* | TBA* | \$45.00a | \$55.00 |
| BRITISH MIX #1 | D-501 | | D-131 | B-101 | B-301 | B-401 | | FX-101 | B-501 | B-701 | BK1-01 | 1 |
| BRITISH MIX #2 | D-502 | D-122 | D-13 2 | B-102 | B-302 | B-402 | | FX-102 | B-502 | B-702 | BK1-02 | - |

ROMS

{ALL PRICES SHOWN ARE IN U.S. DOLLARS.}

RAMS

Peavey Voice ROMS on disk only \$40.00 ea

Ensoniq VFX Voices on VFXSD disk only \$40.00 ea

Ensoniq VFX 'dual-cartridage' containing both Int Gold™ banks (FX-101 & FX-102) only **\$90.00**

Korg TD-1 thru TD-4, B-401 and B-402 are diskettes.

*{TBA} Call (313) 548-9360 for availability & pricing.

Korg MCR-03 RAM \$65.00 ea

Kawai K1/K1r RAM \$45.00 ea Kawai K4/K4r RAM \$60.00 ea

Peavey "Cache Card" RAM \$65.00 ea

Roland M-256D or M-256E RAM \$55.00 ea

Yamaha MCD32 RAM (for SY55/TG55) {Call for pricing} Yamaha MCD64 RAM (for SY77/TG77) {Call for pricing}

RAMS loaded at time of purchase for only \$10.00 per RAM (your choice of any one of Valhala's ROM cards)



THE ULTIMATE DIGITAL SAMPLING CDs! \$59.00 each - Any two for \$110.00, or three for \$160.00 G CD / BAR STER BITS

SONIC IMA VOL 1: DRUMS, PERCUSSION, MUSICAL EFFECTS

288 Sounds organized in 24 Drumsets and 9 instrument (0) categories, includes 24 short demos.

VOL 2: PERCUSSION SPECIAL {290 Stereo Samples} Asian, African, Latin and Other Percussion Instruments (Including: Waterdrum, Surdo, Bougarabou, Dondo, Rain Stick, Djun, Marimbula, Tibetan Crotales, Sourouba, Chinese Opera Gong, and more)

VOL 3: STACK SOUNDS A {216 Stereo Samples} VOL 4: STACK SOUNDS B {247 Stereo Samples} Each volume contains 24 stereo stacks consisting of 4 to 8 layers of; Symphonic Orchestra, Strings, Brass, Flutes, Piano, 12 String Guitar, Harpsichord, Choir, Historical Instruments, HighEnd Synth Sounds & more ...

VOL 5: MUSICAL EFFECTS {243 Stereo Samples} Percussive, Acoustical & Electronic Effects. Including; Orchestra Hits, Tibetan Monks, Whale Screams, Japanese Flutes, African Percussion Effects, Cobra Strike, Space Clusters, VCS 3, Moog FX and much more ...

VOL 6: GRAND PIANOS {404 Stereo Samples} Steinway "D" the classic - no comment needed Bosendorfer..... concert grand, rich sounding Bechstein "EN"...... the famous german concert grand Seiler MIDI Grand.....very bright sounding Klavins Mod. 370 12-foot upright piano the World's

largest stringed instrument! SONIC IMAGES Demonstration CD Disk \$10.00 (+ \$4.00 S/H). Features audio examples from all six volumes. {Refundable toward the purchase of 2 or more CDs.}



SAMPLING COLLECTION 500 IES {528 Synth & Drum Samples in Stereo} M1 . D-50 . K1 . K5 . DX7II . . K-1000 . ESQ-1 PPG 2.3 · FZ-1 · MiniMOOG · TR-808 · Alesis HR-16

Simmons SDS-5 · Linn 9000 · plus more. **SAMPLING COLLECTION 600**

{649 Stereo Digital Studio Samples} Waldorf-Microwave • Korg T1 • Proteus-XR Akai S-1000 · Kawai K4 · VFX · Prophet VS Oberheim X-pander • Roland CR-78 • plus more.

SAMPLING COLLECTION 800

{830 Stereo Digital Studio Samples} Ensoniq VFX • EMUII • Kurzweil PX-1000 Plus Roland R-8 • • Oberheim Matrix 1000 Kurzweil HX-1000 · Casio VZ-1 · Roland MKS-70 Casio FZ-10M · Korg M1R · plus more.

CLIMAX-COLLECTION Vol 1 · VOCALS*

{664 Digital Studio Samples} Contains the standard-vocals (ooh, ah, oh, mmh, etc) multi-sampled. Different timbres (clean voice, powerful soul voices, rock lady, etc). The ultimate sampling CD for human vocal sounds - no limits to your creativity!

*CLIMAX Vol 1 VOCAL CD \$69.00 (Cannot be applied toward multi-purchase CD discounts)

{ALL PRICES SHOWN ARE IN U.S. DOLLARS,}



KEYBOARD or GUITAR CHORD COMPUTER \$49.00 cach

Pocket-sized calculator displays keyboard or guitar on which you can instantly show all common chords and inversions, notes of all major scales, melodic ascending and descending minor scales, harmonic minor scales and all augmented and diminished triads as well as diminished 7th chords - and it transposes all chords and scales up and down by half steps. An indispensable aid. Size: 3 3/8" x 4 7/8" {Batteries included.



VALHALA PRODUCTS ARE AVAILABLE DIRECT ONLY-NOT IN ANY RETAIL STORES! DIRECT ORDER FORM Mail to: VALHALA Box 20157-CM Ferndale, MI 48220 SHIPPING & HANDLING INFO CANADA add \$12.00 Shipping/Handling per order. EXTENDED **PRODUCT DESCRIPTION** PRICE QTY No Personal Checks - Banks Checks in USA Funds, payable thru a USA bank are OK. {Canadian orders paid by Canadian Postal Money Orders in USA funds processed immediately.} Continental USA \$4.50 S/H. Mich res. add 4% tax. Alaska, Hawaii and PR \$12.00 S/H. All other Countries add \$25.00 S/H plus \$3.50 for each additional item ordered. Payments must be in USA FUNDS drawn on a USA bank! ++ Print or Type Information ++ SubTotal \$ Business hours 9am - 5pm Monday-Friday {EST} \$ MI 4% Tax Name Card # SHIPPING \$ Street Extra Shipping \$ Exp. Date TOTAL City 5 Signature Minimum Zip VOICE: (313) 548-9360 State ChargeCard VISA Master order FAX: (313) 547-5949 Area Code/Daytime Phone \$20.00 1990 Steven C. Streebing: All Rights Reserved. Studio Series, International Gold. Sound Patch Library and ESQLB/bl- are tralemarks

[°]Now in oak and other hardwoods, with rear-adjustable truss, and stainless steel Fret Rods.[™]

full-range Touchboard[™] instrument

Photo of: Nick Beggs, of Ellis, Beggs & Howard, the English rock band.

Also in production:

- "Baritone" and "Double-Bass" tunings.
- The Grid[®] fingerboard MIDI controller with regular Stick strings, and also with ten uniformly thin strings.

For a free brochure and information: STICK ENTERPRISES, INC. 6011 Woodlake Ave., Woodland Hills, CA 91367 TEL: (818) 884-2001 FAX: (818) 883-0668

Stick, The Stick, The Chapman Stick, Touchboard, Grid, and The Grid are trademarks of Stick Enterprises and are protected by U.S. and foreign registrations.

FEEDBACK

The Human Element

A Ithough all of our conversations to date have been nothing but agreeable, I feel compelled to take a different stance to the one you took in the December '90 issue of CM. Of course, I'm sure you knew you'd get letters!

I'd like to point out that technology does not force non-tech music into obsolescence. On the contrary, there are probably more recordings available of more styles of music today than at any other time: Record sales prove there is room for all. Also, there are those proponents of guitar, for example, that contend that amplifying it removes the "natural" tone of the instrument

and also removes the challenge to use one's fingers as the sole source of dynamics and tonal expression. Time marches on.

Regardless of the application for a new technology, it still takes skill and practice to use it in a way that makes people attracted to listen over and over. Although the ratio of all-tech to non-tech songs in the Top Ten may fluctuate, 1 don't think it would be inaccurate to assume that there are very few (if any) records that do not see a computer as even a small component

new you'd get corder, which was cri

of their construction.

When the computer is used as a recording and playback device, it is only marginally different from an analog multi-track recorder, which was criticized as a "real music

destroyer "upon its introduction, yet we have come to accept it as commonplace. It is still an art and a skill to use either, and someone must play or assemble the parts.

Technology, like fire, can be both an enemy and a friend, and the skillful operator creates a piece of work that draws attention to the song and artist, without the average listeners concerning themselves about its

Brian Allen.

origin. In my opinion, it isn't machines, but humans, that make a recording sound in-human.

There is room for all creators, from all origins, and their acceptance also depends on the responses of (guess who?) humans.

> Brian Allen Vice President, A&R Attic Records Ltd. Toronto, ON

Equality and the Drummer

I read with appreciation and interest your recent article "Technology and the drummer: Marriage or Divorce" by Christopher Gudgeon (*CM* December '90). The eleven "heartbeats" mentioned, which "give the music life", certainly have and will continue to earn "respect for the man behind the kit." But what about the woman behind the kit?

No offense! The context of the article was very clear, and the content very precise and informative. Mr. Gudgeon is a good writer. Had he inserted "and woman" in the phrase "the man behind the kit," that would have been enough.

The eleven men spotlighted by Canada's premiere music magazine have certainly earned their accolades. My observations cannot detract at all from their achievements. These guys are extraordinary. But women play the drums. And some of them are exceptional.

Richard Walker

Audio To Go Toronto, ON


East Coast Music Awards

C ould you tell me the dates of next year's Maritime Music Awards, as well as the location? I have not attended, as yet. Also, do you know of any openings for permanent jingle writers or staff songwriters in Toronto?

for an update on the East Coast Music Awards/Conference. Our Music Directory Cavada, available through CM Books (416) 485-1049, lists jingle production companies, as well as publishing and record companies. — Ed.

See "First Takes," elsewhere in this issue

John Farrell Botten Sackville, NB



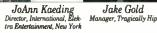
A one-day seminar giving you the facts on:

• Getting started • Unions, managers, promoters • Financial matters, demos, touring • Money management • Making a record: the demo, the contract • Promotion & marketing • Breaking the international market • Merchandising, sponsorship & endorsements

GET THE INSIDE SCOOP FROM THE INSIDERS THEMSELVES



Bob Roper cords **Richard Flohil** Flohil & Associ



Heather Sym



Stephen Stohn McCarthy Tetrault

Moderator: Joe Owens, V.P. Marketing, C.P.I.

Added Attractions:

പ്

· Demos submitted will be forwarded to leading Canadian A&R representatives

· Cocktail reception will allow for opportunities to meet panelists and make contacts

John Martin

Director of Programming, MUCH MUSIC

Registration Fee: \$80 (includes \$5.23 GST)

Registration Deadline: February 28, 1991

PLEASE REGISTER ME FOR TAKIN' CARE OF BUSINESS

Enclosed is my payment for ticket(s). Please send me the details.

| Cheque or money order made payable to: Canadian Musician, 3284 Yonge St., Toronto, ON M4N 3M7 Credit card holders can register by phone or fax: (416) 485-8284, FAX (416) 485-8924 VISA MASTERCARD AMEX | Name | | |
|---|--------------|------------|--------------|
| | Company | | |
| | Address | | |
| | City | Prov/State | |
| | Code/Zip | Phone () | |
| | Card Number: | | |
| | Signature: | | Expiry Date: |

PRODUCT REPORTS

Boss SE-50 Stereo Effects Processor

D oss has entered the digital multi-effects race with their new SE-50. A half-rack size unit (with one of those annoying external AC adaptors), the SE-50 offers an impressive cross section of quality and features.

This unit is a stereo in, stereo out device, i.e. it processes signals in *true* stereo for several of its algorithms. Normally found in processors many times its price, à la Eventide H3000, stereo processing allows for spectacular reverb, pitch shifting and delay effects that maintain all of the stereo image present at the input of the processor.

A healthy 28 different algorithms are available: Reverbs (halls, rooms, plates, ambience, gates, stereo), delays (stereo, multis, tapped), modulation (chorus, stereo flanger and phaser), pitch shifters (stereo, multi), vocorder, enhancer, rotating speaker simulator, 2channel mixer (with EQ and noise gate on each strip and chorus, stereo tap delay, 'verb) and several 'verb/'verb, echo/'verb, chorus/'verb combinations. Again, that true stereo input allows for great routing possibilities for those echo-on-the-left-reverbon-the-right programs. To utilize the available processing power to maximum advantage, the SE-50 operates at two different sampling rates, 48kHz and 32kHz, depending upon the complexity of the algorithm in use. The resultant operating bandwidth is 20kHz and 15kHz respectively.

The sound quality of the SE-50 is excellent,

by Richard Chycki

with single effects algorithms shining the most. Real-time MIDI control is possible for a number of the 128 patches, as well as MIDI bulk dump and load capabilities. Sadly, the distortion tone in the guitar multi-algorithm was a substantial disappointment when used direct with the line driver function as recommended.

The Boss SE-50 offers innovative features for its price range, most notably the stereo input system. Sound quality is very good. Overall, a big bang for the buck.

For more information, contact: Roland Canada, 13880 Mayfield PL, V6V 2E4 (604) 270-6626, FAX (604) 270-6552.

Richard Chycki is a Toronto-based guitarist/songwriter.

Mesa/Boogie Mark IV Combo Amplifier

by Richard Chycki

esa/Boogie has long upheld a reputation for its innovative Rolls-Royce approach to guitar amplifiers. The Mark IV is an all-tube tri-modal amplifier that is the culmination of six years of research and development based on the extremely successful Mark III amp introduced in 1984. First impression is that this amp is loaded, really loaded, with features; the front and rear panels are stuffed to the hilt. Boogie claims that the Mark IV is "the last amplifier you will ever need to buy." That is just asking for the Canadian Musician acid test, so...

This unit packs a sophisticated tri-model preamp section with much more control over each mode than its predecessor. The Rhythm 1 (clean) and Rhythm 2 (crunch) modes share only the bass and mid controls; gain and treble controls remain isolated. Boogie's reasoning is that the treble control, being the predominant tone modifier — combined with the voicing of the Crunch mode limits the effectiveness of the lower controls in that mode anyway. Bright and fat pull switches complement Rhythm 1 and 2 respectively.

The Lead mode that put Boogie on the map is a separate entity in the Mark IV. Extreme tonal versatility is available, thanks to the complement of fat, bright, and harmonics/midgain (rear panel) switches combined with the bass/mid/treble controls. Note that unworldly amounts of gain are possible in this mode. But more on that later. Two effects loops are available, one that is programmable and switchable for one or two of the three modes and one that is continuously active. These feed into the traditional Boogie 5-band graphic EQ. Like the loop, the EQ is also programmable, with automatic activation possible for the Rhythm 2 mode and footswitchable in conjunction with the Lead mode.

The versatility of the power amp section clearly indicates its importance in the tone of the amp. Class A or Simul-class operation is possible for outputs ranging from 30 to 75 watts RMS. Class A runs only the two outer power tubes, biased so that they operate throughout the entire waveform for a rich harmonic output when clipped. EL 34s can be used in these sockets rather than 6L6s for that British crunch. As well, these tubes can run in triode or pentode configurations for a soft or hard clip. Simul-class engages the inner pair of 6L6s that combine their output with the others via a special proprietary output transformer.

"Tweed Power" mode reduces the operating voltage of the entire amplifier to give its overdrive characteristics a more "brown" quality (isn't that the word Eddie uses to describe his sound?). It supposedly reduces the output marginally but greatly increases tube life. The power reduction also facilitates the use of a quartet of 6V6s for that "Deluxe" tone.

Three separate presence circuits, one for each mode, round out the power amp section. Voicing pull switches for additional bite are available for the Rhythm 2 Lead modes.

For channel switching, an unusually rugged footswitch is included. It accesses all three preamp modes as well as EQ and effects loop switching. Jacks on the rear of the amp can interface it to a variety of MIDI controllers to automate its functions as required.

With such an impressive list of features, one would expect this amp to deliver any sound imaginable. It does. With very little effort, I had clean sounds so 'Fender' that the tolex was turning into tweed right in front of me. The Crunch mode is especially ... commanding, reminiscent of a hyper Lee Jackson modified Marshall. Lead mode is gain city. Maxxed, it's uncontrollable, although the manual warns that such use will cause noise and control problems. But hey, I had to try it. Set correctly, the Mark IV really sings with blistering sustain. The 12" Electro-voice challenges most stack rigs. And lo and behold, a recording output that sounds killer when run directly into a console.

It's great to see such a well-designed, self-contained tube amp in this day of 300-FX-at-a-time-digital-whosamawhatsits. The old adage of "quality, not quantity" really shines through the Mark IV with every note played. Ten out of ten all the way!!

For more information, contact: Mesa/Boogie Ltd., 1317 Ross St., Petlauma, CA 94954 (707) 778-6565, FAX (707) 765-1503.

YOU CAN EITHER BUY TEN OF THESE



OR YOUR FIRST PROFESSIONAL WIRELESS SYSTEM.

VR-1

Is there a choice? No one wants to get tangled up in guitar cables any more. And "affordable" wireless systems always cost more money and deliver a lot less performance than you were hoping for.

Now you have a choice. VLP from Samson, the company that gives more people the freedom of wireless than anyone else in the world.

VLP is the only VHF wireless system that delivers professional touring sound and RF performance — for the obviously affordable price of \$299 (Cdn.)*

Suggested list price price for VLP Instrument system.

Enough said. Just that VLP is available in Instrument, Lavalier and Hand-Held systems. And at this price, no one else even comes close.

omnimedia d'a data

9653 Cote De Liesse, Dorval. Quebec H9P 1A3 TEL. (514) 636-9971 FAX (514) 636-5347

Copyright 1990 Samson Technologies Corp

FOR OUR SPECTACULAR NEW 60 PAGE COLOR ATALOG FLATURING OVER 50 GUITARS AND

FORMY ENDORSERS -SEND S5.00 TO: B & J MUGIC 459 KING ST. W. TORONNO, ONT. MSV 1K4



an

SWR Baby Blue Combo Bass Amp

PRODUCT REPORTS

WR's Baby Blue combo is a hybrid amp with a tube preamp and a solid state power amp. The unit is small (14.5'' x 24.5'' x 12.5'') and weighs 42 lbs. It delivers 120 watts RMS @ 8 ohms and 150 watts RMS @ 4 ohms. The cabinet contains two Bagend 8'' drivers, one Bagend 5'' cone tweeter, and a passive crossover.

The front panel has separate passive active inputs, input gain control with clip indicator, semi-parametric EQ, aural enhancer with pull EQ defeat, effects blend with pull bypass, master gain with clip indicator and an on/off switch.

The rear panel has a speaker output, extension speaker output, effects loop, line out, tuner out, balanced XLR output with level control and ground lift switch, and a switch for line/direct out.

I used my Ken Smith 5-string bass to test this amp. I set the EQ to defeat (flat), the input gain

Alesis 1622 Audio Console

he Alesis 1622 audio console utilizes manufacturing technologies not regularly employed in high quality audio products, to pack a lot of power into a small, lightweight, inexpensive package. It has enough channels and extra features for a sophisticated mix, and it's affordable. People who previously couldn't even begin to consider a mixer with this kind of performance should get very excited.

This console really does sound good. After peeking inside I expected crosstalk problems. I was wrong. My ears believe all the printed specifications. As the manual says, the 1622 has the "superb, sweet sound normally associated with consoles costing many times more."

Headroom above zero VU seemed more limited to me than on other more costly consoles, but with a signal to noise ratio this good, it won't hurt to leave yourself some headroom below zero. Incidentally, the master output level is switchable between -10 and +14 dB for compatibility with just about anything.

My primary design complaint about this console is that there are no clip lights (and limited headroom).

What did I see when I looked inside? Alesis has eliminated the traditional fader, pot and switch and the high costs that accompany them. The knobs and switch caps are an integral part of the control surface, while the fader carbons and switch pads are an integral part of the main circuit board's surface. This console is truly monolithic: It's a functioning mixer only when it's fully assembled.

The 1622 is a beautifully executed compromise between technical ideals and cost-effectiveness. I believe that most of the complaints I have about functionality can be traced back to a dollar saved somewhere. Let's not by Dave Freeman

and master gain set just below clipping, bass volume on full, and showed no mercy. The amp exhibited a very natural smooth sound. It accurately reproduced the sound of my bass. The bottom was solid, fairly full, mids were even, and the highs were sweet, not harsh. There was no evidence of break-up until the amp was driven into clipping. It handled the low B exceptionally well, considering it has only two 8" speakers for bottom end.

The Baby Blue is a great combo amp. It is ideal as a practise, studio or small gig amp. Although it probably would fall short in volume for larger gigs, there is an output for an extension cabinet. The amp has all the features a player could want. It's obvious SWR is attentive to the advice and requirements of bassists.

For more information, contact: SWR, 12823 Foothill Blvd., #F, Newburgh, NY 12550.

Dave Freeman is a bassist songwriter for The Critics, based in Toronto.

by James David Smith

forget that every dollar saved is reflected in the unit's affordability.

If you're careful, nobody will listen to your tapes and exclaim, "it sounds like you don't have clip lights."

The controls feel "wobbly," but don't let that scare you — it's probably the only immediately recognizable side-effect of monolithic design, and it doesn't compromise performance.

But I want clip lights. For live sound it's crucial.

There's no way to display level off the submaster outputs at all (not even a solo switch). Listen carefully, to make sure you're not recording subtle distortion, especially if you've boosted EQ since the last take.

The headphone jack is at the bottom of the back panel, about a third of the way across, surrounded by all kinds of other connections you'll want to leave connected most of the time. It's awkward.

Conclusion

This great sounding piece of equipment is an excellent choice for light use in clean environments. It will probably deliver years of troublefree service in hobbyist studio, producing superb quality recordings. Keep it covered when you're not using it.

I have my doubts about live sound or road use, but only time will tell how well this technology can stand up. I have no doubt that the low price and sonic performance will put more than a few of these consoles into all kinds of applications.

For more information, contact: Alesis Corporation, 3630 Holdrege Ave., Los Angeles, CA 90016.

Jim Smith operates Prezmith Engineering in Toronto.



THE AUDIO RECORDING ACADEMY Inc. offers an exciting,

innovative 7 month course entitled Applied Audio Recording, featuring:

- 200 hours of actual recording session time
- over 130 hours of theoretical workshops
- industry guest lectures
- related field outings
 compilation release of student recording projects
- professional, industry-active instructors & staff

All classes take place in the two world-class recording studios of Ambience Recorders.

For a detailed brochure, call or write: 220 Rideau St., Ottawa, Ontario K1N 5Y1 Tel.: (613) 236-5282 Fax: (613) 235-5473

GET THE GOODS

For more information on products or services advertised in this issue. use the reader service card opposite page 55.

HARD DISK RECORDING WILL NEVER BE THE SAME!

THE MX-2D

DIGITAL AUDIO SERIES MAGNETO OPTICAL DRIVE

The revolutionary Eltekon MX-2D Magneto Optical Disk Drive represents the latest achievement in hard disk drive technology.

- direct to optical disk
- records at 48 kHz
- 650 mb per cartridge
- 29 minutes stereo per side

MUSIC TECHNOLOGY INTERNATIONAL

449 King Street West Kingston, Ontario K7L 2X6 (613) 549-1449 **PRODUCT REPORTS**

EV/N/DYM by Steve Hutt **Series II Microphones**

he buzz word in new microphone technology is "neodymium." Electro-Voice may have been the first to utilize this rare earth magnet in microphones when they introduced a line of microphones they refer to as "N/DYM." The benefits of using this magnet over conventional ceramic type magnets are that its magnetic strength can be greater for a given size. This translates into increased sensitivity and, given proper design geometry, the opportunity to realize benefits in frequency response, transient response and reduced distortion over conventional magnets designs.

The N/DYM series microphones feature an excellent shock-mount system for reducing handling noise and vibration, as well as a plastic handle grip and integral wind screen. They have a comfortable, balanced feel in the hand.

N/D 757A and N/D 857

In a nutshell, we were highly impressed by the 857 and highly distressed by the 757A. We had the 757A on the vocalist in The Spitfire Band (a 19-piece dance orchestra) with the band miked only for solos. The problem we ran into was a lingering ringing in the 125 to 200 Hertz range that was particularly obnoxious when the vocalist was speaking.

In an attempt to reduce the problem, first the low end cut switch on the mic was inserted, but to no avail. Then a parametric EQ was used to cut approximately 2/3rd of an octave centred at 160 Hertz. This partially solved the problem, but not nearly as well as switching to the 857...


Interestingly, all equalizer settings

could now be set to flat and the muddiness was gone. Intelligibility was excellent. The voice sounded full and natural. The proximity effect of the 857 was very well balanced for the vocalist's technique, and feedback rejection allowed for excellent monitor gain. The N/D 857 is a very fine microphone.

The use of a neodymium iron boron magnet is in itself not the single feature that makes a good mic. There's a lot more to it — witness the differences of the N/D 757A versus the N/D 857.

For more information, contact: Mark IV Audio Canada Inc., 345 Herbert St., Gananoque, ON K7G 2V1 (613) 382-2141, FAX (613) 382-7466.

Steve Hutt is the president of Equity Sound Investments, which manufactures loudspeakers.



by Richard Chycki

Digitech GSP-21 Guitar Signal Processor

RODUCT REPORT

igitech's GSP-21 packs a 21-effect wallop, with up to 10 effects available simultaneously. These effects are a conglomerate of digital and digitally controlled analog effects. Also included is a multipurpose footswitch with fluorescent display, making this package a "complete" guitar system.

Compressor, "tube" distortions, EQ. noise gate, enhancer, chorus, flange, delays, and reverbs — they are all available here for connection to a guitar amplifier or mixer via the programmable speaker simulator. These effects are combined into a variety of 64 presets that are readily modified and stored to any of 64 user patches.

The unit also supports the use of external effects via its line level effects loop (mono send/stereo return). The loop is programmable in that is can be switched in and out of its predetermined position in the effects chain. The GSP-21 has substantial MIDI capabilities as well, acknowledging dynamic MIDI commands as well as transmitting its own information, making it an ideal "rack master" if needed.

Having a footswitch included is a welcome accessory. Although the alphanumeric display in the footcontroller is a good concept, its small size and limited viewing angle may be difficult to read under adverse conditions (on stage?). The dozen footswitches are stacked in two rows of six that require a carefully placed foot to avoid striking two switches at once. A pair of boots could prove to be a problem in that regard, not to mention what they could do to those frail multipin connectors; XLRs would have complemented the durability of the footcontroller's metal casing.

The sonic capabilities of the GSP-21 are truly immense, almost too immense. Sure, the individual effects are very palatable, including the distortion circuitry, thankfully, but it is very, very easy to go overboard with a unit with so much potential. The factory presets are so drenched in effects that the manufacturer itself demonstrates how easy it is to get carried away.

It is clear that for optimum performance, the owner should use the internal distortion circuitry. That area has always been brutally subjective; if one happens to not prefer its sound, one could be a little stuck. This is a common problem in many of these all-inone guitar processors that manufacturers should address. The better the interfaceability of a piece of gear into a rig, the more people it will appeal to.

That said, the GSP-21 is indeed a versatile, formidable sounding multi-effects device. The Classic Twin and Ultimate Reverb functions are truly astounding. If a potential buyer is willing to learn and assess all of its capabilities and control them in a realistic fashion, it could prove to be an indispensable addition to an axeman's rig.

For more information, contact: Erikson Music Reg'd., 378 Isabey, St. Laurent, PQ H4T 1W1 (514) 738-3000, FAX (514) 737-5069.

WHEN THE PRICE OF SUCCESS IS HIGH, THE PRICE OF A 4-TRACK SHOULDN'T BE.

You're out there building a name for yourself the oldfashioned way. You're working hard. And you know that big break is right around the corner.

Well, we can't guarantee you fame and fortune, but we can furnish you with a 4-track that'll help you create your musical tracks without boggling your brain with a bunch of technology.

The cassette recorder section of our new 424 Portastudio features simultaneous recording of up to 4 tracks, separate EQ on each track, and choice of three speeds:

Fast, normal and half-speed (15/16 ips) for scrutinizing fast solo phrases. The 424's 8-input mixer section features 4 standard mic/line inputs and 2 stereo inputs to handle a wide range of sources.

In short, the 424 comes loaded with the kind of

features you've come to expect from Tascam. At a price you might never have expected.

Come see the 424 Portastudio today at your nearest Tascam dealer. And see how far up a few hundred bucks can take you.



TEAC Canada Ltd., 340 Brunel Road., Mississauga, ON L4Z 2C2 (416) 890-8008



by Danny Estulin

Flamenco Guitar

lamenco music is a folk art of Spain, the child of a polygamous marriage between Iberian, Moorish and Gypsy cultures, whose interaction have both unified and fragmented that country during its history. Because of this tumultuous ancestry, flamenco has been a problematic offspring difficult to categorize, but vigorous and adaptable nonetheless.

The heart of flamenco traditionally has resided in Andalusia, a picturesque region of southern Spain encompassing the Sierra Nevada mountains and the Guadalquivir River Valley. Unguestionably, the major element which has gone into the making of flamenco is the gypsy culture. Yet flamenco music is not, as is often mistakenly assumed, the actual creation of the gypsies. A point of utmost importance is that flamenco is not ethnic music, but a phenomenon of geography and culture. It is a curious fact that the gypsies did not, in any country, create most of the things popularly ascribed to them. The gypsies never were and never will be the originators, in most cases, but are rather the interpreters and perpetuators.

Flamenco, as a distinct type of music, emerged in the eighteenth century. Nevertheless, Andalusia has had a strong musical tradition from ancient times and it would be naive to dissociate flamenco from that heritage. Through the centuries, Andalusia has come to absorb peoples of very different cultures and backgrounds, and has integrated elements of their music into the indigenous prevailing music.


In Andalusia, it seems that the gypsies found something in the music that they did not find elsewhere in their migration through North Africa, the Orient, Spain and the rest of Europe, and which undoubtedly stirred the very fibres of their oriental ancestry. They, in turn, contributed not with culture of their own, but an ability to interpret, the gift of innate musicianship and an inclination to dramatize art and vital life style that echoes the traditional Andalusian way of life.

Flamenco guitar's history differs from that of the classical guitar in that the latter's past is well documented in a multitude of writings that go back many centuries. In contrast, flamenco is an art orally handed down from one generation to the next — no written records exist to enlighten us as to its origins. The evident lack of recorded history may also be attributed to the fact that most of the serious flamenco of the seventeenth and eighteenth century was practised by the gypsies, and most gypsies of the epoch past could neither read nor write.

And now to technique: The traditional flamenco guitar is similar to classical guitar, but has cypress back and sides, not rosewood. It also has a lower action, which gives a much crisper tone, and is fitted with a golpeador (tapping plate). Tuning pegs are fitted instead of machine heads. The left-hand technique in flamenco is identical to that used in playing classical guitar, the main consideration being that the thumb is kept in line with the second and third fingers - classical players should find no real problem as far as the left hand is concerned. It is in the right-hand technique that the majority of people need guidance. For, unlike with the classical guitar, there is no standard right-hand technique the desired sound can be achieved by quite a variety of right-hand techniques. However, a correct way has evolved over the years. At this point I must stress that it is impossible to play flamenco on a steel-strung or folk guitar.

There are four basic techniques to learn. They are, in order of importance: rasqueados (rolls), thumb strokes, picardos (runs) and tremolos. Please do not misunderstand: in order to develop a powerful right-hand, one must spend many uninterrupted years dedicating oneself to flamenco. But I think that the above mentioned methods should be well learned before going on to the more complex techniques.

Rasqueados: The correct way to play a single rasqueado is to begin with the little finger, following in rapid succession with ring, middle and



index fingers, all in the direction of the first string. The single rasqueado often ends with a golpe (tap) in which the ring finger (a) taps the golpeador as the last (index) finger crosses the stings.

The continuous rasqueado is performed in various ways, but here is one example. First, play a single rasqueado, but start the rasqueado again just before the last note of the preceding rasqueado has finished. Repeat this action until a continuous roll is achieved.

Thumb strokes: Thumb strokes are some of the most powerful in flamenco, and only many hours of diligent, everyday practice will enable you to master this difficult stroke. Thumb strokes are often accompanied by a golpe (with the ring finger). When doing this bring the hand around from the classical position until the knuckles face more toward the finger-board. The thumb should always be held straight and the stroke a downward, bringing the thumb to rest on the next string.

Picardos: Picardo is the term for what the classical player would call a poyando, and is usually played with two fingers (i-m or i-a). The most important feature here is to ensure that the fingers work alternately, no matter how difficult the sequence of notes may be.

Tremolo: The tremolo is a soothing, flowing sound consisting of a two-part technique that is more common in solo playing than in any other form. The listener has the illusion of hearing two separate instruments being played simultaneously since the tremolo consists of distinct melodic patterns in the bass and treble voices. As opposed to the classical tremolo (quadruplets p-a-m-i), flamenco tremolo is grouped in quintuplets (p-i-a-m-i).

Let's take a closer look at two of the techniques we have discussed: the tremolo and the rasqueado.

TREMOLO: The thumb (p) should be practised a poyando (rest-stroke) and the rest of the fingers

> played tirando (free-stroke). The exercise that follows should be practised very slowly and deliberately. Be sure that you are articulating separate sounding notes in even rhythm before attempting to play it at a reasonable speed. (Fig.1)

> RASQUEADO: The technique whose sound is automatically identified with flamenco is the rasqueado. The essence of a good rasqueado is strength and control. To develop this, proceed with the following exercise. Make a tight fist with the right

CANADIAN MUSICIAN — 20 — FEBRUARY • 1991

GOOD

eat sleep breathe live_it 24 hours a day everyday let it out get good now





Send Far Free Catalag: Musicians Institute 1655 McCadden Place Box 059 Hallywood, CA 90028 (213) 462-1384

Even Our Smaller Systems Can Fill A Big Hall.

SR4700 Series

You've seen and heard our big systems, installed in major venues around the world and on tour with some of the

> biggest names in the music business. The SR4700 Series Loudspeaker Systems are equally at home on the road or in the hall.

Their legacy comes from Cabaret® Series, a prime player in small to medium club sound reinforcement since the seventies. Their influence is Concert Series," the new standard in packaged JBL systems. With Cabaret as the starting point and

Concert Series as our current direction, we

listened to your comments and suggestions, turning them into the sound system of the nineties and beyond.

The SR4700 Series is pure pro audio. Pure JBL components, the same caliber as those in our larger systems, including the Vented Gap Cooling¹⁴ low frequency drivers and the 2445J compression driver. Pure JBL enclosures, five times stronger than traditional designs, and protected by plastic-coated steel grills and superdurable fabric-laminated plywood cabinets. Pure JBL sensibility, interlocking enclosures with heavy-duty steel handles and recessed input connectors, so they travel tighter, set-up easier and last longer.

SR4700 Series, pure JBL. Be the first in line to hear them today at your local JBL dealer.



Distributed exclusively in Canada by: Gould 6445 Cote de Liesse Montreal, Quebec H4T 1F5 TEL: (514) 342-4441 FAX: (514) 342-5597

GET YOUR NAME **ON THE** COVER OF CANADIAN MUSICIAN

Subscribe to Canada's only magazine for musicians and we'll put your name on the cover of each and every issue. Delivered right to your door! Full of fabulous features on Canada's most successful and musically interesting performers.

Canadian Musician has the most up-to-date information on musical instruments and equipment; all the latest news on who's who, what's what and where it's at; and practical ideas and experience shared by some of Canada's top performers and technicians.



CM has special departments devoted to showcasing new talent; focussing on industry pet peeves and coming trends; new products and how they stand up against rigourous hands-on application. Plus a host of columns that have made CM so popular over the years...songwriting, arranging, lighting, woodwinds, brass, percussion, guitar, bass, keyboards, business, vocals, live sound, imaging, MIDI

Share the spotlight with Canada's number one music celebrities and get your name on the cover of Canadian Musician today! \$16 covers you for a whole year.

PUT ME ON THE COVER OF CANADIAN MUSICIAN!

Please check one: Inside Canada: Outside Canada: 1 yr./\$16 1 yr./\$21 2 yrs./\$28 🗋 2 yrs./\$38 3 yrs./\$38 🗋 3 yrs./\$53 3 5 yrs./\$56 🗋 5 yrs./\$81 Canadian Residents add 7% GST Complete and mail today to:

IUSICIAN

3284 Yonge St., Toronto, ON M4N 3M7 CREDIT CARD HOLDERS CALL: (416) 485-8284 or FAX (416) 485-8924

| Name | |
|---|-------------|
| Company | |
| Address | City |
| Prov/State | Code |
| Charge to my: JVISA MasterCard American Express Card No. Expiry Date | Plus 7% GST |
| Signature | |





An amp, be it a combo amp, amp head or a component system, is required to reproduce the sound of your bass and nothing else. Therefore, you want to buy a system that will do this with the most accuracy. Whether you're buying a bass amp for the first time, or replacing an existing one, the rules for buying remain the same.

The most important rule in a bass amp system audition is: *Use your own bass*. The strings on your bass should be fresh, one or two weeks old. Do not use new strings, one or two days old, as they will briefly enhance the high end response of your bass. Your bass should have its normal sound for listening tests.

Next is a very important rule that should never be ignored: Adjust all tone and equalization controls on the pre-amp, to the flat (no boost or cut) position This allows your bass signal to pass through the preamp stage to the power stage without any alteration in sound. The test is the amp's ability to reproduce the sound of your bass, not the operation of the tone controls. Tone controls are used to obtain a different sound or sounds than your normal sound, as a desired effect. An amp requiring tone control alteration. boosting or cutting to give the truest sound of your bass is not a wise investment. It's robbing you of the option of having flexibility with your sound. Not all preamps have a true flat equalization position. Therefore, an adjustment must be made by ear reference. This is where knowing the sound of your bass is of benefit.

A separate preamp and/or power amp audition can be done using a store stock model of your speaker. There are no electronic components in a speaker that can be substituted during manufacturing, unlike preamps and power amps. Therefore, the sound of your speaker will be consistent with the same model at a music store.

A preamp audition can be done using a power amp at a music store. Be sure to use the same model as your own, or one of good quality. As mentioned, set the tone and equalization controls to the flat position. Once you've determined the accuracy and the sound of the preamp, explore the tone controls. Check for options that you may require. Does the preamp have one or two inputs, a balanced direct output, an effects loop, or a headphone output? The great debate with preamps is whether to buy tube or transistor. The answer is to use your ears and go with the sound you prefer. Power amps are the easiest items to audition. However it should be taken seriously, as a power amp does not need to be updated. Therefore, you can assume it will be a permanent addition. Read the specification sheets and look for a power amp that has the following:

1. The ability to power your speakers — check impedance requirements

2. A large and clean power output — 3% or less THD (Total Harmonic Distortion) Note: 1% or less THD is optimum and generally industry standard.



Dave Freeman is a bassist and songwriter for the Critics, in Toronto.

3. The least amount of weight and size.

Then audition the power amp(s). Most power amps reproduce a bass signal with no problem. However, there are some that don't respond well to the transients of a bass. When this happens, the power amp clips the output and delivers a distorted output, or an output less than potential. The solution is to lower the input signal to a level where clipping does not occur, resulting in a lower output level. This is not an acceptable situation, especially if you can't get the specified output from the amp. It's advisable to pass on a power amp of this nature. One great benefit of recent power amp technology is the end of the "boat anchor" era. Several manufacturers have combined excellent performance specifications with minimum size and weight. I recommend that products of this nature be investigated. There is no

reason whatsoever to drag a fifty-pound power amp around for your bass rig. Also, there is a strange phenomenon which occurs when it's time to load in or out the bass rig — the band disappears. Your back will appreciate every pound you don't lift. Don't be afraid to make a serious investment. Remember, you'll have the amp for awhile. Also, you can never have too much power — as you can always turn down — or too little weight. Why have the reverse?


The rule to audition a speaker cabinet is: Take your amp or preamp and amp, even if the store has the same model. No two amps sound alike, especially tube amps. If possible, connect two different speakers at one time. It's hard to remember the sound of one speaker while connecting another. Pan back and forth between the two cabinets. First, listen to specifics. The low end should be clear and tight, not muffled or boomy. The midrange should be defined, but not honky. The high end should be bright, clear, but not shrill or overbearing. Cabinets with a tweeter should have a level control for the high end. Next, listen to the sound of each cabinet on the whole. Does what you're hearing sound like your bass? Is the sound enhanced, or deficient? Once you have found a speaker you like. leave it connected, and use it as a reference for further listening tests. Then the process becomes a matter of elimination. This in known as A/B comparison testing. I recommend the purchase of a speaker system that is small and modular. This will allow you to use whatever number of cabinets is required for each gig. It will also make it easy to transport the system.

Combo amps contain the three elements discussed: a preamp, a power amp and a speaker, all combined in a self-contained unit. Hence, the name. You have to use a variation of the rules used for separate components. Instead of A/B comparisons between separate components, it is done between combo amps. Apply the rules for the preamp and the speaker, but don't be too concerned with the power amp specifications.

The overall rule for purchasing equipment is KISS: Keep It Simple, Stupid. Remember, your bass is your sound and the sound source. Bells, whistles and neon lights do not make an amp sound or function any better. They're marketing ploys used often to help sell a product.

Until next time, practice and persevere!

The ULTIMATE INDUSTRY RESOURCE BOOK



The Canadian music industry has flourished over the past decade and has produced world-class performers, songwriters, producers, studios and equipment manufacturers. In only one place can you find all of what Canada has to offer in the music industry — MUSIC DIRECTORY CANADA.

The fifth edition of MDC is available now and contains over 6,000 listings in almost 60 categories and almost 700 pages — in short, the only resource you'll need to find the who, what, where and when of the Canadian music scene.

MUSIC DIRECTORY CANADA is available now. Use the coupon below or call (416) 485-1049 and use your credit card.

| 646 |
|----------------------------|
| PAGES, |
| ¢ • (.95 |
| \$26 ^{.95} |

Published by CM Books, a division of Norris-Whitney Communications Inc.

| plus \$3.00 sh | copies of Music I ipping and handling. g a cheque/money order : UISA D Mastercard | for \$ | ition), at \$26.95 |
|---------------------------|--|---|--------------------|
| Card No. | | Expiry Date | |
| Signature | | | |
| Name | | | |
| Address | | City | |
| Prov/State | Code | Telephone Number (|) |
| M4N 3M7 OR TELEPHONE C | FAX: (416) 485-8924 ORDERS ARE WELCOM | OOKS, 3284 YONGE ST., TO E, HAVE CREDIT CARD REA res and book stores across Can | DY (416) 485-1049 |

PERCUSSION

by Michael Root

GROOVE CLICKING WITH THE GROOVE

hough the use of click has become more prevalent in recent years in both live and studio settings, many drummers have found it difficult to make friends with this little 'metrognome.' Drummers may well argue that the click has its disadvantages, but when the producer makes the call as to whether or not you'll be playing with one, the discussion is moot. Reasons for using the click are usually obvious and legitimate (e.g. sequences will be added after the drum track). So our question here is: When using a click, how can l, the drummer, function with maximum comfort and musicality without feeling I am a slave to a machine, drowning in a sea of sterility? Or, on a more basic level: How can I overcome my fear of the click if I have only experienced the abysmal failure of not being able to get four bars into a tune when using one?

Part of the solution to both questions (besides practising to a metronome) involves two things — one, understanding your natural timekeeping ability, and two, positioning with the click.

Concerning the first, here's an interesting anecdote. Some years ago I made a discovery which has since become key to me when playing with machines. I would often, upon getting home after a gig, sit on my bed and play little drum solos on my thighs with a pair of sticks, sometimes to the point of light bruising. One night I nearly fell off the bed as I finished my nightly 'skin bash' when I realized that, for months, I had been playing in near perfect time, at sixty beats per minute, to...my alarm clock! For nights after I would forget this until 1 stopped playing, when I would again hear the clock as it kept the same time I had been keeping myself. I had not been listening to the clock, but I had been hearing it.

I think we can infer from this that the subconscious can be aware of things that we may not be *making* ourselves aware of. I'm sure you've seen very young children dancing in good time to music. I really doubt that they are thinking much about it at all, let alone *worrying* about it. Of course we've all seen grown men and women on dance floors everywhere, proving you can have a good time without having any time at all. But they're probably not endeavouring to become drummers, either. So, if you *are* a drummer, you *must* have a degree of God-given timekeeping ability. For this good reason you don't necessarily have to *force* yourself to keep good time, even with a click.

The drummer should know that, by relaxing into the feel of the music, being aware of the click but not being consumed by it, and having confidence in his natural (and practised) musical ability, he can eventually learn to sync with the click almost effortlessly.

Now let's consider the second thing, which we'll call *positioning*. This is a



Michael Root plays drums with Paul Janz.

conscious approach to the click which works in tandem with the unconscious aspect I've touched on. By mentally situating yourself behind the time, you can avoid this problem: The drummer who gets himself all on the 'edge of his seat' trying to stay 'on top' of the click will, when he screws up, probably find himself ahead of the click. Beside being the most disorienting place to be in relation to the click (versus behind it), by the time you slo-o-ow down to recapture the groove (criminal drumming), it probably won't be there anymore. So, to make a somewhat esoteric analogy, try to ride the click the way a motorcyclist will sometimes get in tow behind a tractor trailer and be drawn along in the slipstream. I don't mean 'flaming' along behind the click. I mean that, by laying back in the time, you will be able to keep the click ahead of you and aurally in view (versus behind you, out of view), and avoid getting into that ugly zone where the only thing on your mind is, 'Help!' Your drum part will sit with sequences with a more relaxed, human feel, and time compensations involving bringing the time forward will not sound nearly as annoying as falling back. The click may be the only thing a drummer should ever follow. You just can't lead a click because machines are bad listeners.

No amount of insight is of much value without practical implementation. Only by practising with a metronome and/or drum machine will these points become clear. As you pit your playing against unforgiving machines you will discover the nature of your tendencies to fluctuate the time.

Understanding and practising concepts like these has improved my time immensely. I often find myself in live situations with a click almost forgetting it's there. I use a small monitor under my hi-hat which gives me a click only, programmed to follow the song dynamic and sit just under the mix of my main monitor. Even when I don't give it my full attention, I know it still registers in my ear. It's quite a confidence boost to sort of 'wake up' to the click halfway through a song and find out you haven't blown it yet.

In the end, the real benefit of working with clicks is that your time will be better, period. Paradoxically, the real test is how consistent you are without one. I remember how proud I was when I told a famous drummer, who had just watched me perform, that I had used a click for the whole set, and he replied, "Aw, man, now I don't know if you speed up or slow down." Interesting.

In closing, remember that the click is like a dog that will only bite you if you're afraid of it. Relax. You are not a slave to technology. It is a tool, a helper, your slave. You are not a drummer under a (excuse me) 'click-tatorship.' Groove is still job number one and machines exist to assist you in accomplishing that.

I hope these ideas will help you to get more freed up in your work with clicks. And, I hope you find yourself so deep in the groove that your favourite drum machine will short-circuit with embarrassment.

This is my concluding article on 'groove.' So, until next time, God bless and stick with it.

by Dave Dunlop

тне L

riting a brass column for Canadian Musician is something I've always wanted to do. Unfortunately, every topic has been covered. Well, almost - one area that hasn't been addressed is the future of brass playing. I'm no Kreskin, but after eighteen years of playing professionally, I've made a few observations.

BRASS

The steady decline of trombone and trumpet players enrolling in college and university music programs suggests that many high school brass players aren't willing to take a chance on a full-time music career. It's a tough decision, but if you have talent, it shouldn't be that difficult; and it definitely beats selling shoes.

The war between real and synthetic horns continues. But real instruments are gradually returning to favour in jingles, movie soundtracks and, most importantly, recorded music. The reason is simple it takes forever to duplicate what a live horn section can do. More to the point, however, all of the nuances of a horn section (shakes, falls, bends, sforzandi, etc.)

sound ridiculous on sample keyboards.

While we're on the subject of synthesizer technology, a common sound on pop recordings is a mix of horns and synth (although quite often the horns are mixed to an almost inaudible level below the keyboards). It's important to know how to play with synthesizers for this situation: i.e., match the vibrato, attack and cut-offs, and the two sounds usually work.

The economy of late isn't helping the live music scene. Business is down for most dance bands, and many clubs are cutting back large bands. Wedding bands still use horns, however, and the resurgence of r'n'b has created work in some clubs. Here in Toronto, Latin music is providing work for many horn players and, of course, many classical orchestras still use trombones and trumpets. A further possibility is the theatre


But the days of weekly (and daily) television shows with live bands, travelling bands and hotels using large house bands seem to be over. These days everything is trimmed down to a bare minimum. In spite of this, horns are still an integral part of all kinds of music, and will be around, at least in live and recorded music, a lot longer than Emulators and Fairlights. You can quote me on that!

We can draw some conclusions from these trends and changes in the overall picture. Learning classic r'n'b horn lines, like those heard on records by James Brown and Aretha Franklin, is a good place to start. And don't forget Chicago; Blood, Sweat & Tears, and Earth, Wind & Fire. (Or, if your future is in the classical arena, practice those orchestral excerpts.)

As well, it would be wise to learn standards, practice with synthesizers and listen to other brass players. Be musically flexible.

There will always be room for quality brass players. You can, however, expect to pay your dues. That will never change.

Dave Dunlop is a freelance trumpet player based in Toronto.




CANADIAN MUSICIAN - 29 FEBRUARY • 1991



PARTICIPATING UNIVERSITIES The University of Alberta Brandon University The University of Calgary The University of Calgary The University of Manitoba The University of Manitoba The University of Ragina

Western Board of Music The University of Alberta Edmonton, Alberta T6G 2E6 Telephone (403) 492-3264





Developing Time Feel

(FIG 6)

ODWIND

hen I first started playing saxophone I was always told to get a good sound, because it was the first thing anyone would hear. These days I would still say a good sound was extremely important, but I might add that in jazz, a good *time* feel is almost or even more important. After all, John Coltrane's sound was considered too bright and loud. Even Charlie Parker's sound wasn't acceptable to some people. However, no one doubted that he could swing. Sound, then, like jazz, can be a very subjective thing; but if a player's time feel is bad, it's hard to tell what's going on.

I do a few exercises with my students to help them develop a good time feel, which I would like to discuss here.

First, the most important thing you can do to develop your own time feel is to *listen*: Listen to records, listen to live jazz, listen to each individual instrument and listen to how they play together and react to each other. Don't just buy play-along records, learn the tunes and then expect to play with a live band, because you'll still sound like you're playing with a record. The nicest way I can describe this is by saying it will sound like a one-way conversation.

Now to the concept of time feel. I think of time in jazz not in 4/4, but actually on a 12/8 grid. (FIG. 1)



1/8 notes would feel like this: (FIG. 2)



I've heard these described as gap triplets, skip triplets or jazz 1/8ths.

In 4/4, then, even though the 1/8ths are written straight, they are played as triplets: read:



played:




Now, how to apply this. Take a major scale, and play the scale tonguing all the notes. Tongue the chord tones twice.

After you're comfortable with this, try taking out the middle triplet.

by Alex Dean



Once this is comfortable, try applying this concept to the two bop scales:



2. the dominant or b7 bop scale (FIG. 8)

When the two bop scales are feeling comfortable, try putting the pulse or click of the metronome on beats 2 and 4 where the pulse is in jazz anyway. A quick way to find this is to call the first click you hear beat 4. For example,

```
4 1234 rather than 1234
x x x x x x
```

At this point I'd like to introduce the concept of chromatic approach tones. I create a 11m7 V7 17 sentence using diatonic four-note chords. I have my students approach each note by a semi-tone below the tone. Once again I do this with a triplet feel, keeping the pulse (or click) of the metronome on beats 2 and 4.

(FIG. 9) المحمط لمتدلمة والمتعمة فتعمل التوقي ومتور المدا

The reason I don't start the four-note chord until beat 3 of the third bar or I maj7 chord is so the student can hear the resolution of the dominant 7th.

As with all these exercises this should be practised in all twelve keys to develop facility on the horn. It is also possible to move the chromatic tone so that it is not just an upbeat but also a downbeat. However, generally the accent in bebop is on the chord tone, whether it is a downbeat or an upbeat. When the tempo speeds up, the 1/8th generally straightens out, but the accents are still on the chord tones.

I should also point out that the concept of chromatic approach tones can also be applied to all the available partials (9th, 11th, etc.) on all chords.

I would sum up by reiterating that the most important tools you have for learning are your ears, and to use them all you have to do is listen.

Toronto-based saxophonist Alex Dean has played and recorded with Gil Evans, Jim Galloway, Aaron Davis, Phil Nimmons, Jay McShann and Rob McConnell's Boss Brass. Both Feet, his second recording with his quintet, is available on Unity.

PERFECT REPRODUCTION FURNITURE.



SX-PR350 **H**-S

The new Technics digital ensemble range with HSS (Harmonics Source Sampling), is the first major leap in piano technology for years.

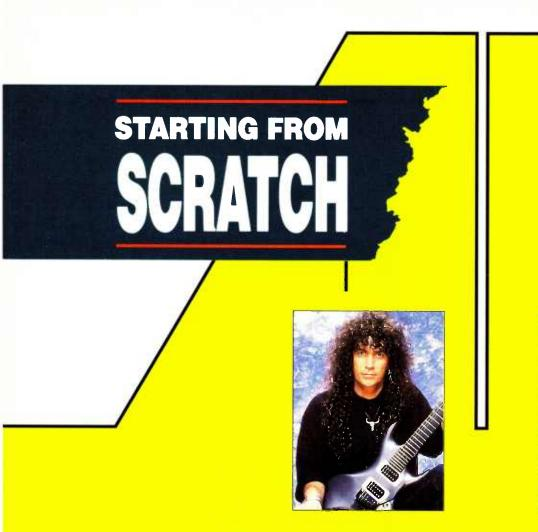
We've digitally sampled the direct, reflected and resonating sounds of a concert grand, for the closest reproduction ever achieved. And while the boffins have been busy with sound, our designers have been searching for a new look. The classically styled natural wood finish cunningly conceals the powerful six speaker hi-fi sound system.

Whilst the finely chiselled keys respond with a crafted concert touch action ideal for the most demanding pianist.

In fact this combination of craftsmanship and technology mean that even though it's at home anywhere, the SX-PR350 is far from being purely ornamental.



For dealer nearest you Ph: 604-273-4976





BY DON BREITHAUPT

hen the power ballad "When I'm With You" rocketed to the top of the *Billboard* Hot 100 in early 1989, six

years after the demise of Sheriff, the Canadian band that spawned it, explanations were hard to come by. The bare facts were simple enough — deejays in Las Vegas and Phoenix who had resurrected the song encountered phenomenal listener approval, and the resulting momentum proved unstoppable. What was harder to comprehend was that at the height of the video boom, an act with no hot clip, no image and no six-figure promotional budget had hit the musical jackpot with good old-fashioned grassroots audience support. It was a testament to the durability of a good song. Though "When I'm With You" had done respectable business in Canada in its original 1983 release, it had never cracked the U.S. charts until its unexpected second honeymoon.

In spring 1989, former Sheriff members Arnold Lanni and Wolf Hassell were several years into a new career as Frozen Ghost. Sheriff's singer, Freddy Curci, and lead guitarist, Steve DeMarchi, were less visible. But not for long. The two had built a sixteen-track studio in Toronto and were in the midst of painstakingly demoing their original material when Sheriff suddenly became a household name. The lesson of "When I'm With You" — that traditional pop criteria like emotion-packed vocals and solid production still mattered — was not lost on Curci and DeMarchi. They continued the detailed work of creating world-class rock in a humble setting.

PHOTOGRAPHY BY ANNA MARIA DI SANTO



With the help of engineer David Runstedler, they committed guitars, vocals and cymbals to tape, running drums (performed in real time via pads into a sequencer) and keyboards from a sync track as they went. "We would leave things off to conserve tracks whenever we could," says De-Marchi, "One time we wiped a bass track to make room for a back-up vocal, then redid the bass when the vocals were bounced." Guitar amps were placed in the wine cellar. A lead vocal was recorded in DeMarchi's mother's bedroom. Throughout, a fix-it-in-the-mix philosophy was avoided. "We were planning to mix it ourselves," says DeMarchi. "What was on tape had to sound good."

Then the phone calls started. The interested parties, mostly managers and agents whose interest had been piqued by the single-digit success of "When I'm With You," wanted to know the duo's plans.

A trip to Los Angeles provided the setting for the birth of Alias, one of 1990's biggest success stories. "We ran into Mike (Derosier, the band's drummer), who had been playing with Richard Marx," says DeMarchi. Derosier, a founding member of Heart, was looking to get back into a regular band situation, and brought ex-Heart cohorts Roger Fisher (guitar) and Steve Fossen (bass) into what would soon become Alias.

The name is ostensibly a nod to the quintet's illustrious past. But its implication of anonymity gives a clue to the band's priorities: These guys want the emphasis on the music. The album cover gives listeners nothing to latch onto in terms of visual identity. The implicit command is *listen*.

We caught up with Alias' Canadian contingent on a recent U.S. junket opening for REO Speedwagon. DeMarchi and Curci's comments had the ring of hard-won truth. "When Sheriff broke up, everyone wound up with nothing maybe an amp or a monitor here or there, but basically nothing," says DeMarchi. But there is a certain liberation in starting from scratch, and the Curci/DeMarchi comeback seems strikingly methodical and deliberate, particularly in a business whose basic unit of measurement is the overnight sensation. When it came time to negotiate with labels, the duo knew what to watch out for. "Getting signed is only the beginning. We wanted commitment from a record company, not just, 'We'll throw it against the wall and if it sticks, great.' Otherwise, it's not worth doing."

If that sounds light years away from a starry-eyed kid for whom signing any contract with a major-label logo on it is paradise, you're getting the picture.

Alias' wealth of experience also came in handy in the Hollywood studio jungle. Having recorded at most of Toronto's major studios, and realizing the difference between here and there is mostly one of attitude (not hardware), DeMarchi and Curci went into Capitol Studios L.A. knowing their methods were already sound. They had, after all, landed a record deal with their basement tapes. For five of the album's eleven tracks, they bounced their sixteen-track masters up to twentyfour and took it from there. "These guys couldn't believe the guitar sounds we had," says DeMarchi. "We had used an old (Shure) SM-58 on the Marshalls in Toronto. But we had taken our time adding the guitars to the beds. In L.A. it's: 'Does it sound good? Then record it!'"

Contrary to the conventional wisdom, then, care and craft *can* substitute for technology. "We took a big chance making a record on our little sixteen-track," says DeMarchi. "If nothing else, it's proof you can do it in any format. The quality is the same."

Prestige Studio . The uncompromising sound of 100% birch. Brilliant high end attack, superior low end depth and slightly reduced

mid range presence. More simply stated, the sound is "naturally equalized." Prestige Studio's extremely dense

birch shells and Pearl's exclusive internal finishing technique combine to produce a drum with

lasting sustain uncharacteristic of birch drums offered by any other manufacturer. Prestige

Studio's exacting sound properties are complimented by it's lustrous exterior

finishes, available in a variety of opaque and translucent lacquers. The acoustic

complexity of birch. The visual excellence of hand craftsmanship. From

recording artistry to the theater of live music. Prestige Studio.

ear

ear

The best reason to play drums.

BLX-24D-7 with options in # 113 sheer blue

Distributed in Canada exclusively by: Erikson, 378 Isabey, Ville St. Laurent, PQ H4T 1W1 (514) 738-3000

100% high density hand selected birch shell, 6 ply, cross laminated and internally sealed.

PIE

ALIAS

For producer Rick Neigher, whose credits include Vixen and Tonio K, the hard work began when it was time to start recording the new songs in L.A. The task at hand was to partially emulate the sound of the Toronto demos (particularly the drum sounds) in order to maintain the album's sonic identity. For the studio staff, that was a tall order. "For example, we knew from experience that the right mic for Freddy's voice was the AKG 414," says DeMarchi. "But they didn't believe it. They kept renting all these tube mics worth a couple of grand each. Finally, we ended up using the 414."

But the sparkling results of the L.A. sessions belie any north/south differences in methodology. Neigher's knack for stripping the songs to their essentials proved to be a good balance for the pristine order of the Toronto sessions. "It's important to get a new set of ears involved, so you're not just pleasing yourself," says DeMarchi. For Curci's part, Alias is only the latest

For Curci's part, Alias is only the latest instalment in an encouraging musical career. Having had only eight vocal lessons in his life, he took the success of Sheriff as "a reassurance that I was doing things correctly. I learned to sing by singing a lot." Maintaining the stratospheric vocal power that is his signature — Curci has been compared to Steve Perry — is difficult amid a hectic performance schedule, interviews and endless hours on tour buses. Curci's secret is simple: "I try to get some sleep and stay healthy."

While the road had its downside, Curci says it has been "fertile for writing. I don't think this is a band that will experience the second-album jitters. Everybody writes, and our philosophy is that the best songs make the record." To facilitate writing while on tour, Curci and DeMarchi share a TASCAM eighttrack machine with a twelve-channel mixer, a Korg M-1 synthesizer and a multi-effects unit.

Alias' Apparatus

Both Freddy Curci and Steve De-Marchi use a Marshall JCM 800 50-watt head with a 4x12 cabinet, an Ibanez guitar with a Floyd Rose, and a Samson wireless. Roger Fisher uses Fisher guitars and Fisher 4x12 speaker cabinets with Marshall heads. All three guitarists use Ovation 12-string acoustics.

Bassist Steve Fossen uses a 5string Fender bass, a Peavey mega amp head with 4x10 and 2x15 enclosures and a Samson wireless. Drummer Mike Derosier plays Ludwig drums.

"It's good for basics, for dragging into your hotel room," says Curci. "I always keep a Sony micro-cassette on my person for ideas. Then, if it warrants it, we'll do it on the eighttrack."

As writing partners, Curci and DeMarchi defy the simpler models of yesteryear. "It's never the same twice," says Curci. "If I get an idea while I'm driving," says DeMarchi, "I'II pull over, call home and sing it into my answering machine. We don't have standard method. Some songs start with a drum groove, some start with a guitar lick. 'More Than Words Can Say' came from the lyrical idea. 'Heroes' started with a melody."

Even more complicated than writing with a partner is sharing lead guitar chores with another person. Both DeMarchi and Roger Fisher are used to taking centre stage. "We were both nervous about that," says De-Marchi. But the extra muscle the two guitarists add to the Alias sound more than compensates for logistical problems like who plays which part. It also allows for what De-Marchi describes as a "little guitar battle" in the show. To maintain a "live" energy while in the studio, Alias cut many tracks live off the floor, some in record time. "For 'The Power,' 'Haunted Heart' and 'More Than Words Can Say,' we spent maybe twenty minutes rehearsing, then laid them down," says De-Marchi. That kind of confidence comes only after years in the business, and while Alias isn't avoiding its past (the band does "When I'm With You" and Heart's "Barracuda" in concert), its world-beating debut album serves notice that this band-from-the-ashes has a very bright future indeed.

LANDSTROM

CAUTION! SHARKFIN AREA

The competition out there is fierce - in fact it's a regular frenzy. Sometimes you need an edge or maybe three edges. The Sharkfin pick sharpens


your pick attack by offering three different picking edges. A rounded side for speed picking and a serrated side for a scraping metallic feel... whichever suits your sound.

For a limited time send us \$1 to cover shipping and we'll send you two varying gauge sharkfin picks, so you can test the waters and get an edge or three. Make your check or money order payable to J. D'Addario & Co., Inc. (US dollars only please) Offer expires April 15, 1991.

Send your check or money order to: Sharkfin Pick Offer J. D'Addario & Co., Inc. PO Box J E. Farmingdale, NY 11735

Sole US Importer • J. D'Addario & Co., Inc.: In Canada J. D'Addario & Co. (Canada) Ltd.

ORIGINAL



A GUIDE TO GETTING Signed

by Christopher Gudgeon

In the beginning, there was a U.S. independent record deal with Dr. Dream. Dr. Dream led to Intrepid and, with distribution through Capitol, to the Canadian release of Bob's Your Uncle's Tale of 2 Legs in October of '90.

ound confusing? Well, it's all part of the rocky ride Bob's Your Uncle took on the way to their first record deal. Once called "Canada's sexiest unsigned band," The Bobs worked diligently for over two years to piece together "the deal."

Things were looking good for the Vancouver-based band in the summer of 1989. They were featured in the Canadian Showcase at New York's New Music Seminar. Playing with Spirit Of The West, Chalk Circle and The Holly Cole Trio, The Bobs were in great company. Frank Weipert, the band's manager, says that their expectations ran high at the seminar.

"We turned in a really favourable performance, as did Spirit Of The West. The general buzz in the room was that ourselves and Spirit would be the ones getting the nod for a record deal. We had every major A&R person from the U.S. sitting in the audience. Everybody made the assumption that it was a done deal. At the time we were offered a couple of independent deals. But we had to back-burner those.

Unfortunately, the major deal never materialized. Lead singer and guitarist Sook-Yin Lee says that the big labels seemed interested, but always with reservations. "They always had a "but": they loved

us, 'but.' It was

frustrating, but un-

derstandable. We

are a very original,

challenging band. A

record company

sees that, likes it, but

worries that we will

looked promising

during the summer

of 1989 looked bleak

by the winter. The

band had a great

reputation for off-

the-wall live shows,

and a completed,

self-produced

album (circa \$15,000).

But no deal. Accord-

ing to Weipert, the

band was in a jam.

''We

couldn't

So, what had

be a hard sell."

lack of good independent distribution for product in Canada. Radio can't play something that isn't in the stores, that isn't available.

But wait. The story has a happy ending, and as fate would have it, it all came together at this year's New Music Seminar. Dr. Dream ran into some people from Canada's Intrepid Records, who boast the likes of National Velvet. Intrepid, who have a pressing and distribution arrangement with Capitol, picked up the Canadian rights to A Tale Of 2 Legs. On October 1 of this year, the album was finally released at home.

Was it worth all the work? Well, even before the album was released in Canada, Bob's Your Uncle was the number one played band on college radio stations across the country. Sook-Yin Lee believes that the hard work the band put into the project will make things easier next time around.

"We've been playing together and working towards a record deal since 1985; I mean, right now we're on our fifth cross-country tour, so we're not kidding ourselves about anything happening overnight. It takes a lot of work to convince a record company that you're serious about the music. This

A Well-Equipped Bob's Your Uncle

Space is at a premium for The Bobs, who have "dirty" sound. Effects: Pearl flanger, Ibanez DDL, DOD A-B box, Boss DI. Harps include a selection of Hohner Special Chromonica 270s. He also plays a Paul Dean Odyssey electric guitar.

James Junger

Aria Pro II electric guitar. Stella 4-string tenor acoustic. Yamaha 100 head with two 12" speakers. Effects: Ibanez digital delay, Amdeck compressor and chorus, Boss volume pedal, Rat distortion. "Toupee by Dansworth "

Sook-Yin Lee

Fender Squire electric guitar. Roland Chorus. Roland Cube Amp. Other assorted stuff includes: 1" circumference 4.5 foot long PCV tube; baby blue, 12-key toy piano; transistor radio; detachable, multi-coloured trumpet whistle; sliding whistle; honking cock kazoo; train whistle; warbler.

album is in fact over a vear-and-a-half old. I listen to it now and I'm very proud of it, but I think that we were a very independent band when we recorded it. We've grown a lot since then. I can hardly wait to get into the studio again.''

Weipert, as well, is optimistic about Bob's Your Uncle. He believes that labels like ''alternative' and ''independent," which the band has been stuck with - labels which perhaps scared off some of the major record companies last time around will

to load all their equipment into a converted school bus named Bob. **Bernie Radelfinger** Larivee and Ibanez basses, Galien Kruger bass head, 15" single EV cabinet. Effects: Amdele

flanger, Pearl delay, Boss chorus, Morley volume pedal. Black 1mm Dunlop pick.

John Rule

Canwood drum kit: 10"x 10", 12"x 12" toms; 16"x 16" floor tom; 14"x 20" bass; Pearl snare: Ambassador heads on top, Diplomats on the bottom. Cymbals: 20" Sabian Dry Ride, 18" and 16" Sabian crashes, 10" Sabian splash, 14" Zildjan New Beat hi-hats. Collarlock system, with Tama and Pearl hardware. Vic Firth 5A sticks.

Peter Lizotte

Peter uses two amps: a Fender Princeton, for clean sounds, and an old Gibson BR-A, with a Shure SD-245 high impedance mic, for his

secure a deal with the majors, and the independents had their noses out of joint because we turned them down once. So I went back to the independents with my tail between my legs, and I went to Dr. Dream, who happened to have a band drop out of their release cycle. They said, 'Well, you've got the finished album, we love the band, we've got some space to go and release the album — maybe we can reach some sort of agreement and do the distribution for you in the States."

Finally, in June of this year, A Tale of 2 Legs was released in the U.S. by Dr. Dream. Now they were in an even stranger situation: a Canadian band, on an American label, with no distribution in Canada. Bob's Your Uncle originally tried to go the independent distribution route in their homeland:

"We were sitting in a situation where our U.S. label would import the album into Canada," says Weipart. "The album would go for a fairly hefty price, maybe \$10 on cassette, and maybe \$17 on CD. It's just an example of what I see as the biggest problem in Canadian music today --- that is, the

grow less important as the band matures.

"It's not a matter of the band shifting for the market, or the market shifting to accommodate the band. It's important to realize that for the large system, be it the media, be it the record companies, be it whatever, their reaction time to trends is slow. They've never been leaders; they only react to what's going on. Whatever they consider to be the Next Big Thing has already been two or three years in the making. I don't know if Bob's your Uncle will ever change for the market. They will mature as a band. It will take us maybe another year, but we'll make it."

In the meantime, the band continues to stay hard at it. They're completing their fifth cross-Canada tour in Bob, a converted school bus, and are looking to piece together their next record deal. A Tale Of 2 Legs won't be the last story we hear from Bob's Your Uncle.

BY DAVID HENMAN

R

hen I lived there in the late seventies/early eighties, I often heard N.D.G. (Notre-Dame De Grâce in Montreal) referred to as the "musician's ghetto." I suppose, to look at us sitting in the noonday sun on a park bench along Sherbrooke Street West, clutching a quart bottle of Molson's beer and/or an acoustic guitar, it's not too hard to understand from whence that ignoble epithet arose. Recently I went back, on a mission which found me sitting in the Kent Pizzeria on a sunny Saturday morning (less than a block from the aforementioned park bench), over too many early morning cigarettes and cups of coffee, conducting an investigation into a band/ project

called Sneaky James. This investigation was born during the late summer of last year, when lead vocalist James Mahaffey dropped off a fourteen-song demo that he was shopping to A&R departments in Toronto.

PHOTO: PATRICIA GREER

Because our "Showcase" department attracts hundreds of tapes from unsigned artists, it's much like having our own little A&R department. And while it is not within the mandate of *Canadian Musician* to go out on a limb for — or to discover — new artists, this tape was too exciting, too much fun and far too powerfully performed and recorded to just file somewhere.

"The eight songs on side A," explains lead vocalist, piano and harmonica player Mahaffey," were done on twenty-four tracks, a full-blown production on a relatively limited budget. We thought, if we're going to do it, we might as well do it as big as we can." "Otherwise," interjects guitarist and backing vocalist Wayne Dwyer," we'd just have to redo it anyway." These eight tracks were recorded at Montreal Sound and produced by SCI Productions (Bill Szawlowski and April Wine guitarist Gary Moffet). to play drums. Mahaffey played drums on the 24-track demo — he started out playing drums and, later, keyboards. Jeff Phillips, of Gould Marketing in Montreal, loaned us the Otari," confesses Dwyer,"as well as a Seck 12-channel board, an AKG ADR-68k reverb...about fifty thousand dollars worth of recording gear!" <u>The Mahaffey/Dwyer songwriting team combines</u>,

This is where Jim Ayoub (Mahogany Rush) was brought in

predominantly, Dwyer's music and Mahaffey's lyrics, which are usually added after the music is finished. "I'm pretty much a failure when it comes to relationships," Mahaffey confides," so I've got enough lyrical inspiration to last the rest of my life!"

At this point, the band consists of whoever shows up, and lately that has included Jim Ayoub, who spent many years behind the kit with Mahogany Rush. "We're the only two that

Due to the difficulty of raising the money, the recording project took about a year and a half. "We received two grants from the Quebec government," Mahaffey reveals. "We had applied to FAC-TOR and to MusicAction — which is the same as FACTOR but strictly for the French scene — but to no avail."

One of the most remarkable things about Sneaky James' demo is that it sounds like a very high quality live recording. Interestingly, this was not an accident: "Gary and Bill (SCI) talk about 'sound pressure' going onto the tape — they record hot, so that some of the excite-

Sneaky James' Private Stock

Like Alex Lifeson of Rush, Wayne Dwyer uses Odyssey guitars. "They were made in Vancouver, and the company has since gone under. So far I've found two of them, and bought both. They've got a certain feel that I've never found anywhere else. I've also got a '62 SG Special. I've been offered a lot of money for it, but I refuse to part with it. One of my Odysseys has DiMarzio Super Distortion pickups, but I've been thinking of changing them. I don't use a whammy-bar - I'm kind of a purist, I guess. I use an ADA MP-1 preamp, which I love. Unfortunately, the solid state circuit is not as clean as it could be. I use an Alesis MIDIverb II, and a

MIDI pedal. I also have a BBE Stinger. I'm not sure what it does — it's kind of an enhancer but you can sure tell when it's off. My amp is a Bryston 3B power amp, 175 watts per side, with a Marshall 4X12 bottom. I run stereo, so on the other side I have a Marshall 100 watt head and a 4X10 bottom.

"I plan to get a MIDIverb III, because it's programmable."

James Mahaffey uses an AKG wireless microphone. In some shows, he'll play a Hohner harmonica and a Roland U20 for its piano and Hammond B3 organ sounds. "It has an amazing grand piano sound. I go direct into the PA console and hear it back through the monitors." were dumb enough to stick at it all this time," jokes Mahaffey. "We're the writing core. Wayne and I take care of everything — writing the tunes, doing all the business. It's a lot more efficient that way. The industry being what it is these days, you have to be very efficient. Don't beat around the bush, get to the point which, in the end, is the music."

The music, in this case, if you'll permit a little "mini-review," is what I would call "boys' club" rock 'n' roll. It's rowdy, raunchy, rude and rated X. (The first song is called "Wedlock Headlock"). It has that joyous, devil-

ment and the loudness actually translate onto tape," explains Dwyer.

At Studio Victor, where the bed tracks were laid down before going to Montreal Sound, a natural drum-miking technique was used. "The ambient and reverb type of sounds on the kit are room sounds," says Mahaffey. "The drum room at Studio Victor is like a small gymnasium. It's all oak, and round, with parabolic reflectors built into the walls."

Studio Victor uses an Otari 24-track recorder. At Montreal Sound it was an MCI 24-track and a Harrison 32-buss console. Dwyer elaborates: "We used a couple of old Urei leveling amplifiers, as well as Gatex gates, Lexicon reverbs, and so on. We had a ton of vocal mics to choose from, but used a Shure SM58 about half the time, as well as an AKG 414. We kept the headphones pretty loud."

"I did each vocal track about three times straight through," recalls Mahaffey,"and then Gary and Bill did 'compilation' tracks, where you take the best parts of each performance and distil them down to one complete 'take.'"

Side B was done in Dwyer's basement on an eight-track Otari. For my money it sounds as good, and easily as exciting, as the 24-track stuff. may-car, good time feel that rock 'n' roll (and many other kinds of music) were always meant to have. Though they don't sound at all like The Black Crowes or The London Quireboys, Sneaky James has its heart in pretty much that same place: the roar of a Hammond B3, the scream of a slide guitar, the thunder of a loud drum kit and, naturally, great rock 'n' roll songs and singing.

"We've been doing this for years," Mahaffey points out, "and it concerns me that we might be perceived as bandwagon jumpers, or trend followers, which is not at all the case."

What is it like surviving as an original band in Montreal? Probably the same as anywhere else. Whether you live in Armpit, Saskatchewan or Sleeping Bag, Manitoba (or anywhere else in the world), one thing holds true: Cover bands make money, original bands — up to a point — don't.

"We've developed a bit of a following," concedes Mahaffey. Is a major record deal — and national exposure — just down the road? Inevitably, if there's any justice. But, as most of us know (or will eventually find out), that can be a long and bumpy road. Sneaky James makes great rock 'n' roll, and the rest of the country deserves to hear it.

CANADIAN MUSICIAN — 39 — FEBRUARY • 1991 World Radio History By Richard Chycki STAR SING THE GREMLIN GROUND LOOP

The Big Letdown

So you finally did it! In a wild frenzy of retail sharkfest and cheque writing, you've managed to exhaust your bank account and come home with some quality gear. Anxiously anticipating instant tonal gratification, you patch it all together and throw the master power switch. BBBBBBRRRRRZZZZZZ!!!!! Hey, what's with all that noise??!! Frantically double checking the spec sheets, you're sure you bought good quiet gear; so what happened to the awesome sound your freshly poverty-stricken ears were so badly yearning? Alas, my friend, you are another victim of the heinous ground loop.

Understanding the concept and causes of these gremlins will help to formulate effective measures to eradicate them. The term "ground" is somewhat ambiguous when applied to audio equipment; a processor can have several "grounds" within a single unit — the shield ground (case) and the signal ground (audio). These grounds end up being tied together at a single point within the unit, hopefully with some kind of option to allow them to be isolated from one another. Each piece of gear in our rig has its own internal matrix. Problems usually arise from the methods by which all of the equipment, and therefore the individual ground matrices, are interconnected.

The Prognosis

All ground points have a resistance between them, albeit small, due to the fact that a perfect conductor does not exist. Current flowing through these ground points creates a voltage, not the absolute zero-volt level we would like to see at a ground point. Creating a loop by connecting these grounds together via two or more paths allows current to flow between grounds of different potentials. This is done via the shield(s) of the audio cable(s) and the third pin of the power cable. And the more gear that is interconnected, the more complex the ground loop becomes and the noisier the rig can get.

The resultant interactive hum and noise is a combination of power supply ripple and external interference caught by the shield bleeding into the audio path via our

Continued...

Damn Yankees Rocks with Digi Tech



Ted Nugent, Tommy Shaw, Jack Blades and Michael Cartellone left nothing to chance for their debut world tour. They selected DigiTech to handle their signal processing needs. Below is just some of the DigiTech gear they're using.

Two GSP 21 Guitar Signal Processors 21 effects, up to 10 at a time, plus a full function foot controller. Applications: for guitar effects.



Two Whammy Pedals Up to 2 octave up/down smooth note/ chord bending, pitch detune, and harmony interval shifting. Applications: for guitar effects

Three IPS 33B Super Harmony Machines

Create 2 & 3 part chromatic, intelligent and user-defined harmonies. Applications: for guitar and vocal harmony effects.

Three DSP 256 Digital-effects Processors Up to 4 effects at a time from 24 available. Applications: for guitar, bass, and vocal effects.



DigiTech

is a registered trademark of the DOD Electronics Corp. Distributed in Canada by Erikson, Vancouver (604) 438-9212, Toronto (416) 764-6350, Montreal (514) 738-3000.

friendly ground loop. This is exacerbated by the incompatibilities of various manufacturers' differing grounding schemes and the use of unbalanced audio lines. Here, the shield ground is also the signal ground, the ground loop noise automatically becoming part of the audio signal.

So we now know exactly what a ground loop is, its causes and its symptoms. Troubleshooting a substantial setup will bring to light that exorcising these gremlins can be somewhat of an arduous process. A

systematic process of standardizing our rigs' ground system seems to be the most effective method to kill any ground loops.

Proper interconnection of our equipment using correct cable configurations will help to quell ground loop induced noise. The accompanying cable wiring diagram (Fig.3) illustrates examples of cable as-

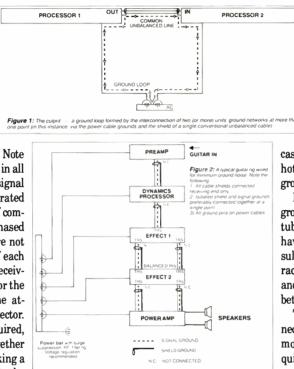
semblies designed for minimal noise. Note that two conductor shielded wire is used in all instances; it is imperative that the signal ground and case (shield) ground are separated wherever possible. Sadly, the handful of common unbalanced 1/4" to 1/4" cables purchased from the local music store generally are not conducive to a quiet rack. The shield of each cable should be connected only at the receiving end to the sleeve of a 1/4" TRS plug or the case terminal (the often neglected one attached to the set screw) of an XLR connector. Only a single shield ground point is required, as the chassis are already connected together via the third pin of the power cable. Making a chassis-to-chassis connection through the audio jacks is redundant and will bring to life a ground loop.

While we are on the subject of that third pin on power cables that many people like to render useless, it may be a good idea at this time to reiterate its purpose of existence - safety! That is, protection against possible electrocution (read: death). Should a failure occur inside a piece of

equipment and a hazardous voltage is transmitted to the case, where ultimately it could be transmitted to the user, the current would be conducted to ground via that third pin and a fuse would be blown. THE GROUND PIN SHOULD NEVER BE DEFEATED AT ANY TIME !!! A piece of shielded

wire will be your sole element of protection, and it cannot safely conduct the almost 2000 watts of power available at a common power outlet away from a user. So please, take a little extra time to de-bug your rig safely.

To further optimize our rig, it is a good idea to separate the signal and case (shield) grounds inside individual pieces of equipment. This may not be possible in some pieces of



1/4" OUTPUT (TRS)

an 🍋 🔐

1/4" IN (BAL)

1/4" IN (BAL)

carefully. Time spent on conscientious wiring consistent rig. No voodoo or garlic necklaces required.

1/4" IN (BAL

THE IS

18 - / E.

4 OU1

Exercise Caution

All of the modifications and additions done to the equipment in this article have been successfully performed previously and will not damage or impede the operation of the gear in any way when done correctly. Therefore, it is strongly recommended that you have any work done by a qualified technician, should you not

possess the required technical knowhow yourself. Opening and modifying equipment will void said equipment's warranty, and seeing that we are not responsible for any damages you may incur, BE CAREFUL!!

Richard Chycki is a freelance guitarist and songwriter with uncontrollable electronic urges.

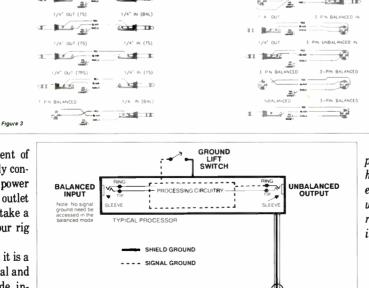


Figure 4: Isolating the audio and case gro quiet performance

is to have the signal ground system and case grounds meet at a single point within the entire rig. We can accomplish this through the use of the lift switch and proper wiring techniques.

The standard wiring scheme for XLR connectors is: pin 2 is hot, pin 3 is cold, pin 1 is signal ground, and the case terminal is shield ground; for 1/4" connectors: TRS are optimum, wired tip hot, ring cold, and sleeve

case ground for balanced installations and tip hot, ring signal ground, and sleeve case ground for unbalanced setups.

Rack-mounted equipment where the grounds are difficult to separate, especially in tube amps and digital sound processors, can have grounding problems alleviated by insulating the whole case from the rest of the rack with nonconductive mounting hardware and fish paper (a type of insulating material) between the rails and chassis.

This selection of equipment for interconnection compatibility will dictate what, if any, modifications may be necessary for the quietest operation, so take the time to choose

will exorcise the gremlin ground loops and give the reward of a noise-free,

gear but very easy in others; the situation should be evaluated on an

individual basis. Equipment with a "ground lift" switch is ready to go.

Just flick the switch as required. Installing a ground lift switch is usually

an easy task. The signal ground and case ground are commonly con-

nected together at a single point within a piece of gear, at the power

supply or at the sleeve of a 1/4" audio connector. Ideally our ultimate goal

"...the best cymbals I've heard..."

AAMEDIUM CRASH

hen it comes to cymbals, there's no fooling Chester Thompson or Phil Collins. Chester claims his SABIAN HH's are "the best cymbals I've heard." And Phil, he's been performing with SABIAN AA's for years. Why do so many of the world's greatest drummers feel this way? Because to them, there's no cymbal in the world better than SABIAN.



North America Meductic, New Brunswick, Canada E0H 1L0 Telephone (506) 272-2019 Fax (506) 328-9697

Europe Ghistelles, 6322 Route de Levens, 06670 Roquette Sur Var, France Telephone 33-93-08-93-17 Fax 33-93-08-46-30



n the fast-paced world of making music, a relatively new and unexplored territory is opening itself up to Canadian artists and musicians right across the country, and with encouraging results. The unfamiliar terrain is that of children's music.

No longer content to be a mere afterthought within the North American music industry, children's music is opening doors not only for Canadian performers, who are finding seemingly unchallenged success south of the border, but for musicians and producers who are able to get on the ground floor of a rapidly expanding segment of the music industry.

Currently, Canada is recognized as the world leader in children's music, providing such entertainers as Heather Bishop (Oak Street Music), Raffi Cavoukian (A&M), Fred Penner (Oak Street) and Toronto's own Sharon, Lois and Bram (Elephant Records). Raffi has recorded eight albums since 1976, selling more than four million copies in the United States alone.

Canada also has its share of record companies that produce children's artists, including Oak Street in Winnipeg and Elephant Records in Toronto. The Children's Group, a Toronto-based record company, is one of the largest children's record labels in Canada, with eight artists to its credit. Currently, The Children's Group is increasing the distribution of quality children's music through arrangements with major U.S. and Canadian labels - yet another sign that children's music is not only a consideration for the indies, but a growing concern for the conventional record companies as well.

North American spending on children is increasing (a reported twenty-five percent in 1989) in the face of the recent baby boom. Industry statistics indicate that children's

music products now account for twenty to twenty-five percent of sales in traditional

by Elizabeth Finley

book stores. The music is not only being bought by parents, but by public schools and other learning institutions.

But as the area of children's music grows in size and scope, it retains many of the characteristics associated with the music business. Ken Whiteley, a Toronto-based, independent record producer who has produced thirty-five children's records to date, feels that while performing for children is unique, the route into that aspect of the industry is parallel with any other.

"As a producer, I would bring the same criteria (to choosing a studio musician) that I would bring to any recording." Whiteley says, adding that performing alongside a children's artist (in the studio or on the road) is "the same as any other kind of gig you might get - it requires sensitivity and musical ability the same as any other gig does."

There are particular considerations, however, for those wanting to perform directly for children, as a children's artist. "It's very different than playing in clubs," Whiteley says of performing for a young audience. "[Children] are ready to listen. They want to listen. It's a different thing getting a bar to rock than performing in a [children's] concert."

Prior to choosing a career as a children's artist, Whiteley suggests that performers, first and foremost, explore the elements of a young audience. "Find out if you enjoy having them for an audience," he advises. "Just get out there and [perform], provided you have a certain skill as a musician."

Whiteley, a children's artist in his own right, produced seven albums for Raffi over an eleven-year span. He believes that in order to become a children's artist, one must start with the basics: Listen to other artists, think about the kind of music you liked as a child, learn some children's songs and then try them out. He suggests that artists contact local nursery, kindergarten and public schools to arrange performances.

Whiteley also names humour and audience participation as being key factors for pleasing children and keeping them interested. In his own act, The Junior Jug Band (Children's Group), Whiteley and his brother, Chris, change instruments throughout the set: "That's how we keep the interest up."

Once artists have some experience behind them and have decided to pursue a career in children's music, they can approach such programs as the Ontario Arts Council's Creative Artists In The Schools. The program enables artists to take their music into a learning environment and, according to Whiteley, has helped numerous artists develop skills applicable to concert performances: "A lot of artists have really got their feet wet through the program."

The differences between working in children's music and other forms are, according to Whiteley, fairly practical. They include the ways in which a performer addresses his or her audience and the kinds of hours worked. Many of the other aspects are standard within the music industry.

Bob Roper, general manager of Elephant Records and band manager for Sharon, Lois and Bram, says that while working within a children's market has its limitations, there remains plenty of room for aspiring artists and musicians within the field. He explains, "It is a limited market, but there's still a lot of room. You don't have to play The Diamond (in Toronto) every Friday night in order to be successful." The limitations lie in the type of material that is appropriate, and saleable, for children.

Continued.

High Priority File #120460. Concerning the ongoing investigation of repeated



by Mr.Otis Frump, the unearthly, bright sounds were traced to a young man living five miles due north who had switched to D'Addario XLS guitar strings. The strange lights, however, remain unexplained.

sightings

NOW THIS CHANGES EVERYTHING.

If you want to sound like everyone else, go right on ahead. You'll have plenty of company.

But if you want to take the music you make and make it all your own, you'll have to change just a little. With the Yamaha TG33 Tone Generator. A perfect way to not only have more sounds, but to give them your fingerprints.

The TG33 has unique new voices. There's 32 note, 64 element polyphony. 196 internal voices, of which you can play 16 at one time.

And the TG33 gives you the power of Vector technology—so you can delicately stir both the FM and AWM sounds together and get rich, gutsy, unique, completely



50-stage voice and detune Vector.

personal sounds captured intuitively, straight from your brain.

The TG33 is rack mountable. Or keyboard mountable, if you like to tweak voices, effects and volume on the fly. It's totally programmable, while being remarkably easy to use or edit. It has a collection

of built-in effects. It looks different.

It is different.

And it's irresistibly inexpensive. Which means that whatever else you planned to do today, you'll be running down to see your Yamaha dealer instead.

See? The TG33 is changing things already.



Yamaha Canada Music Ltd. • 135 Milner Avenue • Scarborough Ontario M1S 3R1 • (416) 298-1311 FAX (416) 292-0732 © 1990 Yamaha Corporation of America, Synthesizers, Guitar and Drum Division, P.O. Box 6600, Buena Park, California 90622-6600



One doesn't have to be involved in folk music in order to get streamlined into children's music because "it's not something you can do three hundred times a year." Aspiring performers must take their young audiences into consideration, including such things as its short attention span. Most artists also prefer to play to parents as well as children, providing a family-type atmosphere to their performances.

Good marketing is another factor, if not one of the keys, to success, and such areas as promotion are getting caught up in the changes as well. As the children's market continues to blossom in both the U.S. and Canada, record companies should conceivably be able to spend the kind of money once reserved for big-name entertainers.

However, overhead expenses for the production of children's music run as high, if not higher, than that for other performers, and with smaller returns. "When I go on the road, I have to pay musicians as much as Blue Rodeo would," Roper said. "And my tickets cost \$12, not \$20."

But Canada is the place where children's music got its start, and continues to help fuel the industry through a vast assortment of Children's and Folk Festivals not as plentiful in other parts of the world. Roper concedes that such opportunities have been the nurturing point for Sharon, Lois and Bram, as well as other Canadian children's artists. "There are a number of things available here that just aren't in other countries," Roper offers. "In Canada, especially, there is a pretty good audience, if you do it right. *Per capita*, (Sharon, Lois and Bram) are much bigger here (than in the U.S.)."

While the children's market in the U.S. is just currently starting to take off, as it has in Canada, the enthusiasm indicates a long and prosperous run. "[It's] a growing industry," Roper confirms. "We've found a niche and it's something that parents want. To not put records in the stores is to lose out on a huge market."

Gilles Paquin, president of Oak Street Music and chairman of the advisory committee of the Children's Committee for the Juno Awards, believes contemporary children's music got its start as part of a grassroots movement that began in the late seventies and has since evolved into a solid, expanding market. "There is a legitimate industry that's growing," Paquin adds. "As it's evolved, it's become its own market. We're seeing a lot of interest from all the majors as well. Everybody's looking for the new Raffis and the new Fred Penners."

Oak Street, whose collection of twelve children's artists includes Fred Penner and Bob King, has held onto the conviction that good business begins with good music. "Basically, our goal was to establish it as a legitimate business," Paquin explains. "That includes keeping the level of music high [and] struggling hard to make the retailers understand that the buyers are out there." For now, however, the bulk of children's music doesn't get airplay, but Paquin feels that will change in the years ahead. Currently, he and those with Oak Street are looking for performers who not only have the necessary talent, but who can adapt well to the changes facing an expanding segment of the music industry. "At Oak Street, we're looking for acts that can not only perform well, [but] who are adaptable to television," Paquin said.

CONTACTS

Artists, musicians and songwriters wanting to become involved in the children's music industry and/or who have performed for young audiences in the past, should contact the following for additional information:

- Ontario Council of Folk Festivals, (416) 651-8361 or (705) 228-1172
- Mariposa Folk Foundation Inc., (416) 769-3655
- Vancouver Folk Festival, (604) 879-2931
- · Mariposa In The Schools, (416) 462-9400
- Ontario Arts Council's Arts and Education department, (416) 961-1660
- CBC's Children's T.V. department, (416) 975-6776
- Independent and other labels specializing in children's music, including Oak Street Music Inc., (204) 957-0085 and The Children's Group, (416) 538-7339
- Organizers of various folk and children's festivals held throughout Canada.
- · Local nursery, kindergarten and public schools.
- Music academies that provide lessons for children.

But marketing is only one of a number of considerations that one must take into account upon choosing a career in children's music. According to Paquin, making children's music requires not only a understanding of the marketplace, but of those who directly make up that market children. "It's hard if you're not right for it." Paquin cautions. "There's a high degree of integrity that's needed, and necessary. Once you have a good understanding of what (performing for children) means, then you're ready to begin," he said.

While Paquin feels that the first step for artists who want to get involved in children's music is to start performing for young audiences, in order to forge a personal "style and identity," he suggests that there are numerous other routes into the field.

They include opportunities for songwriters, singers, musicians, producers and so on. The best route, according to Paquin, is to get in contact with those already involved in areas of the business. He suggests contacting record labels, like Oak Street, and submitting examples of individual work, as well as contacting the organizers of Children's and Folk Festivals. "There is a tremendous number of independents out there," Paquin says of the record companies that supply children's music. "In the U.S., the network is even bigger."

When Sharon Hampson of Sharon, Lois and Bram first started out as a singer on the

Toronto coffee-house circuit at seventeen, there wasn't much of a market for children's music in Canada. By the time she hooked up with Lois Lilienstein and Bram Morrison to put together an album of children's music, the trio found themselves working hard to "sell" the idea to industry leaders. "When we started out, we were forever trying to prove ourselves," Hampson recalls. "We had to, in a sense, create the industry."

She's not far from the truth. In fact, the group formed its own record company, Elephant Records, to put out their first album, *One Elephant, Deux Elephants*, in 1978. Fortunately, aiding the group in their endeavour to reach a market of children were a variety of Canadian festivals, a program spun out of the annual Mariposa Folk Festival entitled Mariposa In The Schools, and the CBC's longstanding dedication to children's programming. Their first album was an instant hit.

"It's a Canadian phenomenon," Hampson says of the origins of children's music. "Something happened very differently here than in the United States. The industry thrived in a way that it didn't in the U.S."

The trio has been successful throughout North America. Their popular television series, *Sharon, Lois and Bram's Elephant Show*, is broadcast nationally by the CBC, and by Nickelodeon in the U.S.

Due to past success stories, children's performers now have more opportunities to grow and mature as artists. According to Hampson, there are numerous more facilities to practice and perform in than there were a decade ago. "It's a growth industry," she adds. "Things that were innovative twelve years ago are quite commonplace now."

And while appealing to a young audience may look easy, it's not. *Sharon, Lois and Bram Sing A to Z*, will testify that working within their industry requires a dedicated and continued exchange with children.

Jack Grunsky, of The Children's Group, echoes Hampson's sentiments. "Children as an audience are wonderful," he reports. "They're very receptive and also very critical. It makes the performer work all the harder."

Grunsky, whose two albums include *Imaginary Window* and *Children Of The Morning*, acknowledges the work of acts like Sharon, Lois and Bram in helping to bring Canadian children's music to both national and international audiences. "They have paved the way and have contributed enormously to the awareness and the need for children's music," he states.

In the end, Gilles Paquin feels that children's music should serve more than just an economic purpose. For his part, he believes both the message and the music must be strong, and that it be shared by both parents and children. Like other forms, children's music should exist to do what music has always been meant to do — unite its listeners.

OF MUSIC EDUCATION

тне

by Shelagh O'Donnell

It's a big night for the grade nine band at Toronto's Nelson Boylan Collegiate. They're playing for Commencement in front of their first live audience, and performance pressure is at a peak. But tonight, they're confident they'll deliver — backed by a sequencer, computer and sound module borrowed from the high school's computer music course.



sound like a forecast for the future of music education, but it's happening now. In this fast-paced environment of constantly changing variables, the need for teaching facilities, curriculae, and instructors to remain current is crucial. In its infancy less than a decade ago, computer and MIDI technology is now a fact of life, and more and more educators believe that teaching a music student the computer is teaching them to earn a living in the next century.

have always felt and still feel that technology is a great equalizer," says Sara Jordan, head of music at Nelson Boylan, a high school breaking new ground on the collegiate level, with courses on computer music and computer-based video production. "Everyone is put on equal footing because it starts everyone back at square one. It allows kids from a school community who may not have had years of private lessons to have an edge over traditionally trained musicians. They have this edge because they learn to think harmonically, they learn good keyboard skills and they are computer-literate through the use of MIDI. Or is it that they become MIDI-literate through the use of the computer?"

A pioneer of computer-based music programs, Trebas Institute of Recording Arts introduced their first digital course in 1979 — four years before the digital CD hit the market.

"The reaction (from students) was 'Why? What's this for?' because they didn't see anything out there," says Trebas president David Leonard. "Students don't necessarily have the vision of the future of the music industry. They come into the program based on a perception, whatever that is, of the industry today or at that time. As digital technology started hitting the market, they began to realize that they didn't really understand everything it could do."

Trebas offers two separate programs: Recording Arts, which encompasses music production and audio engineering technology, and Music Business Administration (MBA). The Recording Arts courses all use computers, with students learning how to build as well as operate equipment.

"It's one thing to look superficially at the knobs on the equipment or at a sales brochure, but you're a lot more educated when you understand what it can really do. The opportunities are there to be more creative as a musician and producer if you understand the depth and breadth of what technology can do."


Technological advancements in the music industry are also re-defining music-based career descriptions. Boundaries such as those between recording and production are becoming increasingly fuzzy, as technology allows one person to do the jobs of many.

"A musician and an engineer or producer — until very recently were separate people, separate functions. Now, engineering types are learning more of the musical elements and getting into production, and we see musicians who are taking control of the equipment because, for a \$10,000 investment, you can get the creative opportunities that used to require a guarter-of-a-million-dollar studio. Musicians start learning about technology, and engineers produce their own sounds." Students are increasingly required to understand the concerns facing those on both sides of the recording studio glass.

Merging boundaries between audio and video are also affecting what students are learning, to be competitive in the work force.


Though the film and television industry and the music industry traditionally were two separate entities, the influx of the music video has seen audio people involved in video production and television people concentrating more on audio as TV sound becomes more sophisticated to meet the requirements of the public's educated ears. As a result, many sound studios have upgraded to post production and synchronization facilities, and courses such as Trebas' Audio Post Production for Video are becoming more and more popular. "This is an area where studios haven't been able to find people other than training them hands-on. There just haven't been schools doing this."

Continued...



David P. Leonard (Trebas Institute of Recording Arts).

PHOTO JOHN MCOUEEN AND ASSOCIATES



Jim Burgess (Saved By Technology).



Sara Jordan (Nelson A. Boylen Collegiate



John Harris (Harris Institute).



Generic Training

Because current technology is often 'flavour of the month,' there is a risk that the equipment learned by a student could be outdated before it's even mastered. To compensate for this problem, teaching facilities like the Ontario Institute of Audio Recording Technology (OIART), designed to train students for entry level into the recording engineering studio business, are providing students with generic training that is, with the ability to apply skills to more than just currently popular equipment.

"For instance, with reverb units we teach them how all reverb units work, whether you're in a cave or using the most modern piece of technical equipment. Our thoughts are that the industry is changing so quickly that if we just teach them how the hardware works, they won't be very well prepared for new innovations. Rather than learn every new piece of equipment, a solid understanding of the theory should enable them to adapt their knowledge to the new equipment as it comes out," says OIART registrar Geoff Keymer.

"Another problem being identified by music educators in this area (not performance but a recording studio situation)," says Geoff, "is that the industry changes so rapidly that we have to add more and more courses at the end of our program, (like the recent addition of an audio for video program), but the earlier ones can't be deleted because they act as building blocks. In other words, courses aren't increasing in length of duration but in content, so the graduate from this year will have much more information than the graduate from five years ago. It becomes a bit of a problem in that we're expecting more and more from our students, but in the same respect our students are much more sophisticated."

Though professional musicians who have diligently studied an instrument for years may find the concept of being replaced by a sample less than pleasing, most educators feel that the technology will open rather than close doors. Says John Harris, director of Toronto's Harris Institute, musicians are now enabled to do things that couldn't have been dreamt of ten years ago, like being capable of handling vastly more elements of composition and arranging alone. "A lot of people see technology as scary and putting people out of work, but my view is that it enables the creative community to do more than a single person has ever been able to do before. As a creative tool, it's a bonus for songwriters and arrangers who can now do practically everything themselves." At the institute which just celebrated its first birthday, Harris combines creative, technological and business aspects in all their courses. Two programs are offered: Producing/Engineering, which includes composition,



arranging, the technology of sound recording and business; and Recording Arts Management, focusing on industry management functions. In development stages is a Technical Training Centre, a fully-integrated training facility with MIDI, a 24-track recording studio, audio post-production, live sound and lighting.

The Computer As Instructor

Not only are music students being educated on computers, they're being educated with computers. "We're seeing a definite increase in the number of teachers interested in integrating MIDI into their curriculae. There's a new willingness and interest level from music educators, and that is helping to get the technology out into more music curriculae," says Saved By Technology's Jim Burgess. The two most popular computers used by music educators, according to

Burgess, are the Apple Macintosh and the Atari ST, both of which offer a variety of educational software packages. For the Macintosh, an ear-training program called Listen is available that features interactive exercises, as well as one called Practica Musica, which incorporates not only ear training but music theory, music notation and scoring. One of the top programs for the Atari is Take Note, featuring both guitar and keyboard mappings for all the different chord types and a series of exercises that students can choose to focus on. Coda is another company that offers music scoring programs such as Perceive, focusing on ear-training.

"With ear training programs, students can work at their own pace in an interactive fashion and choose the exercises they want. For example, some have exercises for identifying different intervals or inversions, so the student can choose his particular area of interest or deficiency and concentrate on it. working on their own without having

to have a teacher over their shoulder. This sort of software has been popular for both music students in a traditional school and for individuals at home who are just looking to learn more about music and feel more comfortable working at their own pace," says Burgess.

Software is also available to facilitate the learning of synthesis. Opcode produces a line of sound editors for this purpose, and Atari offers a similar product, a universal editor for most synthesizers from Dr. T. called X-Or. Sampling is another area for people to learn, and a variety of sample editors are available for various computers. DigiDesign produces a program called Sound Designer that teaches how sounds are put together and how to loop, truncate and set up sampled sounds.

"You can speak of a sequencer as a sort of MIDI-based tape recorder," says Burgess,"and what most people are interested in is being able to record and then play it back and build up a composition. There are a lot of

A Workshop for Musicians & Technical Production Personnel 14-21 years old 2 weeks of intense instruction, practise & rehearsal on a wide variety of instruments & equip-(514)281-1884 ment with a focus on contemporary music! **Musicians: Technical Production** July 22-August 10, 1991 August 10, 1991 Both in Halifax, Nova Scotia Tuition: \$325 (Supervised accommodations extra) FAX CLASSES

THE HIPPEST THING A

THIS SUMMER!

YOUNG MUSICIAN CAN DO

Musicians Instrumental instruction Sound Engineering Rhythm, harmony Improvisation Music technology Vocal coaching Jamming & Arranging Performance

July 29-

Technical Production Lighting Stage management Field trips to concert/production events and facilities Production of final concert & video shoot ALC: JAZZ OPTION

The Canadian Conservatory

Call or write today! Conservatory 6065 Cunard St. INFO LINE: Halifax. (902) 422-6561 Nova Scotia The Canadian B3K 1E6





different sequencers on the market ranging from about \$100, but the best ones offer the ability to instantly transcribe what someone plays directly into music notation. "This is not only a very useful thing when you're composing music, it also has a very high educational value. A program from C-Lab called Notator has been extremely popular because it's one of the few on the market that can instantly create a score from what somebody plays. If someone wants to learn the relationship between what they play on a keyboard versus notes on a staff or vice versa, this is one of the best ways."

Nova Scotia's Canadian Conservatory of Music is starting to implement technological training with a new intermediate teaching tool called the Kawai GBI Session Trainer. It operates on the concept of "music minus one" — offering programs from which any instruments can be removed, letting the student play solos on top of the remaining tracks. "It teaches them how to play in time, helps them play scales over progressions and helps them practice soloing or rhythm training," says Bruce Chapman, director of the Conservatory. "I think it will help them to be better players, because no matter how many lessons you take or how long you play along on a record, if you're a bass player playing along to a record that has the bass part on it, you never really get down to it until vou're plaving in a group — and this is the closest you'll come."

The advent of music instruction on video and audio cassette has drastically changed the way many musicians are educated. Now, they have the ability to learn from people, which they otherwise wouldn't have. Music students are becoming educated by the best people in their respective field in the privacy of their own homes, digesting the information at their own pace.

Rumark Video caters to this market, offering close to two hundred videos. ranging from beginning level to professional instruction on all major instruments and styles. Mark Helman of Rumark explains another advantage to this type of learning: "Students may become bored with one teacher, not because the teacher isn't good, but just because they may become disenchanted with the same thing all the time and stop taking lessons. Video offers them something different for the moment, so when they go back to their teacher, they have something new to discuss. It really opens up a lot of doors."

Putting The Fun Back Into Learning

One of the largest changes in music education is the recent shift from standard one-on-one conservatory training as a student's only option.



Memories of weekly childhood piano lessons and forced practising at the hands of well-intentioned parents still haunt many musicians. The frustration often associated with learning a new instrument can ultimately overshadow its pleasures. However, the concept of music education as a chore is fast becoming antiquated, as innovative educators are putting the fun back into learning, through curriculae developed to meet both the needs and desires of modern students.


"It's really time to put enjoyment into music education," says *CM* publisher Jim Norris. "When you think back to high school, who would you rather hang out with, the music teacher or the gym teacher? Chances are it was the gym teacher. The fun associated with sports should also be associated with learning music."

Paulette Brault, national director of the international, innovative Pianosonics program, is an educator helping to make this happen. "We've all learned the old way, and a lot of children as well as teachers are getting tired of traditional teaching methods. The times are changing quickly, as far as computers and so forth, and education has to change with them," she says. "The Pianosonics program, now in its first vear, was developed over the last decade by a collaborative of music teachers combining their wants and needs for a new program suited to current times, but still meeting Royal Conservatory requirements. The result is a combination of 'fun' teaching methods like flash cards, rhythm drills, creative work, listening games and ensemble experience teaching students to read music, transpose, improvise and sight read all within the first year. Students aren't restricted to the middle range of the keyboard, as with traditional training, allowing them to play more satisfying music from an early stage," says Brault. Another large break from traditional training is that students don't read standard notation in the beginning, based on the idea that playing facilities

shouldn't be limited by note reading level.

"The importance of developing the much needed reading skills is not ignored; therefore, the rules and concepts of music are mastered one step at a time, giving the student the background to move into traditional note-reading more progressively. "By the time they arrive at traditional music, both the sight-reading skills and playing skills are fundamentally sound," says Brault.

"What's different about our program is that it's a peer group situation that provides extra incentive to practice, making it enjoyable for all. Teachers were getting tired of losing their students at about the grade 4 or 5 level. The number of students who couldn't learn with the traditional approach, which is largely the 'show and tell' method of teaching, and had long been considered 'untalented,' turned out to be a sizeable majority. "Music is a language that's meant to be enjoyable. A lot of people are what psychologists called 'motor minded'



KODÁLY at CALGARY LOIS CHOKSY, Director Summer Programme Special Advanced Seminar July 22 - August 12, 1991 August 5-17, 1991 Faculty Faculty Laszlo Vikar Erszebet Szonyi **Miklos Takacs** Katalin Forrai **Janos Horvath Ildiko Herboly** Edit Lantos **Gabriella Thesz** Karen Taylor France David Sharyn Favreau **Carol Harris** graduate credit 3 summers leading to a DIPLOMA IN KODÁLY [for graduates of Kodály programmes] graduate credit For further information write: **Professor Lois Choksy Department of Music** The University of Calgary IVERSITY 2500 University Drive N.W. Calgary, Alberta T2N 1N4

WEST COAST MUSIC EXPOSITION 1991

TO PRESENT

WHERE MUSICIANS MEET TECHNOLOGY

Featuring

WESTEX NEW TECHNOLOGY EXHIBITION & TRADE SHOW

Western Canada's music industry manufacturers and craftsmen exhibit their products and services alongside the world's leading manufacturers of musical equipment, focusing on innovation and craftsmanship, as well as the 'cutting edge' of musical technology.

PRODUCT DEMONSTRATION WORKSHOPS

Labatt's

ARE PROUD

Internationally acclaimed musicians explain and demonstrate new technology and technique, in workshops sponsored by major equipment manufacturers.

MUSICIAN PANELS

A select range of panels on topics of interest and concern to today's performing artist will be discussed by contemporary artists and knowledgeable industry personnel.

DEMO TAPE CRITIQUING SESSIONS

Regional artists will have their submitted demo recordings analyzed by music industry professionals.

SHOWCASES

An exciting set of live music showcases within the Robson Theatre will feature western Canada's best unsigned talent.

February 28 - March 3, 1991 Robson Square Conference Centre Vancouver, B.C.

For more information phone (604)684-8338 fax (604)684-8337 WESTEX #506-402 West Pender Street, Vancouver, B.C. V6B 1T6



— they learn readily through muscular experience — so we're actually teaching kinesthetics at the same time, which is highly effective but seldom used in the teaching profession. In order to truly learn anything, one first needs to experience it; so what we're doing is actually lending our hands to our students to help them memorize the correct feeling. Music is a means of communication and self-expression, and that's how it should have been taught in the first place.

"Kids and adults are learning the same things they did twenty years ago, it's just a different approach. We're doing it quicker because of the steps that are combined — the theory and the practical, together and they're getting a quicker understanding of what they're doing so that the music background is becoming stronger in the first two years, rather than 'push, push, shove, learn how to read, get into the conservatory, and then if you ever do get around grade eight level you'll understand how it all works'. Nobody wants to learn that way anymore."

Moving With The Times

Changes in the way music is taught go hand in hand with changes in styles of music being taught. Gone are the days when a young Zeppelin fan would come away from his umpteenth guitar lesson with a long face and another verse of Four Strong Winds under his belt. Hardly satisfying, and certainly not reflective of the unbridled passion oozing from the instruments of his rock heroes. The surge of jazz programs in music schools during the early seventies laid the groundwork for the acceptance of non-classical music training as a legitimate form. Since then, music schools focusing on

commercial and pop music, like the Professional Musicians College, open for five years in Regina and two years in Winnipeg, have grown to meet the very legitimate needs of today's professional musician, catering to the practicality of music training in the nineties. "What we try to do is prepare people to go out and play gigs wherever they have to, so we go through a lot of different media, like rock, country and jazz. In order to be a musician who plays all the time, you have to be able to play a variety of styles. When you go to a university or a more traditional style of teaching, you're pretty well into a classical style only," says principal Greg Dunstan.

In the same vein of commercial music, Selkirk College in Nelson, B.C. has been offering a Professional Music Program for the past two years. Demand for the program, which includes use of an eleven-station MIDI lab and 24-track recording studio, "has been phenomenal, even without the use of advertising," says chairman Darcy Hepner.

TRYING TO KEEP UP WITH THE BEST...









JUST GOT EASIER!

Following the masters can go from fun to frustrating... unless you've discovered Ibanez' new, improved Rock and Play. The affordable Ibanez RP200 Stereo Cassette System slows down those ultra-sonic leads to halfspeed where the learning is easy. Then you can rip em' back through the only unit that combines effects, two inputs for bass or guitar, two adjustable headphone/line outs and lots more...It's practice made perfect!!



For information on the RP200 and other Ibanez electronic products send \$3.00 to Efkay Music: 2165-46th Avenue, Lachine, PQ H8T 2P1

Ibanez

ETTE PLAYER FOR OU



"Hey! What's the band's name?"





PUTER

lk away with

OUND ESIGN

> Traditionally-based educational companies like Yamaha are also moving with the times, teaching not only traditional piano courses but also group courses, like the one designed for the "Yamaha Electone" electric organ. Alan Pulsifer, national course supervisor, says programs like this are of increasing interest to children and teens as well as adults. "Obviously, a lot of people's conception of the organ is your typical Hammond church-style organ; but today it has really grown into a three-keyboard, multi-synthesizer, using a lot of sampled sounds that sound like the real instrument. "We deal with arranging concepts and orchestration, because the instrument has that capability. It can sound like anything from a full orchestra to a jazz trio to a pipe organ," says Pulsifer. "I think the general public is becoming much more aware of what's going on out there, technology-wise. You still have that old school of people who stick to the traditional acoustic instruments. like piano, but I've seen a marked increase in the number of people who are considering all the options of modern technology. People are becoming more educated and therefore they're demanding more as well." Yamaha also has a pop ensemble course in the pilot stages, using current synthesizers and drum machines in a group format.

Basic Skills Unchanged

Though technology is changing teaching styles and content, the basic fundamentals of music are still as important as ever. Without them, the musician runs the risk of becoming merely a 'button pusher'. "Music itself still involves the same things as it always did. The teaching of music requires skills that remain the same, whether the application is



FOR MORE INFORMATION CONTACT: MUSIC '91, SUITE 201, 1110 HAMILTON STREET, VANCOUVER, BRITISH COLUMBIA V6B 2S2 TEL. (604) 6B9-1991, FAX. (604) 6B9-3977

by Rob Bailey

HYPER HACKING: PART THREE CREATING YOUR OWN PROTEUS LIBRARIAN

s Carl Sagan would say, "In order to bake an apple pie, we must first...invent the universe!" Well, I can't give

tips on your own personal universe creation. but I can provide the third and final instalment on how to create a patch librarian in HyperCard for the Emu Proteus! All of the introductory poop has been covered in the first two instalments, so you may want to dust those off and review a bit to bring your bad self back up to speed. For the vast majority of you out there who have been keeping a vigil by your mailbox, sleeping in a moldy pup tent surrounded by enough empty beer cans to make your trendy environmentally-conscious neighbours file a petition to have you forcibly removed beyond the city limits, here are the final three button scripts. First up is the 'Load' button. Type this into the 'Load' button's script exactly as you see it.

on mouseUp

global DataType,InByte,theLength, thePatch,thePatch2 global the Patch 3, the Patch 4, the Patch 5 put" "into cd fld Status put" "into InByte put" "into thepatch put" "into thepatch2 put" "into thepatch3 put" "into thepatch4 put" "into thepatch5 get hmUtility("flushInput",1) put fileName("TEXT") into filename if filename is not empty then go to this card put "Opening file" & filename into cd fld Status open file filename read from file filename until return if it is "Proteus" & return then read from file filename until return end if if it is "User Preset" & return then put "User Preset" into DataType end if if it is "Factory Preset" & return then put "Factory Presets" into ¬ DataType

end if

- if it is "Master Settings" &return then put "Master Settings" into ¬ DataType
- end if
- if it is "Tuning Table"&return then put "Tuning Table"into DataType end if
- set cursor to busy

put "Unpacking Data..." into cd fld Status read from file filename until return put it into thePatch

read from file filename until return

put it into the Patch2

read from file filename until return

- put it into thePatch3
- read from file filename until return put it into thePatch4
- read from file filename until return put it into thePatch5

else

answer "Not a Proteus File" with "OK"



Robert Bailey teaches Digital Sound at Capilano College, works as a software engineer at MotionWorks (a Vancouver Macintosh developer), and has been the keyboard player for Paul Janz for the last four years.

exit mouseup end if close file filename put thepatch into outbyte put thepatch2 after outbyte put thepatch3 after outbyte put thepatch4 after outbyte put thepatch5 after outbyte if last word of outbyte <> "F7" then beep answer "Not a complete Sys-Ex file!" with "OK" exit mouseup else repeat while last char of filename -put last char of filename before temp delete last char of filename end repeat put numtochar of 34 & temp & numtochar of 34 &"has been loaded!" into cd fld Status end if put Datatype into cd fld "DataType"

end mouseUp

The 'Load' button reads a suitable data file from your disk and loads it into handy containers in HyperCard. It then verifies that the last byte of information loaded was an "F7" (the decimal equivalent of this number is 247), which signifies the end of a System Exclusive message. The most accurate way to errorcheck a bulk dump message is to count the number of bytes. However, every synth has a different number of bytes in its patch dump message, so if this stack were to be modified (easily done!) to include other synths, a more generic approach to error-checking such as the one we use would be called for.

The 'Save' button script performs the inverse operation of the 'Load' button. It packs the data that has been comfortably residing in the various HyperCard containers and writes it to disk as a data file bearing the name of your choice. This is a great example of how HyperCard enables a very involved bit of programming to be done using only a few lines of code.

Continued ...

global InByte, the Length, the Patch, the ¬ Patch2, the Patch3

global DataType,thePatch4,thePatch5 put newFileName("Save Dump As:", ¬ "Proteus") into filename

if filename is not empty then go to this card -- refresh

if InByte = " " then exit mouseup open file filename

write "Proteus" & return to file filename write DataType & return to file ¬

filename

set cursor to busy

put "Writing new data file..." into ¬ cd fld Status

write thePatch & return to file ¬ filename

write thePatch2 & return to file ¬ filename

write thePatch3 & return to file - filename

write thePatch4 & return to file ¬ filename

write thePatch5 & return to file ¬ filename

close file filename

put "Done!" into cd fld Status end if

end mouseUp

Last, but certainly not least, is the 'Send' button. It packs the necessary data in much the same fashion as the 'Save' button, but writes the data to the MIDI interface (check your MIDI Manager!) instead of the disk. Due to the conversion routines I have included here (I like to work in Hex, don't ask me why...), it can take a few seconds for your Mac to finish chugging before the actual data is sent, so don't freak out if you try the stack out for the first time and the send button doesn't appear to work!


on mouseUp

global thepatch, thepatch2, thepatch3, thepatch4,thepatch5 set the cursor to busy put "Packing Data..." into cd fld Status put thepatch into outbyte put thepatch2 after outbyte put thepatch3 after outbyte put thepatch4 after outbyte put thepatch5 after outbyte put "Converting From Hex ... " into cd fld Status put hmConvert(outByte) into temp2 put "Sending Bulk Data ... " into cd fld Status hm WriteMIDI temp2 put "Done!..." into cd fld status end mouseUp

That should do it! This stack was written with the beta version of HyperMIDI 2.0, for which I would like to thank Nigel Redmon (of EarLevel Engineering, 21213-B Hawthorne Blvd., #5305, Torrance, CA 90509-2881 [213] 316-2939), who is the creator of HyperMIDI 2.0 and has given us reg'lar folks a great quick 'n' dirty path to writing our own custom software. I would also like to hear from YOU! If there are any other projects like this one that you would like to see created, or if you have any other comments, please write. If you want a free copy of this stack, send a Self Addressed Stamped Floppy Disk Mailer with a formatted 800k Mac disk in it and, yea verily, thou shalt receive:

Robert Bailey c/o Canadian Musician 3284 Yonge St. Toronto, ON M4N 3M7

I'm already dreaming of the possibilities of creating custom transposable tuning tables...gotta go!



GHS & George Lynch

"Mr. Scary" is raw, nasty, adventurous—and a perfectionist. He busts his chops to get in his licks! Lynch even co-designs his own guitars to get them right. He thinks nothing of searching the world to find frets that are wide and tall enough for him. He's just as particular when it comes to the finishing touch. For Lynch, GHS Strings are always Essential Equipment.



Manufactured by G.H.S. Corporation 2813 Wilber Avenue, Battle Creek, MI 49015, U.S.A oto by Mike Hashimoto/Nader & Hashin

Hear Lynch Mob's Wicked Sensation on Elektra Records. (To copy his riffs and shreds you'll need GHS Strings.)

Meet The Team.

Mobile and Installed Sound Systems

STATEM SYSTEM

:11-7=

If sound is important in your life, sooner or later you will own a Bose Sound System. Whether you compose, listen or perform, it takes just one experience to know the highest quality comes from Bose.

Concerts Churches Music Videos Dance Bands Solo Entertainers
 Schools/Universities Sports Events Disc/Video Jockeys
 Corporate Functions Clubs and Discos Restaurants/Lounges
 Nightclubs/Ballrooms Concert Hall/Auditoriums
 Conference Centres/Meeting Halls Cruiseliners Cinemas/Theatres
 Outdoor/Environmental Applications Recreational Facilities
 Entertainment Stadiums/Sports Arenas



Meet The Team.

Call your nearest member of the Bose Team of Professional Product dealers for sales or service:

ABI Audio Video Systems Ltd. Dartmouth, N.S. 902-468-2807

Electrosound Entertainment Victoria, B.C. 604-389-0005

Gould Vibrations Regina, Sask. 306-565-3111

Hirtle's Stereo West Royalty, P.E.I. 902-894-7666

King's Stereo Thunder Bay, Ont. 807-344-0828

Orchard Sound Norval, Ontario 416-451-2804

Perbro Audio Inc. Woodbridge, Ontario 416-851-7272

Solotech Ltd. Montreal, Quebec 514-526-7721

Sound Ideas for Business Vancouver, B.C. 604-298-4177

Stage Sound Productions Toronto, Ontario 416-532-2569

LIVE SOUND



by John K. Young

echnicians often differ in their outlook on the way in which sound should be reproduced. As a soundman, I have found myself at many different venues, whether behind the house console, monitor console or just a paying customer, and I have dealt with several varied scenarios.



John K. Young is a professional sound engineer with Kostar Sound in Montreal.

When mixing a live show, you must take into account the structure of the entire room that you are working; chances are it is not a controllable environment for sound. Therefore, you will be confronted with many different acoustical problems, for example, low end drag, long reverb decay times, etc. These types of problems are not easily rectified. You may be able to make the corrections by working with your house EQs, boosting and cutting frequencies to help you locate the problem spots.

It is futile to place a PA system suitable for two hundred people in a room that can be occupied by six hundred. Now you're confronted with a dilemma — how to distribute your sound. You have three choices: drive your system beyond its capability, set a normal working level for that particular system, or leave.

If you decide to go with the first choice, you take the risk of damaging the speaker system, which in turn becomes costly to band members when the system is returned to the rental company. The other possibility is having six hundred dissatisfied, unhappy, paying customers and having to deal with the repercussions. If you opt for the second choice, you will find that the desire to go with number three will gradually dissipate as the evening progresses. You will now mix your show with quality in mind and not quantity (there may be some flack directed funds in order to rent the necessary equipment to properly execute this show. If this is not feasible, another step to take to achieve greater room coverage would be to spread your monitor speakers on the stage and direct them towards your audience. You may come across phasing problems, but your audience won't notice the difference. Another possibility, if you are using a four-box system, is to place two

towards you as to the over-

all output level - techni-

cally it is an inefficient

There are several approaches you may take

towards alleviating your

troubles. You may want to

discuss with the promoter

and/or band members any

possibility of finding the

PA).

boxes on the stage and two boxes further out facing outwards to the audience. This would be similar to using a "satellite system" for large venues — you will now have to deal with "time delay." You can time-align this system, but you must have "time alignment units" which, on the average show, are not readily available. But let's be honest most audiences will not notice the delay factor

The last option is to mix for an audience equivalent to your system capabilities. To accomplish good sound you must place both the soundman and his/her console at a decent location in the crowd so that the sound being heard is equal to both parties — the sound technician and the paying customer. As we know, the best vantage point for the best sound should be at the mixing console.

I have just touched the tip of the iceberg regarding low budget shows. A good thing to keep in mind whenever you are put in these or similar circumstances is, think quick, think thorough, and always wear a smile! RECORDING

TORONTO RECORDING WORKSHOP

he Toronto Recording Workshop believes that sound engineering is best learned through direct hands-on training in a fully-equipped, working studio.

Recording engineering, at the Workshop, is taught in our in-house, 24-track studio. Our programme includes MIDI/sampling and computer-related technology. We offer three month certificate programmes and job placement assistance. Call for our free brochure.

> e have three exciting new courses available:

"Making Music Make \$en\$e" conducted by a top Toronto entertainment attorney and artist manager and focusses on important music business elements such as contracts/ copyrights/publishing/ merchandising.

"An Introduction to Recording" "Production & Mixing Techniques"

Call today for registration details! Registered and Approved as a Private Vocational School under the Private Vocation Schools Act. Financial Assistance may be available to those who gualify.

374 BERING AVE. TORONTO, ONT. M8Z 3A9 CANADA TEL, (416) 237-0101 TELEX, 06-984570

Back to Basics: Recording Seventh Son

by KEVIN Doyle

n early 1990 the band Seventh Son approached me with the intention of recording an album as live as possible, with minimum over-dubbing, and that the only sound processing should be 'pre-1970,' such as reverb, delays, guitar wahwah's, etc.

The band was very adamant about not using any modern-day type of auxiliary gear like choruses, phasers, harmonizers, etc. Their reasoning for this was that they felt the songs should stand up on their songwriting merits alone and that a lot of production and processing would only undermine the direction the band wanted to

pursue. As an engineer, I felt that this would be simple but also challenging, because it's too easy these days to take an average quality sound and make it sound better, or completely different, through a lot of processing.



Kevin Doyle was an engineer on Alannah Myles debut album, which is fast approaching Diamond status (one million units sold) in Canada.

It was decided that, for a different drum sound, we would switch the actual drums (mostly snare drums) but retain the same mic positions. For assorted guitar sounds, we would use different guitars with different amplifiers. The guitar player, Michael Zweig, is an engineer's dream come true when it comes to getting good guitar sounds efficiently. He uses heavy gauge guitar strings in conjunction with high action, which produces a really good sound for guitar amps to work with. By using older Fender guitar amps and an older, low-wattage Marshall, it was much easier to access good distorted guitar sounds at reasonable spl levels. It can often be very difficult to get good distorted guitar sounds, especially in live rooms, from high wattage amps with low gauge strings, because you have to turn them up so loud (try standing behind a 747 during a take-off - you'll know what I mean).

Once Michael and I would agree on a guitar/amp combination, I would record the sound before we tracked with three

different types of mics — Shure SM57, Sennheiser 421 and Sanken 41. Michael, Tim Thorney (the producer) and I would find the type of mic combo and placement we liked and then start recording. (I tried other types of condensers, e.g. AKG-414/U-87, but found that they coloured the sound too much because you had to use a mic pad. With the Sanken there is no mic pad and it will not break up at high spl level, so if I wanted more bottom end in the guitar sound I would usually use this mic rather than dynamic ones.)

For keyboards there was a piano, Wurlitzer and (mostly) a B-3 organ with two



For lead vocals I would use either a Shure SM7 or the AKG tube mic in conjunction with a Massenburg preamp and Equalizer. For compression I used a Urei LA-3 that I've had extensively modified (so that it works quite well on vocals, but you wouldn't want to use it on a bass).

With bass guitar I used a mixture of both direct (with a 0-3 ms delay) and amp with a little bit of EQ from a Pultec and compression from a Urei LA-2.

Since more than sixteen tracks were rarely used in the recording stages, and the auxiliary outboard gear was minimal, mixing proved to be very efficient as compared to more complex 32 or 48 track recordings, which require a lot of time.

The only processing I did use was two different types of reverb (one at 1 second and the other at 2.2 seconds) and one delay, usually used in an eighth-note configuration. When the mixing of a track was nearing completion I would buss EQ and compress the mix using a 2:1 ratio with a slow attack time (50ms) and fast release time (100ms).



by Holly Cole

Listening to Other Instruments

he best thing that ever happened to me as a singer was growing up in a family of instrumentalists. Although I had no intention of going into music until I was in my late teens, my parents were developing my ear at a very young age, and I was always surrounded by music. I started piano lessons (against my will) when I was five, and when we listened to the radio it was usually the CBC, which play a lot of classical music (which bored me as a kid). But when I got the chance to sing along to popular music, my dad would suggest that, instead of singing the melody, I pick out one of the harmonies to sing, or maybe even the bass line. This was an excellent approach for a kid because I got to listen to the kind of music I liked in such a way that it made me learn a lot about music generally.

When I was sixteen I took at trip to Boston to visit my brother, who was studying piano at the Berklee College of Music. It was then that I discovered jazz music and decided that



Holly Cole's first album, Girl Talk, performed by the Holly Cole Trio and produced by Peter Moore (Cowboy Junkics) is available on the Alert Label.

I would become a jazz saxophone player. When I returned home I bought a junior model alto saxophone and tons of used jazz instrumental albums. I imitated every sax player and listened to tons of other instrumentalists as well.

Then one day someone played a Sarah Vaughan album for me. Until that point I hadn't really heard any of the great jazz singers, and I instantly became obsessed with it. So I bought all the vocal jazz albums I could and, at first, spent a lot of time imitating those singers. But I never stopped listening to those instrumentalists who had initially influenced me before I was a singer.

Being a singer and only listening to singers, or only listening to the vocals within music is like listening to only one style of music. It can only limit your ideas. The main problem I see in singers is a limited understanding of how the music works, one that only stretches as far as their role within it; whereas, if you understand, even generally, the roles that the other instruments play, it will affect the choices you make as a singer.



Featuring:

- · Four-year degree programs: BFA and BA
- Specialized courses in jazz, classical ensemble performance, composition, electronic media, theory, history, ethnomusicology, performance in world music
- Master's program in Musicology of Contemporary Cultures
- SUMMER program: day and evening courses (May to August) including intensive performance workshops in jazz

Programs also offered in Dance, Film and Video, Fine Arts Studies, Theatre, and Visual Arts.



For further information, contact: Room 216F. Fine Arts Centre Phase II, Faculty of Fine Arts, York University, North York, Ontario, Canada M3J 1P3 Telephone: (416)736-5135



BUSINESS

by Brian G.M. Daley



D technology has without a doubt revolutionized our industry faster than anyone could have imagined. It has allowed us to transfer and reproduce up to seventy-five minutes of program from virtually any source and gain the highest fidelity possible. This theory sounds great but, unfortunately, it is not quite precise. In actual fact, a finished product compact disc will only supply an enhanced version of the master used to manufacture it. In other words, if your master tape is not produced exactly the way you want it, the CD you make from it won't sound any better. The process of manufacturing compact discs cannot, for example, alter the top or bottom end of your tape master, but will instead exaggerate them and any other defect present.

Here then are the steps your master tape will go through during manufacturing, and some things you should be doing to ensure a smooth transition from plant to store shelf.

Most manufacturers can accept any format of master tape but must, without exception, change your master to a Sony format 1610 or 1630 U-matic tape with a sampling frequency of 44.1 kHz. This pre-mastering stage can be done at the plant or a select number of qualified mastering facilities. This transfer process also involves preparation of the master for P&Q subcoding. This subcode will eventually enable the CD player to define the program configuration on the finished CD. The next step is to produce a glass master. As with the lacquer cutting process in vinyl manufacturing, the glass master is the first disc impression of the final product. Digital information is transferred directly from your PQd master to a glass disc coated with organic polymer. A series of positive and negative impressions of this glass master is then manufactured until a suitable stamper is obtained for the injection moulding process.

Contrary to popular belief, a compact disc is not pressed as its distant cousin, the vinyl record. It is instead extruded through an injection moulding machine. Its content consists of a polycarbonate resin which is introduced in dry pellet form and then superheated until pliable. After moulding, the next step is to coat the finished disc with a film of aluminum to protect this surface against damage. A thin layer of lacquer is then applied. After final inspection of the finished disc, the label is printed directly onto the top surface. This is usually done using a silk screen method.

Depending on the extent of the services provided by the manufacturer you have chosen, you may have to provide them with



Brian Daley is Marketing and Sales Account Executive for Canadian independent artists at Cinram I.td. Cinram Ltd. manufactures compact discs, cassette tapes and vinyl LPs and singles for most of Canada's major and independent record labels. Brian is closely associated with radio promoters and independent record labels.

finished label negatives and printed inserts. If your supplier provides a full design and printing service in addition to manufacturing, it pays to have as much of the typesetting done yourself prior to bringing the package to them. This can be sourced easily by asking a local print shop who they might recommend. By doing this, you decrease the possibilities of type errors and have greater control over type style and layout. The CD manufacturer should be able to provide accurate dimensional information for any size booklet and tray card.

I can't stress enough how important the graphic design stage of your project is. The image portrayed by your graphics can have a profound effect on its distribution success. This is not to suggest that elaborate and expensive artwork and design will guarantee sales. An imaginative, fresh approach using eye-catching visuals can usually produce the best results. Some of the most appealing graphics I've seen use no colour at all, but are simply variations of black on white. I suggest you take the time to investigate different graphic styles used by major recording artists prior to beginning your design. In addition to the standard information you put on the graphics, don't forget the obvious things that will make your product more readily accessible to the customer, distributor or radio station music director. They include a) catalogue number, b) manufacturer reference (name, address, phone number of your record company). c) copyright and publishing information. d) M.A.P.L. Canadian content logo, e) compact disc logo, f) master source indication logo (i.e, A.D.D. or D.D.D.) and g) distribution information, if applicable.

The most common method of packaging a compact disc is in a clear plastic jewel box with black tray and shrinkwrap. CD singles can also be supplied in 5" CD jackets, eliminating the need for jewel boxes. This lightweight alternative may be a consideration when your postage budget for promotional distribution of singles is tight. These methods of packaging have proven more effective at the retail level and do not contribute as much to our country's growing environmental concerns as did their predecessors, the blister pack and long box.

Manufacturing costs can vary depending on the type and style of the inserts you choose. A standard compact disc product is supplied with a two panel (4" high x 8" long, folded once) insert and tray card. Costs per 1,000 discs can range from \$3,300 for black and white graphics to \$3,700 on average for colour. These costs include manufacturing, art, film and print. As previously discussed, costs for participation in a CD compilation usually start just under 1,000. Remember that, whether you put a five-minute program or seventy-two minute program on a disc, in most cases the manufacturing costs are the same.

As discussed in my last article, the move to manufacturing your own compact disc may not be for you now. You may decide that a compilation better fits your budget. Whatever your decision, a cautious, step-by-step approach should be used. You must evaluate carefully the product mix between CD, tape and LP you have chosen. At \$3.70 each, you don't want to be stuck with 999 compact discs in your basement collecting dust.

My next instalment will investigate in more detail the manufacturing process of cassette tapes and cassette singles. I will also explain, in detail, how you can manufacture these 1,000 compact discs for free.



_ by Jan Menzies

Ithough most of the videos seen today cost more than the average house to make, there have been a great many very successful ones made on surprisingly low budgets; there's no reason you can't do the same. Here are some suggestions that will help you spend your limited resources in the right places.

Getting Started

First and foremost, make sure you're happy with the quality of the recording of your song. Things will be much easier if you have the finished mix before you do anything else. And you'll also be more inspired as you work on the video if you've got a great sounding track. The other thing to establish right up front is just exactly what your budget is. Whether it's \$5,000 to \$25,000, knowing your spending limit will help ensure that you get everything done before you run out of money (financial assistance is available from several sources, including VideoFact and Factor).

Pre-Production

There are several things that need to be done in preparation for the actual shooting of the video. The first one is probably the easiest — coming up with a concept. Although thematic story lines can be good, I strongly recommend a live performance approach for first-time videos — they are generally more effective and less expensive.

The next thing you have to do is probably the most difficult - finding the right people. There are three key jobs in the video process that are best served by knowledgeable professionals. They are: cinematographer, editor and director. To me, the single most important factor in making a good looking video is who's behind the camera. No matter how many friends you know who will do it for free, a professional cinematographer is worth the money. The other thing that can make or break a project is the editing. This is where both the flow of the video and the timing of the lip-sync are decided -- crucial ingredients to an overall professional look.

As far as a director goes, someone with video experience is not essential; but you should have someone who understands your concept and from whom everyone feels comfortable taking directions. At all times you should try and get people who are enthusiastic about your project. Many professionals, if properly approached, will take on a project at well below their normal rates.

The other major decision to be made is location. To keep costs low it is absolutely essential that you shoot all your footage in one location, preferably indoors (you don't want to rely on the weather). For this reason a place with several possible changes of scenery, such as a warehouse with several small rooms and hallways, is a good choice. With a little creativity you should be able to find a spot that you can use free of charge; but remember, you'll need it for a whole day and you'll be making lots of noise.

Finally, call on all your friends to help out with the logistics of putting it all together. You'll need lots of help with transportation, loading, food, etc., so get the whole gang involved.

Hard Costs

There are some things that you are going to have to pay for outright. The cost of the film, (don't shoot on Betacam — it just doesn't cut it) the processing, transferring to video and a decent editing suite for the final edits are all very hard to get a deal on, but shop around for the best price and take the advice of your cinematographer or director as to who does the best work. You may also have to rent some of the equipment you can't borrow, such as special lighting or a dolly track.

Post-Production

The editing process can be very time consuming, but it does not have to be expensive. Finding the rough edit points can be done quite effectively with two high quality VCRs, as long as you have SMPTE code on your video master. This enables you to spend a minimum of time in a professional editing suite making the predetermined final edits.

Of course there are many other things involved in the making of a full-fledged video, but with these basic points, a lot of ingenuity and all the favours you can muster, you should be able to pull together a cohesive, well-run project that will result in a work that sits comfortably between the latest vids from Colin James and Jeff Healey.

Next issue: Finding The Right Producer

lan Menzies is a freelance producer, songwriter and guitarist based in Toronto. Three of the videos he has co-produced are in rotation at MuchMusic.



PROFESSIONAL BACKGROUND TRACKS to just about every great song of today, the '60s, '70s & '80s, Country, Pops, Standards. Over 2000 songs from Tiffany to Randy Travis. Recorded on BASF chrome cassettes with removable vocals plus lyrics and Stereo background tracks. Write for your free catalogue and name of nearest dealer.

Mayfair Music Publications Inc., Unit 220, 2600 John St., Markham ON L3R 3W3



PRE-WAR NATIONAL GUITARS



Large selection of new and pre-WW2 wood body Dobros, lapsteels, metal body Nationals including; Duolian, Triolian, Style O and Triplates.

MANDOLIN BROTHERS FREE CATALOG (718) 981-3226 629 Forest Avenue, Staten Island, NY 10310

PRODUCT NEWS

Yamaha Rackmount Version Of SY77

Yamaha has introduced the Yamaha TG77 Digital Tone Generator, utilizing the same RCM (Realtime Convolution and Modulation Synthesis) as the Yamaha SY77.

Although compatible with the SY77, the

TG77's 128 ROM voices and 16 ROM Multis are new. In addition, a new naming system allows for quick identification of the type of voice being called up. In addi-

tion to the two sets of stereo outputs featured on the SY77, the TG77 has 8 programmable individual polyphonic outputs (for a total of twelve outputs). The Multi Edit menu has been expanded, allowing the user to assign any voice to any output.



Static Voice Allocation (SVA) has been added to the TG77, providing an alternative to Dynamic Voice Allocation. SVA allows exact programmability of polyphony per voice.

> As with the SY77, the front panel of the TG77 has a 40 x 8 character, backlit LCD. New screens have been added to the software. The front panel also contains

dual concentric volume controls, headphone jack, and effects bypass switch.

For more information, contact: Yamaha Canada Music Ltd., 135 Milner Ave., Scarborough, ON M1S 3R1 (416) 298-1311, FAX (416) 292-0732.

New from TASCAM

TASCAM has introduced three new Portastudios, including the **Porta-03**, the **424** and the **488**. The Porta-03 features two mixable mic/line inputs that can be recorded onto any of four tracks. The 424 features three speeds, eight inputs, DBX noise reduction, pitch control and MIDI sync in-out jacks. The 488 features twelve inputs, 3 3/4 ips tape speed, DBX noise reduction and an eight-track cassette recording system.

For more information, contact: TEAC Canada Ltd., 340 Brunel Rd., Mississauga,



ON L4Z 2C2 (416) 890-8008, FAX (416) 890-9888.

Slingerland Radio King

The Slingerland Radio King snare drum has been re-introduced. The snare drum was developed decades ago by the original Slingerland designers.

Two models will be available: the **SRK110**, a 5 1/2" x 14", and the **SRK111**, a 6 1/2" x 14". The shell is made of onepiece, steam-bent sugar maple with a hideglued lap joint; one-piece, hide-glued, lapped reinforcement rings, and a 30-degree beveled bearing edge. Hoops include



original Slingerland-style, straight, flanged, brass counter hoops which are chrome plated, and include an engraved batter hoop.

For more information, contact: B&J Music, 469 King St. W., Toronto, ON M5V 1K4 (416) 596-8361, FAX (416) 596-8822.

Drum Gun

Held and worn like a guitar, the Drum Gun is outfitted with three touch-sensitive pads in the body, and a series of sensors implanted in the neck. Through its interface with the Roland OctaPad, many percussion and melodic sound combinations are possible.



For more information, contact: Drum Gun Inc., 76 Clinton St., Doylestown, PA 18966.

Kurzweil MicroSequencer

The Kurzweil MS-1 MicroSequencer is a digital data recorder that works with any MIDI-equipped home keyboard. The MS-1's cassette deck-type controls let the user record, edit and play back up to four different "tracks." Each track can be made up of a number of musical "parts." The user can play in one part at a time, or can listen to one part while recording the next. The MS-1 also has advanced editing capabilities such as track merge, track loop, patch thru, volume adjust, play all songs and track channel assignment.



For more information, contact: Young Chang (Piano) Canada Corp., 130 Royal Crest Ct., Markham ON L3R 0A1 (416) 513-6240, FAX (416) 513-6252.

PRODUCT NEWS

California Series Acoustic Guitars by Fender

Fender's Montara models are Dreadnought style guitars with the Fender headstock that feature a special convex back design for smoother. richer tone, according to the manufacturer.

Construction for the black, natural and sunburst models includes mahogany back and sides and a spruce top, while the flame maple model features flame maple top, back and side construction, a maple neck, and a rosewood bridge. All models have a rosewood fretboard, and die-cast machine heads with pearl buttons.



An onboard electronic circuit offers active graphic equalization with volume. bass, mid and treble slide pots. The circuit is powered by a 9volt battery, which is accessed via the sound hole. Fender's La


Brea black, natural and sunburst guitars feature mostly rosewood con-




struction with a spruce top, while the La Brea flame maple model offers flame maple top, back and side construction, as well as a maple neck and a rosewood bridge. All models have a rosewood fretboard and chrome die-cast machine heads.

An onboard piezoelectric pickup is mounted under the bridge; volume and tone controls are accessible on the body.

For more information, contact: Fender Canada, 45 Mural St., #7, Richmond Hill, ON (416) 881-7555.





16 Authentic guitar tab arrangements of the best of KIM MITCHELL including music from MAX WEBSTER.

Titles include the following: All We Are, Diamonds Diamonds, Go For Soda, Hangover, Patio Lanterns, Rockland Wonderland, as well as Toronto Tontos.



Published by Warner/Chappell Music Canada Available at all good music stores





Emax II Enhancement From E-Mu

The Emax II is a 16-bit digital sound system, with 2Mb of internal RAM standard. Addi-

tionally, a 4Mb version with stereo sampling will be offered. The new software version 2.10 adds compatibility with new and existing CD-ROM drives and disks over its Small Computer System Interface (SCSI).

Available in rack-mount and keyboard form, Emax II is both a professional 16-bit sampler and a synthesizer, utilizing E-mu's Spectrum Interpolation Digital Synthesis. Designed specifically for stereo, Emax



II's thirty-two channels are configured as

sixteen voices or sixteen monophonic voices with true stereo chorusing. Thirty-two cus-

tom digital lowpass filters (1 per channel) provide "analog-style" timbre control. Eighteen-bit DACs (Digital to Analog Convertors) are at all eight polyphonic outputs (configured as four stereo pairs).

For more information, contact: E-mu Systems, Inc., 1600 Green Hills Rd., Scotts Valley, CA 95066 (408) 438-1921.

BBE 651 Guitar Preamp

The BBE 651 is a rack-mountable guitar preamp with three channels (clean, volumedynamic crunch and volume-dynamic distortion). It has three bands of EQ, which control all three channels.

Other features include: built-in custom BBE circuit with noise filter, Speaker Voicing Circuit for direct PA or recording, stereo headphone driver for silent practice and output mute for individual monitoring.



For more information, contact: Soundcraft IMG Inc., 0281 Clement,

Lasalle, PQ H8R 4B4 (514) 595-3966, FAX (514) 595-3970.



Available in 160 or 500 watt versions

Pristine sound. Awesome power. Ultimate control. Get it all.

With MosValve. No other amp in the world sounds as good. Just ask Brad Houser of the New Bohemians-"Presence! Volume! Clarity!" Or ask Bill Andersen, touring sideman-guitarist, "MosValve is very, very musical." With models conservatively rated at 80 and 250 watts per channel, MosValve sounds like amps with at least twice the power rating. It delivers the superior tone quality you want, but for a fraction of the price of a tube amp. In other words, "An item thought impossible 'til now," Billy Gibbons, ZZ Top.

And with REAL TUBE II. Dollar for dollar, feature for feature, no other pre-amp gives you more. Marlow Henderson of Buddy Miles & The Mighty Rhythm Tribe agrees-"REAL TUBE II is the most versatile non-midi pre-amp around." Pure and sweet, gain from hell, or anywhere in between, choose your sound.

Choose Tube Works. Because "these units are the primary sources to push the guitar into the next century," Joe Cadrecha, Grammy-nominated studio session guitarist. And they'll let you kick amps all the way there.



CANADIAN MUSICIAN - 70 - FEBRUARY • 1991

PRODUCT NEWS

Pocket Sequencer and Pocket Sync From Anatek

The **Pocket Sequencer** is a compact sixteentrack MIDI sequencer. **Pocket Sync** is a "smart" FSK-to-MIDI tape sync device, allowing the user to synchronize his or her sequencer to any tape deck.

Pocket Sequencer features the capability to overdub new parts as well as punch in and out at any point in the song. An "Accept" buffer allows experimentation without writing over existing track data unless desired.

ADA Vintage Splitstack 2-12 Speakers

ADA's new Vintage Splitstack speaker cabinet system for guitar is an 8-ohm, 2x12" cabinet loaded with 50-watt Celestions.



There are also four levels of quantization to

correct any timing errors on desired tracks.

Song data is stored in a RAM card that plugs

Pocket Sync has MIDI in and out and

audio in and out. All functions take place

automatically. When MIDI timing data is

present at the MIDI input, Pocket Sync will

output FSK at the audio out. When FSK is

present at the audio input, the corresponding

into a port on the side of the unit.


MIDI timing data is output from the MIDI out.

These devices require no batteries or external AC adaptor.

For more information, contact: Anatek Microcircuits Inc., 230-212 Brooksbank Ave., N. Vancouver, BC V7J 2C1 (604) 980-6850, FAX (604) 980-2722.

Each Vintage Splitstack has a switchable filter that lets the guitarist choose between the classic vintage tone or extra brightness. Available in either slant or straight face designs, each Splitstack is capable of handling up to 100 watts.

For more information, contact: Soundcraft IMG Inc., 0281 Clement, Lasalle, PQ H8R 4B4 (514) 595-3966, FAX (514) 595-3970.



If You Take Music Seriously...



INSTITUTE OF COMMUNICATION ARTS

Commercial Music Performance * Audio Engineering * Music Production * Video Production * Music Theory and Arranging * Electronic Music and Synthesizene * Audio Production * Technique for Video * Entertainment Businese * Sound Reinforcement * Audio Electronics * Effective Communications * Instrument Tutoritale * Vocal * Plano * Gutar * Homs * Saxophone * Bass Gutar * Onume/Percusaion

Eligible for Cdn. Fed. & Prov. Loans recognized by U.S. Dept. of Ed. & eligible for U.S. student loans

For further information: **E** A THE INSTITUTE OF COMMUNICATION ARTS I.C.A. Institute, 5787 Marine Dr., Burnaby, BC V5J 3H1 (604) 430-4092

THE INSTITUTE OF COMMUNICATION ARTS is a registered trade school under the apprenticeship and Training Development Act for British Columbia.

PRODUCT NEWS

Ensonic Digital Sampling Workstation

The Ensonic EPS-16 Plus digital sampling workstation provides 16-bit sampling with 100dB signal-to-noise performance. Internal memory comes standard with 1 megabyte RAM, with optional expansion to 2 megabytes. A new form of optional memory expansion, FLASHBANK, is user-programmable ROM memory, which can be written to multiple times, and retains its memory even when the unit is turned off. Effects provided include reverb, chorusing, flanging, phase shifting, delay, and distortion. The EPS-16 Plus can resample sounds with their effects.

The EPS-16 Plus has an upgraded 16track sequencer with complete editing and MIDI automated mixdown capabilities; 96 PPQ clock resolution; up to 160,000 note memory and the ability to audition all editing changes against the original part and to load sounds while the sequencer is playing.

For more information, contact: Kaysound Imports, 2165 46th Ave., Lachine, PQ H8T 2P1 (514) 633-8877, FAX (514) 633-8872.

Trace Elliot Compact Stack

The Elliot Compact Stack utilizes the 1153 and 2103X speaker enclosures headed by either the AH100S or AH200S sleeved amplifiers. The system is designed to provide "stack" performance from a relatively small rig. Either cabinet can also be used as an extension for Trace Elliot's 1210, 1215 or TwinValve combos.

For more information, contact: The Russ Heinl Group, 64 Eastman Cres., Newmarket, ON L3Y 5S2 (416) 836-9309.





1990 Crest Audio Inc.



FA = Financial Advantage

...<u>plus</u> sonic quality <u>plus</u> reliability <u>plus</u> features.

Finally, for all those who have wanted to use Crest amplifiers but whose budget or application did not permit it, Crest Audio proudly introduces the new, expanded FA Series.

By using the same quality components, modular construction, and output design topology that have made the Professional Series an overwhelming choice in the

| FA SERIES Power Specifications | FA601 | FA901 | FA1201 | FA2401 |
|-----------------------------------|-----------|-----------|-----------|----------------|
| 8 ohms/ch. | 150 watts | 280 watts | 300 watts | 350 watts |
| 4 ohms/ch. | 275 | 350 | 475 | 600 |
| 2 ohms/ch. | N/A | 440 | 680 | 770 |
| | | | | EIA at 0 05% T |

touring industry, the FA's provide true cost-effective quality; without skimping, without compromise.

All FA's incorporate important standard features that most other amp manufacturers don't even make available optionally: a real Clip Limiter, IGM[™] impedance sensing, DC and thermal protection, a variable speed DC fan, a full complement of input and output connectors, detented front panel gain controls and Clip, Signal and Protect LED's per channel.

The FA Series...serious power with a financial advantage.



CLASSIFIED

EDUCATION

VOCAL TRAINING - Immediate improvement within first lesson. Benefits all singing styles. Send \$10 for Cassette to: D. Popp, PO Box 419, Selkirk, MB, R1A 2B3.

GUITAR CONSTRUCTION SEMINARS - Learn as you build during our 7 week seminars. Housing included. Phone (306) 759-2042. Timeless Instruments, PO Box 51, Tugaske, SK S0K 4B0.

LEARN KEYBOARDS BY VIDEO with Talc Tolchin. Vol. 1: Scales, improvisation, chords, rhythm. Vol. 2: Ear Training. Vol. 3: Blues. Vol. 4: Exercises. Vol. 5: Songwriting. Vol. 6: Demo Production. \$50.00 US each; 3 or more \$40.00 each. Visa/Mastercard accepted. Postage \$6.00. Billboard: "Highly Recommended." Video Review: ****. Keyboard: "Could help absolute beginners start sounding good fast." Forte Productions. Box 325C, San Geronimo, CA 94963 USA (415) 488-9446

FOR RENT

Music building has office space for rent. Suit one man operation. \$250 monthly. Free parking. Scarborough. Call (416) 281-4447.

OPPORTUNITIES

VELVET RECORDS is looking for SONGWRITERS & PERFORMING ARTISTS wishing to get exposure on international compilation CD. For more information call or write VELVET RECORDS (416) 891-3314, 205A Lakeshore Rd. E., Mississauga, ON L5G 1G2.

BRUCE MARSHALL MANAGEMENT seeks additional artists. Forward photos, demos. to: Bruce Marshall Artist's Management, 4600 Kingston Rd., Scarborough, ON M1E 2P4. Phone (416) 281-4458.

PRODUCTS

FREE GUITAR MUSIC CATALOGUE - Over 50 pages packed with hot guitar music, featuring the biggest names in rock, jazz, classical, and country guitar today: Black Sabbath * Cinderella *Eric Clapton * Chick Corea * Def Leppard * Al Di Meola * Jimi Hendrix * Judas Priest * Leo Kottke * Yngwie Malmsteen * U2 * and many more. Also includes a wide selection of self-teaching books, note-for-note transcriptions, videos and audio cassettes. Most books include standard notation and tablature. Music Dispatch, Dept. CM2, PO Box 13920, Milwaukee, WI 53213.

GUITAR SHOP SUPPLY: 95 page catalogue full of hard-tofind tools, finishing supplies, instructional videos and accoustic guitars. banjos and mandolins. STEWART MAC-DONALD Int., PO Box 1087 CM, Boseman, MT 59715 (800) 848-2273.

Sampling, Digital and Analog Multi-Track equipment available for rental anywhere in North America. Reasonable rates. Many other services. Call or FAX Elliot Audio (416) 663-3111.

STOP AMP ABUSE!!! America's #1 protective cover. Extremely durable. Water-repellent nylon. Custom-fit guaranteed. 6-year warranty. Amps, vintage, PA cabinets, keyboards and more. All models. VISA/MC/AMEX. Free catalog. TUKI, Dept. CM, PO Box 2545, Summerville, SC 29483, USA. (803) 821-1664.

PREZMITH ENGINEER-

ING is 'Creative Electronics for the Arts'. We've done work for the Phantom of the Opera, the Elgin/Wintergarden Theatre and Les Miserables. For affordable custom electronics call Prezmith. Prezmith offers cassette duplication products including line drivers and the Time-Winder semi-automatic cassette loader for custom tape lengths. For rugged reliability on the road or clean functionality in the studio, Prezmith has the rack mounting services you need. We will Rack Adapt almost anything, including stereo equipment and computers. Ask for our 12 page brochure. Call (416) 461-4891. FAX (416) 462-0894.

PUBLICATIONS

CANADIAN MUSICIAN -Back issues. For a complete list of back issues, write, phone or FAX Canadian Musician, 3284 Yonge St., Toronto, ON M4N 3M7 (416) 485-8284, FAX (416) 485-8924.

THE MUSIC BOOKSTORE -MIDI tips, rock riffs, the music business "how to's" and more! Titles included -- THE MIDI HOME STUDIO, HOW TO MAKEAND SELL YOU OWN RECORD, LEAD GUITAR, and many others. For a free catalogue of exciting new publications, contact: CM Books, 3284 Yonge St., Toronto, ON, M4N 3M7 (416) 485-1049. VISA, Mastercard & American Express accepted.

RECORDINGS

TROY CRAIG and the DREGS "Picks up where Lou Reed leaves off" 10 Song Tape available now! Send \$5.00 to Son of Sam Productions, 797 Euclid Ave., Toronto, ON M6G 2V3 (416) 538-6682.

SERVICE

CUSTOM BUILDING, repairs and custom finishing for stringed instruments. Kits to build guitars, dulcimers, mandolins, banjos, lyres, psalterys, harps, hurdy gurdys and more. Luthier supplies mail ordered. Nationwide service. Timeless Instruments, PO Box 51, Tugaske, SK SOK 4B0. (306) 759-2042.

SERVICES

GRAPHIC DESIGN FOR ALL YOUR CREATIVE NEEDS: Brochures, Promo Kits, Catalogues, Print Advertising, Logo design, Posters. Call Rob Jacksie, WHITNEY GRAPHICS, 3284 Yonge St., Toronto, ON M4N 3M7 (416) 485-8292.

THE TWELFTH FRET GUITARIST'S PRO SHOP; repairs and restorations to all fretted instruments. Builders of fine handmade electric and acoustic guitars. Repairs accepted from across Canada. We mail order Fender, Gibson, Guild, Ibanez, Kramer, Larrivee, Martin, Simon & Patrick guitars. Plus amps by ADA, Fender, Groove Tube, Marshall, Rexx, Rockman, Tubeworks: multitrack by Fostex; effects and sundry by Alesis, Boss, Digitech. DOD, Roland, Samson. Shure, etc. at low, low prices. We ship anywhere! Write 920 Kingston Rd., Toronto, ON M3E 1S5, (416) 694-8162.

DEMO YOUR SONG =\$195. This mail order service really works! Let us prove it. Also Etobicoke studio \$10/hr. Sample tape \$5 (refundable). August Night Music, Box 195, 250 St. Helens Ave., Toronto, ON M6H 4A4 (416) 233-0547.

ART-TEC RECORDING STUDIOS: specialize in songwriter development. Full production services. RECORDS & TAPES: In house cassette manufacturing and duplication. Record & C.D. packaging. GRAPHICS: In house computer art with colour scanning/separating. Full printing service. PUBLISHING: Songwriter promotions and presentation. St. Thomas, ON (519) 633-9549. Toronto representative: (416) 924-2386.

Committing The Professional Image To Paper: Bios, promotional kits, marketing plans, press releases and record releases. Rates negotiable. For consultation call Jillian (416) 733-9721.

Attention Songwriters. Mail order service for your recording needs. Demos (\$85). Printed scores (\$40). Master quality demos (\$160). Cassette projects. Introductory special; two regular demos for \$85. Write for brochure, tape (\$5 refundable) to KANOSON PRODUC-TIONS, 71 St. Louis Avenue, Beaconsfield, PQ, H9W 4X8. Serving Canadian songwriters coast to coast for six years.

IF YOU'RE LOOKING FOR AN INEXPENSIVE WAY TO ADVERTISE YOUR SMALL BUSINESS LUCRATIVE TO A MUSIC MARKET LOOK **TO OUR CLASSIFIED** SECTION OF CANADIAN **MUSICIAN MAGAZINE.** Rates: \$.90 per word. Minimum \$15.00. Frequency discount: 3 ads- 4%, 6 ads-8%, 12 ads-12%. Payment In Advance. Visa, MasterCard & American Express accepted. Contact Penny Campbell, Canadian Musician, 3284 Yonge St. Toronto, ON M4N 3M7 (416) 485-8284.



With Rosco's new 1500 Smoke Machine, your act won't go up in a puff of smoke.

From wispy cigarette smoke to stage-filling clouds, Rosco's 1500 will never quit smoking. Never!

It has a totally new heat exchanger, developed after seven years of field experience with artificial smoke. And its external tank can be refilled without stopping operation in midscene. Perfect for concert tours, the 1500 emits safe, extra-dry smoke instead of the wet, uncomfortable kind. It's portable. It uses nontoxic, non-flammable Rosco Smoke Fluid, available everywhere. And its remote control comes as standard equipment. All at a price that won't blow your budget.

Fact is, our smoke fluid won an Academy Award. So you know the 1500's reliability is not just a pipe dream.

rosco

Rosco Laboratories Ltd. 1271 Denison Street, #66 Markham, Ontario L3R 4B5 (416) 475-1400

Other offices in: New York, Hollywood, London. Madrid, Tokyo and Lisbon



Screaming overdrive and gain, powerful and portable,... The Peavey Bandit, it's hot!



The MONITOR Magazine by Peavey is a publication filled with the latest information that musicians want to know. To receive 4 issues for only \$5 (price good in U.S.A. only) send check or money order to: MONITOR MAGAZINE, Peavey Electronics, 711 A Street, Meridian MS 39302-2898

The drums beat.

The lead guitar wails. And you've got it all down in print.

The Atari 1040ST^{E™} is the only personal computer designed to make music. It's also the only computer with built-in MIDI ports, allowing direct and efficient interfacing with all kinds of equipment. This exclusive built-in MIDI feature is one reason why the Atari 1040ST^{E™} has become the standard in the music industry. The other reason is software.

The majority of new music software is published almost exclusively for the Atari ST[™]. This gives musicians the power to compose with incredible variety, using multi track sequencers to control digital sounds on all 16 MIDI channels. Play notes and watch them appear simultaneously on the screen. Edit in real time. When everything's in place, print directly from the program in one easy step. Even the most complicated scores.

As for price, the Atari 1040ST^{€™} is very affordable. No wonder it's the most popular computer among all people who love music, not just professionals. Atari. Committed to bringing music to life.

MATARI

For the dealer closest to you or for more information please contact:

Atari (Canada) Corp. 90 Gough Road, Units 1 & 2 Markham, Ontario, L3R 5V5 Phone: (416) 479-1266

Atari 1040ST[™], SM124 and Yamaha SY77.

5M120

AATARI

ATARI