

AUSTRALIAN BROADCASTING TRIBUNAL ANNUAL REPORT 1979-80



Annual Report Australian Broadcasting Tribunal 1979–80

© Commonwealth of Australia 1981 Printed by The Courier-Mail Printing Service, Campbell Street, Bowen Hills Q. 4006. The Honourable the Minister for Post and Telecommunications

In conformity with the provisions of section 28 of the *Broadcasting and Television Act* 1942, I have pleasure in presenting the Annual Report of the Australian Broadcasting Tribunal for the period 1 July 1979 to 30 June 1980.

David Jones Chairman

5 September 1980

CONTENTS

| PART 1 | INTRODUCTION | _ |
|----------|--|-----------|
| | Legislation | Page 1 |
| | Addresses given by Tribunal Members and Staff | 2 |
| | Membership of the Tribunal | 3 |
| | Functions of the Tribunal | 4 |
| | Meetings of the Tribunal | 4 |
| | Organisation and staff of the Tribunal | 5 |
| | Overseas visits | 5 |
| | Location of Tribunal's offices Financial accounts of the Tribunal | 5 6 |
| PART II | GENERAL | |
| | Broadcasting and television services in operation since 1951 | 7 |
| | Financial results — commercial broadcasting and television stations | 8 |
| | Fees for licences for commercial broadcasting and television stations | 10 |
| | Broadcasting and televising of political matter | 12 |
| | Complaints from viewers and listeners about programs | 15 |
| | Appeals-reviews of Tribunal decisions and actions by Commonwealth | 18 |
| | Ombudsman, Administrative Review Council, Administrative Appeals | |
| | Tribunal and High Court | |
| | Senate Standing Committee on Constitutional and Legal Affairs — Freedom of Information | 19 |
| PART III | PUBLIC INQUIRIES | |
| | Introduction | 20 |
| | Legislation | 20 |
| | Procedures for inquiries | 21 |
| | Licence grant inquiries | 21 |
| | Licence renewal inquiries | 22 |
| | Inquiries into transactions relating to the ownership or control of stations | 25 |
| | Licences granted without inquiries | 26 |
| | Reports | 27 |
| | Broadcasting station 3CR Melbourne | 27 |
| PART IV | LICENSING — BROADCASTING | |
| , | Current licences for commercial broadcasting stations | 28 |
| | Grant of licence and commencement of operation | 28 |
| | Renewal of licences for commercial broadcasting stations | 28 |
| | Transfer of licences and operation of stations | 29 |
| | Ownership or control of commercial broadcasting stations | 30 |
| | Important changes in shareholdings in broadcasting stations | 30 |
| | Memorandum and Articles of Association of licensee companies | 31 |
| | Networks of commercial broadcasting stations Broadcasting translator stations | 31 |
| | Grant of licences for broadcasting translator stations | 32 33 |
| | Public broadcasting stations | 33 |
| | Grant of licences for public broadcasting stations | 33 |
| | Allocation of call signs | 34 |
| | | |

| PARTV | PROGRAM SERVICES — BROADCASTING | |
|-----------|--|------------|
| | STATIONS | D |
| | Types of programs | Page 35 |
| | Australian content | 37 |
| | Advertising | 43 |
| | Medical advertisements | 43 |
| | News | 43 |
| | Religious broadcasts | 44 |
| | Broadcasting in foreign languages | 44 |
| | Community service | 45 |
| | Program research | 45 |
| | Hours of service | 47 |
| PART VI | LICENSING — TELEVISION | |
| | Current licences for commercial television stations | 48 |
| | Renewal of licences for commercial television stations | 48 |
| | Transfer of licences | 49 |
| | Ownership or control of commercial television stations | 49 |
| | Important changes in shareholding in television stations | 50 |
| | Memorandum and Articles of Association of licensee companies | 51 |
| | Television translator stations | 52 52 |
| | Commencement of service of television translator stations Grant of licences for television translator stations | 52 52 |
| | Television translator stations licensed but not yet in operation as at 30 June | 53 |
| | 1980 | 33 |
| | Television repeater stations | 53 |
| | Community television aerial systems | 54 |
| PART VII | PROGRAM SERVICES — TELEVISION STATIONS | |
| | Analysis of programs | 55 |
| | Australian (programs) content | 56 |
| | Family and children's programs | 61 |
| | Advertising | 65 |
| | IBM Commercial | 66 |
| | Medical advertisements | 67 |
| | Film censorship classification of programs — television | 67 |
| | News and current affairs | 70 71 |
| | Religious programs Community service | 71 |
| | Program research | 72 |
| | Children's Program Committee | 73 |
| | Hours of service | 75 |
| | Acknowledgements | 75 |
| PART VIII | APPENDIXES | |
| | A. Commercial broadcasting stations in operation on 30 June 1980 — | 77 |
| | medium frequency services | |
| | B. National broadcasting stations in operation on 30 June 1980 — medium | 83 |
| | frequency services C. National broadcasting stations in operation on 30 June 1980 — | 86 |
| | frequency modulation services | |
| | D. Public broadcasting stations in operation on 30 June 1980 | 87 |
| | E. Broadcasting stations established by the Special Broadcasting Service | 90 |
| | under the <i>Broadcasting and Television Act</i> 1942 in operation on 30 June 1980 | |

| | Page |
|--|------|
| F. Commercial broadcasting translator stations in operation on 30 June 1980 | 91 |
| G. Commercial television stations in operation on 30 June 1980 | 92 |
| H. National television stations in operation on 30 June 1980 | 96 |
| I. Commercial television translator stations in operation on 30 June 1980 | 101 |
| J. National television translator stations in operation on 30 June 1980 | 107 |
| K. Television repeater stations in operation on 30 June 1980 | 112 |
| L. Details of successful applicants for grants of broadcasting licences | 113 |
| M.Commercial television stations — principal shareholders in licensee companies | 114 |
| N. Multiple shareholding interests of newspapers and others in broadcasting and television stations | 122 |
| O. Newspaper shareholding interests of a minor nature in commercial broadcasting stations and commercial television stations | 141 |
| P. Shareholding transactions requiring approval which occurred during the year but which had not been approved at the time of preparation of | 144 |
| report. Q. Statistical analysis of broadcasting programs | 145 |
| R. Statistical analysis of television programs | 143 |
| S. Australian content of Television Programs Points System — effective | 155 |
| from 8 February 1976, including Program Information Bulletin — consolidated list | 133 |
| T. Children's Program Committee — Report on First Year (November 1978-November 1979) | 194 |
| U. Children's Program Committee — Report for Annual Review of Standards | 199 |
| V. Australian Broadcasting Tribunal consolidated list — programs classified 'C' | 211 |
| W. National Television Standards Survey — preliminary results | 220 |
| X. Current research publications | 223 |
| Y. Financial Statement — ABT | 224 |

MAPS

INTRODUCTION

LEGISTATION

- 1. The broadcasting and television services of Australia operate under the provisions of the *Broadcasting and Television Act* 1942. Other relevant Acts are the *Broadcasting Stations Licence Fees Act* 1964, the *Television Stations Licence Fees Act* 1964 and the *Parliamentary Proceedings Broadcasting Act* 1946. Under the last named Act, the Australian Broadcasting Commission (ABC) is obliged to broadcast the proceedings of the Senate or the House of Representatives from one of the national broadcasting stations in each capital city and Newcastle, and from such other national broadcasting stations as are prescribed, according to the determination of the Joint Committee on the Broadcasting of Parliamentary Proceedings.
- 2. Two Bills were introduced into Parliament during the period under review, namely the Broadcasting and Television Amendment Bill 1980 and the Broadcasting and Television Amendment Bill (No. 2) 1980.
- 3. Under the first named Bill, which was introduced by the Minister in the House of Representatives on 23 April 1980, the Government proposed to implement major policy decisions relating to multicultural broadcasting, public broadcasting, the extension of national broadcasting and television services and test transmissions by potential broadcasters. At the same time, the opportunity was taken to introduce a number of other amendments to the principal Act. These relate to changes to licence technical specifications, inquiries directed by the Minister, changes to the Broadcasting Council, concert activities by the Australian Broadcasting Commission and changes in the Broadcasting and Television Act regarding associate members of the Australian Broadcasting Tribunal.
- 4. Under the provisions of the Bill No. 2 which was introduced by the Minister into the House of Representatives on 22 May 1980, the Government implements policy decisions arising from the Government's consideration of the Tribunal's Self-Regulation for Broadcasters report and for the holding of general inquiries by the Tribunal.
- 5. It is appropriate to quote from part of the Minister's second reading speech when introducing the Bill.

Honourable members will recall that I foreshadowed the introduction of this Bill in the House on 23 April this year when I explained the provisions of the Broadcasting and Television Amendment Bill 1980. At that time, I mentioned that the Government believed that this was an area of government policy which required the widest possible public consultation. Accordingly, the Government's intention is that this Bill be allowed to lie on the table of the House during the coming winter recess. This is designed to provide honourable members and other interested organisations and individuals an opportunity to study the precise form of the legislation and to make their views known to the Parliament.

Therefore at the same time as I introduce this Bill, I invite all honourable members to forward their comments to me over the coming weeks. I intend to provide copies of the Bill to interested organisations and members of the public upon request, and I will welcome their comments. In view of the fact that ample opportunity is to be given for detailed scrutiny of the provisions of the Bill, I propose to confine my following remarks to its major features.

1

The Bill provides for the deletion of existing program and advertising standards presently being administered by the Australian Broadcasting Tribunal. In their place it introduces a system of codes of broadcasting practice which will require licensees to televise programs designed and suitable for children under the age of 13 years which will establish requirements on broadcasters in the area of Australian content, and which establishes what amount of time will be allowed to be devoted to advertising and non-program material. It also relates to the kinds of classifications which are to cover television programs and what announcements broadcasters are to make about Tribunal inquiries. Outside the specific matters provided for in the Bill and subject to the other provisions of the principal Act, for example in relation to blasphemous, indecent or obscene programs, the regulation of programs will be a matter for licensees and their industry bodies.

Honourable members will see that the Bill establishes detailed procedures for consultation with broadcasting industry bodies to develop codes. It empowers the Tribunal to approve codes or to determine codes if it is not able to give its approval to codes submitted to it. It is important to note that in giving this approval, or in its own determination, the Tribunal is required to have regard to representations made to it by members of the public and evidence and submissions from the public at inquiries held by the Tribunal.

In addition, the Bill provides for general Tribunal inquiries into any or all of the following matters: the adequacy of radio or television services in Australia or in any part of Australia, including the nature and quality of programs; the radio or television broadcasting codes to apply to licensees; and the need for radio or television services in Australia or any part of Australia. I believe that all who have taken a part in the administration of the broadcasting industry in this country — broadcasters and community organisations alike — have uniformly recognised the need for these general inquiries.

Finally, I would like to remind the House that the inquiry procedures of the Australian Broadcasting Tribunal are at the moment subject to consideration by the Administrative Review Council. This is an important process and I am confident that this review will lead to significant changes in these matters. I would encourage any interested member of the Parliament or the public to take advantage of this opportunity to comment on Tribunal inquiry procedures. I commend the Bill to the house.

- 6. At 31 December 1979 the *Broadcasting and Television Act* 1942 was reprinted in consolidated form and the complete Act incorporating all amendments by legislation is now contained in that single publication.
- 7. The complete regulations under the *Broadcasting and Television Act* 1942 are contained in Consolidated Statutory Rules 1966 No. 152 as amended by Statutory Rules 1967 No. 167, No. 112, 1969 No. 165, 1970 No. 143, 1970 No. 196, 1971 No. 163, 1972 No. 162, 1973 No. 1 and 1978 No. 202.

ADDRESSES GIVEN BY TRIBUNAL MEMBERS AND STAFF

8. During the year Members and staff of the Tribunal delivered addresses to or participated in the following:

Bruce Gyngell — Chairman:

August 1979 Address — Royal Institute of Public Administration,

Canberra

September 1979 Address — H.S. Nicholas, Dinner Club, Sydney

March 1980 Address — A.A.N.A. Annual Seminar: 'Government

Regulation of Television', Melbourne

Keith Moremon — Member:

July 1979 Chaired Plenary Session of P.B.A.A. — Community

Television Sub-Committee: 'Television — The New

Direction', Melbourne

October 1979 Address - Public Seminar, Queensland Institute of

Technology: 'Children as Consumers — Today and in the

Future', Brisbane

Jack Quaine — Director, Program Services Branch:

November 1979 Address — Public Forum — Media Ethics Action Group

— Devonport: 'Television Program Standards'

David Bednall — Principal Research Officer, Program Services Branch:

April 1980 Address — Parkmore Ladies' Discussion Group:

'Children's Television Research'

August 1980 Display and Discussion Paper — Australian Psychological

Society Annual Conference, Hobart: 'Children and

Television 1977-78'

Susanna Agardy — Psychologist, Class 2, Program Services Branch:

April 1980 Address — Graduate Diploma Course of Applied Social

Psychology, Swinburne Institute of Technology: 'Survey

Methodology'

May 1980 Address — ANZAAS Conference, Adelaide: 'The "News"

is the News'

Colin Jones — Senior Research Officer, Program Services Branch:

July 1979 Address — Melton Community Group, Victoria:

'Children's Television'

September 1979 Address — Media Students, State College of Victoria —

Rusden: 'Ratings'

Jacinta Burke — Research Officer, Program Services Branch:

September 1979 Address — Croydon Young Wives' Association: 'Children

and Television'

MEMBERSHIP OF THE TRIBUNAL

- 9. Section 8 of the *Broadcasting and Television Act* 1942 provides that the Tribunal shall consist of a Chairman, Vice-Chairman and at least one other Member, but not more than three Members.
- 10. On 31 May 1979 Mr Bruce Gyngell resigned as Chairman of the Tribunal. Mr Gyngell was the Tribunal's first Chairman, and presided over the controversial and formative first years of the Tribunal. The Members of the Tribunal recorded in the Tribunal Minutes their admiration and respect for Mr Gyngell's achievements in these difficult circumstances and wished him every success for the future.
- 11. On 29 January 1980 Dr Robin Sharwood resigned as Acting Member of the Tribunal. Dr Sharwood had joined the Tribunal on 2 May 1979 and the Chairman and Members recorded in the Tribunal Minutes their warm appreciation of his valuable and highly constructive contribution to the work of the Tribunal.
- 12. On 2 April 1980 the Minister for Post and Telecommunications announced the appointments for terms of five years of Mr David A.T. Jones as Chairman as from 1 July 1980, and of Miss Catharine F. Weigall as Member as from 17 April 1980.
- 13. Mr Jones, a graduate of Melbourne University, has been a partner in the legal firm of Ellison, Hewison and Whitehead of Melbourne since 1967, was President of the Law Institute of Victoria in 1977 and at the time of the announcement of his

appointment was Chairman of the Legal Aid Commission of Victoria. He has made a particular study of the law in relation to broadcasting and has visited a number of other countries to monitor broadcasting developments.

- 14. Miss Weigall was admitted to practice at the New South Wales Bar in 1976. Before entering legal practice, Miss Weigall had worked as a librarian in the Sydney University Law School Library and later as a Research Assistant in the Law Faculty.
- 15. The Vice-Chairman, Mr J.H.M. Oswin, who acted as Chairman in the period leading up to 1 July 1980 was reappointed as Vice-Chairman on 1 January 1980 for a period of three years.
- 16. The Members of the Tribunal are:

Mr James H. Oswin Vice-Chairman (and Acting Chairman to 30 June 1980)

Appointed for a period of three years from 1 January

1980

Mr Keith H. Moremon Member

Appointed for a period of three years from 1 November

1977

Miss Catharine F. Weigall Member

Appointed for a period of five years from 17 April 1980

Mr David A.T. Jones Chairman Elect

Appointed for a period of five years from 1 July 1980

17. The Act also provides for the appointment of up to six associate members who may be appointed for a specified period for the purposes of the Tribunal's functions relating to public inquiries. At the time of writing this report no associate members had been appointed.

FUNCTIONS OF THE TRIBUNAL

- 18. The Tribunal was established on 1 January 1977 and assumed the powers and functions of the Australian Broadcasting Control Board with the exception of the planning and engineering functions relating to broadcasting services, which were transferred to the Postal and Telecommunications Department.
- 19. As stated in paragraph 10 of the Tribunal's previous report, the powers and functions of the Tribunal were extended with effect from 1 January 1978 to transfer to the Tribunal, powers in the broadcasting and television licence area formerly exercised by the Minister for Post and Telecommunications. The powers and functions of the Tribunal are set out in sections 16 and 17 of the *Broadcasting and Television Act* 1942 as amended (see paragraph 7).

MEETINGS OF THE TRIBUNAL

- 20. The Tribunal held regular monthly meetings (with the exception of January) to deal with the normal business of the Tribunal in the period under review, and, in addition, met on 23 occasions to consider urgent matters as they arose.
- 21. The Tribunal also consulted with industry bodies in accordance with the provisions of section 16(2) of the *Broadcasting and Television Act* 1942. Some of the organisations which met with members of the Tribunal during the year were:

Federation of Australian Commercial Television Stations Federation of Australian Radio Broadcasters Public Broadcasting Association of Australia Australian Performance Study Group 22. The Tribunal also took the opportunity, whilst on various public inquiries around Australia, to visit and consult with radio and television station managements.

ORGANISATION AND STAFF OF THE TRIBUNAL

- 23. Pursuant to section 15E of the Broadcasting and Television Act 1942, the staff of the Tribunal shall be persons appointed under the Public Service Act 1922.
- 24. The approved organisation consists of 54 positions, and presupposes the establishment of a Broadcasting Information Office (BIO) as a separate body. However, until the BIO commences operation the Tribunal will continue to employ those staff engaged on BIO-type duties.
- 25. The organisation of the Tribunal at present consists of:

Executive —

(Secretariat and Public Relations Division) (Management Services Division) Public Inquiry Division Program Services Division

Licensing Division

State Offices

26. Operative staff as at 30 June 1980 numbered 112.

OVERSEAS VISITS

27. The Deputy Chairman of the Children's Program Committee, Mr Frank Meaney, visited the United Kingdom during November 1979 for discussions with major producers of children's television programs.

LOCATION OF TRIBUNAL'S OFFICES

28. During the year accommodation arrangements of the Tribunal were as follows:

Head Office, Sydney

1st Floor Secretariat and Management Services Division

2nd Floor Management Services Division and Library; NSW State Office

3rd Floor Reception; Tribunal Members and Director Public Relations

Division

4th Floor Public Inquiry Division

29. The addresses and telephone numbers of the offices of the Tribunal are as follows:

Sydney 153 Walker Street

(Head Office North Sydney, N.S.W. 2060 or

and NSW State P.O. Box 1308 North Sydney, N.S.W. 2060

Office) (Telephone (02) 922 2900.

Telex 26683. Vocadex (02) 922 2484)

Melbourne Marland House

(including 570 Bourke Street State Office) Melbourne, Vic. 3000 (Telephone (03) 602 0151.

(Telephone (03) 602 0131.

Telex 32844. Vocadex (03) 67 4821)

Brisbane 339 Coronation Drive

Auchenflower, Qld 4066 or P.O. Box 326 Toowong, Old 4066

(Telephone (07) 371 2277.

Telex 41569)

Adelaide Greater Pacific Insurance Building

32 South Terrace Adelaide, S.A. 5000 (Telephone (08) 51 4041.

Telex 88015)

Perth 251 Adelaide Terrace

Perth, W.A. 6000

(Telephone (09) 325 7448.

Telex 93254)

Hobart 4th Floor, AMP Building

86 Collins Street Hobart, Tas: 7000

(Telephone (002) 34 5918.

Telex 58133)

FINANCIAL ACCOUNTS OF TRIBUNAL

- 30. Under section 28 of the *Broadcasting and Television Act* 1942, financial statements of the Tribunal and the report of the Auditor-General as to those statements are required to be laid before each House of the Parliament.
- 31. A statement of the financial accounts of the Tribunal from 1 July 1979 to 30 June 1980 together with the report from the Auditor-General appear as Appendix Y of this report.

GENERAL

BROADCASTING AND TELEVISION SERVICES IN OPERATION SINCE 1951

32. Broadcasting and television services in operation in each year since 1951 are shown in the following table:

| At 30 June Nat. Com. Public | roadcasi | ing | g Broadcasting Translator | | Television | | | vision slator | Television | Total | | |
|-----------------------------|----------|-----|------------------------------|------------------|------------|------|------|------------------|------------|----------|----|-----|
| | Public | SBS | Com. | SBS | Nat. | Com. | Nat. | Com. | Repeater | Stations | | |
| 1951 | 41 | 103 | | | | | | | | | | 144 |
| 1952 | 42 | 103 | | | | | | | | | | 145 |
| 1953 | 44 | 105 | • | | | | | | | | | 149 |
| 1954 | 46 | 106 | | | | | | | | | | 152 |
| 1955 | 50 | 106 | | | | | | | | | | 156 |
| 1956 | 53 | 107 | | v. | | | | | | | | 160 |
| 1957 | 55 | 108 | | , | | | 2 | 4 | | | | 169 |
| 1958 | 56 | 108 | | | | | 2 | 4 | | | | 170 |
| 1959 | 57 | 108 | | | | | 2 | 4 | | | | 171 |
| 1960 | 57 | 108 | | | | | 6 | 10 | | | | 181 |
| 1961 | 60 | 110 | | | | | 6 | 10 | | | | 186 |
| 1962 | 61 | 110 | | | | | 6 | 20 | | | | 197 |
| 1963 | 62 | 110 | | | | | 10 | 22 | | | | 204 |
| 1964 | 65 | 110 | | | | | 18 | 24 | | | | 217 |
| 1965 | 65 | 111 | | | | | 24 | 30 | | 3 | | 233 |
| 1966 | 69 | 111 | | | | | 34 | 39 | 2 | 13 | | 268 |
| 1967 | 70 | 111 | | | | | 38 | 41 | 9 | 19 | | 288 |
| 1968 | 73 | 114 | | | | | 39 | 42 | 12 | 24 | | 304 |
| 1969 | 73 | 114 | | | | | 39 | 45 | 22 | 32 | | 325 |
| 1970 | 74 | 114 | | | | | 41 | 45 | 33 | 40 | | 347 |
| 1971 | 75 | 116 | | | | | 48 | 46 | 36 | 43 | 8 | 372 |
| 1972 | 80 | 118 | | | | | 52 | 48 | 38 | 50 | 10 | 396 |
| 1973 | 82 | 118 | | | | | 53 | 48 | 46 | 55 | 10 | 412 |
| 1974 | 81 | 118 | | | | | 72 | 48 | 47 | 55 | 8 | 429 |
| 1975 | 84 | 118 | | | | | 84 | 48 | 53 | 57 | 10 | 454 |
| 1976 | 91 | 120 | | | | | 84 | 48 | 60 | 60 | 10 | 473 |
| 977 | 94 | 123 | | | | | 85 | 50 | 69 | 65 | 10 | 496 |
| 1978 | 93 | 125 | | | 2 | | 85 | 50 | 75 | 80 | 10 | 520 |
| 1979 | 93 | 128 | 19 | 2 ^(a) | 3 | | 85 | 50 | 81 | 85 | 11 | 557 |
| 1980 | 98 | 128 | 26 | 2 - 4 | 4 | 2 | 85 | 50 | 89 | 96 | 11 | 591 |

⁽a) Special Broadcasting Service — stations previously licensed under the Wireless Telegraphy Act 1905.

^{33.} In addition to the abovementioned national broadcasting stations there were, at 30 June 1980, national high frequency stations operating at four centres. They are intended in the main to provide service for listeners in the more remote parts of Australia.

34. The table also excludes high frequency stations of Radio Australia used to broadcast Australian programs to overseas countries.

FINANCIAL RESULTS — COMMERCIAL BROADCASING AND TELEVISION STATIONS

35. The following particulars, which have been extracted from accounts submitted by the licensees of stations in accordance with the provisions of section 106 of the *Broadcasting and Television Act* 1942 (excluding 3CR Melbourne), show the financial results from the operation of such stations during the past five years and also details of metropolitan and country station results for 1978–79.

Broadcasting

| Financial year | 1974–75 | 1975–76 | 1976–77 | 1977–78 | 1978–79 |
|--|--------------|------------|------------|-------------|-------------|
| Number of stations | 4, | | - | | |
| (a) in operation | 118 | 120 | 122 | 124 | 127* |
| (b) making a profit | 91 | 100 | 103 | 105 | 107 |
| (c) showing a loss | 27 | 20 | 19 | 19 | 20 |
| Total revenue | \$62 765 857 | 78 667 324 | 95 346 846 | 112 717 462 | 125 626 934 |
| Total expenditure Net result (a) before tax, | \$50 336 648 | 62 416 379 | 77 119 521 | 91 164 922 | 104 236 599 |
| after licence fee (b) after tax, | \$12 429 209 | 16 250 945 | 18 227 325 | 21 552 540 | 21 390 335 |
| after licence fee | ŧ | ţ | 10 024 518 | 11 927 695 | 11 229 961 |

Licence fees paid by stations are given in paragraph 38.

36. Details of aggregate financial results by State for metropolitan and country broadcasting stations for 1978–79 were as follows:

Metropolitan

| | | | | | W.A. & | |
|---------------------|--------------|------------|------------|-----------|-----------|------------|
| State | N.S.W. | Vic. | Qld | S.A. | Tas. | Total |
| Number of stations | | | | | | |
| (a) in operation | 7 | 7 | 5 | 4 | 6 | 29 |
| (b) making a profit | 6 | 6 | 3 | 3 | 6 | 24 |
| (c) showing a loss | 1 | 1 | 2 | 1 | | 5* |
| Total revenue | \$29 071 057 | 19 434 393 | 10 939 140 | 8 939 397 | 8 729 775 | 77 113 762 |
| Total expenditure | \$23 082 231 | 16 892 638 | 9 220 496 | 7 439 262 | 7 439 627 | 64 074 254 |
| Net result | | | | | | |
| (a) before tax, | | | | | | |
| after licence fee | \$5 988 826 | 2 541 755 | 1 718 644 | 1 500 135 | 1 290 148 | 13 039 508 |
| (b) after tax, | | | | | | |
| after licence fee | \$2 956 168 | 1 209 262 | 750 277 | 837 937 | 746 612 | 6 500 256 |

^{*} The revenue of the five metropolitan broadcasting stations making a loss represented 8.2% of aggregate revenue of metropolitan broadcasting stations. Six metropolitan stations reported losses in 1977–78.

²⁰⁰ Wollongong, 2WS Western Suburbs and 6KA Dampier-Karratha-Roebourne commenced operations on 1 January 1979, 23 November 1978 and 9 November 1978 respectively.

[†] No details of 'net results after tax' available prior to 1976-77.

Country

| State | N.S.W. & A.C.T. | Vic. | Qld | S.A. & N.T. | W.A. & Tas. | Total |
|----------------------------------|--------------------|-----------|------------|----------------|----------------|------------|
| Number of stations | | | | | | |
| (a) in operation | 37 | 14 | 22 | 7 | 18 | 98 |
| (b) making a profit | 34 | 13 | 18 | 5 | 13 | 83 |
| (c) showing a loss | 3 | 1 | 4 | 2 | 5 | 15* |
| Total revenue | \$22 904 606 | 7 751 778 | 11 557 317 | 2 068 983 | 4 230 488 | 48 513 172 |
| Total expenditure | \$20 030 747 | 5 299 324 | 8 941 802 | 1 950 682 | 3 939 790 | 40 162 345 |
| Net result (a) before tax, | | | | | | |
| after licence fee (b) after tax, | \$2 873 859 | 2 452 454 | 2 615 515 | 118 301 | 290 698 | 8 350 827 |
| after licence fee | \$1 587 142 | 1 677 220 | 1 338 165 | 31 441 | 95 737 | 4 729 705 |

^{*} The revenue of the 15 country broadcasting stations making a loss represented 7.3% of aggregate revenue of country broadcasting stations.

Stations making a loss increased from 13 in 1977-78 to 15 in 1978-79.

Television

| Financial year | 1976–77 | 1977–78 | 1978–79 |
|---------------------|---------------|-------------|-------------|
| Number of stations | | | |
| (a) in operation | 49 | 50 | 50 |
| (b) making a profit | 46 | 49 | 47 |
| (c) showing a loss | 3 | 1 | 3 |
| Total revenue | \$279 586 479 | 333 223 756 | 407 620 912 |
| Total expenditure | \$218 903 163 | 267 561 576 | 328 795 006 |
| Net result | | | |
| (a) before tax, | | | |
| after licence fee | \$60 683 316 | 65 662 180 | 78 825 906 |
| (b) after tax, | | | |
| after licence fee | \$35 356 581 | 40 049 559 | 46 838 956 |

Licence fees paid by stations are given in paragraph 38.

37. Details of aggregate financial results by State for metropolitan and country television stations for 1978–79 were as follows:

Metropolitan

| - | | | | | | |
|-------------------------------------|---------------|------------|------------|------------|----------------|-------------|
| State | N.S.W. | VIC. | QLD | S.A. | W.A. & TAS. | Total |
| Number of stations | | | | | | |
| (a) in operation | 3 | 3 | 3 | 3 | 3 | 15 |
| (b) making a profit | 3 | 3 | 3 | 3 | 3 | 15 |
| (c) showing a loss | | | | | - | |
| Total revenue | \$122 202 183 | 97 635 657 | 38 212 600 | 32 984 737 | 41 559 964 | 332 595 141 |
| Total expenditure | \$99 764 418 | 82 764 090 | 30 306 953 | 26 310 545 | 34 923 896 | 274 069 902 |
| Net result (a) before tax, | | | | | | |
| after licence fee (b) after tax, | \$22 437 765 | 14 871 567 | 7 905 647 | 6 674 192 | 6 636 068 | 58 525 239 |
| after licence fee | \$13 872 024 | 8 237 532 | 4 600 013 | 3 862 853 | 4 098 091 | 34 670 513 |

Country

| State | N.S.W.* & A.C.T. | Vic. | Qld | S.A. & N.T. | W.A. & Tas | Total |
|---------------------|---------------------|------------|------------|----------------|---------------|------------|
| | α A.C.1. | VIC. | Qiu | Q IV. I . | ox Tus. | 10141 |
| Number of stations | | | | | | |
| (a) in operation | 13 | 5 | 8 | 4 | 5 | 35 |
| (b) making a profit | 12 | 5 | 7 | 3 | 5 | 32 |
| (c) showing a loss | 1 | | 1 | 1 | | 31 |
| Total revenue | \$38 649 277 | 12 778 761 | 13 617 043 | 3 299 799 | 6 680 891 | 75 025 771 |
| Total expenditure | \$27 934 279 | 9 122 545 | 9 138 591 | 3 109 568 | 5 420 121 | 54 725 104 |
| Net result | | | | | | |
| (a) before tax, | | | | • | | |
| after licence fee | \$10714998 | 3 656 216 | 4 478 452 | 190 231 | 1 260 770 | 20 300 667 |
| (b) after tax, | | | | | | |
| after licence fee | \$6 400 798 | 2 230 467 | 2 670 121 | 93 868 | 773 189 | 12 168 443 |

^{*} Includes AMV Victoria

FEES FOR LICENCES FOR COMMERCIAL BROADCASTING AND TELEVISION STATIONS

- 38. Fees for licences for commercial broadcasting and television stations are payable in accordance with the *Broadcasting Stations Licence Fees Act* 1964 and the *Television Stations Licence Fees Act* 1964. Under these Acts, the annual fee for a licence for a station is \$200 together with:
 - (a) an amount equal to 1% of the gross earnings of the station up to \$500 000 during the year ended 30 June (or where the licensee has, with the approval of the Tribunal, adopted an accounting period ending on some day other than 30 June, ending on that other day) preceding the anniversary of the grant of the licence;
 - (b) an amount equal to 1½% of the gross earnings over \$500 000 but not exceeding \$1 000 000;
 - (c) an amount equal to 2% of the gross earnings over \$1 000 000 but not exceeding \$1 500 000;
 - (d) an amount equal to 2\%% of the gross earnings over \$1 500 000 but not exceeding \$2 000 000;
 - (e) an amount equal to 3% of the gross earnings over \$2 000 000 but not exceeding \$2 500 000;
 - (f) an amount equal to $3\frac{1}{2}$ % of the gross earnings over \$2 500 000 but not exceeding \$3 000 000;
 - (g) an amount equal to 4% of the gross earnings over \$3 000 000 but not exceeding \$3 500 000;
 - (h) an amount equal to 4\%% of the gross earnings over \$3 500 000 but not exceeding \$4 000 000;
 - (i) an amount equal to 5% of the gross earnings over \$4 000 000 but not exceeding \$4 500 000;
 - (j) an amount equal to 5½% of the gross earnings over \$4 500 000 but not exceeding \$5 000 000; and
 - (k) an amount equal to 6% of the gross earnings over \$5 000 000.

[†] The revenue of the stations making a loss represented less than 1% of aggregate television station revenue.

- 39. The Act makes provision for the money value of any consideration in connection with any transaction otherwise than in cash to be deemed to have been paid or given for the purposes of the Act. The Act gives a discretionary power to the Minister in certain circumstances in order to ensure that all income properly attributable to the licensee is included in his gross earnings for the purposes of the Act.
- 40. The Act defines gross earnings in relation to a commercial broadcasting station in respect of a period as meaning the gross earnings of the licensee of the station during that period in respect of the broadcasting from the station of advertisements or other matter, including the gross earnings of the licensee during that period in respect of the provision by him of, or otherwise in respect of, matter broadcast from the station. In the case of a television station, the Act defines gross earnings in respect of a period as meaning the gross earnings of the licensee of the station during that period in respect of the televising from the station of advertisements or other matter, including the gross earnings of the licensee during that period in respect of the provision by him of, or otherwise in respect of, matter televised from the station, not being earnings from the production and recording on photographic film, or the recording on photographic film, of matter consisting wholly of an advertisement.

Broadcasting

41. The total amount of fees payable by broadcasting stations during the period 1 July 1979 to 30 June 1980 based on earnings in the previous financial year was \$2 193 862. In the financial year prior to that, the total amount of licence fees which were payable was \$1 891 804. The total amount of licence fees payable by broadcasting stations were made up as follows:

| | | Licence | fees | |
|---------------------|-------------------|--------------------------|---------------------|-----------|
| States/Territories | Gross earnings | Metropolitan stations | Country stations | Total |
| | \$ | \$ | \$ | \$ |
| New South Wales and | | | | |
| Australian Capital | | | | |
| Territory | 47 002 179 | 818 233 | 262 268 | 1 080 501 |
| Victoria | 23 886 702 | 380 904 | 74 203 | 455 107 |
| Queensland | 20 739 812 | 187 413 | 136 779 | 324 192 |
| South Australia and | | | | |
| Northern Territory | 10 005 521 | 149 673 | 21 545 | 171 218 |
| Western Australia | | | | |
| and Tasmania | 11 724 013 | 119 512 | 43 332 | 162 844 |
| Australia | 113 358 227 | 1 655 735 | 538 127 | 2 193 862 |

Television

42. The total amount of licence fees payable by television stations during the period 1 July 1979 to 30 June 1980 based on earnings in the previous financial year was \$15 906 559. In the financial year prior to that, the total amount of licence fees payable by television station licensees was \$12 721 372. The total amount of licence fees payable by television stations was made up as follows:

| | | Licenc | e fees | | |
|---|-------------------|--------------------------|---------------------|------------|--|
| States/Territories | Gross earnings | Metropolitan stations | Country stations | Total | |
| | \$ | \$ | \$ | \$ | |
| New South Wales and Australian Capital | | | | | |
| Territory ^(a) | 128 184 293 | 5 266 837 | 994 026 | 6 260 863 | |
| Victoria | 95 638 445 | 4 625 388 | 254 067 | 4 879 455 | |
| Queensland | 45 666 616 | 1 606 689 | 209 022 | 1 815 711 | |
| South Australia and | | | | | |
| Northern Territory | 31 839 317 | 1 325 632 | 35 036 | 1 360 668 | |
| Western Australia | | | | | |
| and Tasmania | 37 076 069 | 1 463 859 | 126 003 | 1 589 862 | |
| Australia | 338 404 740 | 14 288 405 | 1 618 154 | 15 906 559 | |

⁽a) Includes AMV Victoria.

BROADCASTING AND TELEVISING OF POLITICAL MATTER

- 43. The provisions governing the broadcasting and televising of political or controversial matter are set out in sections 116, 117 and 117A of the *Broadcasting and Television Act* 1942.
- 44. During the year general elections for the States of Tasmania, South Australia and Western Australia were held on 28 July 1979, 15 September 1979 and 23 February 1980 respectively. Five by-elections for State Parliaments in four States were held during the year.
- 45. In all cases, the Tribunal, as provided in section 116(4A) of the Act, exempted stations which were not regarded as serving the areas concerned from compliance with section 116(4) of the Act. This section provides that election matter may not be broadcast or televised from midnight on the Wednesday preceding an election to the close of the poll.
- 46. Following its usual practice, the Tribunal reminded licensees of their obligations under the Act in connection with the elections and, in the case of general elections, obtained from the national stations (ABC) and licensees of commercial stations details of time occupied by political matter on radio and television stations during the election periods.
- 47. In addition, licensees submitted details of charges for matter transmitted by their stations.
- 48. The total amount of time occupied by political matter broadcast on behalf of parties, candidates or other organisations on commercial broadcasting and television stations in connection with elections for the Australian Parliament since 1964 is as follows:

Commercial broadcasting stations

| | Total time occupied by political matter during election period | Average time per station | Duration of election period |
|---------------------------------|--|--------------------------------|-----------------------------------|
| | Hours | Hours | Weeks |
| Senate — December 1964 | 233 | 2.1 | 5 |
| House of Representatives — | | | |
| November 1966 | 526 | 4.7 | 31/2 |
| Senate — November 1967 | 237 | 2.1 | 6 |
| House of Representatives — | | | |
| October 1969 | 472 | 4.1 | 31/2 |
| Senate — November 1970 | 224 | 1.9 | 5 |
| House of Representatives — | | | |
| December 1972 | 594 | 5.0 | 4 |
| Senate and House of Representa- | | | |
| tives — May 1974 | 684 | 5.8 | 31/2 |
| Senate and House of Representa- | | | |
| tives — December 1975 | 723 | 6.1 | 3 |
| Senate and House of Representa- | | | |
| tives — December 1977 | 496 | 4.0 | 4 |

Commercial television stations

| | Total time occupied by political telecasts during election period | Average time per station | Duration of election period |
|---------------------------------|---|--------------------------------|-----------------------------------|
| | Hours | Hours | Weeks |
| Senate — December 1964 | 54 | 2.1 | 51/2 |
| House of Representatives — | | | |
| November 1966 | 124 | 3.1 | 31/2 |
| Senate — November 1967 | 85 | 2.1 | 6 |
| House of Representatives — | | | |
| October 1969 | 126 | 2.8 | 31/2 |
| Senate — November 1970 | 80 | 1.8 | 5 |
| House of Representatives — | | | |
| December 1972 | 181 | 3.8 | 4 |
| Senate and House of Representa- | | | |
| tives — May 1974 | 196 | 4.1 | 31/2 |
| Senate and House of Representa- | | | |
| tives — December 1975 | 294 | 6.1 | 3 |
| Senate and House of Representa- | | | |
| tives — December 1977 | 179 | 3.6 | 4 |

49. The total amount of time occupied by party political broadcasts on national broadcasting and television stations in connection with elections for the Australian Parliament since 1964 is as follows:

National broadcasting stations

| | Total time occupied by party political broadcasts during election period | Average time per station | Duration of election period |
|---------------------------------|--|--------------------------------|-----------------------------------|
| | Hours | Hours | Weeks |
| Senate — December 1964 | 408 | 6.5 | 51/2 |
| House of Representatives — | | - | |
| November 1966 | 569 | 9.0 | 31/2 |
| Senate — November 1967 | 441 | 6.5 | 6 |
| House of Representatives — | | | |
| October 1969 | 604 | 9.0 | 31/2 |
| Senate — November 1970 | 441 | 6.5 | 5 |
| House of Representatives — | | | |
| December 1972 | 639 | 8.7 | 4 |
| Senate and House of Representa- | | | |
| tives — May 1974 | 394 | 5.3 | 31/2 |
| Senate and House of Representa- | | | |
| tives — December 1975 | 346 | 5.1 | 3 |
| Senate and House of Representa- | | | |
| tives — December 1977 | 360 | 4.5 | 4 |

National television stations

| | Total time occupied by party political telecasts during election period | Average time per station | Duration of election period |
|---------------------------------|---|--------------------------------|-----------------------------------|
| | Hours | Hours | Weeks |
| Senate — December 1964 | 69 | 3.5 | 51/2 |
| House of Representatives — | | | |
| November 1966 | 171 | 4.5 | 31/2 |
| Senate — November 1967 | 129 | 3.5 | 6 |
| House of Representatives — | | | |
| October 1969 | 175 | 4.5 | 31/2 |
| Senate — November 1970 | 140 | 3.5 | 5 |
| House of Representatives — | | | |
| December 1972 | 236 | 4.5 | 4 |
| Senate and House of Representa- | | | |
| tives — May 1974 | 260 | 4.9 | 31/2 |
| Senate and House of Representa- | | | |
| tives — December 1975 | 236 | 4.4 | 3 |
| Senate and House of Representa- | | | |
| tives — December 1977 | 384 | 4.5 | 4 |

Political Advertising

50. Prior to the 1977 Federal Election, requests were received from the Federation of Australian Commercial Television Stations and the Federation of Australian Radio Broadcasters seeking variations in television and radio advertising time standards to accommodate the demand for political advertising during the election period.

- 51. The Tribunal was satisfied that advertising schedules were heavily or fully booked during the period and decided that some relaxation of the advertising limits was necessary in order that the public could be fully informed on the issues being put to them by the political parties.
- 52. The Tribunal decided in respect of television that between the period 7.00 p.m. and 10.00 p.m. general advertising would remain at eleven minutes in the hour but that two minutes of promotional material plus one minute for political advertising would be permitted. Any part of the two minutes' promotional time could be used for political advertising provided it was demonstrated that without recourse to this additional time the Government or Opposition parties would have been denied the 'reasonable opportunities' provided for in section 116 of the *Broadcasting and Television Act* 1942. The Tribunal also agreed that at all other times, including Sundays when different advertising time limits apply, one extra minute could be used for political advertising subject to the same conditions referred to above.
- 53. In respect of radio stations the Tribunal decided to allow an additional two minutes per hour of advertising time, subject to the same conditions as applied to television.
- 54. The Tribunal continues to permit this practice in cases of elections where it is satisfied that advertising schedules are heavily or fully booked, in order to ensure that the provisions of the Act requiring reasonable opportunity to all parties contesting an election are observed.

COMPLAINTS FROM VIEWERS AND LISTENERS ABOUT PROGRAMS AND ADVERTISING

- 55. The following table provides an indication of the nature and number of complaints about broadcasting and television programs and advertising received from the public over the past three years. In all cases, matters involved were fully investigated and the complainant informed by letter of results. A written reply was also forwarded in cases where persons making complaints by telephone wished to be informed of the outcome of the Tribunal's investigations.
- 56. In addition, a number of complaints and comments were received about programs of the national service. These were referred to the Australian Broadcasting Commission for attention.
- 57. As part of the self-regulation process, new arrangements for the handling of complaints were being developed during the year in consultation with representatives of industry bodies. The implementation of the arrangements is contingent upon amendments being made to the *Broadcasting and Television Act* to provide for industry codes of practice. As mentioned in paragraph 2, at the time this report was prepared, an Amending Act had been opened to public comment after being introduced into the House of Representatives.
- 58. The table shows a steady increase in the number of complaints received and dealt with by the Tribunal during the past three years although the figure of 774 for 1979–80 was inflated by 116 letters received complaining about the sound level of television advertisements. These were from the Brisbane area and were obviously the product of a concerted campaign.

Complaints and comments by letter — Television and broadcasting stations 1 July 1979–30 June 1980

| Subject | 1977–78 | 1978–79 | 1979–80 | % of all complaints 1979–80 |
|--|---------|---------|---------|-----------------------------------|
| Γelevision: General | | | | |
| Bad taste (sex, violence, general moral | | | | |
| standards) | 70 | 82 | 55 | 7.1 |
| Sex or indecency (specific programs) | 52 | 40 | 49 | 6.3 |
| Censorship (opposition to cutting films) | | 1 | | |
| Violence (specific programs) | 19 | 12 | 6 | 0.7 |
| Language (including blasphemy) | 17 | 12 | 11 | 1.4 |
| Repeats and poor programs generally | 42 | 40 | 46 | 5.9 |
| News and current affairs (bad taste) | 40 | 36 | 54 | 7.0 |
| News and current affairs (bias or | | 20 | | |
| misleading items) | 24 | 23 | 20 | 2.6 |
| Too much sport | | 10 | 8 | 1.0 |
| Not enough sport | _ | 5 | 13 | 1.7 |
| Opposed to showing of 'R' films on | | 3 | 13 | 1.7 |
| television | 13 | 64 | 10 | 1.3 |
| Comments about station's performance | 13 | 04 | 10 | 1.5 |
| — submissions to inquiries | | 14 | 10 | 1.3 |
| Self-regulation — ABT's role | | 14 | 10 | 1.3 |
| | | 11 | 11 | 1.4 |
| Objections to cancellation of specific | | 5 | 14 | 1.0 |
| programs | | 3 | 14 | 1.8 |
| | 277 | 355 | 307 | 39.7 |
| Γelevision: Family and Children's Time | | | | |
| Unsuitable programs or advertisements | 10 | 17 | 13 | 1.7 |
| Seeking extension of family and chil- | 10 | 1, | 15 | 1., |
| dren's time | 4 | | 9 | 1.2 |
| Promotional material for adult programs | 27 | 7 | 8 | 1.0 |
| Quality or amount of programs | 4 | 12 | 10 | 1.3 |
| Opposition to advertising in children's | 7 | 12 | 10 | 1.5 |
| time | 3 | 2 | 9 | 1.2 |
| Seeking reduction in amount of advertis- | 3 | 2 | 9 | 1.2 |
| | | | 22 | 4.3 |
| ing in children's time | | | 33 | 4.3 |
| Pre-empting of children's programs by | | 1 | | |
| sport | | 1 | | |
| 4.00 to 5.00 p.m. 'C' time too early for | | • | • | 0.1 |
| country children | | 1 | 1 | 0.1 |
| Effects of television on children | | | 4 | 0.5 |
| | 48 | 40 | 87 | 11.2 |

| Subject | 1977–78 | 1978–79 | 1979–80 | % of all complaints 1979–80 |
|--|---------|---------|---------|-----------------------------------|
| Television: Advertising | | | | |
| Objection to depiction of sex (including | | | | |
| cinema film trailers) | 37 | 17 | 13 | 1.7 |
| Violence | 3 | 1 | | |
| High sound level of advertisements | _ | 4 | 116 | 15.0 |
| Excessive amount | 19 | 29 | 22 | 2.8 |
| Taste and safety aspects | 20 | 39 | 39 | 5.0 |
| Intimate products | 7 | 9 | 38 | 4.9 |
| Racism | | | 1 | 0.1 |
| Uranium Producers' Forum | 2 | 1 | - | |
| Alcoholic liquor | 9 | 8 | 39 | 5.0 |
| Subliminal type advertising | | 2 | | |
| Fast food advertising | | | 3 | 0.3 |
| | 97 | 110 | 271 | 35.0 |
| Broadcasting stations: | | | | |
| Taste | 10 | 21 | 7 | 0.9 |
| Quality of programs (including excessive | | | | |
| sport) | 4 | 20 | 6 | 0.8 |
| Unsuitable recordings | 2 | 3 | 4 | 0.5 |
| Bias in news and current affairs | 4 | 7 | 4 | 0.5 |
| Irregularities in talkback programs | 2 | 15 | 12 | 1.6 |
| Objections to 3CR's programs | 4 | 41 | 5 | 0.6 |
| Support for 3CR | | 10 | | |
| Objections to 4ZZZ-FM's programs | - | 1 | 4 | 0.5 |
| Support for 4ZZZ-FM | | 3 | | - |
| Objections to 2KM reducing religious | | _ | | |
| music | | 13 | 15 | 1.9 |
| Restrictions on public radio stations | - | 1 | 1 | 0.1 |
| Derryn Hinch (3AW) — breach of s.116 | | - | _ | |
| of the Broadcasting and Television Act | | | | |
| 1942 | | 7 | | _ |
| Insufficient Australian content | | 3 | 22 | 2.8 |
| Lack of children's programs | | 2 | 2 | 0.2 |
| Advertising content | _ | 1 | 2 | 0.2 |
| | 26 | 148 | 84 | 10.9 |

| 1977–78 | 1978–79 | 1979–80 | % of all complaints 1979–80 |
|---------|-------------|---------------------------|---|
| | | | |
| 3 | 2 | | |
| 2 | 1 | | |
| 5 | 3 | | |
| | 26 | 25 | 3.2 |
| 453 | 682 | 774 | 100 |
| | 3 2 5 | 3 2 2 1 5 3 — 26 | 3 2 — 2 1 — 5 3 — — 26 25 |

APPEALS OR REVIEWS OF TRIBUNAL DECISIONS AND ACTIONS BY COMMONWEALTH OMBUDSMAN, ADMINISTRATIVE REVIEW COUNCIL, ADMINISTRATIVE APPEALS TRIBUNAL AND HIGH COURT

Ombudsman

- 59. During the year, the Commonwealth Ombudsman dealt with three complaints relating to Tribunal procedures. The complaints were lodged by or on behalf of Senator Susan Ryan, Rupert Information and Referral Services and the Progressive Music Broadcasting Association (S.A. Inc.) and respectively concerned the development and application of guidelines by which the Tribunal approved persons as interested parties at inquiries; delay in publishing reasons for decisions; and allocation of call signs using the letters MMM to commercial FM broadcasting stations in Sydney and Brisbane.
- 60. In the case of the complaint by Senator Ryan, the Tribunal provided the Ombudsman with a written explanation of apparent discrepancies in admission of approved parties and was subsequently notified by the Deputy Ombudsman that the Ombudsman did not intend to complete the investigation of the complaint.
- 61. In response to the complaint lodged on behalf of Rupert Information and Referral Services, the Tribunal explained that the delays arose from a heavy work load and inadequate resources but that new procedures had been implemented whereby the Tribunal would issue a record of reasons after each inquiry. The Tribunal was subsequently advised that the Ombudsman would not be further investigating the complaint.
- 62. The complaint lodged by the Progressive Music Broadcasting Association (SA Inc.) has been the subject of extensive correspondence and discussion between the Ombudsman and the Tribunal. Action on this matter is still pending.

Administrative Review Council

- 63. The Administrative Review Council has the statutory function of inquiry into procedures adopted by Commonwealth authorities and to make recommendations to the Attorney-General in relation to any improvements that might be made.
- 64. The Attorney-General, at the request of the Minister for Post and Telecommunications, invited the Council to comment on procedures to be followed by the Tribunal at public inquiries.
- 65. In response to this invitation, the Council has established a committee to consider and report upon:
 - the procedures of the Tribunal;
 - the standing of persons seeking to be heard before the Tribunal;
 - the decisions of the Tribunal and the Minister under the Act which should be subject to review: and
 - the appropriate mode of review and standing of persons who seek such review.
- 66. The committee has invited public submissions, held discussions with the Tribunal and attended a number of the Tribunal's public inquiries in the course of its investigations which are at this time incomplete.

Administrative Appeals Tribunal

67. No decisions of the Tribunal were subject of appeal to the Administrative Appeals Tribunal during the year.

High Court of Australia

- 68. Questions of law arising from Tribunal decisions and procedures were considered by the High Court on three occasions during the year.
- 69. In the first of these cases, a full bench of the Court upheld a decision of the Tribunal in which approval for the transfer of the licence of commercial broadcasting station 2HD Newcastle to a subsidiary of the licensee of commercial television station NBN Newcastle was refused. In its decision, the High Court made particular reference to power of the Tribunal to take into consideration matters relating to the public interest when dealing with applications for approval for transfer of licences.
- 70. The second case was initiated on behalf of members of the National executive and the Administrative Committee of the Victorian Branch of the Australian Labor Party. The action followed decisions by the Tribunal during the course of its public inquiry into the acquisition of shares in Ansett Transport Industries Ltd., parent company of the licensee of ATV-10 Melbourne, by companies associated with Mr K.R. Murdoch.
- 71. A full bench of the High Court held that Tribunal procedures limiting cross-examination by parties and persons having an interest in proceedings were invalid.
- 72. In addition, the court expressed the view that the "... Tribunal failed to discharge its statutory responsibility in that, by its rulings, it precluded itself from inquiring into matters which were relevant to the inquiry and which it was bound to investigate."
- 73. Consequently, by writ of mandamus, the Tribunal was required to reopen its inquiry into the transaction.
- 74. The third instance arose from the Tribunal's decision to refuse recognition of the Justice in Broadcasting and New Journalist groups as persons having an interest in proceedings at the resumed inquiry into the Ansett-Murdock transaction referred to above. At the conclusion of its hearing, the full bench refused the order for mandamus sought by the applicants. Reasons for the High Court's decision have not yet been published.

SENATE STANDING COMMITTEE ON CONSTITUTIONAL AND LEGAL AFFAIRS — FREEDOM OF INFORMATION

75. As mentioned in last year's Report, the Tribunal made a submission to the Senate Standing Committee on Constitutional and Legal Affairs on the general application of the Freedom of Information Bill 1978 to the Tribunal's powers and functions. In February 1980, the Tribunal made a further submission on those recommendations of the Committee which have special relevance to the Tribunal.

PUBLIC INQUIRIES

INTRODUCTION

76. Public inquiries again absorbed a high proportion of the Tribunal's time and resources. In addition to an increased number of public inquiries into renewal of licences, the Tribunal was required to consider an increasing number of large and complex share transactions and licence transfers and also conducted inquiries into the grant of licences for commercial FM broadcasting stations in each mainland capital city.

77. In all, the Tribunal conducted 119 inquiries during the year (57 last year) consisting of:

| | This | Last |
|--|------|------|
| | year | year |
| Grant of public broadcasting station licences | 3 | 15 |
| Grant of commercial broadcasting station licences | 5 | |
| Grant of broadcasting station translator licences | 2 | 1 |
| Renewal of broadcasting station licences | 63 | 12 |
| Renewal of television station licences | 17 | 12 |
| Renewal of television station translator licences | 17 | 11 |
| Renewal of television repeater licences | 4 | _ |
| Renewal of community television aerial system licences | | 1 |
| Share transactions/licence transfers | 8 | 5 |
| | | |

LEGISLATION

78. Sections 18 to 25 of the *Broadcasting and Television Act* 1942 set out the general procedures to be followed by the Tribunal at public inquiries. In summary, the requirements of the Act provide *inter alia:*

- inquiries shall be held in public and the Tribunal shall cause the time and place of inquiries to be given to such persons and to be published in such newspapers and by such other means as the Tribunal thinks fit;
- the Tribunal may take evidence on oath or affirmation;
- Members have the same protection and immunity as a Justice of the High Court:
- the Tribunal shall conduct its inquiries without regard to legal forms and solemnities;
- persons directly concerned in the proceedings at an inquiry may be represented
 by a barrister, solicitor or agent; other persons approved by the Tribunal as
 having an interest in the proceedings may, with the approval of the Tribunal, be
 similarly represented; and
- every person having an interest in proceedings is to have a reasonable opportunity to present his or her case.
- 79. Sections 80 to 89E of the Act deal specifically with licences and contain particulars relevant to licence grants and renewals.

80. Transitional provisions contained in sections 32 and 33 of the *Broadcasting and Television Amendment Act* 1977 also have a bearing on licence renewals until a licence has been renewed three times or renewed following a public inquiry under the transitional provisions, whichever occurs first.

PROCEDURES FOR INQUIRIES

- 81. At inquiries conducted during the year, the Tribunal continued to use procedures developed in the light of experience and with the assistance of legal advice during the course of the previous year. The history and outline of these procedures appear at paragraphs 73 to 87 of the Tribunal's report for the year ended 30 June 1979.
- 82. On 15 May 1980, a full bench of the High Court of Australia handed down a decision relating to writs of mandamus and prohibition sought on behalf of the Australian Labor Party in relation to a Tribunal inquiry into transactions involving acquisition of shareholding interests in Ansett Transport Industries Limited (parent company of the licensee of television station ATV-10 Melbourne) by parties associated with Mr K.R. Murdoch.
- 83. In its decision, the High Court made comment critical of the procedures adopted by the Tribunal, notably in relation to limits on admissibility of evidence and on time allowed for cross-examination of witnesses.
- 84. The comments of the Court were taken into consideration in the resultant resumed hearing of the Murdoch inquiry and will be reflected in procedures for subsequent inquiries.

LICENCE GRANT INQUIRIES

85. During the year, the Minister invited applications for licences for commercial FM broadcasting stations to serve Sydney and Melbourne (two licences each) and Brisbane, Adelaide and Perth (one licence each); for public FM broadcasting stations to serve Albury-Wodonga, Alice Springs and Darwin; and for broadcasting translator stations to serve Moranbah and Dysart, Queensland.

Commercial broadcasting stations

- 86. The Tribunal received thirty-nine applications for the proposed commercial FM broadcasting station licences but subsequently decided that six of these were invalid.
- 87. The remaining thirty-three applications were considered by the Tribunal at a series of public inquiries commencing in Sydney on 9 October 1979 and concluding in Adelaide on 29 November 1979. The table below shows the location and dates of each inquiry:

Location Dates

Sydney October 9–10, 12, 17–19, 22–26, 30–31;

November 14–16

Melbourne October 9–12, 17–19, 23–26, 31;

November 1-2, 13-14

Brisbane November 6–7

Adelaide November 5-8, 27, 29

Perth November 5–8

88. Subsequently, the Tribunal decided to offer all licences for which applications had been invited. Details of successful applicants are contained in Appendix L.

Public broadcasting stations

- 89. The Tribunal received single applications for each of the public broadcasting station licences.
- 90. These applications were considered by the Tribunal at public inquiries of which details appear in the table below:

LocationDateAlbury5 FebruaryAlice Springs11 MarchDarwin13 March

91. Subsequent to each inquiry, the Tribinal decided to offer licences to each of the applicants. Details of successful ap,licants are contained in Appendix L.

Broadcasting translator stations

- 92. Two applications were received for each of the licences for broadcasting translator stations to serve the towns of Moranbah and Dysart.
- 93. Consequently, the Tribunal commenced public inquiries into the proposed grants of licences at Moranbah on 24 to 27 June. These inquiries were adjourned and scheduled to resume at Sydney on 21 July 1980 for the presentation of applicants' closing addresses.
- 94. At the time of preparation of this report the matter was still under consideration.

LICENCE RENEWAL INQUIRIES

- 95. In accordance with the provisions of the *Broadcasting and Television Act* 1942 and the *Broadcasting and Television Amendment Act* 1977, the Tribunal now holds public inquiries into applications for the renewal of licences. Under the transitional provisions of the 1977 legislation, 'administrative' renewals (i.e. renewals which do not involve public inquiries) may be granted for up to three separate occasions for periods not exceeding one year. The application of this legislation has been fundamental to a three-year program designed to allow for the phasing in, on a regional basis, of inquiries into applications for renewal of licences.
- 96. The program of licence renewal inquiries commenced in October 1978 but because of its very heavy commitments to the year ending 30 June 1979, the Tribunal found it necessary to postpone a number of licence renewal inquiries, notwithstanding the fact that because of the limit on the number of times renewal may be effected without public inquiry, those inquiries were necessarily included in the current year's inquiry program or would have to be conducted before the end of mid-1981.
- 97. Section 33 of the Broadcasting and Television Amendment Act 1977 enacted transitional provisions relating to the renewal of licences. It applies instead of Section 86 of the Principal Act except after the licence has been renewed under the section following the holding of an inquiry into the renewal or up to the third renewal of the licence under the section. Renewals pursuant to Section 33 (unless there has been an inquiry) can only be granted for a maximum period of 12 months on each occasion and following an inquiry for up to 3 years. After the transitional provisions are no longer applicable to a renewal, Section 86, sub-section (8) of the Principal Act provides for a licence to be renewed without holding an inquiry in circumstances where no bona fide submission has been lodged relating to the renewal of the licence. In view of the provisions contained in Section 33 of the Amendment Act the Tribunal

decided in 1978 when embarking upon its program of licence renewals to ensure as far as practicable that the renewal of all licences then in force would be subject to an inquiry by July 1981. The Tribunal expects to achieve this objective.

98. Subsequent renewals may be conducted without inquiry where no submissions are received. The Tribunal sees this as a necessary measure if it is to obtain some relief from the extremely heavy demands currently placed upon its resources during the initial stages of phasing in of the system of regional licence renewal.

99. Particulars of licence renewal inquiries conducted during the year are set down below:

Renewal of commercial broadcasting station, commercial television station and translator station and television repeater station licences

| | tion | | |
|----------|----------------------|-------|---------------|
| Broadcas | ting stations: | Dat | es |
| 3AK | Melbourne | 17–19 | July 1979 |
| 3AW | Melbourne | | • |
| 3DB | Melbourne | | |
| 3KZ | Melbourne | | |
| 3UZ | Melbourne | | |
| 3XY | Melbourne | | |
| 8DN | Melbourne Darwin | 2-5 | October 1979 |
| 8HA | Alice Spring | | |
| 2CH | Sydney | 20–22 | November 1979 |
| 2GB | Sydney | | |
| 2KY | Sydney | | |
| 2SM | Sydney | | |
| 2UE | Sydney | | |
| 2UW | Sydney | | |
| 2KA | Katoomba | 23 | November 1979 |
| 7AD | Devonport | 12-14 | February 1980 |
| 7BU | Burnie | | |
| 7EX | Launceston | | |
| 7LA | Launceston | | |
| 7SD | | | |
| 5AD | Adelaide | 17 | March 1980 |
| 5DN | Adelaide Adelaide | | |
| | | | |
| 5MU | Murray Bridge | 18 | March 1980 |
| 5RM | Renmark | 19 | March 1980 |
| 5PI | Crystal Brook | 19 | March 1980 |
| 5AU | Port Augusta | | March 1980 |
| | Mount Gambier | | March 1980 |
| | Albury | | March 1980 |
| | Deniliquin | 20 | March 1980 |
| 2WG | Wagga Wagga | | |
| 2BH | Broken Hill | 21 | March 1980 |
| 6TZ | Bunbury | 14 | April 1980 |
| 6CI | Collie | | |
| | Northam | 15 | April 1980 |
| | Bridgetown | | |
| 6VA | Albany | 16 | April 1980 |
| | Merredin | | |
| | Kalgoorlie | 17 | April 1980 |
| 6WB | Katanning | | |

| 6NA | Natrogin | 18 | April 1980 |
|-----|-------------|----|------------|
| 6GE | Geraldton | | April 1980 |
| 6IX | Perth | | April 1980 |
| 6KY | Perth | | 1 |
| 6PM | Perth | | |
| 6PR | Perth | | |
| 3NE | Wangaratta | 12 | May 1980 |
| 3SR | Shepparton | 13 | May 1980 |
| 3BO | Bendigo | | • |
| 3CV | Maryborough | 14 | May 1980 |
| 3WM | Horsham | | |
| 3CS | Colac | 15 | May 1980 |
| 3TR | Sale | 19 | May 1980 |
| 3UL | Warragul | 20 | May 1980 |
| 3MA | Mildura | 21 | May 1980 |
| 3SH | Swan Hill | | |
| 4LM | Mt Isa | 17 | June 1980 |
| 4AM | Mareeba | 18 | June 1980 |
| 4KZ | Innisfail | | |
| 4CA | Cairns | 19 | June 1980 |
| 4MK | Mackay | 10 | June 1980 |
| 4TO | Townsville | 12 | June 1980 |
| 4AY | Ayr | | |
| | | | |

Television stations and translator stations:

| ranslato | or stations: | Dat | tes |
|----------|--------------------|-----|--------------|
| NTD | Darwin | 2 | October 1979 |
| GTS | Spencer Gulf North | 19 | March 1980 |
| GTS | Translators at: | • | |
| | Cowell | | |
| | Port Lincoln | | |
| AMV | Albury | 19 | March 1980 |
| AMV | Translators at: | | |
| | Bright | | |
| | Cooryong-Khancoban | | |
| | Mytleford | | |
| SES | Mt Gambier | 21 | March 1980 |
| | Broken Hill | | |
| RVN | Wagga Wagga | 21 | March 1980 |
| BTW | <u> </u> | | April 1980 |
| GSW | Albany | 16 | April 1980 |
| GSW | | | |
| | Albany | | |
| | Kalgoorlie | 17 | April 1980 |
| VEW | Translator at: | | |
| | Kambalda | | |
| GMV | rr | 13 | May 1980 |
| GMV | Translators at: | | |
| | Alexandra | | |
| | Eildon | | |
| | Deniliquin | | |
| BCV | Bendigo | | |

| GLV | Traralgon | 21 | May 1980 |
|------------|--------------------|----|-----------|
| STV | Mildura | | • |
| BCV | Translator at: | | • |
| | Swan Hill | | |
| MVQ | Mackay | 10 | June 1980 |
| MVQ | Translators at: | | • |
| | Collinsville | | |
| | Moranbah/Goonyella | | |
| | Nebo | | |
| TNQ | Townsville | 12 | June 1980 |
| TNQ | Translators at: | | |
| | Bowen | | |
| | Cardstone Village | | |
| | Townsville | | |
| ITQ | Mount Isa | 17 | June 1980 |
| FNQ | Cairns | 19 | June 1980 |
| | | | |
| | | | |

Television repeater stations:

| GEMR Groote Eylandt | 2 October 1979 |
|---------------------|----------------|
| GOVR Nhulunbuy | |
| GOVR Yirrkala | |
| WEQR Weipa | 19 June 1980 |

INQUIRIES INTO TRANSACTIONS RELATING TO THE OWNERSHIP OR CONTROL OF STATIONS

100. The approval of the Tribunal is required under the Act for transactions involving acquisition of or an increase in prescribed interest in the licensee companies of broadcasting and television stations. As a general rule, where the transactions involve the acquisition of shares or voting rights in excess of 15%, or a substantial increase in prescribed interest in a licensee company, they will be the subject of a public inquiry.

101. In its consideration of these matters the Act provides that the Tribunal shall not refuse to grant approval to the transaction unless it is of the opinion that it would result in a breach of the relevant ownership or control provisions of the Act or the Tribunal considers it necessary to maintain such ownership or control as, in the opinion of the Tribunal, best accord with the public interest. The Act also provides that the Tribunal shall not refuse to grant approval to such transactions unless it has held an inquiry into such matters as the Tribunal determines are relevant to the appropriate provisions of the Act in relation to such transactions.

102. Brief particulars of all ownership or control inquiries are set out below:

| Transaction NRN/RTN—Northern Star Holdings Ltd | 9 | Inquiry commencement date April 1980 |
|--|----|---|
| (share transaction) Washington Broadcasting (3HA) Service | 20 | July 1979 |
| Pty Ltd-Nilsen's Broadcasting Service Pty Ltd (Licence transfer) | | |
| WIN Wollongong (share transaction) | 3 | July 1979 |
| News Ltd-TEN Sydney (share transaction) | 4 | July 1979 |

Broadcast Investments-2KA-2KM-2LT 5 October 1979

(share transaction)

2LT—McEVOY (share transaction) 13 December 1979

NBN Newcastle-Video Productions Pty Ltd- 18 December 1979

NWS Adelaide (share transaction)

Control Investments—Ansett Transport

1 April 1980

Industries-ATV Melbourne (share

transaction (see below))

- 103. On 10 March 1980 Control Investments Pty Limited, a subsidiary of News Limited applied for Tribunal approval of its acquisition of shares in Ansett Transport Industries Limited, parent company of Austarama Television Pty Limited which is the licensee of television station ATV-10 Melbourne. Submissions relating to the transaction were received from the Australian Labor Party — Victorian Branch (ALP), the Victorian Council for Children's Film and Television Limited, Justice in Broadcasting, Ms Julie James Bailey (as a private individual) and New Journalist.
- 104. The public inquiry commenced on 1 April 1980. Two parties Producers and Directors Guild of Australia (represented by Ms Julie James Bailey) and the AL? were each considered to have established an interest in the proceedings and were allowed to participate in the inquiry. Ms Julie James Bailey also gave evidence as a witness. The ALP withdrew from proceedings on the grounds that the Tribunal's rulings on hearing procedures denied natural justice and did not permit their clients a reasonable opportunity to present their case.
- 105. The ALP subsequently sought relief by way of writs from the High Court prohibiting the Tribunal from proceeding in the matter and requiring it to conduct the inquiry in accordance with the law.
- 106. In its judgment of 15 May 1980, the High Court ruled that it is 'of the opinion that the Tribunal failed to discharge its statutory responsibility in that, by its rulings, it precluded itself from inquiring into matters which were relevant to the inquiry and which it was bound to investigate'.
- 107. The Tribunal resumed the ATV-10 Melbourne hearing on 22 May 1980. The Tribunal rejected submissions from counsel for Justice in Broadcasting and a representative of New Journalist to reverse an earlier Tribunal ruling concerning standing of the groups as persons having an interest in the proceedings. This ruling was itself subject to challenge before the High Court but was upheld by a full bench on 12 June 1980.
- 108. After considering submissions from counsel representing Control Investments, the ALP and counsel assisting the Tribunal, the Tribunal Chairman, Mr Gyngell, elected to disqualify himself from further participation in the inquiry. The Hearing of the inquiry was then conducted by Mr K. Moremon and Miss C. Weigall, Member.
- 109. As at time of preparation of this report a decision had not been made.

LICENCES GRANTED WITHOUT INQUIRIES

110. Sub-section 83(2) of the Act permits the Tribunal to grant a licence for a broadcasting translator station, a television translator station or a community television areal system without public inquiry where there is only one applicant and where no submission objecting to the grant of the licence has been received. No licences were granted pursuant to this sub-section during the year.

REPORTS

- 111. Reports on inquiries conducted by the Tribunal are available for examination by members of the public at the Tribunal's offices in each of the State capital cities. They are also available for purchase through the bookshops of the Australian Government Publishing service.
- 112. In its last report, the Tribunal expressed serious concern at the delays which were then occurring in the publication of its reports on inquiries. It is with regret that the Tribunal again records its concern that increased pressure of work and continuing staff shortages have resulted in continued delays.

BROADCASTING STATION 3CR MELBOURNE

- 113. Paragraphs 102–106 of last year's Annual Report dealt with proceedings towards a public inquiry into the operations of broadcasting station 3CR Melbourne. The Tribunal conducted further preliminary hearings into this matter on 31 July, 1 August and 15 August 1979.
- 114. On 31 July, counsel for 3CR requested an adjournment on the ground that negotiations towards a settlement with the Victorian Jewish Board of Deputies were nearing completion. This request was granted.
- 115. At the resumed hearing on 15 August, the Tribunal was presented with a declaration of intent in relation to 3CR's broadcasting policies which had been formally adopted by the licensee on 13 August. Counsel for the Victorian Jewish Board of Deputies announced that his client regarded the declaration as substantially acceptable, and formally withdrew the complaints which had initiated the calling of the inquiry and the preparation of the terms of reference.
- 116. In a joint statement on behalf of 3CR and the Victorian Jewish Board of Deputies, it was submitted that the Tribunal should rule that there was now no longer need to hold an inquiry. This submission was supported by counsel for the Tribunal. After hearing argument on the point, the Tribunal announced that it accepted the submission and the proceedings were terminated.

LICENSING — BROADCASTING

CURRENT LICENCES FOR COMMERCIAL BROADCASTING STATIONS

117. On 30 June 1980 there were 129 licences for commercial broadcasting stations in force. A list of licensees is contained in Appendix A of this Report. A map of Australia showing the location of all broadcasting stations in operation at 30 June 1980 is included after Appendix Y. The disposition of the licences is shown in the following table:

| | State capital cities | Country areas | Territories | Total |
|------------------------------|----------------------------|------------------|-------------|-------|
| Australian Capital Territory | | | 2 | 2 |
| New South Wales | 8 | 34 | | 42 |
| Victoria | 8 | 14 | _ | .22 |
| Queensland | 5 | 23 | | 28 |
| South Australia | 4 | 5 | | 9 |
| Western Australia | 4 | 12 | · | 16 |
| Tasmania | 2 | 6 | | 8 |
| Northern Territory | | | 2 | 2 |
| AUSTRALIA | 31 | 94 | 4 | 129 |

GRANT OF LICENCE AND COMMENCEMENT OF OPERATION

118. Emerald Broadcasting Co. Pty Ltd was granted a licence on 22 December 1977. However, at the time of writing this Report the licensee company had still not proceeded with the establishment of the Emerald station. Paragraph 119 of the Tribunal's Annual Report 1977–78 refers.

119. Following public inquiries into applications for the grant of licences for commercial FM broadcasting stations to serve Sydney, Melbourne, Brisbane, Adelaide and Perth, the Tribunal offered licences to the following applicants, each of whom indicated their acceptance:

Sydney : Stereo FM Pty Ltd

Sydney FM Pty Ltd

Melbourne: Melbourne FM Radio Pty Ltd

Broadcast FM Pty Ltd

Brisbane : Stereo FM Brisbane Ltd
Adelaide : Adelaide Stereo FM Pty Ltd
Perth : New Broadcasting Pty Ltd

RENEWAL OF LICENCES FOR COMMERCIAL BROADCASTING STATIONS

120. The Broadcasting and Television Act 1942 provides that an application for the renewal of a licence shall be lodged with the Tribunal, in accordance with a form supplied by the Tribunal, not less than 20 weeks before the expiration of a licence.

The application form provides information concerning the performance of the stations during the licence period, including details of the constitution and ownership or control of the licensee company for the purpose of ascertaining whether there has been any contravention of the provisions of Division 2 of Part IV of the Act, and information concerning program performance and technical aspects of the station. The information contained in the application is examined in conjunction with details of the station's operation and general performance during the year. On the basis that technical matters have, since 1 January 1977, come within the ambit of the Postal and Telecommunications Department, engineering reports are obtained by the Tribunal in respect of each station's licence renewal.

- 121. The Tribunal shall, on receipt of the application, in accordance with the provisions of either sub-section 8 of section 86 of the *Broadcasting and Television Act* 1942 or sub-section 8 of section 33 of the *Broadcasting and Television Amendment Act* 1977, consider the application without a public inquiry or, if it thinks fit, hold an inquiry into the renewal of the licence.
- 122. Public inquiries were held into the renewal of the licences for 63 broadcasting stations throughout Australia, including seven stations whose licences expired after 30 June 1980.
- 123. Although the performance of the great majority of stations from the operational, program and technical viewpoints was generally satisfactory, deficiencies were noted in a small number of cases, mainly relating to program matters.
- 124. In no case, however, were the deficiencies sufficiently serious to lead the Tribunal to decide that the licence should not be renewed. Accordingly, having regard to the corrective action which had been taken by the licensees concerned, all licences expiring during the year were renewed for the full three year term.

TRANSFER OF LICENCES AND OPERATION OF STATIONS

125. Section 89A of the *Broadcasting and Television Act* 1942 provides that a licensee of a commercial broadcasting station may not, without the consent in writing of the Tribunal, transfer the licence or admit another person to participate in any of the benefits of the licence.

126. During the year approval was granted for the transfer of licences for commercial broadcasting stations as follows:

| Station | From | To |
|--------------------------|---|--|
| 2RG Griffith | Murrumbidgee Television Ltd | Henry Jones Ltd |
| 2SM Sydney | Broadcasting Station 2SM Pty Ltd | Radio 2SM Pty Ltd |
| 3CV Maryborough | Cameron Broadcasting Services Pty Ltd | W.O.S. Broadcasting Pty Ltd |
| 3HA Hamilton | Washington Broadcasting (3HA) Service Pty Ltd | Nilsen's Broadcasting Service Pty Ltd |
| 4AM Atherton- Mareeba | Radio 4AM Pty Ltd | Far Northern Radio (Tablelands) Pty Ltd |
| 4VL Charleville | Mannigel Broadcasting Co. Pty Ltd | Concept Service Mart (Qld) Pty Ltd |
| 7HT Hobart | Murrumbidgee Television Ltd | Henry Jones Ltd |
| 7LA Launceston | Amalgamated Wireless (A'asia) Ltd | Henry Jones Ltd |

127. At 30 June 1980 the following stations were, pursuant to section 89A of the Act, being operated by persons other than the licensee:

| Station | Licensee | Operating company |
|----------------|---|--------------------------------------|
| 2CH Sydney | Council of Churches in NSW Broadcasting Co. Pty Ltd | Amalgamated Wireless (A'asia) Ltd |
| Station | Licensee | Operating company |
| 2RG Griffith | , | |
| 7HT Hobart | Henry Jones Ltd | Broadcast Operations |
| 7LA Launceston | | Pty Ltd |
| 3KZ Melbourne | Industrial Printing and Publicity Co. Ltd | 3KZ Radio Pty Ltd |
| 3XY Melbourne | Station 3XY Pty Ltd | Radio 3XY Pty Ltd |

128. The Tribunal has given approval for an arrangement whereby Broadcasting Associates Pty Ltd, a wholly owned subsidiary of Macquarie Broadcasting Holdings Ltd, supplies all operational staff and services to stations 2CA Canberra, 2GB Sydney, 2WL Wollongong, 3AW Melbourne and 5DN Adelaide in return for a service fee.

OWNERSHIP OR CONTROL OF COMMERCIAL BROADCASTING STATIONS

- 129. Section 90C of the *Broadcasting and Television Act* 1942 provides that a person shall not have a prescribed interest in licences for:
 - (a) more than one metropolitan commercial broadcasting station in any State;
 - (b) more than four metropolitan commercial broadcasting stations in Australia;
 - (c) more than four commercial broadcasting stations in any one State; or
 - (d) more than eight commercial broadcasting stations in Australia.
- 130. A prescribed interest in a licence as defined in the Act (section 90 (2)) is, broadly, a shareholding or voting interest in excess of 15%, held directly or indirectly in a licensee company.
- 131. Paragraph 120 details the procedures which the Tribunal adopts in obtaining information to ensure that the ownership and control provisions of the Act are observed.
- 132. Appendixes N and O list the multiple interests of newpapers and others in commercial broadcasting stations and newspaper interests of a minor nature in commercial broadcasting stations respectively.
- 133. Similar information is required in respect of commercial broadcasting stations to that required for commercial television stations as described in paragraph 215 of this Report.

IMPORTANT CHANGES IN SHAREHOLDINGS IN BROADCASTING STATIONS

134. The following changes were approved by the Tribunal during the year. These are apart from the transfers of licences described in paragraph 126.

2KA Katoomba:

Broadcast Investments Pty Ltd acquired 156 404 ordinary and 775 preference shares in the licensee company.

2KM Kempsey:

Broadcast Investments Pty Ltd acquired 86 686 ordinary and 525 preference shares in the licesnsee company.

2LT Lithgow:

Mr J.A.C. McEvoy acquired all the 11 242 shares in the licensee company.

2XL Cooma:

Mr A.Z. King's shares increased from 1057 to 1432 shares in the licensee company.

3SH Swan Hill

3WM Horsham

Mr C. McL. Cameron acquired 3750 shares in the licensee company.

Mrs I.R. Cameron acquired 1250 shares in the licensee company.

4BH Brisbane:

Broadcasting Associates Pty Ltd increased from 9368 to 9743 shares in the licensee company.

6VA Albany:

Albany Advertiser (1932) Ltd increased from 11 346 to 14 031 shares in the licensee company.

MEMORANDUM AND ARTICLES OF ASSOCIATION OF LICENSEE COMPANIES

- 135. Section 90K of the *Broadcasting and Television Act* 1942 provides that a licence is subject to a condition that a change in the Memoradum or Articles of Association of a company holding a licence for a commercial broadcasting station will not take place without the approval of the Tribunal.
- 136. During the year a number of changes of varying nature in the Memoranda and Articles of Association of several licensee companies, none of which involved any substantial changes in operation or control of the stations concerned, were approved pursuant to the provisions of section 90K of the Act.

NETWORKS OF COMMERCIAL BROADCASTING STATIONS

- 137. The two principal networks in existence at present are the Macquarie Broadcasting Network and the Major Broadcasting Network.
- 138. In addition, a number of stations have joined together for the purpose of joint selling arrangements, calling themselves networks, but these arrangements do not in fact involve landline connections for the purpose of formally exchanging programs.
- 139. The Macquarie Broadcasting Network consists of a proprietary company, Macquarie Broadcasting Service Pty Ltd, in which the total issued capital of 77 658 shares is held by Broadcasting Associates Pty Ltd (a wholly owned subsidiary of Macquarie Broadcasting Holdings Ltd).
- 140. The following stations comprised the Macquarie Broadcasting Network at 30 June 1979:

New South Wales

2GB Sydney
2BS Bathurst
2DU Dubbo
2LF Young
2MG Mudgee
2PK Parkes
2ST Nowra

2VM Moree
2WL Wollongong
2XL Cooma
2XL Cooma
3AW Melbourne
3AW Melbourne
2CA Canberra

Oueensland

4BH Brisbane

4AM Atherton-Mareeba

4BU Bundaberg

4NA Nambour

4VL Charleville

Tasmania

7HO Hobart 7OT Queenstown

Northern Territory

8HA Alice Springs

South Australia

5DN Adelaide

5MU Murray Bridge

141. The Major Broadcasting Network is not a company but is an association of stations of which the following were members or affiliates at 30 June 1980:

Major Broadcasting Network

New South Wales

2UE Sydney

2KO Newcastle

Victoria

3DB Melbourne

Oueensland

4BK Brisbane

South Australia

5AD Adelaide

5PI Crystal Brook

5SE Mount Gambier

Tasmania

7EX Launceston

7HT Hobart

142. There are several other groups of stations, lossely described as networks, some of which involve the relaying of programs. Details of these groups are as follows:

- (a) Associated Broadcasting Services, comprising stations 3SR Shepparton, 3UL Warragul and 3YB Warrnambool;
- (b) Victorian Broadcasting Network, comprising stations 3TR Sale and 3NE Wangaratta;
- (c) New England Network, comprising stations 2AD Armidale, 2MO Gunnedah, 2RE Taree, 2TM Tamworth and 4WK Warwick;
- (d) South Australian Broadcasting Network, comprising stations 5KA Adelaide, 5RM Renmark and 5AU Port Augusta;
- (e) Consolidated Broadcasting System, comprising stations 6AM Northam, 6GE Geraldton, 6KG Kalgoorlie and 6PM Perth;
- (f) Tasmanian Broadcasting Network, comprising stations 7AD Devonport, 7BU Burnie and 7SD Scottsdale;
- (g) AWA Broadcasting Network, comprising stations 2AY Albury, 2CH Sydney, 2GF Grafton, 2GN Goulburn, 3BO Bendigo, 4CA Cairns and 4TO Townsville: and
- (h) Cameron Broadcasting Services Network, comprising stations 3SH Swan Hill, 3WM Horsham and 3CV Maryborough as a co-operating station.

BROADCASTING TRANSLATOR STATIONS

- 143. A broadcasting translator station is a station of low operating power designed for the reception, by wireless telegraphy or telegraph line, of broadcasting programs transmitted by a broadcasting station, and the immediate retransmission by means of wireless telegraphy of those programs.
- 144. Details of the commercial broadcasting translator stations in operation, including operating conditions, are shown in Appendix F.

GRANT OF LICENCE TO BROADCASTING TRANSLATOR STATIONS

145. The following commercial broadcasting translator stations were granted licences during the year ended 30 June 1980:

| Area | Licensee | |
|----------------------|--------------------------|--|
| Bowral, Moss Vale, | South Coast & Tablelands | |
| Mittagong, N.S.W. | Broadcasting Pty Ltd | |
| Paraburdoo, W.A. (a) | Northwest Radio Pty Ltd | |
| Tom Price, W.A. (a) | Northwest Radio Pty Ltd | |

⁽a) Had not commenced operation as at 30 June.

PUBLIC BROADCASTING STATIONS

- 146. A public broadcasting station means a broadcasting station operating by virtue of a public broadcasting licence. It is a condition of a public broadcasting licence which has been granted for a special purpose and specified in the licence, that the broadcasting station to which the licence relates is to be operated only for the purpose specified in the licence.
- 147. Details of the public broadcasting stations in operation are shown in Appendix D. As indicated in the appendix, a number of the stations were previously licensed as experimental stations under the *Wireless Telegraphy Act* 1905.

GRANT OF LICENCES FOR PUBLIC BROADCASTING STATIONS

148. During the year ended 30 June 1980 licences for the following public broadcasting stations were offered and accepted:

| Area | Licensee |
|--------------------------------------|--|
| New South Wales | Community Radio Albury-Wodonga |
| Albury/Wodonga (2REM) | Co-operative Society Ltd |
| Northern Territory Alice Springs (a) | Community College of Central Australia |
| Darwin (a) | Darwin Community College |

⁽a) As at 30 June the licence had not been granted.

149. The following public broadcasting stations commenced operation during the year, on the date indicated in each case:

| New South Wales | 2REM — Albury-Wodonga 2SER — Sydney | (4.4.80) (1.10.79) |
|-----------------|--|------------------------|
| Victoria | 3PBS — Melbourne | (22.12.79) |
| Queensland | 4EB — Brisbane | (1.12.79) |
| South Australia | 5EBI — Adelaide 5MMM— Adelaide | (6.1.80) (22.12.79) |
| Tasmania | 7HFC — Hobart | (30.3.80) |

ALLOCATION OF CALL SIGNS

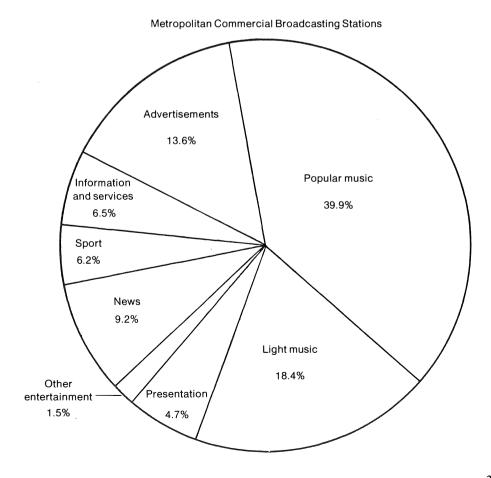
150. On 7 August 1979, the Minister for Post and Telecommunications agreed that the Tribunal should co-ordinate the selection of call signs and make recommendations to him. Previously the Tribunal allotted call signs following the receipt of comments from an *ad hoc* call sign committee, but replacement of this arrangement was considered necessary because the Tribunal has no jurisdiction over stations operated by the Australian Broadcasting Commission and the Special Broadcasting Service.

- 151. The Minister also approved the following policy Guidelines, namely that
 - (a) AM broadcasting stations be allotted call signs consisting of two letters prefixed by the State numeral;
 - (b) FM broadcasting stations be allotted call signs consisting of three letters prefixed by the State numeral;
 - (c) proposals for the allocation of call signs be considered by a committee (Call Sign Committee) with one representative each from P & T Department, ABT, ABC, SBS and the relevant industry organisation.
 - (d) the administrative arrangements necessary be undertaken by the Australian Broadcasting Tribunal.

PROGRAM SERVICES — BROADCASTING STATIONS

TYPES OF PROGRAMS

- 152. Sample surveys measuring the nature and range of broadcasting programs available to the public have been conducted each year since 1963. The two surveys completed in 1979–80 covered 29 metropolitan commercial stations, 10 public broadcasting stations, one restricted commercial station, one ethnic broadcasting station, four ABC stations and five country commercial stations. Detailed results of these surveys are published in tables in Appendix Q.
- 153. The following diagram indicates the broad proportions of broadcast time between 6.00 a.m. and 10.30 p.m. occupied by particular types of programs on metropolitan commercial stations.



- 154. The position is presented in greater detail in the following table, which lists the main program components of each metropolitan commercial station.
- 155. The table illustrates the clear distinction existing between the so-called 'beautiful' music stations and those with a 'contemporary' music format.

METROPOLITAN COMMERCIAL BROADCASTING STATION PROFILES
MAIN PROGRAM TYPES AND ADVERTISING

| Station | Light music | Popular music | Sport | News | Presenta- tion | Social and political | Family | Advert- ising |
|-----------|----------------|------------------|-------|------|-------------------|----------------------------|--------|------------------|
| | % | % | % | % | % | % | % | % |
| Sydney | | | | | | | | |
| 2CH | 66 | 1 | | - 11 | 3 | _ | | 12 |
| 2GB | 14 | 25 | 8 | 16 | 5 | 8 | 4 | 13 |
| 2KY | 9 | 26 | 29 | 9 | 4 | 1 | 1 | 14 |
| 2SM | 1 | 63 | 3 | 8 | 5 | 1 | 1 | 14 |
| 2UE | 2 | 33 | 10 | 15 | 6 | 7 | 7 | 13 |
| 2UW | 2 | 63 | 1 | 10 | 4 | 2 | 1 | 11 |
| 2WS | 1 | 68 | 1 | 9 | 4 | | | 15 |
| Melbourne | | | | | | | | |
| 3AK | 68 | 1 | | 11 | 4 | | 1 | 13 |
| 3AW | 18 | 9 | 8 | 13 | 8 | 16 | 8 | 11 |
| 3DB | 2 | 64 | 8 | 7 | 4 | | | 13 |
| 3KZ | 4 | 73 | 2 | .9 | 3 | _ | | 7 |
| 3MP | 4 | 60 | | 9 | 5 | | | 19 |
| 3UZ | 9 | 22 | 24 | 10 | 8 | 2 | | 17 |
| 3XY | | 74 | | 8 | 4 | 1 | | 12 |
| Brisbane | | | | | | | | |
| 4BC | 1 | 42 | 20 | 6 | 6 | 5 | 2 | 13 |
| 4BH | 72 | 1 | | 13 | 3 | 1 | | 9 |
| 4BK | 3 | 68 | | 6 | 4 | | | 16 |
| 4IP | 1 | 72 | 3 | 5 | 4 | 1 | | 11 |
| 4KQ | 3 | 68 | 1 | 7 | 3 | | _ | 13 |
| Adelaide | | | | | | | | |
| 5AA | 71 | 1 | | 11 | 2 | | | 14 |
| 5AD | 12 | 46 | 2 | 7 | 5 | 1 | _ | 21 |
| 5DN | 21 | 8 | 19 | 13 | 5 | 7 | 4 | 16 |
| 5KA | 17 | 54 | | 6 | 3 | | | 16 |
| Perth | | | | - | - | | | |
| 6IX | 20 | 49 | 2 | 6 | 6 | | | 16 |
| 6KY | 77 | | | 8 | 4 | | | 9 |
| 6PM | 14 | 54 | 2 | 5 | 6 | | | 15 |
| 6PR | 19 | 16 | 20 | 8 | 7 | 3 | 1 | 18 |
| Hobart | = - | | | ŭ | • | - | - | |
| 7HO | 2 | 41 | 15 | 12 | 5 | 2 | 3 | 14 |
| 7HT | 2 | 55 | 2 | 10 | 7 | 2 | 3 | 14 |

AUSTRALIAN CONTENT

156. Section 114 of the *Broadcasting and Television Act* 1942 requires licensees to use, as far as possible, the services of Australians in the production and presentation of programs.

157. The following table, showing the average amount of material of Australian origin broadcast weekly by commercial stations, is based on information supplied by each station in its application for renewal of its licence.

| Type of material | | rage Australian opolitan | n content per station Country | |
|---|-------|-----------------------------|----------------------------------|---------|
| | Hours | Minutes | Hours | Minutes |
| (a) Service and information programs including: | | | | |
| (i) News broadcasts and commentaries, | | | | |
| sporting talks and descriptions, service | | | | |
| programs for special groups, religious | | | | |
| programs of Australian origin. | 23 | 10 | 23 | 58 |
| (ii) Telephone conversation programs | 7 | 22 | 1 | 24 |
| (iii) Other conversation programs | 3 | 46 | 1 | 59 |
| (b) Other Australian programs, live or in | | | | |
| transcription form. | 1 | 49 | 3 | 52 |
| (c) Playing time of recordings of Australian | | | | |
| artists. | 23 | 37 | 20 | 44 |
| (d) Time occupied by station announcers in the | | | | |
| presentation of all musical items. | 10 | 50 | 8 | 57 |
| (e) Advertising. | 19 | 09 | 14 | 30 |
| TOTALS | 89 | 43 | 75 | 24 |

158. The average weekly amount of performances by Australian artists broadcast by metropolitan stations over the past ten years is shown in the following table:

PERFORMANCES BY AUSTRALIAN ARTISTS BROADCAST BY METROPOLITAN STATIONS HOURS PER WEEK

| Year | Hours | Minutes | Year | Hours | Minutes |
|---------|-------|---------|---------|-------|---------|
| 1970–71 | 12 | 58 | 1975–76 | 20 | 17 |
| 1971-72 | 14 | 36 | 1976–77 | 24 | 06 |
| 1972-73 | 16 | 13 | 1977–78 | 22 | 59 |
| 1973-74 | 17 | 20 | 1978-79 | 23 | 53 |
| 1974–75 | 19 | 11 | 1979-80 | 23 | 37 |

- 159. During the year stations were required by section 114(2) of the Act to broadcast works by Australian composers for at least 5% of music time. They were also expected to meet a requirement of the Tribunal for at least 20% of music time to be occupied by performances by Australian artists.
- 160. The assessment of compliance with these requirements was based on information supplied by stations relating to music broadcast during 12 sample weeks for metropolitan commercial stations and four weeks for other stations including public broadcasting stations. These periods coincided with those used by the Australasian Performing Right Association Limited in assessing royalty distributions to composers whose works have been broadcast.

- 161. The practice of conducting random 24 hour off-air music checks of stations, to supplement the information provided by stations, was discontinued during the year in keeping with the general reduction in monitoring functions by the Tribunal.
- 162. The following table shows the average Australian music results for each commercial broadcasting station in 1979–80. All stations met the requirements.

BROADCASTING OF AUSTRALIAN MUSIC COMMERCIAL BROADCASTING STATIONS 1979–80

| Station | Australian compositions | Australian performances Local | Overseas(a) | Total |
|--------------------|-------------------------|----------------------------------|-------------|-------|
| Metropolitan | % | % | % | % |
| 2CH ^(b) | 6.9 | 22.2 | 0.7 | 22.9 |
| 2CT | 13.2 | 19.4 | 2.8 | 20.4 |
| 2GB | 12.4 | 27.1 | 4.8 | 28.1 |
| 2KY | 14.6 | 22.0 | 0.8 | 22.8 |
| 2SM | 19.1 | 20.1 | 3.4 | 21.1 |
| 2UE | 18.4 | 21.6 | 4.2 | 22.6 |
| 2UW | 16.7 | 21.9 | 1.4 | 22.9 |
| 2WS ^(b) | 20.0 | 24.8 | 4.4 | 25.8 |
| 3AK ^(b) | 5.7 | 19.7 | 1.2 | 20.7 |
| 3AW | 12.0 | 19.2 | 2.1 | 20.2 |
| 3CR ^(c) | 33.7 | 50.4 | 3.7 | 51.4 |
| 3DB | 15.4 | 21.0 | 2.7 | 22.0 |
| $3KZ^{(b)}$ | 14.7 | 25.2 | 2.4 | 26.2 |
| 3MP | 22.4 | 28.0 | 3.9 | 29.0 |
| 3UZ | 16.5 | 23.5 | 3.1 | 24.5 |
| 3XY | 23.9 | 28.2 | 2.4 | 29.2 |
| 4BC | 20.6 | 24.8 | 3.1 | 25.8 |
| 4BH ^(b) | 6.5 | 26.0 | 1.8 | 27.0 |
| 4BK ^(b) | 18.1 | 22.1 | 2.5 | 23.1 |
| 4IP | 18.0 | 21.1 | 0.8 | 21.9 |
| 4KQ ^(b) | 12.2 | 22.7 | 3.2 | 23.7 |
| $5AA^{(b)}$ | 11.5 | 29.6 | 1.8 | 30.6 |
| 5AD | 26.0 | 22.7 | 5.6 | 23.7 |
| 5DN | 12.1 | 23.6 | 4.8 | 24.6 |
| 5KA ^(b) | 14.2 | 21.4 | 1.0 | 22.4 |
| $6IX^{(b)}$ | 15.9 | 21.4 | 1.9 | 22.4 |
| 6KY ^(b) | 6.9 | 28.2 | 1.3 | 29.2 |
| 6PM | 17.8 | 20.4 | 2.5 | 21.4 |
| 6PR | 13.9 | 20.6 | 4.9 | 21.6 |
| 7HO | 19.5 | 37.1 | 2.7 | 38.1 |
| 7HT | 18.1 | 25.9 | 0.7 | 26.9 |
| Country | | ••• | • 0 | 240 |
| 2AD | 20.3 | 23.8 | 2.8 | 24.8 |
| 2AY | 18.4 | 24.1 | 0.6 | 24.7 |
| 2BE | 23.3 | 27.1 | 1.9 | 28.1 |
| 2BH | 20.7 | 32.3 | 1.6 | 33.3 |
| 2BS | 23.1 | 24.8 | 5.7 | 25.8 |
| 2CA | 19.1 | 24.2 | 2.4 | 25.2 |

| | Australian | | Australian performances | |
|--------------------|--------------|--------------|-------------------------|-------|
| Station | compositions | Local | Overseas(a) | Total |
| 2CC | 22.5 | 25.3 | 2.9 | 26.3 |
| 2DU | 25.3 | 29.6 | 2.3 | 30.6 |
| 2GF | 19.2 | 27.9 | 5.4 | 28.9 |
| 2GN | 18.4 | 22.8 | 1.8 | 23.8 |
| 2GO | 19.2 | 22.8 | 3.8 | 23.8 |
| 2GZ | 23.9 | 29.2 | 2.5 | 30.2 |
| 2HD | 18.8 | 25.6 | 4.8 | 26.6 |
| 2KA | 18.5 | 33.8 | 3.5 | 34.8 |
| 2KM | 24.5 | 29.9 | 0.8 | 30.7 |
| 2KO ^(b) | 14.1 | 21.6 | 1.2 | 22.6 |
| 2LF | 27.5 | 31.0 | 2.9 | 32.0 |
| 2LM | 19.7 | 26.5 | 1.7 | 27.5 |
| 2LT | 27.5 | 34.6 | 1.8 | 35.6 |
| 2MG | 23.1 | 24.8 | 5.7 | 25.8 |
| 2MO | 22.9 | 25.9 | 1.7 | 26.9 |
| 2MW | 23.3 | 28.1 | 2.0 | 29.1 |
| 2NM | 20.5 | 24.8 | 2.4 | 25.8 |
| 2NX ^(c) | 22.9 | 25.7 | 4.1 | 26.7 |
| 2NZ | 19.5 | 31.9 | 1.4 | 32.9 |
| 200 | 18.3 | 25.2 | 2.0 | 26.2 |
| 2PK | 27.2 | 30.8 | 3.7 | 31.8 |
| 2QN | 17.9 | 30.8 | 2.6 | 31.6 |
| 2RE | 21.8 | 25.1 | 3.0 | 26.1 |
| 2RG | 24.7 | 30.5 | 4.2 | 31.5 |
| 2ST | 24.7 29.9 | 33.3 | 8.2 | 34.3 |
| 251 2TM | 29.9 19.9 | 33.3 27.0 | | |
| 21 M 2VM | 22.1 | 26.4 | 2.4 | 28.0 |
| 2WG | 17.3 | 22.8 | 1.5 2.1 | 27.4 |
| 2WL | 18.4 | | 3.5 | 23.8 |
| 2XL | 28.5 | 20.2 | 3.8 | 21.2 |
| 3BA | 15.2 | 33.7 23.2 | 3.8 1.2 | 34.7 |
| 3BO | 20.4 | 26.8 | | 24.2 |
| 3CS | 20.4 | 24.6 | 1.9 | 27.8 |
| 3CV | 20.4 | 23.0 | 4.1 1.8 | 25.6 |
| 3GL | 20.1 17.6 | 4 4 | | 24.0 |
| 3HA | 17.5 | 19.6 | 2.6 | 20.6 |
| 3MA | | 22.9 | 4.1 | 23.9 |
| | 23.0 | 28.8 | 1.5 | 29.8 |
| 3NE | 14.8 19.9 | 23.7 | 1.1 | 24.7 |
| 3SH 3SR | 19.4 | 32.8 | 2.1 | 33.8 |
| | | 27.0 | 1.0 | 28.0 |
| 3TR | 27.1 | 28.6 | 1.0 | 28.6 |
| 3UL | 26.3 | 34.0 | 1.9 | 35.0 |
| 3WM | 24.6 | 26.4 | 2.5 | 27.4 |
| 3YB | 20.8 | 26.1 33.4 | 4.0 | 27.1 |
| 4AK | 23.0 | | 3.8 | 34.4 |
| 4AM | 12.1 | 22.8 | 0.8 | 23.6 |
| 4AY | 24.2 | 29.4 | 3.0 | 30.4 |
| 4BU | 25.1 | 32.3 | 3.9 | 33.3 |
| 4CA | 20.8 | 25.9 | 2.8 | 26.9 |
| 4CD ^(b) | 22.9 | 29.8 | 2.5 | 30.8 |
| 4GC | 23.9 | 29.2 | 2.6 | 30.2 |
| 4GG | 23.6 | 27.0 | 4.4 | 28.0 |

| Station | Australian compositions | Local | Australian performance. Overseas(a) | s Total |
|--------------|-------------------------|--------------|--|--------------|
| 4CD | 17.0 | 24.6 | | |
| 4GR | 17.2 | 24.6 | 2.1 | 25.6 |
| 4GY | 19.3 | 21.3 | 4.5 | 22.3 |
| 4KZ | 22.4 | 31.9 | 1.4 | 32.9 |
| 4LG | 27.7 | 31.7 | 0.9 | 32.6 |
| 4LM | 28.8 | 35.6 | 4.6 | 36.6 |
| 4MB | 18.8 | 24.0 | 0.2 | 24.2 |
| IMK | 17.4 | 22.0 | 1.5 | 23.0 |
| 1NA | 20.6 | 32.5 | 3.6 | 33.5 |
| 4RO | 16.4 | 25.0 | 1.8 | 26.0 |
| ISB | 21.0 | 26.4 | 4.4 | 27.4 |
| ITO | 21.3 | 24.0 | 4.4 | 25.0 |
| IV L | 18.3 | 22.9 | 4.9 | 23.9 |
| WK | 22.2 | 28.9 | 1.9 | 29.9 |
| 1ZR | 20.1 | 21.4 | 2.4 | 22.4 |
| 5 A U | 23.7 | 24.6 | 1.9 | 25.6 |
| MU | 23.4 | 25.0 | 3.5 | 26.0 |
| PI | 27.0 | 23.7 | 6.0 | 24.7 |
| RM | 25.3 | 35.7 | 3.4 | 36.7 |
| SE | 25.8 | 24.2 | 6.1 | 25.2 |
| AM | 19.0 | 21.4 | 2.6 | 22.4 |
| BY | 17.6 | 25.7 | 1.0 | 26.7 |
| CI | 18.9 | 23.9 | 0.7 | 24.6 |
| GE | 16.6 | 24.9 | 2.1 | 25.9 |
| δKA | 25.9 | 33.3 | 5.0 | 34.3 |
| KG | 19.0 | 23.9 | 0.7 | 24.6 |
| MD | 13.9 | 21.6 | 2.7 | 22.6 |
| NA | 18.0 | 22.9 | 0.6 | 23.5 |
| NW | 30.3 | 39.0 | 5.0 | 40.0 |
| TZ | 18.9 | 23.9 | 0.7 | 24.6 |
| VA | 16.6 | 24.5 | 0.7 | 24.5 |
| WB | 18.4 | 22.1 | 0.9 | 23.0 |
| AD | 15.7 | 26.7 | 0.9 | |
| BU | 26.7 | 26.7 26.7 | 2.5 | 26.7 27.7 |
| EX | 20.7 | 26.7 25.8 | | |
| LA | 21.9 16.9 | | 4.9 | 26.8 |
| | | 21.2 | 2.8 | 22.2 |
| QT | 21.4 | 34.4 | 3.5 | 35.4 |
| SD | 6.0 | 23.6 | _ | 23.6 |
| DN | 18.0 | 22.8 | 3.2 | 23.8 |
| SHA | 17.9 | 24.8 | 2.0 | 25.8 |

⁽a) 1% maximum allowed.

⁽b) Stations broadcasting more than 300 musical items per day.

⁽c) Based on one sample week only.

^{163.} The performance of public broadcasting stations in relation to the broadcasting of Australian music compositions and performances was also assessed.

^{164.} The specialised nature of their programs and the use of voluntary staff place public broadcasting stations in a different category to commercial stations.

^{165.} At the time this report was prepared, discussions were proceeding with the Public Broadcasting Association of Australia, aimed at devising improved arrangements for the supply of information on Australian music broadcast by public stations.

166. The following table shows the average results for those stations from which information had been received at 30 June. The figures are based on only one or two sample weeks:

BROADCASTING OF AUSTRALIAN MUSIC PUBLIC BROADCASTING STATIONS 1979–80

| Stations | Australian compositions | Local | Australian performances Overseas(a) | Total |
|----------|-------------------------|-------|--|-------|
| | % | % | % | % |
| 2ARM | 18.0 | 28.5 | 3.3 | 29.5 |
| 2CBA | 10.8 | 30.6 | 1.5 | 31.6 |
| 2MBS | 5.4 | 13.3 | 1.9 | 14.3 |
| 2MCE | 31.3 | 47.8 | 6.7 | 48.8 |
| 2NUR | 23.6 | 36.0 | 2.6 | 37.0 |
| 2SER | 31.2 | 47.1 | 4.3 | 48.1 |
| 2XX | 24.6 | 36.4 | 1.5 | 37.4 |
| 3MBS | 5.4 | 8.1 | 3.3 | 9.1 |
| 3PBS | 25.3 | 39.2 | 1.2 | 40.2 |
| 3RRR | 28.7 | 37.2 | 3.3 | 38.2 |
| 4DDB | 10.4 | 31.3 | 0.1 | 31.4 |
| 4MBS | 4.2 | 10.7 | 1.9 | 11.7 |
| 4ZZZ | 25.2 | 31.9 | 3.6 | 32.9 |
| 5UV | 10.9 | 21.3 | 0.9 | 22.2 |
| 6NR | 13.0 | 27.2 | 1.3 | 28.2 |
| 6NEW | 15.0 | 22.8 | 3.8 | 23.8 |
| 6UVS | 11.4 | 15.9 | 1.5 | 16.9 |
| 7CAE | 18.3 | 31.3 | 3.9 | 32.3 |

⁽a) 1% maximum allowed

^{167.} Results have been brought to the attention of the respective station managements.

^{168.} The overall performance of commercial and national stations in relation to the compositions requirement over the past 10 years, and the performances requirement over the past 9 years, is shown in the following tables:

AUSTRALIAN COMPOSITIONS

| | Australian Broadcasting | Commercial broadcasting stations | | | | |
|---------|---|------------------------------------|--|--|--|--|
| Year | Commission Average percentage metropolitan stations | Average percentage all stations | Number of stations below prescribed percentage | | | |
| | % | % | | | | |
| 1970-71 | 7.06 | 7.63 | 1 | | | |
| 1971-72 | 6.97 | 9.05 | 1 | | | |
| 1972-73 | 6.33 | 9.01 | 1 | | | |
| 1973-74 | 7.12 | 9.37 | Nil | | | |
| 1974–75 | 8.13 | 12.10 | Nil | | | |
| 1975–76 | 8.74(a) | 12.33 | Nil | | | |
| 1976–77 | 9.30(a) | 16.14 | Nil | | | |
| 1977–78 | 10.58 ^(a) | 17.07 | Nil | | | |
| 1978-79 | 10.90(a) | 18.19 | Nil | | | |
| 1979-80 | 10.04 | 18.59 | Nil | | | |

⁽a) Includes 2JJ and ABC-FM.

AUSTRALIAN PERFORMANCES

| | | Commercial broadcasting stations | | | |
|-----------|-------------|----------------------------------|--|--|--|
| Year | Requirement | Average percentage all stations | Number of stations below prescribed percentage | | |
| | % | % | | | |
| 1973–74 | 10.0 | 15.21 | Nil | | |
| 28.7.1975 | | | | | |
| to | | | | | |
| 11.1.1975 | 12.5 | 17.08 | Nil | | |
| 12.1.1975 | | | | | |
| to | | | | | |
| 18.6.1975 | 15.0 | 21.06 | Nil | | |
| 29.6.1975 | | | | | |
| to | | | | | |
| 1.5.1976 | 15.0 | 17.60 | Nil | | |
| 2.5.1976 | | | | | |
| to | 20.0 | 24.70 | NI:1 | | |
| 26.6.1976 | 20.0 | 24.70 | Nil | | |
| 1976–77 | 20.0 | 26.99 | 2 | | |
| 1977–78 | 20.0 | 25.74 | 2 | | |
| 1978–79 | 20.0 | 25.82 | 1 | | |
| 1979–80 | 20.0 | 26.13 | Nil | | |

^{169.} Discussions were held with the Federation of Australian Radio Broadcasters to investigate the possibility of replacing the current Australian music requirements with a system which recognises the entire range and variety of Australian broadcast material.

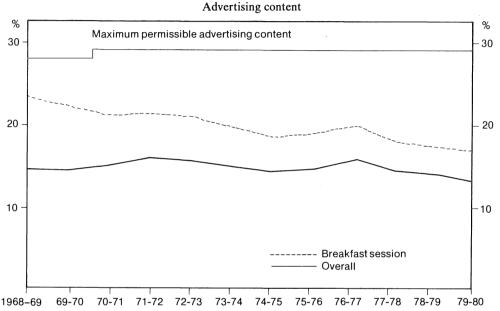
^{170.} As part of this investigation, the Tribunal was represented on an Australian Performance Study Group with the Federation, the Australian Record Industry Association and the Australian Music Makers' Association. The Group was engaged during the year in ascertaining the various ways stations are contributing to the Australian sound of radio.

171. The Tribunal again wishes to acknowledge the co-operation it received from the Australasian Performing Right Association Limited and the Australian Record Industry Association.

ADVERTISING — BROADCASTING

172. The following graph provides an indication of the advertising content of programs broadcast since 1968 by metropolitan commercial stations in the period between 6.00 a.m. and 10.30 p.m.

Metropolitan commercial broadcasting stations



173. Although the amount of advertising content has declined slightly since 1976–77, overall advertising has remained at about 15%, or 9 minutes in the hour. Advertising in the breakfast session (6.00 a.m. to 9.00 a.m.) has declined steadily from 24% or 15 minutes in the hour in 1967, to 17% or 10 minutes in 1979–80. Figures for individual stations shown in the table following paragraph 155 indicate a range of overall advertising content from 6 to 13 minutes in the hour.

174. The tables in Appendix Q provide detailed information on advertising content during specified periods of the day for each capital city on each day of the week.

MEDICAL ADVERTISEMENTS

175. Advertisements for medical goods and services are subject, under the *Broadcasting and Television Act* 1942, to prior censorship by the Department of Health, and must conform with the Voluntary Code for the Advertising of Goods for Therapeutic Use.

NEWS BROADCASTING

176. News is the second largest category of programming, music being the only category occupying a greater proportion of air time. It is, however, according to Tribunal research, the primary reason for broadcasting listening. The study in Ayr, Queensland, mentioned in paragraph 191, showed that 50% of respondents

nominated news and current affairs as their reason for listening to radio, compared to 10% who nominated music. In 1979–80, some 9% of the program time of metropolitan commercial stations was occupied by news in the form of regular bulletins, headlines on the hour and news flashes. In addition, talks and interviews, including open-line discussions, contributed to a wide range of news commentary and current affairs material. Several sessions devoted to financial matters, including stock exchange information, major share transactions and takeovers were introduced during the year.

177. Regular service sessions providing information on weather, road traffic, agricultural markets and public transport were broadcast extensively. Emergency information relating to fire and floods were again a valuable feature of broadcasting in country areas.

RELIGIOUS BROADCASTS

- 178. Section 103 of the *Broadcasting and Television Act* 1942 provides that commercial stations shall broadcast religious material on a basis determined by the Tribunal.
- 179. The requirement during the year called for the broadcasting of at least one hour of religious matter per week without charge for station time.
- 180. All stations met the requirement and many exceeded it by a considerable amount. The 128 stations operating at 30 June 1980 broadcast religious matter without charge for a total of 223½ hours per week, an overall increase of four and a half hours since last year.
- 181. Sponsored religious programs totalled 132½ hours from 70 stations, compared with 120 hours from 68 stations the previous year.

BROADCASTING IN FOREIGN LANGUAGES

- 182. Broadcasting in foreign languages, undertaken by commercial stations (4 metropolitan and 14 country), totalled 44 hours 20 minutes per week. This was an increase of two hours compared with 1978–79. The languages involved were: Italian (17¾ hours) and Greek (9½ hours) with the remainder devoted to Croatian, Czechoslovakian, Estonian, French, German, Hungarian, Lebanese, Macedonian, Maltese, Polish, Slovene, Spanish, Russian, Turkish, and Yugoslavian languages.
- 183. As at 30 June 1980 the stations concerned were as follows:
 - 2CT Hungarian (1 hour), Italian (1 hour), Czechoslovakian (1 hour), Greek (1 hour), French (1 hour), Turkish (1 hour), Russian (1 hour), Polish (1 hour), Slovene (1 hour), Estonian (1 hour), Macedonian (¾ hour), Croatian (¾ hour) and Spanish (3 hours).
 - 2KY Italian (11¼ hours), Lebanese (½ hour).
 - 2SM Italian (½ hour), Maltese (¼ hour).
 - 2KA Greek (2 hours).
 - 2RG Italian (1½ hours).
 - 3CR Greek (¾ hour), Yugoslavian (¾ hour), Spanish (¾ hour), Maltese (¾ hour), Italian (¾ hour), Turkish (1 hour).
 - 3CS Greek (2½ hours).
 - 3GL Greek (1½ hours).
 - 3NE Estonian (5 minutes).
 - 3SH Italian (½ hour).
 - 3SR Italian (¼ hour).
 - 4KZ Italian (1 hour).
 - 5RM Greek (1 hour), Italian (½ hour), Slovene (½ hour).
 - 8DN Greek (¾ hour).

184. The Special Broadcasting Service stations (2EA Sydney and 3EA Melbourne) and several public broadcasting stations continued to provide extensive programming for ethnic groups.

COMMUNITY SERVICE BROADCASTING

- 185. Commercial broadcasting stations continued to promote activities undertaken by charitable and service organisations. The Federation of Australian Radio Broadcasters estimates that the commercial value of this air time is well in excess of \$5 million.
- 186. The Tribunal has noted, during the public inquiries held to consider applications for the renewal of commercial radio station licences, that community service activities have been a significant and commendable feature of commercial broadcasting programming.
- 187. As well as providing programs to cover general community service activities, several stations during the year provided programs associated with the International Year of the Child. One station introduced a children's counselling service, manned by professional counsellors, the availability of which was publicised on air by that station.
- 188. There were many examples of stations taking controlling action during natural disasters. One of the most outstanding examples was that of a small station in north-west Western Australia which remained on-air during two major cyclones which hit within a period of three weeks.
- 189. The station maintained a twenty-four hour service, keeping the community informed; during the second cyclone, it was the only broadcasting station which remained on air, because it had taken preventative measures.

PROGRAM RESEARCH

- 190. During the year, two statistical surveys of broadcasting based on actual observations by Tribunal staff in each State, were conducted to obtain an overall-indication of program content. An outline of the methods used and detailed tables of statistics are to be found in Appendix Q. This is the only source of this kind of data in Australia.
- 191. Two reports on research carried out by the Tribunal, including aspects of broadcasting, were published during the year. Findings about the use of broadcasting as a news source were included in 'Television and the Public: The News', while the report 'Television, Radio and the Public: A Rural Perspective', contained findings about the role and use of radio in a rural community.
- 192. The Tribunal continued to subscribe to the audience measurement surveys of McNair Anderson Associates Pty Ltd and, with their permission, the collection of surveys held in the Tribunal's Melbourne Office was open for private study by bona fide researchers. Staff of the Research Section provided assistance and information to students, researchers and other parties interested in the medium.
- 193. The tables below, published by permission of McNair Anderson Associates Pty Ltd, have been derived from surveys to show overall shares of audience of radio stations in the seven largest Australian cities during the past three years.

| ~ | - | |
|----|----|---------|
| Cw | dт | 9 A W 7 |
| OW | uı | ICA |

| | 2FC | 2BL | 2GB | 2UE | 2KY | 2UW | 2CH | 2WS | 2SM | 2JJ | FM |
|------|-----|-----|-----|-----|-----|-----|-----|-----|-----|-----|----|
| | % | % | % | % | % | % | % | % | % | % | % |
| 1979 | 3 | 9 | 7 | 16 | 6 | 10 | 16 | 11 | 16 | 4 | 2 |
| 1978 | 3 | 9 | 5 | 18 | 6 | 12 | 16 | | 24 | 4 | 2 |
| 1977 | 4 | 8 | 5 | 19 | 6 | 14 | 15 | | 22 | 5 | 1 |

Melbourne

| | 3AR | 3LO | 3UZ | 3DB | 3MP | 3KZ | 3ZZ | 3AW | 3XY | 3AK | FM |
|------|-----|-----|-----|-----|-----|-----|-----|-----|------|-----|----|
| | % | % | % | % | % | % | % | % | % | % | % |
| 1979 | 4 | 10 | 15 | 9 | 15 | 7 | | 10 | 15 | 12 | 2 |
| 1978 | 5 | 10 | 16 | 10 | 12 | 5 | | 9 | 15 | 13 | 2 |
| 1977 | 5 | 10 | 16 | 10 | 10 | 7 | 1 | 10 | 16 · | 12 | 2 |

Brisbane

| | 4QR % | 4KQ % | 4QG % | 4BH % | 4IP % | 4BC % | 4BK % | FM % |
|------|----------|----------|----------|----------|----------|----------|----------|---------|
| | 70 | | /0 | | | | | 10 |
| 1979 | 9 | 8 | 5 | 19 | 12 | 21 | 22 | 3 |
| 1978 | 11 | 6 | 5 | 15 | 21 | 23 | 16 | 2 |
| 1977 | 10 | 9 | 5 | 15 | 26 | 25 | 9 | 2 |

Adelaide

| | 5CL % | 5AN % | 5DN % | 5KA % | 5AD % | 5AA % | FM % |
|------|----------|----------|----------|----------|----------|----------|---------|
| 1979 | 5 | 70 | 21 | 17 | 29 | 19 | 2 |
| 1978 | 4 | 8 | 24 | 18 | 26 | 18 | 1 |
| 1977 | 4 | 8 | 23 | 21 | 22 | 19 | 1 |

Perth

| | 6WF | 6WN | 6PR | 6PM | 6IX | 6XY |
|------|-----|-----|-----|-----|-----|-----|
| | % | % | % | % | % | % |
| 1979 | 14 | 5 | 17 | 23 | 22 | 18 |
| 1978 | 16 | 5 | 18 | 24 | 16 | 21 |
| 1977 | 14 | 5 | 12 | 34 | 17 | 17 |

Newcastle

| | 2HD | 2NC | 2NX | 2KC | 2NA |
|------|-----|-----|-----|-----|-----|
| | % | % | % | % | % |
| 1979 | 25 | 13 | 28 | 28 | 3 |
| 1978 | 23 | 11 | 34 | 27 | 3 |
| 1977 | 20 | 10 | 32 | 33 | 4 |

Canberra

| | 2CY | 2CA | 2CC | 2CN | FM |
|------|-----|-----|-----|-----|----|
| | % | % | % | % | % |
| 1979 | 6 | 19 | 48 | 20 | 4 |
| 1978 | 7 | 18 | 50 | 15 | 5 |
| 1977 | 7 | 24 | 50 | 15 | 2 |

HOURS OF SERVICE

194. At 30 June 1980, 128 commercial broadcasting stations were operating for a total of 18 509¼ hours per week, an increase of 215¾ hours per week since 30 June 1979.

195. Twenty-six stations increased hours and seven stations reduced hours during the year. 2CT Campbelltown and 3CR Melbourne were the only capital city stations not operating a continuous service at the end of the year.

196. The 56 stations operating continuously were: 2CH, 2GB, 2KY, 2SM, 2UE and 2UW Sydney; 2WS Western Suburbs; 2CA and 2CC Canberra; 2GO Gosford; 2HD and 2KO Newcastle; 2KA Katoomba; 2MW Murwillumbah; 2NX Bolwarra; 2OO and 2WL Wollongong; 2ST Nowra; 3AK, 3AW, 3DB, 3KZ, 3UZ and 3XY Melbourne; 3MP Mornington Peninsular; 3BA Ballarat; 3BO Bendigo; 3GL Geelong; 4BC, 4BH, 4BK, 4IP and 4KQ Brisbane; 4AK Oakey; 4AY Ayr; 4CA Cairns; 4CD Gladstone; 4GC Charters Towers; 4GG Gold Coast; 4GR Toowoomba; 4GY Gympie; 4TO Townsville; 5AA, 5AD, 5DN and 5KA Adelaide; 5AU Port Augusta; 5PI Crystal Brook; 5SE Mount Gambier; 6IX, 6KY, 6PM and 6PR Perth; 6AM Northam; 7HO and 7HT Hobart.

197. The following table shows the average weekly hours of operation of commercial broadcasting stations at intervals since 1965:

HOURS OF SERVICE — COMMERCIAL BROADCASTING STATIONS

Average hours of transmission per week at 30 June 1980 (to nearest hour)

| Location | 1965 | 1970 | 1975 | 1978 | 1979 | 1980 |
|------------------|------|------|------|------|------|------|
| Sydney | 161 | 162 | 168 | 161 | 161 | 163 |
| Melbourne | 142 | 168 | 168 | 164 | 164 | 164 |
| Brisbane | 149 | 168 | 159 | 162 | 168 | 168 |
| Adelaide | 168 | 168 | 168 | 168 | 168 | 168 |
| Perth | 150 | 168 | 168 | 168 | 168 | 168 |
| Hobart | 131 | 136 | 168 | 168 | 168 | 168 |
| All metropolitan | 151 | 164 | 167 | 164 | 165 | 166 |
| All other areas | 122 | 127 | 129 | 134 | 136 | 138 |
| All stations | 128 | 135 | 137 | 141 | 143 | 145 |

198. At 30 June 1980, there were twenty-six public broadcasting stations operating for a total of 2 831½ hours per week.

199. The Tribunal approved numerous temporary increases in hours of service during the past year to enable stations to cover special events of national or local interest.

LICENSING — TELEVISION

CURRENT LICENCES FOR COMMERCIAL TELEVISION STATIONS

200. As at 30 June 1980 there were fifty licences for commercial television stations in force. Details of licensees are contained in Appendix G of this Report, the distribution of licences being as follows:

| States/Territories | Capital cities | Country areas | Territories | Total |
|------------------------------|-------------------|------------------|-------------|-------|
| Australian Capital Territory | | | 1 | 1 |
| New South Wales | 3 | 11 | | 14 |
| Victoria | 3 | 6 | _ | 9 |
| Queensland | 3 | 8 | | 11 |
| South Australia | 3 | 3 | - | 6 |
| Western Australia | 2 | 4 | _ | 6 |
| Tasmania | 1 | 1 | | 2 |
| Northern Territory | | | 1 | 1 |
| Australia | 15 | 33 | 2 | 50 |

RENEWAL OF LICENCES FOR COMMERCIAL TELEVISION STATIONS

201. The Broadcasting and Television Act 1942 provides that an application for the renewal of a licence shall be lodged with the Tribunal in accordance with a form supplied by the Tribunal not less than twenty weeks before the expiration of the licence. The form is designed to provide information concerning the performance of the stations during the licence period, including details of the constitution and ownership or control of the licensee company for the purpose of ascertaining whether there has been any contravention of the provisions of Division 3 of Part IV of the Act, and information concerning program performance and technical aspects of the station. The information contained in the form of application is examined in conjunction with details of the station's operation and general performance during the year.

202. On the basis that technical matters have, since 1 January 1977, come within the ambit of the Postal and Telecommunications Department, engineering reports are obtained by the Tribunal in respect of each station's licence renewal.

203. The Tribunal shall, on receipt of the application, in accordance with the provision of either sub-section 8 of section 86 of the *Broadcasting and Television Act* 1942 or sub-section 8 of section 33 of the *Broadcasting and Television Amendment Act* 1977, consider the application without a public inquiry or, if it thinks fit, hold an inquiry into the renewal of the licence.

204. Public inquiries were held into the renewal of the licences for 17 television stations throughout Australia including 4 stations whose licences expire after 30 June 1980.

- 205. Licences for thirty-seven commercial television stations fell due for renewal during the year (the licence for GTS Spencer Gulf North was renewed on two occasions).
- 206. Although the performance of the great majority of stations from the general operational, program and technical viewpoints was generally satisfactory, deficiencies were noted in a small number of cases, mainly relating to program matters. In no case, however, were the deficiencies sufficiently serious to lead the Tribunal to decide that the licences should not be renewed. Accordingly, having regard to the corrective action being taken by the licensees concerned, all licences expiring during the year were renewed.

TRANSFER OF LICENCES

- 207. Section 89A of the *Broadcasting and Television Act* 1942 provides that a licensee of a commercial television station may not, without the consent in writing of the Tribunal, transfer the licence or admit another person to participate in any of the benefits of the licence.
- 208. During the year the licence for MTN Murrumbidgee Irrigation Areas, with the approval of the Tribunal, was transferred from Murrumbidgee Television Limited to Henry Jones Limited.
- 209. At 30 June 1980 commercial television station MTN was, pursuant to section 89A of the Act, the only television station being operated by a person other than the licensee, the operator being Broadcast Operations Pty Ltd.

OWNERSHIP OR CONTROL OF COMMERCIAL TELEVISION STATIONS

- 210. The principal provisions of Division 3 of Part IV of the *Broadcasting and Television Act* 1942 dealing with the ownership or control of commercial television stations were set out in some detail in paragraph 153 of the Eighteenth Annual Report of the Australian Broadcasting Control Board.
- 211. In particular, section 92 of the Act provides that a person shall not have a prescribed interest in:
 - (a) each of three or more licences;
 - (b) each of two or more licences for a station in a Territory; or
 - (c) each of two or more licences for stations in a State and within a radius of fifty kilometres of the General Post Office in the capital city of the State, provided that a person may continue to hold prescribed interests in licences in excess of those specified, if he held those interests prior to 17 December 1964, which was the date on which amending legislation became effective. It is provided, however, that such excess interests shall not be increased in any manner whatsoever, and that the persons concerned may not acquire prescribed interests in any further licences.
- 212. Excess interests protected under the foregoing provisions were held as at 30 June 1980 by Associated Newspaper Group Ltd (London) (BTQ Brisbane, ADS Adelaide and HSV Melbourne) and The Herald and Weekly Times Ltd (HSV Melbourne, BTQ Brisbane, ADS Adelaide and TVT Hobart).
- 213. A prescribed interest in a licence as defined in the Act (section 91(2)) is, broadly, a shareholding, voting or financial interest, in excess of 5%, held either directly or indirectly in the licensee company.

- 214. Details of principal shareholders in all commercial television stations are set out in Appendix M, while details of the multiple shareholding interests of newspapers and others are set out in Appendix N.
- 215. In connection with the provisions of the Act concerning the ownership or control of commercial television stations (and commercial broadcasting stations (see Paragraph 129)) licensees of stations are required to submit information in this regard in licence renewal applications. In addition, the Tribunal maintains comprehensive records of shareholdings in many hundreds of companies having interests either direct or indirect in licensee companies, such records being subject to constant review. Regular examinations are also made of records at various State Corporate Affairs Commissions. Licensees also submit to the Tribunal at quarterly intervals, details of share transfers, changes in respect of debenture holdings, and changes in respect of loan interests in licensee companies. Information is also obtained from a variety of other sources. The records and investigations cover all persons and companies with any noteworthy interests, direct or indirect, in stations, including particularly multiple interests and non-resident interests. There is, of course, a continuing obligation on all persons to seek the Tribunal's approval to a transaction where the transaction results in a prescribed interest being acquired in a licence or results in any increase in an existing prescribed interest.

IMPORTANT CHANGES IN SHAREHOLDINGS IN TELEVISION STATIONS

216. As indicated above, details of principal shareholders in companies which are licensees of commercial television stations, according to the information available to the Tribunal, are contained in Appendix M. The following are the more important of the changes during the year under review in the shareholdings of companies holding licences for commercial television stations, approved by the Tribunal:

CTC Canberra

Television Wollongong Transmissions Ltd increased its shareholding interest in CTC from 98 400 to 137 809 stock units.

TEN Sydney

News Limited acquired 5 832 633 shares in TEN.

Kayarem Pty Ltd acquired 3 119 666 shares in TEN.

MTN Murrumbidgee Irrigation Areas

Henry Jones Investments Ltd acquired all the 594 181 issued shares it did not already hold in MTN.

(The licence for MTN was subsequently transferred to Henry Jones Limited, a wholly owned subsidiary of Henry Jones (IXL) Ltd).

NRN Grafton – Kempsey Area

Northern Star Holdings Ltd acquired all the 1 519 248 issued shares it did not already hold in NRN.

NBN Newscatle-Hunter River Area

Broadcast Investments Pty Ltd increased its direct and indirect shareholding interest in NBN from 1 167 190 to 1 802 740 shares.

WIN Wollongong Area

Oberon Broadcasters Pty Ltd acquired 983 337 stock units in WIN (Oberon Broadcasters Pty Ltd subsequently reduced its shareholding interest in WIN to 750 000 stock units).

Silverdale Corporation B.V. acquired 186 250 stock units in WIN (Silverdale Corporation B.V. has since reduced its shareholding interest in WIN to 126 250 stock units). Effie Holdings Pty Ltd acquired 119 225 stock units in WIN.

ATV Melbourne

Thomas Nationwide Transport Limited increased its shareholding in Ansett Transport Industries Limited from 17 754 615 to 38 560 981 shares. Ansett Transport Industries Ltd wholly owns the licensee company of ATV Melbourne (Austarama Television Pty Ltd).

BTO Brisbane

NRMA Investments Pty Ltd acquired 500 000 cumulative redeemable preference shares in BTQ.

NRMA Life Ltd acquired 150 000 cumulative redeemable preference shares in BTQ.

National Roads and Motorists Association acquired 150 000 cumulative redeemable preference shares in BTQ.

QTQ Brisbane

Amalgamated Wireless (Australasia) Limited acquired all the 6 054 400 stock units in OTO.

TVO Brisbane

Ampol Petroleum Limited acquired 1 330 000 shares in TVQ.

Broadcasting Station 2SM Pty Ltd acquired 670 000 shares in TVQ.

DDQ Darling Downs Area — SDQ Southern Downs Area

Dare & Co. Ltd increased its shareholding in DDQ-SDQ from 334 200 to 449 400 shares.

RTQ Rockhampton

Capricornia Newspapers Pty Ltd increased its shareholding interest in RTQ from 65 000 to 88 000 shares.

Mackay Television Limited increased its shareholding interest in RTQ from 82 400 to 165 050 shares.

NWS Adelaide

Newcastle Video Productions Pty Ltd acquired all the issued capital, 1 150 000 shares in NWS.

ADS Adelaide

Earl Courtenay Pty Ltd increased its shareholding interest in ADS from 22 500 to 186 900 shares.

TVW Perth

Bell Bros Holdings Ltd acquired 726 100 shares in TVW.

BTW Bunbury Area — GSW Southern Agricultural Area

Villaro Pty Ltd increased its shareholding interest in BTW-GSW from 9 100 to 441 828 shares.

Retford Pty Ltd increased its shareholding interest in BTW-GSW from 9 240 to 331 128 shares.

VEW Kalgoorlie Area

Mr L. Rule was allotted 8 000 shares in VEW.

217. Shareholding transactions where approval of the Tribunal is pending at the time of preparation of this report are contained in Appendix P.

MEMORANDUM AND ARTICLES OF ASSOCIATION OF LICENSEE COMPANIES

218. Section 92FA(1) of the *Broadcasting and Television Act* 1942 provides that a licence is subject to a condition that a change in the Memorandum or Articles of Association of a company holding a licence for a commercial television station shall not take place without the approval of the Tribunal. During the past year, pursuant to

the provisions of section 92FA (1) of the Act, approval was granted for a number of changes of varying nature in the Memoranda and Articles of Association of licensee companies.

TELEVISION TRANSLATOR STATIONS

- 219. A television translator station is a station of low operating power designed for the reception, by wireless telegraphy or telegraph line, of television programs transmitted by a television station, and the immediate retransmission by means of wireless telegraphy of those programs.
- 220. The total number of commercial television translator stations in operation as at 30 June 1980 was 96.
- 221. Details of the commercial and national translator stations in operation, including operation conditions, are shown in Appendixes I and J respectively.

COMMENCEMENT OF SERVICE OF TELEVISION TRANSLATOR STATIONS

222. The following television translator stations commenced operation during the year, on the date indicated in each case:

| - T | a . 1 | *** | |
|------|-------|----------------|----|
| New | South | 1 V A/2 | 20 |
| INCW | South | ı vv a | - |

| Ashford | Commercial and national | (20.10.79 and 17.10.79) |
|--------------------|---------------------------------|-------------------------|
| Merriwa | Commercial | (16.7.79) |
| Murrurundi | Commercial | (16.7.79) |
| Quirindi | Commercial and national | (20.10.79 and 17.10.79) |
| Victoria | | |
| Lakes Entrance | Commercial | (2.3.80) |
| Queensland | | |
| Dysart | National | (25.4.80) |
| Moranbah-Goonye | lla National | (25.4.80) |
| Nambour | National | (12.12.79) |
| Nebo | National | (25.4.80) |
| Ravenshoe | Commercial and national | (7.10.79 and 12.12.79) |
| South Australia | | |
| Adelaide Foothills | Commercial (3) and National (1) | (12.4.80) |
| Western Australia | | |
| Merredin | Commercial | (27.6.80) |
| Northam | Commercial | (13.4.80) |
| | | |

223. Details regarding the above stations appear in Appendixes I and J.

GRANT OF LICENCES FOR TELEVISION TRANSLATOR STATIONS

224. During the year ended 30 June 1980 licences for the following commercial television translator stations were granted:

Area

Licensee

New South Wales

Wagga Wagga^(a)

Riverina and North East Victoria TV Limited

Western Australia

Merredin Mid Western Television Pty Ltd

(a) Had not commenced operation as at 30 June.

- 225. Television translator station licences may be granted for an initial period of up to 5 years and renewed for periods of up to 3 years. During the year, 46 commercial television translator station licences were renewed by the Tribunal.
- 226. The following table sets out the technical operating conditions determined for commercial television translator stations which have been licensed but which are not yet in operation.

TELEVISION TRANSLATOR STATIONS LICENSED BUT NOT YET IN OPERATION AS AT 30 JUNE 1980

| Area to be served | Parent station | Site | Polarisation (H-horizontal) (V-vertical) | - | Power (watts) |
|----------------------|--|--|--|------------|-----------------------|
| | | COMMERC | CIAL | | |
| New South Wa | les | | | | |
| Menindee | BKN-7 (via UHF link) | Pamamaroo 6.6 km N of Menindee P.O. | V | 6 | 100 (directional) |
| Narooma | WIN-4 (via Bateman's Bay translator) | Kianga Look- out 5.0 km NW of Narooma | Н | 3 | 500 (directional) |
| Wagga Wagga | RVN-2 | Willans Hill Radio telephon site | H e | 11 | 25 (directional) |
| Victoria | | | | | |
| Bairnsdale | GLV-8 | 3 km W of Eagle Point | Н | 6 | 4000 (directional) |
| Queensland | | | | | |
| Herberton | FNQ-10 | St Patrick's Hill | Н | 5 A | 10 (directional) |
| Tasmania | | | | | |
| Strahan | TVT-6 (via Queenstown translator) | Radio telephone site | Н | 3 | 1 |

Power is stated as effective radiated power (e.r.p.); in the case of directional aerials the e.r.p. is that in the direction of maximum radiation.

TELEVISION REPEATER STATIONS

227. A television repeater station is a station of low operating power designed to transmit only programs recorded on magnetic tape. Aural transmissions originated at the stations are restricted to material such as station identification and emergency announcements. In most cases, atmospheric conditions permitting, news services are recorded off-air from the national broadcasting service and replayed. There are 11 such stations in operation providing a daily service and operating on an average for approximately 78 hours each per week. These stations have proved a most satisfactory means of providing a television service to remote mining communities. The first of these stations was established in November 1970 at Weipa in Oueensland.

228. During the year, ten licences were renewed by the Tribunal to cover operations over the 12 months for repeater stations in areas of Western Australia, Queensland and the Northern Territory. The station at Leinster was granted its initial licence in 1978–79, the licence expires 31 August 1981. Renewals were approved for such periods as were appropriate to enable the expiry dates of licences to be arranged on a geographical basis to permit regional inquiries broadcasting licence renewals generally.

229. The fee for the grant or annual renewal of a licence is \$20. Details of stations are contained in Appendix K.

COMMUNITY TELEVISION AERIAL SYSTEMS

230. Details of community television aerial systems for which licences were in force at 30 June 1980 are as follows:

| Licensee | Area | No. of subscribers |
|--|-----------------------------------|-----------------------|
| O'Donnell Griffin Industries Ltd | Castlecrag, N.S.W. | 10 |
| Management Committee, Bayview | Bayview, N.S.W. | 72 |
| Community TV System | Balmoral, N.S.W. | 128 |
| E.R. Moffitt | | |
| Department of Public Works (N.S.W.) | Parliament House Sydney, N.S.W. | (a) |
| Harrow Community TV System | Harrow, Vic. | 13 |
| Hills Industries Ltd | Athelstone, S.A. | 65 |
| Western Titanium Ltd | Leeman, W.A. | 48 |
| Australian Motel Industries Ltd | Koala Welcome Inn, Oxford Square, | |
| | Sydney, N.S.W. | 1 |
| State Electricity Commission of Victoria | Newport D Power Station, Vic. | 70 |
| State Electricity Commission | Mary Street Control Centre, | |
| of Victoria | Richmond, Vic. | (b) |

⁽a) It is anticipated that 300 subscribers will be connected when the new Parliament building is completed.

⁽b) Not yet in operation.

^{231.} Through the generous co-operation of Diverse Products Ltd, Community Television Aerial Systems previously authorised were maintained in the Beaumont, Glen Osmond, St Georges and Urrbrae area and also the Wattle Park, Stonyfell and Rosslyn Park area of South Australia until commencement of operation in April 1980 of the UHF translator stations serving the Adelaide foothills.

PROGRAM SERVICES — TELEVISION STATIONS

ANALYSIS OF PROGRAMS

- 232. The following analysis of television programs continues a series which commenced in 1962. The basic material was derived from information supplied by each commercial television station and the ABC.
- 233. Programs are placed under twelve generic categories, most of which are further divided into specific sub-categories. Although the basic system remains in much the same form as it was when first adopted, minor changes have been made to accommodate changing styles in programming. The matter of advertising content is dealt with separately and reported in paragraphs 252–3 of the Report. For the purpose of the analysis of programs, the time occupied by advertisements and other non-program matter is included in the running time of the program.
- 234. The two following tables are based on all programs, imported and Australian, televised by the fifteen commercial television stations in the State capitals and twenty-two representative provincial commercial stations. National stations are represented by data from station ABV Melbourne. Another table derived from the analysis, showing the full extent of Australian programming on metropolitan stations, appears on page 128 and further tables, with full details of the categories used, are included in Appendix R. The tables indicate the nature of the television service as a whole and do not show the degree of diversity of the programs of individual stations.

PERCENTAGE OF TIME OCCUPIED BY VARIOUS TYPES OF PROGRAMS

COMMERCIAL TELEVISION STATIONS 6.00 a.m. TO 12.00 MIDNIGHT

| | Metro | politan stati | ons | Prov | incial statio | ns |
|---------------------|---------|---------------|---------|---------|---------------|---------|
| Program type | 1977–78 | 1978–79 | 1979–80 | 1977–78 | 1978–79 | 1979–80 |
| Television drama | 32.3 | 32.5 | 31.7 | 39.6 | 38.8 | 35.9 |
| Cinema movies | 17.4 | 17.7 | 19.4 | 14.4 | 14.2 | 13.6 |
| Light entertainment | 22.4 | 21.5 | 19.8 | 19.8 | 18.8 | 20.1 |
| Sport | 8.0 | 8.1 | 7.6 | 6.3 | 7.0 | 8.6 |
| News | 4.3 | 4.4 | 4.5 | 6.8 | 6.3 | 6.3 |
| Children | 7.3 | 7.8 | 7.8 | 4.9 | 5.8 | 5.9 |
| Family activities | 1.5 | 1.5 | 2.0 | 1.6 | 1.2 | 1.8 |
| Information | 2.1 | 2.3 | 2.8 | 1.8 | 2.6 | 2.9 |
| Current affairs | 2.3 | 1.9 | 2.3 | 2.7 | 2.5 | 2.8 |
| Political matter | 0.1 | | | 0.1 | | 0.1 |
| Religious matter | 1.7 | 1.8 | 1.6 | 1.5 | 2.3 | 2.0 |
| The arts | 0.1 | 0.2 | 0.1 | | | - |
| Education | 0.5 | 0.4 | 0.3 | 0.5 | 0.4 | 0.3 |
| TOTAL | 100.0 | 100.0 | 100.0 | 100.0 | 100.0 | 100.0 |

PROGRAMS TELEVISED BETWEEN 6.00 p.m. AND 10.00 p.m. COMMERCIAL TELEVISION STATIONS

| | Metro | politan stati | ons | Provi | Provincial stations | | |
|---------------------|---------|---------------|---------|---------|---------------------|---------|--|
| Program type | 1977–78 | 1978–79 | 1979–80 | 1977–78 | 1978–79 | 1979–80 | |
| Television drama | 42.3 | 44.1 | 45.6 | 46.4 | 47.3 | 47.5 | |
| Cinema movies | 15.2 | 15.6 | 15.5 | 14.0 | 14.7 | 14.2 | |
| Light entertainment | 17.3 | 16.2 | 10.8 | 14.2 | 13.1 | 11.4 | |
| Sport | 2.3 | 2.8 | 3.8 | 2.6 | 2.6 | 2.4 | |
| News | 14.4 | 14.4 | 14.4 | 14.0 | 13.9 | 14.2 | |
| Children | 0.1 | | | 0.8 | 0.8 | 0.7 | |
| Family activities | | 0.1 | | 0.2 | 0.2 | 0.3 | |
| Information | 2.6 | 2.8 | 4.0 | 1.6 | 2.0 | 3.0 | |
| Current affairs | 5.6 | 3.9 | 5.8 | 5.8 | 5.2 | 6.5 | |
| Political matter | 0.1 | | | 0.1 | 0.1 | 0.1 | |
| Religious matter | | 0.1 | | 0.1 | 0.2 | 0.1 | |
| The arts | 0.1 | 0.1 | _ | 0.1 | | | |
| Education | | | | 0.1 | | | |
| TOTAL | 100.0 | 100.0 | 100.0 | 100.0 | 100.0 | 100.0 | |

AUSTRALIAN (PROGRAMS) CONTENT

- 235. Section 114 of the *Broadcasting and Television Act* 1942 provides that licensees of commercial television stations shall, as far as possible, employ the services of Australians in the production and presentation of programs.
- 236. Requirements for Australian content of programs determined by the Tribunal pursuant to the Act call for stations to:
 - (a) meet a points target equal to their hours of transmission, using the points values of programs shown in Appendix S;
 - (b) televise 104 hours of first-release Australian drama between 6.00 p.m. and 10.00 p.m.; and
 - (c) televise four 'big budget specials' in the form of variety spectaculars or one-shot drama.
- 237. The following table, showing the Australian content performance of television stations, is based on information provided by stations for the period 1 July 1979 to 28 June 1980. The figures apply to programs televised between 6.00 a.m. and 12.00 midnight during the full 52 weeks of the year.
- 238. The table shows that all stations met the three requirements.

AUSTRALIAN CONTENT OF TELEVISION PROGRAMS 1 JULY 1979 TO 28 JUNE 1980

| Station | Target points | Actual points (includes bonus points for extra drama programs) | First re Austre dran (6.00 p 10.00 | alian na .m. to | Specials requirement | (6.00 a.m. to 12.00 m.n. | Australian co (6.00 p.m. to 10.00 p.m. | ntent (4.00 p.m. to 10.00 p.m.) |
|----------------|------------------|--|--|-----------------------|-------------------------|--------------------------------|---|--|
| Minimum requir | ements: | | 104 h | .p.a. | Four | | No requireme | nts |
| Metropolitan | stations | | h. | m. | | % | % | % |
| ATN | 5497.5 | 9821.8 | 219 | 30 | 5 | 46.2 | 48.1 | 48.2 |
| TCN | 6552.0 | 8774.7 | 197 | 00 | 12 | 35.6 | 43.1 | 49.2 |
| TEN | 6001.5 | 8757.2 | 211 | 30 | 4 | 32.2 | 41.8 | 39.2 |
| ATV | 5981.5 | 8262.2 | 220 | 15 | 4 | 34.5 | 43.4 | 40.2 |
| GTV | 6483.0 | 8830.7 | 193 | 00 | 12 | 35.7 | 46.0 | 51.7 |
| HSV | 5183.5 | 8751.6 | 220 | 15 | 5 | 47.8 | 51.1 | 52.8 |
| BTQ | 5463.5 | 9388.5 | 212 | 15 | 4 | 45.2 | 52.5 | 51.5 |
| OTO | 6248.5 | 10808.5 | 206 | 45 | 12 | 41.0 | 52.4 | 53.5 |
| TVQ | 5982.5 | 7540.2 | 214 | 30 | 5 | 31.1 | 35.4 | 35.3 |
| ADS | 5357.5 | 7087.5 | 205 | 45 | 4 | 42.6 | 48.5 | 53.3 |
| NWS | 5362.5 | 8349.4 | 198 | 30 | 13 | 40.7 | 40.7 | 46.8 |
| SAS | 5674.5 | 7281.0 | 218 | 15 | 4 | 30.4 | 33.3 | 29.9 |
| STW | 5697.5 | | 348 | 45 | 28 | 39.3 | 54.6 | 49.5 |
| | 5915.5 | 10028.0 | | | | | | |
| TVW | | 7807.4 | 164 | 45 | 7 | 36.9 | 39.5 | 36.5 |
| TVT | 4860.5 | 8177.8 | 114 | 45 | 5 | 46.9 | 43.1 | 46.4 |
| Country stati | ions | | | | | | | |
| BKN | 3360.5 | 5183.4 | 114 | 30 | 6 | 47.6 | 35.6 | 43.9 |
| CBN/CWN | 4401.5 | 10154.4 | 127 | 45 | 5 | 48.6 | 50.1 | 48.4 |
| CTC | 5377.5 | 9651.7 | 162 | 30 | 6 | 41.1 | 47.8 | 45.5 |
| MTN | 4367.0 | 9102.2 | 127 | 45 | 5 | 49.4 | 50.5 | 50.7 |
| NBN | 6017.0 | 9294.9 | 107 | 30 | 8 | 44.6 | 47.0 | 44.9 |
| NEN/ECN | 4444.5 | 7479.3 | 150 | 45 | 5 | 44.9 | 43.0 | 44.5 |
| NRN/RTN | 4426.5 | 8300.0 | 157 | 00 | 4 | 44.2 | 42.3 | 41.0 |
| RVN | 4483.0 | 8388.0 | 117 | 15 | 6 | 47.8 | 41.3 | 44.4 |
| WIN | 5087.0 | 9869.7 | 157 | 15 | 5 | 47.6 | 58.4 | 57.9 |
| AMV | 4503.5 | 8401.0 | 117 | 15 | 6 | 48.9 | 41.6 | 44.4 |
| BCV | 4981.5 | 10496.8 | 212 | 30 | 5 | 48.1 | 55.5 | 54.1 |
| BTV | 4962.0 | 9960.4 | 227 | 30 | 6 | 53.2 | 57.2 | 58.1 |
| GLV | 4981.5 | 10478.1 | 212 | 30 | 5 | 47.7 | 55.6 | 54.2 |
| GMV | 4747.0 | 9325.2 | 159 | 30 | 6 | 48.1 | 42.6 | 46.8 |
| STV | 4960.5 | 10442.7 | 212 | 30 | 5 | 47.5 | 55.5 | 53.9 |
| DDQ/SDQ | 4516.0 | 8109.9 | 141 | 15 | 5 | 45.2 | 41.4 | 46.4 |
| FNQ | 3699.0 | 6637.3 | 113 | 15 | 5 | 43.9 | 39.4 | 44.4 |
| ITQ | 2540.0 | 5339.1 | 182 | 15 | 10 | 41.2 | 44.5 | 41.6 |
| • | 3393.5 | 7891.9 | 285 | 45 | 4 | 44.8 | 51.3 | 47.9 |
| MVQ | | | 259 | | 8 | | 51.0 | 55.4 |
| RTQ | 3957.0 | 11456.8 | | | | 54.4 54.7 | | |
| SEQ | 3834.5 | 11109.8 | 327 | 30 | 6 | 54.7 | 55.7 | 59.5 |
| TNQ | 3699.0 | 6637.3 | 113 | 15 | 5 | 43.9 | 39.4 | 44.4 |
| GTS | 3360.5 | 5205.5 | 114 | 30 | 6 | 47.6 | 35.5 | 43.8 |
| RTS | 1446.5 | 1731.7 | 75 | 45(a) | | 48.7 | 36.8 | 43.1 |
| SES | 3630.5 | 7668.9 | 129 | 15 | 5 | 52.7 | 48.2 | 55.9 |
| BTW/GSW | | 6374.4 | 137 | 15 | 4 | 42.9 | 43.7 | 48.7 |
| GTW | 908.0 | 2567.3 | 146 | 15(a) | | 43.0 | 50.1 | 46.4 |
| VEW | 2257.0 | 3737.0 | 156 | 15 | 5 | 44.4 | 31.4 | 34.7 |
| TNT | 4958.5 | 8907.6 | 134 | 45 | 7 | 47.6 | 43.2 | 46.2 |
| NTD | 2128.0 | 3129.2 | 150 | 15 | 17 | 31.2 | 31.8 | 32.3 |

239. On average, the proportions of Australian content for the period 6.00 a.m. to 12.00 midnight (overall), 6.00 p.m. to 10.00 p.m. (peak time) and 4.00 p.m. to 10.00 p.m. (a period specified for Australian content purposes in the Tribunal's report, Self-regulation for broadcasters?) were:

| | 6.00 a.m12.00 m.n. | 6.00 p.m.–10.00 p.m. | 4.00 p.m.–10.00 p.m |
|-----------------------|--------------------|----------------------|---------------------|
| | % | % | % |
| Metropolitan stations | 38.8 | 44.9 | 45.6 |
| Country stations | 46.9 | 45.6 | 47.9 |
| All stations | 43.5 | 45.4 | 47.1 |

240. The following table shows the average Australian content for all stations between the hours specified:

AUSTRALIAN CONTENT —

Percentage of all programs time between:

241. In televising material to meet the 'big budget specials' requirement, stations drew upon the following programs which had met the necessary criteria of expenditure and creative effort in production:

| One-shot drama | Other |
|-------------------------------------|------------------------------------|
| Roadhouse | Norman Gunston Shows |
| Taxi | Miss Universe |
| Night Nurse | Sound of Love |
| The John Sullivan Story | Paul Hogan Shows |
| Cass | Ronnie Corbett in Australia |
| Harvest of Hate | Australian Popular Song Festival |
| Demolition | 20s and All That Jazz |
| Plunge into Darkness | The Prophecies of Hoges |
| Arcade (ninety minutes introductory | Royal Variety Concert |
| episode) | Dave Allen Shows |
| Against the Wind (opening episode) | Mark Holden — All You Need is |
| All at Sea | Love |
| Mamma's Gone a Hunting | Naked Vicar Shows |
| The Plumber | Julie Anthony's Gold Coast Special |
| Haunting of Hewie | Benny Hill in Australia |
| Dowker | Best of Norman Gunston |
| A Good Thing Going | Lionel York and Friends |
| Say You Want Me | Human Face of China |
| | To Fight the Wild |
| | The Africans |
| | John Newcombe Tennis Legends |
| | |

242. The following tables illustrate the current state of popularity of Australian programs with viewers in Sydney and Melbourne. Seven of the ten most popular regular programs in each city were Australian.

MOST POPULAR REGULAR PROGRAMS FEBRUARY — JUNE 1980

Sydney

| Program | Rating | Maximum audience |
|--------------------------------------|--------|------------------|
| 1. 60 minutes (a) | 28 | 623 000 |
| 2. Willesee at 7 ^(a) | 27 | 572 000 |
| 3. Channel 9 News(a) | 26 | 562 000 |
| 4. Prisoner ^(a) | 25 | 548 000 |
| 5. Parkinson in Australia(a) | 25 | 494 000 |
| 6. M.A.S.H. | 24 | 553 000 |
| 7. Seven's Big League ^(a) | 24 | 524 000 |
| 8. The Restless Years(a) | 24 | 501 000 |
| 9. The Muppets | 23 | 529 000 |
| 10. Seven Sunday Movie | 23 | 482 000 |

Melbourne

| Program | Rating | Maximum audience |
|---------------------------------|--------|------------------|
| 1. 60 minutes ^(a) | 36 | 743 000 |
| 2. The Sullivans ^(a) | 34 | 740 000 |
| 3. Cop Shop ^(a) | 33 | 638 000 |
| 4. Channel 9 News(a) | 31 | 615 000 |
| 5. Prisoner ^(a) | 27 | 563 000 |
| 6. The Muppets | 27 | 562 000 |
| 7. New Faces ^(a) | 26 | 541 000 |
| 8. Ten Sunday Movie | 26 | 510 000 |
| 9. Willesee at 7 ^(a) | 25 | 479 000 |
| 10. Quincy | 24 | 461 000 |

⁽a) Australian

243. The full extent of Australian programs in all categories televised since 1974–75 by metropolitan stations is shown in the following table. The categories are those used by the Tribunal in its analysis of programs and do not coincide with those used by the ABC to describe the programs of the national service. Conversion factors are included at the foot of the table to enable the calculation of the percentage of total transmission time occupied by each category.

AUSTRALIAN TELEVISION PROGRAMS — ALL METROPOLITAN STATIONS

Average yearly amount of time per station devoted to particular categories of Australian programs

| | Commercial | | | | | National |
|---|------------------|------------------|------------------|------------------|------------------|------------------|
| Program category | 1975–76 hours | 1976–77 hours | 1977–78 hours | 1978–79 hours | 1979–80 hours | 1979–80 hours |
| Drama | | | | | | |
| Serious | 0.2 | | | 0.1 | 1.7 | |
| Adventure | 19.1 | 31.1 | 18.6 | 24.3 | 28.2 | 23.4 |
| Crime and suspense | 142.5 | 130.3 | 84.2 | 110.4 | 110.9 | 23.4 |
| Domestic & comedy | 168.2 | 107.8 | 121.9 | 133.6 | 157.5 | 34.2 |
| Western | 4.8 | 9.8 | 3.1 | 2.3 | 5.3 | 34.2 |
| Miscellaneous | 6.9 | 3.7 | 0.8 | 5.5 | 2.3 | 3.4 |
| Total | 341.7 | 282.7 | 228.6 | 276.2 | 305.9 | 61. |
| Light entertainment | 541.7 | 202.7 | 220.0 | 270.2 | 303.7 | 01. |
| Cartoons | 3.7 | 6.6 | 3.4 | 3.5 | 2.5 | |
| | 16.2 | 56.4 | 72.4 | 61.7 | 50.1 | <u> </u> |
| Music programs Personality programs | 105.1 | 166.0 | 350.8 | 356.9 | 303.8 | 20.9 |
| Talent programs | 75.0 | 79.3 | 75.8 | 34.5 | 17.3 | 8.0 |
| Variety | 161.2 | 173.5 | 108.0 | 131.9 | 112.3 | 23.3 |
| Total | 361.2 | 481.8 | 610.4 | 588.5 | 486.0 | 131. |
| | 264.2 | 305.0 | 373.6 | 404.1 | 386.7 | 591. |
| Sport News | 213.1 | 213.7 | 239.5 | 250.9 | 264.5 | 325. |
| | 213.1 | 213.7 | 239.3 | 230.9 | 204.3 | 323. |
| Children | 105.4 | | 100 1 | 1640 | 1061 | 245.6 |
| Kindergarten | 137.4 | 135.9 | 180.4 | 164.8 | 196.1 | 245.6 |
| Other | 199.4 | 188.1 | 188.0 | 246.8 | 208.3 | 80.2 |
| Total | 336.8 | 324.0 | 368.4 | 411.6 | 404.4 | 325. |
| Family activities | 169.9 | 175.9 | 80.7 | 83.0 | 113.2 | 68. |
| Information | 20.4 | 30.8 | 42.3 | 55.1 | 68.0 | 154. |
| Current affairs | 110.9 | 110.5 | 122.3 | 106.5 | 136.3 | 219. |
| Political matter | 7.2 | 1.2 | 3.6 | 1.2 | 2.6 | - |
| Religious matter | 26.9 | 28.6 | 23.5 | 28.5 | 30.1 | 52. |
| The arts | 0.8 | 2.6 | 4.4 | 5.8 | 3.8 | 66. |
| Educational | 0.1 | | | 2.4 | | 200.4 |
| Formal | 0.1 | 20.0 | 25.1 | 2.4 | 16.4 | 300.4 |
| Other Total | 49.6 | 29.9 | 25.1 | 19.2 | 16.4 | 9.5 |
| | 49.7 | 29.9 | 25.1 | 21.6 | 16.4 | 309. |
| Total amount of Australian programming. Expressing the above figures as a percen- | | | | | | |
| tage of all transmission time. | 1902.8 | 1986.7 | 2122.4 | 2233.0 | 2217.9 | 2306. |
| 100 hours equals | 1.9% | 1.9% | 2.1% | 1.7% | 1.7% | 2.29 |

FAMILY AND CHILDREN'S PROGRAMS

- 244. Programs for children in 1979–80 occupied approximately 8% of transmission time of metropolitan stations. Approximately 19% of Australian programs were in the category of children's material.
- 245. Since 1 July 1979, stations have been required to televise between the hours of 4.00 p.m. and 5.00 p.m. Monday to Friday each week, an aggregate of not less than three hours of 'C' classified programs, i.e. programs approved by the Tribunal as conforming with the guidelines for children's programs devised by the Tribunal's Children's Program Committee. This requirement was increased to five hours per week from 1 July 1980.
- 246. Stations have also been obliged to televise at least 30 minutes per weekday of programs specifically designed for pre-school age children.
- 247. At the time this report was prepared, programs being televised by metropolitan stations to meet the 'C' program and pre-school age children's program requirements were as shown in the following table.
- 248. Further comments on 'C' classified material and the activities of the Children's Program Committee are set out in paragraphs 298–304.

| Station | 'C' Children's programs | Kindergarten programs |
|---------|---|--------------------------------|
| ATN | Shirl's Neighbourhood Tomorrow People Heidi | Romper Room |
| TCN | Swiss Family Robinson After School Special The Paper Lads Skippy Curiosity Show | Here's Humphrey |
| TEN | Simon Townsend's Wonder World The Lost Islands | Fat Cat and Friends Rainbow |
| ATV | Simon Townsend's Wonder World The Lost Islands | Fat Cat and Friends |
| GTV | Skippy Animals, Animals, Animals Curiosity Show | Here's Humphrey |
| HSV | Bailey's Bird Shirl's Neighbourhood | Romper Room |
| BTQ | The Paper Lads Skippy Rolf on Saturday, OK? The Family Hour Festival Nobody's House Swiss Family Robinson | Here's Humphrey |
| TVQ | Simon Townsend's Wonder World The Life and Times of Grizzly Adams Thunder | Fat Cat and Friends |

| Station | 'C' Children's programs | Kindergarten programs |
|---------|--|--------------------------------|
| ADS | K.O. Tomorrow People Heidi After School Special | Ready, Steady, Go! |
| NWS | Channel Niners Super Show Curiosity Show | Here's Humphrey |
| SAS | Crackerjack | Fat Cat and Friends Rainbow |
| STW | Skippy Simon Townsend's Wonder World | Flapper Factory Rainbow |
| ΓVW | Shirl's Neighbourhood Heidi Curiosity Show | Here's Humphrey |
| ΓVΤ | Take Hart Skippy Curiosity Show | Fat Cat and Friends |

- 249. The following tables provide an indication of the programs most viewed by children in the 5 to 12 age range in Sydney and Melbourne. The information is published with the permission of McNair Anderson Associates Pty Ltd from their audience measurement surveys taken between March and June 1980.
- 250. Virtually all the programs listed were televised later than the 4.00 p.m. to 5.00 p.m. 'C' program period at times when the entire family would be viewing.

MOST POPULAR PROGRAMS — CHILDREN 5-12 YEARS SYDNEY AND MELBOURNE — MARCH TO JUNE 1980

| Program | | Viewers | % |
|---------|------------------------------|---------------------|----|
| 1. | Wonderful World of Disney | 286 000 | 34 |
| 2. | The Muppet Show | 234 000 | 28 |
| 3. | Chips | 203 000 | 24 |
| 4. | B.J. and The Bear | 186 000 | 22 |
| 5. | Bewitched | 182 000 | 22 |
| 6. | The Sullivans | 178 000 | 21 |
| 7. | Mork and Mindy | 177 000 | 21 |
| 8. | Get Smart | 89 000 (Melb. only) | 21 |
| 9. | Tom and Jerry | 88 000 (Melb. only) | 21 |
| 10. | The Incredible Hulk | 174 000 | 21 |
| 11. | Cartoons for Younger Viewers | 173 000 | 21 |
| 12. | The Brady Bunch | 86 000 (Syd. only) | 21 |
| 13. | Happy Days | 166 000 | 20 |
| 14. | Sunday Comics | 81 000 | 20 |
| 15. | Eight is Enough | 158 000 | 19 |
| 16. | Little House on the Prairie | 156 000 | 19 |
| 17. | Monday Movie (7) | 77 000 (Syd. only) | 19 |
| 18. | Laverne and Shirley | 152 000 | 18 |
| 19. | Scooby Doo | 151 000 | 18 |
| 20. | M.A.S.H. | 150 000 | 18 |

MOST POPULAR PROGRAMS 4.00 p.m. TO 5.00 p.m. MONDAY TO FRIDAY CHILDREN 5 -12 YEARS — MARCH TO JUNE 1980

Sydney

| Program | Viewers | % of all children 5–12 |
|-------------------------------------|---------|---------------------------|
| 1. Scooby Doo | 57 000 | 14 |
| 2. Cartoon Corner | 51 000 | 12 |
| 3. Skippy ^(a) | 50 000 | 12 |
| 4. Simon Townsend's Wonder World(a) | 50 000 | 12 |
| 5. Batman | 43 000 | 10 |
| 6. Gomer Pyle | 37 000 | 9 |
| 7. Curiosity Show ^(a) | 36 000 | 9 |
| 8. Red Hand Gang ^(a) | 27 000 | 7 |
| 9. Shirl's Neighbourhood(a) | 16 000 | 4 |

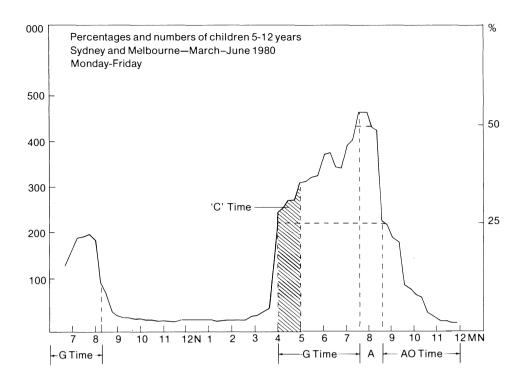
⁽a) 'C' classified programs

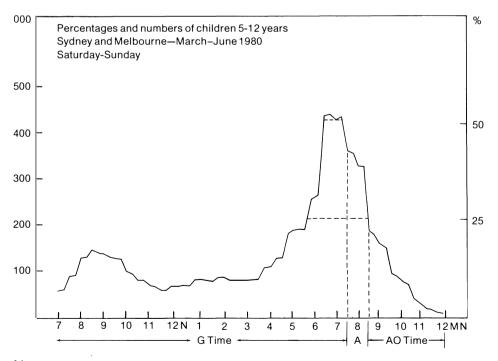
Melbourne

| Program | Viewers | % of all children 5–12 |
|-------------------------------------|---------|---------------------------|
| 1. Scooby Doo | 94 000 | 22 |
| 2. Bugs Bunny and Friends | 69 000 | 16 |
| 3. Skippy ^(a) | 53 000 | 12 |
| 4. Flipper | 51 000 | 12 |
| 5. Spiderman | 47 000 | 11 |
| 6. Curiosity Show ^(a) | 42 000 | 10 |
| 7. Shirl's Neighbourhood(a) | 34 000 | 8 |
| 8. Simon Townsend's Wonder World(a) | 31 000 | 7 |
| 9. Rolf and the Kids | 27 000 | 6 |

⁽a) 'C' classified programs

251. The following graphs show the percentage and numbers of children between the ages of 5 and 12 years viewing at each hour of the day for weekdays and weekends. The cut-off times for the presentation of 'C' classified programs and for 'G', 'A' and 'AO' classified programs are also shown.





ADVERTISING

252. The following tables provide details of the advertising content of metropolitan commercial stations in Melbourne, Adelaide and Hobart between 11.00 a.m. and 10.00 p.m. They are based, for the most part, on off-air observations by Tribunal staff, supplemented by data supplied by the stations.

PERCENTAGE OF TIME OCCUPIED BY TELEVISION ADVERTISEMENTS 11.00 a.m. - 10.00 p.m.

| Station | 11.00 a.m4.00 p.m. | 4.00 p.m6.00 p.m. | 6.00 p.m.–10.00 p.m. | Overall |
|---------|--------------------|-------------------|----------------------|---------|
| | % | % | % | % |
| HSV | 10.5 | 11.6 | 17.0 | 13.1 |
| GTV | 15.9 | 11.3 | 15.5 | 16.9 |
| ATV | 14.7 | 16.4 | 16.7 | 15.6 |
| ADS | 7.4 | 10.8 | 15.7 | 11.0 |
| NWS | 13.7 | 10.6 | 16.3 | 14.1 |
| SAS | 13.1 | 13.5 | 17.2 | 14.7 |
| TVT | 4.9 | 3.5 | 13.7 | 7.8 |

PERCENTAGE OF TIME OCCUPIED BY TELEVISION ADVERTISEMENTS SUNDAY TO SATURDAY

| Station | Sunday | Monday | Tuesday | Wednesday | Thursday | Friday | Saturday | Overali |
|---------|--------|--------|---------|-----------|----------|--------|----------|---------|
| - | % | % | % | % | % | % | % | % |
| HSV | 10.6 | 14.1 | 14.9 | 13.5 | 13.6 | 13.3 | 12.5 | 13.1 |
| GTS | 13.3 | 16.5 | 16.7 | 17.3 | 18.4 | 16.8 | 10.0 | 16.9 |
| ATV | 13.8 | 15.0 | 16.1 | 16.8 | 16.8 | 16.2 | 14.3 | 15.6 |
| ADS | 11.8 | 11.6 | 12.2 | 11.8 | 12.6 | 11.3 | 9.4 | 11.0 |
| NWS | 11.4 | 15.1 | 15.8 | 15.6 | 16.5 | 16.1 | 11.6 | 14.1 |
| SAS | 14.0 | 15.2 | 15.3 | 16.4 | 16.1 | 14.5 | 11.2 | 14.7 |
| TVT | 6.2 | 7.9 | 8.5 | 11.1 | 8.9 | 6.6 | 5.1 | 7.8 |

COMPOSITION OF TELEVISION TRANSMISSION

SUNDAY TO SATURDAY 11.00 a.m.-10.00 p.m.

| Melbourne commercial stations — | hourly averag | е. | | | | | | |
|-----------------------------------|----------------|-------|------|------|------|------|------|------|
| | Ave | erage | A | ATV | | GTV | | SV |
| | Min. | Sec. | Min. | Sec. | Min. | Sec. | Min. | Sec. |
| Programs | 48 | 31 | 48 | 06 | 47 | 58 | 49 | 29 |
| Advertisements | 8 | 51 | 9 | 21 | 9 | 20 | 7 | 51 |
| Program promotions | 1 | 40 | 1 | 46 | 1 | 42 | 1 | 32 |
| Community service | | | | | | | | |
| announcements | | 58 | | 47 | 1 | 00 | 1 | 08 |
| Adelaide commercial stations — ho | ourly average. | | | | | | | |
| | Ave | rage | ADS | | NWS | | SAS | |
| | Min. | Sec. | Min. | Sec. | Min. | Sec. | Min. | Sec. |
| Programs | 49 | 04 | 50 | 00 | 49 | 15 | 47 | 57 |
| Advertisements | 7 | 58 | 6 | 37 | 8 | 28 | 8 | 48 |
| Program promotions | 2 | 22 | 2 | 27 | 1 | 39 | 3 | 01 |
| Community service | | | | | | | | |
| announcements | | 36 | | 56 | | 38 | | 14 |
| Hobart commercial station — hour | ly average. | | | | | | | |
| | | √T | | | | | | |
| | Min. | Sec. | | | | | | |
| Programs | 53 | 46 | | | | | | |
| Advertisements | 4 | 40 | | | | | | |
| Program promotions | 1 | 01 | | | | | | |
| Community service | | | | | | | | |
| announcements | | 33 | | | | | | |
| | | | | | | | | |

253. These figures are not directly comparable with those presented in previous years. They cover the period from 11.00 a.m. to 10.00 p.m. in lieu of 11.00 a.m. to 11.30 p.m. and are based on data covering a single week. Previous results were based on four weekly surveys conducted at quarterly intervals. These indicated that advertising content is generally higher in the first half of the financial year, especially in the October to December quarter. The present Adelaide and Hobart figures were collected during April and March respectively, while in Melbourne, although information was gathered over the year, the different quarters are not equally represented.

IBM COMMERCIAL

- 254. In 1961 the former Australian Broadcasting Control Board notified licensees of the introduction of an experiment whereby stations could, subject to Board approval, televise instructional programs for the information of professions.
- 255. Approval was conditional on the telecasts not being publicised other than by written notification to the members of the profession concerned, and the programs were to be televised either 15 minutes before or 15 minutes after all stations serving an area had either opened or closed. (This condition was subsequently rendered unenforceable in Sydney, Melbourne and Brisbane by the introduction of continuous transmission by stations TCN, GTV and QTQ.)

- 256. In 1965 the Board advised licensees by circular letter that the experiment had been successful and professional telecasts were placed on a firm footing. The Board added that although such telecasts had been directed to the medical and dental professions it was prepared to consider approaches on behalf of other professions. During the intervening years professional telecasts have dealt with new product lines available to chemists and whitegood retailers, and even to the staff of chain stores, informing them of new seasonal lines. In all cases these telecasts were not publicised.
- 257. In April 1980 the Tribunal became aware that Sydney stations had been approached to televise an 11 minute 16 second commercial for IBM small business computers which the company wished to publicise. At least one station declined to accept the telecast on these terms as the publicity would have been in breach of the promotional—trade telecast rules.
- 258. Station TEN Sydney scheduled the commercial for 7.30 a.m. on Friday 2 May 1980 the telecast was publicised in the Sydney Morning Herald the previous day.
- 259. A copy of the commercial was obtained and examined by the Tribunal and was subject to considerable discussion between the Tribunal, station TEN and solicitors acting for the agency concerned. The Tribunal reached the conclusion that the commercial did not constitute a breach of any specific section of the Television Program Standards and all parties were advised accordingly.

MEDICAL ADVERTISEMENTS

260. Advertisements for medical goods and services are subject, under the *Broadcasting and Television Act* 1942, to prior censorship by the Department of Health, and must conform with the Voluntary Code for the Advertising of Goods for Therapeutic Use (Proprietary Medicine and Therapeutic Appliances) as published in Appendix R of the Tribunal's Annual Report for the period ending 30 June 1977.

FILM CENSORSHIP AND CLASSIFICATION OF PROGRAMS — TELEVISION

- 261. Under a long-standing ministerial arrangement, all imported television program material and those Australian programs produced outside the control of stations are examined and classified by the Film Censòrship Board in terms of the Television Program Standards. The classifications used are as follows:
 - 'G' Unrestricted for television.
 - 'A' Not recommended for children (under thirteen): may not be televised between 6.00 a.m. and 8.30 a.m. nor between 4.00 p.m. and 7.30 p.m. from Monday to Friday, nor at any time between 6.00 a.m. and 7.30 p.m. on Saturday or Sunday.
 - 'AO' Suitable only for Adults: May be televised only after 8.30 p.m. on any day, or between 12.00 noon and 3.00 p.m. from Monday to Friday other than during school holidays.
- 262. Programs may also be classified by the Film Censorship Board as not suitable for television.
- 263. Programs produced by Australian stations or by independent production companies under contract to stations are exempt from the censorship procedures outlined above, because stations are expected to observe the relevant provisions of the Television Program Standards in the production and scheduling of such material.

264. The Chief Censor, Film Censorship Board, has reported that during the year ended 30 June 1980 the number of television programs examined totalled 8805 (previous year 7624) occupying about 5952 (5287) hours of screening time. Deletions were made from 135 (139) programs and thirty-one (forty-five) programs were considered unsuitable in terms of the Television Program Standards. Deletions were made on the grounds of excessive violence, strong language and sex. Over half of all programs — 58.35 (47.8%) — were classified 'G', 35.69% (44.3%) were classified 'A', 5.62% (6.1%) were classified 'AO' and 0.34% were classified 'not suitable for television'.

265. Approximately 61.5% (66.1%) of imported television programs came from the United States of America, 30.7% (30.3%) from the United Kingdom and 7.8% (3.5%) from other countries. Of all programs examined by the Film Censorship Board 48.9% (49.8%) were on film and 51.1% (50.1%) on videotape.

266. The Tribunal, as the authority for hearing appeals against decisions of the Film Censorship Board on the classification of imported television program materials, considered twenty separate appeals during the year, four of which were for television commercials for cinema films. The decisions reached were as follows:

| Title and original classification | Tribunal decision |
|--|--|
| Feature films and 'Tele-movies' | |
| IT'S ALIVE (Not suitable for television) | Appeal dismissed. |
| BEYOND THE DOOR (also known as WHO ARE YOU?) (Not suitable for television) | Appeal dismissed. |
| PETERSEN ('AO'. Not to be televised before 9.30 p.m.) | This appeal was against an earlier Tribunal decision (see paragraph 195 of the Tribunal's First Annual Report). The appellant submitted a substantially reconstructed version of the film. The Tribunal upheld the appeal. The 'AO' classification was retained but the 9.30 p.m. condition was removed. |
| HIGH ROLLING (Not suitable for television) | Appeal upheld. Classified 'AO', subject to the condition that it is not televised before 9.30 p.m. (The Tribunal subsequently removed the 9.30 p.m. condition following examination of a further reconstructed version of the film.) |
| DR STRANGE ('AO') | Appeal dismissed. (The appeallant had sought an 'A' classification.) |
| SILENT PARTNER (Not suitable for television) | Appeal upheld. Classified 'AO' subject to deletion of two sequences involving violence. |
| THE KILLER INSIDE ME (Not suitable for television) | Appeal upheld. Classified 'AO' subject to deletion of four sequences involving violence. |
| DON'S PARTY (Not suitable for television) | Appeal dismissed. |

| STONE (Not suitable for television) | Appeal upheld. |
|--|---|
| | Classified 'AO' subject to the condition that it is not televised before 9.30 p.m. The Tribunal also directed the deletion of a scene in which a flick-blade knife is used, and further directed that the film is referred to in all publicity as a 'Modified television version'. |
| SPEEDTRAP | Appeal dismissed. |
| (Not suitable for television) GRAND THEFT AUTO (Not suitable for television) | Appeal dismissed. |
| CANNONBALL (Not suitable for television) | Appeal upheld. Classified 'AO' subject to the deletion of a scene where a fire extinguisher is sprayed over the windscreen of a moving car. |
| Television series | |
| CENTENNIAL (First episode) ('A') | Appeal upheld. Classified 'G'. |
| CHIPS — two episodes entitled 'Valley Go Home 'Death Watch' (Both 'AO') | ' Appeal dismissed. (The appellant sought 'A' classification in respect of both episodes.) |
| THE GREATEST HEROES OF THE BIBLE Episode entitled 'Samson' ('A') | Appeal upheld. Classified 'G' |
| Excerpts from cinema films APOCALYPSE NOW — four clips (Not suitable for television) | The appellant submitted three reconstructed clips for once-only use in an edition of 60 MINUTES. The Tribunal upheld the appeal on condition that the clips were televised towards the end of the program. |
| Documentary and other programs SCARED STRAIGHT (Not suitable for television) | Appeal upheld Classified 'AO' subject to four conditions (see paragraphs 268-70 below). |
| DO NOT PASS GO ('AO') | Appeal dismissed. (The appellant sought an 'A' classification.) |
| ALAN CARR'S MAGIC NIGHT ('A') | Appeal upheld Classified 'G'. |

267. Of the twenty appeals heard during the year, seven were dismissed and thirteen were upheld.

268. The appellant in respect of the documentary program SCARED STRAIGHT submitted to the Tribunal letters in which the N.S.W. Attorney-General, the then Acting Commissioner of the N.S.W. Police Force and the General Secretary of the N.S.W. Police Association, among others, commented favourably on the merits and positive aspects of the program, notwithstanding the coarse language it contained.

269. The Tribunal took these opinions into account in deciding to uphold the appeal and classify the program 'AO', subject to the following conditions:

- 1. The program is not televised before 9.30 p.m.
- 2. The program is preceded by an oral and visual warning regarding its nature and the coarse language used.
- 3. All promotional material should include similar warnings.
- 4. The program is to be followed by a panel discussion involving appropriate and responsible participants.

270. The Tribunal considered that if the program were to be promoted and televised in accordance with these conditions, it would be regarded as meeting the provisions of paragraph four of the Television Program Standards, which recommends the televising in good faith, at appropriate times, and in appropriate circumstances, of serious presentations of moral and social issues. The Tribunal received an undertaking that the appellant would submit promotional material and newspaper advertisements to the Tribunal, and would take every precaution to make the public aware of the nature of the program.

271. In February 1980, the Tribunal discussed with the Chief Censor, Film Censorship Board, the question of classifying television programs for commercial stations, the Australian Broadcasting Commission, and the proposed Independent and Multi-cultural Broadcasting Corporation (IMBC). It was decided that a Censorship Consultative Committee should be established with representation from the Tribunal, the Film Censorship Board, the ABC, FACTS and the IMBC. The meeting decided that the aim of the Committee would be the formulation of a consistent approach to such matters as the use and placement of classification symbols, classification times and conditions, and classification criteria, in the light of the need to have a uniform classification system applicable to all television services. At the time of writing, arrangements were in hand to formally establish the Committee.

NEWS AND CURRENT AFFAIRS

- 272. The table on page 56 indicates that news and current affairs programs combined occupied some 20.2% of the 6.00 p.m. to 10.00 p.m. peak viewing time period on metropolitan stations and 20.7% on country stations. These figures represent a slight rise on those of the previous year.
- 273. The majority of metropolitan stations provided a main 30 minute news session daily, often supplemented by brief news headline sessions at other times and in some cases by lengthier late evening bulletins. The major weekday news services of TEN Sydney and ATV Melbourne were 60 minutes in duration.
- 274. Most country stations took their news services directly from one or other of the major metropolitan networks, and in many cases, locally originated news services of some 15 minutes were presented. The exceptions were station NBN Newcastle with a 60 minute news service on weekdays and station NTD Darwin which did not provide a service. The licence for NTD was renewed during the year on the understanding that a regular news service would be instituted as soon as was practicable.

- 275. The main regular weekday current affairs program has been the 30 minute 'Willesee at Seven', which, in addition to being televised on the Seven Network's metropolitan stations, has been taken by sixteen country stations.
- 276. The Nine Network-produced weekly current affairs series '60 Minutes' is televised in all capital cities and by nineteen country stations.
- 277. As part of its continuing study of community attitudes to television and radio, the Tribunal published a report on a survey it conducted in Sydney in mid-1978, on what the public thinks about news services, entitled 'Television and the Public The News'
- 278. The results of the survey, in which 530 respondents participated, indicated that the majority of viewers accept and believe the news as it is defined and presented by television. This finding highlights the serious responsibility which rests with stations in presenting news.
- 279. Television was regarded by the majority as providing the best coverage, confirming previous research findings on the credibility of various media. Although the majority of viewers were aware of news from other sources before they saw it on television, they still watched it believing that seeing it on television added to its value.

RELIGIOUS PROGRAMS

- 280. Section 103 of the *Broadcasting and Television Act* 1942 requires that the licensee of each television station shall televise matter of a religious nature during such periods as the Tribunal determines and, if the Tribunal so directs, shall do so without charge.
- 281. The existing provisions in the Television Program Standards require each commercial station to provide time without charge for the televising of religious matter to the extent of at least 1.0% of the normal weekly hours of service, with a minimum of 30 minutes per week. The Standards allow for lesser amounts in special circumstances if mutual agreement is reached between the station and representatives of the churches in the area concerned.
- 282. Information available to the Tribunal indicates that all stations complied with the requirements using material provided by the Christian Television Association, by the radio and television agency of the Catholic Church or by individual local church bodies.
- 283. As indicated in the tables in paragraphs 232–234, religious programs including sponsored programs, televised by metropolitan stations, amount to 1.6% of program time or 1 hour 47 minutes per station per week. Country stations televised such programs for 2.0% of program time or 1 hour 32 minutes per week.

COMMUNITY SERVICE

- 284. During the year stations continued their support of charitable and civic organisations by televising announcements free of charge, often in peak viewing times, and by means of telethons.
- 285. Organisations which benefited substantially from telethons included hospitals, charities and bodies engaged in medical research.
- 286. Many stations involved themselves in particular projects such as support for cultural and sporting organisations, unemployment and overseas famine relief.

PROGRAM RESEARCH

- 287. During the year the Research Section of the Tribunal was engaged in a heavy program of television research.
- 288. Several projects were undertaken on behalf of the Tribunal's Children's Program Committee and reports were released on 'Adult Viewing in Children's Time', 'Television Advertising and Children: A Review of the Research Literature, 1969–1979' and 'Recall of Television Advertising and Programs by Children'. Brief details of these reports are included in the list of current research publications in Appendix X.
- 289. The report 'Television and the Public: The News' was released in September 1979. A report of the first stage of a rural survey program 'Television, Radio and the Public: A Rural Perspective', based on a survey in Ayr, North Queensland, was also published, while preparatory work proceeded on the second stage which involves fieldwork in the Pilbara Region of Western Australia late in 1980.
- 290. The fieldwork for a major study on behalf of the Children's Program Committee on children's use of television and their reactions to 'C' classified programs was completed. The survey was conducted in Melbourne in April 1980 and involved personal interviews with nearly 1000 Grade 4 children and the completion of a questionnaire by over 600 parents. Analysis of data is proceeding and a report will be issued in late 1980. Other projects in progress during 1979–80 were a study of the relationship between what children eat, their knowledge about food and television advertising, and a study of children's use of television during summer holidays.
- 291. As mentioned in last year's Annual Report, the Tribunal is involved in a major study of the community's attitudes towards television program standards. Following detailed and comprehensive preparatory work (including a mail survey, group discussions, in depth interviews and extensive pre-testing) a questionnaire was developed which covered a wide range of topics found to be of concern to the public. A commercial research company was engaged to administer the questionnaire to a nationwide random sample of 1993 persons in November 1979. Preliminary results were released by the Tribunal in May 1980 and work was continuing with a view to releasing the full report towards the end of 1980. A summary of the preliminary results of the survey is in Appendix W.
- 292. As a complement to the National Standards Survey, the Research Section undertook a large-scale survey using the original questionnaire in a form adapted for self-administration. Questionnaires were sent to people who had responded to an invitation published in newspapers throughout Australia. Over 20 000 requests were received and over 12 000 completed questionnaires were returned. Analysis of the replies was proceeding at the time this report was prepared. There has been some misunderstanding in the media about the relationship between the two surveys which, although making use of a common questionnaire, are quite separate studies. One employed a properly structured random sample, while the 'volunteer' survey was open to all. The surveys will be reported separately and with due regard to method of data collection. Nevertheless, a comparison between results from the two will be of considerable interest.
- 293. In order to provide information to assist the Tribunal in its assessment of the potential demand for new technology television services (such as cable television and off-air subscription television), the Research Section undertook a mail survey of 1000 randomly selected residents of Bendigo, a large Victorian country town. This Survey was in progress at the time this report was prepared.

- 294. The analysis of the content of television programs continued during the year. Programming between 6.00 a.m. and midnight on all commercial stations and a representative ABC station was analysed. Detailed tables of the results are to be found in Appendix R. This and other data was made available to the public in information papers in connection with public hearings for the renewal of station licences.
- 295. The Tribunal continued to subscribe to the audience measurement surveys of McNair Anderson Associates Pty Ltd. By permission of the company, the collection of surveys in the Tribunal's Melbourne Office was open for private study by bona fide researchers. Several tables in this report are based on information from McNair Anderson surveys.
- 296. The Research Section holds a great deal of reference material and was able to assist media students, teachers and members of the public with information about various aspects of broadcasting. Several short papers on various aspects of television have been prepared for distribution on request.
- 297. A complete list of current research publications is contained in Appendix X.

CHILDREN'S PROGRAM COMMITTEE

- 298. During its public inquiry into the concept of self-regulation for broadcasters in 1977, the Tribunal became aware that the performance of stations in regard to children's programming was one of the areas of greatest public concern, and that this concern was in large measure justified. For this reason, the issue is discussed at length in the report of the inquiry, 'Self-Regulation for Broadcasters?'
- 299. The major recommendations made to the Government involved the establishment of a 'C' classification for programs specifically designed for children and the formation of a Children's Program Committee to oversee the development of this concept. The Tribunal also recommended that only material classified 'C' would be televised between 4.00 p.m. and 5.00 p.m. on weekdays.
- 300. On 15 September 1978, the Minister for Post and Telecommunications confirmed the Government's support of the recommendations, and the Tribunal appointed the Children's Program Committee on 28 November that year. As foreshadowed in the report, the Committee is comprised of four members drawn from the public, and three members from the broadcasting (and advertising) industry, the Chairman being elected from the public representatives.
- 301. There was a change in Committee membership during the year, as the Federation of Australian Commercial Television Stations (FACTS) withdrew their nominations of Mr David Morgan and Mr Rex Heading. Mr Heading was offered membership of the Committee as an individual, which he accepted, and Mr John Stapp was also appointed. The members of the Committee now are:

| Dr Patricia Edgar | — (Elected Chairman) Senior Lecturer, La Trobe University |
|-------------------|---|
| Mr Frank Meaney | (Elected Vice-Chairman) Assistant Director of Education, N.S.W. Department of Education |
| Mrs Joan Brennan | Member N.S.W. Council for Children's Film & TV; Project Officer, Australian Film and Television School |
| Mrs Sarah Guest | Chairman TV Sub-Committee, Victorian Council for Children's Film & TV |
| Mr Bruce Harris | Chairman and Managing Director of SSC & B. Lintas (a leading advertising company) |

- Mr Rex Heading Formerly Managing Director, NWS-9; now Executive Director, Network Productions, TEN Network
- Mr John Stapp Group General Manager, Associated Broadcasting
- 302. The Committee's terms of reference were unchanged, and are:

Services, Victoria

- to assess public opinion and research with a view to developing a consistent philosophy upon which guidelines and classifications for children's programming may be based;
- To formulate guidelines for:
 - (a) programs to be televised during periods as determined by the Tribunal, when only material specifically designed for children may be presented ('C' classified time zone);
 - (b) advertising and program promotions to be televised during the 'C' classified time zone; and
 - (c) pro-social messages to be televised during kindergarten programs;
- to recommend to the Tribunal, in terms of these guidelines:
 - (a) programs proposed for 'C' classification (suitable for children);
 - (b) advertisements proposed for 'C' classification; and
 - (c) pro-social messages proposed for kindergarten programs.
- 303. After receiving advice from the Committee, the Tribunal advised stations on 1 April 1980 that it was satisfied that sufficient material had been classified 'C', and so the requirement for the televising of 'C' programs would be increased from 3 hours per week to 5 hours per week, between 4.00 and 5.00 p.m. from 1 July 1980.
- 304. As of this time, the Draft Advertising Guidelines submitted by the Committee to the Tribunal in October 1979 are still under discussion with the industry.
- 305. The Committee received many approaches during the year requesting that 'C' classification be given to material in the form of written proposals. The Committee decided that this would be helpful to the development of new programs, and so it will now receive proposals in this form under certain circumstances. These are:
 - (a) for a series: three full scripts and a detailed treatment (describing characters, approach, type of further stories in the series etc.) should be submitted. On the basis of this, the Committee may recommend a 'C' classification for a 13-week series. If it is decided to produce a second series the sixth episode of the first series should be submitted as soon as it is made, so that consideration can be given to the second series;
 - (b) for a pilot program: a full script and a treatment for the series should be submitted. A provisional 'C' classification may then be awarded to the pilot and the series. The first episode of the series should then be submitted, to obtain a 'C' classification; and
 - (c) one-off programs: as for pilots, a full script and descriptive treatment should be submitted.
- 306. In order to ensure that standards are rigorously maintained, approval of written submissions takes the form of a provisional 'C' for the pilot or first episode of the series.
- 307. Full details of the activities of the Committee over the year may be found in the Appendixes, which are reports presented to the Tribunal in the course of the year.

HOURS OF SERVICE — TELEVISION

- 308. Section 16(1)(f) of the *Broadcasting and Television Act* 1942 provides that the Tribunal shall have power to determine the hours during which programs may be televised. Section 97 of the Act provides that a licensee shall not televise programs except during such hours as the Tribunal determines.
- 309. The 50 commercial television stations in service at 30 June 1980 were operating for an aggregate of 4472¼ hours per week, an increase of 178 hours per week since 30 June 1979. There were net increases in the hours of operation of 29 stations and net decreases in 5 stations, while 17 stations remained unchanged. Numerous temporary increases in hours of service were approved during the year to enable coverage of special events of national and local interest.
- 310. The average hours of operation of the 15 metropolitan stations at 30 June 1980 amounted to 122½ hours, an increase of 3½ hours since the previous year. During the year QTQ Brisbane joined TCN Sydney and GTV Melbourne as stations operating a continuous service. The average for country stations at the end of the year was 75½ hours per week, an increase of 3½ hours weekly on the previous year.
- 311. The weekly hours of service of all commercial and national television stations in operation at 30 June 1980 are shown in Appendices G and H. The following table shows the average weekly hours of operation of commercial television stations since 1976.

HOURS OF OPERATION — COMMERCIAL TELEVISION STATIONS

Average hours per week at 30 June 1980 (to nearest hour)

| Location | 1976 | 1977 | 1978 | 1979 | 1980 |
|--------------------|------|------|------|------|------|
| Sydney | 116 | 132 | 129 | 129 | 127 |
| Melbourne | 119 | 134 | 136 | 134 | 134 |
| Brisbane | 95 | 96 | 108 | 116 | 130 |
| Adelaide | 95 | 102 | 105 | 108 | 109 |
| Perth | 100 | 102 | 106 | 114 | 117 |
| Hobart | 67 | 82 | 85 | 92 | 97 |
| All State capitals | 103 | 112 | 116 | 119 | 122 |
| All other areas | 64 | 64 | 67 | 72 | 75 |
| All stations | 75 | 78 | 82 | 86 | 89 |

ACKNOWLEDGMENTS

- 312. The Tribunal wishes to acknowledge the co-operation extended to it throughout the year by the various bodies with which it is associated in matters relating to the broadcasting and television services of Australia.
- 313. The Tribunal acknowledges the co-operation received from the Film Censorship Board, officers from the Department of Administrative Services, the Postal and Telecommunications Department, the Australian Government Advertising Service, the Australian Broadcasting Commission and the Commonwealth Reporting Service (Attorney-General's Department).

314. The Tribunal wishes to thank the Prices Justification Tribunal for the use of its hearing rooms during the Tribunal's public inquiries in Melbourne and local Shire and Town Councils for the use of their facilities during public inquiries.

David Jones Chairman J.H.M. Oswin Vice-Chairman K.H. Moremon Member Miss C. Weigall Member

B.J. Connolly Secretary

Part VIII APPENDIXES

APPENDIX A

Commercial broadcasting stations in operation on 30 June 1980

MEDIUM FREQUENCY SERVICES

| Call sign | Location of station | Frequency (kHz) | Power (watts) | Licensee and registered office | Hours of service per week (to nearest quarter hour) |
|--------------|------------------------|--------------------|------------------|---|--|
| | | А | USTRAL | IAN CAPITAL TERRITORY | |
| 2CA | Canberra | 1 053 | 5 000 | Canberra Broadcasters Pty Ltd, 64 Northbourne Avenue, Canberra, ACT 2601 | 168 |
| 2CC | Canberra | 1 206 | 5 000 | Capital City Broadcasters Pty Ltd, 6th Floor, CML Building, University Avenue, Canberra, ACT 2601 | 168 |
| | | | N | EW SOUTH WALES (Metropolitan) | |
| 2CH | Sydney | 1 170 | 5 000 | Council of Churches in NSW Broadcasting Co. Pty Ltd, 113-115 Oxford Street, Darlinghurst, NSW 2010 | 168 |
| (Note: | | | | t, Sydney, NSW 2000, operates station 2CH under an agreement with tection 89Aof the <i>Broadcasting and Television Act</i> 1942.) | he licensee, |
| 2GB | Sydney | 873 | 5 000 | Broadcasting Station 2GB Pty Ltd, 8th Floor, 364 Sussex Street, Sydney, NSW 2000 | 168 |
| 2CT | Campbelltown | 1 602 | 250+ | Campbelltown Community Radio Ltd, 34 Campbelltown Road, Minto, NSW 2566 | 126 |
| 2KY | Sydney | 1 017 | 5 000 | 2KY Broadcasters Pty Ltd, 377 Sussex Street, Sydney, NSW 2000 | 168 |
| 2SM | Sydney | 1 269 | 5 000 | Radio 2SM Pty Ltd, 186 Blues Point Road, North Sydney, NSW 2060 | 168 |
| 2UE | Sydney | 954 | 5 000 | Radio 2UE Sydney Pty Ltd, 237 Miller Street, North Sydney, NSW 2060 | 168 |
| 2UW | Sydney | 1 107 | 5 000 | Commonwealth Broadcasting Corporation Pty Ltd, 365 Kent Street, Sydney, NSW 2000 | 168 |
| 2WS | Sydney | 1 224 | 5 000 | West Sydney Radio Pty Ltd, 2 Leabons Lane, Seven Hills, NSW 2147 | 168 |
| | | | NI | EW SOUTH WALES (Country) | - |
| 2AD | Armidale | 1 134 | 2 000 | New England Broadcasters Pty Ltd, Broadcast House, 123 Rusden Street, Armidale, NSW 2350 | 126 |
| 2AY | Albury | 1 494 | 2 000 | Amalgamated Wireless (A'asia) Ltd, 47 York Street, Sydney, NSW 2000 | 128½ |
| 2BE | Bega | 765 | 5 000 | Radio 2BE Pty Ltd, Auckland Street, Bega, NSW 2550 | 119 |
| 2BH | Broken Hill | 567 | 500 | Radio Broken Hill Pty Ltd, 187 Argent Street, Broken Hill, NSW 2880 | 116 |
| 2BS | Bathurst | 1 503 | 5 000 | Bathurst Broadcasters Pty Ltd, 5 Elizabeth Street, Sydney, NSW 2000 | 131 |
| 2DU | Dubbo | 1 251 | 2 000 | Western Broadcasters Pty Ltd, 43 Macquarie Street, Dubbo, NSW 2830 | 130 |
| 2GF | Grafton | 1 206 | 2 000 | Amalgamated Wireless (A'asia) Ltd, 47 York Street, Sydney, NSW 2000 | 129 |

| Call sign | Location of station | Frequency (kHz) | Power (watts) | Licensee and registered office | Hours of service per week (to nearest quarter hour) |
|--------------|---------------------|--------------------|--------------------|--|--|
| 2GN | Goulburn | 1 368 | 2 000 | Amalgamated Wireless (A'asia) Ltd, 47 York Street, Sydney, NSW 2000 | 1281/2 |
| 2GO | Gosford | 1 323 | 5 000 | Central Coast Broadcasting Pty Ltd, c/- Armstrong, Goff and Co., Public Accountants, 40 Mann Street, Gosford NSW 2250 | 168 i, |
| 2GZ | Orange | 1 089 | 2 000 | Country Broadcasting Services Pty Ltd, Bathurst Road, Orange, NSW 2800 | 131 |
| 2HD | Newcastle | 1 143 | 2 000 | Airsales Broadcasting Co. Pty Ltd, 173-175 Maitland Road, Sandgate, NSW 2304 | 168 |
| 2KA | Katoomba | 783 | 2 000 | Transcontinental Broadcasting Corporation Ltd, 11-15 Falcon Street, Crows Nest, NSW 2065 | 168 |
| 2KM | Kempsey | 531 | 5 000 | Mid-Coast Radio Ltd, 237 Miller St, North Sydney NSW 2060 | 131 |
| 2KO | Newcastle | 1 413 | 5 000 | Radio 2KO Newcastle Pty Ltd, CML Building, 110 Hunter Street, Newcastle, NSW 2300 | 168 |
| 2LF | Young | 1 359 | 2 000 | Young Broadcasters Pty Ltd, 6th Floor, 5 Elizabeth Street, Sydney, NSW 2000 | 128½ |
| 2LM | Lismore | 900 | 2 000 | Richmond River Broadcasters Pty Ltd, 9-11 Molesworth Street, Lismore, NSW 2480 | 129 |
| 2LT | Lithgow | 1 395 | 5 000 | Lithgow Broadcasters Pty Ltd, 11-15 Falcon Street, Crows Nest, NSW 2065 | 128½ |
| 2MG | Mudgee | 1 449 | 5 000 | Mudgee Broadcasting Co. Pty Ltd, 5 Elizabeth Street, Sydney, NSW 2000 | 131 |
| 2MO | Gunnedah | 1 080 | D2 000 N1 000 } | | 122 |
| 2MW | Murwillumbah | 972 | 5 000 | Tweed Radio and Broadcasting Co. (Pty) Ltd, Murwillumbah Street, Murwillumbah, NSW 2494 | 168 |
| 2NM | Muswellbrook | 1 458 | D2 000 N1 000 } | Hunter Broadcasters Pty Ltd, 5 Elizabeth Street, Sydney, NSW 2000 | 132 |
| 2NX | Bolwarra | 1 341 | 5 000 | Hunter Broadcasters Pty Ltd, 5 Elizabeth Street, Sydney, NSW 2000 | 168 |
| 2NZ | Inverell | 1 188 | 2 000 | Northern Broadcasters Pty Ltd, Bathurst Road, Orange, NSW 2800 | 115¾ |
| 200 | Wollongong | 1 575 | 5 000 | Wollongong City Radio Ltd, 73 Wentworth Street, Port Kembla, NSW 2505 | 168 |
| 2PK | Parkes | 1 404 | 2 000 | Parkes Broadcasting Co. Pty Ltd, 307 Clarinda Street, Parkes, NSW 2870 | |
| 2QN | Deniliquin | 1 521 | 2 000 | Haig-Muir Broadcasting Pty Ltd, c/- Coopers & Lybrand, 461 Bourke Street, Melbourne, Vic. 3000 | 119 |
| 2RE | Taree | 1 557 | 2 000 | Manning Valley Broadcasting Pty Ltd, Cowper Street, Chatham, Taree, NSW 2430 | 122½ |
| 2RG | Griffith | 1 963 | D2 000 N 500 } | Henry Jones Limited, 20 Garden Street, South Yarra, Vic. 3141 | 121 |
| | | | | outh Yarra, Vic, 3141, operates station 2RG under an agreement with the ection 89A of the Broadcasting and Television Act 1942). | he licensee, |
| 2ST | Nowra | 999 | 5 000 | South Coast & Tablelands Broadcasting Pty Ltd, 53 Junction Street, Nowra, NSW 2540 | 168 |
| 2TM | Tamworth | 1 287 | 2 000 | Tamworth Radio Development Co. Pty Ltd, Radio Centre, Calala, Tamworth, NSW 2340 | 139 |
| 2VM | Moree | 1 530 | 2 000 | Moree Broadcasting and Development Co. Ltd, 93 Balo Street, Moree, NSW 2400 | 124 |
| 2WG | Wagga | 1 152 | 2 000 | Riverina Broadcasters (Holdings) Pty Ltd, c/- Coopers & Lybrand, 461 Bourke Street, Melbourne, Vic. 3000 | 129½ |

| 2WL 2XL 3AK | Wollongong Cooma | 1 314 | 5 000 | | hour) |
|-------------------|--------------------------------------|-------|--------------------|---|--------|
| | Cooma | | 3 000 | Wollongong Broadcasting Pty Ltd, 8th Floor, 364 Sussex Street, Sydney, NSW 2000 | 168 |
| 3AK | | 918 | D2 000 N1 000 } | Cooma Broadcasters Pty Ltd, 132 Sharp Street, Cooma, NSW 2630 | 132 |
| 3AK | | | | VICTORIA (Metropolitan) | |
| | Melbourne | 1 503 | 5 000 | General Television Corporation Pty Ltd, Television City, 22-46 Bendigo Street, Richmond, Vic. 3121 | 168 |
| 3AW | Melbourne | 1 278 | 5 000 | 3AW Broadcasting Co. Pty Ltd, 382–384 La Trobe Street, Melbourne, Vic. 3000 | 168 |
| 3CR | Melbourne | 837 | 250 | Community Radio Melbourne Pty Ltd, 20 Cromwell Street, Collingwood, Vic. 3066 | 138 |
| 3DB | Melbourne | 1 026 | 5 000 | The Herald and Weekly Times Ltd, 44-74 Flinders Street, Melbourne, Vic. 3000 | 168 |
| 3KZ | Melbourne | 1 179 | 5 000 | The Industrial Printing and Publicity Co. Ltd, 122-128 Dover Street, Richmond, Vic. 3121 | 168 |
| | | | | 3053, a wholly owned subsidiary of the licensee, operates station 3K2 has given its consent under Section 89A of the <i>Broadcasting and Tele</i> | |
| 3MP | Mornington Peninsula Frankston | 1 377 | 5 000 | Mornington Peninsula Broadcasters Ltd, Bayside Shopping Centre, Beach Street, Frankston, Vic. 3199 | 168 |
| 3UZ | Melbourne | 927 | 5 000 | Nilsen's Broadcasting Service Pty Ltd, 45–47 Bourke Street, Melbourne, Vic. 3000 | 168 |
| 3XY | Melbourne | 1 422 | 5 000 | Station 3XY Pty Ltd, 5th Floor, 30 Collins Street, Melbourne, Vic. 3000 | 168 |
| | | | | elbourne, a wholly owned subsidiary of the licensee operates station 3X has given its consent under Section 89A of the <i>Broadcasting and Tele</i> | |
| | | | | VICTORIA (Country) | |
| 3BA | Ballarat | 1 314 | 5 000 | Ballarat Broadcasters Pty Ltd, 56 Lydiard Street North, Ballarat, Vic. 3350 | 168 |
| 3BO | Bendigo | 945 | 2 000 | Amalgamated Wireless (A'asia) Ltd, 47 York Street, Sydney, NSW 2000 | 168 |
| 3CS | Colac | 1 134 | 5 000 | Enterprise Broadcasters Pty Ltd, 241 Murray Street, Colac, Vic. 3250 | 133 |
| 3CV | Maryborough | 1 071 | 5 000 | W.O.S. Broadcasting Pty Ltd, C/- Hyett Ellinghaus John & Morrison, 51 Bull Street, Bendigo, Vic. 3350 | 131 |
| 3GL | Geelong | 1 350 | 2 000 | Geelong Broadcasters Pty Ltd, 191–197 Ryrie Street, Geelong, Vic. 3220 | 168 |
| 3НА | Hamilton | 981 | 2 000 | Nilsen's Broadcasting Service Pty Ltd, 45–47 Bourke Street, Melbourne, Vic. 3000 | 130½ |
| 3MA | Mildura | 1 467 | 2 000 | Sunraysia Broadcasters Pty Ltd, 22 Deakin Avenue, Mildura, Vic. 3500 | 125 |
| 3NE | Wangaratta | 1 566 | 5 000 | North East Broadcasters Pty Ltd, Templeton Street, Wangaratta, Vic. 3677 | 152 |
| 3SH | Swan Hill | 1 332 | 2 000 | Cameron Broadcasting Services Pty Ltd, 77 McCallum Street, Swan Hill, Vic. 3585 | 121½ |
| 3SR | Shepparton | 1 260 | 2 000 | Associated Broadcasting Services Ltd, Argus Building, 290 La Trobe Street, Melbourne, Vic. 3000 | 131 |
| 3TR | Sale | 1 242 | 5 000 | Victorian Broadcasting Network Ltd, Lily Street, Bendigo, Vic. 3550 | 1291/4 |
| 3UL | Warragul | 531 | 5 000 | Associated Broadcasting Services Ltd, Argus Building, 290 La Trobe Street, Melbourne, Vic. 3000 | 126 |

| Call sign | Location of station | Frequency (kHz) | Power (watts) | Licensee and registered office | Hours of service per week (to neares quarter hour) |
|--------------|----------------------|--------------------|------------------|--|---|
| 3WM | Horsham | 1 089 | 5 000 | Cameron Broadcasting Services Pty Ltd, 77 McCallum Street, Swan Hill, Vic. 3585 | 126 |
| 3YB | Warrnambool | 882 | 2 000 | Associated Broadcasting Services Ltd, Argus Building, 290 La Trobe Street, Melbourne, Vic. 3000 | 124½ |
| | | | | QUEENSLAND (Metropolitan) | |
| 4BC | Brisbane | 1 116 | 5 000 | Commonwealth Broadcasting Corporation (Qld) Pty Ltd, 68 Queen Street, Brisbane, Qld 4000 | 168 |
| 4BH | Brisbane | 882 | 5 000 | Broadcasters (Aust.) Pty Ltd, 43 Adelaide Street, Brisbane, Qld 4000 | 168 |
| 4BK | Brisbane | 1 296 | 5 000 | Queensland Newspapers Pty Ltd, Campbell Street, Bowen Hills, Qld 4006 | 168 |
| 4IP | Brisbane | 1 008 | 5 000 | Broadcasting Station 4IP Pty Ltd, 27 Wharf Street, Brisbane, Qld 4000 | 168 |
| 4KQ | Brisbane | 693 | 5 000 | Labor Broadcasting Station Pty Ltd, Radio City, Pickers Building, Ross Street, Newstead, Qld 4006 | 168 |
| | | | | QUEENSLAND (Country) | |
| 4AK | Oakey | 1 242 | 2 000 | Queensland Newspapers Pty Ltd, Campbell Street, Bowen Hills, Old 4006 | 168 |
| 4AM | Atherton- Mareeba | 558 | 5 000 | Far Northern Radio (Tablelands) Pty Ltd, 160A Byrnes Street, Mareeba, Qld 4880 | 135 |
| 4AY | Ayr | 936 | 5 000 | Radio 4AY Pty Ltd, 12 The Strand, Townsville, Qld 4810 | 168 |
| 4BU | Bundaberg | 1 332 | 5 000 | Bundaberg Broadcasters Pty Ltd, 55 Woongarra Street, Bundaberg, Qld 4670 | 117½ |
| 4CA | Cairns | 846 | 5 000 | Amalgamated Wireless (A'asia) Ltd, 47 York Street, Sydney, NSW 2000 | 168 |
| 4CD | Gladstone | 927 | 5 000 | Capricorn Broadcasters Pty Ltd, Central Lane, Gladstone, Qld 4680 | 168 |
| 4GC | Charters Towers | 1 170 | 200 | Radio 4AY Pty Ltd, 12 The Strand, Townsville, Qld 4810 | 168 |
| 4GG | Gold Coast | 1 197 | 5 000 | Gold Coast Radio Broadcasting Co. Pty Ltd, Bundall Road, Surfers Paradise, Qld 42 17 | 168 |
| 4GR | Toowoomba | 864 | 2 000 | Gold Radio Service Pty Ltd, c/- Griffin & Ralph, 68 Queen Street, Brisbane, Qld 4000 | 168 |
| 4GY | Gympie | 558 | 5 000 | Gympie Noosa Broadcasters Pty Ltd, Smithfield Chambers, 75 Mary Street, Gympie, Qld 4570 | 168 |
| 4KZ | Innisfail- Tully | 531 | 5 000 | Coastal Broadcasters Pty Ltd, 42 Rankin Street, Innisfail, Qld 4860 | 132 |
| 4LG | Longreach | 1 098 | 2 000 | Central Queensland Broadcasting Corporation Pty Ltd, 118A Eagle Street, Longreach, Old 4730 | 96 |
| 4LM | Mount Isa | 1 368 | 2 000 | North Queensland Broadcasting Corporation Pty Ltd, 12 The Strand, Townsville, Qld 4810 | 132½ |
| 4MB | Maryborough | 1 161 | 2 000 | Maryborough Broadcasting Co. Pty Ltd, c/- Griffin and Ralph, 68 Queen Street, Brisbane, Qld 4000 | 121½ |
| 4MK | Mackay | 1 026 | 5 000 | Barrier Reef Broadcasting Pty Ltd, c/- G.E. Jones & Co., 41 Sydney Street, Mackay, Qld 4740 | 132 |
| 4NA | Nambour | 828 | 5 000 | Sunshine Coast Broadcasters Ltd, 33 Currie Street, Nambour, Qld 4560 | 132 |
| 4RO | Rockhampton | 981 | 2 000 | Rockhampton Broadcasting Co. Pty Ltd, c/- Griffin & Ralph, 68 Queen Street, Brisbane, Qld 4000 | 127½ |

| Call sign | Location of station | Frequency (kHz) | Power (watts) | Licensee and registered office | Hours of service per week (to neares quarter hour) |
|--------------|------------------------|--------------------|--------------------|---|---|
| 4SB | Kingaroy | 1 071 | 2 000 | South Burnett Broadcasting Co. Ltd, 28 Alford Street, Kingaroy, Qld 4610 | 118 |
| 4TO | Townsville | 774 | 2 000 | Amalgamated Wireless (A'asia) Ltd, 47 York Street, Sydney, NSW 2000 | 168 |
| 4VL | Charleville | 918 | D2 000 N1 000 } | | 117¾ |
| 4WK | Warwick | 963 | 5 000 | Amalgamated Marketing Pty Ltd, 213 Margaret Street, Toowoomba, Qld 4350 | 133 |
| 4ZR | Roma | 1 476 | D2 000 N1 000 } | Maranoa Broadcasting Co. Ltd, 35 McDowall Street, Roma, Qld 4455 | 123 |
| | | | S | OUTH AUSTRALIA (Metropolitan) | |
| 5 AA | Adelaide | 1 386 | 5 000 | Festival City Broadcasters Ltd, 35 Fullarton Road, Kent Town, SA 5067 | 168 |
| 5AD | Adelaide | 1 323 | 2 000 | The Advertiser Broadcasting Network Pty Ltd, 121 King William Street, Adelaide, SA 5000 | 168 |
| 5DN | Adelaide | 972 | 2 000 | Hume Broadcasters Pty Ltd, 201 Tynte Street, North Adelaide, SA 5006 | 168 |
| 5KA | Adelaide | 1 197 | 2 000 | 5KA Broadcasters Pty Ltd, 43 Franklin Street, Adelaide, SA 5000 | 168 |
| | | | S | OUTH AUSTRALIA (Country) | |
| 5AU | Port Augusta | 1 242 | 2 000 | 5AU Broadcasters Pty Ltd, 43 Franklin Street, Adelaide, SA 5000 | 168 |
| 5MU | Murray Bridge | 1 458 | D2 000 N1 000 } | Murray Bridge Broadcasting Co. Ltd, 26 Seventh Street, Murray Bridge, SA 5253 | 1291/2 |
| 5PI | Crystal Brook | 1 044 | 2 000 | The Advertiser Broadcasting Network Pty Ltd, 121 King William Street, Adelaide, SA 5000 | 168 |
| 5RM | Renmark | 801 | 2 000 | River Murray Broadcasters Pty Ltd, 43 Franklin Street, Adelaide, SA 5000 | 128 |
| 5SE | Mount Gambier | 1 296 | 2 000 | The Advertiser Broadcasting Network Pty Ltd, 121 King William Street, Adelaide, SA 5000 | 168 |
| | | · | WE | STERN AUSTRALIA (Metropolitan) | |
| 6IX | Perth | 1 080 | 2 000 | 6IX Radio Network Pty Ltd, Osborne Park Road, Tuart Hill, WA 6060 | 168 |
| 6KY | Perth | 1 206 | 2 000 | Swan Television and Radio Broadcasters Ltd, Hayes Avenue, Nollamara, WA 6061 | 168 |
| 6PM | Perth | 990 | 2 000 | Consolidated Broadcasting System (W.A.) Pty Ltd, 283 Rokeby Road, Subiaco, WA 6008 | 168 |
| 6PR | Perth | 882 | 2 000 | Western Broadcasting Services Pty Ltd, 340 Hay Street, Perth, WA 6000 | 168 |
| | | | WE | STERN AUSTRALIA (Country) | |
| 6AM | Northam | 864 | 2 000 | Consolidated Broadcasting System (W.A.) Pty Ltd, 283 Rokeby Road, Subiaco, WA 6008 | 168 |
| 6BY | Bridgetown | 900 | 2 000 | 6IX Radio Network Pty Ltd, Osborne Park Road, Tuart Hill, WA 6060 | 133 |
| 6CI | Collie | 1 134 | 2 000 | South Western Telecasters Ltd, 26 Spencer Street, Bunbury, WA 6230 | 131 |

| Call sign | Location of station | Frequency (kHz) | Power (watts) | Licensee and registered office | Hours of service per week (to nearest quarter hour) |
|--------------|------------------------------------|--------------------|------------------|---|--|
| 6GE | Geraldton | 1 008 | 2 000 | Great Northern Broadcasters Ltd, 283 Rokeby Road, Subiaco, WA 6008 | 117 |
| 6KA | Dampier/ Karratha/ Roebourne | 1 260 | 1 000 | Northwest Radio Pty Ltd, 131 Kennedy Street, South Hedland, WA 6722 | 117½ |
| 6KG | Kalgoorlie | 981 | 2 000 | Consolidated Broadcasting System (W.A.) Pty Ltd, 283 Rokeby Road, Subiaco, WA 6008 | 126 |
| 6MD | Merredin | 1 098 | 2 000 | Mid-Districts Radio Pty Ltd, Commonwealth Bank Building, Merredin, WA 6415 | 120½ |
| 6NA | Narrogin | 918 | 2 000 | South Western Telecasters Ltd, 26 Spencer Street, Bunbury, WA 6230 | 131 |
| 6NW | Port Hedland | 1 026 | 1 000 | Northwest Radio Pty Ltd, 131 Kennedy Street, South Hedland, WA 6722 | 117½ |
| 6TZ | Bunbury | 963 | 2 000 | South Western Telecasters Ltd, 26 Spencer Street, Bunbury, WA 6230 | 131 |
| 6VA | Albany | 783 | 2 000 | Albany Broadcasters Ltd, 171 York Street, Albany, WA 6330 | 133 |
| 6WB | Katanning | 1 071 | 2 000 | 6IX Radio Network Pty Ltd, Osborne Park Road, Tuart Hill, WA 6060 | 133 |
| | | | | TASMANIA (Metropolitan) | |
| 7НО | Hobart | 864 | 2 000 | Commercial Broadcasters Pty Ltd, 30 Davey Street, Hobart, Tas. 7000 | 168 |
| 7HT | Hobart | 1 080 | 2 000 | Henry Jones Limited, 20 Garden Street, South Yarra, Vic. 3141 | 168 |

(Note: Broadcast Operations Pty Ltd, 20 Garden Street, South Yarra, Vic., 3141, operates station 7HT under an agreement with the licensee to which the Tribunal has given its consent, under Section 89A of the Broadcasting and Television Act 1942).

| | | | | TASMANIA (Country) | |
|-----|---------------|-------|--------------------|---|-------------|
| 7AD | Devonport | 900 | D2 000 N1 000 } | Northern Tasmania Broadcasters Pty Ltd, 54 Cameron Street, Launceston, Tas. 7250 | 116½ |
| 7BU | Burnie | 558 | D2 000 N1 000 } | Burnie Broadcasting Service Pty Ltd, 54 Cameron Street, Launceston, Tas. 7250 | 116½ |
| 7EX | Launceston | 1 008 | 2 000 | 7EX Pty Ltd, 71 Paterson Street, Launceston, Tas. 7250 | 147 |
| 7LA | Launceston | 1 098 | 2 000 | Henry Jones Limited, 20 Garden Street, South Yarra, Vic. 3141 | 140 |
| | | | | outh Yarra, Vic., 3141, operates station 7LA under an agreement with the ection 89A of the Broadcasting and Television Act 1942). | he licensee |
| 7QT | Queenstown | 837 | 500 | West Coast Broadcasters Pty Ltd, 59 Cameron Street, Launceston, Tas. 7250 | 77 |
| 7SD | Scottsdale | 540. | 5 000 | North East Tasmanian Radio Broadcasters Pty Ltd, 54 Cameron Street, Launceston, Tas. 7250 | 116½ |
| | | т. | NOF | RTHERN TERRITORY | |
| 8DN | Darwin | 1 242 | 2 000 | Darwin Broadcasters Pty Ltd, c/- Fell & Starkey, 1st Floor, 30 Ainslie Avenue, Canberra, ACT 2600 | 137½ |
| 8HA | Alice Springs | 900 | 2 000 | Alice Springs Commercial Broadcasters Pty Ltd, 1st Floor, 12 Parsons Street, Alice Springs, NT 5750 | 128½ |

D — Day N — Night

⁺ A transmitter of power up to but not exceeding 250 watts may be used provided the c.m.f. of 80V maximum is not exceeded.

National broadcasting stations in operation on 30 June 1980

MEDIUM FREQUENCY SERVICES

| Call sign | Location of station | Frequency (kHz) | Power (watts) | Hours of service per week (to nearest quarter hour) |
|--------------|---|--------------------|------------------|--|
| | AUSTRALIAN CAPITAL TERR | ITORY | | |
| 2CN | Canberra | 1 440 | 2 000 | 168 |
| 2CY | Southern Tablelands Service (Canberra) | 846 | 10 000 | 133 |
| | NEW SOUTH WALES | | | |
| 2BL | Metropolitan | 702 | 50.000 | 122 |
| 2FC | Sydney Sydney | 702 576 | 50 000 50 000 | 133 133 |
| 2JJ | Sydney | 1 539 | 10 000 | 168 |
| | Regional | | | |
| 2AN | Armidale | 720 | 50 | 133 |
| 2BA | Far South Coast Service (Bega) | 810 | 10 000 | 133 |
| 2BY | Byrock | 657 | 10 000 | 133 |
| 2CO | Riverina and North-East Victoria Service (Albury) | 675 | 10 000 | 133 |
| 2CP | Cooma | 1 602 | 50 | 133 |
| 2CR | Western Districts Service (Orange) | 549 | 50 000 | 133 |
| 2GL | New England Service (Glen Innes) | 819 | 10 000 | 133 |
| 2KP | Mid-North Coast Service (Kempsey) | 684 | 10 000 | 133 |
| 2LG 2ML | Lithgow Murwillumbah | 1 485 | 200 | 133 |
| 2NA | Newcastle | 720 1 512 | 400 10 000 | 133 133 |
| 2NB | Broken Hill | 999 | 2 000 | 133 |
| 2NC | Newcastle | 1 233 | 10 000 | 168 |
| 2NR | Northern Rivers Service (Grafton) | 738 | 50 000 | 133 |
| 2NU | Northern Tablelands Service (Tamworth) | 648 | 10 000 | 133 |
| 2TR | Taree | 756 | 2 000 | 133 |
| 2UH | Muswellbrook | 1 044 | 1 000 | 133 |
| 2WA | Wilcannia | 1 584 | 100 | 133 |
| 2WN | Wollongong | 1 431 | 2 000 | 133 |
| | VICTORIA | | | |
| | Metropolitan | | | |
| 3AR | Melbourne | 621 | 50 000 | 133 |
| 3LO | Melbourne | 774 | 50 000 | 133 |
| 201 | Regional | 010 | 10.000 | 122 |
| 3GI 3MT | Gippsland Service (Sale) Omeo | 828 720 | 10 000 2 000 | 133 133 |
| 3MI 3WL | Omeo Warrnambool | 1 602 | 2000 | 133 |
| 3WV | Western Victoria Service (Horsham) | 594 | 50 000 | 133 |
| | QUEENSLAND Metropolitan | | | |
| 4QG | Brisbane | 792 | 10 000 | 133 |
| 4QR | Brisbane | 612 | 50 000 | 133 |

| Call sign | Location of station | Frequency (kHz) | Power (watts) | Hours of service per week (to nearest quarter hour) |
|---------------------------------|---|--------------------|---------------------|--|
| | Regional | | | |
| 4AT | Far North Queensland Service (Atherton) | 720 | 4 000 | 133 |
| 4GM | Gympie District Service (Gympie) | 1 566 | 200 | 133 |
| 4HU 4 JK | Hughenden Julia Creek | 1 485 | 50 10 000 | 133 |
| 4MI | Mount Isa | 567 1 080 | 200 | 133 133 |
| 4MS | Mossman | 639 | 1 000 | 133 |
| 4QA | Pioneer District Service (Mackay) | 756 | 2 000 | 133 |
| 4QB | Wide Bay District Service (Maryborough) | 855 | 10 000 | 133 |
| 4QD | Central Western Queensland Service (Emerald) | 1 548 | 50 000 | 133 |
| 4QL | Western Queensland Service (Longreach) | 540 | 10 000 | 133 |
| 4QN | Northern Queensland Service (Townsville) | 630 | 50 000 | 133 |
| 4QO 4QS | Upper Burnett Service (Eidsvold) | 855 | 10 000 | 133 |
| 4QS 4QW | Darling Downs Service (Toowoomba) South West Queensland Service (St George) | 747 | 10 000 10 000 | 133 |
| 4QY | Far North Queensland Service (Cairns) | 711 801 | 2 000 | 133 133 |
| 4RK | Central Queensland Service (Rockhampton) | 837 | 10 000 | 133 |
| 4SO | Southport | 1 593 | 200 | 133 |
| 4TI | Thursday Island | 1 062 | 2 000 | 133 |
| 4WP | Weipa | 1 044 | 500 | 133 |
| | SOUTH AUSTRALIA Metropolitan | | | |
| 5AN | Adelaide | 891 | 50 000 | 133 |
| 5CL | Adelaide | 729 | 50 000 | 133 |
| | Regional | | | |
| 5CK | Lower North Service (Port Pirie) | 639 | 10 000 | 133 |
| 5LC | Leigh Creek | 1 602 | 50 | 133 |
| SLN | Port Lincoln | 1 485 | 200 | 133 |
| MG MV | South-East Service (Mount Gambier) | 1 584 | 200 | 133 |
| 5PA | South Australian Upper Murray Service (Renmark) South-East Service (Naracoorte) | 1 593 1 161 | 2 000 10 000 | 133 |
| SSY | Streaky Bay | 693 | 2 000 | 133 133 |
| 5WM | Woomera | 1 584 | 50 | 133 |
| | WESTERN AUSTRALIA | | | |
| | Metropolitan | 720 | 50.000 | |
| 6WF | Perth | 720 | 50 000 | 133 |
| 6WN | Perth | 810 | 10 000 | 133 |
| | Regional | | | |
| 6AL | Western Australian Regional Service (Albany) | 630 | 400 | 133 |
| 6BE | Broome | 675 | 50 | 133 |
| 6BS | Busselton | 684 | 4 000 | 133 |
| 6CA | Carnarvon | 846 | 200 | 133 |
| 6DB | Derby | 873 | 2 000 | 133 |
| 6DL | Dalwallinu | 531 837 | 10 000 1 000 | 133 |
| SED SGF | Esperance Goldfields Regional Service (Kalgoorlie) | 648 | 2 000 | 133 133 |
| 6GN | Geraldton Regional Service (Geraldton) | 828 | 2 000 | 133 |
| 6KW | Kununurra | 756 | 100 | 133 |
| | Mt Newman | 567 | 100 | 133 |
| DIM IN | | 612 | 200 | 133 |
| | Western Australian Regional Service (Northam) | | | |
| 6NM | Port Hedland | 603 | 2 000 | 133 |
| 6MN 6NM 6PH 6PU 6TP | | | 2 000 100 100 | 133 133 133 |

| Call sign | Location of station | Frequency (kHz) | Power (watts) | Hours of service per week (to nearest quarter hour) |
|--------------|---|--------------------|-------------------|--|
| | WESTERN AUSTRALIA—continued | 1 | | |
| 6WA | Western Australian Regional Service (Wagin) | 558 | 50 000 | 133 |
| 6WH | Wyndham | 1 017 | 100 | 133 |
| 6XM | Exmouth | 1 188 | 2 000 | 133 |
| | TASMANIA | | | |
| | Metropolitan | | | |
| 7ZL | Hobart | 603 | 10 000 | 133 |
| 7ZR | Hobart | 936 | 10 000 | 133 |
| | Regional | | | |
| 7FG | Fingal | 1 161 | 1 000 | 133 |
| 7NT | North Tasmanian Service (Launceston) | 711 | 10 000 | 133 |
| 7QN | West Coast Service (Queenstown) | 630 | 400 | 133 |
| 7SH | St Helens | 1 584 | 100 | 133 |
| | NORTHERN TERRITORY | | | |
| 8AL | Alice Springs | 1 377 | 2 000 | 133 |
| 8DR | Darwin | 657 | 2 000 | 133 |
| 8GO | Gove | 990 | 500 | 133 |
| 8JB | Jabiru | 747 | 200 | 133 |
| 8KN | Katherine | 675 | 50 | 133 |
| 8TC | Tennant Creek | 684 | 1 000 | 133 |
| | HIGH FREQUENCY SERVICES | | | |
| VLH | Melbourne, Victoria | | 10 000 | 129 |
| VLI | Sydney, New South Wales | | 2 000 | 133 |
| VLM | Brisbane, Queensland | | 10 000 | 133 |
| VLQ | Brisbane, Queensland | | 10 000 | 133 |
| VLR | Melbourne, Victoria | | 10 000 | 131 |
| VLW | Perth, Western Australia (two services on two frequencies, with | (| (a) 10 000 | 133 |
| | a short overlap service on a third frequency) | | <i>b</i>) 50 000 | 133 |

 $\label{lem:frequencies} \textit{Frequencies of high frequency services} \textbf{—} \text{The frequencies on which these stations transmit are varied as required, to obtain optimum results.}$

National broadcasting stations in operation on 30 June 1980

FREQUENCY MODULATION SERVICES

| Call sign | Location of station | Frequency (MHz) | Power (kW.e.r.p.) and polarisation | Hours of service |
|--------------|---------------------|--------------------|------------------------------------|------------------------|
| 1 ABC-FM | Canberra | 101.9 | 50 Vert. | 166 |
| 2 ABC-FM | Sydney | 92.9 | 50 Hor. | 166 |
| | Newcastle | 106.1 | 50 Hor. | 166 |
| 3 ABC-FM | Melbourne | 105.7 | 50 Hor. | 166 |
| 5 ABC-FM | Adelaide | 92.1 | 50 Hor* | 166 |

^{*}Presently operating on 10 kW.e.r.p. pending installation of a high gain aerial.

Public broadcasting stations in operation on 30 June 1980

FREQUENCY MODULATION STATIONS

| Location | Call sign | Freq. (MHz) | Power(a) (kW) and polarisation | Licensee and registered office | Licence category | Weekly hours of service |
|--------------------|---------------------|----------------|-----------------------------------|---|---------------------|----------------------------------|
| | | | NEW SOUT | TH WALES | | |
| Sydney | 2CBA | 103.2 | 10 mixed Hor and Vert | Christian Broadcasting Association Ltd, 420 Lyons Rd, Five Dock, NSW 2046 | S | 168 |
| Sydney | 2MBS ^(b) | 102.5 | 10 Hor | Music Broadcasting Society of New South Wales Co-operative Ltd, 76 Chandos St, St Leonards, NSW 2065 | S | 168 |
| Sydney | 2SER | 107.5 | 1 Hor | Sydney Educational Broadcasting Ltd, NSW Institute of Technology, Broadway, Sydney, NSW 2007 | Е | 106 |
| Armidale | 2ARM ^(b) | 92.3 | 0.1 mixed Hor & Vert | Armidale Community Radio Co-op Ltd, Milton Building, University of New England, Armidale, NSW 2350 | С | 121 |
| Bathurst | 2MCE ^(b) | 92.3 | 1 Vert | Mitchell College of Advanced Education, Bathurst, NSW 2759 | С | 138 |
| Lismore | 2NCR(b) | 92.5 | 3 mixed Hor & Vert | Northern Rivers College of Advanced Education, Lismore, NSW 2480 | С | 114 |
| Newcastle | 2NUR ^(b) | 103.9 | 3 Hor | The University of Newcastle, Newcastle, NSW 2308 | С | 72¾ |
| Albury/ Wodonga | 2REM | 107.9 | 0.03 ^(e) circ | Community Radio Albury/Wodonga Co-op Society Ltd, C/- Lange, Stanton, Simpson & Co., 2nd Flr, Council Chambers, 533 Kiewa Street, Albury NSW 2640 | С | 136½ |
| | | | VICTO | NR I A | | |
| Melbourne | 3MBS(b) | 93.7 | 4 hor | Music Broadcasting Society of Victoria, 146 Cotham Road, Kew, Vic 3101 | S | 84 |
| Melbourne | 3PBS | 107.7 | 0.2 Hor | Progressive Broadcasting Service Co-op, 29 Fitzroy Street, St Kilda, Vic. 3182 | S | 951/2 |
| Melbourne | 3RRR ^(b) | 102.7 | 10 Hor | Triple R Broadcasters Ltd, 124A La Trobe St, Melbourne, Vic. 3000 | E | 148 |

| Location | Call sign | Freq. (MHz) | Power (kW) ^(a) and polarisation | Licensee and registered office | Licence category | weekly hours of service |
|-----------------------|---------------------|----------------|--|--|---------------------|----------------------------------|
| Churchill (Gippsland) | 3GCR(b) | 103.5 | 1 mixed Hor & Vert | Gippsland Community Radio Society Co-op Ltd, Gippsland Institute of Advanced Education, Switchback Rd, Churchill, Vic. 3842 | C | 591/2 |
| | | | QUEENS | SLAND | | |
| Brisbane | 4MBS | 103.3 | 0.3 Hor | • | | 881/2 |
| Brisbane | 4ZZZ ^(b) | 102.1 | 6 bearing 30° true 2.5 elsewhere Hor ^(d) | Creative Broadcasters Ltd, Union Building, Circular Drive, University of St Lucia, Qld 4068 | S | 156 |
| Toowoomba | 4DDB | 102.7 | 2 Hor | Darling Downs Broadcasting Society, Darling Downs Institute of Advanced Education, Baker St, Toowoomba, Qld 4350 | С | 71½ |
| | | | SOUTH AU | STRALIA | | |
| Adelaide | 5EBI | 102.3 | 2 Circ | Ethnic Broadcasters Inc., 24 Parker Street, Mile End, SA 5031 | S | 98 |
| Adelaide | 5MMM | 103.3 | 2 Circ | Progressive Music Broadcasting Assoc. Inc., 56 Magill Rd, Norwood, SA 5067 | S | 101 |
| | | | WESTERN A | USTRALIA | | |
| Perth | 6UVS(b) | 92.1 | 5 mixed Hor & Vert | Universities Radio Ltd, The University of Western Australia, Mounts Bay Rd, Nedlands, WA 6009 | S | 101 |
| Newman | 6NEW | 92.9 | 0.25 Hor | Newman Community Radio, Keedi Rd, Newman, WA 6753 | С | 168 |
| | | | TASMA | ANIA | | |
| Hobart | 7CAE ^(b) | 92.1 | 1 Hor | Council of Advanced Education, Tasmanian Council of Advanced Education, Plumer St, Newnham, Tas. 7250 | S | 77½ |
| Hobart | 7HFC | 103.3 | 105 Circ | Hope Foundation Communicators Inc., 47 Cross St, New Town, Tas. 7008 | S | 49 |

MEDIUM FREQUENCY STATIONS

| Location | Call sign | Freq. (kHz) | Power (watts) | Licensee and registered office | Licence category | Weekly hours of service |
|----------|--------------------|----------------|------------------|--|---------------------|----------------------------------|
| Canberra | 2XX ^(b) | 1008 | 300 | Campus Community Broadcasting Association Incorporated, Kingsley Street Hall, Kingsley Street, Acton, ACT 2601 | С | 130½ |
| Bourke | 2WEB | 576 | 2000 | WREB Co-op Ltd, Bourke High School, Tarcoon St, Bourke, NSW 2840 | E | 70 |
| Brisbane | 4EB | 1485 | 250 | Ethnic Broadcasting Association of Queensland Ltd, 167 Boundary Street, West End, Brisbane, Qld 4101 | S | 1231/2 |
| Adelaide | 5 UV (b) | 531 | 500 | The University of Adelaide, North Terrace, Adelaide, SA 5000 | E | 1071/4 |
| Perth | 6NR ^(b) | 927 | 1000 | Western Australian Institute of Technology, Hayman Rd, Bentley, WA 6102 | S | 901/2 |

⁽a) Effective radiated power
(b) Previously licensed as experimental stations under the Wireless Telegraphy Act 1905.
(c) Interim service.
(d) Not omni-directional aerial pattern.

Broadcasting stations established by the Special Broadcasting Service under the Broadcasting and Television Act 1942 in operation on 30 June 1980

MEDIUM FREQUENCY STATIONS

| Call sign | Location of station | Frequency (kHz) | Authorised power (watts) |
|-----------|---------------------|--------------------|--------------------------|
| 2EA | Sydney | 801 | 2000 d.a. ^(a) |
| 3EA | Melbourne | 1 224 | 5000 d.a. ^(a) |

⁽a) d.a. = directional aerial

The above stations were previously licensed as experimental stations under the Wireless Telegraphy Act 1905.

In addition, the Special Broadcasting Service operates medium frequency stations at Newcastle and Wollongong relaying the programs of 2EA. Details are as follows:

| Newcastle | 1 584 kHz | 100 watts — omnidirectional |
|------------|-----------|-----------------------------|
| Wollongong | 1 485 kHz | 100 watts — omnidirectional |

Commercial broadcasting translator stations in operation on 30 June 1980

MEDIUM FREQUENCY STATIONS

| Area served | Location | Call sign and area (parent station) | Frequency (kHz) | Power (watts) | Licensee |
|--------------------------------------|--------------------------------|-------------------------------------|--------------------|---------------|--|
| Bowral, Moss Vale, Mittagong, NSW | Burradoo Railway Station | 2ST Nowra | 1 215 | 350 | South Coast and Tablelands Broadcasting Pty Limited |
| Moruya, NSW | Broulee | 2BE Bega | 765 | 500 | Radio 2BE Pty Ltd |
| Penrith, NSW | Emu Plains | 2KA Katoomba | 1 476 | 250 | Transcontinental Broadcasting Corporation Ltd |
| Biloela, Qld | Biloela | 4CD Gladstone | 927 | 100 | Capricorn Broadcasters Pty Ltd |

Commercial television stations in operation on 30 June 1980

| Call sign and channel | Area | Location of transmitter ^(a) | | Frequencies (MHz) V-Vision S-Sound | Power (kW.e.r.p.) and polarisation V-Vision S-Sound | | r.p.) i ation ion | Licensee and registered office | Hours of service per week (to nearest quarter hour) |
|--------------------------------|----------------------------------|---|--------|---|---|------------|----------------------------|--|--|
| | | AUST | 'RA | LIAN CAPI | [TA] | - L Tef | RITO | PRY | |
| CTC-7 | Canberra | Black Mountain | V S | 182.2580 187.7576 | | 100 } | Vert. | Canberra Television Ltd, Aspinall Street, Watson, ACT 2602 | 1113/4 |
| | | | 1 | NEW SOUT Metrop | _ | | S | | |
| ATN-7 | Sydney | Artarmon | V S | 182.2500 187.7496 | | | Hor. | Amalgamated Television Services Pty Ltd, Television Centre, Epping, NSW 2121 | 103¼ |
| TCN-9 | Sydney | Willoughby | V S | 196.2500 201.7496 | V S | 100 } | Hor. | TCN Channel 9 Pty Ltd, 54–58 Park Street, Sydney, NSW 2000 | 168 |
| TEN-10 | Sydney | Artarmon | V S | 209.2500 214.7496 | V S | 100 } | Hor. | United Telecasters Sydney Ltd, cnr Epping and Pittwater Roads, North Ryde, NSW 2113 | 100 |
| | | | ľ | NEW SOUT | | ALES | S | | |
| BKN-7 | Broken Hill | Rocky Hill | V S | Coun 182.2500 187.7496 | V | 5 0.5 } | Vert. | Broken Hill Television Ltd, Rocky Hill, Broken Hill, NSW 2880 | 601/4 |
| CBN-8 | Central Tablelands | Mount Canobolas | V S | 189.2580 194.7576 | | 100 } | Vert. | Country Television Services Ltd, Memorial Place, Bathurst Road, Orange, NSW 2800 | 79 |
| CWN-6 | Central Western Slopes | Mount Cenn- Cruaich | V S | 175.2600 180.7596 | V S | 100 } | Vert. | Country Television Services Ltd, Memorial Place, Bathurst Road, Orange, NSW 2800 | 79 |
| ECN-8 | Manning River | Middle Brother | V S | 189.2500 194.7496 | V S | 100 } | Vert. | Television New England Ltd, Radio Centre, Calala, Tamworth, NSW 2340 | 85 |
| MTN-9 | Murrumbidgee Irrigation Areas | Mount Bingar | V S | 196.2400 201.7396 | V S | 100 } | Hor. | Henry Jones Limited, 20 Garden Street, South Yarra, Vic. 3141 | 80¾ |
| | | | | | | | | tation MTN-9 under an agreement wit casting and Television Act 1942.) | h the |
| NBN-3 | Newcastle Hunter River | Great Sugarloaf | V S | 86.2500 91.7496 | V | | | NBN Limited, Mosbri Crescent, Newcastle, NSW 2300 | 116¼ |
| NEN-9 | Upper Namoi | Mount Dowe | V S | 196.2400 201.7396 | V S | 100 } | Hor. | Television New England Ltd, Radio Centre, Calala, Tamworth, NSW 2340 | 85 |
| NRN-11 | Grafton- Kempsey | Mount Moombil | V S | 216.2600 221.7596 | V S | 100 } | Hor. | Northern Rivers Television Ltd, 9–11 Molesworth Street, Lismore, NSW 2480 | 831/2 |

| Call sign and channel | Area | Location of Transmitter(a) | | Frequencies (MHz) V-Vision S-Sound | Power (kW.e.r.p.) and polarisation V-Vision S-Sound | | Hours of service per week (to nearest quarter hour) |
|--------------------------------|---|---|--------|---|---|--|--|
| RTN-8 | Richmond- Tweed | Mount Nardi | V S | 189.2600 194.7596 | V 100 S 10 } Ho | or. Richmond-Tweed TV Ltd, 9-11 Molesworth Street, Lismore, NSW 2480 | 83½ |
| RVN-2 | South-Western Slopes and Eastern Riverina | Mount Ulandra | V S | 64.2400 69.7396 | V 100 S 10 } | or. Riverina & North East Victoria TV Ltd, 198–206 Lake Albert Road, Kooringal via Wagga Wagga, NSW 2650 | 82¾ |
| WIN-4 | Illawarra | Knight's Hill | V S | 95.2500 100.7496 | V 100 S 10 } | or. Television Wollongong Transmissions Ltd, Fort Drummond, Mount St Thomas, Wollongong NSW 2500 | 99 |
| | | | | VICTO | | | |
| ATV-10 | Melbourne | Mount | v | <i>Metropo</i> 209.2500 | V 100) Ho | or. Austarama Television Pty Ltd, | 127 |
| | | Dandenong | S | 214.7400 | S 10 } | cnr Springvale and Hawthorn Roads, Nunawading, Vic. 3131 | |
| GTV-9 | Melbourne | Mount Dandenong | V S | 196.2480 201.7476 | V 100 S 10 } Ho | or. General Television Corporation Pty Ltd, 22–46 Bendigo Street, Richmond, Vic. 3121 | 168 |
| HSV-7 | Melbourne | Mount Dandenong | V S | 182.2500 187.7496 | V 100 S 10 } Ho | or. Herald-Sun TV Pty Ltd, 44–74 Flinders Street, Melbourne, Vic. 3000 | 108¼ |
| | | | | VICTO | | | |
| AMV-4 | Upper Murray | Baranduda | v | Coun 95.2600 | ury V 100) Ho | or. Riverina & North East | 82¾ |
| | | Ranges | S | 100.7596 | S 10 } | Victoria TV Ltd, 198–206 Lake Albert Road, Kooringal via Wagga Wagga, NSW 2650 | |
| BCV-8 | Bendigo | Mount Alexander | V S | 189.2500 194.7496 | V 100 S 10 } Ve | rt. Victorian Broadcasting Network Ltd, Lily Street, Bendigo, Vic. 3550 | 941/4 |
| BTV-6 | Ballarat | Lookout Hill (near Mount Buangor) | V S | 175.2480 180.7476 | V 100 S 10 } Ho | or. Ballarat and Western Victoria Television Ltd, Walker Street, Ballarat, Vic. 3350 | 981/4 |
| GLV-8 | La Trobe Valley | Mount Tassie (near Callignee) | V S | 189.2600 194.7600 | V 100 S 10 } Ho | or. Victorian Broadcasting Network Ltd, Lily Street, Bendigo, Vic. 3550 | 941/4 |
| GMV-6 | Goulburn Valley | Mount Major | V S | 175.2560 180.7556 | V 100 S 10 } Ve | ert. Goulburn-Murray Television Ltd, 290 La Trobe Street, Melbourne, Vic. 3000 | 881/2 |
| STV-8 | Mildura | Yatpool | V S | 189.2700 194.7696 | V 100 S 10 } | or. Sunraysia Television Ltd, 18 Deakin Avenue, Mildura, Vic. 3500 | 95¾ |
| | | | | QUEENS Metrop | | | |
| BTQ-7 | Brisbane | Mount | v | <i>метгор</i> 182.2500 | οιτα η V 100 γ Ho | or. Brisbane TV Ltd, Sir Samuel | 108 |
| | | Coot-tha | S | 187.7496 | S 10 } | Griffith Drive, Mount Coot-tha, Qld 4066 | |
| QTQ-9 | Brisbane | Mount Coot-tha | V S | 196.2500 201.7496 | V 100 S 10 } Ho | or. Queensland Television Ltd, Leichhardt Chambers, 133 Leichhardt Street, Brisbane, Qld 4000 | 168 |

| Call sign and channel | Area | Location of transmitter(4) | j | Frequencies (MHz) V-Vision S-Sound | Power (kW.e.r.p.) s and polarisation V-Vision S-Sound | | Licensee and registered office | Hours of service per week (to nearest quarter hour) |
|--------------------------------|-----------------------|-------------------------------|--------|---|---|------------------|--|--|
| ***** | | 0 | UF | ENSLANI | —)— | -continued | | |
| TVQ-0 | Brisbane | Mount Coot-tha | V S | | | 100 Hor. | Universal Telecasters Qld Ltd, Sir Samuel Griffith Drive, Mount Coot-tha, Qld 4066 | 1151/4 |
| | | | | QUEENS Count | | ND | | |
| DDQ-10 | Darling Downs | Mount Mowbullan | v S | | V | 100 Hor. | Darling Downs TV Ltd, Video Avenue, Mount Lofty, Toowoomba, Old 4350 | 76½ |
| FNQ-10 | Cairns | Mount Bellenden-Ker | V S | 209.2500 214.7496 | V S | 100 Hor. | Far Northern Television Ltd, 12 The Strand, Townsville, Qld 4810 | 66 |
| ITQ-8 | Mount Isa | 2.4 km SE of Mount Isa | V S | 189.2500 194.7496 | | 0.5 0.05 Hor. | Mount Isa Television Pty Ltd, c/- W. T. Ockerby & Co., 6 West Street, Mount Isa, Qld 4825 | 48¾ |
| MVQ-6 | Mackay | Mount Blackwood | V S | 175.2500 180.7476 | | 100 Hor. | | 69 |
| RTQ-7 | Rockhampton | Mount Hopeful | V S | 182.2600 187.7596 | V S | 100 Hor. | Rockhampton Television Ltd, Dean Street, Rockhampton, Old 4700 | 71 |
| SDQ-4 | Southern Downs | Passchendaele Ridge | V S | 95.2400 100.7396 | V S | 100 Hor. | ` | 76½ |
| SEQ-8 | Wide Bay | Mount Goonaneman | V S | 189.2400 194.7396 | V S | 100 Yert | Wide Bay-Burnett Television Ltd, 187–189 Cambridge St, Maryborough, Qld 4650 | 72¼ |
| TNQ-7 | Townsville | Mount Stuart | V S | 182.2500 187.7496 | | 100 Hor. | Telecasters North Queensland Ltd, 12 The Strand, Townsville, Qld 4810 | 66 |
| | | | SO | OUTH AUS Metropo | 1 | | | |
| ADS-7 | Adelaide | Mount Lofty | V S | - | V | 100 Hor. | Television Broadcasters Ltd, 125 Strangways Terrace, North Adelaide, SA 5006 | 104½ |
| NWS-9 | Adelaide | Mount Lofty | | 196.2600 201.7596 | | 100 Hor. | | 110¼ |
| SAS-10 | Adelaide | Mount Lofty | V S | 209.2500 214.7496 | | 100 Hor. | South Australian Telecasters Ltd, 45-49 Park Terrace, Gilberton, SA 5081 | 113¼ |
| | | | SO | OUTH AUS Count | | RALIA | | |
| GTS-4 | Spencer Gulf North | The Bluff | V S | 95.2500 100.7496 | V S | 50 \ Vert. 5 | Spencer Gulf Telecasters Ltd, 76 Wandearah Road, Port Pirie, SA 5540 | 601/4 |
| RTS-5A | Renmark— Loxton | 4.0 km WSW of Loxton | V S | 138.2500 143.7496 | V S | 40 \ Vert. | Riverland Television Pty Ltd, Murray Bridge Road, Loxton, SA 5333 | 38 |

| Call sign and channel | Area | Location of transmitter(a) | | Frequencies (MHz) V-Vision S-Sound | | Pov (kW.e an polari V–Vi S–So | e.r.p.) id sation ision | Licensee and registered office | Hours of service per week to nearest quarter hour) |
|--------------------------------|---------------------------|---|--------|---|--------|--|----------------------------------|---|---|
| SES-8 | South East | Mount Burr | v S | 189.2600 194.7596 | | 100 | Hor. | South East Telecasters Ltd, 51 John Watson Drive, Mount Gambier, SA 5290 | 491/2 |
| | | | WE | STERN AU Metropo | | | IA | | |
| STW-9 | Perth | Bickley | V S | 196.2500 201.7496 | V | | | Swan Television and Radio Broadcasters Ltd, Hayes Avenue, Tuart Hill, WA 6060 | 116¼ |
| TVW-7 | Perth | Bickley | V S | 182.2500 187.7496 | | 100 | Hor. | TVW Limited, Osborne Park Road, Tuart Hill, WA 6060 | 117½ |
| | | | WE | STERN AU | | RAL | IA | | |
| BTW-3 | Bunbury | Mount Lennard | v S | 86.2400 91.7396 | V S | ⁵⁰ ₅ } | Hor. | South Western Telecasters Ltd, 26 Spencer Street, Bunbury, WA 6230 | 621/4 |
| GSW-9 | Southern Agricultural | Mount Barker | V S | 196.2400 201.7396 | V S | 50 } | | South Western Telecasters Ltd, 26 Spencer Street, Bunbury, WA 6230 | 621/4 |
| GTW-11 | Geraldton | 9.7 km NE of Geraldton | V S | 216.2500 221.7496 | | 18 | Hor. | Geraldton Telecasters Pty Ltd, Fifth Street, Wonthella, WA 6520 | 391/2 |
| VEW-8 | Kalgoorlie | 6.4 km NW of Kalgoorlie | V S | 189.2500 194.7496 | V S | 8 0.8 | Hor. | Mid-Western Television Pty Ltd, 2 Killarney Street, Kalgoorlie, WA 6430 | 38 |
| | | • | | TASMA | | | | • | |
| TVT-6 | Hobart | Mount Wellington | V S | <i>Metropo</i> 175.2580 180.7576 | V | | Hor. | Tasmanian Television Ltd, 52 Newtown Road, Newtown, Tas. 7008 | 97 |
| | | | | TASMA Count | | A | | | |
| TNT-9 | North Eastern Tasmania | Mount Barrow | V S | 196.2380 201.7376 | | 100 } | Hor. | Northern Television (TNT-9) Pty Ltd, 71-75 Paterson Street, Launceston, Tas. 7250 | 99 |
| | | N | IOR | THERN T | ER! | RITO | RY | | |
| NTD-8 | Darwin | Blake Street (near Botanic Gardens) | V | 189.2500 194.7476 | y S | | Hor. | Territory Television Pty Ltd, c/- Mr J.R. Withnall, Barrister and Solicitor, Room 216, Jape Arcade, 26 Cavenagh Street, Darwin NT 5790 | 421/4 |

⁽a) Distances shown are approximate.

National television stations in operation on 30 June 1980

| Call sign and channel | Area | Location of transmitter(a) | | Frequencies (MHz) V-Vision S-Sound | | Powe (kW.e. and polarisa V–Vis S–Sou | r.p.) l ation ion | Hours of service per week (to neares quarter hour) |
|--------------------------------|--|--|---------------|---|-------------|---|--|---|
| | | | ODV | | | | | |
| ABC-3 | Canberra | STRALIAN CAPITAL TERRITO Black Mountain | ORY V S | 86.2400 91.7396 | V S | 100 10 | \\ \ \ \ \ \ \ \ \ \ \ \ \ \ \ \ \ \ \ | 92 |
| | | NEW SOUTH WALES Metropolitan | | | | * | | |
| ABN-2 | Sydney | Gore Hill | V S | 64.2500 69.7496 | V S | 100 10 | }Hor. | 92 |
| | | NEW SOUTH WALES Country | | | | | | |
| ABCN-1 | Central Tablelands | Mount Canobolas | V | | V | | \Vert. | 92 |
| ABDN-2 | Grafton-Kempsey | Mount Moombil | S V | | S V | 10 100 | }Hor. | 92 |
| ABGN-7 | Murrumbidgee Irrigation | Mount Bingar | S V | | S V | | } }Hor. | 92 |
| ABHN-5A | Areas Newcastle-Hunter River | Great Sugarloaf | S V | 187.7396 138.2760 | S V S | | } }Hor. | 92 |
| ABLN-2 | Broken Hill | Rocky Hill | S V | 143.7756 64.2500 | V | 10 5 | Vert. | 851/2 |
| ABMIN-10 | Mungindi | 2.8 km SE of Mungindi | S V | 69.7496 | S V | | Hor.(b) | 92 |
| ABMN-0 | South-Western Slopes and | Mount Ulandra | S V S | 214.7496 46.2400 | V S | 0.005 100 10 | }Hor. | 92 |
| ABQN-5 | Eastern Riverina Central Western Slopes | Mount Cenn-Cruaich | V | 51.7396 102.2400 | V S | | Vert. | 92 |
| ABRN-6 | Richmond-Tweed | Mount Nardi | S V | | V | 100 | }Hor. | 92 |
| ABSN-8 | Bega-Cooma | Brown Mountain | S V | 180.7596 189.2400 | S V | 10 100 | Vert. | 92 |
| ABTN-1 | Manning River | Middle Brother | S V | 194.7396 57.2500 | S V | 10 100 | Vert. | 92 |
| ABUN-7 | Upper Namoi | Mount Dowe | S V | 62.7496 182.2400 | S V | 10 100 |) }Hor. | 92 |
| ABWN-5A | Illawarra | Knight's Hill | S V S | 187.7396 138.2500 143.7496 | S V S | 10 100 10 | Hor. | 92 |
| | | VICTORIA Metropolitan | | | | | | |
| ABV-2 | Melbourne | Mount Dandenong | V S | 64.2500 69.7496 | v S | 100 10 | }Hor. | 89 |

| Call sign and channel | Area | Location of transmitter(a) | | Frequencies (MHz) V–Vision S–Sound | | Power (kW.e.r.p.) and polarisation V-Vision S-Sound | Hours of service per week (to nearest quarter hour) |
|--------------------------------|-----------------|---|--------|---|--------|---|--|
| | | | | | | | |
| | | VICTORIA Country | | | | | |
| ABAV-1 | Upper Murray | Baranduda Ranges | V | 57.2500 | V | , | 89 |
| ABEV-1 | Bendigo | Mount Alexander | S V | 62.7496 57.2600 | S V | 10) 100 ₎ Vert. | 89 |
| ABGV-3 | Goulburn Valley | Mount Major | S V | 62.7596 86.2300 | S V | 10 ∫ 100) Vert. | 89 |
| | • | - | S V | 91.7296 | S V | 10} | 89 |
| ABLV-4 | La Trobe Valley | Mount Tassie (near Callignee) | Ş | 95.2400 100.7396 | Š | 100 Hor. 10 | 69 |
| ABMV-4 | Mildura | Yatpool | V S | 95.2700 100.7696 | V S | 100 Hor. 10 | 89 |
| ABRV-3 | Ballarat | Lookout Hill (near Mount Buangor) | V S | 86.2380 91.7376 | V S | 100 ₁₀ Hor. | 89 |
| ABSV-2 | Murray Valley | Goschen | V | 64.2600 | V | 100 Vert. | 89 |
| | | QUEENSLAND Metropolitan | S | 69.7596 | S | 10 \$ | |
| ABQ-2 | Brisbane | Mount Coot-Tha | v S | 64.2400 69.7396 | V S | 100 ₁₀ Hor. | 821/2 |
| | | Country | | | | | |
| ABAAQ-11 | Augathella | 1.1 kms S of town | V S | 216.2500 221.7496 | V S | - (| 821/2 |
| ABAQ-8 | Alpha | 4.0 km N of town | V S | 189.2500 194.7496 | V S | 0.01 Hor. 0.001 | 821/2 |
| ABBQ-10 | Barcaldine | 4.2 km NW of town | V | 209.2500 | V | 0.01 Hor. | 821/2 |
| ABBLQ-9 | Blackall | 3.2 km ESE of town | S V | 214.7496 196.2500 | S V | | 821/2 |
| ABCAQ-10 | Cunnamulla | 2.4 km N of town | S V | 201.7496 209.2500 | S V | 0.001 \$ 0.01) Hor. | 821/2 |
| ABCEQ-9 | Charleville | 11.4 km E of town | S V | 214.7496 196.2500 | S V | 0.001} | |
| , | | | S | 201.7496 | S | 0.025} | |
| ABCLQ-7 | Cloncurry | Cloncurry Microwave Repeater Station | V S | 182.2400 187.7396 | V S | ${0.1 \atop 0.01}$ Hor. | 821/2 |
| ABCTQ-10 | Clermont | 3.2 km S of town | V S | 209.2500 214.7496 | V S | | 82½ |
| ABDIQ-7 | Dirranbandi | 4.0 km NE of town | V S | 182.2500 187.7496 | V S | 0.01 Vert. | 821/2 |
| ABDQ-3 | Darling Downs | Mount Mowbullan | V | 86.2520 | V | 100 ₁ Hor. | 821/2 |
| ABEQ-11 | Emerald | 'Emerald Downs' 5.6 km | S V | 91.7516 216.2500 | S V | | 821/2 |
| ABGQ-6 | Goondiwindi | N of town 4.8 km NE of town | S V | 221.7496 175.2500 | S V | 0.0125) 0.25)Hor. ^(b) |) 82½ |
| ABHQ-9 | Hughenden | Hughenden Microwave | S V | 180.7496 196.2600 | S V | 0.025} | 821/2 |
| | | Repeater Station | S | 201.7596 | S | 0.01 🕽 | |
| ABIQ-6 | Mount Isa | 2.4 km SE of town | V S | 175.2600 180.7596 | V S | 0.5 0.05 Hor. | 821/2 |
| ABJQ-10 | Julia Creek | Julie Creek Microwave Repeater Station | V S | 209.2600 214.7596 | V S | $_{0.01}^{0.1}$ Hor. | 821/2 |

| Call sign and channel | Area | Location of transmitter(a) | | Frequencies (MHz) V–Vision S–Sound | | Power (kW.e.r.p.) and polarisation V-Vision S-Sound | Hours of service per week (to nearest quarter hour) |
|--------------------------------|--------------------|---|--------|---|--------|---|--|
| | | QUEENSLAND—continued | | | | | |
| ABLQ-6 | Longreach | 10.0 km E of town | V S | 175.2500 180.7496 | v S | 0.650 Hor.(b) | 821/2 |
| ABMQ-4 | Mackay | Mount Blackwood | V S | 95.2500 100.7496 | V S | 100 Hor. | 821/2 |
| ABMKQ-9 | Mary Kathleen | Mary Kathleen Microwave Repeater Station | V S | 196.2500 201.7496 | V S | 0.05 Hor.(b) | 821/2 |
| ABMLQ-6 | Mitchell | Mitchell Escarpment 15.2 km ESE of town | V S | 175.2500 180.7496 | V S | 0.1)Hor. 0.01 | 821/2 |
| ABMNQ-7 | Morven | 10.1 km S of town | V S | 182.2500 187.7496 | V S | 0.05)Hor. 0.005 | 821/2 |
| ABMSQ-9 | Miles | 'Miles Hill' 8.0 km E of town | V S | 196.2500 201.7496 | V S | 0.1) Vert. 0.016 | 821/2 |
| ABNQ-9 | Cairns | Mount Bellenden-Ker | V S | 196.2400 201.7396 | V S | | 821/2 |
| ABRAQ-7 | Roma | 'Timbury Hills' 4.0 km E of town | V S | 182.2500 187.7496 | V S | | 821/2 |
| ABRQ-3 | Rockhampton | Mount Hopeful | V S | 86.2600 91.7596 | V S | 100 Hor. | 821/2 |
| ABRDQ-6 | Richmond | Richmond Microwave Repeater Station | V S | 175.2400 180.7396 | V S | 0.1 Hor. 0.01 | 821/2 |
| ABSEQ-9 | Springsure | 3.2 km N of town | V S | 196.2500 201.7496 | V S | 0.01) 0.001) 0.001 | 821/2 |
| ABSGQ-8 | St George | 5.6 km NNW of town | V S | 189.2500 194.7496 | V | | 821/2 |
| ABSQ-1 | Southern Downs | Passchendaele Ridge | V S | 57.2600 62.7596 | V S | 100 Hor. | 821/2 |
| ABTQ-3 | Townsville | Mount Stuart | V S | 87.2700 92.7696 | V S | 100 Hor. | 821/2 |
| ABWNQ-8 | Winton | 'Rangelands' 16.0 km N of town | V S | 189.2500 194.7496 | V S | 1.0 Hor.(b) | 821/2 |
| ABWQ-6 | Wide Bay | Mount Goonaneman | V S | 175.2400 180.7396 | V S | 100 Vert. | 821/2 |
| | | SOUTH AUSTRALIA Metropolitan | | | | | |
| ABS-2 | Adelaide | Mount Lofty | V S | 64.2600 69.7596 | V S | 100 }Hor. | 851/2 |
| • | | SOUTH AUSTRALIA Country | | | | | |
| ABCS-7 | Ceduna | Thevenard | V S | 182.2500 187.7496 | V S | | 851/2 |
| ABGS-1 | South East | Mount Burr | V S | 57.2500 62.7496 | V S | 100 Hor. | 851/2 |
| ABLCS-9† | Leigh Creek | Leigh Creek Township | V S | 196.2500 201.7496 | V S | 0.04)Hor. | 491/4 |
| ABNS-1 | Spencer Gulf North | The Bluff | V S | 57.2500 62.7496 | V S | 100 Vert. | 851/2 |
| ABRS-3 | Central East | 4.0 km WSW of Loxton | V S | 86.2480 91.7496 | V S | Vert. | 851/2 |
| ABWS-7 | Woomera | 1.6 km NW of Woomera | V S | 182.2500 187.7496 | V | | 851/2 |

| Call sign | | - | Frequencies (MHz) | Power (kW.e.r.p.) and polarisation | Hours of service per week |
|----------------|--------------------------|--|--------------------------|---|---------------------------------|
| and channel | 4*00 | T | V-Vision | V-Vision | (to neares) |
| | Area | Location of transmitter(a) | S-Sound | S-Sound | hour) |
| | | WESTERN AUSTRALIA Metropolitan | | | |
| ABW-2 | Perth | Bickley | V 64.2500 S 69.7496 | V 100 }Hor. S 10 | 83¾ |
| | | WESTERN AUSTRALIA Country | | | |
| ABAW-2 | Southern Agricultural | Mount Barker | V 64.2400 S 69.7396 | V 100 Vert. S 10 | 84¼ |
| ABCW-5A | Central Agricultural | Mawson Trig | V 138.2500 S 143.7496 | V 100 Hor. | 841/4 |
| ABCMW-8 | Morawa | Billeranga Hills 16.8 km SW of Morawa | V 189.2600 S 194.7596 | V 10 Hor.(b) | 841/4 |
| ABCNW-7 | Carnarvon | Robinson Street, adjacent to Long Line Equipment Building | V 182.2500 S 187.7496 | V 0.1 Hor. | 841/4 |
| ABDW-10 | Dampier | Radio Telephone Site, Kangaroo Hill, 1.6 km E of town | V 209.2500 S 214.7496 | V 0.02 S 0.002 }Hor.(b) | 841/4 |
| ABEW-10 | Esperance | Microwave Terminal, Wire- less Hill, 1.6 km S of town | V 209.2400 S 214.7396 | V 1.0 S 0.1 Hor.(b) | 841/4 |
| ABGW-6 | Geraldton | 9.7 km NE of Geraldton | V 175.2400 S 180.7396 | $\left\{ \begin{array}{cc} V & 10 \\ S & 1 \end{array} \right\}$ Hor. | 841/4 |
| ABKAW-7 | Karratha | 0.8 km S of town | V 182.2500 S 187.7496 | V 0.025 S 0.0025 }Hor. | 841/4 |
| ABKW-6 | Kalgoorlie | 6.4 km NW of Kalgoorlie | V 175.2500 S 180.7496 | $\begin{pmatrix} V & 8 \\ S & 0.8 \end{pmatrix}$ Hor. | 841/4 |
| ABMW-10 | Moora | Quarrell Range 14.4 km E of town | V 209.2500 S 214.7496 | $\begin{pmatrix} V & 10 \\ S & 1 \end{pmatrix}$ Hor. (b) | 841/4 |
| ABNW-7 | Norseman | Norseman Microwave Repeater Station | V 182.2400 S 187.7396 | V 0.05 S 0.005 Hor.(b) | 841/4 |
| ABPHW-7 | Port Hedland | 6.4 km S of Finucane Island | V 182.2500 S 187.7496 | V 0.34 S 0.034 }Hor. | 841/4 |
| ABRBW-9 | Roebourne | Radio Telephone Site on Mount Welcome 0.8 km W of town | V 196.2500 S 201.7496 | V 1.0 S 0.1 Hor.(b) | 84¼ |
| ABSW-5 | Bunbury | Mount Lennard | V 102.2500 S 107.7496 | V 100. S 10 }Hor. | 841/4 |
| ABSBW-9 | Southern Cross-Bullfinch | Ghooli Microwave Repeater Station, 17.6 km ESE of Southern Cross | V 196.2600 S 201.7596 | V 1.0 Hor.(b) | 841/4 |
| | | TASMANIA Metropolitan | | | |
| ABT-2 | Hobart | Mount Wellington | V 64.2400 S 69.7396 | V 100 Hor. 9 | 01/4 |
| | | TASMANIA Country | | | |
| ABKT-11 | King Island | Gentle Annie Hill | V 216.2400 S 221.7396 | V 2 Hor.(b) | 90% |
| ABNT-3 | North Eastern Tasmania | Mount Barrow | V 86.2000 S 91.6996 | V 100 Hor. | 90¼ |

| Call sign and channel | Area | Location of transmitter(a) | Frequencies (MHz) V–Vision S–Sound | Power (kW. e.r.p.) and polarisation V-Vision S-Sound | Hours of service per week (to nearest quarter hour) |
|--------------------------------|---------------|--|---|--|---|
| | | NORTHERN TERRITORY | | | |
| ABD-6 | Darwin | Blake Street (near Botanic Gardens) | V 175.2500 S 180.7496 | $\begin{pmatrix} V & 10 \\ S & 1 \end{pmatrix}$ Hor. | 821/2 |
| ABAD-7 | Alice Springs | Heavitree Gap, approx. 3.2 km SSW of Alice Springs | V 182.2500 S 187.7496 | V 0.1 S 0.01 }Hor.(b) | 521/2 |
| ABKD-7 | Katherine | Microwave Site 2.7 km ESE of town | V 182.2500 S 187.7496 | V 0.03 S 0.003 }Hor.(b) | 821/2 |
| ABTD-9 | Tennant Creek | Microwave Site 3.6 km E of town | V 196.2500 S 201.7496 | ${\scriptsize \begin{array}{c} V & 0.1 \\ S & 0.01 \end{array}} {\scriptsize \begin{array}{c} Hor.^{(b)} \end{array}}$ | 821/2 |

⁽a) Distances shown are approximate
(b) e.r.p. in direction of maximum radiation

Commercial television translator stations in operation on 30 June 1980

| Area served | Location(a) | Call sign and area (parent station) | Input channel | Output channel | Power and pola | | Licensee |
|------------------------|--|--|---|-------------------|----------------|----------|---|
| | | AUSTRALIA | N CAPITAL | TERRITO | RY | | |
| Tuggeranong | Mount Taylor | CTC Canberra | 7 | 10 | | Vert.(b) | Canberra Television Ltd |
| | | NEV | v south w | ALES | | | |
| Armidale | 2.5 km SSW of Armidale | NEN Upper Namoi | 9 | 10 | 50 | Hor.(b) | Television New England Ltd |
| Ashford | 2.4 km E of Ashford | NEN Upper Namoi | 9 | 10 | 2.5 | Vert(b) | Television New England Ltd |
| Bateman's Bay-Moruy | Mount a Wandera | WIN Illawarra | 4 | 11 | 50 | Hor. | Television Wollongong Transmissions Ltd |
| Bathurst | Radio Tele- phone Site, Mount Pano rama | CBN Central Tablelands | 8 | 11 | 200 | Vert.(b) | Country Television Services Ltd |
| Bega | Mount Mumbulla | WIN Illawarra | (via (via Bateman's Bay- Moruya Trans- lator) | 6 | 100 | Hor. | Television Wollongong Transmissions Ltd |
| Bonalbo | Brown's Hill | RTN Richmond– Tweed | 8 | 5 | 1 | Vert. | Richmond-Tweed TV Ltd |
| Cobar | Fort Bourke Hill | CWN Central West- ern Slopes | 6(c) | 10 | 50 | Vert. | Country Television Services Ltd |
| Cooma | Mount Roberts | CTC Canberra | 7 | 10 | 1 000 | Vert. | Canberra Television Ltd |
| Deniliquin | 9.6 km SE of Deniliquin | GMV Goul- burn Valley | 6 | 10 | 1 000 | Vert.(b) | Goulburn–Murray Television Ltd |
| Eden | Bimmil ⁻ Trig | WIN Illawarra | 6 (via Bega Trans- lator) | 3 | 50 | Hor.(b) | Television Wollongong Transmissions Ltd |
| Glen Innes | Merdon's Hill | NEN Upper Namoi | 9 | 3 | 5 | Hor. | Television New England Ltd |
| Gloucester | Kia-Ora Look- out 4.0 km N of town | ECN Manning River | 8 | 11 | 200 | Hor.(b) | Television New England Ltd |
| Goulburn | Mount Gray | CTC Canberra | 7 | 10 | 50 | Vert. | Canberra Television Ltd |
| Hay | 15.3 km ENE of Hay | MTN Murrumbidgee Irrigation Areas | 9 | 5 A | | Hor.(b) | Henry Jones Ltd |
| Inverell | 'Hillview'-2.4 km ENE of Inverell | NEN Upper Namoi | 9 | 10 | 10 | Hor. | Television New England Ltd |

| Area served | Location(a) | Call sign and area (parent station) | Input channel | Output channel | | (watts) arisation | Licensee |
|-------------------------|--|--|---|---------------------------------|-------|----------------------|---|
| | | NEW SOU | TH WALES | —continued | | | |
| Jerilderie | 5.6 km W of Jerilderie | GMV Goulburn Valley | 6 | 8 | 150 | Hor.(b) | Goulburn-Murray Television Ltd |
| Kandos– Rylstone | Mount Cumber-Melon | CBN Central Tablelands | 8 | 10 | 5 | Vert. | Country Television Services Ltd |
| Khancoban | 0.5 km W of Khancoban | AMV Upper Murray | 10 (via Mt Elliot Trans- lator) | 7 | 20 | Hor.(b) | Riverina & North East Victoria TV Ltd |
| Kyogle | Geneva Hill | RTN Richmond- Tweed | 8 | 5 | 1 | Vert. | Richmond-Tweed TV Ltd |
| Lithgow | Reservoir Hill | CBN Central Tablelands | 8 | 6 modi- fied —1000 kHz | 5 | Vert. | Country Television Services Ltd |
| Merriwa | Banderra Downs Homestead, Merriwa | NBN Newcastle- Hunter River | 3 (via UHF Link) | 10 | 50 | Vert(d) | NBN Limited |
| Mudgee | 3.2 km SW of Mudgee | CWN Central West- ern Slopes | 6 | 9 | - 1 | Vert. | Country Television Services Ltd |
| Murrurundi | Mount Helen adjacent to ATC R/T site | NBN Newcastle- Hunter River | 3 (via UHF link) | 1 | 50 | Hor.(b) | NBN Limited |
| Murwillum- bah | May's Hill | RTN Richmond- Tweed | 8 | 5 | 5 | Hor. | Richmond-Tweed TV Ltd |
| Portland- Wallerawar | Garland's Hill ng 6.0 km SSW of Portland | CBN Central Tablelands | 8 | 4 | 50 | Hor. | Country Television Services Ltd |
| Quirindi | 'Who'd a thought it Lookout 1.6 km W of Quirindi T | Upper Namoi | 9 | 11 | 500 | Hor.(b) | Television New England Ltd |
| Tamworth | Bald Hill | NEN Upper Namoi | 9 (via UHF link) | 0 | 1 000 | Hor.(b) | Television New England Ltd |
| Upper Hunter | 'The Lookout' 10.4 km WNW of Aberdeen | NBN Newcastle- Hunter River | 3 | 10 | 1 500 | Hor.(b) | NBN Limited |
| Walcha | Clive Blakes Hill, 4 km NE of Walcha | | 9 | . 1 | 100 | Hor.(b) | Television New England Ltd |
| Wollongong | Broker's Nose | WIN Illawarra | 4(e) | 3 | 200 | Hor. | Television Wollon- gong Trans- missions Ltd |
| Young | Iandra Street, Young | RVN South Western Slopes and Eastern Riverina | 2 | 6 | 50 | Hor. ^(b) | Riverina & North East Victoria TV Ltd |

| Area served | Location(a) | Call sign and area (parent station) | Input channel | Output channel | | (watts) arisation | Licensee |
|----------------------------|---|--|---|-------------------|-------|---|--|
| | | , | VICTORIA | L | | | |
| Alexandra | Burgess Road, 5 km north- west of Yarck | GMV Goulburn Valley | 6 | • 11 | 1 000 | Hor.(b) | Goulburn-Murray Television Ltd |
| Bright | Eagle Peak | AMV Upper Murray | 4 | 11 | 2.5 | Hor. | Riverina & North East Victoria TV Ltd |
| Corryong Khancoban | Mount Elliot | AMV Upper Murray | 4 | 10 | 100 | Hor.(b) | Riverina & North East Victoria TV Ltd |
| Eildon | Near Wight- man's Hill | GMV Goulburn Valley | 11 (via Alex- andra Trans- lator) | . 3 | 5 | Hor. | Goulburn-Murray Television Ltd |
| Foster- Toora | North Foster, adjacent to A.T.C. R/T Site | GLV La Trobe Valley | 8 | 6 | 250 | Hor.(b) | Victorian Broadcasting Network Ltd |
| Lakes Entrance | Part of Crown Allotment 45, Ocean View Parade, Lakes Entrance | GLV La Trobe Valley | 8 (via UHF link) | 11 | 100 | Hor.(b) | Victorian Broadcasting Network Ltd |
| Myrtleford | Tower Hill | AMV Upper Murray | 4 . (via UHF link) | 9 | 10 | Hor. | Riverina & North East Victoria TV Ltd |
| Nhill | Mount Lawloit | BTV Ballarat | 6 (via UHF link) | 7 · | 500 | Vert. | Ballarat and Wes- tern Victoria . Television Ltd |
| Orbost | Mount Nowa | GLV La Trobe Valley | 10 (via UHF link) | 7 | | Vert. ^(b) Hor. ^(b) | Victorian Broadcasting Network Ltd |
| Portland | Mount Clay | BTV Ballarat | 6 (via UHF link) | 11 | 500 | Hor. | Ballarat and Wes- tern Victoria Television Ltd |
| Swan Hill | Goschen | BCV Bendigo | 8 (via UHF link) | 11 | 1 000 | Vert. | Victorian Broad- casting Network Ltd |
| Warrnambool- Port Fairy | Tower Hill | BTV Ballarat | 6 | 9 | 500 | Vert. | Ballarat and Wes- tern Victoria Television Ltd |
| | | Ç | UEENSLAN | ND | | | |
| Babinda | R/T Site | FNQ Cairns | 10 | 6 | 300 | Vert.(b) | Far Northern Television Ltd |
| Blackwater Bluff | Cutlers Hill | RTQ Rockhampton | .7 | 10 | 5 | Hor. | Utah Development Company |
| Bowen | Seacom Site- Sprole Castle | TNQ Townsville | 7 (via UHF link) | 1 | 100 | Hor. | Telecasters North Queensland Ltd |
| Cardstone Village | 3.2 km E of Cardstone Village | TNQ Townsville | 7 | 5 | 3 | Vert.(b) | Queensland Electricity Generating Board |
| Collinsville | 0.8 km ESE of Mount Devlin Trig | MVQ Mackay | 6 | 11 | 5 | Hor. | Mackay Television Ltd |

| Area served | Location(a) | Call sign and area (parent station) | Input channel | Output channel | | (watts) arisation | Licensee |
|-----------------------------|--|-------------------------------------|---|-------------------|-------|------------------------------|-------------------------------------|
| | | OUEE | NSLAND—a | ontinued | | | |
| Cracow | Golden Plateau | RTQ Rockhampton | 7 | 5 | 1 | Hor. | Banana Shire Council |
| Dysart | Denham Range | MVQ Mackay | 11 (via Moran- bah- Goony- ella Trans- lator) | 6 | 250 | Vert.(b) | Utah Development Company |
| Gladstone | Maunalor Hill | RTQ Rockhampton | 7 | 10 | 10 | Hor. | Rockhampton Television Ltd |
| Gordonvale | 4QY National Radio Station Site, 5 km N of Gordonvale | FNQ Cairns | 10 | 2 | 500 | Hor.(b) | Far Northern Television Ltd |
| Gunpowder | Gunpowder Plateau | ITQ Mount Isa | 8 (via UHF link) | 10 | 10 | Hor. | Gunpowder Copper Ltd |
| Gympie | Seacom Site— Black Mountain | SEQ Wide Bay | 8 | 1 | 500 | Vert. | Wide Bay-Burnett Television Ltd |
| Mareeba | Telecom R/T Site | FNQ Cairns | 10 (via UHF link) | 6 | 16 | Hor.(b) | Far Northern Television Ltd |
| Mission Beach | Dunk Island | FNQ Cairns | 10 | 5 A | 100 | Vert.(b) | Far Northern Television Ltd |
| Monto | Mulgildie Plateau | SEQ Wide Bay | 8 | 5 | 100 | Vert. | Wide Bay-Burnett Television Ltd |
| Moranbah- Goonyella | Carborough Range (Southern end) | MVQ Mackay | 8 (via Nebo Trans- lator) | 11 | 2 000 | Hor.(b) | Utah Development Company |
| Mossman/ Port Douglas | R/T Site, 4 km N of Mossman | FNQ Cairns | 5A (via North Cairns Trans- lator) | 11 | 1 000 | Vert.(b) | Far Northern Television Ltd |
| Nambour | Dulong Lookout 5 km W of Nambour | SEQ Wide Bay | l (via Black Mt Trans- lator) | 10 | 3 000 | Hor.(b) | Wide Bay-Burnett Television Ltd |
| Nebo | Smith's Hill 6.4 km N of Nebo | MVQ Mackay | 6 | 8 | 100 | Hor.(b) | Utah Development Company |
| North Cairns | R/T Site Buchan | FNQ Cairns | 10 | 5 A | | Vert. Hor. ^(b) | Far Northern Television Ltd |
| Ravenshoe | Bald Rock, 1.6 km SW of Ravenshoe Township | FNQ Cairns | 10 | 11 | 3 | Vert.(b) | Far Northern Television Ltd |
| Toowoomba | Picnic Point | DDQ Darling Downs | 10 | 5A | 100 | Hor. | Darling Downs TV Ltd |
| Townsville | Seacom Site— Yarrawonga | TNQ Townsville | 7 | 5 A | 25 | Hor.(b) | Telecasters North Queensland Ltd |
| Tully | A.T.C. R/T Site Mount Myrtle | FNQ Cairns | 6 (via Babinda Translator) | 11 | 1 000 | Vert.(b) | Far Northern Television Ltd |

| Area served | Location(a) | Call sign and area (parent station) | Input channel | Output channel | | (watts) arisation | Licensee |
|------------------------------|--|-------------------------------------|---|-------------------|--------|----------------------|--|
| | | SO | UTH AUSTR | ALIA | | | |
| Adelaide Foothills | Grenfell St between King William St and Gawler Pl Adelaide | ADS Adelaide | 7 | 46 Nom. | 2 000 | Hor ^(b) | Television Broadcasters Ltd |
| Adelaide Foothills | ,, | NWS Adelaide | 9 | 49 | 2 000 | Hor(b) | Southern Television Corporation Ltd |
| Adelaide Foothills | ** | SAS Adelaide | 10 | 52 Nom. | 2 000 | Hor(b) | South Australian Telecasters Ltd |
| Cowell | Mount Olinthus | GTS Spencer Gulf North | 4 | 8 | 50 | Vert. | Spencer Gulf Telecasters Ltd |
| Port Lincoln | Borthwicks Hill | GTS Spencer Gulf North | 8 (via Cow- ell Trans- lator) | 5 | 50 | Hor. | Spencer Gulf Telecasters Ltd |
| | | WES | TERN AUST | RALIA | | | |
| Albany | Mount Clarence | GSW Southern Agricultural | 9 | 10 | 50 | Vert.(d) | South Western Telecasters Ltd |
| Kambalda | Red Hill | VEW Kalgoorlie | 8 | 3 | 5 | Hor. | Mid-Western Television Pty Ltd |
| Katanning | Fairfield ATC Microwave Repeater Site | BTW Bunbury | 3 (via UHF link) | 10 | 400 | Vert.(b) | South Western Telecasters Ltd |
| Mawson | Mawson Trig. | BTW Bunbury | 3 (Microwave link) | 10 | 10 000 | Hor.(d) | South Western Telecasters Ltd |
| Merredin | ATC R/T Site, Merredin | VEW Kalgoorlie | 8 | 6 | 15 | Hor.(d) | Mid-Western Television Pty Ltd |
| Narrogin | Narrogin ATC Microwave Repeater Site | BTW Bunbury | 3 (Microwave link) | 6 | 1 000 | Hor.(b) | South Western Telecasters Ltd |
| Northam | 1.75 km west of Northam Post office | BTW Bunbury | 10 | 55 Nom. | 50 | Hor.(b) | South Western Telecasters Ltd |
| Wagin | Microwave Repeater Site, Mount Latham | BTW Bunbury | 3 (Microwave link) | 11 | 25 000 | Hor.(b) | South Western Telecasters Ltd |
| | | | TASMANIA | Λ. | | | , |
| Burnie | Round Hill | TNT North Eastern Tasmania | 9 (via UHF link) | 10 | 500 | Vert.(b) | Northern Television (TNT 9) Pty Ltd |
| Derby | 1.6 km NW of Derby | TNT North Eastern Tasmania | 9 | 11 | 1.2 | Hor.(b) | Northern Television (TNT 9) Pty Ltd |
| Lileah (Circular Head) | Near O'Connor's Trig, Lileah- Alcomie area | TNT North Eastern Tasmania | 9 (via UHF link) | 6 | 2 000 | Vert.(b) | Northern Television (TNT 9) Pty Ltd |
| Maydena | Abbott's Lookout | TVT Hobart | 6 | 8 | 1 | Hor. | Tasmanian Tele- vision Ltd |
| | | | | * | | | |

| Area served | Location(a) | Call sign and area (parent station) | Input channel | Output channel | Power and pold | (watts) arisation | Licensee |
|----------------------------|------------------------------------|--|--|-------------------|-------------------|----------------------|--|
| | | TAS | MANIA—con | tinued | | | |
| Queenstown- Zeehan | Mount Owen | TVT Hobart | 6 | 8 | 50 | Hor. | Tasmanian Tele- vision Ltd |
| Rosebery- Renison Bell | Mount Reid | TVT Hobart | 8 (via Queenstown Translator) | 10 | 5 | Hor. | Tasmanian Television Ltd |
| Savage River- Luina | Mount Cleveland | TNT North Eastern Tasmania | l l (via Waratah Trans- lator) | 7 | 5 | Hor. | Northern Television (TNT 9) Pty Ltd |
| Smithton | Microwave Site, Tier Hill | TNT North Eastern Tasmania | 9 (via UHF link) | 11 | 100 | Vert.(b) | Northern Television (TNT 9) Pty Ltd |
| South Launceston | ATC R/T Site Juliana Street | TNT North Eastern Tasmania | 9 | 11 | 1 | Hor. | Northern Television (TNT 9) Pty Ltd |
| St Helens | West of St Helens Airport | TNT North Eastern Tasmania | 11 (via St Mary's- Fingal Valley Translator) | 7 | 15 | Hor.(b) | Northern Television (TNT 9) Pty Ltd |
| St Mary's- Fingal Valle | South Sister y Hill | TNT North Eastern Tasmania | 9 | 11 | 50 | Vert. | Northern Television (TNT 9) Pty Ltd |
| Strathgordon | Twelvetrees Range | TVT Hobart | 6 | 8 | 10 | Hor. | Tasmanian Tele- vision Ltd |
| Swansea- Bicheno | Bicheno | TVT Hobart | 6 | 8 | 50 | Hor. | Tasmanian Tele- vision Ltd |
| Taroona | White Rock Point | TVT Hobart | 6 | 8 | 50 | Hor. | Tasmanian Tele- vision Ltd |
| Waratah | Companion Hill, ATC R/T Site | TNT North Eastern Tasmania | 9 | 11 | 1 000 | Hor.(b) | Northern Television (TNT 9) Pty Ltd |
| Wynyard | Table Cape | TNT North Eastern Tasmania | 9 (via UHF link) | 5 A | 1 000 | Vert.(b) | Northern Television (TNT 9) Pty Ltd |

⁽a) Distances shown are approximate
(b) e.r.p. in direction of maximum radiation
(c) Via microwave-intermediate repeater stations at Hermidale and Mount Poppy
(d) e.r.p. omnidirectional
(e) Via VHF-UHF Translator at WIN Studios

National television translator stations in operation on 30 June 1980

| dana samual | Location(a) | Call sign and area | Input | Output | а | (watts) |
|----------------------|--------------------------------------|------------------------------------|------------------------|------------|-------|----------|
| Area served | Location(a) | (parent station) | channel | channel | polar | isation |
| | ALISTRAL | IAN CAPITAL TERRITO | ORY | | | |
| Tuggeranong | Mount Taylor | ABC Canberra | 3 | 9 | 100 | Vert.(b) |
| | N | EW SOUTH WALES | | | | |
| Armidale | Kelly's Plains | ABUN Upper Namoi | 7 | 5 A | 50 | Hor.(b) |
| Ashford | 2.4 km E of Ashford | ABUN Upper Namoi | 7 | 5A | 2.5 | Vert.(b) |
| Bateman's Bay-Moruya | Mount Wandera | ABWN Illawarra | 5 A | 9 | 50 | Hor. |
| Bonalbo | Brown's Hill | ABRN Richmond-Tweed | 6 | 3 | 1 | Vert. |
| Bourke-Brewarrina | Mount Oxley | ABN Sydney | 2 ^(e) | 4 | 1 000 | Hor. |
| Cobar | Fort Bourke Hill | ABN Sydney | 2 ^(e) | 2 | 10 | Vert. |
| Cooma | Nanny Goat Hill | ABSN Bega-Cooma | 8 | 0 | 5 | Mixed |
| Deniliquin . | 4.8 km ENE of Deniliquin | ABGN Griffith | 7 (via UHF link) | 9 | 1 000 | Vert.(c) |
| Eden | Bimmil Trig | ABSN Bega-Cooma | 8 | 1 | 50 | Hor.(b) |
| Glen Innes | Merdon's Hill | ABUN Upper Namoi | 7 | 0 | 5 | Hor. |
| Gloucester | Kia-Ora Lookout 4.0 km N of town | ABTN Manning River | 1 | 6 | 200 | Hor.(b) |
| Goulburn | Mount Gray | ABC Canberra | 3 | 0 | 50 | Vert. |
| Нау | 15.3 km ENE of town | ABGN Murrumbidgee Irrigation | 7 | 10 | 2 500 | Hor.(b) |
| Inverell | 'Hillview' 2.4 km ENE of Inverell | ABUN Upper Namoi | 7 | 2 | 5 | Hor. |
| Jerilderie | 5.6 km W of Jerilderie | ABGN Griffith | 7 (via UHF link) | 11 | 5 000 | Hor.(b) |
| Kandos-Rylstone | Mount Cumber- Melon | ABCN Central Tablelands | 1 | 0 | 5 | Vert. |
| Kyogle | Geneva Hill | ABRN Richmond-Tweed | 6 | 3 | 1 | Vert. |
| Lithgow | Reservoir Hill | ABCN Central Tablelands | 1 | 5 | 5 | Vert. |
| Menindee | 6.6 km N of Menindee | ABLN Broken Hill | 2 (via UHF link) | 9 | 100 | Vert.(b) |

| Area served | Location(a) | Call sign and area | Input channel | Output channel | · · | r (watts) and risation |
|------------------------|--|------------------------------------|--|-------------------|--------|------------------------------|
| Area serveu | | (parent station) | спаппе | cnannel | potai | isuiton |
| | NEW S | OUTH WALES—continu | ed | | | |
| Mudgee | 3.2 km SW of Mudgee | ABQN Central Western Slopes | 5 | 11 | 1 | Vert. |
| Nyngan | Nyngan | ABN Sydney | 2 ^(e) | 3 | 5 | Vert. |
| Portland-Wallerawang | Garland's Hill, 6.0 km SSW of Portland | ABCN Central Tablelands | 1 | 0 | 50 | Hor. |
| Quirindi | 'Who'd a thought it' Lookout | ABUN Upper Namoi | 7 | 5A | 500 | Hor.(b) |
| Tamworth | Bald Hill | ABUN Upper Namoi | 7 (via UHF link) | 2 | 1 000 | Hor ^(b) |
| Upper Hunter | 'The Lookout', 10.4 km WNW of Aberdeen | ABHN Newcastle- Hunter River | 5 A | 8 | 1 500 | Hor.(b) |
| Walcha | Clive Blake's Hill | ABUN Upper Namoi | 7 (via UHF link) | 6 | 5 | Hor. |
| Young | Iandra Street, Young | ABMN Mt Ulandra | 0 | 11 | 50 | Hor. |
| | | VICTORIA | | | | |
| Alexandra | Burgess Road, near Yarck | ABGV Goulburn Valley | 3 | 5A | 1 000 | Hor.(b) |
| Cobden | 10 km NE of Cobden | ABRV Ballarat | 3 (via UHF link) | 8 | 500 | Hor.(b) |
| Colac | Warrior Hill | ABRV Ballarat | 3 | 5 A | 1 000 | Hor.(b) |
| Cooryong-Khancoban | Mount Elliot | ABAV Upper Murray | 1 | 9 | 100 | Hor. |
| Eildon | Near Wightman's Hill | ABGV Goulburn Valley | 5A (via Alexandra Translator) | 1 | 1.25 | Hor. |
| Myrtleford | Tower Hill | ABGV Goulburn Valley | 3 (via UHF link) | 2 | 25 | Hor. |
| Nhill | Mount Lawloit | ABRV Ballarat | 3 (via UHF link) | 9 | 20 000 | Vert. |
| Orbost | Mount Raymond | ABLV La Trobe Valley | 4 | 2 | 20 | Vert. |
| Portland | Mount Clay | ABRV Ballarat | 2 (via Warr- nambool Translator) | 4 | 500 | Hor. |
| Warrnambool-Port Fairy | Tower Hill | ABRV Ballarat | 3 | 2 | 500 | Vert. |
| | | QUEENSLAND | | | | |
| Babinda | R/T Site | ABNQ Cairns | 9 | 1 | 300 | Vert. |

| Area served | Location(a) | Call sign and area (Parent station) | Input channel | Output channel | | r (watts) and risation |
|--------------------------------------|---|--|--|-------------------------------------|-------|------------------------------|
| Area servea | | · · · · · · · · · · · · · · · · · · · | cnannei | спаппеі | pota | risation |
| Blackwater Bluff | QUEEN Cutlers Hill | SLAND—continued ABRQ Rockhampton | 3 | 8 | 500 | Hor. |
| Bowen | Seacom Site- Sprole Castle | ABTQ Townsville | 3 (via UHF link) | 5A | 5 000 | Hor.(b) |
| Collinsville | 0.8 km ESE of Mount Devlin Trig | ABMQ Mackay | 4 | 8 | 5 | Hor. |
| Dysart | Denham Range, approx. 3.5 km W of Dysart | ABMQ | 5A (via Moranbah- Goonyella Trans | | 100 | Vert.(b) |
| Gladstone | Maunalor Hill | ABRQ Rockhampton | 3 | 5 | 10 | Hor. |
| Gordonvale | 4.8 km N of Township | ABNQ Cairns | 9 | 0 | 500 | Hor.(b) |
| Gympie | Seacom Site-Black Mountain | ABWQ Wide Bay | 6 | 4 | 500 | Vert. |
| Mareeba | Telecom R/T Site | ABNQ Cairns | 9 (via UHF link) | 1 | 16 | Hor. |
| Mission Beach | Dunk Island, | ABNQ Cairns | 9 | 2 | 100 | Vert. |
| Monto | Mulgildie Plateau | ABWQ Wide Bay | 6 | 1 | 1 200 | Vert.(b) |
| Moranbah-Goonyella | Southern end of Carborough Range, 29 km NE of Moranbah | ABMQ Mackay | 0 . (via Nebo Trans.) | 5 A | 2000 | Hor.(b) |
| Mossman/Port Douglas | 4 km N of Mossman | ABNQ Cairns | 4 (via North Cairns Translator) | 8 | 100 | Vert.(b) |
| Nambour | Dulong Lookout, 5 km W of Nambour | ABWQ Wide Bay | 4 | 5A | 3 000 | Hor.(b) |
| Nebo | Smith's Hill, 6.4 km N of Nebo | ABMQ Mackay | 4 | 0 | 100 | Hor.(b) |
| North Cairns | Buchan | ABNQ Cairns | 9 | 4 | | Hor.(b) Vert.(b) |
| Ravenshoe | Bald Rock | ABNQ Cairns | 9 | 8 | 3 | Vert.(b) |
| Townsville | Seacom Site- Yarrawonga | ABTQ Townsville | 3 | 1 | 10 | Hor.(b) |
| Tully | R/T Site, Mount Myrtle | ABNQ Cairns | 1 | 8 (via Babinda Franslator) | 1 000 | Vert.(b) |
| Whitsunday Islands/ Shute Harbour | Mount Roper | ABMQ Mackay | 4 | 2 | 25 | Hor.(b) |
| | SO | UTH AUSTRALIA | | | | |
| Adelaide foothills area | Grenfell Building, Grenfell St. Adelaide | ABS Adelaide | 2 | 44 Nom. | 2 000 | Hor.(b) |
| Bordertown | Microwave Repeater Station, Bordertown | ABS Adelaide | 2(e) | 2 ^(d) | 100 | Vert. |
| | , | | | | | |

| Area served | Forestin (a) | Call sign and area | Input | Output | 4 | r (watts) and |
|------------------------------|--|--|---|---------|-------|---------------------|
| Area servea | Location(a) | (parent station) | channel | channel | pola | risation |
| Cowell | SOUT Mount Olinthus | H AUSTRALIA—conti ABNS Spencer Gulf North | nued 1 | 6 | 50 | Vert. |
| Keith | Microwave Repeater Station, Keith | ABS Adelaide | 2 ^(e) | 4 | 50 | Vert. |
| Port Lincoln | Borthwicks Hill | ABNS Spencer Gulf North | 6 (via Cowell Translator) | 3 | 50 | Hor. |
| | WE | STERN AUSTRALIA | | | | |
| Albany | Mount Clarence | ABAW Southern Agricultural | 2 | 7 | 50 | Vert ^(c) |
| Kambalda | Red Hill | ABKW Kalgoorlie | 6 | 5 | 5 | Hor. |
| Kattaning | Fairfield Microwave Repeater Station | ABW Perth | 2 ^(e) | 4 | 400 | Vert.(b) |
| Koolyanobbing | Wundowie Hills 2.4 km S of Koolyanobbing | ABSBW Southern Cross– Bullfinch | 9. | 11 | 10 | Hor.(b) |
| Merredin | Radio Telephone Site in town | ABW Perth | 2 ^(e) | 11 | 20 | Hor. |
| Mullewa | 1.6 km SW of town | ABGW Geraldton | 6 | 9 | 10 | Hor. |
| Narrogin | Narrogin Microwave Repeater Site | ABW Perth | 2 ^(e) | 1 | 1 000 | Hor.(b) |
| Newman | TV Hill | ABW Perth | 2 | 7 | 50 | Hor.(b) |
| Pannawonica | 1.6 km S of Pannawonica | ABW Perth | 2 (via UHF link) | 11 | 1 600 | Hor.(b) |
| Wagin | Mount Latham Microwave Repeater Station | ABW Perth | 2(e) | 8 | 2 500 | Hor.(b) |
| Wongan Hills | 10 km NW of Wongan Hills | ABMW Moora | 10 | 6 | 300 | Vert.(b) |
| Burnie | Round Hill | TASMANIA ABNT North Eastern Tasmania | 3 (via UHF link) | 4 | 500 | Vert.(b) |
| Lileah–Circular Head area | Near O'Connors Trig | ABNT North Eastern Tasmania | 3 (via UHF link) | 8 | 2 000 | Vert.(b) |
| Queenstown-Zeehan | Mount Owen | ABT Hobart | 2 | 4 | 50 | Hor. |
| Rosebery–Renison Bell | Mount Read | ABT Hobart | 4 (via Queens- town Translator) | 1 | 5 | Hor. |
| Savage River–Luina | Mount Cleveland | ABNT North Eastern Tasmania | 2 (via Waratah Translator) | 4 | 5 | Hor. |
| Smithton | Tier Hill | ABNT North Eastern Tasmania | (via UHF link) | 4 | 100 | Vert(b) |

| Area served | Location(a) | Call sign and area (parent station) | Input channel | Output channel | ı | r (watts) and risation |
|-------------------------|-------------------------------------|--|---|-------------------|-------|------------------------------|
| | | | | | | |
| | TA | SMANIA—continued | | | | |
| South Launceston | Juliana Street | ABNȚ North Eastern Tasmania | 3 | 1 | 1 | Hor |
| St Helens | West of St Helens Airport | ABNT North Eastern Tasmania | l (via St Mary's– Fingal Valley Trans- lator) | 0 | 15 | Hor ^(b) |
| St Mary's-Fingal Valley | South Sister Hill | ABNT North Eastern Tasmania | 3 | 1 | 50 | Vert. |
| Strahan | Radio Telephone Site at Strahan | ABT Hobart | 4 (via Queens- town Translator) | 10 | 1 | Hor. |
| Strathgordon | Twelvetrees Range near Strathgordon | ABT Hobart | 2 | 5 | /5 | Hor. |
| Swansea-Bicheno | 0.8 km S of Bicheno | ABT Hobart | 2 | 4 | 500 | Hor.(b) |
| Waratah | Companion Hill | ABNT North Eastern Tasmania | 3 | 2 | 35 | Hor. |
| Wynyard | Table Cape | ABNT North Eastern Tasmania | 3 (via UHF link) | 1 | 1 000 | Vert.(b) |
| | NOR | THERN TERRITORY | | | | |
| Warrego Mine | 11.3 km E of Warrego Mine | ABTD Tennant Creek | 9 | 10 | 100 | Hor.(b) |

⁽a) Distances shown are approximate
(b) e.r.p. in direction of maximum radiation
(c) e.r.p. omnidirectional
(d) operating at 100 watts, instead of 500 watts initially proposed pending review of results of survey
(e) Microwave relay

Television repeater stations in operation on 30 June 1980

| Call sign | Area served | Location(a) | Channel | | (watts) arisation | Licensee |
|-----------|--------------------|---------------------------------------|--|-----|----------------------|--------------------------------------|
| | | QUI | EENSLAND | | | |
| WEQR | Weipa | Trundling Point | 7 | 10 | Hor. | Commonwealth Aluminium Corp. Ltd |
| | | WESTER | RN AUSTRALIA | | | |
| CKWR | Koolan Island | Koolan township | 7 | 10 | Hor. | Dampier Mining Co. Ltd |
| CKWR | Cockatoo Island | Cockatoo township | 9 (Relays programs of CKWR Koolan Island) | 10 | Hor. | Dampier Mining Co. Ltd |
| HTWR | Mount Tom Price | Mount Tom Price | 7 | 100 | Hor. | Hamersley Iron Pty Ltd |
| HTWR | Mount Nameless | Mount Nameless | 9 (Relays programs of HTWR Mount Tom Price) | 100 | Hor. | Hamersley Iron Pty Ltd |
| HTWR | Para burdoo | 4.0 km S of Paraburdoo Township | 11 (Relays programs of HTWR Mount Tom Price via HTWR Mount Nameless) | 200 | Hor.(b) | Hamersley Iron Pty Ltd |
| LEWR | Leinster | Leinster township | 7 | 400 | Hor.(b) | Agnew Mining Company Pty Ltd |
| NEWR | Newman | Newman township | 9 | 50 | Hor. | Mount Newman Mining Co. Pty Ltd |
| | | NORTHE | RN TERRITORY | | | |
| GEMR | Groote Eylandt | Alyangula township | 7 | 10 | Hor. | Groote Eylandt Mining Co. Pty Ltd |
| GOVR | Nhulunbuy | Mount Saunders | 11 | 100 | Hor.(c) | Nhulunbuy Corporation Ltd |
| GOVR | Yirrkala | Mission Hill | 9 (Relays programs of GOVR Nhulunbuy) | 5 | Hor.(b) | Nhulunbuy Corporation Ltd |

⁽a) Distances shown are approximate
(b) e.r.p. in direction of maximum radiation
(c) e.r.p. omnidirectional

APPENDIX L

Details of successful applicants for grants of broadcasting licences

Commercial FM

Address Name Location Stereo FM Pty Ltd Sydney 25th Level

2MMM-FM Bondi Junction Plaza 500 Oxford Street

Bondi Junction, NSW 2022

2 Day FM Ltd 2nd Floor Sydney _ 2 DAY-FM The Ramada Building

222 Pacific Highway Crows Nest, NSW 2065 Broadcast FM Pty Ltd Melbourne Hawthorn Rd

- 3 FOX-FM Nunawading, Vic. 3131 Melbourne FM Radio Melbourne 43 Bank Street

Pty Ltd — 3EON FM South Melbourne, Vic. 3205

Stereo FM Brisbane Ltd Brisbane 6th Floor

- 4MMM-FM 67 St Pauls Terrace Spring Hill, Qld 4000

Adelaide Stereo FM Adelaide 127-128 Greenhill Road Ltd — 5SSA FM Unley S.A. 5061

New Broadcasting Ltd Perth 16-18 Terrace Road - 6NOW-FM Perth, WA 6000

Public FM

Name Location Address PO Box 60 Community Radio Albury-Albury-

Wodonga Albury, NSW 2640 Wodonga Co-operative

Society Ltd — 2REM-FM

Dripstone Road Darwin Community College Darwin 8CAR-FM Casuarina, NT 5792 PO Box 759 Community College of Alice

Alice Springs, NT 5750 Central Australia Springs

Commercial television stations principal shareholders in licensee companies

AUSTRALIAN CAPITAL TERRITORY

| CANBERRA T | TELEVISION LTD (| CTC) |
|-------------------|------------------|------|
|-------------------|------------------|------|

| | ouc stock units |
|---|-----------------|
| Kerry Matthew Stokes | 1 237 212 |
| Television Wollongong Transmissions Ltd | 359 483 |
| Others | 803 305 |
| | |
| Total issued stock units | 2 400 000 |
| | |

NEW SOUTH WALES

(Metropolitan) AMALGAMATED TELEVISION SERVICES PTY LTD (ATN) \$2 shares

| | \$2 shares |
|---|------------|
| John Fairfax & Sons Ltd | 1 061 630 |
| Fairfax Corporation Pty Ltd | 216 896 |
| Associated Newspapers Ltd | 125 000 |
| The Australian Broadcasting Co. Pty Ltd | 58 592 |
| Others | 32 000 |
| Total issued shares | 1 494 118 |

TCN CHANNEL NINE PTY LTD (TCN)

| Publishing and Broadcasting Ltd | 1 000 000 |
|---------------------------------|-----------|
| Total issued shares | 1 000 000 |

UNITED TELECASTERS SYDNEY LTD (TEN)

| News Ltd | 5 832 633 |
|--------------------------|------------|
| News Investments Pty Ltd | 6 167 367 |
| Total issued shares | 12 000 000 |

(Country) BROKEN HILL TELEVISION LTD (BKN)

| | 50c Shares |
|------------------------------------|------------|
| Spencer Gulf Telecasters Ltd | 170 246 |
| Broken Hill Theatres Pty Ltd | 14 000 |
| Transific International Co Pty Ltd | 6 199 |
| Others | 9 555 |
| Total issued shares | 200 000 |

COUNTRY TELEVISION SERVICES LTD (CBN)

| | 50c stock units |
|--|-----------------|
| Bisley Investment Corporation Ltd | 563 283 |
| Email Ltd | 373 560 |
| Mutual Life and Citizens Assurance Co. Ltd | 126 225 |
| Livestock and Grain Producers' Superannuation Co | 102 300 |
| Others | 1 622 296 |
| Total issued stock units | 2 787 664 |

COUNTRY TELEVISION SERVICES LTD (CWN)

(see CBN) TELEVISION NEW ENGLAND LTD (ECN)

| | 40c shares |
|-------------------------------|------------|
| Broadcast Amalgamated Ltd | 427 790 |
| Balerf Ltd | 250 075 |
| Tamworth Newspaper Co. Ltd | 82 500 |
| Broadcast Investments Pty Ltd | 82 000 |
| Others | 807 635 |
| Total issued shares | 1 650 000 |

HENRY JONES LTD (MTN)

| Henry Jones (IXL) Ltd | 1 500 000 |
|--------------------------|-----------|
| Total issued stock units | 1 500 000 |

NBN LIMITED (NBN)

| | 50c shares |
|---------------------------------------|------------|
| Tanate Pty Ltd | 1 898 774 |
| Broadcast Investments Pty Ltd | 1 802 740 |
| Telecommunications Securities Pty Ltd | 795 226 |
| NBN Staff Investments Pty Ltd | 120 000 |
| Others | 783 260 |
| Total issued shares | 5 400 000 |

TELEVISION NEW ENGLAND LTD (NEN)

(see ECN) NORTHERN RIVERS TELEVISION LTD (NRN)

| Northern Star Holdings Ltd | 1 999 828 |
|----------------------------|-----------|
| Total issued shares | 1 999 828 |

RICHMOND-TWEED TV LTD (RTN)

| Northern Rivers Television Ltd | 1 399 800 |
|--------------------------------|-----------|
| Total issued shares | 1 399 800 |

50c shares

| RIVERINA | & NORTH | EAST VICTORI | A TV LTD | (RVN) |
|----------|---------|--------------|----------|-------|
|----------|---------|--------------|----------|-------|

| | 30c shares |
|------------------------------|------------|
| Elwood Pty Ltd | 984 751 |
| Estate E.V. Roberts | 300 000 |
| R.H. & M. Properties Pty Ltd | 223 500 |
| Border Morning Mail Pty Ltd | 92 931 |
| Others | 948 629 |
| Total issued shares | 2 549 811 |

TELEVISION WOLLONGONG TRANSMISSIONS LTD (WIN)

| | \$1 stock units |
|-----------------------------|-----------------|
| Oberon Broadcasters Pty Ltd | 750 000 |
| Silverdale Corp. B.V. | 126 250 |
| Effie Holdings Pty Ltd | 121 925 |
| Arabey Pty Ltd | 62 500 |
| Agnes Cox Pty Ltd | 14 250 |
| Others | 175 075 |
| Total issued stock units | 1 250 000 |

VICTORIA

(Metropolitan) AUSTARAMA TELEVISION PTY LTD (ATV)

| Ansett Transport Industries Ltd | | | , | \$2 shares 2 500 000 |
|---------------------------------|--|--|---|-------------------------|
| Total issued shares | | | | 2 500 000 |

GENERAL TELEVISION CORPORATION PTY LTD (GTV)

| | \$2 shares |
|-------------------------------------|------------|
| Television Commercials Pty Ltd | 1 605 542 |
| Consolidated Press Holdings Pty Ltd | 283 258 |
| Greater Union Organisation Pty Ltd | 135 200 |
| Total issued shares | 2 024 000 |

HERALD SUN TV PTY LTD (HSV)

| The Herald and Weekly Times Ltd | \$2 snares 637 505 |
|-------------------------------------|-----------------------|
| Associated Newspapers Ltd (England) | 112 500 |
| Total issued shares | 750 005 |

(Country)

RIVERINA & NORTH EAST VICTORIA TV LTD (AMV) (see RVN)

VICTORIAN BROADCASTING NETWORK LTD (BCV)

| | JUC SHAFES |
|---|------------|
| Team Media Investments Pty Ltd | 645 175 |
| Messrs Hutchinson, Hutchins & Petley as | |
| Trustees for Estate H.M. Schutt | 349 970 |
| ICIANZ Pension Fund Securities Pty Ltd | 183 267 |
| Mornington Peninsula Broadcasters Ltd | 150 000 |
| Others | 3 570 008 |
| Total issued shares | 4 898 420 |

BALLARAT AND WESTERN VICTORIA TELEVISION LTD (BTV)

| Associated Broadcasting Services Ltd | 2 099 985 |
|--------------------------------------|-----------|
| Total issued shares | 2 099 985 |

VICTORIAN BROADCASTING NETWORK LTD (GLV) (see BCV)

GOULBURN-MURRAY TELEVISION LTD (GMV)

| Associated Broadcasting Services Ltd | 1 200 000 |
|--------------------------------------|-----------|
| Total issued shares | 1 200 000 |

SUNRAYSIA TELEVISION LTD (STV)

| | 50c shares |
|------------------------------------|------------|
| Sunraysia Broadcasters Pty Ltd | 161 850 |
| Victorian Broadcasting Network Ltd | 35 000 |
| J.M. Sturrock Pty Ltd | 34 000 |
| Others | 469 150 |
| Total issued shares | 700 000 |

QUEENSLAND

(Metropolitan) BRISBANE TV LTD (BTQ)

| | 50c ordinary | 50c cumulative |
|---|--------------|----------------|
| | shares | redeemable |
| | | shares |
| NRMA Investments (Pty) Ltd | | 500 000 |
| National Roads and Motorists Association (NRMA) | | 150 000 |
| NRMA Life Limited | | 150 000 |
| Queensland Newspapers Pty Ltd | 240 000 | |
| Telegraph Investment Co. Pty Ltd | 163 000 | |
| Associated Newspapers Ltd (England) | 100 000 | |
| G.E. Moir | 61 700 | |
| The Australian Broadcasting Company Pty Ltd | 50 000 | |
| The Herald and Weekly Times Ltd | 40 000 | |
| Others | 795 300 | |
| Total issued shares | 1 450 000 | 800 000 |
| | | |

QUEENSLAND TELEVISION LTD (QTQ)

| Amalgamated Wireless (A'asia) Ltd | 6 054 400 |
|-----------------------------------|-----------|
| Total issued stock units | 6 054 400 |
| | |

UNITED TELECASTERS QLD LTD (TVQ)

| Ampol Petroleum Ltd Broadcasting Station 2SM Pty Ltd | | 50c shares 1 330 000 670 000 |
|---|--|------------------------------------|
| Total issued shares | | 2 000 000 |

25c stock units

(Country) DARLING DOWNS TV LTD (DDQ)

| Dare & Co. Ltd PNQ Investments Pty Ltd | 50c shares 449 400 52 000 |
|---|---------------------------------|
| PNQ Investments Pty Ltd | |
| PNQ Investments Pty Ltd | 52 000 |
| TO A . II D I .I C D. I.I | 40.000 |
| The Australian Broadcasting Co. Pty Ltd | 43 000 |
| Balerf Pty Ltd | 35 600 |
| Amalgamated Wireless (A'asia) Ltd Others | 34 000 |
| Others | 786 000 |
| Total issued shares | 1 400 000 |
| | · |
| FAR NORTHERN TELEVISION LTD (FNQ) | |
| | 50c shares |
| Telecasters North Queensland Ltd | 1 000 000 |
| Total issued shares | 1 000 000 |
| MOUNT ISA TELEVISION PTY LTD (ITQ) Fotheringham Investments Pty Ltd Mount Isa Mines Ltd | \$1 shares 73 920 21 000 |
| News Ltd | 6 860 |
| Telecasters North Queensland Ltd | 6 860 |
| Tropicaire Theatres Pty Ltd | 6 860 |
| W.T. Hammond P.W. McGee | 6 820 |
| | 6 820 6 360 |
| Samuel Allen and Sons Ltd Others | 4 500 |
| Total issued shares | 140 000 |
| MACKAY TELEVISION LTD (MVQ) | 50c shares |
| Mackay Theatres (Estate John Taylor) | 79 196 |
| Tingalpa Hotels Pty Ltd | 70 000 |
| Buss and Turner Pty Ltd | 47 000 |
| Telecasters North Queensland Ltd | 32 000 |
| Mackay Printing and Publishing Co. Pty Ltd | 30 000 |
| Others | 381 804 |
| Total issued shares | 640 000 |
| ROCKHAMPTON TELEVISION LTD (RTQ) | 25 |
| Mackay Television Ltd | 25c shares 165 050 |
| Capricornia Newspapers Pty Ltd | 88 000 |
| Australian Broadcasting Co. Pty Ltd | 69 000 |
| Harringe Investments Pty Ltd | 36 780 |
| E.A. Scott | 36 780 36 540 |
| | |
| Amalgamated Wireless (A'asia) Ltd Others | 35 000 969 630 |
| Total issued shares | 1 400 000 |

DARLING DOWNS TV LTD (SDQ) (see DDQ)

| | 1 | •/ | |
|---------------|----------|----------|-----------|
| WIDE BAY BUR! | NETT TEI | LEVISION | LTD (SEO) |

| WIDE BAY BURNETT TELEVISION LTD (SEQ) | 50 1 |
|--|----------------------|
| D. John D. Joseph Dr. Tad | 50c shares 56 400 |
| Bundaberg Broadcasters Pty Ltd Australian Broadcasting Co. Pty Ltd | 24 000 |
| Others | 519 600 |
| Others | |
| | 600 000 |
| | |
| TELECASTERS NORTH QUEENSLAND LTD (TNQ) | 50c shares |
| The North Queensland Newspaper Co. Ltd | 356 955 |
| Allard Services Pty Ltd | 250 250 |
| Samuel Allen and Sons Ltd | 104 600 |
| Amalgamated Wireless (Australasia) Ltd | 95 612 |
| Others | 1 204 747 |
| Total issued shares | 2 012 164 |
| SOUTH AUSTRALIA | |
| | |
| (Metropolitan) TELEVISION BROADCASTERS LTD (ADS) | |
| () | 50c shares |
| Advertiser Newspapers Ltd | 920 000 |
| Associated Newspapers Ltd (England) | 375 000 |
| Midlands Broadcasting Services Ltd | 300 000 |
| Earl Courtenay Pty Ltd Adelaide Steamship Co. Ltd | 186 900 100 000 |
| Australian Broadcasting Co Pty Ltd | 74 700 |
| Others | 1 043 400 |
| Total issued shares | 3 000 000 |
| . SOUTHERN TELEVISION CORPORATION LTD (NWS | |
| SOUTHERN TELEVISION CORTORATION ETD (NWC | 50c shares |
| NBN Productions Pty Ltd | 1 150 000 |
| Total issued shares | 1 150 000 |
| | |
| SOUTH AUSTRALIAN TELECASTERS LTD (SAS) | |
| | 50c shares |
| TVW Enterprises Ltd | . 4 000 000 |
| Total issued shares | 4 000 000 |
| | |
| (Country) | |
| SPENCER GULF TELECASTERS LTD (GTS) | 50c shares |
| J.M. Sturrock Pty Ltd | 415 516 |
| BHP Nominees Pty Ltd | 55 000 |
| R.V. Finlay & R.K. Graham | 44 490 |
| Amalgamated Wireless (Australasia) Ltd | 33 000 |
| R.K. Graham & J.B. Hill | 30 210 |
| Others | 197 184 |
| Total issued shares | 775 400 |
| | |

| RIVERLAND TELEVISION PTY LTD (RTS) | |
|--|----------------------|
| | \$1 shares |
| Murray River Telecasters Ltd | 72 947 |
| K.A. Coombe | 18 737 |
| W.G. Taylor | 14 109 |
| Riverview Investments Pty Ltd | 11 095 9 941 |
| Coneybeer Investments Pty Ltd S.C.W. & P.D. Loxton | 9 941 |
| Murray Pioneer Pty Ltd | 9 941 |
| Others | 78 289 |
| | |
| Total issued shares | 225 000 |
| COLUMN EACT TELECACTED CLTD (CEC) | |
| SOUTH EAST TELECASTERS LTD (SES) | 50c shares |
| Scott's Agencies Pty Ltd | 450 934 |
| Electronic Data Systems Pty Ltd | 110 000 |
| G.A. Warner | 77 000 |
| Community Television Pty Ltd | 72 000 |
| Estate of late Sir Arthur Warner | 37 500 |
| Others | 602 566 |
| Total issued shares | 1 350 000 |
| WESTERN AUSTRALIA | |
| (Metropolitan) SWAN TELEVISION AND RADIO BROADCASTERS LTD (| (STW) |
| | 50c shares |
| Dominion Investments Pty Ltd | 562 376 |
| Saranna Pty Ltd | 497 793 |
| Clare Investments Pty Ltd Inheritance Pty Ltd | 352 246 260 676 |
| Cavan Pty Ltd | 256 940 |
| Stirling Investments Pty Ltd | 201 661 |
| Others | 2 818 308 |
| Total issued shares | 4 950 000 |
| | |
| TVW ENTERPRISES LTD (TVW) | |
| Dall Dana Maldiana Lad | 50c shares |
| Bell Bros. Holdings Ltd Tasmanian Television Ltd | 1 387 272 622 140 |
| Nefco Nominees Pty Ltd | 601 440 |
| The Mutual Life and Citizens Assurance Co. Ltd | 568 909 |
| Goulburn Murray TV Ltd | 455 796 |
| The National Mutual Life Assoc. of A'asia Ltd | 422 084 |
| Others | 9 302 950 |
| Total issued shares | 13 360 591 |
| | |
| (Country) SOUTH WESTERN TELECASTERS LTD (BTW) | |
| SOUTH WESTERN TELECASTERS LTD (BTW) | 50c shares |
| Retford Pty Ltd | 864 947 |
| Villaro Pty Ltd | 441 828 |
| J.M. Bendat | 67 600 |
| Others | 1 055 850 |
| | |

2 430 225

Total issued shares

SOUTH WESTERN TELECASTERS LTD (GSW) (see BTW)

| GERALDTON TELECASTERS LTD (GTW) | |
|---|-----------------------|
| 37 shareholders holding 5000 shares each | \$1 shares 185 000 |
| Total issued shares | 185 000 |
| MID WESTERN TELEVISION PTY LTD (VEW) | |
| | \$1 shares |
| Group Television Services Pty Ltd | 147 324 |
| Mr and Mrs O. Patroni | 6 686 |
| H.S. Lilburn | 6 180 5 150 |
| The Swan Brewery Co. Ltd T.T. Watson | 5 000 |
| Southern Television Corp. Ltd | 4 900 |
| Others | 24 760 |
| Total Constitutions | 200,000 |
| Total issued shares | 200 000 |
| TASMANIA | |
| (Metropolitan) | |
| TASMANIAN TELEVISION LTD (TVT) | |
| | 50c shares |
| Davies Bros Ltd | 309 559 |
| Robert Nettlefold Pty Ltd | 218 587 |
| The Examiner Newspaper Pty Ltd | 161 250 |
| Eejesco Holdings Pty Ltd | 149 872 |
| Northern Television (TNT 9) Pty Ltd Associated Broadcasting Services Ltd | 149 465 |
| Metropolitan Investments Pty Ltd | 112 500 107 400 |
| E.G. McRae | 91 500 |
| Australian Mutual Provident Society | 77 811 |
| Commercial Broadcasters Pty Ltd | 75 000 |
| Others | 1 259 770 |
| Total issued shares | 2 712 714 |
| (Country) NORTHERN TELEVISION (TNT 9) PTY LTD (TNT) | _ |
| | \$2 shares |
| W.R. Rolph & Sons Pty Ltd | 183 000 |
| Total issued shares | 183 000 |
| NORTHERN TERRITORY | |
| TERRITORY TELEVISION PTY LTD (NTD) | |
| | \$1 shares |
| Suttons Motors (Darwin) Pty Ltd | 47 071 |
| J.H.B. Bell | 32 000 |
| V.B. Perkins | 19 000 |
| | 1/300 |

Adelphi Pty Ltd J.B. Lewis L.C. Ah Toy I.N. Bell

Darwin Brewery Pty Ltd
Northern Territory News Services Ltd
J.H. Prickett
Dolphin and Mahi (NT) Pty Ltd
Others

Total issued shares

121

186 600

Multiple shareholding interests of newspapers and others in broadcasting and television stations

This Appendix lists newspaper companies and other companies or persons which have substantial shareholding interests, directly or indirectly, in two or more licences for commercial broadcasting stations or commercial television stations. The Appendix is divided into four sections:

I — Capital city newspapers

II — Provincial and country newspapers

III — Overseas newspapersIV — Other organisations

(I) CAPITAL CITY NEWSPAPERS

ADVERTISER NEWSPAPERS LTD (The Advertiser, Adelaide)

Television

ADS Adelaide Holds 920 000 of the 3 000 000 shares in the licensee company. A wholly

owned subsidiary company, Midlands Broadcasting Services Ltd, also holds

300 000 shares in the licensee company.

HSV Melbourne Holds 6 067 335 of the 94 879 098 ordinary shares in The Herald and Weekly

Times Ltd (see below).

Broadcasting

5AD Adelaide Wholly owned subsidiary companies hold the licences.

5SE Mount Gambier 5PI Crystal Brook

5MU Murray Bridge Holds 49% of Messenger Holdings Pty Ltd which, through subsidiary

companies, controls approximately 14% of Bridge Radio Pty Ltd which

company holds all the shares in the licensee company.

(Advertiser Newspapers Ltd holds 6 067 335 of the 94 879 098 ordinary shares in The Herald and Weekly Times Ltd (see below) and 165 000 of the

16 708 508 ordinary shares in Queensland Press Ltd (see below).)

JOHN FAIRFAX LTD (The Sydney Morning Herald and Newcastle Morning Herald and Miners

Advocate)

Television

Directly and through subsidiary companies:

ATN Sydney Holds 1,403,526 of the 1,494,118 shares in the licensee company.

HSV Melbourne Holds 14,176,000 of the 94,879,099 ordinary shares in The Herald & Weekly

Times Limited which holds 637,505 of the 750,005 shares in the licensee

company.

(For further interests of John Fairfax Ltd in television see The Herald & Weekly Times Ltd.)

Broadcasting

John Fairfax Ltd, through a wholly owned subsidiary company, holds all the 12 672 000 ordinary shares in Macquarie Broadcasting Holdings Ltd, which, through subsidiary companies, has the following interests in broadcasting stations:

2GB Sydney Holds all the shares in the licensee company.

2CA Canberra Holds 30 000 ordinary and 1638 preference shares in totals of 30 000 ordinary

and 2050 preference shares in the licensee company.

2WL Wollongong Holds all the shares in the licensee company.
3AW Melbourne Holds all the shares in the licensee company.

Holds 9743 of the 12 500 shares in the licensee company. In addition, 4BH 4BH Brisbane

Investments Pty Ltd, in which the Macquarie Group holds 84% of the issued shares, holds 2244 shares in the licensee company. The remaining 16% are held by David Syme & Co Ltd which is 57.5% owned by John Fairfax Ltd.

5DN Adelaide

Holds all the shares in the licensee company.

3DB Melbourne

Holds 14 164 375 ordinary shares in The Herald and Weekly Times Limited,

which holds the licence for the station.

3GL Geelong

The Herald and Weekly Times Ltd holds all the 900 000 shares in Geelong Advertiser (Holdings) Pty Ltd, a subsidiary of which holds the licence for the

station.

(For further interests of John Fairfax Ltd in broadcasting see The Herald and Weekly Times Limited.)

QUEENSLAND PRESS LTD (The Courier-Mail and Telegraph, (Brisbane)

Television

BTO Brisbane

Oueensland Newspapers Pty Ltd and Telegraph Investment Co. Pty Ltd, both wholly owned subsidiary companies, hold 403 000 of the 1 450 000 ordinary shares in the licensee company. In addition, holds 882 420 of the 94 879 098 ordinary shares in The Herald and Weekly Times Ltd. Queensland Newspapers Pty Ltd and Telegraph Investment Co. Pty Ltd also hold 11 097 840 and 2 195 739 shares respectively of the ordinary shares in The Herald and Weekly Times Ltd. Telegraph Investment Co. Pty Ltd also holds 80 799 of the 1 299 893 ordinary shares in Davies Bros Ltd.

Broadcasting

4AK Oakey 4BK Brisbane Queensland Newspapers Pty Ltd, a wholly owned subsidiary company, holds

the licences for the stations.

(Queensland Press Ltd, through a wholly owned subsidiary company, Queensland Newspapers Pty Ltd, also holds 29.1% of the issued shares in Provincial Newspapers (Qld) Ltd — See Appendix O.)

THE HERALD AND WEEKLY TIMES LTD (The Herald and The Sun, Melbourne)

Television

HSV Melbourne

Holds 637 505 of the 750 005 shares in the licensee company.

BTO Brisbane

Holds 40 000 of the 1 450 000 shares in the licensee company and 6 565 033 of the 16 708 508 shares in Queensland Press Ltd, which through two wholly owned subsidiary companies, Telegraph Investment Co. Pty Ltd and Queensland Newspapers Pty Ltd, holds 403 000 of the shares in the licensee company. In addition, Advertiser Newspapers Ltd (see ADS below) holds

165 000 of the 16 708 508 shares in Queensland Press Ltd.

ADS Adelaide

Holds 11 987 839 of the 41 981 724 ordinary shares in Advertiser Newspapers Ltd, which, with its wholly owned subsidiary company Midlands Broadcasting Services Ltd, holds 1 220 000 of the 3 000 000 shares in the licensee company. The Argus and Australasian Ltd, a wholly owned subsidiary company, also holds 86 400 shares in Advertiser Newspapers Ltd. In addition, Davies Bros Ltd (see TVT below), holds 32 400 and Telegraph Investment Co. Pty Ltd (see BTQ above) holds 40 000 of the 41 981 724 ordinary shares in Advertiser Newspapers Ltd.

TVT Hobart

Holds 625 854 of the 1 299 893 ordinary shares in Davies Bros Ltd, which holds 257 966 of the 2 260 826 shares in the licensee company. Davies Bros Ltd also has a 50% interest in Commercial Broadcasters Pty Ltd, which holds 62 500 shares in the licensee company. In addition, Telegraph Investment Co. Pty Ltd (see BTQ above) holds 80 799 of the 1 299 893 ordinary shares in Davies Bros Ltd (see below for interests of Tasmanian Television Ltd).

TVW Perth

Holds all the 9 216 316 ordinary and all the 100 000 preference shares in West Australian Newspapers Ltd (publisher of the West Australian, Perth) which, with its super fund WAN Nominees Pty Ltd, holds 414 400 of the 13 360 591 shares in the licensee company (see below for interests of TVW Enterprises Ltd). In addition, Tasmanian Television Ltd (see above) holds

622 140 shares in the licensee company.

Broadcasting

3DB Melbourne

Holds the licence for the station.

Broadcasting

3GL Geelong Holds all the 900 000 shares in Geelong Advertiser (Holdings) Pty Ltd, a

subsidiary of which holds all the shares in the licensee company.

4AK Oakey Holds 6 565 033 of the 16 708 508 shares in Queensland Press Ltd (see

4BK Brisbane below).

4BH Brisbane Holds 861 638 of the 50 000 000 shares in John Fairfax Ltd and 1 693 600 of

the 12 000 000 shares in David Syme & Co Ltd (see John Fairfax Ltd above)

5AD Adelaide Holds 11 987 839 of the 41 981 724 ordinary shares in Advertiser Newspapers
5PI Crystal Brook
5SE Mount Gambier Ltd, a subsidiary company of which holds the licences for 5AD, 5PI and 5SE.
The Argus and Australasian Ltd, a wholly owned subsidiary company of The

Herald and Weekly Times Ltd, also holds 86 400 shares in Advertiser Newspapers Ltd. The Herald and Weekly Times Ltd has a further interest in Advertiser Newspapers Ltd through its shareholdings in Davies Bros Ltd and Telegraph Investment Co. Pty Ltd (subsidiary of Queensland Press Ltd)

which hold 32 400 and 40 000 shares respectively in Advertiser Newspapers Ltd.

7HO Hobart Holds 625 854 of the 1 299 893 ordinary shares in Davies Bros Ltd, which has a 50% interest in the licensee company. The Herald and Weekly Times Ltd has a further interest in Davies Bros Ltd through its shareholding in

Queensland Press Ltd, a subsidiary company of which Telegraph Investment

Co. Pty Ltd holds 80 799 shares.

Tasmanian Television Ltd, licensee of TVT (see above), holds 334 119 stock units in Examiner-Northern TV Ltd which holds all the shares in W.R. Rolph & Sons Pty Ltd, a subsidiary company of which holds all the shares in the licensee company. (Through its interest in Advertiser Newspapers Ltd (see above) The Herald and Weekly Times Ltd has a minor interest in 5MU.

See above for interests of Tasmanian Television Ltd. Queensland Press Ltd (see above), through a wholly owned subsidiary company, Queensland Newspapers Pty Ltd, holds approximately 29% of the shares in Provincial

Newspapers (Qld) Ltd — see Appendix O.)

THE NEWS CORPORATION LTD

Television

TEN Sydney Wholly owned subsidiary companies News Ltd and News Investments Pty Ltd total 5 832 633 and 6 167 367 shares respectively, in the licensee company.

NEN Upper Namoi A wholly owned subsidiary company, Tamworth Newspaper Co. Ltd holds

area 82 500 of the 1 650 000 shares in the licensee company.

ECN Manning River

ATV Melbourne

A wholly owned subsidiary, Control Investments Pty Ltd, holds 38 560 981 of the 77 121 962 ordinary shares in Ansett Transport Industries Ltd which holds all the shares in the licensee company. (See below for interests of Ansett

Transport Industries Ltd.)

V Bendigo area A subsidiary company, Media Securities Ltd, holds 111 000 of the 4 898 420

BCV Bendigo area
GLV Latrobe
Valley area

A subsidiary company, Media Securities Ltd, holds 111 000 of the 4 898 420 shares in Victorian Broadcasting Network Ltd (see below).

Ansett Transport Industries (Ops) Pty Ltd and Transport Industries Insurance Co. Ltd, wholly owned subsidiaries of Ansett Transport Industries Ltd (see below), total 23 840 850 and 3 375 000 shares respectively of the 181 831 692 shares in Ampol Petroleum Ltd which company holds 1 330 000

of the 2 000 000 shares in the licensee.

ITQ Mount Isa A wholly owned subsidiary company News Ltd holds 6 860 of the 140 000 shares in the licensee company.

NTD Darwin A wholly owned subsidiary, Northern Territory News Service Ltd holds 9 150 of the 186 600 shares in the licensee company.

Broadcasting

4WK Warwick

A wholly owned subsidiary, Tamworth Newspaper Co. Ltd holds 82 500 of the 1 650 000 shares in Television New England Ltd, a wholly owned subsidiary of which holds the licence for the station.

TVO Brisbane

(II) PROVINCIAL NEWSPAPERS

AUSTRALIAN CONSOLIDATED PRESS GROUP (Central Coast Express, Gosford, Central Western Daily, Orange, Lithgow Mercury)

Television

TCN Sydney Consolidated Press Holdings Ltd holds 44 393 965 of the 55 759 680 ordinary

stock units in Publishing and Broadcasting Ltd which company wholly owns

the licensee

GTV Melbourne Television Commercials Pty Ltd, a wholly owned subsidiary of Publishing and

Broadcasting Ltd (see above), holds 1 605 542 of the 2 024 000 shares in the licensee company. In addition, Consolidated Press Holdings Ltd holds 283 258

shares in the licensee company.

NRN Grafton-

атеа

Kempsev area

A subsidiary company, Western Newspapers Pty Ltd holds 191 818 of the 3 164 543 shares in Northern Star Holdings Ltd which wholly owns the

RTN Richmondlicensee company of NRN.

Tweed area NRN wholly owns the licensee company of RTN. (See below for interests of

Northern Star Holdings Ltd).

BALLARAT COURIER PTY LTD (The Ballarat Courier)

Television

BTV Ballarat Holds 395 380 of the 5 840 304 shares in Associated Broadcasting Services

> Ltd, which wholly owns the licensee. Ballarat Broadcasters Pty Ltd, licensee of 3BA Ballarat (see below), a wholly owned subsidiary company, holds

459 792 shares in Associated Broadcasting Services Ltd.

GMV Goulburn Goulburn-Murray Television Ltd, the licensee company, is a wholly owned

Valley area subsidiary of Associated Broadcasting Services Ltd.

Broadcasting

3BA Ballarat Holds all the shares in the licensee company.

(See below for interests of Associated Broadcasting Services Ltd).

THE NORTH QUEENSLAND NEWSPAPER CO. LTD. (Daily Bulletin, Townsville)

Television

TNQ Townsville Holds 356 955 of the 2 012 164 stock units in the licensee company.

FNQ Cairns area Telecasters North Queensland Ltd, licensee of TNQ (see above), holds all the

shares in the licensee company.

(See below for other interests of Telecasters North Queensland Ltd.)

NORTHERN STAR HOLDINGS LTD GROUP (Northern Star, Lismore, The Gold Coast Bulletin and The Daily News, Murwillumbah)

Television

Holds all of the shares in Northern Rivers Television Ltd. NRN Grafton-

Kempsey area

RTN Richmond-

Northern Rivers Television Ltd, licensee of NRN (see above), holds all the

Tweed area shares in the licensee company.

A wholly owned subsidiary holds 10 000 of the 1 450 000 ordinary shares in BTO Brisbane

the licensee company.

Broadcasting

2LM Lismore The licensee company, Richmond River Broadcasters Pty Ltd, is a wholly

owned subsidiary company.

2MW Murwillumbah Wholly owned subsidiary companies hold 46 840 of the 171 000 shares in the

licensee company.

4GG Gold Coast A wholly owned subsidiary company holds 150 970 of the 492 535 shares in

> the licensee company and in addition Tweed Radio and Broadcasting Company Pty Ltd, licensee of 2MW (see above), holds 24 157 shares in the

licensee company.

OVERSEAS NEWSPAPERS

ASSOCIATED NEWSPAPERS LTD GROUP (England)

Television

HSV Melbourne Holds 112 500 of the 750 005 shares in the licensee company.

BTO Brisbane Holds 100 000 of the 1 450 000 ordinary shares in the licensee company.

Holds 375 000 of the 3 000 000 shares in the licensee company. ADS Adelaide

OTHER ORGANISATIONS

ADELAIDE CENTRAL METHODIST MISSION INC.

Television

ADS Adelaide Holds 32 000 of the 40 000 shares in 5KA Holdings Ltd, which holds 300 000

of the 3 000 000 shares in the licensee company.

Broadcasting

Holds 12 000 of the 15 000 shares in the licensee company. 5KA Adelaide 5AU Port Augusta Holds 1600 of the 2000 shares in the licensee company. 5RM Renmark Holds 5821 of the 8176 shares in the licensee company.

ALLARD SERVICES PTY LTD

Television

TNO Townsville area Holds 250 250 of the 2 012 164 shares in the licensee company.

FNQ Cairns area Telecasters North Queensland Ltd, licensee of TNQ (see above) holds all the shares in the licensee company. (See below for other interests of Telecasters

North Queensland Ltd.)

AMALGAMATED WIRELESS (A'ASIA) LTD

Television

BKN Broken Hill Spencer Gulf Telecasters Ltd, licensee of GTS (see below), holds 170 246 of

the 200 000 shares in the licensee company.

NRN Grafton-Holds 13 333 of the 3 164 543 shares in Northern Star Holdings Ltd which

company wholly owns the licensee company.

Northern Rivers Television Ltd, licensee of NRN (see above), holds all the RTN Richmond-

Tweed area shares in the licensee company.

RVN South Western Holds 42 954 of the 2 549 811 shares in the licensee company.

> Slopes and Eastern Riverina

Kempsey area

AMV Upper Murray агеа

BCV Bendigo area

Holds 108 577 of the 4 898 419 shares in the licensee company.

GLV Latrobe Valley агеа

QTQ Brisbane

Holds all the issued shares in the licensee company.

DDO Darling Downs агеа

Holds 34 000 of the 1 400 000 shares in the licensee company.

SDO Southern Downs агеа

RTQ Rockhampton area

Holds 35 000 of the 1 400 000 shares in the licensee company.

TNQ Townsville area

Holds 95 612 of the 2 012 164 shares in the licensee company.

FNQ Cairns area

Telecasters North Queensland Ltd, licensee of TNQ (see above), holds all the shares in the licensee company. (See below for other interests of Telecasters

North Queensland Ltd.)

GTS Spencer Gulf North area Holds 33 000 of the 775 400 shares in the licensee company.

TNT North Eastern Tasmania area Holds 283 421 of the 6 987 508 stock units in Examiner Northern TV Ltd. a wholly owned subsidiary of which Northern Television (TNT 9) Pty Ltd is the licensee company.

TVT Hobart

Two wholly owned subsidiary companies of Examiner Northern TV Ltd (see below) the Examiner Newspaper Pty Ltd and 7EX Pty Ltd holds 161 250 and 50 624 shares respectively of the 2 712 714 shares in the licensee company, Tasmanian Television Ltd. In addition, Northern Television (TNT 9) Pty Ltd, licensee of TNT (see above), holds 149 465 shares.

Broadcasting

2AY Albury Holds the licences for the stations. 2GF Grafton

2GN Goulburn 3BO Bendigo 4CA Cairns 4TO Townsville

2CH Sydney By agreement with the licensee, conducts the service of the station.

2KA Katoomba Holds 1000 of the 3643 preference shares in the licensee company. There are also 204 000 ordinary shares in the licensee company.

2NM Muswellbrook 2NX Bolwarra

Transcontinental Broadcasting Corporation Ltd (see above) holds 1836 of the 30 220 shares in the licensee company.

Holds 19 000 of the issued shares in the licensee company.

5AA Adelaide 7EX Launceston

Examiner Northern TV Ltd (see above) holds all the shares in W.R. Rolph & Sons Pty Ltd, a subsidiary of which holds all the shares in the licensee

(See below for interests of Tasmanian Television Ltd. In addition, Amalgamated Wireless (A'asia) Ltd holds 108 577 of the 4 898 419 shares in Victorian Broadcasting Network Ltd — see below.)

ANSETT TRANSPORT INDUSTRIES LTD

Television

ATV Melbourne

Austarama Television Pty Ltd, the licensee company, is a wholly owned

subsidiary company.

TVQ Brisbane

Wholly owned subsidiary companies Ansett Transport Industries (Ops) Pty Ltd and Transport Industries Insurance Co. Ltd hold 23 840 850 and 3 375 000 shares respectively of the 181 831 692 ordinary shares in Ampol Petroleum Ltd, which holds 1 330 000 of the 2 000 000 shares in the licensee company.

ASSOCIATED BROADCASTING SERVICES LTD

Television

CTC Canberra area

Holds 39 999 of the 2 400 000 stock units in the licensee company.

RTV Ballarat area

Ballarat & Western Victoria Television Ltd, the licensee company, is a wholly

owned subsidiary company.

GMV Goulburn Valley

агеа

Goulburn Murray Television Ltd, the licensee company, is a wholly owned subsidiary company.

TVW Perth

Goulburn Murray Television Ltd holds 455 796 of the 13 360 591 shares in the licensee company. In addition Ballarat & Western Victoria Television Ltd, licensee of BTV (see above), holds 132 000 shares in the licensee company (see below).

TVT Hobart

Holds 112 500 of the 2 712 714 shares in the licensee company, Tasmanian Television Ltd.

Broadcasting

3SR Shepparton Holds the licences for the stations.

3UL Warragul 3YR Warrnambool

4BH Brisbane

Holds 203 of the 12 500 shares in the licensee company. (See below for other interests of Tasmanian Television Ltd.)

ASSOCIATED INVESTMENTS PTY LTD

Television

BTV Ballarat area Holds 599 076 of the 5 840 304 shares in Associated Broadcasting Services

Ltd, a wholly owned subsidiary of which Ballarat and Western Victoria

Television Ltd is the licensee company.

GMV Goulburn Valley

атеа

Goulburn Murray Television Ltd, the licensee company, is a wholly owned

subsidiary of Associated Broadcasting Services Ltd.

(See above for interests of Associated Broadcasting Services Ltd.)

AUSTRALIAN BROADCASTING CO. PTY LTD

Television

ATN Sydney Holds 58 592 of the 1 494 118 shares in the licensee company.

BTQ Brisbane Holds 50 000 of the 1 450 000 ordinary shares in the licensee company.

RTO Rockhampton area Holds 69 000 of the 1 400 000 shares in the licensee company. In addition the

licensee of SEQ (see below) holds 19 400 shares.

SEQ Wide Bay area

DDQ Darling Downs

Holds 43 000 of the 1 000 000 shares in the licensee company.

Holds 24 000 of the 600 000 shares in the licensee company.

area
SDQ Southern Downs

area

4RO Rockhampton

ADS Adelaide Holds 74 700 of the 3 000 000 shares in the licensee company.

Broadcasting

Through wholly owned subsidiary companies, Commonwealth Broadcasting Corporation Pty Ltd and

Commonwealth Broadcasting Corporation (Q'land) Pty Ltd:

2UW Sydney Holds the licence for the station.

4BC Brisbane Holds the licence for the station.

4GR Toowoomba Holds all the shares in the licensee company.

4MB Maryborough Holds all the shares in the licensee company.

4SB Kingaroy Holds 865 of the 3395 ordinary shares in the licensee company. There are also

2405 preference shares in the licensee company.

Holds all the shares in the licensee company.

4ZR Roma Holds 984 ordinary and 46 preference of the 9000 ordinary and 1000

preference shares in the licensee company.

AUSTRALIAN MUTUAL PROVIDENT SOCIETY

Television

TCN Sydney Holds 661 050 of the 21 760 890 ordinary shares in Consolidated Press

Holdings Ltd and 776 410 of the 55 759 680 ordinary shares in Publishing and Broadcasting Ltd. (See above under Australian Consolidated Press Group for

other interests.)

ATN Sydney Holds 2 608 954 of the 50 000 000 ordinary shares in John Fairfax Ltd. (See

above for other interests.)

ATV Melbourne Holds 12 742 193 of the 91 317 737 ordinary shares in Thomas Nationwide

Transport Ltd, which holds 38 560 981 of the ordinary shares in Ansett

Transport Industries Ltd which in turn wholly owns the licensee.

ADS Adelaide Holds 3 081 503 of the 41 981 724 ordinary shares in Advertiser Newspapers

Ltd (see above).

QTQ Brisbane Holds 2 507 596 of the 23 312 684 shares in Amalgamated Wireless

(Australasia) Ltd which company wholly owns the licensee.

TVQ Brisbane Holds 8 917 457 of the 68 646 905 ordinary shares in Brambles Industries Ltd

and 14 417 599 of the 115 655 418 ordinary shares in Pioneer Concrete Services Ltd which companies hold 21 384 023 and 36 388 382 respectively, of the 181 831 692 ordinary shares in Ampol Petroleum Ltd which company holds 1 330 000 of the 2 000 000 issued shares in the licensee company. In addition Ansett Transport Industries Ltd (see above), through two subsidiary

companies, holds 27 203 722 ordinary shares in Ampol Petroleum Ltd.

BTQ Brisbane Holds 1 308 820 of the 16 708 508 shares in Queensland Press Ltd which,

through two wholly owned subsidiaries, holds 403 000 of the 1 450 000

ordinary shares in the licensee company.

(Queensland Press Ltd and subsidiaries hold 14 175 999 of the 94 879 098

ordinary shares in The Herald & Weekly Times Ltd (see above).)

TVT Hobart Holds 77 811 of the 2 712 714 shares in the licensee company. In addition has

indirect interests through Amalgamated Wireless (Australasia) Ltd (see above), Davies Bros Ltd (see above) and Advertiser Newspapers Ltd (see

BALLARAT BROADCASTERS PTY LTD

Television

Holds 459 792 of the 5 840 304 shares in Associated Broadcasting Services BTV Ballarat area

Ltd, a wholly owned subsidiary of which Ballarat and Western Victoria

Television Ltd is the licensee company.

GMV Goulburn Valley

атеа

Goulburn-Murray Television Ltd, the licensee company, is a wholly owned

subsidiary of Associated Broadcasting Services Ltd.

Broadcasting

3BA Ballarat Holds the licence for the station. (See below for interests of Associated

Broadcasting Services Ltd.)

BISLEY INVESTMENT CORPORATION LTD

Television

Holds 563 283 of the 2 787 664 shares in the licensee company.

CBN Central

Tablelands

CWN Central Western

Slopes area

Broadcasting

2GZ Orange A wholly owned subsidiary company of Country Television Services Ltd,

licensee of CBN/CWN (see above) holds all the shares in the licensee

company.

2NZ Inverell Country Broadcasting Services Pty Ltd, licensee of 2GZ (see above), holds all

the shares in the licensee company.

BROADCAST AMALGAMATED LTD

Television

NEN Upper Namoi area Holds 427 790 of the 1 650 000 shares in the licensee company. In addition ECN Manning River area holds 10 000 of the 20 000 shares in New England Broadcasters Ptv Ltd (see

below), which holds 45 000 shares in Manning Valley Broadcasting Pty Ltd, which, through a wholly owned subsidiary company, holds 36 500 shares in the licensee company. In addition, a wholly owned subsidiary Balerf Pty Ltd holds 250 075 shares in the licensee company, of which 172 275 shares refer to

Broadcast Amalgamated Ltd.

Broadcasting

2AD Armidale Holds 10 000 of the 20 000 shares in the licensee company.

2RE Taree Holds all the shares in the licensee company.

2MO Gunnedah Holds 9998 of the 10 000 shares in Tamworth Radio Development Co. Pty

Ltd, licensee of 2TM (see below), which company holds 11 876 of the 11 878

shares in the licensee company.

2TM Tamworth Holds 9998 of the 10 000 shares in the licensee company.

4WK Warwick Holds 427 790 of the 1 650 000 shares in Television New England Ltd, a

wholly owned subsidiary of which holds the licence for the station.

BROADCASTING STATION 2SM PTY LTD

Television

TVQ Brisbane Holds 670 000 of the 2 000 000 shares in the licensee company.

Broadcasting

2SM Sydney Holds all the shares in the licensee company.

2KA Katoomba Holds 30 600 of the 204 000 ordinary shares in the licensee company. There

are also 3643 preference shares in the licensee company.

2KM Kempsey Holds 22 500 of the 150 000 ordinary shares in the licensee company. There

are also 2085 preference shares in the licensee company.

2GO Gosford A wholly owned subsidiary company, Avonwick Investments Pty Ltd holds

35 000 of the 500 000 shares in the licensee company.

2NM Muswellbrook Holds 25 691 of the 30 224 ordinary shares in the licensee company.

2NX Bolwarra Transcontinental Broadcasting Corporation Ltd holds 1835 and Radio

Kempsey Ltd (see above) holds 2 697 of the remaining shares.

3CS Colac Holds 880 shares in the licensee company.

4IP Ipswich Holds all the issued shares in the licensee company.

BROADCAST INVESTMENTS PTY LTD

Television

NBN Newcastle- Holds 1 802 740 of the 4 500 000 shares in the licensee company, NBN Ltd.

Hunter River

area

NRN Grafton- Holds 32 500 shares in Northern Star Holdings Ltd which company wholly

Kempsey area owns the licensee.

RTN Richmond- Northern Rivers Television Ltd, licensee of NRN (see above), holds all the

Tweed area shares in the licensee company.

NEN Upper Namoi Holds 82 000 of the 1 650 000 shares in the licensee company. (See below for

other interests of NEN/ECN.)

ECN Manning River

агеа

CBN Central Holds 34 500 of the 2 787 664 shares in the licensee company.

Tablelands area

CWN Central Western

Slopes area

RVN South Western

Slopes and

Eastern Riverina Holds 15 381 of the 2 549 811 issued shares in the licensee company.

area

AMV Upper Murray area

NWS Adelaide NBN Productions Pty Ltd, a wholly owned subsidiary of NBN Ltd (see

above), holds all the 1 150 000 issued shares in the licensee company. (See

below for broadcasting interests of TVW Enterprises Ltd.)

Broadcasting

2KO Newcastle Holds all the shares in the licensee company.

2UE Sydney

2KA Katoomba Holds 156 396 ordinary and 775 preference of the 204 000 ordinary and 3 643

preference shares in the licensee company.

2KM Kempsey Holds 86 686 ordinary and 525 preference of the 150 000 ordinary and 2 085

preference shares in the licensee company.

2NM Muswellbrook The licensees of 2KA and 2KM hold 1 836 and 2 697 of the 30 224 shares

respectively in the licensee company.

2NX Bolwarra

130

BROKEN HILL PROPRIETARY CO. LTD

Television

BKN Broken Hill

Spencer Gulf Telecasters Ltd, licensee of GTS (see below), holds 170 246 of

the 200 000 shares in the licensee company.

GTS Spencer Gulf

North area

A wholly owned subsidiary company, BHP Nominees Pty Ltd holds 55 000 of the 775 400 shares in the licensee company which holds 170 246 shares in BKN (see above).

CAMERON BROADCASTING SERVICES PTY LTD

Broadcasting

3SH Swan Hill

Holds the licences for stations.

3WM Horsham

CAMPLIN BROADCASTERS PTY LTD

Broadcasting

2BS Bathurst

Holds all the shares in the licensee company.

2MG Mudgee 2LF Young

Holds all the shares in the licensee company. Holds all the shares in the licensee company.

COUNTRY TELEVISION SERVICES LTD

Television

CBN Central

Tablelands

Holds the licences for the stations.

CWN Central Western

Slopes area

Broadcasting

2GZ Orange

A wholly owned subsidiary company of Country Television Services Ltd,

licensee of CBN/CWN (see above) holds all the shares in the licensee

company.

2NZ Inverell

Country Broadcasting Services Pty Ltd, licensee of 2GZ (see above), holds all

the shares in the licensee company.

DARE & CO. LTD

Television

DDQ Darling Downs area Holds 449 400 of the 1 400 000 shares in the licensee company.

SDQ Southern Downs

area

ELWOOD PTY LTD

Television

RVN South Western

Holds 984 751 of the 2 549 811 shares in the licensee company.

Slopes and Eastern Riverina

area

AMV Upper Murray area

EMAIL LTD

Television

CBN Central Holds 374 880 of the 2 787 664 stock units in the licensee company.

CWN Central Western Slopes area

tablelands area

Broadcasting

2GZ Orange A wholly owned subsidiary company of Country Television Services Ltd,

licensee of CBN/CWN (see above), holds all the shares in the licensee

company.

2NZ Inverell Country Broadcasting Services Pty Ltd, licensee of 2GZ (see above), holds all

the shares in the licensee company.

EXAMINER-NORTHERN TV LTD

Television

TNT North Eastern
Tasmania area

A wholly owned subsidiary company, Northern Television (TNT 9) Pty Ltd, holds the licence for the station.

TVT Hobart Three wholly owned subsidiary companies, The Examiner Newspaper Pty

Ltd, 7EX Pty Ltd and Northern Television (TNT 9) Pty Ltd hold 161 250, 50 624 and 149 465 shares respectively of the 2 712 714 shares in the licensee

company.

Broadcasting

7EX Launceston Holds all the shares in W.R. Rolph & Sons Pty Ltd, a subsidiary of which

holds all the shares of the licensee company.

(See below for interests of Tasmanian Television Ltd.)

W.B. FREEBODY PTY LTD GROUP

Broadcasting

2BS Bathurst Holds 65 334 of the 200 000 shares in Camplin Broadcasters Pty Ltd (see 2MG Mudgee above) which holds all the shares in the licensee companies.

FINDLAYS BROADCASTING SERVICES PTY LTD

Broadcasting

7AD Devonport
 7BU Burnie
 7SD Scottsdale
 7QT Queenstown
 Holds all the shares in the licensee companies.
 Burnie Broadcasting Service Pty Ltd, licensee of 7BU (see above), holds 670

of the 5100 shares in the licensee company.

GROVELEIGH PTY LTD

Television

NEN Upper Namoi area Holds 41 000 of the 1 650 000 shares in the licensee company. In addition ECN Manning River area holds 16 974 of the 99 950 shares in Broadcast Amalgamated Ltd (see above) and 3333 of the 10 000 shares in 2TM Management Pty Ltd which company also holds 10 000 shares in Broadcast Amalgamated Ltd.

(See above for other interests of Broadcast Amalgamated Ltd.)

HENRY JONES LTD

Television

MTN Murrumbidgee

Irrigation area

Holds the licence for the station.

CBN Central

Tablelands area

A wholly owned subsidiary, Henry Jones Investments Pty Ltd holds 139 135

of the 2 787 664 stock units in the licensee company.

CWN Central

Western Slopes

агеа

Broadcasting

2RG Griffith 7HT Hobart

Holds the licences for the stations.

7LA Launceston

HOVERTON PTY LTD

Television

WIN Illawarra area

Holds 10 ordinary shares out of a total issued of 10 ordinary and 1 'A' share in Oberon Broadcasters Pty Ltd which company holds 750 000 of the 1 250 000

stock units in the licensee company

(see below for other interest of Television Wollongong Transmissions Ltd.)

HUNTER BROADCASTERS PTY LTD

Broadcasting

2NM Muswellbrook 2NX Bolwarra Holds the licences for the stations.

LABOR COUNCIL OF NEW SOUTH WALES

Broadcasting

2KY Sydney

Holds, through trustees, the licence for the station.

2HD Newcastle

Holds, through trustees, all the 'A' preference shares and 600 of the 3 250 'B'

preference shares in the licensee company.

LYTONA PTY LTD

Television

CBN Central

Holds 495 760 of the 1 374 166 shares in Bisley Investment Corporation Ltd

Tablelands area

(see above).

CWN Central Western

Slopes area

MACKAY TELEVISION LTD

Television

MVQ Mackay area

Holds the licence for the station.

RTQ Rockhampton

Holds 165 050 of the 1 400 000 shares in the licensee company.

MACQUARIE BROADCASTING HOLDINGS LTD

Broadcasting

Through wholly owned subsidiary companies:

2GB Sydney Holds all the shares in the licensee companies.

2WL Wollongong

2CA Canberra Holds 30 000 ordinary and 1 638 preference shares in totals of 30 000

ordinary and 2 050 preference shares in the licensee company.

3AW Melbourne Holds all the shares in the licensee company.

4BH Brisbane Holds 9 743 of the 12 500 shares in the licensee company. In addition 4BH

Investments Pty Ltd, in which the Macquarie group holds 84% of the issued

shares, holds 2 244 shares in the licensee company.

5DN Adelaide Holds all the shares in the licensee company.

NBN LIMITED

Television

NBN Newcastle Holds the licence for the station.

Hunter River area

NWS Adelaide A wholly owned subsidiary, NBN Productions Pty Ltd holds all the shares in

the licensee company.

CBN Central

NBN Staff Investments Pty Ltd holds 37 500 of the 2 787 664 shares in the

a licensee company.

Tablelands area CWN Central Western

Slopes area

The licensee of NWS holds 4900 of the 200 000 shares.

NILSEN'S BROADCASTING SERVICE PTY LTD

Broadcasting

3UZ Melbourne 3HA Hamilton

VEW Kalgoorlie

Holds the licences for the stations.

NORTHERN RIVERS TELEVISION LTD

Television

NRN Grafton

Tweed area

Holds the licence for the station.

Kempsey area

RTN Richmond-

Holds all the shares in the licensee company.

NORTHERN TELEVISION (TNT 9) PTY LTD

Television

TNT North Eastern

Tasmania area

Holds the licence for the station.

TVT Hobart

Holds 149 465 of the 2 712 714 shares in the licensee company.

NORTHWEST RADIO PTY LTD

Broadcasting

6KA Dampier-

Karratha Roebourne Holds the licences for the stations.

stock units in the licensee company.

6NW Port Hedland

OBERON BROADCASTERS PTY LTD

Television

WIN Illawarra

Holds 750 000 of the 1 250 000 stock units in the licensee company.

area

Television Wollongong Transmissions Ltd holds 359 483 of the 2 400 000

CTC Canberra area

134

RADIO 4AY PTY LTD

Broadcasting

4AY Ayr

Holds the licences for the stations.

4GC Charters Towers

RETFORD PTY LTD

Television

BTW Bunbury

Holds 864 947 of the 2 430 225 shares in the licensee company, South

Western Telecasters Ltd.

GSW Southern

агеа

Agricultural area

Broadcasting

6TZ Bunbury

South Western Telecasters Ltd holds the licences for the stations.

6CI Collie 6NA Narrogin

R.H. & M. PROPERTIES PTY LTD

Television

Holds 223 500 of the 2 549 811 shares in the company.

RVN South Western

Slopes and Eastern Riverina

агеа

AMV Upper Murray

атеа

RIVERINA & NORTH EAST VICTORIA TV LTD

Television

Holds the licences for the stations.

RVN South Western

Slopes and

Eastern Riverina

агеа

AMV Upper Murray

area

ESTATE E.V. ROBERTS

Television

RVN South Western Slopes and

Holds 300 000 of the 2 549 811 shares in the licensee company.

Eastern Riverina

агеа

AMV Upper Murray

area

Broadcasting

2WG Wagga

Holds 27 of the 30 shares in the licensee company.

SAMUEL ALLEN & SONS LTD

Television

TNQ Townsville area

Holds 104 600 of the 2 012 164 shares in the licensee company.

FNQ Cairns area

Telecasters North Queensland Ltd, licensee of TNQ (see above), holds all the

shares in the licensee company.

(See below for other interests of Telecasters North Queensland Ltd.)

ESTATE H.M. SCHUTT

Trustees of the estate hold 349 970 of the 4 898 419 shares in Victorian Broadcasting Network Ltd which has the following major interests:

| T | |
|----------|----------|
| 10 | levicion |

BCV Bendigo area GLV Latrobe Valley атеа

Holds the licences for the stations. (See below for other interests of Victorian Broadcasting Network Ltd.)

6IX RADIO NETWORK PTY LTD

Broadcasting

6IX Perth Holds the licences for the stations.

6BY Bridgetown 6WB Katanning

SCOTTS AGENCIES PTY LTD

Television

SES South East area Holds 450 934 of the 1 350 000 shares in the licensee company.

RTS Renmark-South East Telecasters Ltd. licensee of SES (see above), through a wholly owned subsidiary holds 72 947 of the 225 000 shares in the licensee company. Loxton area

SOUTH EAST TELECASTERS LTD

Television

SES South East area Holds the licence for the station.

RTS Renmark-Murray River Telecasters Ltd, a wholly owned subsidiary, holds 72 947 of the Loxton area

225 000 shares in the licensee company.

SOUTH WESTERN TELECASTERS LTD

Television

BTW Bunbury area Holds the licences for the stations.

GSW Southern

Agricultural area

Broadcasting

Holds the licences for the stations. 6TZ Bunbury

6CI Collie 6NA Narrogin

SPENCER GULF TELECASTERS LTD

Television

BKN Broken Hill Holds 170 246 of the 200 000 shares in the licensee company.

GTS Spencer Gulf Holds the licence for the station.

North area

J.M. STURROCK PTY LTD

Television

Spencer Gulf Telecasters Ltd, licensee of GTS (see below), holds 170 246 of BKN Broken Hill

агеа the 200 000 shares in the licensee company.

GTS Spencer Gulf Holds 415 516 of the 775 400 shares in the licensee company.

North area

BTW Bunbury area Holds 67 084 of the 2 318 480 shares in the licensee company.

GSW Southern

Agricultural area

STV Mildura area Holds 34 000 of the 700 000 shares in the licensee company.

SWAN BREWERY CO. LTD

Television

Holds 5150 of the 200 000 shares in the licensee company. VEW Kalgoorlie area

NTD Darwin area Darwin Brewery Ptv Ltd. a wholly owned subsidiary, holds 9158 of the

186 600 shares in the licensee company.

Broadcasting

6KA Dampier-Holds 83 700 of the 239 888 shares in the licensee company.

6NW Port Hedland

Karratha

8DN Darwin Holds 17 150 of the 37 000 shares in the licensee company. 8HA Alice Springs Holds 5000 of the 83 000 shares in the licensee company.

TANATE PTY LTD

Television

NBN Newcastle-Holds 1 898 774 of the 5 400 000 shares in the licensee company.

Hunter River area

NWS Adelaide NBN Productions Pty Ltd, a wholly owned subsidiary of NBN Ltd licensee of

NBN (see above), holds all the shares in the licensee company.

VEW Kalgoorlie The licensee of NWS holds 4900 of the 209 000 shares.

TASMANIAN TELEVISION LTD

Television

Holds 60 000 of the 2 400 000 stock units in the licensee company. CTC Canberra area

NEN Upper Namoi area Holds 41 200 of the 1 650 000 shares in Television New England Ltd, which

holds all the shares in the licensee company. ECN Manning River

атеа

BTV Ballarat area

GMV Goulburn

Valley area

TVW Perth Holds 622 140 of the 13 360 591 shares in the licensee company.

Holds 334 119 of the 6 987 508 stock units in Examiner-Northern TV Ltd, a TNT North Eastern Tasmania area

wholly owned subsidiary company of which Northern Television (TNT 9) Pty

Holds 188 000 of the 5 840 304 issued shares in Associated Broadcasting Services Ltd which company holds all the shares in the licensee companies.

Ltd is the licensee.

TVT Hobart Holds the licence for the station.

(See above for interests of Examiner-Northern TV Ltd and below for interests of TVW Enterprises Ltd. In addition Tasmanian Television Ltd holds 188 000 of the 5 840 304 shares in Associated Broadcasting Services Ltd

(see above).).

TEAM SECURITIES LTD

Television

BCV Bendigo area GLV Latrobe Valley

агеа

Holds 89 540 of the 4 898 419 shares in the licensee company, Victorian Broadcasting Network Ltd. In addition, a wholly owned subsidiary, Team Media Investments Pty Ltd, holds 645 175 shares in the licensee company. (See below for other interests of Victorian Broadcasting Network Ltd.)

TELECASTERS NORTH QUEENSLAND LTD

Television

TNQ Townsville area Holds the licence for the station.

FNQ Cairns area Far Northern Television Ltd, the licensee company, is a wholly owned

subsidiary company.

Holds 32 000 of the 640 000 shares in the licensee company. MVQ Mackay area ITQ Mount Isa area Holds 6860 of the 140 000 shares in the licensee company.

Broadcasting

4AY Ayr

Holds all the shares in the licensee company.

4GC Charters Towers

4LM Mount Isa Holds all the 10 002 ordinary shares and 1398 of the 4998 preference shares

in the licensee company.

TELEVISION NEW ENGLAND LTD

Television

ECN Manning River

NEN Upper Namoi area Holds the licences for the stations.

агеа

DDQ Darling Downs

area SDQ Southern Downs

Holds 20 000 of the 1 400 000 shares in the licensee company.

атеа

Broadcasting

4WK Warwick

A wholly owned subsidiary holds the licence for the station.

TELEVISION WOLLONGONG TRANSMISSIONS LTD

Television

CTC Canberra

Holds 359 483 of the 2 400 000 stock units in the licensee company.

WIN Illawarra area Holds the licence for the station.

THE BELL GROUP LTD

Television

ATV Melbourne

Holds 8 875 499 of the 9 317 737 ordinary shares in Thomas Nationwide Transport Ltd which company holds 38 560 981 of the 77 121 962 ordinary

shares in Ansett Transport Industries Ltd (see above).

HSV Melbourne

Holds 747 450 of the 94 879 098 ordinary shares in The Herald & Weekly

Times Ltd (see above).

TVW Perth

Holds through subsidiary companies Bell Bros. Holdings Ltd, Albany Advertiser (1932) Ltd and Albany Broadcasters Ltd 1882462 of the

13 360 591 shares in the licensee company.

SAS Adelaide

TVW Enterprises Ltd, licensee of TVW (see below), holds all the shares in the

licensee company.

Broadcasting

6VA Albany

Bell Bros. Holdings Ltd holds 254 566 of the 300 000 shares in Albany Advertiser (1932) Ltd which company holds 14 031 of the 27 998 shares in

the licensee company.

THE COMMERCIAL BANK OF AUSTRALIA LTD

Television

MTN Murrumbidgee Irrigation area

Holds all the 112 000 000 ordinary shares in General Credit Holdings Ltd, wholly owned subsidiaries of which General Credits Ltd and GCL Investments Ltd hold 5 571 039 and 6 188 438 respectively of the 13 981 828 shares in Henry Jones (IXL) Ltd, a wholly owned subsidiary of which Henry Jones Ltd holds the licence for the station.

(See above for other interests of Henry Jones Ltd.)

THE NATIONAL MUTUAL LIFE ASSOCIATION OF AUSTRALASIA LTD

Television

MTN Murrumbidgee

Irrigation area

Holds 6 246 313 of the 27 963 656 shares in Henry Jones (IXL) Ltd, a wholly owned subsidiary of which Henry Jones Ltd-holds the licence for the

(See above for other interests of Henry Jones Ltd.)

TCN Sydney Holds 600 000 of the 55 759 680 ordinary shares in Publishing and

Broadcasting Ltd.

(See above under Australian Consolidated Press Group for other interests.)

ATV Melbourne Holds 5 149 308 of the 91 317 737 ordinary shares in Thomas Nationwide

Transport Ltd which holds 38 560 981 of the 77 121 962 ordinary shares in

Ansett Transport Industries Ltd.

(See above for other interests.)

TVQ Brisbane Holds 1 273 034 of the 68 646 905 ordinary shares in Brambles Industries Ltd

and 4 164 449 of the 115 655 418 ordinary shares in Pioneer Concrete Services Ltd which companies hold 21 364 023 and 36 388 382 respectively of the 181 831 692 ordinary shares in Ampol Petroleum Ltd which company holds 1 330 000 of the 2 000 000 issued shares in the licensee company. In addition Ansett Transport Industries Ltd (see above) through two wholly owned subsidiary companies holds 27 203 722 ordinary shares in Ampol

Petroleum Ltd.

ADS Adelaide Holds 1 283 768 of the 41 981 724 ordinary shares in Advertiser Newspapers

Ltd.

(See above for other interests.)

TVW Perth Holds 422 084 of the 13 360 591 shares in the licensee company.

(See above for other interests.)

TRUSTEES OF THE ROMAN CATHOLIC CHURCH FOR THE ARCHDIOCESE OF SYDNEY

Broadcasting

2SM Sydney Holds all the shares in Broadcasting Station 2SM Pty Ltd a wholly owned

subsidiary of which holds the licence for the station.

(See above for further interests of Broadcasting Station 2SM Pty Ltd.)

2TM MANAGEMENT PTY LTD

Broadcasting

2TM Management Pty Ltd holds 10 000 of the 99 950 shares in Broadcast Amalgamated Ltd (see above) and is entitled to appoint three of the five directors of that company.

TVW ENTERPRISES LTD

Television

SAS Adelaide Holds all the shares in the licensee company.

TVW Perth Holds the licence for the station.

Broadcasting

6IX Perth Holds all the shares in the licensee company.

6BY Bridgetown 6WB Katanning

UIG INVESTMENTS PTY LTD

Television

RVN South Western Owns all the issued shares in Elwood Pty Ltd, which holds 984 751 of the 2 549 811 shares in the licensee company.

Eastern
Riverina area
AMV Upper Murray
area

2 349 811 snares in the licensee company.

UNION SECURITIES PTY LTD

Broadcasting

2BS Bathurst
2MG Mudgee Holds 65 000 of the 200 000 shares in Camplin Broadcasters Pty Ltd (see 2LF Young above).

UNITED BROADCASTING CO. PTY LTD

Television

Holds 50 272 of the 136 368 'A' class and all the 183 632 'B' class shares in NBN Newcastle-

Hunter River area Broadcast Investments Pty Ltd.

NWS Adelaide A wholly owned subsidiary of NBN Ltd, licensee of NBN (see above) holds

all the shares in the licensee company.

VEW Kalgoorlie The licensee of NWS holds 4900 of the 145 000 shares in the licensee

(See above for other interests of Broadcast Investments Pty Ltd.)

VICTORIAN BROADCASTING NETWORK LTD

Television

BCV Bendigo area Holds the licences for the stations.

GLV Latrobe Valley

area

Holds 22 800 of the shares in Associated Broadcasting Services Ltd which

BTV Ballarat area GMV Goulburn Valley holds all the shares in the licensee companies.

area

STV Mildura area Holds 35 000 of the 700 000 shares in the licensee company.

TNT North-eastern Holds 102 910 of the 6 987 508 stock units in Examiner-Northern TV Ltd, a Tasmania area wholly owned subsidiary, of which Northern Television (TNT 9) Pty Ltd is

the licensee company.

TVT Hobart Northern Television (TNT 9) Pty Ltd holds 149 465 of the 2712714 issued

shares in the licensee company.

SEQ Wide Bay area Holds 4000 of the 600 000 issued shares in the licensee company.

Broadcasting

3TR Sale Holds the licence for the station.

4MK Mackay Holds all the shares in the licensee company.

3NE Wangaratta Holds 16 588 of the 110 600 shares in the licensee company.

(See above for further interests of Examiner-Northern TV Ltd.)

VILLARO PTY LTD

Television

Holds 441 828 of the 2 430 225 shares in the licensee company, South BTW Bunbury area GSW Southern Western Telecasters Ltd.

agricultural area

Broadcasting

6TZ Bunbury South Western Telecasters Ltd holds the licences for the stations.

6CI Collie 6NA Narrogin

WOODROW CORPORATION PTY LTD

Television

BTV Ballarat area Holds 320 266 of the 5 840 304 issued shares in Associated Broadcasting GMV Goulburn Services Ltd which holds all the shares in the licensee companies.

Valley area (See above for other interests of Associated Broadcasting Services Ltd.)

Newspaper shareholding interests of a minor nature in commercial broadcasting stations and commercial television stations

This Appendix lists the newspaper interests in commercial broadcasting stations and commercial television stations which are not shown in Appendix N.

ALBANY ADVERTISER (1932) LTD

(Albany Advertiser)

Broadcasting

6VA Albany Holds 14 031 of the 27 998 shares in the licensee company.

BORDER MORNING MAIL PTY LTD

(The Border Morning Mail, Albury)

Television

RVN South-western Slopes and

Eastern Riverina Area and AMV Upper Murray Holds 92 931 of the 2 549 811 shares in the licensee company.

THE BUNDABERG NEWSPAPER CO. PTY LTD

(The News-Mail, Bundaberg)

Television

Holds 15 000 of the 600 000 shares in the licensee company. SEQ Wide Bay

DAVIES BROS LTD (The Mercury, Hobart)

Television

TVT Hobart Holds 309 559 of the 2712714 shares in the licensee company and, in

addition, has a 50% interest in Commercial Broadcasters Pty Ltd which holds

75,000 shares in the licensee company.

Broadcasting

Holds 100 000 of the 200 000 shares in the licensee company. 7HO Hobart

(See above for interests of Tasmanian Television Ltd. In addition, Davies Bros

Ltd holds 14 850 of the 94 879 098 ordinary shares in The Herald and Weekly

Times Ltd (see above.)

THE EXAMINER NEWSPAPER PTY LTD

(The Examiner, Launceston)

Television

TVT Hobart Holds 161 250 of the 2 712 714 shares in the licensee company.

GEELONG ADVERTISER PTY LTD

(Geelong Advertiser)

Broadcasting

3GL Geelong

Holds all the shares in the licensee company.

GOLD COAST PUBLICATIONS PTY LTD

(Gold Coast Bulletin)

Broadcasting

4GG Gold Coast

Holds 150 970 of the 492 535 shares in the licensee company.

GYMPIE TIMES PTY LTD

(The Gympie Times)

Television

SEO Wide Bay

Агеа

Holds 6000 of the 600 000 shares in the licensee company.

Broadcasting

4GY Gympie

Holds 15 000 of the 85 500 ordinary shares in the licensee company.

MACLEAY ARGUS PTY LTD

(The Macleay Argus, Kempsey)

Television

NRN Grafton-

Holds 26 000 of the 1 999 828 shares in the licensee company.

RTN Richmond-Tweed Area

Kempsey Area

Northern Rivers Television Ltd, licensee of NRN (see above), holds all the

shares in the licensee company.

MARYBOROUGH NEWSPAPER CO. PTY LTD

(Maryborough Chronicle)

Television

SEQ Wide Bay

Area

Holds 15 000 of the 600 000 shares in the licensee company.

MESSENGER NEWSPAPERS PTY LTD

(publishers of twelve free weeklies covering Adelaide suburbs)

Broadcasting

5MU Murray

Bridge

Holds approximately 90% of the issued shares in Bridge Investments Pty Ltd, which holds 20 of the 150 shares in Bridge Radio Pty Ltd, which company

holds all the shares in the licensee company.

NORNEWS LTD (Armidale Express)

Television

NEN Upper Namoi

агеа

Holds 10 000 of the 20 000 shares in the New England Broadcasters Pty Ltd, which holds 45 000 shares in the licensee company.

ECN Manning River

агеа

Broadcasting

2AD Armidale

Holds 10 000 of the 20 000 shares in the licensee company.

142

PROVINCIAL NEWSPAPERS (QLD) LTD

(publishers of various Queensland country newspapers)

Television

RTQ Rockhampton Capricornia Newspapers Pty Ltd, a wholly owned subsidiary company, holds 88 000 of the 1 400 000 shares in the licensee company.

DDQ Darling Downs PNQ Investments Pty Ltd and Warwick Newspaper Co. Pty Ltd, wholly owned subsidiary companies, hold 52 000 and 18 000 shares respectively of area

SDO Southern Downs the 1 400 000 shares in the licensee company. атеа

SEO Wide Bay area

Maryborough Newspaper Co. Pty Ltd and Bundaberg Newspaper Co. Pty Ltd, both wholly owned subsidiary companies, each hold 15 000 of the

600 000 shares in the licensee company.

Mackay Printing and Publishing Co. Pty Ltd, a wholly owned subsidiary MVQ Mackay area

company, holds 30 000 of the 640 000 shares in the licensee company.

TAMWORTH NEWSPAPER CO. LTD

(The Northern Daily Leader)

Television

NEN Upper Namoi Holds 82 500 of the 1 650 000 shares in the licensee company.

area ECN Manning River area

WESTERN NEWSPAPERS LTD

(Central Western Daily, Orange, Lithgow Mercury)

NRN Grafton-Holds 148 818 of the 3 164 531 shares in Northern Star Holdings Ltd which Kempsey area company wholly owns the licensee.

RTN Richmond-NRN wholly owns the licensee. Tweed area

Shareholding transactions requiring approval which occurred during the year but which had not been approved at the time of preparation of report

CTC Canberra

Television Wollongong Transmissions Ltd, licensee of commercial television station WIN Illawarra area, increased its shareholding interest in CTC from 137 809 to 359 483 stock units.

Kerry Matthew Stokes acquired 1 237 212 stock units in CTC.

CBN Central Tablelands area — CWN Central Western Slopes area

Acquisition of 640 883 shares in CBN/CWN by Bisley Investment Corporation Limited.

NEN Upper Namoi area — ECN Manning River area

Balerf Pty Ltd increased its shareholding interest from 206 575 to 250 075 shares.

TEN Sydney

News Investments Pty Ltd, a wholly owned subsidiary of The News Corporation Ltd, made a takeover offer for all the remaining 6 167 367 shares in TEN.

WIN Illawarra area

Effie Holdings Pty Ltd increased its shareholding interest in WIN from 119 225 to 121 925 stock units.

ATV Melhourne

Control Investments Pty Ltd, a wholly owned subsidiary of The News Corporation Limited, acquired 38 560 981 ordinary shares in Ansett Transport Industries Ltd which company wholly owns the licensee company of ATV Melbourne.

HSV Melbourne

John Fairfax Ltd acquired 14 176 000 of the ordinary shares in The Herald and Weekly Times Ltd which company holds 637 505 of 750 005 shares in the licensee company of HSV Melbourne.

BTV Ballarat area-GMV Goulburn Valley area

Ballarat Broadcasters Pty Ltd, licensee of commercial broadcasting station 3BA Ballarat, increased its shareholding interest from 454 542 to 459 792 shares in Associated Broadcasting Services Ltd which company wholly owns the licensee companies of BTV and GMV.

RTS Renmark-Loxton area

Murray River Telecasters Ltd, a wholly owned subsidiary of South East Telecasters Ltd (licensee of SES South East (SA) area) acquired 72 947 shares in RTS. K.A. Coombe increased his shareholding interest from 9941 to 18 737 shares in RTS.

TVW Perth-SAS Adelaide

The Bell Group Ltd and its subsidiary companies increased its shareholding interest in TVW from 1 221 290 to 1 882 462 shares (i.e. Bell Bros Holdings Ltd 1 387 272, Albany Broadcasters Ltd 166 650 and Albany Advertiser (1932) Ltd 328 540). TVW wholly owns the licensee company of SAS.

BTW Bunbury area-GSW Southern agricultural area

Retford Pty Ltd increased its shareholding interest in BTW/GSW from 331 128 to 864 947 shares.

VEW Kalgoorlie area

A new allotment of 55 000 shares to Group Television Services Pty Ltd (Group TV), which will also increase VEW's issued capital from 145 000 \$1 shares to 200 000 \$1 shares; and in addition the transfer of 23 450 shares to Group TV.

Mr H.S. Lilburn increased his direct shareholding interest in VEW from 6123 to 6180 shares.

NTD Darwin

Suttons Motors (Darwin) Pty Ltd increased its shareholding interest in NTD from 23 333 to 47 071 shares.

Other transactions

Surita Pty Ltd acquired 957 997 shares in CTC which were subsequently sold to Mr K.M. Stokes, and Saltkela Pty Ltd acquired 3 617 600 shares in QTQ which were sold later to AWA Ltd.

APPENDIX O

Statistical analysis of broadcasting programs

The analysis of broadcasting programs which is set out in the following tables is based on two surveys conducted by the Tribunal in March and October 1979.

- In each case, all commercial stations in the State capital cities were monitored on a sampling basis
 for one minute in each ten minutes of transmission between 6.00 a.m. and 10.30 p.m. for a full
 week. For the purpose of presenting a more complete picture of the programs available to listeners,
 the surveys included five provincial commercial stations, representative stations of the four ABC
 networks, one representative station of the Special Broadcasting Service, and eleven other
 non-commercial stations.
- 2. The results have been summarised as follows:
 - Table 1 Analysis of broadcasting programs by category and type of station (1) Metropolitan stations (2) Provincial stations
 - Table II Analysis of broadcasting programs by category and time period Metropolitan commercial stations
 - Table III Analysis of broadcast advertising by time period and city (Monday to Friday average)

 Table IV Analysis of broadcast advertising by time period and day Metropolitan commercial
- 3. Definition of categories. The analysis is based on sixteen program categories, which are set out below, and advertising matter.

Entertainment

Popular music Music of the type usually referred to as 'rock and roll' and related

contemporary styles.

Light music Musical comedy, evergreens and other similar items, including

'beautiful music'.

Incidental matter Presentation items, station announcements, program notes, patter etc.

Foreign language material All spoken material in a foreign language, except advertisements.

Drama Plays, serials and other dramatised productions.
Variety Talent, quiz, panel and variety programs, including comedy shows.

Classical music — the arts Serious music and opera, readings of prose and poetry, literary and art

criticism.

News and sport

News News bulletins, time calls, weather, market and traffic reports, train

and aircraft arrival times.

Sport Sporting descriptions, previews and summaries, sporting news,

interviews and talks.

Information and services

Family Family activities including cooking, house and garden, hobbies, care of

pets, physical fitness and other personal matters; shopping guides.

Children's Programs presented for children; kindergarten sessions.

information Programs concerning such topics as science, agriculture, industry,

history etc.

Social and political Current affairs programs and those of related types, including those

concerned with contemporary social issues.

Religion Programs originated for or by recognised religious bodies.

Publicity Publicity and community announcements, including charitable

activities.

Education Programs designed as an aid to formal teaching and more general

presentations of an educational nature.

Advertisements

Advertisements All paid advertising, including foreign language advertising.

Definition of time periods. Each day of the week is divided into seven periods as follows:

 Breakfast
 6.00 a.m. - 9.00 a.m.

 Morning
 9.00 a.m. - 12.00 noon

 Midday
 12.00 noon - 2.00 p.m.

 Early afternoon
 2.00 p.m. - 4.00 p.m.

 Late afternoon
 4.00 p.m. - 6.30 p.m.

 Evening
 6.30 p.m - 7.30 p.m.

 Night
 7.30 p.m. - 10.30 p.m.

TABLE I
ANALYSIS OF BROADCASTING PROGRAMS BY CATEGORIES
A. Metropolitan stations

| Category | Commercial (29 stations) | Non-comm. (13 stations) | A.B.C. (15 stations) | All (57 stations) |
|---------------------------|--------------------------|---|-------------------------|----------------------|
| | % | % | % | % |
| Popular music | 39.9 | 18.9 | 7.2 | 26.7 |
| Light music | 18.4 | 26.5 | 12.7 | 18.5 |
| Presentation | 4.7 | 5.5 | 4.8 | 4.9 |
| Foreign language material | 0.1 | 9.7 | 0.1 | 2.0 |
| Drama | 0.2 | 0.3 | 1.3 | 0.5 |
| Variety | 1.2 | 0.6 | 1.0 | 1.0 |
| Classical music and | | | | |
| the arts | | 24.6 | 35.2 | 14.6 |
| ENTERTAINMENT | —— 64.5 | —— 86.1 | —— 62.3 | —— 68.2 |
| News | 9.2 | 2.0 · | 10.1 | 8.0 |
| Sport | 6.2 | 0.1 | 3.9 | 4.4 |
| NEWS AND SPORT | ——— 15.4 | 2.1 | —— 14.0 | —— 12.4 |
| Family | 1.3 | 1.0 | 0.9 | 1.2 |
| Children's | | 0.3 | 0.9 | 0.3 |
| Information | 1.5 | 4.1 | 5.7 | 3.2 |
| Social and political | 2.1 | 3.4 | 13.3 | 5.3 |
| Religion | 0.7 | 1.0 | 1.2 | 0.9 |
| Publicity | 0.9 | 1.2 | 0.4 | 0.8 |
| Education | - | 0.8 | 1.3 | 0.5 |
| INFORMATION AND SERVICES | 6.5 | ——————————————————————————————————————— | ——— 23.7 | —— 12.2 |
| ADVERTISEMENTS | —— 13.6 | | | —— 7.2 |
| TOTAL | 100.0 | 100.0 | 100.0 | 100.0 |

TABLE I
ANALYSIS OF BROADCASTING PROGRAMS BY CATEGORIES
B. Provincial stations

| Category | Commercial (5 stations) | A.B.C. (2 stations) | All (7 stations) |
|------------------------------|-------------------------|---------------------|---------------------|
| | % | % | % |
| Popular music | 55.2 | 22.6 | 45.9 |
| Light music | 3.1 | 16.1 | 6.8 |
| Presentation | 5.5 | 7.3 | 6.0 |
| Foreign language material | | 0.1 | 0.1 |
| Drama | 0.2 | 2.9 | 1.0 |
| Variety | 1.4 | 2.5 | 1.7 |
| Classical music and the arts | 0.1 | 4.0 | 1.2 |
| ENTERTAINMENT | —— 65.5 | —— 55.5 | —— 62.7 |
| News | 10.3 | 13.8 | 11.3 |
| Sport | 6.7 | 7.8 | 7.0 |
| NEWS AND SPORT | —— 17.0 | —— 21.6 | —— 18.3 |
| Family | 1.4 | 2.7 | 1.8 |
| Children's | | 0.8 | 0.2 |
| Information | 1.2 | 7.0 | 2.9 |
| Social and political | 1.2 | 9.4 | 3.4 |
| Religion | 1.1 | 1.9 | 1.3 |
| Publicity | 1.4 | 0.6 | 1.2 |
| Education | - | 0.5 | 0.2 |
| INFORMATION AND SERVICES | 6.3 | —— 22.9 | —— 11.0 |
| ADVERTISEMENTS | 11.2 | | 8.0 |
| TOTAL | 100.0 | 100.0 | 100.0 |

TABLE II

ANALYSIS OF BROADCASTING PROGRAMS BY CATEGORIES

Metropolitan commercial stations by time periods

| | Breakfast % | Morning % | Midday % | Early afternoon % | Late afternoon % | Evening % | Night % |
|------------------------------|----------------|-----------|-------------|-------------------------|------------------------|--------------|------------|
| Popular music | 37.3 | 32.8 | 39.9 | 40.9 | 38.9 | 47.5 | 46.8 |
| Light music | 17.1 | 19.2 | 18.3 | 18.7 | 16.7 | 20.5 | 19.5 |
| Presentation | 5.5 | 5.2 | 4.3 | 4.3 | 4.0 | 4.9 | 4.7 |
| Foreign language material | | | | _ | | 0.5 | 0.3 |
| Drama | 0.1 | 0.3 | 0.1 | _ | 0.1 | 0.2 | 0.5 |
| Variety | 1.7 | 2.1 | 0.7 | 0.8 | 1.2 | 0.8 | 0.6 |
| Classical music and the arts | | | _ | | 0.1 | 0.1 | |
| ENTERTAINMENT | 61.7 | 59.6 | 63.3 | 64.7 | 61.0 | 74.5 | 72.4 |
| News | 15.3 | 7.3 | 9.3 | 6.2 | 15.2 | 5.4 | 3.1 |
| Sport | 2.2 | 5.4 | 7.6 | 10.5 | 7.5 | 5.2 | 6.6 |
| NEWS AND SPORT | 17.5 | 12.7 | 16.9 | 16.7 | 22.7 | 10.6 | 9.7 |
| Family | 0.3 | 2.9 | 2.0 | 1.2 | 0.1 | 0.2 | 1.9 |
| Information | 0.8 | 4.0 | 1.0 | 1.4 | 0.5 | 0.5 | 1.2 |
| Social and political | 1.6 | 4.5 | 2.1 | 1.1 | 0.4 | 0.7 | 2.6 |
| Religion | 0.3 | 0.2 | 0.1 | 0.2 | 0.2 | 0.6 | 2.9 |
| Publicity | 0.9 | 1.0 | 0.9 | 1.0 | 0.6 | 0.7 | 0.7 |
| Education | | _ | | | | _ | _ |
| INFORMATION AND SERVICES | 3.9 | 12.6 | 6.1 | 4.9 | 1.8 | 2.7 | 9.3 |
| ADVERTISEMENTS | 16.9 | 15.1 | 13.7 | 13.7 | 14.5 | 12.2 | 8.6 |
| TOTAL | 100.0 | 100.0 | 100.0 | 100.0 | 100.0 | 100.0 | 100.0 |

TABLE III
ANALYSIS OF BROADCAST ADVERTISING BY TIME PERIODS

Commercial stations Monday to Friday average

| | Sydney | Melbourne | Brisbane | Adelaide | Perth | Hobart | All cities | Provincial areas |
|-----------------|--------|-----------|----------|----------|-------|--------|---------------|---------------------|
| | % | % | % | % | % | % | % | % |
| Breakfast | 18.9 | 17.5 | 19.4 | 22.3 | 19.6 | 23.3 | 19.5 | 18.3 |
| Morning | 16.6 | 15.6 | 13.7 | 18.6 | 18.9 | 16.5 | 16.4 | 14.5 |
| Midday | 12.7 | 14.1 | 11.1 | 14.9 | 15.3 | 12.4 | 13.4 | 12.0 |
| Early afternoon | 12.6 | 13.8 | 14.4 | 17.3 | 17.9 | 13.7 | 14.7 | 10.6 |
| Late afternoon | 14.0 | 17.0 | 15.8 | 18.2 | 17.6 | 17.9 | 16.4 | 11.4 |
| Evening | 15.0 | 14.4 | 11.6 | 18.0 | 12.4 | 17.7 | 14.5 | 10.3 |
| Night | 11.2 | 8.2 | 7.8 | 13.9 | 9.2 | 6.6 | 9.7 | 5.4 |
| All periods | 14.6 | 14.3 | 13.6 | 17.7 | 16.1 | 15.4 | 15.0 | 12.0 |

TABLE IV

ANALYSIS OF BROADCAST ADVERTISING BY TIME PERIODS

Each day of the week

Metropolitan commercial stations

| | Sunday | Monday | Tuesday | Wednesday | Thursday | Friday | Saturday | All days |
|-----------------|--------|--------|---------|-----------|----------|--------|----------|----------|
| | % | % | % | % | % | % | % | % |
| Breakfast | 6.3 | 18.8 | 17.2 | 20.7 | 20.5 | 20.4 | 14.4 | 16.9 |
| Morning | 9.2 | 14.2 | 16.4 | 17.3 | 17.9 | 16.3 | 14.3 | 15.1 |
| Midday | 12.9 | 12.2 | 13.2 | 13.9 | 14.6 | 13.2 | 15.6 | 13.7 |
| Early afternoon | 10.2 | 11.9 | 13.8 | 15.2 | 18.0 | 14.3 | 12.7 | 13.7 |
| Late afternoon | 9.6 | 15.1 | 14.7 | 16.1 | 17.9 | 18.0 | 10.4 | 14.5 |
| Evening | 5.7 | 15.4 | 11.3 | 13.2 | 16.8 | 15.8 | 7.7 | 12.2 |
| Night | 4.2 | 9.6 | 8.8 | 7.9 | 10.8 | 11.1 | 7.4 | 8.6 |
| All | 8.2 | 13.9 | 13.9 | 15.1 | 16.7 | 15.7 | 12.0 | 13.6 |

Statistical analysis of television programs

The analysis of television programs which is set out in the following tables is based on a sample coverage of twenty-six weeks in the year 1979 of programs televised by commercial stations and a sample station of the national network.

Details of commercial television programs are derived from data supplied regularly by each station and details of national television programs are obtained from information supplied by the Australian Broadcasting Commission. For the purpose of these tables the programs analysed are those of all metropolitan stations, twenty-two provincial commercial stations and, in the case of the National Service, those of ABV Melbourne. These are considered to be reasonably representative of the commercial and national television services.

The tables show the composition of programs under three headings:

Table I—Analysis of television programs by categories: metropolitan and provincial stations

Table II—Analysis of television programs by time periods:

Metropolitan and provincial stations

Table III—Television programs of Australian origin. Analysis by categories:

metropolitan and provincial stations.

The figures in Table III are based on the actual duration of Australian program matter and do not take into account the credit loadings allowed to commercial stations for certain types of program matter for the purpose of calculation of their performance towards meeting the Tribunal's requirements for the Australian content of television programs. The table shows the distribution of types of Australian programs both as percentages of all programs of Australian origin and as percentages of all programs televised.

At the foot of each Column in Tables I and III a conversion factor is shown to enable calculations of the time occupied by programs in each category.

Definition of program categories—The statistical system is based on a number of program categories. These are set out below:

Drama:

Serious Classical drama, works of major contemporary dramatists and other

dramatic productions which appear to have lasting value. Adventure

Drama with the main focus on action. Includes such themes as science

fiction and espionage.

Crime and suspense Programs in dramatic form concerned with crime and its detection.

Includes court room drama and plays in which suspense is

predominant, with or without a crime element.

Domestic and comedy Programs in dramatic form dealing with domestic life or family

relations, and those whose main purpose is to induce laughter.

Programs in dramatic form utilising 'Western' settings. Western

Programs in dramatic form which do not fall specifically under other

headings.

Light Entertainment:

Talent programs

Miscellaneous

Cartoons Matter predominantly in the form of animation or puppetry. Music programs

Programs in which currently popular music or music of the 'evergreen'

type is the predominant element.

Programs containing items generally handled by a compere. Includes Personality programs quizzes, panel games and interviews where the emphasis is on

displaying the subject rather than serious discussion.

Programs concentrating on competition generally at an amateur level

in any field of entertainment.

Variety Programs containing a mixture of comedy, music, dancing, gags and

patter, by professional or amateur talent, where the element of competition is not predominant.

Simultaneous or delayed presentation of competitive sports, sporting previews, news and talks and demonstrations of sporting techniques.

Programs reporting on current or recent happenings. Includes

newsreels, reports on weather and essential services.

Children:

Sport

News

Kindergarten All kindergarten sessions conducted by qualified staff.

Other Other programs which generally include a variety of items directed to

or presented for children.

| Family activities | Programs concerned with family activities and hobbies and the family as users of consumer goods and services. |
|-------------------|---|
| Information | Programs, of descriptive type, concerning agriculture, industry, travel, nature and science etc., also historical and biographical programs. |
| Current affairs | Programs dealing with social and economic problems of modern society. Includes news commentaries which deal with the subject matter 'in depth'. |
| Political matter | Programs concerning Australian Federal or State elections and by-elections, and special statements of importance by political leaders. |
| Religious matter | All programs originated by recognised religious bodies. |
| The arts | Programs concerning the graphic arts; readings of prose and poetry; literary and other art criticism, ballet and music of lasting value. |
| Educational: | |
| Formal | Programs of formal instruction at all levels which are specifically related to a recognised course of study. |
| Other | Programs of educational intent which are not directly related to a specific course of study. |

Advertising and other non-program matter have been included as part of the program in which they occur.

TABLE I ANALYSIS OF TELEVISION PROGRAMS BY CATEGORIES

| | Mei | tropolitan statio | ns | Provin | icial stations | |
|------------------------------|---------------------|---|----------------|----------------|----------------|------------------|
| Program category | Commercial National | | All stations | Commercial | National | All stations |
| | % | % | % | % | % | % |
| Drama: | | | | | | |
| Serious | 0.4 | 0.4 | 0.4 | 0.2 | 0.4 | 0.3 |
| Adventure | 10.9 | 7.4 | 10.1 | 10.3 | 7.4 | 8.7 |
| Crime | 7.4 | 1.3 | 6.0 | 6.1 | 1.3 | 3.5 |
| Domestic | 25.8 | 11.3 | 22.7 | 27.8 | 11.3 | 19.0 |
| Western | 3.3 | 0.2 | 2.6 | 3.0 | 0.2 | 1.5 |
| Miscellaneous | 3.4 | 1.0 | 2.9 | 2.2 | 1.0 | 1.6 |
| • | —— 51.1 | ——————————————————————————————————————— | | —— 49.5 | —— 21.6 | ——— 34.7 |
| Light Entertainment: | | | | | | |
| Cartoons | 8.1 | 1.2 | 6.6 | 3.9 | 1.2 | 2.5 |
| Light music | 1.7 | 2.9 | 1.9 | 2.3 | 2.9 | 2.6 |
| Personality | 6.6 | 2.4 | 5.7 | 9.3 | 1.4 | 5.6 |
| Talent | 0.3 | 0.2 | 0.3 | 0.7 | 0.2 | 0.4 |
| Variety | 3.2 | 2.9 | 3.1 | 3.9 | 2.9 | 3.4 |
| • | —— 19.8 | — 9.5 | —— 17.6 | —— 20.1 | —— 9.5 | 14.5 |
| Sport | 7.6 | 16.0 | 9.5 | 8.6 | 16.0 | 12.5 |
| News | 4.5 | 7.2 | 5.1 | 6.3 | 7.2 | 6.8 |
| Children: | | | | | | |
| Kindergarten | 3.8 | 14.7 | 2.6 | 14.7 | 14.7 | 9.0 |
| Other | 4.0 | 2.3 | 3.6 | 3.3 | 2.3 | 2.8 |
| | 7.8 | | 9.8 | 5.9 | —— 16.9 | —— 11.8 |
| Family activities | 2.0 | 1.5 | 1.9 | 1.8 | 1.5 | 1.0 |
| Information | 2.8 | 8.3 | 4.0 | 2.9 | 8.3 | 5.1 |
| Current affairs | 2.3 | 4.9 | 2.9 | 2.8 | 4.9 | 3.9 |
| Political matter | | | | 0.1 | | _ |
| Religious matter | 1.6 | 1.3 | 1.6 | 2.0 | 1.3 | 1.0 |
| The arts | 0.1 | 2.5 | 0.6 | | 2.5 | 1.3 |
| Education: | | | | | | |
| Formal | | 9.9 | 2.2 | _ | 9.9 | 5.2 |
| Other | 0.3 0.3 | 0.3 10.2 | 0.3 2.4 | 0.3 0.3 | 10.2 | 0.3 5. |
| | 100.0 | 100.0 | 100.0 | 100.0 | 100.0 | ——100. |
| 1% projected to 52 weeks and | | | | | | |
| rounded to the nearest half- | | | | | | |
| hour equals in duration per | | | | | | |
| station | 58 hours | 45½ hours | 55 hours | 40 hours | 45½ hours | 43 hours |

TABLE II
ANALYSIS OF TELEVISION PROGRAMS BY CATEGORIES

A. Metropolitan Stations

| | 6.00 | p.m. – 10.00 p. | m. | | 6.00 a.m. – 6.00 p.m. 10.00 p.m. – Midnight | | | |
|----------------------|----------------|-----------------|---------------|------------------|--|------------------|--|--|
| Program category | Commercial | National | All stations | Commercial | National | All stations | | |
| | % | % | % | % | % | % | | |
| Drama: | | | | | | | | |
| Serious | 0.6 | 1.1 | 0.8 | 0.3 | 0.1 | 0.3 | | |
| Adventure | 10.4 | 13.5 | 11.2 | 11.0 | 4.4 | 9.7 | | |
| Crime | 11.9 | 3.1 | 9.6 | 5.8 | 0.4 | 4.7 | | |
| Domestic | 33.0 | 22.6 | 30.2 | 23.4 | 6.0 | 19.9 | | |
| Western | 2.5 | 0.1 | 1.9 | 3.5 | 0.3 | 2.9 | | |
| Miscellaneous | 2.6 | 0.8 | 2.1 | 3.7 | 1.2 | 3.2 | | |
| | —— 61.0 | —— 41.2 | | 47.8 | 12.4 | 40.7 | | |
| Light entertainment: | | | | | | | | |
| Cartoons | 0.5 | 0.5 | 0.5 | 10.6 | 1.5 | 8.8 | | |
| Light music | 0.8 | 3.3 | 1.4 | 2.0 | 2.7 | 2.1 | | |
| Personality | 3.6 | 5.8 | 4.2 | 7.6 | 0.8 | 6.2 | | |
| Talent | 0.5 | 0.6 | 0.5 | 0.2 | / | 0.2 | | |
| Variety | 5.4 | 6.1 | 5.6 | 2.4 | 1.3 | 2.2 | | |
| • | —— 10.8 | —— 16.3 | ——— 12.2 | —— 22.8 | 6.3 | 19.5 | | |
| Sport | 3.8 | 5.6 | 4.3 | 8.9 | 20.9 | 11.4 | | |
| News | 14.4 | 17.0 | 15.0 | 1.3 | 2.6 | 1.5 | | |
| Children: | | | | | | | | |
| Kindergarten | - | and a second | | 5.0 | 21.6 | 8.4 | | |
| Other | | 0.3 | 0.1 | 5.3 | 3.2 | 4.9 | | |
| | | 0.3 | —— 0.1 | 10.3 | —— 24.8 | 13.3 | | |
| Family activities | 0.1 | 0.9 | 0.3 | 2.6 | 1.8 | 2.4 | | |
| Information | 4.0 | 8.6 | 5.2 | 2.3 | 8.1 | 3.5 | | |
| Current affairs | 5.8 | 8.7 | 6.6 | 1.2 | 3.2 | 1.6 | | |
| Political matter | 0.1 | | 0.1 | | | _ | | |
| Religious matter | | | - | 2.2 | 1.9 | 2.1 | | |
| The arts | | 1.4 | 0.4 | 0.1 | 3.0 | 0.7 | | |
| Education: | | | | | | | | |
| Formal | | | | - | 14.6 | 2.9 | | |
| Other | | | | 0.4 | 0.5 | 0.4 | | |
| | | | | 0.4 | —— 15.0 | —— 3.3 | | |
| | 100.0 | 100.0 | 100.0 | 100.0 | 100.0 | 100.0 | | |

TABLE II ANALYSIS OF TELEVISION PROGRAMS BY CATEGORIES

B. Provincial Stations

| | 6.00 | p.m. – 10.00 p.i | n. | | a.m. – 6.00 p.m. p.m. – Midnigh | |
|----------------------|---|------------------|----------------|-----------------|------------------------------------|---|
| Program category | Commercial | National | All stations | Commercial | National | All stations |
| | % | % | % | % | % | % |
| Drama: | | | | | | |
| Serious | 0.2 | 1.1 | 0.6 | 0.2 | 0.1 | 0.1 |
| Adventure | 12.3 | 13.5 | 12.9 | 9.2 | 4.4 | 6.6 |
| Crime | 10.5 | 3.1 | 6.8 | 3.5 | 0.4 | 1.8 |
| Domestic | 33.1 | 22.6 | 27.8 | 24.8 | 6.0 | 14.5 |
| Western | 3.2 | 0.1 | 1.6 | 2.8 | 0.3 | 1.5 |
| Miscellaneous | 2.4 | 0.8 | 1.6 | 2.1 | 1.2 | 1.6 |
| | —— 61.7 | —— 41.2 | —— 51.3 | — — 42.6 | ——— 12.4 | —— 26.1 |
| Light entertainment: | | | | | | |
| Cartoons | 0.6 | 0.5 | 0.6 | 5.7 | 1.5 | 3.4 |
| Light music | 1.0 | 3.3 | 2.1 | 3.1 | 2.7 | 2.8 |
| Personality | 3.8 | 5.8 | 4.8 | 12.4 | 0.8 | 6.1 |
| Talent | 1.1 | 0.6 | 0.8 | 0.4 | _ | 0.2 |
| Variety | 4.8 | 6.1 | 5.4 | 3.4 | 1.3 | 2.3 |
| • | ——————————————————————————————————————— | —— 16.3 | —— 13.7 | —— 25.0 | 6.3 | ——————————————————————————————————————— |
| Sport | 2.3 | 5.6 | 4.0 | 12.1 | 20.9 | 16.9 |
| News | 14.2 | 17.0 | 15.6 | 1.8 | 2.6 | 2.2 |
| Children: | | | | | | |
| Kindergarten | | _ | | 4.0 | 21.6 | 13.6 |
| Other | 0.7 | 0.3 | 0.5 | 4.8 | 3.2 | 3.9 |
| | — 0.7 | 0.3 | 0.5 | 8.8 | 24.8 | —— 17.5 |
| Family activities | 0.2 | 0.9 | 0.6 | 2.6 | 1.8 | 2.2 |
| Information | 2.9 | 8.6 | 5.8 | 2.8 | 8.1 | 5.7 |
| Current affairs | 6.5 | 8.7 | 7.6 | 0.8 | 3.2 | 2.1 |
| Political matter | 0.1 | | 0.1 | 0.1 | | |
| Religious matter | 0.1 | | 0.1 | 3.0 | 1.9 | 2.4 |
| The arts | | 1.4 | 0.7 | | 3.0 | 1.7 |
| Education: | | | | | | |
| Formal | | | | | 14.6 | 8.0 |
| Other | | | | 0.4 | 0.5 | 0.4 |
| | | | | 0.4 | | 8.4 |
| | 100.0 | 100.0 | 100.0 | 100.0 | 100.0 | 100.0 |
| | 100.0 | 10.0 | 100.0 | | | |

TABLE III

TELEVISION PROGRAMS OF AUSTRALIAN ORIGIN ANALYSIS BY CATEGORIES

A. Metropolitan Stations

| | Comm | | Nati | | All sta | |
|--------------------------------|----------------|-----------------|----------------|--------------|----------------|-----------------|
| Program category | Aust. programs | All programs | Aust. programs | All programs | Aust. programs | All programs |
| | % | % | % | % | % | % |
| Drama: | | | | | | |
| Serious | 0.1 | | | | 0.1 | |
| Adventure | 1.3 | 0.5 | 1.0 | 0.5 | 1.2 | 0.5 |
| Crime | 5.0 | 1.9 | | | 3.6 | 1.5 |
| Domestic | 7.1 | 2.8 | 1.5 | 0.8 | 5.6 | 2.3 |
| Western | 0.2 | 0.1 | | | 0.2 | 0.1 |
| Miscellaneous | 0.1 | | 0.2 | 0.1 | 0.1 | |
| | —— 13.8 | 5.3 | 2.7 | 1.4 | —— 10.8 | 4.4 |
| Light Entertainment: | | | | | | |
| Cartoons | 0.1 | | | | 0.1 | |
| Light music | 2.2 | 0.9 | 3.4 | 1.7 | 2.6 | 1.1 |
| Personality | 13.7 | 5.2 | 0.9 | 0.5 | 10.2 | 4.2 |
| Talent | 0.8 | 0.3 | 0.4 | 0.2 | 0.6 | 0.3 |
| Variety | 5.1 | 2.0 | 1.0 | 0.5 | 4.0 | 1.6 |
| • | —— 21.9 | 8.4 | 5.7 | 2.9 | | 7.2 |
| Sport | 17.4 | 6.6 | 25.6 | 13.0 | 19.7 | 8.0 |
| News | 11.0 | 4.5 | 14.1 | 7.2 | 12.5 | 5.1 |
| Children: | | | | | | |
| Kindergarten | 8.8 | 3.4 | 10.6 | 5.4 | 9.3 | 3.8 |
| Other | 9.4 | 3.6 | 3.5 | 1.8 | 7.8 | 3.2 |
| | —— 18.2 | 7.0 | | 7.2 | 17.1 | 7.0 |
| Family activities | 5.1 | 1.9 | 3.0 | 1.5 | 4.5 | 1.8 |
| Information | 3.1 | 1.2 | 6.7 | 3.4 | 4.0 | 1.7 |
| Current affairs | 6.2 | 2.3 | 9.5 | 4.8 | 7.1 | 2.9 |
| Political matter | 0.1 | | | | 0.1 | _ |
| Religious matter | 1.4 | 0.5 | 2.3 | . 1.2 | 1.6 | 0.7 |
| The arts | 0.2 | 0.1 | 2.9 | 1.5 | 0.9 | 0.4 |
| Education: | | | | | 0.5 | |
| Formal | | | 13.0 | 6.6 | 3.5 | 1.4 |
| Other | 0.7 | 0.3 | 0.4 | 0.2 | 0.7 | 0.3 |
| | —— 0.7 | 0.3 | | 6.8 | 4.2 | 1.7 |
| | 100.0 | 100.0 | | 100.0 | 100.0 | 100.0 |
| 1% projected to 52 weeks and | l | 130.0 | 100.0 | 100.0 | 100.0 | 130.0 |
| rounded to nearest ½ hour | | 50 hau | 22 hau | 45½ hours | 221/ ha | 55 h |
| equals in duration per station | 22 hours | 58 hours | 23 hours | 4372 nours | 22½ hours | 55 hours |

TABLE III

TELEVISION PROGRAMS OF AUSTRALIAN ORIGIN ANALYSIS BY CATEGORIES

B. Provincial Stations

| | Comm | Commercial | | onal | All sta | ations |
|--|----------------|-----------------|----------------|--------------|---|---|
| Program category | Aust. programs | All programs | Aust. programs | All programs | Aust. programs | All programs |
| | % | % | % | % | % | % |
| Drama: | | | | | | |
| Serious | | | | | | |
| Adventure | 0.8 | 0.3 | 1.0 | 0.5 | 0.9 | 0.4 |
| Crime | 1.9 | 0.8 | | | 0.8 | 0.4 |
| Domestic | 7.3 | 3.2 | 1.5 | 0.8 | 4.0 | 1.9 |
| Western | 0.2 | 0.1 | | | 0.1 | |
| Miscellaneous | 0.1 | | 0.2 | 0.1 | 0.1 | 0.1 |
| | ——— 10.3 | 4.4 | 2.7 | 1.4 | 5.9 | 2.8 |
| Light entertainment: | | | | | | |
| Cartoons | 0.1 | _ | | | | *************************************** |
| Light music | 2.7 | 1.2 | 3.4 | 1.7 | 3.1 | 1.5 |
| Personalities | 19.5 | 8.5 | 0.9 | 0.5 | 8.9 | 4.2 |
| Talent | 1.6 | 0.7 | 0.4 | 0.2 | 0.9 | 0.4 |
| Variety | 5.5 | 2.4 | 1.0 | 0.5 | 3.0 | 1.4 |
| • | 29.4 | <u>—</u> = 12.8 | 5.7 | 2.9 | ——————————————————————————————————————— | 7.5 |
| Sport | 18.3 | 8.0 | 25.6 | 13.0 | 22.5 | 10.7 |
| News | 14.5 | 6.3 | 14.1 | 7.2 | 14.3 | 6.8 |
| Children: | | | | | | |
| Kindergarten | 5.3 | 2.3 | 10.6 | 5.4 | 8.4 | 4.0 |
| Other | 6.8 | 3.0 | 3.5 | 1.8 | 4.9 | 2.3 |
| | —— 12.1 | 5.3 | ——— 14.1 | 7.2 | 13.3 | 6.: |
| Family activities | 4.0 | 1.8 | 3.0 | 1.3 | 5 3.4 | 1.0 |
| Information | 2.8 | 1.2 | 6.7 | 3.4 | 4 5.0 | 2.4 |
| Current affairs | 6.5 | 2.8 | 9.5 | 4.3 | 8.2 | 3.9 |
| Political matter | 0.2 | 0.1 | | | - 0.1 | |
| Religious matter | 1.4 | 0.6 | 2.3 | 1.3 | 2 1.9 | 0.9 |
| The arts | _ | | - 2.9 | | 5 1.6 | 0.3 |
| Education: | | | | | | |
| Formal | - | | 13.0 | 6.6 | 7.4 | 3.5 |
| Other | 0.6 | 0.3 | 0.4 | 0.2 | 0.5 | 0.2 |
| | 0.6 | 0.3 | | | | |
| 1% projected to 52 weeks and rounded to nearest ½ hour | 100.0 | 43.5 | | | | |

40 hours

23 hours

451/2 hours

201/2 hours

43 hours

in duration per station. 17½ hours

Australian Content of Television Programs Points Systems—effective from 8 February 1976

1. Programs shall be arranged so that, by applying the scale of points shown in the following table, a total number of points, not less than the number of hours of program transmission, is attained over the full statistical period of 52 weeks. For the purposes of this requirement, the period between 12.00 midnight and 6.00 a.m. the following day will be disregarded.

AUSTRALIAN CONTENT OF TELEVISION PROGRAMS— SCALE OF POINTS PER HOUR FOR AUSTRALIAN PROGRAMS (effective 8.2.76)

| | Peak | time | | peak |
|--|-------------------|---------------|-----------------|---------------|
| Category | 1st Release | 1st Repeat | l st Release | 1st Repeat |
| Drama one-shot—Indigenous and other | | | | |
| forms of very high quality television specials | 20(a),(b) | 6 | 10 | 2 |
| Drama series and Cinema films—Indigenous | 5(a),(b) | 2 | 4 | 1 |
| Drama serials—Indigenous | 5(a),(b) | 1/2 | 3 | 1/2 |
| Drama part indigenous | 19(a),(b) | 5 | 9 | 2 |
| (One-shot, series, serials and | 18(a),(b) | 5 | 9 | 2 |
| cinema films) | 17(a),(b) | 5 | 8 | 2 |
| <i></i> , | 16(a),(b) | 4 | 8 | 2 |
| | 15(a),(b) | 4 | 8 | 2 |
| | 14(a),(b) | 4 | 7 | 1 |
| | 13(a),(b) | 3 | 7 | i |
| | 12(a),(b) | 3 | 6 | 1 |
| | 11(a),(b) | 3 | 6 | 1 |
| | 10(a),(b) | 3 | 5 | i |
| | 9(a),(b) | 2 | 5 | 1 |
| | 8(a),(b) | 2 | 4 | i |
| | 7(a),(b) | 2 | 4 | î |
| | 6(a),(b) | 2 | 3 | i |
| | 5(a),(b) | 2 | 3 | 1 |
| | 4(a),(b) | 1 | 3 | 1/2 |
| | 3(a),(b) | i | 2 | 1/2 |
| The arts, education | 10 ^(b) | 5 | 3 | 1 |
| Light entertainment | 10 ^(b) | 3 | 5 | 1 |
| (Including variety, tonight shows, | 9(b) | 2 | 5 | 1 |
| quiz and panel shows etc.) | 8(b) | 2 | 4 | 1 |
| | 7(b) | 2 | 4 | 1 |
| | 6 ^(b) | 2 | 3 | 1 |
| | 5(b) | 2 | 3 | 1 |
| | 4(b) | 1 | 3 | 1/2 |
| | 3(b) | 1 | 2 | 1/2 |
| | 2 | 1/2 | 1 | 1/2 |
| | 1 | 1/2 | 1 | 1/2 |
| | 1/2 | 1/2 | 1/2 | 1/2 |

| News | 5(b) | N.a. | 5 | N.a. |
|---|------|------|------|------|
| Current affairs | 5(b) | 2 | 5 | 2 |
| Documentary | 5(b) | 2 | 3 | 1 |
| Children's programs: | | | | ٠ |
| Children's 'C' programs | 5 | 2 | 20 | 6 |
| School-age children's quota | 5(a) | 2 | 5(a) | 2 |
| Kindergarten programs | 3 | 1 | 3 | 1 |
| Non-quota children's programs | 2 | 1 | 2 | 1 |
| Information | 5(b) | 2 | 5 | 2 |
| (Including cooking, physical culture, | 4(b) | 2 | 4 | 2 |
| gardening, direct telecasts of sporting | 3(b) | 1 | 3 | 1 |
| events) | 2 | 1 | 2 | 1 |
| · | 1 | 1/2 | 1 | 1/2 |
| | 1/2 | 1/2 | 1/2 | 1/2 |
| Other Australian programs | | | | |
| (including second and all subsequent repeats) | 1/2 | 1/2 | 1/2 | 1/2 |

⁽a) Drama and school-age children's quota programs in excess of their respective requirements (drama 8 hours—children's 10 hours) per 28-day statistical periods earn an additional bonus of five points per hour. Applies to first-run material only.

- 2. Not less than 104 hours in aggregate of first release Australian drama shall be televised annually between the hours of 6.00 p.m. and 10.00 p.m.
- 3. Not less than 10 hours of programs for children of school age (produced in accordance with recommendations contained in the Board's publication *Production Guidelines for Children's Television Programs*) shall be televised each 28-day statistical period between the hours of 4.00 p.m. and 7.30 p.m.
- 4. The Tribunal may vary the scale of points on application in special circumstances to recognise programs of special merit involving exceptional opportunities for Australian creative talent.
- 5. The Tribunal may vary any of the requirements set out above if circumstances arise which would prevent a station's adequate compliance with them under reasonable conditions.
- 6. Definitions

The following definitions shall apply:

First release

First presentation of a program in a station's service area. The subsequent use of the program by another station serving the same area will not be accepted as a first release.

First reneat

The second presentation of a program in a station's service area.

Statistical periods

Calculations will be made on the basis of 28-day periods so that stations may be aware of their progress towards meeting the requirements over the full 52 weeks of the year. In accordance with the Board's previous practice, compliance with the requirements will be calculated over the statistical year. No allowance will be made for the production lay-off period which occurs during four weeks of the holiday season. The Tribunal's calculations will be made over the full statistical year of the thirteen 28-day periods.

Drama

With the exception of Australian cinema films, this is limited to programs in the form of a fully scripted play, based on the traditional concept of theatrical drama, which has been cast and produced in Australia on a fully professional basis for release on television. The term does not include sketches incidental to variety programs, or characterisations in documentary, discussion or similar programs, or any other form of program involving the incidental use of actors or actresses.

The extent to which Australian cinema films qualify as television drama will be determined by the Tribunal on the basis of the Australian involvement in each particular film.

⁽b) Additional one point per hour credited to first-release programs (except serials) containing music composed and performed by Australians. Serials comprising several episodes per week will be credited with a music bonus to a maximum of one point for the week.

Drama, One-shot

This is a self-contained play or short series dealing with a single story as distinct from a long series with a continuing theme and characters. Collections of such programs in an anthology series qualify. The Tribunal will consider the claims of cinema films which are produced with a view to eventual release on television and in which television stations are involved financially or otherwise at the production stage.

Drama, Indigenous

This is drama written in Australia or by Australians as defined in section 114(3) of the Broadcasting and Television Act, produced and performed by Australians in Australia.

Drama, Part indigenous

This is drama, one or more basic elements of which (writing, acting or production) are non-Australian. The Tribunal considers each such case on its merits in deciding the extent to which it is indigenous. Points value will be allocated by the Tribunal depending on the extent of Australian involvement.

Specials

The quota of four specials per year may be met by televising one-shot drama or variety spectaculars using higher than normal budgets and employing substantial numbers of Australians.

The arts

Programs of fine music, art, ballet, literature, classical drama etc. Includes serious reviews and criticisms of all art forms.

Education

Programs of formal instruction at all levels specifically related to a recognised course of study, as well as programs of educational intent not necessarily related to a specific course of study.

Light entertainment

Includes variety, light music, 'Tonight' type shows, quiz and panel shows etc. The Tribunal allocates points depending upon various aspects of individual programs.

Now

Programs reporting on current or recent happenings and including film coverage of international, national and local events, reports on weather and essential services.

Current affairs

Programs dealing with social, economic and other issues of modern society. Includes interviews and commentaries dealing in depth with news items.

Documentary

Programs which may cover past, present and future aspects of a particular subject in a full and factual manner

Children's 'C' programs

Programs classified 'C' by the Tribunal on the recommendation of its Children's Advisory Committee for use between 4.00 p.m. and 5.00 p.m. on weekdays.

School-age children's quota

Programs produced in accordance with *Production Guidelines for Children's Television Programs* and televised between 4.00 p.m. and 7.30 p.m. Includes drama designed specifically for children and may include a proportion of imported material approved by the Tribunal for use in meeting the quota.

Kindergarten programs

Programs specifically designed and presented in a kindergarten teaching format for pre-school age children.

Non-quota children's programs

Other children's programs produced specifically for children, which do not meet the Guidelines.

Information

Includes cooking, physical culture, gardening, hobbies etc. The Tribunal allocates points depending upon various aspects of individual programs.

Direct coverage of sporting events

The term 'direct coverage' (as distinct from panel, interview and result services) normally involves the use of outside broadcast facilities to provide an instantaneous pictorial account of the event. It also includes the first release in recorded form in cases where instantaneous coverage is not possible, by reason of legal requirements, time zone differences or availability of technical facilities.

Other Australian programs

Includes sporting discussions and interviews, and the second and all subsequent repeats of programs.

| Programs | Category | POINTS PER HOUR Peak time Off-peak | | | |
|--|--|--|---------------|--------------------|---------------|
| | | 1st Release | lst Repeat | 1st Release | 1st Repeat |
| A | | | | | |
| Abba in Sweden | Documentary (for half duration) | . 5 | 2 | 3 | 1 |
| Abba — The Movie | Cinema films — part indigenous | 5 | 2 | 3 | 1 |
| Abbott and Costello (cartoon series) Episodes 1-25 Episodes 26, 27 & 29-39 | Non-quota children's programs No points For half duration | 2 | 1 | 2 | 1 |
| Episode 28 Ace of Wands | For quarter duration School-age children's | | | | |
| (Thames) | quota | 5 | | oints | 2 |
| Access | Current affairs Education | 5 10 | 2 5 | 5 3 | 2 1 |
| Activeight Adams After Noon | Current affairs | 5 | 2 | 5 | 2 |
| Adam's Woman | Drama part — indigenous (cinema films) | 3 | 1 | 2 | 1/2 |
| Adventure Unlimited | Documentary | 5 | 2 | 3 | 1 |
| Adventure Unlimited | Drama series — indigenous | 5 | 2 | 4 | î |
| Adventures of Barry McKenzie, The | Cinema films — indigenous | 6(a) | 2 | 4 | î |
| Adventures of Black Beauty | School-age children's quota | | - | oints ease only | |
| Africans, The After the A Bombs | 'Specials' quota | 20 | 6 | 10 | 2 |
| (SBS Prod., Perth) | Documentary | 6(a) | 2 | 3 | 1 |
| After the Tears | Documentary | 5 | 2 | 3 | 1 |
| Against the Wind: Opening presentation | 'Specials' quota and drama quota | 21 ^(a) | 6 | 10 | 2 |
| Other episodes | Drama series—indigenous | 10 | 2 | 4 | 1 |
| Agricultural Maga- zine | Information | 5 | 2 | 5 | 2 |
| Aida | 'Specials' quota | 20 | 6 | 10 | 2 |
| Alfie | Non-quota children's programs | 2 | 1 | 2 | 1 |
| Aliens Among Us | Documentary | 6 ^(a) | 2 | 3 | 1 |
| All About Us (BTQ) | School-age children's quota | 5 | 2 | 5 | 2 |
| All at Sea | 'Specials' quota and | 20 | 6 | 10 | 2 |
| All In Five (TNQ) | One-shot drama — indigenous Non-quota children's | 20 2 | 6 1 | 10 2 | 2 1 |
| All Stars Sweep Stakes | programs Light entertainment | 3 | 1 | 2 | 1/2 |
| Almost Anything Goes (0/10) | Light entertainment | 2 | 1/2 | 1 | 1/2 |
| Alternative, The | 'Specials' quota and one-shot drama — | 21 ^(a) 21 ^(a) | 6 6 | 10 10 | 2 2 |
| Alternatives, The | indigenous | | | | |
| (STW) | Documentary | 5 | 2 | 2 | 1 |
| Alvin Purple (movie) | Documentary Cinema films | 5 6 ^(a) | 2 2 | 3 4 | 1 1 |
| and and | — indigenous | 0(-) | 2 | 4 | 1 |

| | | POINTS PER HOUR Peak time Off-peak | | | |
|---|--|---------------------------------------|----------------|----------------|--------------|
| Programs | Category | lst Release | l st Repeat | lst Release | 1st Repea |
| Alvin Purple (series) | Drama series—indigenous (Already televised by the ABC in most areas) | 6 ^(a) | 2 | 4 | 1 |
| Alvin Rides Again | Cinema films—indigenous | 6 ^(a) | 2 | 4 | 1 |
| Amazing Doris Stokes— Profile of a Psychic, | 3 | | | | |
| The | Documentary | 5 | 2 | 3 | 1 |
| Amazing Miss A | Light entertainment | 5 | 2 | 3 | 1 |
| Amco Cup | Information (sport) | 1 | 1/2 | 1 | 1/2 |
| And Their Ghosts May Be Heard | Documentary | 5 | 2 | 3 | 1 |
| And Millions Will | One-shot drama — Part | $12^{(a)}$ | 3 | 6 | 1 |
| Die Andrew Harwood Pres- | Indigenous Light entertainment | 6 | 2 | 3 | 1 |
| ents (BTQ) Andy Williams' Aust- | Light entertainment | 5 | 2 | 3 | 1 |
| ralian Concert Animal Parade | Non-quota children's | 2 | 1 | 2 | 1 |
| Another Saturday Night (TVT) | Programs Light entertainment | 5 | 2 | 3 | 1 |
| Another Side of | Documentary | 5 | 2 | 3 | 1 |
| Lonelieness (STW) Anything Can Happen | Light entertainment | 1/2 | 1/2 | 1/2 | 1/2 |
| Anzac | Documentary | 5 | 2 | 3 | 1 |
| Arcade | 'Specials' quota | 21 ^(a) | 6 | 10 | 2 |
| Episode 1 | and | 21 | Ū | | |
| | One-shot Drama— indigneous | 21 ^(a) | 6 | 10 | 2 |
| Other episodes | Drama serials—indigenous | $6^{(a)}$ | 1/2 | 3 | 1/2 |
| Are You Being Served? | Drama—part indigenous | 4 | 1 | 3 | 1/2 |
| Around the World in Eighty Days (API) | Non-quota children's programs | 2 | 1 | 2 | 1 |
| Arrabella's Attic | Kindergarten | 3 | 1 | 3 | 1 |
| Arthur Hailey (TVW) | Current affairs | 5 | 2 | 5 | 2 |
| Ask the Leyland Brothers | School-age children's quota or | 6 ^(a) | 2 | 5 | 2 |
| | Documentary | $6^{(a)}$ | 2 | 3 | 1 |
| Aspect (CBN) | Current affairs | 5 | 2 | 5 | 2 |
| At Home | Information | 1 | 1/2 | 1 | 1/2 |
| Attack by Killer Shark | Documentary | $6^{(a)}$ | 2 | 3 | 1 |
| Australian Beach Girl Final (TVW) | Light entertainment | 5 | 2 | 3 | 1 |
| Australian Beauty Pageant (TVW — 1978) | Light entertainment | 5 | 2 | 3 | 1 |
| Australian Diet Test (STW) | Documentary | 5 | 2 | 3 | 1 |
| Australian Film Institute Awards | 'Specials' quota | 20 | 6 | 10 | 2 |
| Australian Football Championship | Information (Sport) | 1 | 1/2 | 1 | 1/2 |
| Australian Music to the World | Documentary | 6 ^(a) | 2 | 3 | 1 |
| Australian Popular Song Festival (1978) | 'Specials' quota | 20 | 6 | 10 | 2 |
| Australian Sex, Love and Marriage Test | Information | 10 | 4 | 10 | 4 |

| | | POINTS PER HOUR Peak time Off-peak | | | |
|--|---|---------------------------------------|---------------|----------------|--------------|
| Programs | Category | 1st Release | 1st Repeat | 1st Release | lst Repea |
| Australian Variety Artists' Awards (Mo Awards) | Light entertainment | 7 | 2 | 4 | 1 |
| Australians at War | Documentary | 10 ^(a) | 2 | 5 | 1 |
| Australia's Night of Stars at the United Nations | 'Specials' quota | 20 | 6 | 10 | 2 |
| Azitiz (BTQ) B | Current affairs | 5 | 2 | 5 | 2 |
| Baby Makers, The | Documentary | 5 | 2 | 3 | 1 |
| Bailey's Bird | 'C' children's programs 4.00-5.00 p.m. Monday-Friday | _ | _ | 20 | 6 |
| | other times; or | 5 | 2 | 5 | 2 |
| | drama — part indigenous | 3 | 1 | 2 | 1/2 |
| Bandstand | Light entertainment | 7 | 2 | 4 | 1 |
| Barrier Reef | School-age children's quota or | 6 ^(a) | 2 . | 5 | 2 |
| | Drama series — indigenous | $6^{(a)}$ | 2 | 4 | 1 |
| Barranggay Dancers (BTQ) | The arts | 10 | 5 | 3 | 1 |
| Barry Crocker Comedy Hour | Light entertainment | 10 | 3 | 5 | 1 |
| Barry Crocker — With a Song in My Heart | Light entertainment | 10 | 3 | 5 | 1 |
| Bats | School-age children's quota or | 5 | | 5 | |
| | Education | 10 | 5 | 3 | 1 |
| Battle of Eureka Stock- ade, The | One-shot drama — indigenous | 21 ^(a) | 6 | 10 | 2 |
| Bay City Rollers in Australia | Light entertainment | 4 | 1 | 3 | 1/2 |
| Beach Boys in Australia | Light entertainment | 3 | 1 | 2 | 1/2 |
| Beating Around the Bush (NBN) | Documentary | 5 | 2 | 3 | 1 |
| Beatles, The (cartoon) series) | Non-quota children's programs (for half | 2 | 1 | 2 | 1 |
| Bee Gees in Concert (HSV) | duration) Light entertainment | 6 | 2 | 3 | 1 |
| Beetle Bailey (cartoon) series) | Non-quota children's programs (for half duration) | 2 | 1 | 2 | 1 |
| Be My Guest (BCV) | Current affairs | 5 | 2 | 5 | 2 |
| Beauty Box (BTV) | Information | 1/2 | 1/2 | 1/2 | 1/2 |
| Beauty Club (BTV) | Information | 1/2 | 1/2 | 1/2 | 1/2 |
| Behind the Scenes | The arts | 10 | 5 | 3 | 1 |
| Best of Abba, The | Light entertainment | 4 | 1 | 3 | 1/2 |
| Best We Can Expect | Documentary | 5 | 2 | 3 | 1 |
| Better Half | All other Australian programs | 1/2 | 1/2 | 1/2 | 1/2 |
| Better Sex, The | Light entertainment | 1/2 | 1/2 | 1/2 | 1/2 |
| Benny Hill in Australia (0/10) | 'Specials' quota | 20 | 6 | 10 | 2 |
| Benson & Hedges World Series Cup | Information (sport) | 1 | 1/2 | 1 | 1/2 |
| B.H.P. High School Quiz | Non-quota children's programs if televised in family | | 1 | 2 | 1 |
| | and children's time; otherwise Light entertainment | e ½ | 1/2 | 1/2 | 1/2 |
| 160 | | | | | |

| | | POINTS PER HOUR Peak time Off-peak | | | |
|---|-------------------------------|---------------------------------------|---------------|----------------|--------|
| Programs | Category | 1st Release | 1st Repeat | 1st Release | 1 s t |
| | Curegory | Vetense | кереш | Neieuse | Repeat |
| Beyond the Kimberley Coast | Documentary | 5 | 2 | 3 | 1 |
| Big Bloo Roo Show, The (CTC) | Kindergarten programs | 4(a) | 1 | 3 | 1 |
| Big Brown Beastie | Documentary | 5 | 2 | 3 | 1 |
| Big Night Out (ATV) | Light entertainment | 7 | 2 | 4 | 1 |
| Bike In the Window, The | 'C' children's programs | | _ | 20 | 6 |
| , | 4.00-5.00 p.m. Monday-Friday | | | | |
| | other times; or | 5 | 2 | 5 | 2 |
| | One-shot drama—Indigenous | 20 | 6 | 10 | 2 |
| Billy Burton's One Night Stand (NBN) | Light entertainment | 5 | 2 | 3 | 1 |
| Birds in the Bush | Drama series—Indigenous | 5 | 2 | 4 | 1 |
| Birthday Calls | Non-quota children's programs | 2 | 1 | 2 | 1 |
| Birthday Book | Non-quota children's programs | 2 | ī | 2 | 1 |
| Black Arrow (API) | 'C' children's programs | | | 20 | 6 |
| | 4.00–5.00 p.m. Monday–Friday | | | | _ |
| | Other times | 6(a) | 2 | 5 | 2 |
| | One-shot drama—Indigenous | 21 ^(a) | 6 | 10 | 2 |
| Black Beauty (Hanna- | Drama part-indigenous | 16 | 4 | 8 | 2 |
| Barbera) | or | | | | |
| | School-age children's | | | | |
| | quota | 5 | 2 | 5 | 2 |
| Blind Date | Light entertainment | 1 | 1/2 | 1 | 1/2 |
| Blue Fire Lady | Cinema films — indigenous | 6(a) | 2 | 4 | 1 |
| Bluestone Boys, The | Drama serials — indigenous | 5 | 1/2 | 3 | 1/2 |
| Blue Water, White Death | Documentary | 5 | 2 | 3 | 1 |
| Bluey | Drama series — indigenous | 5 | 2 | 4 | 1 |
| Blundell, Spence and Co. | Light entertainment | 11 ^(a) | 3 | 5 | 1 |
| Bob Hope in Australia | 'Specials' quota | 20 | 6 | 10 | 2 |
| Bobby Dazzler | Drama series — indigenous | 5 | 2 | 4 | 1 |
| Bobby Limb and Dawn Lake | 'Specials' quota | 20 | 6 | 10 | 2 |
| Show — Showbiz Bolshoi Ballet (Regent | The arts | 10 | 5 | 3 | 1 |
| Theatre) | | | | | |
| Boney | Drama series — indigenous | 6 ^(a) | 2 | 4 | 1 |
| Born to Lead | Documentary | 5 | - 2 | 3 | 1 |
| Box, The (Movie) | Cinema films—indigenous | 5 | 2 | 4 | 1 |
| Box, The | Drama serials—indigenous | 5 | 1/2 | 3 | 1/2 |
| Bookshelf (CTC) | Non-quota children's programs | 2 | 1 | 2 | 1 |
| B.P. Showcase '78 | See entry under 'S' below | | | | |
| Brian Cadd in Concert | Light entertainment | 8 | 2 | 4 | 1 |
| Brian Henderson Remembers | Light entertainment | 7 | 2 | 4 | 1 |
| Brumby Innes | One-shot drama—indigenous | 20 | 6 | 10 | 2 |
| Brumby's Run | Documentary | 5 | 2 | 3 | 1 |
| Bryan Ferry in Australia | Light entertainment | 5 | 2 | 3 | 1 |
| BTV Juniors | School-age children's | 5 | 2 | 5 | 2 |
| Buddies Club News | quota Non-quota children's | 2 | 1 | 2 | 1 |
| Ruddy Dich Ric Dond (TVT) | programs | 2 | 14 | 1 | 14 |
| Buddy Rich Big Band (TVT) | Light entertainment | 2 | ½ 1 | 1 | 1/2 |
| Bunnings Workshop (STW) Burke and Wills Special | Information Documents su | 2 5 | 1 2 | 2 | 1 |
| Burke and wills Special | Documentary | 3 | 2 | 3 | 1 |

| | | POINTS PER HOUR Peak time Off-peak | | | | |
|---|---|---------------------------------------|----------------|----------------|--------|--|
| Programs | | Peak 1st | peak 1st | | | |
| | Category | Release | 1 st Repeat | 1st Release | Repeat | |
| Burt Bacharach in Australia | Light entertainment | 5 | 2 | 3 | 1 | |
| Bush Bunch | 'C' children's programs: | | | | | |
| | 4.00-5.00 p.m. Monday-Friday | | | 20 | 6 | |
| | Other times | 5 | 2 | 5 | 2 | |
| | or Drama series — indigenous | 5 | 2 | 4 | 1 | |
| Bushranger, The | One-shot drama — indigenous | 20 | 6 | 10 | 2 | |
| Buttons and Lyn (NBN) | Non-quota children's programs | 2 | 1 | 2 | 1 | |
| But Will I Still Be Able To Drive My Car | Documentary | 5 | 2 | 3 | 1 | |
| Buylines (TNT) C | Information | 1/2 | 1/2 | 1/2 | 1/2 | |
| Cabes (TVW) | Documentary | 5 | 2 | 3 | 1 | |
| Cairns: Face to Face | Current affairs | 5 | 2 | 5 | 2 | |
| Camels on Wheels | Documentary | 5 | 2 | 3 | 1 | |
| Canberra — A City for All Seasons | Documentary | 5 | 2 | 3 | 1 | |
| Chicago in Concert (TEN) | Light entertainment | 3 | 1, | 2 | 1/2 | |
| Christmas Star, A (API) | School-age children's quota | 5 | 2 | 5 | 2 | |
| Canberra Police: 50 Years Strong (CTC) | Documentary | 5 | 2 | 3 | 1 | |
| Candid Comments | All other Australian programs | 1/2 | 1/2 | 1/2 | 1/2 | |
| Candidates, the Election and You, The (WIN) | Current affairs | 5 | 2 | 5 | 2 | |
| Carefree Cooking (TVT) | Information | 2 | 1 | 2 | 1 | |
| Carleton in the Middle East | Documentary | 5 | 2 | 3 | 1 | |
| Carol Burnett Show Ep. 7311 (same program as 'Sunday Night at the Opera House') | Light entertainment | 7 | 2 | 4 | 1 | |
| Carols by Candlelight (ATV) | Light entertainment | 6 | 2 | 3 | 1 | |
| Carrots | Drama series—indigenous | 5 | 2 | 4 | 1 | |
| Cars That Ate Paris, The | Cinema films—indigenous | 6(a) | 2 | 4 | 1 | |
| Carstenz: Glacier of the Equator | Documentary | 5 | 2 | 3 | 1 | |
| Cartoon Corner (hosting) | All other Australian programs | 1/2 | 1/2 | 1/2 | 1/2 | |
| Casebook | Information | 2 | 1 | 2 | 1 | |
| Case for the Defence (series) | Drama series—indigenous | 5 | 2 | 4 | 1 | |
| Case for the Defence | One-shot drama—Indigenous | 20 | 6 | 10 | 2 | |
| Cash and Company | Drama series—indigenous | 6(a) | 2 ½ | 4 ½ | 1 ½ | |
| Casino 10 (0/10) Cass | Light entertainment One-shot drama—indigenous | ½ 20 | 6 | 10 | 2 | |
| | and 'Specials' quota | 20 | 6 | 10 | 2 | |
| Castaway Coast | Documentary | 5 | 2 | 3 | 1 | |
| 19/6 Castrol International Rally (CTC/TEN) | Information (sport) | 1 | 1/2 | 1 | 1/2 | |

| | | POINTS PER HOUR Peak time Off-peak | | | |
|----------------------------|-------------------------------|---------------------------------------|---------------|----------------|---------------|
| | | | | | peak |
| Programs | Category | l st Release | 1st Repeat | 1st Release | 1st Repeat |
| | | | | | • |
| Catch a Rainbow | 'C' children's programs: | | | 20 | 6 |
| | 4.00-5.00 p.m. Monday-Friday; | | | | |
| | Other times | 5 | 2 | 5 | 2 |
| Catch Kandy | 'C' children's programs: | | | | |
| • | 4.00-5.00 p.m., Monday-Friday | | | 20 | 6 |
| | Other times; or | $6^{(a)}$ | 2 | 5 | 2 |
| | Drama series—indigenous | $6^{(a)}$ | 2 | 4 | 1 |
| Catch Us If You Can (STW) | Documentary | 5 | 2 | 3 | 1 |
| Cattle Country | Information | 2 | 1 | 2 | 1 |
| Catwalk | Drama series—indigenous | 6(a) | 2 | 4 | 1 |
| Caulfield Cup | Light entertainment | 7 | 2 | 4 | î |
| Variety Special (HSV) | Light entertainment | , | L | 7 | 1 |
| | Light antastainment | 7 | 2 | 4 | 1 |
| CBN — 8 Night of Stars | Light entertainment | | 1/2 | | 1 1/2 |
| Celebrity Game (0/10) | Light entertainment | 1 | | 1 | |
| Celebrity Squares (9) | Light entertainment | 2 | 1/2 | 1 | 1/2 |
| Celebrity Tattletales | Light entertainment | 2 | 1/2 | 1 | 1/2 |
| Ceylon — Faith, Hope | Documentary or | 5 | 2 | 3 | 1 |
| But No Charity (TVW) | 'Specials' | | | | |
| | quota (TVW) only) | 20 | 6 | 10 | 2 |
| Champion of Champions | Information (sport) | 1 | 1/2 | 1 | 1/2 |
| Channel Nine's Super | Non-quota children's | 2 | 1 | 2 | 1 |
| Cartoon Show (NWS) | programs | | | | |
| Chant of Jimmy Black- | Cinema films—indigenous | 6(a) | 2 | 4 | 1 |
| smith, The | 3 | | | | |
| Chard (TVW) | Light entertainment | 7 | 2 | 4 | 1 |
| Charity Challenge | Light entertainment | 1/2 | 1/2 | 1/2 | 1/2 |
| Charles Skase (HSV) | Information | 1 | 1/2 | 1 | 1/2 |
| Children's Channel Ten | Non-quota children's | 2 | 1 | 2 | 1 |
| Children's Chamber Ten | - | 2 | 1 | 2 | 1 |
| Ch:142- Wa-14 | programs | 2 | | 2 | - |
| Children's World | Non-quota children's | 2 | 1 | 2 | 1 |
| CI II II DI | programs | _ | ٠, | _ | • |
| Child's Play | School-age children's | 5 | 2 | 5 | 2 |
| | quota | _ | | | |
| China: The New Invasion | Documentary | 5 | 2 | 3 | 1 |
| (STW) | | | | | |
| China: The Open Door (STW) | Documentary | 5 | 2 | 3 | 1 |
| Chopper Squad (series) | Drama series—indigenous | $6^{(a)}$ | 2 | 4 | 1 |
| Chopper Squad (0/10) | 'Specials' quota and | 20 | 6 | 10 | 2 |
| | One-shot drama—indigenous | 20 | 6 | 10 | 2 |
| Chris Kirby Show | Light entertainment | 7 | 2 | 4 | 1 |
| Christmas Carol, A (API) | 'C' children's programs: | | | 20 | 6 |
| | 4.00–5.00 p.m. Monday–Friday | | | | |
| | Other times | 6(a) | 2 | 5 | 2 |
| | or | 0., | | 3 | 2 |
| | One-shot drama—indigenous | 21 ^(a) | 6 | 10 | 2 |
| Chaistana Ia Tha Naishhaa | | | | | |
| Christmas In The Neighbor- | Light entertainment | 8 | 2 | 4 | 1 |
| hood | T. 1 | - | • | | |
| Christmas Is | Light entertainment | 7 | 2 | 4 | 1 |
| Christmas Show, The (TVW) | Light entertainment | 5 | 2 | 3 | 1 |
| Christmas at the Centre | Light entertainment | 4 | 1 | 3 | 1/2 |
| (TVW) | | | | | |
| City's Child, A | One-shot drama—indigenous | 21 ^(a) | 6 | 10 | 2 |
| Class of '74/75 | Drama serials—Indigenous | $6^{(a)}$ | 1/2 | 3 | 1/2 |
| Click Zimmerman | Light entertainment | 6 | 2 | 3 | 1/2 |
| Show (BTQ) | | - | | | |
| Climb To The Clouds | Documentary | 5 | 2 | 3 | 1 |
| | · · | - | _ | - | * |
| | | | | | |

| | | | | PER HOUR | 2 |
|---|--|----------------|---------------|----------------|---------------|
| | | | time | | peak |
| Programs | Category | 1st Release | 1st Repeat | 1st Release | 1st Repeat |
| Close Up (QTQ) | Current affairs | 5 | 2 | 5 | 2 |
| Clue Club | Drama—Part indigenous or | 3 | 1 | 2 | 1/2 |
| (Hanna-Barbera) | Non-quota children's program | 2 | 1 | 2 | 1 |
| Coastal Country (TNT) | Light entertainment | 6 | 2 | 3 | 1 |
| Coast Town Kids | 'C' children's programs: | | | 20 | |
| (Andromeda production) | 4.00-5.00 p.m. Monday-Friday Other times; or | 5 | 2 | 20 5 | 6 2 |
| | Drama series—indigenous | 5 | 2 | 4 | 1 |
| Cocos Incident, The (TVW) | Documentary Documentary | 5 | 2 | 3 | 1 |
| Coffee Break (NBN) | Information | -1 | 1/2 | 1 | 1/2 |
| Colleen | Light entertainment | 10 | 3 | 5 | 1 |
| Collie-The Power Centre (BTW/GSW) | Documentary | 5 | 2 | 3 | 1 |
| Colour Me Dead | Cinema films—part indigenous | 3 | 1 | 2 | 1/2 |
| Come Out Fighting | One-shot drama—indigenous | 21(a) | 6 | 10 | 2 |
| Comment (VEW) | Current affairs | 5 | 2 | 5 | 2 |
| Commodore Cup Community Affairs, A | Information (sport) | 1 | 1/2 | 1 | 1/2 |
| (STW) | Information | 5 1 | 2 1/2 | 5 1 | 2 |
| Community Billboard Compass (RVN/AMV) | Information Current affairs | 5 | 2 | 5 | 2 |
| Concentration | Light entertainment | 1/2 | 1/2 | 1/2 | 1/2 |
| Conceptual Approach to, A (South Australian Film Corporation) | Education | 10 | 5 | 3 | 1 |
| Concern 80s | Current affairs BCV/GLV/STV | 10 | 5 | 10 | 5 |
| | Other stations | 5 | 2 | 5 | 2 |
| Concert Of The Decade | Light entertainment | 5 | 2 | 3 | 1 |
| Confessions of Ronald Biggs | Documentary | 5 | 2 | 3 | 1 |
| Connecticut Yankee in King Arthur's Court, A | 'C' children's programs: | | | 20 | |
| (API) | 4.00-5.00 p.m. Monday-Friday Other times or | 6(a) | | 20 5 | 6 2 |
| (Al I) | One-shot drama—Indigenous | 21(a) | 6 | 10 | 2 |
| Connections (CTC) | Light entertainment | 2 | 1/2 | 1 | 1/2 |
| Contact (ITQ) | Current Affairs, | 5 | 2 | 5 | 2 |
| Cooking Better | Current Amans, | 3 | 2 | , | 2 |
| Electrically | Information | 1 | 1/2 | 1 | 1/2 |
| Cooking with Chicken | Information | 1/2 | 1/2 | 1/2 | 1/2 |
| Cooking with Josephine Farley | Information | 2 | 1 | 2 | 1 |
| Cooking with King | Information | 2 | 1 | 2 | 1 |
| Cooking With Sheri | Non-quota children's | 2 | 1 | 2 | 1 |
| | programs if televised in family and children's time, | | | | |
| | otherwise Information | 1 | 1/2 | 1 | 1/2 |
| Cool McCool | Non-quota children's programs (for half duration) | 2 | 1 | 2 | 1 |
| Cop Shop | Drama serials—indigenous | 5 | 1/2 | 3 | 1/2 |
| Count of Monte Cristo, | One-shot drama—indigenous | 20 | 6 | 10 | 2 |
| The (Hanna-Barbera) | or School-age children's quota | 5 | 2 | 5 | 2 |

APPENDIX S — continued PROGRAM INFORMATION BULLETIN CONSOLIDATED LIST as at 30 June 1980

| | | POINTS PER HOUR Peak time Off-peak | | | |
|---|--|---------------------------------------|--------|---------|--------|
| _ | | 1st | 1st | 1st | 1st |
| Programs | Category | Release | Repeat | Release | Repeat |
| Courage Takes The Bi | t | | | | |
| (STW) | Documentary | 5 | 2 | 3 | 1 |
| Country Affair, A | Information | 5 | 2 | 5 | 2 |
| Country Girl (BTW) | Information | 1 | 1/2 | 1 | 1/2 |
| Country Town | Cinema films—indigenous | $6^{(a)}$ | 2 | 4 | 1 |
| Country and Western Hour | Light entertainment | 5 | 2 | 3 | 1 |
| Countryside | Information | 5 | 2 | 5 | 2 |
| Cordeaux's Adelaide (NWS) | Current affairs | 5 | 2 | 5 | 2 |
| Crackerjack (SAS) | 'C' children's programs (SAS only): | _ | | 20 | 6 |
| | 4.00-5.00 p.m. Monday-Friday | _ | _ | | |
| 0 0 1 0 1 | Other times | 5 | 2 | 5 | 2 |
| Crazy Comedy Concert (Co-production) (Hanna- Barbera) | Light entertainment (for half duration) | 10 | 3 | 5 | 1 |
| Crocodiles | Documentary or | 5 | 2 | 3 | 1 |
| | School-age children's quota | 5 | | 5 | |
| Crook Affair, A | Current affairs | 5 | 2 | 5 | 2 |
| Crossfire | All other Australian | 1/2 | 1/2 | 1/2 | 1/2 |
| | programs | | | | |
| Crosslotto | All other Australian programs | 1/2 | 1/2 | 1/2 | 1/2 |
| Cuckoo in the Nest | Drama series—indigenous | 5 | 2 | 4 | 1 |
| Curiosity Show | 'C' children's programs: 4.00-5.00 p.m. Monday-Friday | _ | _ | 20 | 6 |
| | Other times | 5 | 2 | 5 | 2 |
| Current Affair, A | Current affairs | 5 | 2 | 5 | 2 |
| Custom Credit Indoor Tennis Championships D | Information (sport) | 1 | 1/2 | 1 | 1/2 |
| D'Arcy and Power in Session (TEN) | Current affairs | 5 | 2 | 5 | 2 |
| Daly Wilson Big Band | Light entertainment | 10 | 3 | 5 | 1 |
| Danger Freaks | Drama series—indigenous | 6(a) | 2 | 4 | 1 |
| Darwin Appeal Opera | Light entertainment | 10 | 3 | 5 | 1 |
| House Spectacular (ATN) | | | | | |
| Darryl and Ossie Show (0/10) | Light entertainment | 2 | 1/2 | 1 | 1/2 |
| Darryl and Ossie Special | Light entertainment | 8 | 2 | 4 | 1 |
| Dave Allen in Australia (Nine Network) | 'Specials' quota | 20 | 6 | 10 | 2 |
| Dave Allen Show (ATN) | Light entertainment | 12 | 3 | 6 | 1 |
| David Essex Special (Bandstand) | Light entertainment | 1 | 1/2 | 1 | 1/2 |
| David Jones' Fashion Awards | Light entertainment | 5 | 2 | 3 | 1 |
| David Jones' Home Fare | Information | 1 | 1/2 | 1 | 1/2 |
| David Jones' Notebook | Information | 1 | 1/2 | 1 | 1/2 |
| Davis Cup | Information (sport) | 1 | 1/2 | 1 | 1/2 |
| Day in the Life of | The arts | 10 | 5 | 3 | 1 |
| Pro Hart, A (SAS) | or School-age children's quota | 5 | _ | 5 | _ |
| Dead Water | 'Specials' quota (STW only) and | 20 | 6 | 10 | 2 |
| | One-shot drama—indigenous | 20 | 6 | 10 | 2 |
| | One-shot drama—murgenous | 20 | U | 10 | 2 |

| | | POINTS PER HOUR Peak time Off-peak | | | | |
|--|--|---------------------------------------|-----|---------|--------------|--|
| | | lst lst lst | | | -peak 1st | |
| Programs | Category | Release | | Release | Repea | |
| Death Cell (STW) | One-shot drama—Indigenous and | 20 | 6 | 10 | 2 | |
| | 'Specials' quota | 20 | 6 | 10 | 2 | |
| Death Train, The | One-shot drama—indigenous | 20 | 6 | 10 | 2 | |
| | and 'specials' quota | 20 | 6 | 10 | 2 | |
| Demolition | One-shot drama—indigenous | 20 | 6 | 10 | 2 | |
| | and 'specials' quota | 20 | 6 | 10 | 2 | |
| Demonstrator | Cinema films—indigenous | 6(a) | 2 | 4 | 1 | |
| Denise Drysdale Show | Light entertainment | 7 | 2 | 4 | 1 | |
| Devil in Evening Dress, The | One-shot drama—indigenous | 21(a) | 6 | 10 | 2 | |
| Diamonds in the Sky | Documentary | 5 | 2 | 3 | 1 | |
| Dick Emery in Australia | See entry under 'F' below | - | _ | - | • | |
| Dick Smith Explorer | Documentary | 6(a) | 2 | 3 | 1 | |
| Dina and Percy | Kindergarten programs | 3 | 1 | 3 | 1 | |
| Dinah at the Opera House | 'Specials' quota | 20 | 6 | 10 | 2 | |
| Nos. 1 and 2 | | 4 | _ | 3 | 1/2 | |
| Dinky Dog (Hanna- Barbera) | Drama—part indigenous or | | 1 | | | |
| D'D. (DTO) | Non-quota children's programs | 2 | 1 | 2 | 1 | |
| Disco Den (RTQ) | Light entertainment | 2 | 1/2 | 1 | 1/2 | |
| Discover Australia's | Documentary or | 5 | 2 | 3 | 1 | |
| National Parks | School-age children's quota | 5 | | 5 | | |
| Disney on Parade (TVW) Diving Down Under (Martin Williams) | Light entertainment Documentary | 7 5 | 2 2 | 3 | 1 | |
| Division 4 | Drama series—indigenous | 5 | 2 | 4 | 1 | |
| Divorce Court | Drama series—indigenous | 5 | 2 | 4 | 1 | |
| Doctor Down Under | Drama—part indigenous | 4 | 1 | 3 | 1/2 | |
| Do I Have to Kill My | 'Specials' quota and | 20 | 6 | 10 | 2 | |
| Child? | One-shot drama—indigenous | 20 | 6 | 10 | 2 | |
| Don Lane Show (GTV) | Light entertainment | 7 | 2 | 4 | 1 | |
| | Cinema films—indigenous | 5 | 2 | 4 | 1 | |
| Don's Party Don't Let My Children | Documentary | 5 | 2 | 3 | 1 | |
| Die Danie de Frank | I-fo | 5 | 2 | 5 | 2 | |
| Down to Earth | Information | | 2 | | | |
| Dough-Re-Mi | All other Australian programs | 1/2 | 1/2 | 1/2 | 1/2 | |
| Dreamtime, The (Legend Films) | 'C' Children's programs: 4.00-5.00 p.m. Monday-Friday | _ | | 20 | 6 | |
| | Other times | 5 | 2 | 5 | 2 | |
| Dreamtime, This Time Dreamtime (API) | School-age children's quota | 6 | 2 | 5 | 2 | |
| Drifter, The (STW) | Drama series—indigenous | 5 | 2 | 4 | 1 | |
| Drifting Avenger, The | Drama—part indigenous (Cinema Films) | 3 | 1 | 2 | 1/2 | |
| Dudley Dog Show E | Kindergarten programs | 3 | 1 | 3 | 1 | |
| Earle Bailey's Home and Living Guide | Information | 2 | 1 | 2 | 1 | |
| Earlybirds (SAS) (local segments) | Non-quota children's programs | 2 | 1 | 2 | 1 | |
| Earth Patrol | 'C' children's programs: 4.00-5.00 p.m. Monday-Friday | _ | _ | 20 | 6 | |
| | Other times; or | 5 | 2 | 5 | 2 | |
| | Drama series—indigenous | 5 | 2 | 4 | 1 | |

| Programs | | | POINTS PER HOUR Peak time Off-peak | | | |
|--|-------------------------------------|--------------------------|---------------------------------------|-----|-----|----------------------|
| Education in Focus Education 10 5 3 1 8th Wonder of the World Documentary 5 2 3 1 1 1 1 1 1 1 1 1 | Programs | Category | 1st | 1st | 1st | peak 1st Repea |
| Education in Focus Education 10 5 3 1 8th Wonder of the World Documentary 5 2 4 1 8th Wonder of the World Documentary 5 2 4 1 8th Wonder of the World Documentary 5 2 4 1 8th Wonder of the World Documentary 5 2 3 1 8th Wonder of the World Documentary 5 2 3 1 8th Wonder of the World Documentary 5 2 3 1 8th Wonder of the World Documentary 5 2 3 1 8th Wonder of the World Documentary 5 2 3 1 8th Wonder of the World Documentary 5 2 3 1 8th Wonder of the World Documentary 5 2 3 1 8th World Documentar | Eclipse of the Sun | School-age children's | 5 | 2 | 5 | 2 |
| Education in Focus Education 10 5 3 1 1 1 1 1 1 1 1 1 | compactor the Bun | | , | 2 | 3 | 2 |
| Elephant Boy | Education in Focus | • | 10 | 5 | 3 | 1 |
| A00-5.00 pm., Monday-Friday Other times; or | 8th Wonder of the World | Documentary | 5 | 2 | 3 | 1 |
| Other times; or Other times; or Drama—part indigenous A(a) 1 3 3 4 | Elephant Boy | 'C' children's programs: | | | 20 | 6 |
| Drama—part indigenous | | | 6(a) | 2 | 5 | 2 |
| Elephants — They Think | | Drama—part indigenous | 4(a) | 1 | 3 | 1/2 |
| Eliza Fraser | They Can Hide in a | | 5 | 2 | 3 | |
| Cinema films Cournet arrow Cinema films Cournet arrow Cinema films Cournet arrow Cinema films C | Eleven A.M. (ATN) | Current affairs | 5 | 2 | 5 | 2 |
| Enclosed World | Eliza Fraser | | 6(a) | 1 | 3 | 1/2 |
| Encore Kamahl (TVW) | Enclosed World | | 5 | 2 | 3 | 1 |
| End Play | | | | | | |
| Entertainment Guide Information ½ | | | $6^{(a)}$ | | | |
| Ernie Light entertainment 7 2 4 1 Ernie Sigley Show Light entertainment 7 2 4 1 Escort Australian Rodeo Sport—information 1 ½ 1 ½ Championships Evening With Gina, Light entertainment 8 2 4 1 An (GMV) Evening with Les Girls, Light entertainment 3 1 2 ½ Even with Nana Light entertainment 3 1 2 ½ Even with Perry Como, Light entertainment 6 2 3 1 Ever with Perry Como, Light entertainment 6 2 3 1 Every With Perry Como, Light entertainment 6 2 3 1 Every Saturday (TVW) 'Specials' quota (TVW) 21(a) 6 10 2 Every Saturday (TVW) 'Specials' quota (TVW) 21(a) 6 10 2 Every Saturday (TVW) 'Specials' quota (TVW) 10 | • | | 1/2 | | | 1/2 |
| Ernie Sigley Show | | | | | | |
| Escort Australian Rodeo Sport—information 1 | Ernie Siglev Show | | 7 | | 4 | 1 |
| Evening With Gina, An (GMV) Light entertainment 8 2 4 1 Evening with Les Girls, An (QTQ) Light entertainment 3 1 2 ½ Evening with Les Girls, An (QTQ) Light entertainment 3 1 2 ½ Mouskouri, An (HSV) Even with Perry Como, Light entertainment 6 2 3 1 Even with Perry Como, An Light entertainment 6 2 3 1 Every Saturday (TVW) 'Specials' quota (TVW) 21(a) 6 10 2 Every Saturday (TVW) 'Specials' quota (TVW) 21(a) 6 10 2 Every Saturday (TVW) 'Specials' quota (TVW) 21(a) 6 10 2 Every Saturday (TVW) 'Specials' quota (TVW) 21(a) 6 10 2 Every Saturday (TVW) 'Specials' quota (TVW) 21(a) 6 10 2 Every Saturday (TVW) 'Specials' quota (TVW) 21(a) 6 10 2 Every Saturday (TVW) Information | Escort Australian Rodeo | | - | | | 1/2 |
| Evening with Les Girls, An (QTQ) Even with Nana Light entertainment 3 1 2 ½ Even with Nana Light entertainment 3 1 2 ½ Mouskouri, An (HSV) Even with Perry Como, Light entertainment 6 2 3 11 Every Saturday (TVW) 'Specials' quota (TVW) 21(a) 6 10 2 The arts (other stations) 11(a) 5 3 1 Everyone's Child is Education 10 5 3 1 Special (Audio-Visual Branch of the Education Dept., W.A.) Everything else you wanted to know about the Law Everything you always Information 10 4 10 4 Wanted to know about the Law—But couldn't Afford to Ask Evil Touch, The (all prison part indigenous episodes) Executives, The (WIN) Light entertainment (nonmetropolitan stations) (metropolitan stations) 5 2 3 1 Exploring the Psychic Documentary 5 2 3 1 Exploring the Beholder, Documentary 5 2 3 1 Eye of the Beholder, Documentary 5 2 3 1 Eye of the Beholder, Documentary 5 2 3 1 Face the Nation Current affairs 5 2 5 2 | Evening With Gina, | Light entertainment | 8 | 2 | 4 | 1. |
| Even with Nana Light entertainment 3 1 2 ½ Mouskouri, An (HSV) Even with Perry Como, An Light entertainment 6 2 3 1 Every Saturday (TVW) 'Specials' quota (TVW) 21(a) 6 10 2 Every Saturday (TVW) 'Specials' (quota (TVW) 21(a) 6 10 2 Everyone's Child is Education 10 5 3 1 Special (Audio-Visual Branch of the Education Dept., W.A.) (Audio-Visual Bran | Evening with Les Girls, | Light entertainment | 3 | 1 | 2 | 1/2 |
| Even with Perry Como, An Every Saturday (TVW) 'Specials' quota (TVW) 21(a) 6 10 2 The arts (other stations) 11(a) 5 3 1 Everyone's Child is Education 10 5 3 1 Special (Audio-Visual Branch of the Education Dept., W.A.) Everything else you wanted to know about the Law Everything you always Information 10 4 10 4 Wanted to know about the Law—But couldn't Afford to Ask Evil Touch, The (all episodes) Executives, The (WIN) Light entertainment (nonmetropolitan stations) (metropolitan stations) 5 2 3 1 Exploring the Psychic Documentary 5 2 3 1 Experiment Psychic Documentary 5 2 3 1 Eye of the Beholder, Documentary 5 2 3 1 Face the Nation Current affairs 5 2 5 2 5 2 | Even with Nana | Light entertainment | 3 | 1 | 2 | 1/2 |
| Every Saturday (TVW) | Even with Perry Como, | Light entertainment | 6 | 2 | 3 | 1 |
| The arts (other stations) The arts (other stations) Everyone's Child is Special (Audio-Visual Branch of the Education Dept., W.A.) Everything else you wanted to know about the Law Everything you always Everything you always Information Informa | | 'Specials' quota (TVW) | 21(a) | 6 | 10 | 2 |
| Everyone's Child is Education 10 5 3 1 Special (Audio-Visual Branch of the Education Dept., W.A.) Everything else you wanted Information 10 4 10 2 to know about the Law Everything you always Information 10 4 10 4 Wanted to know about the Law—But couldn't Afford to Ask Evil Touch, The (all Drama—part indigenous 12(a) 3 6 1 episodes) Executives, The (WIN) Light entertainment (nonmetropolitan stations) 5 2 3 1 Exploring the Psychic Documentary 5 2 3 1 Externally Yours Documentary 5 2 3 1 Eye of the Beholder, Documentary 5 2 3 1 The Face the Nation Current affairs 5 2 5 2 5 2 | Every Sucurday (1 v vv) | | | | | |
| (Audio-Visual Branch of the Education Dept., W.A.) Everything else you wanted to know about the Law Everything you always Information 10 4 10 4 Wanted to know about the Law—But couldn't Afford to Ask Evil Touch, The (all Drama—part indigenous 12(a) 3 6 1 episodes) Executives, The (WIN) Light entertainment (nonmetropolitan stations) (metropolitan stations) 5 2 3 1 Exploring the Psychic Documentary 5 2 3 1 Externally Yours Documentary 5 2 3 1 Eye of the Beholder, Documentary 5 2 3 1 Face the Nation Current affairs 5 2 5 2 | | • | | | | |
| Everything else you wanted to know about the Law Everything you always Wanted to know about the Law—But couldn't Afford to Ask Evil Touch, The (all episodes) Executives, The (WIN) Light entertainment (nonmetropolitan stations) (metropolitan stations) (metropolitan stations) Statemanly Yours Everything else you wanted to know about the Law But couldn't Afford to Ask Evil Touch, The (all prama—part indigenous 12(a) 3 6 1 Executives, The (WIN) Light entertainment (nonmetropolitan stations) (metropolitan stations) Statemanly Yours Externally Yours Everything else you wanted Information 10 4 10 4 10 4 10 4 10 4 10 4 10 4 10 4 10 5 10 4 10 | | Education Dept WA) | | | | |
| Everything you always Wanted to know about the Law—But couldn't Afford to Ask Evil Touch, The (all episodes) Executives, The (WIN) Light entertainment (non- metropolitan stations) (metropolitan stations) (metropolitan stations) 5 2 3 1 Exploring the Psychic Mind Externally Yours Documentary Face the Nation Current affairs 10 4 10 4 10 4 10 4 10 4 10 4 10 4 10 | Everything else you wanted | | 10 | 4 | 10 | 2 |
| the Law—But couldn't Afford to Ask Evil Touch, The (all prisodes) Executives, The (WIN) Light entertainment (non-metropolitan stations) (metropolitan stations) (metropolitan stations) 5 2 3 1 Exploring the Psychic Documentary Mind Externally Yours Documentary 5 2 3 1 Experimentally Yours Documentary Face the Nation Current affairs 5 2 5 2 | Everything you always | Information | 10 | 4 | 10 | 4 |
| episodes) Executives, The (WIN) Light entertainment (non-metropolitan stations) (metropolitan stations) (metropolitan stations) Exploring the Psychic Documentary Documentary Documentary Documentary Documentary Face the Nation Current affairs Documentary Documentar | | | | | | |
| Executives, The (WIN) Light entertainment (non-metropolitan stations) (metropolitan stations) (metropolitan stations) Exploring the Psychic Documentary Mind Externally Yours Externally Yours Documentary Documentary 5 2 3 1 Eye of the Beholder, The Face the Nation Current affairs 5 2 5 2 5 2 5 2 | | Drama—part indigenous | 12 ^(a) | . 3 | 6 | 1 |
| (metropolitan stations) 5 2 3 1 Exploring the Psychic Documentary 5 2 3 1 Mind Externally Yours Documentary 5 2 3 1 Eye of the Beholder, Documentary 5 2 3 1 The Face the Nation Current affairs 5 2 5 2 | | | 10 | 3 | 5 | 1 |
| Exploring the Psychic Documentary 5 2 3 1 Mind Externally Yours Documentary 5 2 3 1 Eye of the Beholder, Documentary 5 2 3 1 The Face the Nation Current affairs 5 2 5 2 | | | 5 | 2 | 3 | 1 |
| Externally Yours Documentary 5 2 3 1 Eye of the Beholder, Documentary 5 2 3 1 The Face the Nation Current affairs 5 2 5 2 | | • • | | | 3 | 1 |
| Eye of the Beholder, Documentary 5 2 3 1 The Face the Nation Current affairs 5 2 5 2 | | Documentary | 5 | 2 | 3 | 1 |
| Face the Nation Current affairs 5 2 5 2 | Eye of the Beholder, | | | | | 1 |
| | F | | | | | |
| | Face the Nation | Current affairs | 5 | 2 | 5 | 2 |
| | Face the Nation Faces of Dick Emery | Drama—part indigenous | 5 5(a) | 1 | 3 | 1/2 |

| Programs | Category | POINTS PER HOUR Peak time Off-peak | | | |
|---|--|---------------------------------------|---------------|----------------|--------------|
| | | 1st Release | 1st Repeat | lst Release | lst Repea |
| | (0) 0) 11 | | | | |
| Falcon Island | 'C' Children's programs: | | | •• | |
| (Perth Institute of | 4.00-5.00 p.m. Monday-Friday | | | 20 | 6 |
| Film and Television) | Other times; or | 5 | 2 | 5 | 2 |
| | Drama series—indigenous | 5 | 2 | 4 | 1 |
| Family at Risk | Documentary | 5 | 2 | 3 | 1 |
| Family Care | Information | 2 | 1 | - 2 | 1 |
| Family Feud | Light entertainment | 1/2 | 1/2 | 1/2 | 1/2 |
| Fancy Free | Information | 1 | 1/2 | 1 | 1/2 |
| Fantastic Footy Flashbacks | Documentary | 5 | 2 | 3 | 1 |
| Farming Today | Information | 5 | 2 | 5 | 2 |
| Farm Topics | Information | 5 | 2 | 5 | 2 |
| Fashion from Heel to Toe | Information | | | | 1/2 |
| | | 1 | 1/2 | 1 | |
| Fat Cat in Double Trouble (TVW) | Light entertainment | 5 | 2 | 3 | 1 |
| Fat Cat and Friends (SAS) | Kindergarten programs | 3 | 1 | 3 | 1 |
| Fat Cat's Magic Knight (TVW) | Light entertainment | 5 | 2 | 3 | 1 |
| Father Dear Father in Australia | Drama—part indigenous | 4 | 1 | 3 | 1/2 |
| Fatty and George (TFC) | 'C' children's programs: 4.00-5.00 p.m. Monday-Friday | - | | 20 | 6 |
| | Other times or | 5 | 2 | 5 | 2 |
| | Drama series—indigenous | 5 | 2 | 4 | 1 |
| Federal File | Current affairs | 5 | 2 | 5 | 2 |
| | | 6(a) | 2 | 3 | 1 |
| Feet Across Australia | Documentary | - | | | |
| Festival Of Carols | Light entertainment | 6 | 2 | 3 | 1 |
| Festival Tattoo '75 (TVW) Ferrari and Rose Fights (Los Angeles Forum— | Light entertainment Information (sport) | 4 1 | 1 ½ | 3 1 | 1/2 |
| 29.8.76) | O | - | 2 | _ | 2 |
| Firing Line | Current affairs | 5 | 2 | 5 | 2 |
| Firing Line (BTQ) Firstly You Get The | Information Documentary | 1 5 | ½ 2 | 1 3 | ½ 1 |
| Habit Five-a-side Soccer | Information (sport) | 1 | 1/2 | 1 | 1/2 |
| Five Days in Peking | Documentary | 5 | 2 | 3 | 1 |
| Five Good Men Can't Beat Six | Documentary | 5 | 2 | 3 | 1 |
| Five Men In A Balloon (Hanna–Barbera) | 'C' children's programs: 4.00-5.00 p.m. Monday-Friday | | | 20 | 6 |
| (Tanna Darocia) | Other times: or | 5 | 2 | 5 | 2 |
| | | 15 | | 8 | |
| Elanas Esatas (CTV) | Drama—part indigenous | | 4 | | 2 |
| Flapper Factory (STW) | Kindergarten programs | 3 | 1 | 3 | 1 |
| Flashpoint | One-shot drama—indigenous | 20 | 6 | 10 | 2 |
| Flying Australians, The | Documentary | 5 | 2 | 3 | 1 |
| Flying Doctor, The (series) | All other Australian programs | 1/2 | 1/2 | 1/2 | 1/2 |
| Flying High | Non-quota children's programs | 2 | 1 | 2 | 1 |
| Focus (CBN) | Current affairs | 5 | 2 | 5 | 2 |
| Focus '75 | Current affairs | 5 | 2 | 5 | 2 |
| Focus on Sport | All other Australian | 1/2 | 1/2 | 1/2 | 1/2 |
| • | programs | | | | |
| Focus on the Stars | Education | . 10 | 5 | 3 | 1 |

| | | POINTS PER HOUR Peak time Off-peak | | | |
|---|--------------------------------------|---------------------------------------|--------|---------|--------|
| | | lst lst | | 1st | 1st |
| Programs | Category | Release | Repeat | Release | Repeat |
| Follies in Revue (TVW) | Light entertainment | 10 | 3 | 5 | 1 |
| Fourth Wish, The | Cinema films—indigenous | $6^{(a)}$ | 2 | 4 | 1 |
| Frankie Howerd Show (0/10) | Light entertainment | 8 | 2 | 4 | 1 |
| Frankie Valli and the Four Seasons | Light entertainment | 4 | 1 | 3 | 1/2 |
| Franky Doyle Story | One-shot drama—indigenous | 6 | 2 | 3 | 1 |
| Free For All | Light entertainment | 1/2 | 1/2 | 1/2 | 1/2 |
| From the Churches (NEN) | All other Australian programs | 1/2 | 1/2 | 1/2 | 1/2 |
| From the Ocean to the Sky | Documentary | 5 | 2 | 3 | 1 |
| Frost over Australia | Current affairs | 5 | 2 | 5 | 2 |
| Fuel from Crops (NRN/RTN) |) Documentary | 5 | 2 | 3 | 1 |
| Fun and Dames in Paradise (QTQ) | 'Specials' quota (QTQ) or | 20 | 6 | 10 | 2 |
| | Light entertainment (other stations) | 10 | 3 | 5 | 1 |
| Funky Phantom | Non-quota children's programs | 2 | 1 | 2 | 1 |
| Funny you Should Ask G | Light entertainment | 1/2 | 1/2 | 1/2 | 1/2 |
| Gambit | Light entertainment | 1/2 | 1/2 | 1/2 | 1/2 |
| Garden Jungle | Documentary | 6 (a) | 2 | 3 | 1 |
| Gardening Guide (BCV) | Information | 2 | 1 | 2 | 1 |
| Gentlemen of Titipu | 'C' children's programs: | | | | |
| (API) | 4.00–5.00 p.m. Monday–Friday | | | 20 | 6 |
| (/ | Other times | 6 ^(a) | 2 | 5 | 2 |
| | One-shot drama—indigenous | 21 ^(a) | 6 | 10 | 2 |
| Gentle Strangers | One-shot drama—indigenous | 21 ^(a) | 6 | 10 | 2 |
| German Odyssey (SAS) | Documentary | 5 | 2 | 3 | 1 |
| Ghost Town | Documentary | 5 | 2 | 3 | 1 |
| Gift of Music, A (TVW) | Light entertainment or | 5 | 2 | 3 | 1 |
| | School-age children's | | | | |
| | quota | 5 | 2 | 5 | 2 |
| Gillette \$50 000 Sports Quiz | Light entertainment | 1/2 | 1/2 | 1/2 | 1/2 |
| Ginger | Light entertainment | 4 | 1 | 3 | 1/2 |
| The Girl and the Pumpkin | 'C' children's programs: | | | | |
| (Australian Film & | 4.00-5.00 p.m. Monday-Friday | | | 20 | 6 |
| Television School) | Other times; or | 5 | 2 | 5 | 2 |
| - , | One-shot drama—indigenous | 20 | 6 | 10 | 2 |
| Glen Campbell, Down Home, Down Under | 'Specials' quota | 20 | 6 | 10 | 2 |
| Glen Campbell in Concert | Light entertainment | 4 | 1 | 3 | 1/2 |
| Glenview High | Drama series—indigenous | 6(a) | 2 | 4 | 1 |
| Gloria | Light entertainment | 9 | 2 | 5 | 1 |
| Godfathers, The | Drama series—indigenous | 6 ^(a) | 2 | 4 | 1 |
| Going Down the Road (CBN/CWN) | Documentary | 5 | 2 | 3 | 1 |
| Gold Coast Sunday School | All other Australian programs | 1/2 | 1/2 | 1/2 | 1/2 |
| Golden Era of the Big | | | | | |
| Band, The | Light entertainment | 5 | 2 | 3 | 1 |
| Gondoliers, The (SAFC) | The arts | 10 | 5 | 3 | 1 |
| Gone to Ground | 'Specials' quota and | 20 | 6 | 10 | 2 |
| | One-shot drama—indigenous | 20 | 6 | 10 | 2 |

| Programs | Programs | | | POINTS PER HOUR Peak time Off-peak | | | |
|---|---------------------------|---------------------------|-------------------|---------------------------------------|------|----------------------|--|
| Good Buy (SAFC) | | Category | 1 s t | 1st | 1 st | | |
| Good Buy (SAFC) | Gong Show, The | Light entertainment | 2 | 1/2 | 1 | 1/2 | |
| Good Morning Mr Doubleday Darans series—indigenous 5 2 5 2 5 2 6 10 2 6 10 2 6 10 2 5 5 2 5 2 5 2 5 2 5 2 5 2 5 2 5 2 5 2 5 2 5 2 5 2 5 2 5 2 5 2 5 2 5 2 5 2 5 | Good Buy (SAFC) | | 10 | 5 | 3 | 1 | |
| Good Morning Mr Doubleday Good Morning Mr Doubleday Good Morning Vi | | Documentary | 5 | 2 | 3 | 1 | |
| Good Morning Sydney | Good Earth, The (SES) | Information | | 2 | 5 | 2 | |
| All other Australian | Good Morning Mr Doubleday | Drama series—indigenous | 5 | 2 | 4 | | |
| Programs | Good Morning Sydney | | | | | | |
| and "Specials' quota | - | programs | 1/2 | 1/2 | 1/2 | | |
| Gown of the Year 1974 | Good Thing Going, A | | 20 | 6 | 10 | 2 | |
| (0/10) Craham Kennedy's Light entertainment 2 ½ 1 ½ ½ ½ ½ ½ ½ ½ ½ | | 'Specials' quota | 20 | 6 | 10 | 2 | |
| Blankety Blanks Graham Kennedy Show Light entertainment 7 2 4 1 1 1 1 1 1 1 1 1 | | Light entertainment | 7 | 2 | 4 | 1 | |
| Grain, The Other Gold Documentary 5 2 3 1 | | Light entertainment | 2 | 1/2 | 1 | 1/2 | |
| Grandmother of Year (ATV) Light entertainment 7 2 4 1 Great Australian Quarter Horse, The Horse, The Great Barrier Reef: Documentary 5 2 3 1 Great Barrier Reef: Documentary 5 2 3 1 Design for Disaster, The Great Bookie Robbery One-shot drama—indigenous 6(a) 2 4 1 Great McCarthy, Salute to A Cinema films—indigenous 6(a) 2 4 1 Grecian Scene Light entertainment 1 ½ 1 ½ Green Jade Documentary 5 2 3 1 Green World (TVW | Graham Kennedy Show | Light entertainment | 7 | 2 | 4 | 1 | |
| Documentary S Z 3 3 1 | Grain, The Other Gold | | 5 | 2 | 3 | 1 | |
| Horse, The Great Barrier Reef: Design for Disaster, The Great Bookie Robbery One-shot drama—indigenous 20 6 10 2 2 3 1 2 3 1 2 3 1 3 3 1 3 3 3 3 3 | Grandmother of Year (ATV) | | | 2 | - | 1 | |
| Design for Disaster, The Great Bookie Robbery One-shot drama—indigenous 20 | ` | Documentary | 5 | 2 | 3 | 1 | |
| Cinema films—indigenous G(a) 2 4 1 Salute to A | | Documentary | 5 | 2 | 3 | 1 | |
| Salute to A Grecian Scene Light entertainment 1 ½ 1 ½ ½ ½ ½ ½ ½ ½ | | | | | | 2 | |
| Green Jade | | Cinema films—indigenous | 6 ^(a) | 2 | 4 | 1 | |
| Green World (TVW) | Grecian Scene | Light entertainment | 1 | 1/2 | 1 | 1/2 | |
| Group, The | Green Jade | Documentary | - | _ | | 1 | |
| Guiness Olympics, The Gulf Trawler (FNQ) Documentary 5 2 3 1 Gulf Trawler (FNQ) Documentary 5 2 3 1 Gunbarrely Highway Documentary 5 2 3 1 H Hair Care Information ½ ¾ ¾ ½ ¾< | | | | | | | |
| Gulf Trawler (FNQ) Documentary 5 2 3 1 | | Drama series —indigenous | _ | | - | | |
| Hair Care | | • | | | | | |
| H Hair Care | | • | | | | | |
| Hair Care Information ½ 1 ½ 2 1 ½ | | Documentary | 5 | 2 | 3 | 1 | |
| Hands of Cormac Joyce | Hair Care | Information | 1/2 | 1/2 | 1/2 | 1/2 | |
| Hans Heysen (SAS) | Half Way '79 (STW) | | | 2 | 5 | 2 | |
| or School-age children's quota Happy Days of Bandstand Light entertainment 8 2 4 1 Happy-Go Round (QTQ) School-age children's quota Hardi Ferodo 1000 Information (sport) 1 ½ 1 ½ Harmony Highlights (MVQ) Light entertainment 2 ½ 1 ½ 1 ½ Harvest of Hate One-shot drama—indigenous 20 6 10 2 and 'Specials' quota 20 6 10 2 Harry Michael's Greek Light entertainment 2 ½ 1 ½ 1 ½ Variety Show (TEN) Hasham Light entertainment 8 2 4 1 Hat, Stick and Cloak 'C' children's programs: ———————————————————————————————————— | | | 14 ^(a) | | | 1 | |
| Happy Days of Bandstand Light entertainment 8 2 4 1 | Hans Heysen (SAS) | or · | 10 | 5 | 3 | 1 | |
| Happy-Go Round (QTQ) School-age children's quota 6(a) 2 5 2 Hardi Ferodo 1000 Information (sport) 1 ½ 1 ½ Harmony Highlights (MVQ) Light entertainment 2 ½ 1 ½ Harvest of Hate One-shot drama—indigenous and 'Specials' quota 20 6 10 2 Harry Michael's Greek Variety Show (TEN) Light entertainment 2 ½ 1 ½ Hasham Light entertainment 8 2 4 1 Hat, Stick and Cloak (Milton Ingerson Prod.) 4.00–5.00 p.m. Monday–Friday Other times; or 5 2 5 2 | | | 5 | | 5 | - | |
| Hardi Ferodo 1000 Information (sport) 1 ½ 1 ½ Harmony Highlights (MVQ) Light entertainment 2 ½ 1 ½ Harvest of Hate One-shot drama—indigenous 20 6 10 2 Harry Michael's Greek Light entertainment 2 ½ 1 ½ Variety Show (TEN) Hasham Light entertainment 8 2 4 1 Hat, Stick and Cloak 'C' children's programs: — — 20 6 (Milton Ingerson Prod.) 4.00–5.00 p.m. Monday–Friday — 20 6 Other times; or 5 2 5 2 | | School-age children's | | | | | |
| Harvest of Hate One-shot drama—indigenous and specials' quota 20 6 10 2 Harry Michael's Greek Variety Show (TEN) Light entertainment 2 ½ 1 ½ Hasham Lat, Stick and Cloak (Milton Ingerson Prod.) C' c' children's programs: — — 20 6 (Milton Ingerson Prod.) 4.00-5.00 p.m. Monday-Friday Other times; or 5 2 5 2 | | Information (sport) | 1 | · 1/2 | 1 | 1/2 | |
| and 'Specials' quota 20 6 10 2 Harry Michael's Greek Light entertainment 2 ½ 1 ½ 1 ½ Variety Show (TEN) Hasham Light entertainment 8 2 4 1 Hat, Stick and Cloak 'C' children's programs: — — 20 6 (Milton Ingerson Prod.) 4.00–5.00 p.m. Monday–Friday Other times; or 5 2 5 2 | Harmony Highlights (MVQ) | Light entertainment | 2 | 1/2 | 1 | 1/2 | |
| Harry Michael's Greek Variety Show (TEN) Hasham Light entertainment 8 2 4 1 Hat, Stick and Cloak 'C' children's programs: — — 20 6 (Milton Ingerson Prod.) 4.00–5.00 p.m. Monday–Friday Other times; or 5 2 5 2 | Harvest of Hate | | 20 | 6 | 10 | 2 | |
| Variety Show (TEN) Hasham Light entertainment 8 2 4 1 Hat, Stick and Cloak 'C' children's programs: — — 20 6 (Milton Ingerson Prod.) 4.00–5.00 p.m. Monday–Friday Other times; or 5 2 5 2 | Harry Michael's Greek | | | | | 2 1/ ₂ | |
| Hat, Stick and Cloak 'C' children's programs: — — 20 6 (Milton Ingerson Prod.) 4.00–5.00 p.m. Monday–Friday Other times; or 5 2 5 2 | Variety Show (TEN) | · · | 8 | 2. | 4 | 1 | |
| Other times; or 5 2 5 2 | Hat, Stick and Cloak | 'C' children's programs: | | | | | |
| | (without ingerson Frod.) | | 5 | 2 | 5 | 2 | |
| One-shot drama—indigenous 20 6 10 2 | | One-shot drama—indigenous | 20 | 6 | 10 | 2 | |

| Programs | Category | POINTS PER HOUR Peak time Off-peak | | | | |
|--|--|---------------------------------------|---------------|----------------|---------------|--|
| | | 1st Release | 1st Repeat | 1st Release | lst Repeat | |
| Haunting of Hewie Dowker, The | One-shot drama—indigenous | 20 | 6 | 10 | 2 | |
| | 'Specials' quota | 20 | 6 | 10 | 2 | |
| Haydn Sargent's Brisbane | Current affairs | 5 | 2 | 5 | 2 | |
| Headstart to Beauty | Information | 1/2 | 1/2 | 1/2 | 1/2 | |
| Heidi | 'C' children's programs: | | _ | 20 | 6 | |
| | 4.00-5.00 p.m. Monday-Friday | | | | | |
| | Other times; or | 5 | 2 | 5 | 2 | |
| | Drama—part indigenous | 3 | 1 | 2 | 1/2 | |
| Helen Reddy Special (ATN) | Light entertainment | 8 | 2 | 4 | 1 | |
| Hello Hollywood—Tracy Lee (ATN) | Light entertainment | 12 | 3 | 6 | 1 | |
| Help Your Neighbour (TEN) Here's Humphrey: | Information | 2 | 1 | 2 | 1 | |
| Kindergarten | Kindergarten programs | 3 | 1 | 3 | 1 | |
| Bear Facts | School-age children's quota | 5 | 2 | 5 | 2 | |
| Curiosity Show | School-age children's quota | 5 | 2 | 5 | 2 | |
| Here I Am | 'C' Children's programs: | | | 20 | 6 | |
| | 4.00-5.00 p.m. Monday-Friday Other times | 5 | 2 | 5 | 2 | |
| Hey it's the King (HB) | Drama—part indigenous | 3 | 1 | 2 | 1/2 | |
| | or Non-quota children's | 2 | 1 | 2 | 1 | |
| Hey, Hey, It's Saturday | programs Non-quota children's | 2 | 1 | 2 | 1 | |
| (hosting) | programs | 5 | 2 | 4 | 1 | |
| Hey You | Drama series—indigenous | 5 | 2 | 3 | 1 | |
| Hidden War, The | Documentary | 5 | 2 | 3 | 1 | |
| High Cost of Dying, The | Documentary Light and the instant | 1/2 | 1/2 | 1/2 | 1/2 | |
| High Rollers | Light entertainment | 72 5(a) | 1 | | 1/2 | |
| High Rolling | Cinema film—part | 3(4) | 1 | 3 | 72 | |
| His Highness, The | indigenous Documentary | 5 | 2 | 3 | 1 | |
| Aga Khan | Light automolium | 7 | 2 | 4 | 1 | |
| Hits of the Blitz (CTC) | Light entertainment | 7 | 2 | 4 10 | 1 2 | |
| Holiday Survival Test | 'Specials' quota | 20 | 6 | | | |
| Home Affair | Information | 2 | 1 | 2 | 1 | |
| Homicide | Drama series—indigenous | 5 | 2 | 4 | 1 | |
| Hook, Line and Sinker | Information | 2 | 1 | 2 | 1 | |
| Hogan in London Horse on the Seventh | Light entertainment Documentary | 5 5 | 2 2 | 3 | 1 | |
| Floor, The Hotel Story | 'Specials' quota | 20 | 6 | 10 | 2 | |
| Episode One | and | 20 | , | 10 | 2 | |
| 041 | One-shot drama—indigenous | 20 | 6 | 10 | 2 | |
| Other episodes | Drama serials—indigenous | 5 | 1/2 | 3 | 1/2 | |
| Hotline Hot Lips-The Men | One-shot drama—indigenous Current affairs | 20 5 | 6 2 | 10 5 | 2 | |
| in My Life How About a Story (CTC) | School-age children's | 5 | 2 | 5 | 2 | |
| H. I. (TVT) | quota | _ | • | | | |
| Hudson (TVT) | Documentary | 5 | 2 | 3 | 1 | |
| Human Face of China, The | 'Specials' quota | 20 | 6 | 10 | 2 | |
| Human Target, The | One-shot drama—indigenous | 20 | 6 | 10 | 2 | |

| | | POINTS PER HOUR Peak time Off-peak | | | | |
|---|--|---------------------------------------|-------------|-------------|-------------|--|
| | | Peak 1st | time 1st | Off- 1st | peak 1st | |
| Programs | Category | Release | Repeat | Release | Repeat | |
| Humbleland Park | Kindergarten Programs | 4(a) | 1 | 3 | 1 | |
| Hunter | Drama series—indigenous | 6(a) | 2 | 4 | 1 | |
| Hunter and the Hunted, The | Documentary | 5 | 2 | 3 | 1 | |
| I | | | | | | |
| Ian Nash and Friends (NBN) | Light entertainment | 7 | 2 | 4 | 1 | |
| Ice Station Casey | Documentary | 5 | 2 | 3 | 1 | |
| Idi Amin—A Special Report | Documentary | 5 | 2 | 3 | 1 | |
| If These Walls Could Speak | Documentary | 5 | 2 | 3 | 1 | |
| I Hadrian | Documentary | 5. | 2 | 3 | 1 | |
| Image of Death | One-shot drama—indigenous and | 20 | 6 | 10 | 2 | |
| | 'Specials' quota | 20 | 6 | 10 | 2 | |
| I'm a Beauty Queen (TVW) | Documentary | 5 | 2 | 3 | 1 | |
| In Newcastle Tonight | Light entertainment | 6 | 2 | 3 | 1 | |
| Inn of the Damned | Drama—part indigenous (cinema films) | 5(a) | 1 | 3 | 1/2 | |
| In Search of the Great Australian Joke | Light entertainment | 5(a) | 1 | 3 | 1/2 | |
| In Search of the Great White Shark (SAS) | Documentary | 5 | 2 | 3 | 1 | |
| Inside Idi Amin's Terror Machine | Documentary | 5 | 2 | 3 | 1 | |
| Inter School Debate (CTC) | Light entertainment | 3 | 1 | 2 | 1/2 | |
| In the Laps of the Gods | Documentary | 5 | 2 | 3 | 1 | |
| Iron Gloves | Documentary | 5 | 2 | 3 | 1 | |
| Iron Men of the Sea | Documentary | $6^{(a)}$ | 2 | 3 | 1 | |
| Island Treasure | Documentary | 5 | 2 | 3 | 1 | |
| Islands of Tragedy | Documentary | 5 | 2 | 3 | 1 | |
| Island of the Spirits | Documentary | 5 | 2 | 3 | 1 | |
| Israel My Son | Documentary | 5 | 2 | 3 | 1 | |
| Is There Anybody There? | 'Specials' quota and | 21(a) | 6 | 10 | 2 | |
| It'll Never Happen to Me | One-shot drama—indigenous Documentary | 21 ^(a) 5 | 6 2 | 10 3 | 2 1 | |
| (TVW) It's Academic | Sahaal aga ahildran's quota | 5 | 2 | 5 | 2 | |
| It's a Woman's World (ADS) | School-age children's quota Information | 5 1 | 2 ½ | 5 | 2 ½ | |
| It's Magic (0/10) | Light entertainment | 10 | 3 | 1 5 | 1 | |
| It's Now | Provisional 'C' Children's programs 4.00–5.00 p.m. | | | 20 | 6 | |
| | Monday-Friday | 5 | 2 | 5 | 2 | |
| It's Your Business (CBN) | Other times Education | 5 10 | 5 | 5 3 | 2 1 | |
| It Takes All Kinds | Drama—part indigenous (Cinema films) | 3 | 1 | 2 | 1/2 | |
| Ivanhoe (API) | 'C' Children's programs: | | _ | 20 | 6 | |
| | 4.00-5.00 p.m. Monday-Friday Other times; or | 6 ^(a) | 2 | 5 | 2 | |
| | One-shot drama—Indigenous | 21 ^(a) | 6 | 10 | 2 | |
| I've Got Gardenitis | Information | 2 | 1 | 2 | 1 | |
| I Wasn't a Bird, Only a Boy With Wings | Documentary | 5 | 2 | 3 | 1 | |

| | | POINTS PER HOUR Peak time Off-peak | | | | | |
|--|--|---------------------------------------|------------|----------|--------|--|--|
| | | | 1st 1st 1: | | | | |
| Programs | Category | Release | Repeat | Release | Repea | | |
| J | | | | | | | |
| Jackpot Money Tree | All other Australian programs | 1/2 | 1/2 | 1/2 | 1/2 | | |
| Jackpot Quiz | All other Australian programs | 1/2 | 1/2 | 1/2 | 1/2 | | |
| Jackson High | One-shot drama—indigenous and 'Specials' quota | 20 20 | 6 6 | 10 10 | 2 2 | | |
| Japanese Gymnasts (HSV) | Information | 20 | 1 | 2 | 1 | | |
| Jaws of Death | Documentary | 5 | 2 | 3 | î | | |
| Jeanne's Little Show | Light entertainment | 5 | 2 | 3 | î | | |
| Jedda (Eastman Colour Version) | Cinema films—indigenous | 4 | 1 | 3 | 1/2 | | |
| Jeopardy | School-age children's quota | 5 | 2 | 5 | 2 | | |
| Jest for Laughs (TVW) | Light entertainment | 4 | 1 | 3 | 1/2 | | |
| Jill | Light entertainment | 10 | 3 | 5 | 1 | | |
| Jimmy Hannan Show (GTV) | Light entertainment | 7 | 2 | 4 | 1 | | |
| Joe the Gadget Man | Information | 1/2 | 1/2 | 1/2 | 1/2 | | |
| John Denver in Australia | 'Specials' quota | 20 | 6 | 10 | 2 | | |
| John Denver in Concert John Newcombe Tenn | Light entertainment is | 5 | 2 | 3 | 1 | | |
| Legends | 'Specials' quota | 20 | 6 | 10 | 2 | | |
| John Singleton Show (TEN) | Light entertainment | 7 | 2 | 4 | 1 | | |
| Jonah | Drama series—indigenous | 5 | 2 | 4 | 1 | | |
| Journey out of Darkness Journey to a Legend | Drama—part indigenous Documentary | 3 6(a) | 1 2 | 2 3 | ½ 1 | | |
| Journey to the Centre of the Earth (API) | 'C' children's programs 4.00-5.00 p.m. Monday-Friday | | | 20 | 6 | | |
| | Other times or | 6(a) | 2 | 5 | 2 | | |
| | One-shot drama—indigenous | 21 ^(a) | 6 | 10 | 2 | | |
| Jubilee Cricket Test Julie Anthony's First | Information (sport) 'Specials' quota | 1 20 | ½ 6 | 1 10 | ½ 2 | | |
| Special Julie Anthony's Gold | 'Specials' quota | 20 | 6 | 10 | 2 | | |
| Coast Special Junior Jury | School-age children's | 5 | 2 | 5 | 2 | | |
| Junior Red Cross (TNT) | quota Non-quota children's | 2 | 1 | 2 | 1 | | |
| Junior Spotlight (STW) | programs Light entertainment | 4 | 1 | 3 | 1/2 | | |
| Junior Spotlight (STW) | Kindergarten programs | 3 | 1 | 3 | 1 | | |
| K | _ | _ | _ | • | | | |
| KA 5—No Gimmicks this Time | Documentary | 5 | 2 | 3 | 1 | | |
| Kaleidoscope (TNT) | Information | 1 | 1/2 | 1 | 1/2 | | |
| Kamahl at the Capitol Kamahl—Making of a | Light entertainment Light entertainment | 8 7 | 2 2 | 4 | 1 1 | | |
| Superstar (Martin Williams Ltd Production) Kamahl—The Best Years | Light entertainment | 6 | 2 | 3 | 1 | | |
| of my Life | | 2 | 1 | 2 | 1 | | |
| Kaper Kops | Non-quota children's programs | | | | | | |
| Karen-Jo (TVW) | Documentary | 5 | 2 | 3 | 1 | | |
| Karma (VEW) | Light entertainment | 6 | 2 | 3 | 1 | | |

| | | POINTS PER HOUR Peak time Off-peak | | | | |
|--|---|---------------------------------------|---------------|----------------|---------------|--|
| Programs | Category | 1st Release | 1st Repeat | lst Release | lst Repeat | |
| Keep Smiling—Tony Barber and Friends | Light entertainment | 9 | 2 | 5 | 1 | |
| Keeping Pace with Harriet | Light entertainment | 5 | 2 | 3 | 1 | |
| Kevin Arnett's World of the Unexplained | Documentary | 5 | 2 | 3 | 1 | |
| Kidnapped (API) | 'C' children's programs: 4.00–5.00 p.m. Monday–Friday | _ | | 20 | 6 | |
| | Other times | 6 ^(a) | 2 | 5 | 2 | |
| Kid's Country, A | One-shot drama—indigenous Provisional 'C' children's programs | 21 ^(a) | 6 | 10 | 2 | |
| 3, | 4.00-5.00 p.m. Monday-Friday | | | 20 | 6 | |
| | Other times | 5 | 2 | 5 | 2 | |
| Kid Stakes | One-shot drama—indigenous | 20 | 6 | 10 | 2 | |
| (Ray Lawler Trilogy) | and | | | | | |
| 877 | 'Specials' quota | 20 | 6 | 10 | 2 | |
| Killers of Twofold Bay (WIN) | Documentary | 6 ^(a) | 2 | 3 | 1 | |
| Kimberley Wild | Documentary | 5 | 2 | 3 | 1 | |
| Kindy | Kindergarten | 3 | 1 | 3 | 1 | |
| King of Pop | Light entertainment | 6 | 2 | 3 | 1 | |
| King's Kitchen | Information | 2 | 1 | 2 | î | |
| King's Men, The (series) | Drama series—indigenous | 5 | 2 | 4 | 1 | |
| King's Men | One-shot drama—indigenous | 20 | 6 | 10 | 2 | |
| Kingswood Country | Drama series—indigenous | 6(a) | 2 | 3 | 1 | |
| Knit and Sew Better | Information | 1/2 | 1/2 | 1/2 | 1/2 | |
| K.O. | Provisional 'C' children's programs: 4.00–5.00 p.m. Monday–Friday | | | 20 | 6 | |
| | Other times | 5 | 2 | 5 | 2 | |
| Koala — A Vanishing Australian | Documentary | 5 | 2 | 3 | 1 | |
| Koko's Corner (TVT) | Non-quota children's programs (for half duration) | 2 | 1 | 2 | 1 | |
| Krazy Kat (cartoon series) | Non-quota children's programs (for half duration) | 2 | 1 | 2 | 1 | |
| Kwang Chow Acrobatic Troupe | Light entertainment | 4 | 1 | 3 | 1/2 | |
| L | ••• | | | | | |
| Lana Cantrell at Her Majesty's | Light entertainment | 7 | 2 | 4 | 1 | |
| Land God Forgot, The | Documentary | 5 | 2 | 3 | 1 | |
| Landline | Information | 5 | 2 | 5 | 2 | |
| Landmark | Information | 5 | 2 | 5 | 2 | |
| Land of the Birds | Documentary | 5 | 2 | 3 | 1 | |
| Larger than Life Garden | See Garden Jungle | | _ | | | |
| Last of the Australians, The | Drama series—indigenous | 5 | 2 | 4 | 1 | |
| Last of the Australian Whalers, The | Documentary | 5 | 2 | 3 | 1 | |
| Last of the Mohicans, The | 'C' children's programs: | | | 20 | 6 | |

APPENDIX S — continued PROGRAM INFORMATION BULLETIN CONSOLIDATED LIST as at 30 June 1980

| | | POINTS PER HOUR Peak time Off-peak | | | | |
|--|-------------------------------|---------------------------------------|--------|---------|--------|--|
| | | 1st | 1st | 1st | 1st | |
| Programs | Category | Release | Repeat | Release | Repeat | |
| (Hanna-Barbera) | 4.00-5.00 p.m. Monday-Friday | | | | | |
| (riamia zareera) | Other times; or | 5 | 2 | 5 | 2 | |
| | Drama—part indigenous | 15 | 4 | 8 | 2 | |
| Last of the Tribes | Documentary | 5 | 2 | 3 | 1 | |
| Last Tasmanian, The | Documentary | 5 | 2 | 3 | 1 | |
| Legend of Robin Hood | 'C' children's programs: | | _ | 20 | 6 | |
| (API) | 4.00-5.00 p.m. Monday-Friday | | | | | |
| , | Other times; or | $6^{(a)}$ | 2 | 5 | 2 | |
| | One-shot drama—indigenous | 21 ^(a) | 6 | 10 | 2 | |
| Lend Me Your Ears | All other Australian | 1/2 | 1/2 | 1/2 | 1/2 | |
| | programs | | | | | |
| Leningrad Kirov Ballet (Palais Theatre) | The arts | 10 | 5 | 3 | 1 | |
| Leslie Uggams at Wrest | Light entertainment | 5 | 2 | 3 | 1 | |
| Point Let's Make a Deal | Light entertainment | 1/2 | 1/2 | 1/2 | 1/2 | |
| Let's Talk Fishing | Information | 2 | 1 | 2 | 1 | |
| _ | | 5 | 2 | 3 | 1 | |
| Leyland Brothers | Documentary | 3 | 2 | , | • | |
| Leyland Brothers' Great | D | • | 2 | 2 | 1 | |
| Outdoors, The | Documentary | 5 4 | 2 | 3 | | |
| Liberace (GTV) | Light entertainment | | 1 | 3 | 1/2 | |
| Liberace in Australia | Light entertainment | 6 | 2 | 3 | 1 | |
| Library News | Non-quota children's | 2 | 1 | 2 | 1 | |
| I if a stab a Tan | programs | 5 | 2 | 2 | | |
| Life at the Top | Documentary | | 2 | 3 | 1 | |
| Lionel Yorke and | 'Specials' quota | 20 | 6 | 10 | 2 | |
| Friends (STW) | Tield | 7 | 2 | 4 | | |
| Lionel Yorke's Talent | Light entertainment | 20 | 6 | - | 1 2 | |
| Lion's Share, The | One-shot drama—indigenous and | | | 10 | _ | |
| | 'Specials' quota | 20 | 6 | 10 | 2 | |
| Listen to the Lions | One-shot drama—indigenous | 21 ^(a) | 6 | 10 | 2 | |
| Little Boat Around Australia | Documentary | 5 | 2 | 3 | 1 | |
| Little Jungle Boy | Drama—part indigenous | 4(a) | 1 | 2 | 1/2 | |
| Little League (TNT) | Non-quota children's programs | 2 | 1 | 2 | 1 | |
| Little Outcasts, The | 'C' children's programs: | | | | | |
| | 4.00-5.00 p.m. Monday-Friday | | - | 20 | 6 | |
| | Other times | 5 | 2 | 5 | 2 | |
| Little River Band— | Light entertainment | 6 | 2 | 3 | 1 | |
| It's a Long Way There | | | | | | |
| Living Electrically | Information | 1 | 1/2 | 1 | 1/2 | |
| Living Graciously | Information | 1 | 1/2 | 1 | 1/2 | |
| Living In Memory | Documentary | 5 | 2 | 3 | 1 | |
| Living in the 70's | Information | 1 | 1/2 | 1 | 1/2 | |
| Lobo in Concert | Light entertainment | - 5 | 2 | 3 | 1 | |
| Lobster's Tale, A | Documentary | 5 | 2 | 3 | 1 | |
| Logie Awards | Light entertainment | 5 | 2 | 3 | 1 | |
| Lone Ranger (cartoon series) | Non-quota children's programs | 2 | 1 | 2 | 1 | |
| | (for half duration) | | | | | |
| Long Play | Light entertainment | 2 | 1/2 | 1 | 1/2 | |
| Looking In (NBN) | School-age children's quota | 5 | 2 | 5 | 2 | |
| Look, Listen, Laugh and Learn | School-age children's quota | 5 | 2 | 5 | 2 | |

| Programs | | POĪNTS PER HOUR Peak time Off-peak | | | |
|---------------------------------------|--|--|---------------|----------------|---------------|
| | Category | 1st Release | 1st Repeat | 1st Release | 1st Repeat |
| Lord Mountbatten Funeral | News | 5 | | 5 | |
| Lost Islands, The | 'C' children's programs: | 5 | _ | 5 | |
| Lost Islands, The | 4.00–5.00 p.m. Monday–Friday | | | 20 | 6 |
| | Other times | 6 ^(a) | 2 | 5 | 2 |
| | or | 0 | - | | _ |
| | Drama series—indigenous | 6(a) | 2 | 4 | 1 |
| Lovelace Watkins Live | Light entertainment | 6 | 2 | 3 | 1 |
| Lovelace Watkins | Light entertainment | 5 | 2 | 3 | 1 |
| Variety Special | B | | | | |
| Love Thy Neighbour in Australia | Drama—part indigenous | 4 | 1 | 3 | 1/2 |
| Luke's Kingdom | Drama series—part indigenous | 5 | 2 | 3 | 1 |
| M | - | | | | |
| Mad Dog Morgan | Drama part indigenous | 6 ^(a) | 1 | 3 | 1/2 |
| Mad Dog Morgan | Drama—part indigenous (cinema films) | 0(2) | 1 | 3 | 72 |
| Madman's Corner | Documentary | 5 | 2 | 3 | 1 |
| Maggie May | Documentary | 6 ^(a) | 2 | 3 | 1 |
| Magicat (STW) | Kindergarten programs | 3 | 1 | 3 | 1 |
| Magic Circle Club | Non-quota children's | 2 | 1 | 2 | 1 |
| Wagie Circle Club | programs | 2 | 1 | 2 | 1 |
| Magic Medallion | | 21 ^(a) | 6 | 10 | 2 |
| (Eric Porter Production) | One-shot drama—indigenous | 21(-) | U | 10 | 2 |
| Magic Tree, The (STW) | Documentary | 5 | 2 | 3 | 1 |
| Magic Wok, The | Information | 2 | 1 | 2 | 1 |
| Make the Grade (DDQ) | Non-quota children's | 2 | 1 | 2 | 1 |
| Make the Glade (BDQ) | programs if televised in family and children's time, otherwise Light | 2 | 1 | L | 1 |
| | entertainment | 1/2 | 1/2 | 1/2 | 1/2 |
| Making Friends With the Arts (STV) | Non-quota children's programs | 2 | 1 | 2 | 1 |
| Making of 'Sunday Too Far Away' | Documentary | 5 | 2 | 3 | 1 |
| Malcolm Muggeridge: Mr Punch (TVW) | Current affairs | 5 | 2 | 5 | 2 |
| Mamma's Gone-a-Hunting | 'Specials' quota and one- | 20 | 6 | 10 | 2 |
| C | shot drama—indigenous | 20 | 6 | 10 | 2 |
| Mancini Magic | Light entertainment | 6 | 2 | 3 | 1 |
| Mansudae Art Troupe (TVW) | Light Entertainment | 3 | 1 | 2 | 1/2 |
| Mark Holden: All You Need is Love | 'Specials' quota | 20 | 6 | 10 | 2 |
| Marriage Confidential | Information | 2 | 1 | 2 | 1 |
| Marty Robbins | Light entertainment | 4 | 1 | 3 | 1/2 |
| Marvellous Munchkin Show | Kindergarten | 3 | 1 | 3 | 1 |
| Mass For You at Home | All other Australian programs | 1/2 | 1/2 | 1/2 | 1/2 |
| | 'C' Children's program: | | _ | 20 | 6 |
| Master of the World (API) | 4 ()()-5 ()() p.m Monday-Friday | | | | |
| Master of the World (API) | 4.00-5.00 p.m. Monday-Friday Other times: or | 6(a) | 2 | 5 | 2 |
| | Other times; or | 6(a) 21(a) | 2 | 5 10 | 2 |
| | | 6 ^(a) 21 ^(a) 5 | 2 6 2 | 5 10 4 | 2 2 1 |

| Programs | | POINTS PER HOUR Peak time Off-peak | | | | |
|---|---|---------------------------------------|---------------|----------------|--------------|--|
| | Category | 1st Release | 1st Repeat | 1st Release | lst Repea | |
| Episodes: | | | | | | |
| "A Quiet Little Place" | | | | | | |
| "The Hill" | | | | | | |
| "Billy Muggins" | | | | | | |
| Maumill Show, The | Light entertainment | 5 | 2 | 3 | 1 | |
| McCloud episode: | Drama—part indigenous | 2 | 1/2 | 1 | 1/2 | |
| "Night of the Shark" | (special points progression—eligible for drama requirement) | | | | | |
| McDonald's Cup | Information (sport) | 1 | 1/2 | 1 | 1/2 | |
| McManus M.P.B. | One-shot drama—indigenous | 20 | 6 | 10 | 2 | |
| Meet Your Member | Current affairs | 5 | 2 | 5 | 2 | |
| (RVN/AMV) | | _ | | | | |
| Melbourne Cup | Information (sport) | 1 | 1/2 | 1 | 1/2 | |
| Menzies Profile | Documentary | 5 | 2 | 3 | 1 | |
| Merry Widow | 'Specials' quota | 20 | 6 | 10 | 2 | |
| Michael Edgley's Circus Spectacular | Light entertainment | 5 | 2 | 3 | 1 | |
| Middle East — The Last Thread (STW) | Documentary | 5 | 2 | 3 | 1 | |
| Mikado, The (SAFC) | The arts | 10 | 5 | 3 | 1 | |
| Mike Walsh at the Opera | Light entertainment | 6 | 2 | 3 | 1 | |
| House | | | | | | |
| Mike Walsh Show | Current affairs | 5 | 2 | 5 | 2 | |
| Miss Australasian Beach Girl 1977 | Light entertainment | 9 | 2 | 5 | 1 | |
| Miss Australasian Beach | Light entertainment | 4 | 1 | 3 | 1/2 | |
| Girl 1976 Miss Australia Final | Light entertainment | 4 | 1 | 3 | 1/2 | |
| Miss New South Wales | Light entertainment | 7 | 1 | , | /2 | |
| Miss Tasmania | Light entertainment | 3 | 1 | 2 | 1/2 | |
| Miss Victoria | Light entertainment | 3 | 1 | 2 | 72 | |
| Miss South Australia | | | | | ., | |
| Miss Personality TVQ | Light entertainment (TVQ & SAS) | | 1 | 2 | 1/2 | |
| SAS and TVW | (TVW) | 6 | 2 | 3 | 1 | |
| Miss South Australian Beach Girl Final | Light entertainment | 3 | 1 | 2 | 1/2 | |
| Miss Teenage 1975 (HSV) | Light entertainment | 4 | 1 | 3 | 1/2 | |
| Miss Universe (TVW) | 'Specials' quota | 20 | 6 | 10 | 2 | |
| Miss Victoria 1977–78 | Light entertainment | 3 | 1 | 2 | 1/2 | |
| Miss West Coast 1977 | Light entertainment | 9 | 2 | 5 | 1 | |
| Moby Dick (API) | 'C' children's programs: 4.00–5.00 p.m. Monday–Friday | _ | _ | 20 | 6 | |
| | Other times; or | 6 ^(a) | 2 | 5 | 2 | |
| | One-shot drama—indigenous | 21(a) | 6 | 10 | 2 | |
| Molecules to Man | Education | 10 | 5 | 3 | 1 | |
| Money Survival Test, | Information | 10 | 4 | 10 | 4 | |
| The Moods of Fashion | Information | 1/2 | 1/2 | 1/2 | 1/2 | |
| | | 9 | | 5 | 1 | |
| Moomba Opening Concert Motor Scope (NBN) | Light entertainment All other Australian | 9 ½ | 2 ½ | 5 ½ | 1/2 | |
| | programs | -/ \ | _ | | | |
| Mouth to Mouth | Cinema films—indigenous | 6(a) | 2 | 4 | 1 | |
| Moving On | One-shot drama—indigenous | 21(a) | 6 | 10 | 2 | |
| Murcheson Creek | One-shot drama—indigenous | 20 | 6 | 10 | 2 | |
| Music for the People (HSV) | Light entertainment | 6 | 2 | 3 | 1 | |

APPENDIX S — continued PROGRAM INFORMATION BULLETIN CONSOLIDATED LIST as at 30 June 1980

| | | POINTS PER HOUR Peak time Off-peak | | | |
|--|--|---------------------------------------|---------------|----------------|---------------|
| Programs | Category | 1st Release | lst Repeat | 1st Release | lst Repeat |
| Mutiny on the Western Front | Documentary | 5 | 2 | 3 | 1 |
| My Name's McGooley, What's Yours? | Drama series—indigenous | 6 ^(a) | 2 | 4 | 1 |
| My Song For You | All other Australian programs | 1/2 | 1/2 | 1/2 | 1/2 |
| Mysterious Island (API) | 'C' children's programs: 4.00–5.00 p.m. Monday–Friday | - | - | 20 | 6 |
| | Other times or | 6 ^(a) | 2 | 5 | 2 |
| | One-shot drama—indigenous | 21 ^(a) | 6 | 10 | 2 |
| N-N-had Durania | Degramantany | 5 | 2 | 3 | 1 |
| Naked Bunyip | Documentary | | 2 | | 1 |
| Naked Coast, The | Documentary | 5 | | 3 | _ |
| Naked Vicar Show | 'Specials' quota | 20 | 6 | 10 | 2 |
| Name to Remember | All other Australian | 1/2 | 1/2 | 1/2 | 1/2 |
| NI di T | programs | | | 2 | 1/2 |
| Name that Tune | Light entertainment | 4 | 1 | 3 | |
| National Fitness | Non-quota children's | 2 | 1 | 2 | 1 |
| Club (MVQ) | programs | | 1/ | | 1/ |
| National Nine Speedway | Information (sport) | 1 | 1/2 | 1 | 1/2 |
| National Roving Eye | Documentary | 5 | 2 | 3 | 1 |
| National Star Quest (ATF) | Light entertainment | 8 | 2 | 4 | 1 |
| National Survival Test | 'Specials' quota | 20 | 6 | 10 | 2 |
| Naturally Free | Documentary | 5 | 2 | 3 | 1 |
| Nature Walkabout | Documentary | 5 | 2 | 3 | 1 |
| Nauru the Richest Nation on Earth | Documentary | 5 | 2 | 3 | 1 |
| Ned Kelly | Drama—part indigenous (cinema films) | 3 | 1 | 2 | 1/2 |
| Neil Diamond 'Thank you Australia' Concert | Light entertainment | 4 | 1 | 3 | 1/2 |
| Nerve Deafness Fund: Command Performance (ATV) | Light entertainment | 9 | - 2 | 5 | 1 |
| Never Give a Crim an Even Break | Information | 5 | 2 | 5 | 2 |
| New Club Show (ATN) | Light entertainment | 6 | 2 | 3 | 1 |
| New Faces (GTV) | Light entertainment | 5 | 2 | 3 | i |
| New Faces (SEQ) | Light entertainment | 4 | 1 | 3 | 1/2 |
| New Life | Information | 5 | 2 | 5 | 2 |
| Newman Shame (STW/Grundy) | One-shot drama—indigenous and | 20 | 6 | 10 | 2 |
| (= 1 / 5.5.14) | 'Specials' quota | 20 | 6 | 10 | 2 |
| Newsbeat | Current affairs | 5 | 2 | 5 | 2 |
| Newsday (STW) | Current affairs | 5 | 2 | 5 | 2 |
| News-week (TNQ/FNQ) | Current affairs | 5 | 2 | 5 | 2 |
| Nickel Queen | Cinema films—indigenous | 6(a) | 2 | 4 | 1 |
| Night Nurse, The | One-shot drama—indigenous and | 21 ^(a) | 6 | 10 | 2 |
| | 'Special's quota | 21 ^(a) | 6 | 10 | 2 |
| Night of Stars 1975 | Light entertainment | 9 | 2 | 5 | 1 |
| Nightprowlers of the Reef | Documentary | 5 | 2 | 3 | 1 |

| | | | POINTS PER HOUR Peak time Off-peak | | | |
|---|--|-------------------|---------------------------------------|----------------|---------------|--|
| Programs | Catagory | 1st Release | 1st | 1st Release | lst Repeat | |
| Programs | Category | Kelease | Repeat | Keieuse | кереш | |
| 1980 Australian Beauty Pageant (TVW) | Light entertainment | 7 | 2 | 4 | 1 | |
| Nostradamus: Fact or Fiction | The arts | 10 | 5 | 3 | 1 | |
| Nine Will Fix It | School-age children's quota | 5 | 2 | 5 | 2 | |
| No Bras to Burn | Documentary | 5 | 2 | 3 | 1 | |
| Norman Gunston Show | 'Specials' quota | 20 | 6 | 10 | 2 | |
| No Man's Land | Current affairs | 5 | 2 | 5 | 2 | |
| No More Bulldust (TVW) | Documentary | 5 | 2 | 3 | 1 | |
| No Need to Die | Documentary | 5 | 2 | 3 | 1 | |
| Northern Contact (TNQ) | Current affairs | 5 | 2 | 5 | 2 | |
| North Queensland Spot- | Current affairs | 5 | 2 | 5 | 2 | |
| North to Niugini | Documentary | 5 | 2 | 3 | 1 | |
| Now Crowd, The | Non-quota children's programs | 2 | 1 | 2 | 1 | |
| Number 96 | Drama serials—indigenous | 5 | 1/2 | 3 | 1/2 | |
| Number 96 (Movie) | Cinema films—indigenous | 5 | 2 | 4 | 1 | |
| (Movie) | Cilicina Timis Indigenous | 3 | 2 | • | • | |
| 0 | 601 1111 1 | | | 20 | , | |
| Off On A Comet (API) | 'C' children's programs: | | | 20 | 6 | |
| | 4.00-5.00 p.m. Monday-Friday | ((a) | • | - | • | |
| | Other times; or | 6(a) | 2 | 5 | 2 | |
| OW C | One-shot drama—indigenous | 21 ^(a) | 6 | 10 | 2 | |
| O'Keefe at the Cathedral — | School-age children's quota (Category A) | 6 ^(a) | 2 | 5 | 2 | |
| For Christ's Sake Help the Kids | | | | | | |
| Oliver and the Artful Dodger (Hanna-Barbera) | Drama—part indigenous | 15 | 4 | 8 | 2 | |
| Olympiad, The; episode: | Documentary | 5 | 2 | 3 | 1 | |
| The Australian Athlete | (Other nine episodes of series regarded as | | | | | |
| 01 : 0 0 | imported matter) | _ | _ | _ | • | |
| Olympic Games Coverage (Live & delayed | News | 5 | 2 | 5 | 2 | |
| presentations) | D | _ | 2 | 2 | 1 | |
| On Location (TNQ/FNQ) | Documentary | 5 5 | 2 | 3 5 | 2 | |
| On the Go (TVT) | School-age children's quota | 5 | | 5 5 | | |
| On the Land (STV) | Information | | 2 | | 2 | |
| On the Line (TEN) | All other Australian | 1/2 | 1/2 | 1/2 | 1/2 | |
| On This Day | programs Documentary | 5 | 2 | 2 | 1 | |
| On This Day | Documentary | 5 | 2 | 3 | 1 | |
| One Becomes Three | Documentary | 5 | 2 2 | 3 | 1 | |
| One Hump or Two: The Great Camel Race | Documentary | 5 | | 3 | 1 | |
| 150 Years Young (STW) | Documentary | 5 | 2 | 3 | 1 | |
| One in a Million (TVQ) | Light entertainment | 1/2 | 1/2 | 1/2 | 1/2 | |
| Open House (STW) | Information | 5 | 2 | 5 | 2 | |
| Open to Change (SAFC) | Documentary | 5 | 2 | 3 | 1 | |
| Opening of Perth Entertainment Centre | Light entertainment | 5 | 2 | 3 | 1 | |
| | | | | | | |
| (TVW) Openly in the City | Education | 10 | 5 | 3 | 1 | |

| | | POINTS PER HOUR Peak time Off-peak | | | | |
|---|--------------------------------|---------------------------------------|--------|---------|-------|--|
| | | lst | 1st | 1st | 1st | |
| Programs | Category | Release | Repeat | Release | Repea | |
| Operation Overland (TVW) | Documentary | 5 | 2 | 3 | 1 | |
| Opportunity Knocks | Light entertainment | 9 | 2 | 5 | 1 | |
| Orton's Old Time | Light entertainment | 7 | 2 | 4 | 1 | |
| Music Hall | č | | | | | |
| Other Times | One-shot drama—indigenous | 20 | 6 | 10 | 2 | |
| (Ray Lawler trilogy) | and 'Specials' quota | 20 | 6 | 10 | 2 | |
| Our Australia (NBN) | Documentary | 5 | 2 | 3 | 1 | |
| Our French Connection (STW | V) Documentary | 5 | 2 | 3 | 1 | |
| Out of It | One-shot drama—indigenous | 21(a) | 6 | 10 | 2 | |
| Outlook (GMV) | Current affairs | 5 | 2 | 5 | 2 | |
| Outside the Walls (STW) | Documentary | 5 | 2 | 3 | 1 | |
| Owl's Place (TNT/ATF) | Drama series—indigenous | $6^{(a)}$ | 2 | 4 | 1 | |
| Owl and the Pussycat, | Light entertainment or | 10 | 3 | 5 | 1 | |
| The (NRN/RTN) | School-age children's quota | 5 | 2 | 5 | 2 | |
| P | | | | | | |
| Pacific, Pacific | Documentary | 5 | 2 | 3 | . 1 | |
| Paddy's Adventures (TNT/ATF) | Kindergarten programs | 4(a) | 1 | 3 | 1 | |
| Pair of Aces, A | Documentary | 5 | 2 | 3 | 1 | |
| Papa—The Election of Pope John-Paul II | Documentary | 5 | 2 | 3 | 1 | |
| Paradise | One-shot drama—indigenous | 20 | 6 | 10 | 2 | |
| Parent-Teacher | Information | 2 | 1 | 2 | 1 | |
| Interview (SAFC) | | | | | | |
| Parlour Game, The | Documentary, | 5 | 2 | 3 | 1 | |
| Patrick | Cinema films—part | 5(a) | 1 | 3 | 1/2 | |
| | indigenous | | | | | |
| Paul Hogan Pays Back Glen Campbell | Light entertainment | 12 | 3 | 6 | 1 | |
| Paul Hogan Show (Seven Network) | Light entertainment | 12 | 3 | 6 | 1 | |
| Paul Hogan Show (Nine Network) | 'Specials' quota | 20 | 6 | 10 | 2 | |
| Paul Sharratt's Tonight Show (QTQ) | Light entertainment | 6 | 2 | 3 | 1 | |
| Pelican's Progress | Documentary | 5 | 2 | 3 | 1 | |
| Penguin Awards | Light entertainment | 7 | 2 | 4 | 1 | |
| Pennyweathers | Light entertainment | 8 | 2 | 4 | 1 | |
| Penthouse Club | Light entertainment | 5 | 2 | 3 | 1 | |
| People (NWS) | Current affairs | 5 | 2 | 5 | 2 | |
| People and Places (NRN) | Current affairs | 5 | 2 | 5 | 2 | |
| People in Conflict | Information | 2 | 1 | 2 | 1 | |
| People Next Door | Drama series—indigenous | 6(a) | 2 | 4 | 1 | |
| Perfect Match | Light entertainment | 1/2 | 1/2 | 1/2 | 1/2 | |
| Peter Allen 'Up In One' | Light entertainment | 6 | 2 | 3 | 1 | |
| Peter and the Wolf (STW) | School-age children's quota or | 5 | 2 | 5 | 2 | |
| | The arts | 10 | 5 | 3 | 1 | |
| Peter Couchman's Melbourne | Current Affairs | 5 | 2 | 5 | 2 | |
| Peter Couchman Show | Light entertainment | 7 | 2 | 4 | 1 | |
| Peter Couchman Tonight | Light entertainment | 7 | 2 | 4 | 1 | |
| Petersen | Cinema films—indigenous | 6(a) | 2 | 4 | 1 | |

| | | POINTS PER HOUR Peak time Off-peak | | | | |
|---|--|---------------------------------------|-------------|---------|--------|--|
| | | lst | iime 1st | lst | lst | |
| Programs | Category | Release | Repeat | Release | Repeat | |
| Phoenix Five | Drama series—indigenous | 5 | 2 | 4 | 1 | |
| (already televised | School-age children's quota | 5 | 2 | 5 | 2 | |
| | School-age children's quota | , | L | , | 2 | |
| by ABC in most areas) | D | 5 | 2 | 2 | 1 | |
| Phoenix of Parmelia (STW) | Documentary | 3 7 | 2 | 3 | 1 | |
| Phonogram Gold Fever | Light entertainment | / 5(a) | 2 | 4 | 1 | |
| Picnic At Hanging Rock | Cinema films—part indigenous | | 2 | 3 | 1 | |
| Pilger in Australia | Current affairs | 5 | 2 | 5 | 2 | |
| Pieces of Eight (SEQ) | Current affairs | 5 | 2 | 5 | 2 | |
| Pieces of Eight (VEW) | Current affairs | 5 | 2 | 5 | 2 | |
| Pixie's Book of the Week | Non-quota children's programs | 2 | 1 | 2 | 1 | |
| Playroom | Kindergarten programs | 3 | 1 | 3 | 1 | |
| Play Your Hunch | Light entertainment | 1/2 | 1/2 | 1/2 | 1/2 | |
| Plumber, The | One-shot drama—indigenous | 21 ^(a) | 6 | 10 | 2 | |
| ·, | and 'Specials' quota | 21(a) | 6 | 10 | 2 | |
| Plunge into Darkness | 'Specials' quota and | 21(a) | 6 | 10 | 2 | |
| (Gemini Productions) | One-shot drama—indigenous | 21(a) | 6 | 10 | 2 | |
| , | | | 2 | | 2 | |
| Point of View | Current affairs | 5 | | 5 | | |
| Police Seven (CTC) | Information | 4 | 1 | 4 | 1 | |
| Polly Me Love | One-shot drama—indigenous | 20 | 6 | 10 | 2 | |
| Pot of Gold | Light entertainment | 4 | 1 | 3 | 1/2 | |
| Probe (ATN) | Information | 2 | 1 | 2- | 1 | |
| Price is Right, The | Light entertainment | 1/2 | 1/2 | 1/2 | 1/2 | |
| Prime Minister's Press Conference | Current affairs | 5 - | 2 | 5 | 2 | |
| Prince and the Pauper, The (API) | 'C' children's programs: 4.00-5.00 p.m. Monday-Friday | | _ | 20 | 6 | |
| 1110 (1111) | Other times; or | 6(a) | 2 | 5 | 2 | |
| | One-shot drama—indigenous | 21(a) | 6 | 10 | 2 | |
| Dain ages of Industry | | 5 | 2 | 3 | 1 | |
| Princess of Industry | Light entertainment | 3 | 2 | 3 | 1 | |
| Quest (ADS) | D | 6(a) | 2 | | , | |
| Prisoner | Drama series—indigenous | _ | 2 | 4 | 1 | |
| Professor and the | School-age children's quota | 5 | 2 | 5 | 2 | |
| Enquiring Mind, The | or | | | | | |
| | Education | 10 | 5 | 3 | 1 | |
| Prophecies of Nostradamus, The | Documentary | 6 ^(a) | 2 | 3 | 1 | |
| Prudential Cup 1979 | Information (sport) | 1 | 1/2 | 1 | 1/2 | |
| Pyramid Challenge Q | Light entertainment | 1/2 | 1/2 | 1/2 | 1/2 | |
| Queen of the Pacific (1975) | Light entertainment | 4 | 1 | 3 | 1/2 | |
| Queensland Fair, The (QTQ) | Information | 2 | 1 | 2 | 1 | |
| Quest of Quests | Light entertainment | 5 | 2 | 3 | 1 | |
| Quest of the Shark | Documentary | 5 | 2 | 3 | î | |
| | | | 2 | 3 | 1 | |
| Quiz Quest (TNT) | 'C' children's programs (TNT | | | | | |
| | only): | | | 20 | , | |
| | 4.00-5.00 p.m. Monday-Friday | | _ | 20 | 6 | |
| _ | Other times | 5 | 2 | 5 | 2 | |
| R | | | | | | |
| Radiant Living | Information | 1 | 1/2 | 1 | 1/2 | |
| D : 1 (OI:II) | School-age children's | $6^{(a)}$ | 2 | 5 | 2 | |
| Rainbow (Children's Media Workshop/NRN/ | quota | | | | | |

| Programs | | | POINTS PER HOUR Peak time Off-peak | | | | |
|--|---|-------------------|---------------------------------------|----------------|---------------|--|--|
| | Category | 1 st Release | 1st Repeat | l st Relase | 1st Repeat | | |
| Ray Lawler trilogy (Kid Stakes, Other | One-shot drama—indigenous and | 20 | 6 | 10 | 2 | | |
| Times, Summer of the Seventeenth Doll) | 'Specials' quota (for each play) | 20 | 6 | 10 | 2 | | |
| Razzle Dazzle (local segment) | Non-quota children's programs | 2 | 1 | 2 | 1 | | |
| Ready, Set, Go (ADS) | Kindergarten programs | 3 | 1 | 3 | 1 | | |
| Red Cross Gala Performance (ATN) | Light entertainment | 10 | 3 | 5 | 1 | | |
| Refugee, The (Austcare) | Documentary | 5 | 2 | 3 | 1 | | |
| Reg Lindsay's Country Homestead | Light entertainment | 6 | 2 | 3 | 1 | | |
| Relaxing with Roma | Information | 1 | 1/2 | 1 | 1/2 | | |
| Rendezvous with Yesterday | Documentary | 5 | 2 | 3 | 1 | | |
| Restless and the Damned, The | Drama—part indigenous | 3 | 1 | 2 | 1/2 | | |
| Restless Years, The | Drama serials—indigenous (In addition music bonus applies to one hour of serial in each week) | 5 | 1/2 | 3 | 1/2 | | |
| Return of the Good Old Days, The | Light entertainment | 8 | 2 | 4 | 1 | | |
| Return to Anzac | Documentary | 5 | 2 | 3 | 1 | | |
| Return to the Desert | Documentary | 5 | 2 | 3 | 1 | | |
| Royal Variety Concert | 'Specials' quota | 20 | 6 | 10 | 2 | | |
| Rich Man, Poor Man Beggar Man Thief (Austcare) | Documentary | 5 | 2 | 3 | 1 | | |
| Rick Wakeman in Concert | Light entertainment | 5 | 2 | 3 | 1 | | |
| Ride the Wild River (STW) | Documentary | 6 ^(a) | 2 | 3 | 1 | | |
| Ride a Wild Pony (Disneyland episodes) | Drama—part indigenous (cinema films) | 4 | 1 | 3 | 1/2 | | |
| Right On | Light entertainment | 2 | 1/2 | 1 | 1/2 | | |
| Riptide | Drama series—indigenous | 5 | 2 | 4 | 1 | | |
| Road Forward (CTC) Roadhouse | Current affairs One-shot drama—indigenous and | 5 20 | 2 6 | 5 10 | 2 2 | | |
| | 'Specials' quota | 20 | 6 | 10 | 2 | | |
| Road Toll (STW) | One-shot drama—indigenous and | 20 | 6 | 10 | 2 | | |
| | 'Specials' quota | 20 | 6 | 10 | 2 | | |
| Roberta Flack in Concert | Light entertainment | 5 | 2 | 3 | 1 | | |
| Robinson Crusoe (API) | 'C' children's programs: 4.00-5.00 p.m. Monday-Friday | | _ | 20 | 6 | | |
| | Other times or | 6 ^(a) | 2 | 5 | 2 | | |
| Robonic Stooges | One-shot drama—indigenous Drama—part indigenous | 21 ^(a) | 6 1 | 10 2 | 2 1/2 | | |
| • | or Non-quota children's | 2 | 1 | 2 | 1 | | |
| Rock 'n' Roll Circus | programs | 2 | 1 | 2 | 1/2 | | |
| Rock'n Roll Milk Bar | Light entertainment Light Entertainment | 3 1 | 1 ½ | 2 1 | 1/2 1/2 | | |

| | | POINTS PER HOUR | | | |
|---------------------------------------|--|---------------------------------------|---------------|-----------------|---------------|
| | | | time | | peak |
| Programs | Category | lst Release | 1st Repeat | l st Release | 1st Repeat |
| Rocket Robin Hood | Non-quota children's | | | | |
| | programs | | | | |
| | (for half duration) | 2 | 1 | 2 | 1 |
| Rod Cromwell, M.D. | One-shot drama—indigenous | 21 ^(a) | 6 | 10 | 2 |
| Rod Hull and Emu | Light entertainment | 6 | 2 | 3 | 1 |
| Rock Show (QTQ) | Light entertainment | 2 | 1/2 | 1 | 1/2 |
| | (for complete program) | | _ | | ., |
| Rod Stewart (TEN) | Light entertainment | 4 | 1 | 3 | 1/2 |
| Rod Stewart in Australia | Light entertainment | 5 | 2 | 3 | 1 |
| Rolf Goes Bush | Documentary | 5 | 2 | 3 | 1 |
| Rolf Was Here (TVW) | Light entertainment | 6 | 2 | 3 | 1 |
| Romper Room | Kindergarten program | 3 | 1 | 3 | 1 |
| Ronnie Corbett Show, The | 'Specials' quota | 20 | 6 | 10 | 2 |
| Roses Bloom Twice | One-shot drama—indigenous and | 20 | 6 | 10 | 2 |
| | 'Specials' quota | 20 | 6 | 10 | 2 |
| Rovers, The | Drama series—indigenous or school-age children's | 6 ^(a) | 2 | 4 | 1 |
| | quota | 6(a) | 2 | 5 | 2 |
| Roving Eye | Documentary | 5 | 2 | 3 | 1 |
| Royal Visit | News | 5 | 2 | 5 | 2 |
| Roy Hampson Show | Information | 1 | 1/2 | 1 | 1/2 |
| Rules Aren't Hard to | Documentary | 10 | 4 | 6 | 2 |
| Learn, The | ŕ | (1 | BCV, GL | V and ST | V) |
| , | | 5 | 2 | 3 | 1 |
| | | | (other | stations) | |
| Rupert's Roundabout (TNT) | Kindergarten programs | 3 | 1 | 3 | 1 |
| Russian Variety Spectacular | Light entertainment | 3 | 1 | 2 | 1/2 |
| Ryan | Drama series—indigenous | 5 | 2 | 4 | 1 |
| S | | | | | |
| Safety Sevens (TNQ) | Non-quota children's | 2 | 1 | 2 | 1 |
| Salute to the Great | programs see entry under | | | | |
| McCarthy, A | G "Great McCarthy" | | | | |
| Samantha Sang and Rocked the World | Light entertainment | 12 ^(a) | 3 | 6 | 1 |
| (ATV) Sammy Davis Jr in | Light entertainment | 5 | 2 | 3 | 1 |
| Australia | Light entertainment | 5 | 2. | 3 | |
| Saturday Night Live (HSV) | | | | | 1 |
| Saturday Night Show, The (ATV) | Light entertainment | 5 | 2 | 3 | 1 |
| Say it With Music Say You Want Me | Light entertainment One-shot drama—indigenous | 5 20 | 2 6 | 3 10 | 1 2 |
| Say 100 want ME | and | | | | |
| | 'Specials' quota | 20 | 6 | 10 | 2 |
| Scalp Merchant, The | One-shot drama—indigenous and | 21 ^(a) | 6 | 10 | 2 |
| Scobie Malone | 'Specials' quota Cinema films—indigenous | 21 ^(a) 6 ^(a) | 6 2 | 10 4 | 2 1 |
| | č | | | | |

| | | Poal | POĪNTS PER HOŪR Peak time Off-peak | | | | |
|--|--|------------------|---------------------------------------|----------------|---------------|--|--|
| Programs | Category | 1st Release | 1 st | lst Release | lst Repeat | | |
| School's Out (MVQ) | 'C' children's programs | | | 20 | 6 | | |
| | (MVQ only): 4.00–5.00 p.m. Monday–Friday | | | | | | |
| | Other times | 5 | 2 | 5 | 2 | | |
| Scream and You're Dead (TVW) | Documentary | 5 | 2 | 3 | 1 | | |
| Search for the Eagle | Documentary | 6 ^(a) | 2 | 3 | 1 | | |
| Sea-snakes of the Coral Sea | Documentary | 5 | 2 | 3 | 1 | | |
| Second Chance | Light entertainment | 1/2 | 1/2 | 1/2 | 1/2 | | |
| Secret Doors | One-shot drama—indigenous | 20 | 6 | 10 | 2 | | |
| Secret Toyshop (TVT) | Kindergarten program | 3 | 1 | 3 | 1 | | |
| Seekers | Light entertainment | 8 | 2 | 4 | 1 | | |
| Sensational Seventies (HSV) | Documentary | 5 | 2 | 3 | 1 | | |
| Set, The | Cinema films—indigenous | $6^{(a)}$ | 2 | 4 | 1 | | |
| Seven Goes Pop (BTQ) | Non-quota children's program | 2 | 1 | 2 | 1 | | |
| Seven's Penthouse Club | Light entertainment | 5 | 2 | 3 | 1 | | |
| Seventies, The | Documentary | 5 | 2 | 3 | 1 | | |
| Sew Easy | Information | 1/2 | 1/2 | 1/2 | 1/2 | | |
| Seychelles — Slaves and Masters (TVW) | Documentary | 5 | 2 | 3 | 1 | | |
| Shannon's Mob | Drama series—indigenous | 5 | 2 | 4 | 1 | | |
| Shari Lewis and Friends | Light entertainment | 4 | 1 | 3 | 1/2 | | |
| Shark Attack | Documentary | 5 | 2 | 3 | 1 | | |
| Shark Fishing with Bob and Dolly Dyer | Documentary | 5 | 2 | 3 | 1 | | |
| Sharkhunter, The (TVW/SAS) | Documentary | 5 | 2 | 3 | 1 | | |
| Shaun Cassidy Special | Light entertainment | 3 | 1 | 2 | 1/2 | | |
| Sheffield Shield Cricket | Information (sport) | 1 | 1/2 | 1 | 1/2 | | |
| She's not a Bad Drop | Documentary | 5 | 2 | 3 | 1 | | |
| Shirley Bassey | Light entertainment | 5 | 2 | 3 | 1 | | |
| Shirley Bassey in Australia | Light entertainment | 5 | 2 | 3 | 1 | | |
| Shirley Bassey: Superstar | Light entertainment | 5 | 2 | 3 | 1 | | |
| Shirl's Neighbourhood | 'C' children's programs: | | | | | | |
| | 4.00-5.00 p.m. Monday-Friday | | _ | 20 | 6 | | |
| | Other times | 5 | 2 | 5 | 2 | | |
| Shopping Guides | Information | 1/2 | 1/2 | 1/2 | 1/2 | | |
| Shoulder to Shoulder Showcase Auditions | Current affairs | 5 | 2 | 5 | 2 | | |
| (NWS) | Light entertainment | 4 | 1 | 3 | 1/2 | | |
| Showcase '78 | Light entertainment | 8 | 2 | 4 | 1 | | |
| Siberian Cossacks Sigley in Hong Kong/ Sigley in New | Light entertainment Light entertainment | 3 7 | 1 2 | 2 4 | ½ 1 | | |
| Zealand | | | | | | | |
| Silent Number | Drama series—indigenous | 5 | 2 | 4 | 1 | | |
| Simon Townsend's Wonder World | 'C' children's programs: 4.00–5.00 p.m. Monday–Friday | _ | _ | 20 | 6 | | |
| | Other times | 5 | 2 | 5 | 2 | | |
| Simple art of Egg Cookery | Information | 2 | 1 | 2 | 1 | | |
| Sixty Minutes | Current affairs | 5 | 2 | 5 | 2 | | |
| one, winder | Current arrairs | 5 | 2 | , | 2 | | |

| | | | POINTS PER HOUR Peak time Off-peak | | | | |
|-----------------------------------|--|------------------|---------------------------------------|----------------|--------------|--|--|
| Programs | Category | 1st Release | lst Repeat | 1st Release | 1st Repea | | |
| Sin Taniala (DTV) | Tield and and in an and | 7 | 2 | 4 | 1 | | |
| Six Tonight (BTV) Skippy | Light entertainment 'C' children's programs: | , | 2 | | 1 | | |
| | 4.00-5.00 p.m. Monday-Friday Other times | 6(a) | | 20 5 | 6 2 | | |
| | or Drama series—indigenous | 6 ^(a) | 2 | 4 | 1 | | |
| Skyhooks Live | Light entertainment | 5 | 2 | 3 | 1 | | |
| Skyways | Drama series—indigenous | 5 | 2 | 4 | 1 | | |
| Slimming with Pat | Information | 1/2 | 1/2 | 1/2 | 1/2 | | |
| Small Talk | Light entertainment | 3 | 1 | 2 | 1/2 | | |
| Smiley Gets a Gun | All other Australian | 1/2 | 1/2 | 1/2 | 1/2 | | |
| • | programs | | | | | | |
| Snake Gully with Dad 'n Dave | Drama series—indigenous | 6 ^(a) | 2 | 4 | 1 | | |
| Social Calendar Solo One | Information 'C' children's programs: | 2 | 1 | 2 | 1 | | |
| | 4.00-5.00 p.m. Monday-Friday | _ | - | 20 | 6 | | |
| | Other times or | 6 ^(a) | 2 | 5 | 2 | | |
| | Drama series—indigenous | $6^{(a)}$ | 2 | 4 | 1 | | |
| Somewhere to Go (SAFC) | Documentary | 5 | 2 | 3 | 1 | | |
| So Much to Give | Documentary | 5 | 2 | 3 | 1 | | |
| Sound of Christmas (1974) | Light entertainment | $12^{(a)}$ | 3 | 6 | 1 | | |
| Sound of Love | One-shot drama—indigenous and | 20 | 6 | 10 | 2 | | |
| | 'Specials' quota | 20 | 6 | 10 | 2 | | |
| Sounds Unlimited (ATN) | Light entertainment (for complete program) | 2 | 1/2 | 1 | 1/2 | | |
| Sounds Like Nanette (HSV) | Light entertainment | 10 | 3 | 5 | 1 | | |
| So You Want to be a Centrefold | Documentary | 5 | 2 | 3 | 1 | | |
| Speakeasy (TNQ) | Current affairs | 5 | 2 | 5 | 2 | | |
| Specco (ADS) | School-age children's quota | 5 | 2 | 5 | 2 | | |
| Speck in the Sky | 'Specials' quota (STW only) | 20 | 6 | 10 | 3 | | |
| | or Documentary (other stations) | 5 | 2 | 3 | 1 | | |
| Speedway from Claremont | Information (sport) | 1 | 1/2 | 1 | 1/2 | | |
| Spellbound | Light entertainment | 1 | 1/2 | 1 | 1/2 | | |
| Spending Spree | Light entertainment | ½ 20 | 1/ ₂ | ½ 10 | ½ 2 | | |
| Spiral Bureau, The | One-shot drama—indigenous | 20 ½ | 6 ½ | 10 ½ | 1/2 | | |
| Split Second Spoiler, The | Light entertainment Drama series—indigenous | 5 | 2 | 4 | 1 | | |
| Sports Action | All other Australian | 1/2 | 1/2 | 1/2 | 1/2 | | |
| Sports Club (TNT) | programs All other Australian | 1/2 | 1/2 | 1/2 | 1/2 | | |
| Sportscene | programs All other Australian | 1/2 | 1/2 | 1/2 | 1/2 | | |
| opor toccine | programs | 12 | | 12 | ,,, | | |
| Sports '76 (AMS/002) | Documentary | 5 | 2 | 3 | 1 | | |
| Spotlight (STW) | Light entertainment | 5 | 2 | 3 | 1 | | |
| S'prize Party (BTQ) | Light entertainment | 1 | 1/2 | 1 | 1/2 | | |
| Spyforce | Drama series—indigenous | $6^{(a)}$ | 2 | 4 | 1 | | |
| Squeeze a Flower | Drama—part indigenous (cinema films) | 4(a) | 1 | 2 | 1/2 | | |

| | | | POINTS PER HOUR Peak time Off-peak | | | |
|---|--|------------------|---------------------------------------|----------------|---------------|--|
| Programs | Category | 1st Release | lst Repeat | 1st Release | lst Repeat | |
| | | | | | | |
| Stamp With a Story | Non-quota children's programs | 2 | 1 | 2 | 1 | |
| Stamp World (CTC) | Non-quota children's programs | 2 | . 1 | 2 | 1 | |
| Star Quest (NBN) | Light entertainment | 5 | 2 | 3 | 1 | |
| Stars of the Future | Light entertainment | 5 | 2 | 3 | 1 | |
| Stalk in Terror at | Documentary or | 5 | 2 | 3 | 1 | |
| Twenty Fathoms | School-age children's quota | 5 | | 5 | - | |
| State Insurance Games Stax | Information (sport) Provisional 'C' children's | 1 | 1/2 | 1 | 1/2 | |
| Stax | programs: | | - | 20 | 6 | |
| | 4.00–5.00 p.m. Monday–Friday | c(a) | 2 | • | 2 | |
| Store Conta Mariant | Other times | 6 ^(a) | 2 | 5 | . 2 | |
| Steve Curtis Musical Express | Light entertainment | 2 | 1/2 | 1 | 1/2 | |
| Steve Raymond Show, The | Current affairs | 5 | 2 | 5 | 2 | |
| Stop Watch (WIN) | 'C' children's programs (WIN only): | | | 20 | 6 | |
| | 4.00-5.00 p.m. Monday-Friday | | | | | |
| | Other times | 5 | 2 | 5 | 2 | |
| Stork | Cinema films—indigenous | $6^{(a)}$ | 2 | 4 | 1 | |
| Strange Partners of the Coral Reef | Documentary | 5 | 2 | 3 | 1 | |
| Studio 9 | Light entertainment | 6 | 2 | 3 | 1 | |
| Stuntmen, The | Documentary | 5 | 2 | 3 | 1 | |
| Sullivans, The | Drama serials—indigenous | 5 | 1/2 | 3 | 1/2 | |
| (In addition music bonus ag | | | | | | |
| plies to one hour of serial i | | | | | | |
| each week) | | | | | | |
| Summerfield | Cinema films—indigenous | 6(a) | 2 | 4 | 1 | |
| Summer of the Seventeenth Doll (Ray Lawler | One-shot drama—indigenous and | 20 | 6 | 10 | 2 . | |
| trilogy) | 'Special's quota | 20 | 6 | 10 | 2 | |
| Summer Promenade Concert (ATV) | Light entertainment | 6 | 2 | 3 | 1 | |
| Sun | The arts | 10 | 5 | 3 | 1 | |
| Sunburnt Country (ATF/Film Australia) | Documentary (Plus drama quota for episodes 1, 6, 9, 10 and 12) | 8 | 2 | 4 | 1 | |
| Sunbury Pop Festival (1974) | Light entertainment | 5 | 2 | 3 | 1 | |
| Sunday Magazine | | | | | | |
| (newsreel) | Documentary | 5 | 2 | 3 | 1 | |
| , | All other Australian | 1/2 | 1/2 | 1/2 | 1/2 | |
| (religious) | | 72 | 72 | 72 | 72 | |
| Sunday Night at the | programs Light entertainment | | | | | |
| Opera House (a) Rolf Harris & all | | 10 | 3 | 5 | 1 | |
| | | | | | | |
| Australian (b) Helen Reddy | | . 9 | 2 | 5 | 1 | |

| | | POINTS PER HOUR Peak time Off-peak | | | | |
|---|--|---------------------------------------|---------------|----------------|---------------|--|
| Programs | Category | 1st Release | 1st Repeat | 1st Release | 1st Repeat | |
| (c) Petula Clark, Harry Secombe, Digby Wolfe, Cliff Richard, Reg Varney, | | 8 | 2 | 4 | 1 | |
| Dave Allen, Des O'Connor, Rod McKuen, David Frost, Diahann Carroll | | | | | | |
| (d) Carol Burnett | | 7 | 2 | 4 | 1 | |
| Sunday Too Far Away | Cinema films—indigenous | $6^{(a)}$ | 2 | 4 | 1 | |
| Sunrise Semester | Education | 10 | 5 | 3 | 1 | |
| Sunstruck | Drama—part indigenous | 5(a) | 1 | 3 | 1/2 | |
| Builstruck | (Cinema films) | 3. / | 1 | , | 12 | |
| Super Flying Fun Show | Non-quota children's programs | 2 | 1 | 2 | 1 | |
| Supernatural Influence | Documentary | 5 | 2 | 3 | 1 | |
| Super Seven | Light entertainment | 1/2 | 1/2 | 1/2 | 1/2 | |
| Surfabout | Documentary | 5 | 2 | 3 | 1 | |
| Suzi Q — The Wild One | Light entertainment | 5 | 2 | 3 | 1 | |
| Swami Sarasvati | Information | 1 | 1/2 | 1 | 1/2 | |
| Swiss Family Robinson (API) | 'C' children's programs: 4.00–5.00 p.m. Monday–Friday | _ | | 20 | 6 | |
| | Other times; or | 6 ^(a) | 2 | 5 | 2 | |
| | One-shot drama—indigenous | 21(a) | 6 | 10 | 2 | |
| Switched on Living T | Information | 1 | 1/2 | 1 | 1/2 | |
| TAA Junior Flyers' Club | Non-quota children's programs | 2 | 1 | 2 | 1 | |
| Tahiti, Tahiti | Documentary | 5 | 2 | 3 | 1 | |
| Tales of Washington Irving (API) | 'C' children's programs: 4.00-5.00 p.m. Monday-Friday | _ | | - 20 | 6 | |
| | Other times; or | 6(a) | 2 | 5 | 2 | |
| | One-shot drama—indigenous | 21 ^(a) | 6 | 10 | 2 | |
| Tandarra | Drama series—indigenous | 6(a) | 2 | 4 | 1 | |
| Tasmania's South West—A Wilderness in Questio | Documentary | 5 | 2 | 3 | 1 | |
| (TNT) Taxi | 'Specials' quota and | 21 ^(a) | 6 | 10 | 2 | |
| | One-shot drama—indigenous | 21 ^(a) | 6 | 10 | 2 | |
| Tea and Biscuits (BTW) | Information | 1 | 1/2 | 1 | 1/2 | |
| Tea Ladies, The | Drama series—indigenous | 5 | 2 | 4 | 1 | |
| Teaching Reading in Upper Primary School (SAFC) | Education | 10 | 5 | 3 | - 1 | |
| Teenage Turnon—Drinking and Drugs | Documentary | - 5 | 2 | 3 | 1 | |
| Teleclub (SEQ) | 'C' children's programs (SEQ only): 4.00-5.00 p.m. Monday-Friday | _ | • | 20 | 6 | |
| | Other times | 5 | 2 | 5 | 2 | |
| Telethons | Light entertainment | 3 1 | 1/2 | 1 | 1/2 | |
| Telethons Television Society Awards | | 7 | | 4 | | |
| Television Society Awards (Penguins) Television Tutorial | Light entertainment Education | | 2 | • | 1 | |
| Television Tutorial | | 10 21 ^(a) | 5 | 3 | | |
| Temperament Unsuited | One-shot drama—indigenous Light entertainment | 1/2 | 6 ½ | 10 ½ | 2 ½ | |
| Temptation | | | | | | |

| | | POINTS PER HOUR Peak time Off-peak | | | | |
|--|---|---------------------------------------|--------|---------|-------|--|
| | | 1st | 1st | 1 st | 1st | |
| Programs | Category | Release | Repeat | Release | Repea | |
| Tennis—Super Challenge | Information (sport) | 1 | 1/2 | 1 | 1/2 | |
| \$10 000 Winner's Circle | Light entertainment | 2 | 1/2 | 1 | 1/2 | |
| Thank God It's Friday at the Zoo | Light entertainment | 6 | 2 | 3 | 1 | |
| Thanks For The Memory | Documentary | 5 | 2 | 3 | 1 | |
| Thank You Perth (STW) | Light entertainment | 6 | 2 | 3 | 1 | |
| That Lady from Peking | Drama—part indigenous (cinema films) | 3 | 1 | 2 | 1/2 | |
| That's Life | Light entertainment | 8 | 2 | 4 | 1 | |
| That's the Difference | All other Australian | 1/2 | 1/2 | 1/2 | 1/2 | |
| These Children are Ours | Information | 2 | 1 | 2 | 1 | |
| They Call it Cooper's Creek | Documentary | 5 | 2 | 3 | 1 | |
| They Call it Country (NEN/ECN) | Light entertainment | 6 | 2 | 3 | 1 | |
| They Don't Shoot Tigers Every Day | Documentary | 5 | 2 | 3 | 1 | |
| They Found A Cave | 'C' children's programs: 4.00-5.00 p.m., Monday-Friday | | | 20 | 6 | |
| | Other times: or | 5 | 2 | 5 | 2 | |
| | Cinema films—indigenous | 5 | 2 | 4 | 1 | |
| | (already televised by the ABC in most | | _ | | - | |
| They're a Weird Mob | Cinema films—indigenous | 6(a) | 2 | 4 | 1 | |
| They're Racing | All other Australian programs | 1/2 | 1/2 | 1/2 | 1/2 | |
| They Said it Wouldn't Last (Number 96) | Documentary | 5 | 2 | 3 | . 1 | |
| Thicker Than Water | One-shot drama—indigenous | 20 | 6 | 10 | 2 | |
| \$30 000 Treasure Hunt | Light entertainment | 1/2 | 1/2 | 1/2 | 1/2 | |
| This Fabulous Century | Documentary or | 8 | 2 | 4 | 1 | |
| | Education | 10 | 5 | 3 | 1 | |
| This is Your Life | Light entertainment | $10^{(a)}$ | 3 | 5 | 1 | |
| This Week | Current affairs | $6^{(a)}$ | 2 | 5 | 2 | |
| This Week Has Seven Days | School-age children's quota | 5 | 2 | 5 | 2 | |
| This Monday Live (STW) | Current affairs | 5 | 2 | 5 | 2 | |
| This Week in Agriculture | Information | 5 | 2 | 5 | 2 | |
| This Week on Film (SEQ) | Current affairs | 5 | 2 | 5 | 2 | |
| Thomas Edmonds's Sounds of Christmas (SAS) | Light entertainment | 7 | 2 | 4 | 1 | |
| Three Musketeers, The (Hanna-Barbera) | One-shot drama— indigenous or | 20 | 6 | 10 | 2 | |
| , | School-age children's quota | 5 | 2 | 5 | 2 | |
| Through Inner Space | Documentary or | 6(a) | 2 | 3 | 1 | |
| | School-age children's quota | 6 ^(a) | _ | 5 | | |
| Tiare Tahiti | Documentary | 5 | 2 | 3 | 1 | |
| Time Capsule at Three Fathoms | Documentary | 6 ^(a) | 2 | 3 | 1 | |
| Time for Living | School-age children's quota | 5 | 2 | 5 | 2 | |
| Time Out | All other Australian programs | 1/2 | 1/2 | 1/2 | 1/2 | |
| Tiny Time | Kindergarten programs | 3 | 1 | 3 | 1 | |

APPENDIX S — continued PROGRAM INFORMATION BULLETIN CONSOLIDATED LIST as at 30 June 1980

| | | | POINTS PER HOUR Peak time Off-peak | | | | |
|--|--|-------------------|---------------------------------------|----------------|--------------|--|--|
| Programs | Category | 1st Release | lst Repeat | lst Release | 1st Repea | | |
| Tjakamarra | Documentary | 5 | 2 | 3 | 1 | | |
| Today (TVW) | Information | 5 | 2 | 5 | 2 | | |
| Today Tonight | Current affairs | 5 | 2 | 5 | 2 | | |
| To Fight the Wild (TVW) | One-shot drama—indigenous | 21 ^(a) | 6 | 10 | 2 | | |
| To Fight the Wild (TVW) | and 'Specials' quota | 21(a) | 6 | 10 | 2 | | |
| Tomorrow Living | Information | 1 | 1/2 | 1 | 1/2 | | |
| Tom Sullivan—If You Could see as I can hear | Light entertainment | 6 | 2 | 3 | 1 | | |
| Tonight on the Town (NBN) | Light entertainment | 5 | 2 | 3 | 1 | | |
| Tonight with Frank Jones (CTC) | Light entertainment | . 5 | 2 | 3 | 1 | | |
| Ton of Ashes, A | Documentary | 5 | 2 | 3 | 1 | | |
| Tony Barber Show (ATN-local) | Light entertainment | 7 | 2 | 4 | 1 | | |
| Tony Barber Show | Light entertainment | 9 | 2 | 5 | 1 | | |
| Topic (MVQ) | Current affairs | 5 | 2 | 5 | 2 | | |
| Top of the Bill (BTQ) | Light entertainment | 11 | 3 | . 6 | 1 | | |
| To the Land of the Morning Calm | 'Specials' quota | 20 | 6 | 10 | 2 | | |
| Touch of Elegance (SAS) | Information | 1 | 1/2 | 1 | 1/2 | | |
| Touch of Life, A (NRN/RTN) | Information | 5 | 2 | 5 | 2 | | |
| Touch of Tartan (NBN) | Light entertainment | 6 | 2 | 3 | 1 | | |
| To Walk the Vertical | Documentary | 5 | 2 | 3 | 1 | | |
| Trans-World Top Team | Non-quota children's | 2 | 1 | 2 | 1 | | |
| | programs | | | | | | |
| Travels of Marco Polo | 'C' children's programs: | | | 20 | | | |
| (API) | 4.00-5.00 p.m. Monday-Friday | | _ | 20 | 6 | | |
| | Other times | 6(a) | 2 | 5 | 2 | | |
| | or | 21(0) | | 10 | • | | |
| T 1 T 11 (NIVIO) | One-shot drama—indigenous | 21 ^(a) | 6 | 10 | 2 | | |
| Travel Talk (NWS) | Information | 1 | 1/2 | 1 | 1/2 | | |
| Travel Time (NBN) | Information | 1 | 1/2 | 1 | 1/2 | | |
| Travels of Marco Polo (API) | One-shot drama—indigenous or | 21(a) | 2 | 5 | 2 | | |
| | School-age children's | 6 ^(a) | 2 | 5 | 2 | | |
| Travelin' Out West Treasure Island (API) | quota Light entertainment 'C' children's programs: | 6 | 2 | 3 | 1 | | |
| Treasure Island (7111) | 4.00–5.00 p.m. Monday–Friday | | | 20 | 6 | | |
| | Other times; or | 6(a) | 2 | 5 | 2 | | |
| | One-shot drama—indigenous | 21(a) | 6 | 10 | 2 | | |
| Triad (STV) | School-age children's quota | 5 | 2 | 5 | 2 | | |
| Tropical Drifters | Light entertainment | 5 | 2 | 3 | 1 | | |
| True Blue Show | Light entertainment | 9 | 2 | 5 | 1 | | |
| Tschaika Cossacks (BTQ) | The arts | 10 | 5 | 3 | 1 | | |
| TV Fight of the Week | Information (sport) | 1 | 1/2 | 1 | 1/2 | | |
| TV Kitchen | Information | 1 | 1/2 | 1 | 1/2 | | |
| TV Ringside | Information (sport) | î | 1/2 | 1 | 1/2 | | |
| Twelve Gifts (API) | 'C' children's programs: 4.00-5.00 p.m. Monday-Friday | _ | | 20 | 6 | | |
| | Other times; or | $6^{(a)}$ | 2 | 5 | 2 | | |
| | One-shot drama—indigenous | 21(a) | 6 | 10 | 2 | | |
| 20s and All That Jazz | 'Specials' quota | 20 | 6 | 10 | 2 | | |

| | | | POINTS PER HOUR Peak time Off-peak | | | | |
|---|--|------------------|---------------------------------------|----------------|--------------|--|--|
| Programs | Category | 1st Release | 1 st | 1st Release | lst Repea | | |
| 20 000 Leagues Under | 'C' children's programs: | _ | | 20 | 6 | | |
| The Sea | 4.00-5.00 p.m. Monday-Friday | | | | | | |
| | Other times; or | 5 | 2 | 5 | 2 | | |
| | Drama—part indigenous | 15 | 4 | 8 | 2 | | |
| \$25 000 Great Temptation | Light entertainment | 1/2 | 1/2 | 1/2 | 1/2 | | |
| 24 Hours (0/10) | Current affairs | 5 | 2 | 5 | 2 | | |
| 25 steps—Story of Dennis Lillee | Documentary | 6 ^(a) | 2 | 3 | 1 | | |
| Twenty Years of Television | Documentary | 5 | 2 | 3 | 1 | | |
| Two on the Aisle | The arts | 10 | 5 | 3 | 1 | | |
| Two-up Goes Legal | Light entertainment | 6 | 2 | 3 | 1 | | |
| U | | | | | | | |
| Ugly Dave Gray Show | Light entertainment | 7 | 2 | 4 | 1 | | |
| Uncle Ben's Buddies' Club | Non-quota children's | 2 | 1 | 2 | 1 | | |
| | programs Drama—part indigenous; or | 3 | 1 | 2 | 1/2 | | |
| Undercover Elephant (HB) | Non-quota children's | 2 | 1 | 2 | 1 | | |
| Underseas Adventures | programs School-age children's | 5 | 2 | 5 | 2 | | |
| of Capt. Nemo | quota | 20 | ٠. د | 10 | 2 | | |
| Undertakers, The University—A New Way | One-shot drama—indigenous Education | 20 10 | 6 5 | 10 3 | 2 1 | | |
| of Life (WIN) | Deama social indicanous | 6 ^(a) | 14 | 3 | 1/2 | | |
| Unisexers | Drama series—indigenous | | 1/2 | 4 | | | |
| Unloved, The | Drama series—indigenous | 5 | 2 2 | | 1 | | |
| Unspeakable Crime | Documentary | 5 5 | 2 1/2 | 3 3 | 1 1/2 | | |
| Until Tomorrow Up the Convicts | Drama series—indigenous One-shot drama—part indigenous | 12 | 3 | 6 | 1 | | |
| Up, Up and Away (DDQ) | Light entertainment | 7 | 2 | 4 | 1 | | |
| Uranium: A Time for a | Documentary plus thirty | 5 | 2 | 3 | 1 | | |
| Verdict | minutes drama quota | , | 2 | 3 | - | | |
| Uranium on Trial | Documentary | 6 ^(a) | 2 | 3 | 1 | | |
| V Valley of the Dinosaurs | 'C' children's programs: | | | 20 | 6 | | |
| (Hanna–Barbera) | 4.00–5.00 p.m. Monday–Friday | _ | 2 | _ | 2 | | |
| Variety Club Awards | Other times Light entertainment | 5 6 | 2 2 | 5 3 | 2 1 | | |
| (Sammys) Variety Club Awards | Light entertainment | 6 | 2 | 3. | 1 | | |
| 1977 (Sammys) Variety Italian Style | Light Entertainment | 1 | 1/2 | 1 | 1/2 | | |
| (Complete program) Variety Spectacular (NBN) | Light entertainment | 7 | 2 | 4 | 1 | | |
| Venomous Australians | Documentary | 5 | 2 | 3 | 1 | | |
| Vietnam: A scorched Earth Reborn | Documentary | 5 | 2 | 3 | 1 | | |
| Viewpoint | All other Australian programs | 1/2 | 1/2 | 1/2 | 1/2 | | |
| Violence at Large | Documentary | 5 | 2 | 3 | 1 | | |
| Vi's Pad | Information | 1 | 1/2 | 1 | 1/2 | | |
| Voice of the Student | Light entertainment | 4 | 1 | 3 | 1/2 | | |
| Voices of the River (TNT) | Documentary | 5 | 2 | 3 | 1 | | |

| | | | POINTS PER HOUR Peak time Off-peak | | | | |
|--|--|----------------|---------------------------------------|----------------|--------------|--|--|
| Programs | Category | 1st Release | 1st Repeat | 1st Release | 1st Repea | | |
| Voyage to Remember W | Documentary | 5 | 2 | 3 | 1 | | |
| W.A. Citizen of the Year Award (TVW) | News | 5 | 2 | 5 | 2 | | |
| W.A. Fashion Awards (TVW) | Light entertainment | 5 | 2 | 3 | 1 | | |
| Wait Till Your Father Gets Home | Drama—part indigenous | 4(a) | 1 | 2 | 1/2 | | |
| Wake in Fright | Drama—part indigenous (cinema films) | 5(a) | 1 | 3 | 1/2 | | |
| Walkabout | Drama—part indigenous (cinema films) | 3 | 1 | 2 | 1/2 | | |
| Walk a Young World | School-age children's quota | 5 | 2 | 5 | 2 | | |
| W.A. Model and Mannequin of the Year | Light entertainment | 4 | 1 | 3 | 1/2 | | |
| Wanneroo Racing Water Babies | Information (sport) 'C' children's program: 4.00-5.00 p.m. Monday-Friday | | | 1 20 | 6 | | |
| Watts and Martin—Star- makers | Other times Light entertainment | 5 6 | 2 2 | 5 | 2 1 | | |
| Waters Below, The (SAFC) | Education | 10 | 5 | 3 | 1 | | |
| Way It Is, The | School-age children's quota (Category A) | 5 | 2 | 5 | 2 | | |
| Wednesday at Home (STV) | Information | 1 | 1/2 | 1 | 1/2 | | |
| West Exposed Westlakes—A Place to Live, Work and Play (SAFC) | Documentary Documentary | 5 | 2 2 | 3 3 | 1 | | |
| Westland Walkabout (BTW/GSW) | Documentary | 5 | 2 | 3 | 1 | | |
| Westrail Story | Documentary | 5 | 2 | 3 | 1 | | |
| What Do You Say to a Hungry Child | Information | 5 | 2 | 5 | 2 | | |
| What in the World | School-age children's quota | 5 | 2 | . 5 | 2 | | |
| What'll They Think of Next? What's Doing (GMV) | Information 'C' children's programs (GMV only): 4.00-5.00 p.m. Monday-Friday | | _ | 5 20 | 6 | | |
| | Other times | 5 | 2 | 5 | 2 | | |
| What's Happening (CTC) | 'C' children's programs: 4.00–5.00 p.m. Monday–Friday | | _ | 20 | 6 | | |
| | Other times | 5 | 2 | 5 | 2 | | |
| What's Happened to the Australian Horse | Documentary | 5 | 2 | 3 | 1 | | |
| Wheels Across a Wilderness | Documentary | 5 | 2 | 3 | . 1 | | |
| Where the Music Takes Us—on Campus (TVW) | Light entertainment | 5 | 2 | 3 | 1 | | |
| Whiplash Who Did Discover | Drama series—indigenous Documentary | 5 5 | 2 2 | 4 3 | . 1 1 | | |
| Australia Who Do You Think You Are? | Drama series—indigenous (Already televised by ABC) | 5 | 2 | 4 | 1 | | |

| | | | POINTS PER HOUR Peak time Off-peak | | | | |
|---|--|----------------|---------------------------------------|----------------|--------------|--|--|
| Programs | Category | 1st Release | 1st Repeat | 1st Release | 1st Repea | | |
| Who's That Knocking at | Non-quota children's | 2 | 1 | 2 | 1 | | |
| My Door | programs | | | | | | |
| Who's Nude Who Cares | Documentary | 5 | 2 | 3 | 1 | | |
| Who, What or Where | School-age children's | 5 | 2 | 5 | 2 | | |
| • | quota | | | | | | |
| Wicked City, The | One-shot drama—indigenous | 20 | 6 | 10 | 2 | | |
| Wild Country | Documentary | 5 | 2 | 3 | 1 | | |
| Wild River Journey | Documentary or School-age children's quota | 5 | 2 | 3 | 1 | | |
| W/:11 | (Category B) | | 2 | 5 | 2 | | |
| Willesee | Current affairs | 5 | 2 | 5 | 2 | | |
| Willesee at Seven | Current affairs | 5 | 2 | 5 | 2 | | |
| Wimbledon Tennis | Information (sport) | 1 | 1/2 | 1 | 1/2 | | |
| Wings | Light entertainment | 4 | 1 | 3 | 1/2 | | |
| Winky Dink Show | Kindergarten programs | 3 | 1 | 3 | 1 | | |
| Woman '75 (TVW) | Light entertainment | 3 | 1 | 2 | 1/2 | | |
| Woman '79 | Light entertainment | 3 | 1 | 2 | 1/2 | | |
| Woman's Angle | Information | 1 | 1/2 | 1 | 1/2 | | |
| Woman's World | Information | 1/2 | 1/2 | 1/2 | 1/2 | | |
| Wombat | 'C' children's programs: 4.00-5.00 p.m. Monday-Friday | | _ | 20 | 6 | | |
| | Other times | 5 | 2 | 5 | 2 | | |
| Women Alone | Information | 2 | 1 | 2 | 1 | | |
| Women's Week (BTQ) | Information | 1/2 | 1/2 | 1/2 | 1/2 | | |
| Women's World (STW) | Current affairs | 5 | 2 | 5 | 2 | | |
| Wonderwheels (HB) | Drama—part indigenous or Non-quota children's | 3 2 | 1 1 | 2 2 | 1 1 | | |
| Wonder World (STW) | programs Non-quota children's programs | 2 | 1 | 2 | 1 | | |
| Wongatha (VEW) | Current affairs | 5 | 2 | 5 | 2 | | |
| Woobinda—Animal Doctor | Drama series—indigenous | 6(a) | 2 | 4 | 1 | | |
| Wool (SAFC) | The arts | 10 | 5 | 3 | 1 | | |
| Working Royals of Thailand (SAS) | Documentary | 5 | 2 | 3 | 1 | | |
| World Around Us, The | All other Australian programs | 1/2 | 1/2 | 1/2 | 1/2 | | |
| World Championship Wrestling | Light entertainment | 1/2 | 1/2 | 1/2 | 1/2 | | |
| World Masters Snooker Championship | Information (sport) | 1 | 1/2 | 1 | 1/2 | | |
| World of Faces and Places | Documentary | 5 | 2 | 3 | 1 | | |
| World of Kung Fu, The | Documentary | 5 | 2 | 3 | 1 | | |
| World of Sport | All other Australian programs | 1/2 | 1/2 | 1/2 | 1/2 | | |
| World of the | Documentary | 5 | 2 | 3 | 1 | | |
| Supernatural World Series Cricket Story | Documentary | 5 | 2 | 3 | 1 | | |
| World Series Cricket | Information (sport) | 1 | 1/2 | 1 | 1/2 | | |
| World Wide Wrestling (CBN/CWN) | Light entertainment | 1/2 | 1/2 1/2 | 1/2 | 1/2 1/2 | | |
| World With Us, The | All other Australian programs | 1/2 | 1/2 | 1/2 | 1/2 | | |

| | | Peak | POINTS PER HOUR Peak time Off-peak | | | |
|---|---|------------------|---------------------------------------|------------|--------|--|
| | | 1st | 1 st | 1st | 1st | |
| Programs | Category | Release | Repeat | Release | Repeat | |
| Wotsa-Name Show | Non-quota children's programs | 2 | 1 | 2 | 1 | |
| Wran—The Man Behind the Image | Documentary | 5 | 2 | 3 | 1 | |
| Wreck of the Batavia (TVW) | Documentary | 5 | 2 | 3 | 1 | |
| Wreck of the Batavia (Grundy) Y | Documentary | 5 | 2 | 3 | 1 | |
| Yagan | Documentary | 5 | 2 | 3 | 1 | |
| Year Zero: The Silent Death of Cambodia | Documentary | 5 | 2 | 3 | 1 | |
| Yellow House | School-age children's quota | 5 | 2 | 5 | 2 | |
| Yes What (STW) | 'C' children's programs: 4.00–5.00 p.m. Monday–Friday | | | 20 | 6 | |
| | Other times | 5 | 2 | 5 | 2 | |
| | Drama series—indigenous | 5 | 2 | 4 | 1 | |
| You Can't See Round Corners | Drama series—indigenous | 6 ^(a) | 2 | 4 | 1 | |
| You Just Don't Realise | Documentary | 5 | 2 | 3 | 1 | |
| You, Me and Education | Education | 10 | 5 | 3 | 1 | |
| You Say the Word | Education | 10 | 5 | 3 | 1 | |
| Young Australians | Documentary | 5 | 2 | 3 | 1 | |
| Young Doctors, The | Drama serials—indigenous | 5 | 1/2 | 3 | 1/2 | |
| | <u> </u> | (in addition | | | | |
| V D | D | | | in each we | , | |
| Young Ramsay Young Seven (ADS) | Drama series—indigenous Non-quota children's | 5 2 | 2 1 | 4 2 | 1 | |
| Vouna Talant Time | programs Light entertainment | 6 | 2 | 3 | 1 | |
| Young Talent Time Young World (TEN) | School-age children's quota | 5 | . 2 | 5 | 2 | |
| Younger Set (RVN/AMV) | 'C' children's programs (RVN) AMV only): 4.00–5.00 p.m | | | | | |
| | Monday-Friday | | - | 20 | 6 | |
| | Other times | 5 | 2 | 5 | 2 | |
| Your Song (NBN/ATF) | Light entertainment | 9 | 2 | 5 | 1 | |
| Young Club News (BTW) | Non-quota children's | - | _ | _ | | |
| 66 (2 2) | programs | 2 | 1 | 2 | 1 | |
| Youth Speaks for Australia | School-age children's quota | 5 | 2 | 5 | 2 | |
| Youth Spectacular (TVW) | Light entertainment | 5 | 2 | 3 | 1 | |
| Z | Non quota children's | | | | | |
| Zoopops | Non-quota children's programs | 2 | 1 | 2 | 1 | |
| Zoom (formerly Sound On, Vision On STW) (a) Includes music bonus of one p | School-age children's quota | 5 | 2 | 5 | 2 | |

CHILDREN'S PROGRAM COMMITTEE

Report on the first year

(November 1978 — November 1979)

INTRODUCTION

During its Public Inquiry into the concept of self-regulation for broadcasters in 1977, the Tribunal became aware that the performance of stations in regard to children's programming was one of the largest areas of public concern, and that this concern was in large measure justified. For this reason, the issue is discussed at length in the Report of that inquiry.

The major recommendations made to the Government involved the establishment of a 'C' classification for programs specifically designed for children and the formation of a Children's Program Committee to oversee the development of this concept. The Tribunal also recommended that only material classified 'C' should be televised between 4.00 and 5.00 p.m. on weekdays.

In September 1978, the Minister for Post and Telecommunications confirmed the Government's support of the recommendations, and the Tribunal set about appointing the Children's Program Committee, which first met in November 1978. As foreshadowed in the Report, the Committee was comprised of four members drawn from the public, and three members from the broadcasting (and advertising) industry. The Chairman of the Committee was to be elected from amongst the public representatives.

Also in accordance with the report, the Committee's Terms of Reference were:

- 1. to assess public opinion and research with a view to developing a consistent philosophy upon which guidelines and classifications for children's programming may be based;
- 2. to formulate guidelines for:
 - (a) programs to be televised during periods as determined by the Tribunal, when only material specifically designed for children may be shown ('C' classified time zone);
 - (b) advertising and program promotions to be televised during the 'C' classified time zone; and
 - (c) pro-social messages to be televised during kindergarten programs;
- 3. to classify, in terms of such guidelines:
 - (a) programs proposed for 'C' classification;
 - (b) advertisements proposed for 'C' classification; and
 - (c) pro-social messages proposed for kindergarten programs.

COMMITTEE MEMBERSHIP

The original members of the Committee were as follows:

Dr Patricia Edgar — (Elected Chairman) Senior Lecturer, La Trobe University

Mr Frank Meaney — (Elected Vice-Chairman) Assistant Director of Education, NSW Department

of Education

Mrs Joan Brennan — Member of NSW Council for Children's Film and Television; Project Officer,

Australian Film and Television School.

Mrs Sarah Guest — Chairman, Television Sub-committee, Victorian Council for Children's Films

and Television

Mr Bruce Harris — Chairman and Managing Director of SSC & B Lintas

Mr Rex Heading — Managing Director of NWS-9, Adelaide

Mr David Morgan — Deputy Federal Director of the Federation of Australian Commercial

Television Stations.

Between the August and September meetings of the Committee, the Federation of Australian Commercial Television Stations (FACTS) withdrew their nominations of Mr David Morgan and Mr Rex Heading. Mr Heading was offered membership of the Committee as an individual, which he accepted. Mr John Stapp, Group General Manager of Associated Broadcasting Services, was also appointed, and he attended his first meeting in September.

SUB-COMMITTEES

At the February meeting, the Committee decided to form two sub-committees, to prepare draft guidelines as a basis for discussion by the full Committee.

The Programs Sub-committee consisted of Dr Edgar, Mrs Brennan, Mr Heading and Mr Morgan, and reported in May.

The Advertising Sub-committee consisted of Mrs Guest, Mr Harris and Mr Meaney, and reported in September.

MEETINGS OF THE COMMITTEE

There have been twelve full Committee meetings to date, as well as a number of additional Sub-committee meetings. The Committee did not meet in December 1978 and January 1979, but two meetings were held in both June and July, when there were a great number of programs submitted for classification. The meetings, otherwise, have been monthly.

The Committee decided that its first priority was to establish the guidelines for programs. As a result of public inquiries held by the Tribunal, as well as the general public interest in the subject, a good deal was known about the expectations and criticisms of children's programming.

It was decided, therefore, to concentrate on discovering how program makers themselves saw their task, and how the Committee could best help them to realise the common aim of televising worthwhile programs. Meetings were arranged so that discussions could be held with station creative and executive staff. These meetings were held as follows:

Adelaide (February):

- ADS-7: Mr J. Doherty, General Manager; Ian Woodward, Program Manager; Stavros Pippos, Executive Producer.
- NWS-9: (Mr Heading, Managing Director, spoke to the Committee on his station's attitudes to children's programming); Ian Fairweather, Neil Smith.
- SAS-10: Ron Christey, Production Manager; Murray George, independent producer.

Melbourne (March):

- HSV-7: Ms Pat Quirk, Asst. Program Manager; Geoffrey Owen-Taylor, Executive Producer, Children's Programs; Elizabeth Schenk, Chief Researcher; Jenny Hooks, Producer.
- GTV-9: Jim McKay, Vice-President, Programs, TCN/GTV; Ross Plapp, Vice-President Programs, GTV.
- ATV-0: Wilf Barker, General Manager; Mike Lattin, Program Manager.

Sydney (May):

- ATN-7: John Sturzaker, Program Development Manager; Julian Jover, Producer.
- WIN-4 Bill Lean, Managing Director; Allan Hoy, Program Manager; Ian Hamilton, Children's
- (Wollon- Producer.
- gong)
- TCN-9: Penny Spence, Vice President, Children's Programs; Jim Badger, Producer.
- NBN-3 George Brown, General Manager; John Robson, Chairman of NBN Viewers Panel.
- (New-
- castle):
- TEN-10: Ian Kennon, General Manager; Pal Cleary, Program Manager.

Brisbane (August):

- QTQ-9: Hugh Cornish, General Manager; Paul Sharratt, Independent Producer (It's Now).
- BTQ-7: Greg Moller, General Manager; Kel Geddes, Program Manager; J. O'Calaghan, Asst.
 - General Manager.
- TVQ-0: R.G. Archer, General Manager; R.C. Pennell, Program Manager.

The Committee also met with a number of independent producers:

Godfrey Philipp, now with Reg Grundy Organisation (Melbourne)

Roger Mirams, now also with Reg Grundy (Sydney)

Open Channel Productions (July)

John Leah (Earthfilm Productions — August)

Cliff Atkinson, Doug Craig, Mark Leonard (Falern Productions-August)

John Collins (Willard King Organisation)

Simon Townsend, Carol Odell (Townsend Corp.)

The Committee was gratified with the degree of enthusiasm shown by many stations, and was pleased that direct discussions were able to clear away many problems and misunderstandings held by people working in the industry.

PUBLICATIONS

It appeared to the Committee that producers would welcome access to research material and advice to help them refine both their concepts of their task and their techniques for achieving success. It was also hoped that many new people would be entering the field in response to the new demands for children's programs, and so this assistance would be especially welcome to inexperienced producers.

The many discussions held with people in the industry tended to confirm this belief.

The Committee therefore went ahead and commissioned two papers from:

- 1. Ian Fairweather, Executive Producer of Children's Programs at NWS-9, and one of Australia's most experienced and successful children's program producers, who was asked to produce a practical guide to producing children's television; and
- 2. Dr Millicent Poole, of Macquarie University, who was asked to evaluate, re-write, and place into an Australian context material on child development gathered by Dr Edgar in the USA.

These manuscripts were completed, apart from some detailed editing, by November. The value of the work was such that it was decided that the manuscripts should be published in a better format than the simple pamphlets which had been originally conceived. Consequently, the two have been amalgamated, and publishing arrangements are currently under way. The projected date of publication is May 1980.

RESEARCH

In addition to the discussions held with producers, the Committee felt the need of some specialised research. The Tribunal had placed its research section at the Committee's disposal, and discussions were held with them in March.

Over the next two months, as a result of the ongoing discussions with (and some criticism from) the industry, the research requirement crystalised into two projects:

1. A study of adults viewing television in the early evening, to determine the effect that exclusively children's programming in the 4.00-5.00 p.m. slot would have on them.

A telephone survey was conducted in the Sydney area to discover:

- (a) the extent of adult viewing between 4.00-5.00 p.m. weekdays;
- (b) the reasons why adults did or did not watch television at this time;
- (c) knowledge of programs televised at this time; and
- (d) the ages of all viewers in the households of the adults interviewed.

The full report of the survey was published by the Tribunal under the title 'Television and Children: Adult viewing in children's time, Sydney, June 1979'. The conclusions, however, were summarised as follows:

- Adult viewing was found to be at a very low level between 4.00-5.00 p.m., with the type of programming appearing to have little to do with the decision to watch or not to watch at this time. Rather, the decision was related to the need or desire to be engaged in other activities.
- This suggests that the available adult audience is not likely to be disenfranchised any more than
 previously from a more deliberate specialisation of programs in favor of younger age groups.
- The largest part of the audience during the 4.00-5.00 p.m. period consists of viewers under the age of 18 years, and the bulk of this group consisted of children aged 5-12 years. These findings were reinforced by McNair Anderson Audience Survey data. The 4.00-5.00 p.m. period is therefore the most appropriate time for the screening of programs aimed at this group.

This finding also finds support in survey data published during the year which showed an 85% support in the community for the Tribunal's initiatives in the children's area.

2. A study of the effect on children's recall (both of advertising and program matter) of various methods of advertising placement, such as 'block' advertising and 'scattered' advertisements.

Various test 'programs' were constructed from available advertising and program material, and groups of children were tested in schools.

At this stage, the full results are not available. Initial findings, however, tend to indicate little advantage to either advertisers or viewers in techniques such as 'block' advertising when recall is measured after three days. Immediate recall measurement seems to indicate (predictably) less recall of 'block' advertising.

Discussions will be held at the December meeting to suggest further avenues of research for 1980.

ADVERTISING GUIDELINES

The Advertising sub-committee presented a working draft of guidelines for advertising in the 'C' period to the full Committee in September, and recommendations were made to the Tribunal shortly afterwards.

These guidelines are still being discussed by the Tribunal with the industry.

PROGRAM GUIDELINES

The developments of guidelines for children's programs was one of the chief requirements of the Terms of Reference, and the Committee decided that their most urgent task was the creation of an environment in which programs would discernably improve. The Tribunal had already stated that it wished to see only children's programs in the 4.00–5.00 p.m. slot.

In the discussions which the Committee held with producers and executives, it quickly became apparent that there was a need for firm regulations to be laid down if the aim was to be achieved. Although the term 'moratorium' was instinctively repugnant to many people, there was nearly unanimous agreement that children's programs would need some kind of protection from competitive programs such as cartoons and family-oriented imported material if the long term goals of both the public and the program producers themselves were not to be thwarted.

The Committee's recommended Children's Program Guidelines were accepted by the Tribunal in May, and were published together with Circular Letter T.20, to take effect from 1 July 1979.

Circular Letter T.20 advised stations that a minimum of three hours of 'C' classified material should be televised each week, between 4.00 and 5.00 p.m. Monday to Friday.

The guidelines, in addition to outlining the philosophy and criteria for 'C' classification, mentioned that stations would be required to increase this amount to one hour on each weekday in the future when the Committee was sure that sufficient quality material was available (this date has now been announced as 1 July 1980), and that the guidelines would be amended, as necessary, with a full review in one year's time.

It should also be noted that in August, the Federation of Australian Commercial Television Stations (FACTS) presented the Tribunal with a legal opinion to the effect, that the guidelines were legally invalid, and that the Tribunal did now have the power to make such demands in any case. After consultation with their own legal advisors, and fortified by a statement from the Minister that the Act would be changed if necessary, the Tribunal re-drafted the guidelines into a more legally acceptable form. These are still under discussion with the industry, and in the meantime the original guidelines remain in force.

CLASSIFICATION OF PROGRAMS

The Terms of Reference specified that the Committee should classify all programs to be shown in the 'C' time zone.

This task began in June. There were a very large number of programs to be viewed, and two meetings were held in June and July, with the backlog finally being cleared in August.

During the year, some 192 titles were viewed (some titles had multiple episodes submitted). Of these, 94 were classified 'C', and 88 were not recommended. In addition, three programs still retain their 'Provisional 'C' status.

Originally the Committee intended to publish all the results of its classifications. Due to objections from the industry (and a good deal of adverse publicity), programs not recommended are no longer made public. The lists of programs published by the Tribunal now contain only the accepted programs.

In viewing a number of programs from regional stations, the Committee became aware that the system of classification was too rigid. Many of these programs were of excellent quality, but their content and style tied them very strongly to a specific area, and this very quality rendered them unsuitable for other audiences. Wanting to encourage the useful service performed by some of these programs, the Committee recommended that an additional category be established, to be known as 'C for Station of Origin', and some seven programs were so classified.

An objection was raised in the industry, however, as it was thought that the new category carried a 'second class' implication. The Tribunal wrote to all stations which had received the classification, seeking their opinion. Almost unanimously, stations replied that they considered the classification to be a worthwhile form of encouragement to local production, and so the new category was confirmed.

The vast majority of programs not recommenced failed to meet the prime requirement for 'C' classification: that the program be specifically designed for children aged 6–13. Some were pitched towards pre-school children, but most were family-oriented programs, including situation comedies and documentaries. It appeared that many stations, in the early stages, merely 'cleared their shelves' of all material which they thought to be suitable for children, in the vague hope that such programs would achieve 'C' classification, thus solving all their problems. Some even expressed surprise and dismay when these programs were not recommended, although it was clear from the outset that a system which involved previewing and classification would naturally lead to some rejections. On a number of occasions, the

Committee reiterated that the granting of a 'C' classification meant only that the program was suitable for showing in 'C' time, and that this did not imply that the program would necessarily be successful, and certainly did not force stations to play the program at that time. On the other hand, a rejection did not mean that the program was *not* suitable for children, or that it could not be played at any time outside the special 'C' time whith the Tribunal had decided upon.

With some notable exceptions, the standard of programs seen by the Committee during this first year was not very exciting, although some pleasure is taken in the fact that many good imported programs (particularly in the drama area) have been bought and shown, and these might never have seen the light of day without the requirement for children's programs. It is very much hoped, however, that some new Australian programs will start to come forward during 1980, with the increase in commitment to five hours per week.

Some locally produced programs (including some of the 'station of origin' programs) show considerable promise for the future of children's programming, but there is a long way to go yet for some other stations, which have not yet shouldered the burden in this important area.

There has been much done in a short time, and if the reality falls short of the dream, then it is well to remember that this is only the very start of an experiment in social responsibility which is probably unique in the world.

CHILDREN'S PROGRAM COMMITTEE

Report for Annual Review of Standards

INTRODUCTION

When the Children's Program Committee presented its recommendations for the first stage of the new requirements for children's television to the Tribunal in May 1979, it stated 'the Committee believes that creating new, high quality programs for children is a great challenge to the commercial television industry.' A year later, the Committee is pleased to report that the industry, by and large, has begun to meet this challenge with a spirit which reinforced the view of those involved in trying to establish a 'new deal' for children: that it was possible to provide better television programs for Australian children.

The Committee also stated that it saw its role as working constructively with the industry to meet this challenge. To this end, the Committee met with people from many stations over the course of the last year, and this personal contact was instrumental in sorting out many of the problems and misconceptions held by some people. For instance, there was some initial misunderstanding to the effect that the Committee expected children's programs to be overtly educational and instructive. As the body of accepted material grew, and through the meetings held with the industry, this misunderstanding has been cleared and those most involved have a clearer understanding that quality children's programs should be entertaining.

At the same time, it has become very clear in the course of the past year that the approach to children's television which the Tribunal has adopted is correct. The progress which has been achieved and which seems likely to continue is heavily dependant on the fact that individual programs must be approved by an independent body. Although most of the industry has adopted a much more enlightened stance than ever before, there are still programs submitted for 'C' classification which do not meet the guidelines. Sometimes they are of excellent quality, but designed for family viewing, or for other age groups than 6–13 years. In other cases, they are simply not invested with the care, resources, imagination and talent which are owed to the child audience. The continued existence of an arbiter is thus essential if standards are to be maintained and improved.

As well as the meetings held between the Committee and the industry, there were a number of seminars and conferences held during the year which enabled members of the Committee to meet more informally with those who are actually involved with producing programs for children. These informal contacts also served to break down the barriers to understanding which are inevitable when a regulating body is seen as distant and remote. The Committee certainly intends to maintain these areas of contact, and is pleased to be involved in a forthcoming conference especially for production people which will be sponsored by NWS-9 Adelaide in July 1980.

In the course of these meetings, too, the Committee was pleased to meet with those who have been appointed as station co-ordinators of children's activities. This system seems to be working extremely well in those stations which have appointed someone to fulfil the function, although not all stations have done so.

In some regional stations, the Committee has found that an alternative approach is working equally well—these stations have appointed advisory committees to meet regularly with station management, to discuss children's programming and many other matters which affect the station's interaction with the local community. Where this approach is appropriate (that is, where the local community is clearly definable), it seems to work well, both for the community and for the station.

At the time that the Committee was contemplating the original guidelines, there was some concern expressed at the approach which limited the televising of children's programs to the period from 4.00 to 5.00 p.m. on weekdays. Since then, the Committee has commissioned research from the Tribunal's Research Section which reinforces the decision. It was found that adults either watched or did not watch television during this period for reasons totally unconnected with the programs which were being shown, and were not concerned that only children's programs were being shown at that time. This research was also confirmed by another study, done by a newspaper, which indicated that some 85% of people approved and supported the idea of having only children's programs shown at this time.

The same newspaper study also confirmed that the Tribunal's initiatives in this area were widely known and understood in the community, and were receiving support from all sections of the public. There is little doubt that the Tribunal's decisions in this area have popular support. Although there was some initial reluctance displayed by some sections of the television industry, it now seems that the Tribunal's decisions on 'C' programming have been accepted.

It is against this background that the experiment moves into its second phase: from 1 July 1980, stations will be expected to televise five hours of children's programs between 4.00 and 5.00 p.m. each week.

The challenge to the industry is even greater than before. There is now no alternative to producing large amounts of children's programming of a style and quality which will find its audience in a highly competitive market. This review of the last year, and of the guidelines which underlay the approach which has been so successful, is aimed to assist stations in knowing what others have done to meet the challenge, and to further aid understanding of the aims of the exercise.

The Committee therefore looks forward to another year of productive collaboration with the industry. It congratulates the industry for the beginning that has been made and looks forward to its future efforts to meet the needs of this hitherto neglected audience.

REPORT

The original guidelines were worked out and agreed to by the Committee as standards which were necessary for the successful implementation of a new approach to children's television.

This report therefore sets out to examine the ways in which the original guidelines have worked over the past year, and to point out any instances where they have failed to meet their original objectives. Some new topics and issues which have arisen during the year are also included at the end of the paper.

1. The 4.00-5.00 p.m. time slot

As mentioned in the introduction, there has been research evidence provided during the year to the effect that this decision has met with public approval.

As the element of 'disenfranchisement' for the adult audience was the major argument against the moratorium concept, the decision can be seen to have been correct in the public eye.

The limitation of 'C' programs to this hour should therefore be maintained, except where a case can be made by a particular station to vary the arrangement slightly in keeping with its own particular circumstances.

Sport and other exceptions

The possibility of some stations covering live sporting events and other events of national significance from time to time, and especially during the summer period, was not envisaged in the original guidelines. The Tribunal sought the opinion of the Committee during the year.

The Committee recommended to the Tribunal that 'C' programs should be replaced by such events only upon specific application to the Tribunal.

In these cases, stations were to advise their intentions for re-scheduling the displaced 'C' programs at another time when it would be convenient for children to see them.

The Tribunal amended this suggestion to make the requirement for 'C' programs into an annual aggregate requirement, thus allowing stations to 'make up' the hours in any way they chose. This arrangement also became confused with the allowance for the old School Age Children's Quota programs still running, with the result that many stations were able to make up the required 156 hours for the year without difficulty, and in many cases, using material shown well outside the 4.00–5.00 p.m. weekdays period.

The Committee's recommendations to the Tribunal in this area should be formally written into the guidelines, so that there should be no confusion during the next summer holiday period.

2. The requirement for five hours per week

The Tribunal announced, in a letter to stations dated 1 April 1980, that the requirement for 'C' programs would be increased from three to five hours per week as from 1 July 1980.

The guidelines should therefore be amended accordingly.

3. Programs produced specifically for children 6-13

While some stations are still submitting programs for classification which clearly do not meet this requirement, they are not being passed.

Of more concern is the possibility of some programs changing over a period of time in order to appeal to older age groups. Simon Townsend's 'Wonderworld' has shown some evidence of this 'inching-up' process and it is known that some pressure has been applied to competing programs to follow suit. This question will be examined further.

The wording of the original guideline should be retained, except that the final line should be amended to read '... programs specifically designed for children', with the word 'primarily' deleted in the interests of consistency.

4. Diversity of program types

Appendix 'A' shows the origin of programs classified, and the types of formats which have been accepted. As shown in the tables, there has been a wide variety of program formats approved, particularly in the area of drama, which was one of the Committee's greatest areas of concern. A few points need to be made about this approved material.

Not all of the approved material is being shown, and this limitation applies particularly to the very large amount of drama approved. Reference to Appendix 'C', which shows the number of stations using each program, will show that some of the best quality drama, particularly that imported from the UK, is not being televised at all, or only by a very small number of stations. For example, the only station to have shown 'Nobody's House' during the periods sampled for station performance was NWS Adelaide.

There has been much greater activity in the field of Australian drama than the Committee anticipated and several series are expected to be screened in the coming year. It would be of great interest to the Committee to know which productions are sure of going ahead and which are having some difficulties, and the nature of those difficulties. It would be instructive for the Committee to know why it is that a number of pilots approved by the Committee have not been taken up by the stations.

It is therefore recommended that a report on the progress of Australian programs which have been approved by the Committee be prepared, and that this reporting should be done on a regular basis.

The original guidelines also envisaged that the Tribunal's 'points system' would be available to overcome any difficulties experienced in the production of sufficient drama to meet the perceived need for this type of material. This has not turned out to be the case. The existing points system makes no provision for awarding points for children's drama specifically. At this time, a new points system is under consideration and is currently in the hands of FACTS. This new system, as far as is known, makes no special provision for children's drama.

There is thus no particular mechanism available for encouraging the production of children's drama. If the report recommended above shows that some of the proposed Australian drama which has been approved is having some difficulty in getting underway, there will be no avenue open for the Tribunal to assist in bringing it to fruition. The Tribunal should be aware of this problem.

5. Australian content

Australian programs make up the largest single group of programs which have been accepted for 'C' classification (See Appendix 'A'). As pointed out above, however, many of these programs are either still in production, and yet to be televised, or are unlikely to ever reach production. Still others are now quite old.

Appendix 'B', which shows the number of stations showing each of the accepted programs (where they are being shown at all), demonstrates that a large proportion of the programs which are being widely televised are Australian in origin. The 'Curiosity Show' is the most widely televised program in the country, and is, of course, still in production at the rate of one hour per week, although a few stations are presenting it at a greater rate than it is being produced. These stations will need to find replacement programs as the backlog is used up.

'Skippy' is also being widely shown, and is no longer in production, so the program will also be completely exhausted in a fairly short time. It remains to be seen whether stations will attempt to repeat this now fairly old series. There are several other series which fall into this category, and are being shown by several stations: 'Lost Islands', 'Elephant Boy', 'Catch Kandy', 'Solo One' and 'Bailey's Bird.'

At the time that this report was prepared, the most successful of the programs which have been called forth by the new 'C' requirements was 'Shirl's Neighbourhood', which was being shown by nine stations. This was closely followed by 'Simon Townsend's Wonderworld', shown by seven stations. It is understood that 'Wonderworld' has recently been taken up by more stations, although not always at a rate of five nights per week, and it can be anticipated that more stations may take up 'Shirl's Neighbourhood' next year as well. The Committee would like to commend HSV-7 for the 'Shirl's Neighbourhood Christmas Special'.

The Australian programs which are still in regular production which are likely to be widely shown next year are therefore —

- 1. 'Curiosity Show'
- 2. 'Shirl's Neighbourhood'
- 3. 'Simon Townsend's Wonderworld'.

It should be noted that the last two are very much tied to their city of production — Melbourne and Sydney respectively — and feature very little material which is produced outside those cities.

Another factor which is likely to influence the amount of specially produced Australian programs is the very large amount of imported material which has not been shown yet by more than a handful of stations. It will be noted from Appendix 'B' that nearly all of the material which is being shown was originally submitted by stations rather than by distributors, and this provides evidence that much of the material

being shown now has come 'off the shelf' as the property of the stations. The increased demand imposed by the five-hour requirement may therefore be dissipated into purchasing the large quantity of material still available, rather than by production of local material.

There is also some evidence in the table showing station performance over four sample weeks that more stations may choose to produce an 'in studio' program which is largely used to provide a link for imported material. This format was devised by NWS Adelaide, and has proved to be very successful in terms of gathering higher audiences than other stations have achieved for the same imported programs. The majority of these 'link' programs are likely to be presented to the Committee seeking a 'Station of origin' classification.

This development was not anticipated in the original guidelines. Should it occur in a widespread way it would have the effect of boosting the level of Australian content. Its effect on the quality of children's programming overall is difficult to predict, especially after a 'Station of origin' program has been produced for some time after its presentation to the Committee, and continued without monitoring or review.

6. Local production

The original guideline laid some stress on the need for stations to serve the needs of children in their local communities. The introduction of the 'Station of origin' classification has helped this aim, and will no doubt continue to do so, although the Committee should examine the current situation of the regional programs which were originally awarded this classification. The observations made above, under Australian content, are also relevant here, especially since 'Station of origin' classifications have been awarded to some capital city programs.

None of the programs currently being shown show evidence of the sharing of resources and producers suggested in the original guideline. The 'Kid's Country' project, being co-ordinated by the Independent Television Production Group, will see material produced in a large number of regional stations gathered together to form one program. This project is still underway.

A major cause for concern is the lack of material being produced within the major East Coast capital city stations. As noted above, both 'Shirl's Neighbourhood' and 'Simon Townsend's Wonderworld' are programs which feature segments produced mostly in their own cities, and yet both are being shown by their network partners as almost their sole contribution to children's programming. Although it would be possible to control this locality of interest through the 'Station of origin' classification, this would be an extremely heavy-handed way to approach the problem. In fact, if either of these programs were to receive such a classification, they would not survive, at least in their current form.

It would therefore seem preferable to devise a system which would encourage more inter-city production (perhaps even along the lines of the 'Kid's Country' project outlined above). If these programs are being sold to other capital city stations, as well as some regional stations, it is not unreasonable to suggest that the facilities of other stations televising the program be used to produce segments on some kind of rotational basis.

7. Qualifications of producers

As required by this original guideline, the qualifications of producers of children's programs has been included on most of the applications for 'C' classification received, although no attempt has yet been made to gain any systematic overview of this information.

It is known, however, that there is a distinct shortage of people experienced in this area. It is hoped that this situation will be rectified over the course of time, and the Committee will continue to do whatever it can, in the way of publishing material and organising and supporting conferences, to help to fulfil this need.

An approach which may prove fruitful would be for the Tribunal itself to monitor overseas workshops and conferences relating to children's television and bring these to the attention of stations, so that opportunities for production personnel to gain knowledge and experience are maximised. In the meantime, this guideline should remain.

8. Station children's activities co-ordinators

It is not known at this stage how many stations have made arrangements to comply with this guideline.

The Committee therefore requests that the Tribunal seeks out this information as soon as possible. In addition, it is recommended that the information be gathered regularly as part of the application for licence renewal process, and that stations be required to advise the Tribunal of any changes made to the arrangements during the currency of the licence.

Two developments in this area, however, should be noted.

Many country stations, which cannot afford the services of a full-time co-ordinator, have opted to establish local advisory committees, drawn from their local community. These committees advise station management in a number of areas, including children's programming. This appears to be a very worthwhile development, and could serve in lieu of a particular person.

It should be found out, though, how many stations have chosen this option, how often the committees meet and report, and just whom they report to. It may be worthwhile, too, for the Children's Program Committee to meet with some of these advisory committees, in order to find out how well they function at first hand.

Certainly, the members of advisory committees which have met the Committee (such as those at BTV Ballarat and NBN Newcastle) have been found to be effective.

The second development is not within the terms of the guidelines. Some stations, which have a children's program produced by an outside 'packaging' company, have appointed personnel from that company to serve as 'station children's co-ordinator'. This is the case with the TEN network, which dispensed with the person holding this function at ATV Melbourne, and appointed Simon Townsend, who is not an employee of the licensee in any direct sense, to hold the position. It is not known how many other stations have chosen this option, and the outcome of this line of approach is difficult to predict.

9. Meetings of the Committee and assessment of performance

The Committee meets on a monthly basis and has now published dates of meetings well in advance. Sometimes amendments need to be made to both dates and locations.

Publication of any such changes could be advised along with the consolidated program lists sent out to interested parties.

Assessment of performance

Assessing the performance of stations in regard to the 'C' requirement may never be done for the period from July-June 1979-80.

Almost no records have been kept during the year in any organised way. It would be necessary to examine individual weekly returns for each week in the year in order to find the information. The full range of times would have to be examined, as allowance has to be made for SACQ material televised outside the 4.00-5.00 p.m. slot, and it is unlikely that staff could be made available for this task.

Alternatively, stations could be asked to provide details of the programs which they are claiming to make up the annual requirement.

The situation has been complicated by the change in the requirement from three hours per week to 156 hours per year. In addition, credit must be allowed for approved School Age Children's Quota material shown before 31 December 1979. The introduction of the concept of 156 hours per year has meant that credit may be built up before that cut-off date. It is therefore unlikely (given the huge list of SACQ material, and its often family viewing nature) that any stations have failed.

In this regard, it is interesting to note that several stations have failed to provide three hours material in the last week of the attached survey (these include ATN Sydney, ATV Melbourne and HSV Melbourne). It is unlikely, however, that they have failed to meet 156 hours per year.

This complication should disappear next year, as there will be no SACQ credit, and no allowance for any material shown outside the 4.00–5.00 p.m. period, except for specific exemptions of arrangements.

It is therefore recommended that the Tribunal make arrangements for collection of the data on a continuing basis, and that this system should be operated in conjunction with the collection of information in regard to Australian content. The Committee requests the Tribunal to keep it advised as to what arrangements are finally made.

This information should be kept up to date, and published at the time of each station's licence renewal.

10. Program lists and publications

It was agreed between the Tribunal and FACTS last year that no information should be released concerning programs not recommended, except to those people or stations actually submitting the program.

This situation has certain drawbacks, aside from its inherent secrecy. Station personnel involved in planning for children's programs would be much better informed by examining the nature of the programs not recommended as originally proposed, so that the Committee's philosophies could be more clearly illustrated. There have already been requests from stations for this information.

Secondly, it is difficult for stations to know just what has been submitted and what has not. It may well be that some people, failing to find a program on the accepted list, simply assume that it has not been recommended.

Thirdly, the basis for declaring the lists to be confidential is suspect. People working in the industry, students of the media, and the public have a right to know what the Tribunal is doing in the area of children's television. As the situation stands, only half the picture is being given, and there is therefore an incomplete basis on which to judge either the individual decisions of the Tribunal, or to accurately assess the overall philosophy at work.

It is therefore recommended that this secrecy rule should extend only to pilots and written submissions of program ideas. Lists of programs not recommended should be made available to the industry and to others on request, on a regular basis, along with the lists of accepted programs.

Publications

As the Millicent Poole paper, now titled *The Developing Child* is nearly ready for publication, and the Ian Fairweather publication is in the hands of the Minister for Post and Telecommunications, the Committee will consider what other publications it could assist with that would be useful to the producers of children's television.

11. Procedures for classification

As this section deals largely with SACQ programs and the decision to increase the requirement to five hours when sufficient material is available, it is now redundant.

It should be replaced with a revised version of the procedures which were published separately at the time that the guidelines were first published, that is, dealing with where to send programs, their videotape format, the need to fill in application forms, and so on.

Rules for the submission of written material would also be included under this section.

12. The provisional 'C' classification

It would probably be best to combine this section with Section 11, setting out the types of classification which may be given, including 'Station of origin'.

The provisional 'C' classification has not been refined, so that provisional classifications are now in force for a period of three months, with the producer representing the program within that period, at the station's own discretion.

Some consideration should be given to the number of times (if any) the provisional classification may be renewed when the program is represented, and the Committee should investigate what happened to the provisional 'C' programs which have not been resubmitted to the Committee.

The best example of the provisional classification process in operation occurred with the NBN Newcastle program 'Beating around the Bush'. After consultation with the producers of the program, the program was represented in a very much improved form, and had no trouble in achieving a full 'C' classification.

13. Comment from the public and research

Despite the evidence of public support and interest shown by surveys, the Committee has received very little comment from the general community during the past year.

It is therefore proposed that members of the Committee should actively seek feedback from the public when opportunities arise, and the Tribunal should look at more formal methods of eliciting public comment.

Research

The guidelines originally suggested that the Committee would initiate research into areas affecting children's programming and advertising. The Tribunal has co-operated fully with this intention by making its Research Section available to the Committee.

During the first year of operation, two research projects were completed, both of which proved to be directly useful in the formulation of policy:

- 1. a study of adults' viewing in the early evening, to determine the effect on them which would occur when exclusively children's programming would be shown in this period. The study found that the type of programming televised had little to do with the reasons for adults either viewing or not viewing in this period, and that children formed the largest proportion of the audience from 4.00–5.00 p.m. These findings effectively invalidated the 'disenfranchisement of adults' argument which had been put forward by some sections of the industry, and confirmed the Committee's view that children would be more likely to exercise control over the television set at that time; and
- 2. a study of the effect on children's recall (both of advertising and program matter) of various methods of advertising placement, such as 'block' advertising and 'scattered' advertising. The findings indicated

little advantage either to advertisers or viewers in the 'block' method, and this option for the advertising guidelines, which had been canvassed at the self-regulation inquiry, was discarded.

A study of children's reactions to 'C' programs is currently underway, and further projects are proposed for the financial year 1980-81:

- (a) a survey of children's attitudes to food, health and nutritional advertising on television;
- (b) the child audience in January 1981 to determine patterns of television usage and of competing activities during the summer holidays, both in Melbourne and in a Victorian summer resort; and
- (c) a study of the expectations of adolescents (13-17) in respect to television, and whether their needs are being met.

The aim to undertake research has been useful and should be maintained.

New topics—Redrafting of the guidelines

Last year, in response to a threatened legal challenge from FACTS, the guidelines were re-drafted into a form suggested by the Attorney-General. These guidelines were delivered to the Attorney-General's Department for comment, but to date no response has been received. The objections raised by FACTS counsel were to the effect that the original guidelines were somewhat vague, and could not be enforced at law as they were not written in the form of a standard promulgated under the Act by the Tribunal.

Although the Committee intended the guidelines to be very wide in their interpretation in the first instance, so that stations could have the maximum freedom of approach, this criticism has been levelled constantly at the Committee by some members of the industry.

The guidelines, in a form similar to that recommended by the Attorney-General, are attached to this paper for the Tribunal's approval.

Appeals

The present system of appeals is not mentioned in the original guidelines, as it was a later development. The system seems to be working well, especially the appeal to the Committee itself.

The system should therefore be retained, and written into the guidelines.

Advertising guidelines

The recommendations made to the Tribunal in regard to advertising during 'C' programs have not been discussed or acted upon further by this Committee since October 1979, when the recommendations were made to the Tribunal. It would not be unreasonable to suggest that the long delay will lead to an impression of weakness and unwillingness to grapple with what is widely seen as one of the most important areas of children's television.

The Committee believes that the delay in finalising the advertising requirements is not in keeping with the widespread public interest in the issue.

Review Procedure

Under the heading 'Australian content' (page 9), the possibility of a number of 'linking' programs being produced within stations and submitted for a 'Station of origin' classification is canvassed. There are a number of Australian programs in regular production which have not been seen officially by the Committee since the time of their submission for classification. The question therefore arises what if a program was classified and then either deteriorated or changed in some substantial way?

There is currently no mechanism for reviewing 'C' classifications, or for limiting their duration, or for removing them.

Rather than waiting for a specific occasion to arise, and deciding upon an ad hoc solution to the problem, it might be well to advise of an automatic review interval.

This would also allow for comments to be made on the program in an official way and notify producers that their work would be subject to review; thus the Committee would not be accused of doing something of which it had given no warning. In addition, the mere fact of the existence of such a review procedure would have the effect of keeping program producers aware of the standards required. It would also allow the Committee to comment favourably on programs which had continued to fulfil their original promise, and even improve upon it. This could well be an occasion for some favourable publicity to be generated. Some producers have, of their own volition, kept in contact with the Committee.

APPENDIX A

Information on program classification

Total programs classified: 257 Programs accepted: 131 (inc. 4 Provisional 'C') Programs not recommended: 126

Origin of programs

| | Accepted | | Not Reco | ecommended | |
|----------------|----------|--------|----------|------------|--|
| | No. | • % | No. | % - | |
| Australia | 47 | 35.8 | 49 | 38.8 | |
| USA | 37 | 28.2 | 35 | 27.7 | |
| UK | 42 | 32.0 | 29 | 23.0 | |
| Canada | 1 | 0.7 | 2 | 1.5 | |
| NZ | 2 | 1.5 | | _ | |
| Poland | 1 | 0.7 | 5 | 3.9 | |
| Czechoslovakia | 1 | 0.7 | 4 | 3.1 | |
| Sweden | | | 1 | 0.8 | |
| Netherlands | | - | 1 | 0.8 | |

Program formats (accepted programs only)

| | Aust. | UK | USA | Other | Total |
|-------------------------|-------|----|-----|-------|-------|
| Drama | 18 | 29 | 11 | 4 | 62 |
| Documentary-Information | 3 | 4 | 5 | | 12 |
| Magazine | 14 | 1 | 4 | | 19 |
| Animated-Graphics | 3 | 3 | 13 | 1 | 20 |
| Variety | 1 | 1 | | - | 2 |
| Quiz-Competition | 3 | | | | 3 |

APPENDIX B

Station usage of programs classified

Total programs classified: 131 Total programs used: 48

Only 36.6% of programs were actually shown. Some 'one-off' programs may not be shown in the four week sample of programming in the 4.00-5.00 p.m. time slot, but according to that sample, the following is the pattern of usage:

| Program/Submitted by | No. of stations showin |
|--|------------------------|
| Curiosity Show (NWS) | 20 |
| Just William (ATN) | 13 |
| Skippy (TCN) | 12 |
| Animals, Animals (TCN) | 12 |
| Tomorrow People (TVW, ATN) | 10 |
| Shirl's Neighborhood (HSV) | 9 |
| Shadows (TVW) | 8 |
| Simon Townsend's Wonder World (TEN) | 7 |
| Family Classics (TVW) | 7 |
| Lost Islands (TEN) | 7 |
| Adventures of Black Beauty (ATN) | 6 |
| Black Arrow (ATF) | 6 |
| Thunder (TEN) | 6 - |
| Stax (HSV) | 5 |
| After School Specials (ATN) | 5 |
| Elephant Boy (ATN) | 5 |
| K.O. (ADS) | 4 |
| API Animated Classics (TCN, ATN) | 4 |
| Catch Kandy (ATN) | 4 |
| Life and Times of Grizzly Adams (TVW) | 3 |
| Make A Wish (SAS) | 3 |
| Rolf on Saturday OK? (BBC) | 3 |
| Solo One (TVW, ATN) | 3 |
| Big Blue Marble (TCN) | 2 |
| Graham's Gang (BBC) | 2 |
| Korg — 70 000 BC (Hanna-Barbera) | 2 |
| Paper Lads (TCN) | 2 |
| Valley of the Dinosaurs (Hanna-Barbera) | 2 |
| Wombat (BTQ) | 2 |
| Bailey's Bird (ATN) | 1 |
| Electric Co. (TEN) | 1 |
| Family Hour Festival (QTQ) | 1 |
| Gene Machine (TEN) | 1 |
| Heidi (ATN) | 1 |
| Nobody's House (NWS) | 1 |
| Red Hand Gang (TEN) | . 1 |
| Rentaghost (BBC) | 1 |
| Swiss Family Robinson (TCN, TVW) | 1 |
| Take Hart (BBC) | 1 |
| Tom Foolery Show (TVW, ATN) | 1 |
| What's Happening (CTC) | 1 |
| It's Now (Provisional) (QTQ) | 1 |
| Ale 1 d d a d a d a fall a fal | |

Also included are the following Station of origin programs, used only by that station: Crackerjack, School's Out, Stopwatch, Teleclub, What's Doing, The Younger Set.

APPENDIX C

The introduction of the 'C' classification was meant to encourage the televising of new programs for children, both from Australia and overseas. The following is a breakdown of classified programs according to whether it is likely that they were produced or imported in order to meet the 'C' requirement, or whether they had already been shown, and have merely been revived. In the case of some overseas programs, a judgment has been made as to whether they have been placed on the market as a result of an anticipated demand. (i.e. regardless of age), or whether owners of the program considered that a previously unsaleable program would now have a chance.

New Australian programs

| | | Stations | In |
|-------------------------------|------------------|----------------|------------|
| Title | Type | showing | production |
| Beating Around the Bush | Information | not yet | yes |
| Bike in the Window | Drama | no | complete |
| Bush Bunch | Drama | no | unlikely |
| Coast Town Kids | Drama | not yet | probably |
| Crackerjack | Magazine | 1 | yes |
| Dreamtime, The | Drama | no | complete |
| Earth Patrol | Drama | no | unlikely |
| Falcon Island | Drama | not yet | yes |
| Fatty and George | Drama | not yet | yes |
| Hat, Stick and Cloak | Drama | no | not known |
| Here I Am | Information | no | not known |
| Island of Nevawuz | Animated | not known | complete |
| Joe Blake Show | Magazine | not yet | yes |
| K.O. | Magazine | 4 | yes |
| Girl and the Pumpkin | Drama | no | complete |
| The Little Outcasts | Information | no | not known |
| School's Out | Magazine | $1(So0)^{(a)}$ | yes |
| Shirl's Neighbourhood | Magazine | 9 | yes |
| Simon Townsend's Wonder World | Magazine | 7 | yes |
| Snapperboard | Quiz | not yet | probably |
| Stopwatch | Magazine | $1(So0)^{(a)}$ | yes |
| Stories (various readings) | Readings | no | not known |
| Teleclub | Magazine | 1(So0)(a) | yes |
| What's Doing | Magazine | $1(So0)^{(a)}$ | yes |
| What's Happening | Magazine | 1 | yes |
| Wombat | Magazine | 2 | yes |
| Variety | Drama | no | not known |
| Younger Set | Magazine | $1(So0)^{(a)}$ | yes |
| | Provisional 'c's | | |
| Kid's Country | Magazine | not yet | probably |
| Green Hill | Magazine | not yet | probably |
| It's Now | Variety | 1 | no(†) |
| Stax | Magazine | 5 | no |

Stax

(†) It's Now, no longer in production. A new series is proposed, however, by a different station under the title 'Your World'.

Old Australian programs

| Title | Type | Stations showing | In production |
|-------------------------|-------------|------------------|------------------|
| API Animated Classics | Animated | 4 | not known |
| Bailey's Bird | Drama | 1 | No |
| Black Beauty | Animated | | No. |
| Catch Kandy | Drama | 4 | No |
| Curiosity Show | Information | 20 | Yes |
| Elephant Boy | Drama | 5 | No |
| Five Weeks in a Balloon | Animated | | complete |
| Heidi (AustGerman) | Drama | 1 | complete |
| Lost Islands | Drama | 7 | complete |
| Quiz Quest | Quiz | | not known |
| Skippy | Drama | 12 | No |
| Solo One | Drama | 3 | No |
| Student Film Awards | Competition | 1 | probably |
| They Found a Cave | Drama | | complete |
| Water Babies | Animated | | complete |

New imported programs

| Title | Туре | Stations showing | In production | Origin |
|--|-------------|------------------|------------------|--------|
| After School Specials | Drama | 5 | Yes | USA |
| Anoop and the Elephant | Drama | | complete | UK |
| Baldmoney, Sneezewort, Dodder and Cloudberry | Anim. | _ | complete | UK |
| Ballet Shoes | Drama | | complete | UK |
| Blue Peter Special Assignment | Information | | Yes | UK |
| Body Works | Information | | complete | USA |
| Carrie's War | Drama | _ | complete | UK |
| Christmas Cherries | Drama | | complete | UK |
| 3-2-1 Contact | Information | | not known | USA |
| Danedyke Mystery | Drama | | complete | UK |
| Doombolt Chase | Drama | | complete | UK |
| Drawing from Nature with Captain Bob | Information | _ | not known | USA |
| Energy — A National Issue | Information | _ | complete | USA |
| Family Classics | Animated | 7 | not known | USA |
| Family Hour Festival | Drama | 1 | not known | USA |
| Froggie and Me | Drama | | complete | UK |
| Gene Machine | Information | 1 | complete | UK |
| Georgian House, The | Drama | _ | complete | UK |
| Ghosts of Motley Hall | Drama | | complete | UK |
| Glitterball | Drama | _ | complete | UK |
| Graham's Gang | Drama | 2 | complete | UK |
| Heidi | Drama | | complete | UK |
| Henry Winkler meets Shakespeare | Information | | complete | USA |
| Here Come the Doubledeckers | Drama | | No | UK |
| Hijack | Drama | | complete | UK |
| Huckleberry Finn | Drama | | complete | CANADA |
| Hunter's Gold | Drama | | complete | NZ · |

New imported programs (cont'd)

| | | Stations | In | |
|-------------------------|---------------|----------|------------|----------|
| Title | Type | showing | production | Origin |
| Jabberwocky | Information | | not known | USA |
| Jackanory Playhouse | Drama | | not known | UK |
| Jumbo Spencer | Drama | | complete | UK |
| Junket '89 | Drama | | complete | UK |
| Just William | Drama | 13 | not known | UK |
| Kidnapped | Drama | | complete | UK |
| Kidstuff | Information | | not known | USA |
| Mad Dog Gang | Drama | | not known | NZ |
| Make A Wish | Information | 3 | not known | USA |
| Midnight is a Place | Drama | | complete | UK |
| Mr Horatio Knibbles | Drama | | complete | UK |
| Nobody's House | Drama | 1 | complete | UK |
| Paper Lads | Drama | 1 | complete | UK |
| Red Hand Gang | Drama | 1 | not known | USA |
| Rentaghost | Drama | 1 | not known | UK |
| Shadows | Drama | 8 | complete | UK |
| Soldier and Me | Drama | | complete | UK |
| Somebody and Something | Animated | _ | complete | POLAND |
| Take Hart | Information | 1 | not known | UK |
| Terracotta Horse | Drama | | complete | UK |
| Three Beetles | Drama | | complete | CZECHOS- |
| | | | | LOVAKIA |
| Tom Foolery Show | Animated | 1 | not known | USA |
| Tomorrow People | Drama | 10 | complete | UK |
| Unicorn Tales | Drama | | not known | USA |
| Whisper of Glocken | Animated | | complete | UK |
| Winter of Enchantment | Animated | | complete | UK |
| Worzell Gummidge | Drama | | not known | UK |
| Old Imported Programs | | | | |
| Pinocchio | Animated | | complete | USA |
| Pumpkin Who Couldn't | Animated | | complete | USA |
| Smile | | | • | |
| Rolf on Saturday. OK? | Entertainment | 3 | not known | UK |
| Runaways, The | Drama | | complete | USA |
| Silent Night | Animated | | complete | USA |
| Swiss Family Robinson | Drama | 1 | not known | USA |
| Thunder | Drama | 6 | No | USA |
| Tiny Oxen, The | Animated | | complete | UK |
| Treasure Island | Animated | | complete | UK |
| Valley of the Dinosaurs | Drama | 2 | No | USA |
| (a) Station of Origin. | | | | |

Australian Broadcasting Tribunal Consolidated list 'C' classified programs

| Title | Description format | Origin | Submitted by Distributor | Date approved |
|---|---|---------------|--|------------------|
| ABC After School Productions | Drama series 7 x 30 | USA | ATN | 3.12.79 |
| Adventures of Black Beauty | Drama series 52 x 30 | USA | ATN | 20.6.79 |
| Animals, Animals, Animals | Documentary series 49 x 30 | USA | TCN | 20.6.79 |
| Anoop and the Elephant | Drama 55 min. feature film | UK | Aust. Council for Children's Films and Television | 11.2.80 |
| API Animated Classics | Animation series 4 x 60 | Aust. | TCN/ATN | 20.6.79 |
| Ark II | Drama series 15 x 25 | USA | NWS | 5.5.80 |
| Bailey's Bird | Drama series 26 x 30 | Aust. | ATN | 1.8.79 |
| Baldmoney, Sneezewort, Dodder and Cloudberry | Animation series 13 x 11 | UK | Telepix | 1.8.79 |
| Ballet Shoes | Drama series 6 x 25 | UK | ВВС | 28.9.79 |
| Beating around the Bush | Documentary series 12 x 30 | Aust. | NBN | 31.3.80 |
| Big Blue Marble | Magazine series 26 x 30 | USA | TCN | 1.8.79 |
| Bike in the Window, The | Drama one-off 1 x 22 | Aust. | NWS | 20.8.79 |
| Black Arrow | Drama series 7 x 25 | UK | Aust. Television Facilities | 3.12.79 |
| Black Beauty | Animation one-off 1 x 60 | Aust./ USA | Hanna- Barbera | 20.8.79 |
| Blue Peter Special Assignment | Travel documentary series 9 x 40 | UK | ввс | 20.8.79 |
| Body Works | Drama series 5 x 30 | USA | M.C. Stuart & Associates | 17.7.79 |
| Bush Bunch, The | Animation series 26 x 24 | Aust. | Aranda Productions | 20.6.79 |

| Title | Description– format | Origin | Submitted by Distributor | Date approved |
|--|--|--------|--|------------------|
| Carrie's War | Drama series | UK | ВВС | 20.6.79 |
| Cartoon Classics | 5 x 25 Animation feature films | USA | Telepix | 20.8.79 |
| Group B — Fairytales Catch a | 18 x 30 (varied) Variety | USA | M.C. Stuart & Associates | 17.7.79 |
| Rainbow Catch Kandy | series 4 x 30 Drama | Aust. | ATN | 17.7.79 |
| Channel Niners Super | series 13 x 30 Magazine in production | Aust. | NWS | 5.5.80 |
| Show — 'C' for station of origin | 4 x 30 | | | |
| Christmas Cherries | Drama special 25 min. | UK | BBC | 1.8.79 |
| Coast Town Kid | Drama pilot 1 x 30 | Aust. | Andromeda Productions | 3.12.79 |
| 3-2-1 Contact | Educational series 65 x 30 | USA | TCN | 3.3.79 |
| 'Copter Kids | Drama feature film 57 min. | UK | Aust. Council for Children's Films and Television | 11.2.80 |
| Cozmics | Scientific series 2 x 30 | USA | M.C. Stuart & Associates | 20.8.79 |
| Crackerjack — 'C' for station of origin | Magazine in production 5 x 60 | Aust. | SAS | 3.12.79 |
| Curiosity Show | Magazine in production 5 x 60 | Aust. | NWS | 20.6.79 |
| Cyrano de Bergerac | Animation one-off 60 min. | USA | Hanna– Barbera | 1.8.79 |
| Danedyke Mystery | Drama series 8 x 30 | UK | R.A. Becker | 3.12.79 |
| Davy Crocket | Animation one-off 60 min. | USA | Hanna– Barbera | 20.8.79 |
| Doombolt Chase, The | Drama series 8 x 30 | UK | Richard Price & Associates | 3.12.79 |
| Drawing from Nature with Captain Bob | Documentary series 153 x 30 | USA | M.C. Stuart & Associates | 1.8.79 |
| Dreamtime, The | Drama series 13 x 13 | Aust. | Legend Films | 1.8.79 |
| Earth Patrol | Drama one-off 30 min. | Aust. | Earth Film Productions | 20.6.79 |

| Title | Description– format | Origin | Submitted by Distributor | Date approved |
|--|---|---------------|--|------------------|
| Electric Company, The | Magazine series 130 x 30 | USA | TEN | 20.6.79 |
| Elephant Boy | Drama series 26 x 30 | Aust. | ATN | 17.7.79 |
| Energy—A National Issue | Animation one-off 30 min. | USA | Hanna– Barbera | 1.8.79 |
| Falcon Island | Drama series 13 x 30 | Aust. | Perth Institute of Film and Television | 28.9.79 |
| Family Classics | Animation series 20 x 30 | USA | TVW | 1.8.79 |
| Family Hour Festival | Drama-segments series 13 x 60 | USA | QTQ | 20.6.79 |
| Fatty and George | Drama series 10 x 25 | Aust. | Tasmanian Film Corporation | 20.6.79 |
| Five Weeks in a Balloon | Animation one-off 60 min. | Aust.– USA | Hanna- Barbera | 20.8.79 |
| 4–2–5 ^(a) 'C' station of origin | In studio 5 min. segments containing 'C' programs | Aust. | MVQ | 7.7.80 |
| Froggie and Me | Variety series 4 x 15 | UK | ВВС | 3.12.79 |
| Gene Machine | Magazine series 4 x 15 | UK | TCN | 20.6.79 |
| Georgian House, The | Drama series 7 x 26 | UK | David Stone & Associates | 28.9.79 |
| Ghosts of Motley Hall, The | Drama series 19 x 30 | UK | R.A. Becker | 28.9.79 |
| Glitterball | Drama feature film 56 min. | UK | Aust. Council for Children's Films and Television | 11.2.80 |
| Graham's Gang | Drama series 10 x 25 | UK | BBC | 31.7.79 |
| Great Santa Claus Caper | Animation special 30 min. | USA | Hanna– Barbera | 31.3.80 |
| Greenhill | Magazine series 13 x 30 | Aust. | NBN | 2.6.80 |
| Gulliver's Travels | Animation one-off 60 min. | USA | Hanna– Barbera | 31.3.80 |
| Hat, Stick and Cloak | Drama segments series 13 x 10 | Aust. | Milton Ingerson Productions | 11.2.80 |
| Heads and Tails | Documentary series 13 x 15 | UK | BBC | 20.6.79 |

| Title | Description– format | Origin | Submitted by Distributor | Date approved |
|---------------------------------------|--|-------------------|--|------------------|
| Heidi | Drama series 26 x 30 | Aust.– Germany | ATN | 20.6.79 |
| Heidi | Drama series 6 x 25 | UK | ВВС | 3.3.80 |
| Henry Winkler meets Shakespeare | Drama one-off 30 min. | USA | TCN | 20.6.79 |
| Here come The Double— Deckers | Drama series 17 x 30 | UK | TVW | 17.7.79 |
| Here I Am | Documentary entertainment series pilot 2½ hours | Aust. | Talking Pictures | 20.8.79 |
| Hijack | Drama feature film 60 min. | UK | Aust. Council for Children's Films and Television | 11.2.80 |
| How | Magazine series 54 x 30 | UK | TCN | 1.8.79 |
| Huckleberry Finn | Drama series 26 x 30 | Canada | R.A. Becker | 3.3.80 |
| Hunter's Gold | Drama series | NZ | ATN | 20.8.79 |
| Island of Nevawas | 13 x 30 Animation one-off 60 min. | Aust. | HSV | 1.8.79 |
| Jabberwocky | Instructional series 131 x 30 | USA | M.C. Stuart & Associates | 1.8.79 |
| Jack and the Beanstalk | Animation one-off 60 min. | USA | Hanna– Barbera | 20.8.79 |
| Jackanory Playhouse | Drama series 40 x 30 | UK | BBC | 20.6.79 |
| Joe Blake Show, The | Variety (puppet) in production 30 min. pilot | Aust. | Tasmanian Film Corporation | 31.3.80 |
| Jumbo Spencer | Drama series 5 x 20 | UK | BBC | 1.8.79 |
| Junket '89 | Drama feature film 60 min. | UK | Aust. Council for Children's Films and Television | 11.2.80 |
| Just William | Drama series 26 x 30 | UK | ATN | 20.6.79 |
| Kidnapped | Drama series 6 x 30 | UK | Richard Price & Associates | 20.8.79 |
| Kidstuff | Variety series 27 x 60 | USA | D.L. Taffner | 20.8.79 |
| КО | Magazine in production 30 min. pilot | Aust. | ADS | 17.7.79 |

| Title | Description– format | Origin | Submitted by Distributor | Date approved |
|--|--|--------|--|------------------|
| Korg — 70 000 BC | Animation series 16 x 30 | USA | Hanna- Barbera | 1.8.79 |
| Last of the Mohicans | Animation one-off 60 min. | USA | Hanna– Barbera | 1.8.79 |
| Life and Times of Grizzly Adams, The | Drama series 35 x 60 | USA | TVW | 1.8.79 |
| Little Girl and the Pumpkin, The | Drama feature film 12 min. | Aust. | Aust. Film and Television School | 28.9.79 |
| Little Outcasts, The | Documentary series 10 x 30 | Aust. | STW | 17.7.79 |
| Littlest Hobo, The ^(a) Episodes 2 and 13 | Drama series 24 x 30 (24 x 30 in production) | USA | R.A. Becker | 7.7.80 |
| Lost Islands, The | Drama series 19 x 30 | Aust. | TEN | 20.6.79 |
| Mad Dog Gang | Drama series 6 x 30 | NZ | TCN | 31.3.80 |
| Make a Wish | Drama series 26 x 30 | USA | SAS | 20.6.79 |
| Midnight is a Place | Drama series 13 x 30 | UK | David Stone & Associates | 17.7.79 |
| Mr Horatio Knibbles | Drama feature film 60 min. | UK | Aust. Council for Children's Films and Television | 11.2.80 |
| My Friend Flicka ^(a) | Drama series 30 x 30 | USA | SAS | 7.7.80 |
| Mystery Island | Drama special 60 min. | Aust. | Andromeda Productions | 2.6.80 |
| Nobody's House | Drama series 7 x 30 | UK | NWS | 1.6.79 |
| Paddington Bear | Animation series 56 x 5 | UK | TCN | 2.6.80 |
| Paper Lads | Drama series 20 x 30 | UK | TCN | 1.8.79 |
| Pinocchio | Drama special 90 min. | USA | ATN | 31.3.80 |
| Pumpkin who Couldn't Smile, The | Animation one-off 23 min. | USA | Hanna- Barbera | 31.3.80 |
| Quiz Quest — 'C' station of origin | Quiz series In production 26 x 30 | Aust. | TNT | 17.7.79 |

| Title | Description– format | Origin | Submitted by Distributor | Date approved |
|---|---|--------|-----------------------------|------------------|
| Red Hand Gang, The | Drama series | USA | TEN | 31.7.79 |
| Rentaghost | 12 x 30 Drama series | UK | ВВС | 1.8.79 |
| Rolf on Saturday OK? (1978 series) | 17 x 25 Variety series 9 x 30 | UK | BBC | 20.8.79 |
| Rolf on Saturday OK? (1977, 1979 series) | Variety series 16 x 30 | UK | ВВС | 3.12.79 |
| Runaways, The | Drama one-off 60 min. | USA | Hanna- Barbera | 20.8.79 |
| Shadows | Drama series 13 x 30 | UK | TVW | 20.6.79 |
| Shirl's Neighbourhood | Magazine series 140 x 30 | Aust. | HSV | 20.6.79 |
| Silent Night | Animation special 30 min. | USA | Hanna- Barbera | 20.8.79 |
| Simon Town- send's Wonder World | Magazine in production 5 x 30 weekly | Aust. | Townsend Corporation | 20.6.79 |
| Skippy | Drama series 89 x 30 | Aust. | TCN | 20.6.79 |
| Snapperboard | Quiz pilot 30 min. | Aust. | QTQ | 3.3.80 |
| Soldier and Me | Drama series 9 x 30 | UK | R.A. Becker | 1.8.79 |
| Solo One | Drama series 13 x 30 | Aust. | TVW/ATN | 20.6.79 |
| Somebody and Something | Animation series 8 x 10 | Poland | Dr Antek Skotnicki | 31.3.80 |
| Stopwatch— 'C' station of origin | Magazine series 52 x 30 | Aust. | WIN | 17.7.79 |
| Stories | Drama series | Aust. | Andromeda Productions | 1.8.79 |
| Student Film Awards 1979 | 35 x 5 Documentary one-off 30 min. | Aust. | ATV | 31.3.80 |
| Swiss Family Robinson | Drama series 21 x 60 | USA | TCN/TVW | 1.8.79 |
| Take Hart | Instructional series 32 x 20 | UK | ВВС | 20.6.79 |
| Teleclub— 'C' station of origin | Magazine 3 x 6 min. segments per day | Aust. | SEQ | 17.7.79 |

| Title | Description– format | Origin | Submitted by Distributor | Date approved |
|---|---|--------|--|------------------|
| Terracotta Horse, The | Drama series 6 x 25 | UK | ВВС | 20.6.79 |
| They Found a Cave | Drama feature film 60 min. | Aust. | Aust. Council for Children's Films and Television | 28.9.79 |
| Think of a Number | Instructional series 6 x 25 | UK | BBC | 5.5.80 |
| Three Beetles | Animation one-off 30 min. | Czech. | TCN | 3.3.80 |
| Thunder | Drama series 12 x 25 | USA | TEN | 1.8.79 |
| Fom Foolery Show, The | Variety series 17 x 30 | USA | TVW/ATN | 1.8.79 |
| Fomorrow People | Drama series 13 x 30 | USA | TVW/ATN | 1.6.79 |
| Freasure Island | Animation series 6 x 25 | UK | Telepix | 1.8.79 |
| Unicorn Tales | Animation series 8 x 25 | USA | Telepix | 28.9.79 |
| Valley of the Dinosaurs | Animation series 16 x 30 | USA | Hanna– Barbera | 1.8.79 |
| Water Babies | Drama one-off 90 min. | Aust. | ATN | 20.8.79 |
| What's Doing— 'C' station of origin | Magazine in production 1 x 30 weekly | Aust. | GMV | 1.8.79 |
| What's Happening | Magazine series 40 x 30 | Aust. | CTC | 20.8.79 |
| Whisper of Glocken | Animation series 13 x 11 | UK | Telepix | 1.8.79 |
| Winter of Enchantment | Animation series 8 x 12 | UK | Telepix | 1.8.79 |
| Wombat | Magazine in production 5 x 30 weekly | Aust. | вто | 1.8.79 |
| Worzell Gummidge | Drama series 28 x 30 | UK | Southern Television London | 31.3.80 |
| es What | Variety series 13 x 30 | Aust. | STW | 17.7.79 |
| You Asked For It | Variety pilot 30 min. | Aust. | QTQ | 2.6.80 |
| You Can't Always Tell ^(a) | Documentary— special 15 mins. | Aust. | SAS | 7.7.80 |

| Title | Description– format | Origin | Submitted by Distributor | Date approved |
|-----------------------------|------------------------|--------|-----------------------------|------------------|
| Younger Set— 'C' station | Magazine series | Aust. | RVN/AMV | 17.7.79 |
| of origin | 11 x 30 | | | |

Australian Broadcasting Tribunal Consolidated List Provisional 'C' classified programs

| Title | Description- format | Origin | Submitted by Distributor | Date approved |
|----------------------------------|---|--------|-----------------------------|------------------|
| A Kid's Country | Magazine series 13 x 30 | Aust. | NWS | 20.6.79 |
| Magic of Magic ^(a) | Variety pilot 2 x 25 (10 proposed) | USA | TCN | 7.7.80 |
| Stax | Magazine series 21 x 30 | Aust. | HSV | 20.6.79 |
| Wilson's Way ^(a) | Informational magazine pilot 24 min. | Aust. | SAS | 7.7.80 |

⁽a) Denotes programs newly classified.

List of Relevant Addresses:

Australian Council for Children's Films and Television C/- State Film Centre East Melbourne, Vic. 3002 Phone: (03) 651 1804

Andromeda Productions Pty Ltd 71–73 Palmerston Crescent South Melbourne, Vic. 3205 Phone: (03) 690 6155

M.C. Stuart and Associates 29th Level City Mutual Building 459 Collins Street Melbourne, Vic. 3000 Phone: (03) 62 3384

Australian Television Facilities Pty Ltd 82–84 Sydenham Road Marrickville, N.S.W. 2204 Phone: (02) 516 1233

Australian Film and Television School, N.S.W. 13 Lyon Park Road North Ryde, N.S.W. 2113 Phone: (02) 887 1666

British Broadcasting Corporation Westfield Towers 100 William Street Sydney, N.S.W. 2000 Phone: (02) 358 6411

D.L. Taffner Pty Ltd 815 Pacific Highway Chatswood, N.S.W. 2067 Phone: (02) 411 4388

Dr Antek Skotnicki 12/29 East Crescent Street McMahons Point, N.S.W. 2060 Phone: (02) 436 2210

David Stone & Associates 630 George Street Sydney, N.S.W. 2000 Phone: (02) 61 6085

Earth Films Productions P.O. Box 273 Spit Junction, N.S.W. 2088 Phone: (02) 467 1704

Legend Films 49 Roslyn Street Elizabeth Bay, N.S.W. 2011 Phone: (02) 358 6698 Hanna-Barbera 34-36 Atchison Street St Leonards, N.S.W. 2065 Phone: (02) 439 4877

Telepix Pty Ltd Alderson Building 504 Pacific Highway St Leonards, N.S.W. 2065 Phone: (02) 439 7377

Townsend Entertainments Pty Ltd C/- Channel Ten Studios Cnr Epping and Pittwater Roads North Ryde, N.S.W. 2113 Phone: (02) 887 0222

R.A. Becker & Co. Pty Ltd 283 Alfred Street North Sydney, N.S.W. 2060 Phone: (02) 922 2455

Aranda Productions 76 Davallia Road Duncraig, W.A. 6023 Phone: (09) 447 6052

Perth Institute of Film and Television 92 Adelaide Street Fremantle, W.A. 6160 Phone: (09) 335 1055

Milton Ingerson Productions 22 Dunn Street North Adelaide, S.A. 5006 Phone: (08) 267 1846

Talking Pictures 31 Accession Street Bardon, Qld 4065 Phone: (07) 38 3350

Tasmanian Film Corporation 1 Bowen Road Moonah, Tas. 7009 Phone: (002) 30 8033

Richard Price Television Associates Ltd 4 Albermarle Street London England WIX 40H

Southern Television London 159–165 Great Portland Street London England WIN 6NR

Australian Broadcasting Tribunal National Television Standards Survey preliminary results

The National Television Standards Survey was conducted on the weekend of 24–25 November 1979. One Thousand nine hundred and ninety-three interviews were obtained from a sample drawn from every state in Australia (excepting Northern Territory). Capital cities and country areas were included.

The following findings apply to answers to questions which do not require elaborate coding. More detailed analysis of results is in progress.

SUMMARY OF RESULTS

Satisfaction with television

- Q3 Respondents were asked whether they were satisfied or dissatisfied with the quality of programs at various times. The quality of programs was considered most satisfactory before 10 p.m. during the week when 39% were satisfied, and on Sunday nights when 55% were satisfied. Respondents were most dissatisfied with programs on Saturday nights (49%) and during summer, including Christmas (48%). Daytime television was found satisfactory by 19%, while 11% were dissatisfied.
- Q4 67% of respondents found that, in general, programs they would like to watch were on too late for them; 49% of these respondents claimed that this happened often. A large majority of persons (73%) claimed that there are too many repeats. 41% said that a lot of programs which they wanted to watch were on together, and this happened often. For 45%, this happened sometimes.
- Q7 Viewers said they wanted to see more documentaries and nature programs (68% for each); more movies suitable for the whole family (67%); more information about community services (54%) and programs which demonstrate skills (51%). The strongest dislike was for police shows, with 57% wanting less of these.

Ethnic services

Q7 50% said that stations should show more programs teaching migrants to speak English, with 31% wanting more programs in a foreign language.

Australian-made programs

Q8 66% of respondents wanted to see more Australian-made programs; 24% were satisfied with having the same amount as now.

Children and television

- Q13 36% of respondents' households had a child of 13 years or younger. According to respondents, the majority of these children (86%) stopped watching television by 9.00 p.m. during the week.
- Q9 All respondents were asked about the time of day when they thought children could watch television without seeing something unsuitable:

23% said they could watch up till 7.30 p.m.

39% said they could watch up till 8.30 p.m.

10% said they could watch up till 9.30 p.m.

17% referred in some way to times when children's programs were being shown.

Q10 Opinions concerning the quality of children's programs were as follows:

31% claimed that all or most were good.

27% claimed that about half were good.

31% claimed that a few or none were good.

Children and advertising

- Q11 Respondents were asked their opinions on advertising shown to children in the 4-5 p.m. period:
 - 31% said there should be none.

46% claimed that there should be less than at present; and

18% said there could be more, or the same amount as there is now.

Q12 86% agreed with the proposition that television advertisements encourage children to want whatever they see, while 10% agreed that advertisements encourage them to think carefully about what they want to buy.

Advertising

- Q14 79% of adults wanted less television advertising. 19% found the present amount acceptable.
- Q15 Station identifications and program promotions were more acceptable, with 56% claiming that there should be the same amount as now and 34% wishing for less.
- Q16 The majority of respondents (78%) felt that advertisements were too often placed in unsuitable parts of the program.
- Q17 Respondents were more tolerant towards the repetition of advertisements: 29% said that the same advertisement should be shown only once per program, 16% said once per half an hour, 24% once per hour and 9% suggested a non-repeat period of two hours.
- Q18 66% preferred advertisements to be shown 'in a few long commercial breaks with a lot of ads in them', with 31% preferring short breaks.
- Q19 65% claimed that advertisements gave very little information about products; 29% said that they gave a lot of information.
- Q20a 31% of respondents had seen advertisements which offended them.
- Q21 Respondents were asked about the advertising of products about which some controversy exists.

 The majority felt that such products should be advertised at restricted times or not at all:

| | Restricted times | Not at all |
|------------------|------------------|------------|
| alcohol | 45% | 33% |
| painkillers | 45% | 35% |
| sanitary napkins | 34% | 34% |
| contraceptives | 40% | 41% |
| AO movies | 78% | 7% |

The news

- Q22 The majority of respondents claimed that television news gave enough coverage of events occurring in various areas, viz. 'In your own city' (52%); 'In your own state' (59%); 'All over Australia' (55%); 'Around the world' (62%).
- Q23 29% said that there were often news items shown which were not worth showing; 45% said that this happened sometimes.
- Q24 73% found that at times interviewers are not considerate to people they interview, but only 35% of these felt that this happend quite often.
- Q25 74% said that the showing of details of violence and accidents in the news is usually or at least sometimes necessary.

Religious programs

The majority of respondents felt that the right amount of religious programs were shown on television (59%). 15% said that there was not enough.

Q27 58% were satisfied to confine religious programs to Sundays only; 28% thought they should be shown both on Sundays and during the week.

Sports programs

- Q28 The majority (46%) said that the right amount of sport was shown, with 39% claiming that there was too much and 14% claiming that there was too little. For 64% there was enough of different sports.
- Q29 However, the timing of sports programs provoked some dissatisfaction, with 60% of respondents claiming that there was nothing else to watch but sport at certain times of the day.

Violence on television

- Q31 68% of respondents said that there should be less violent programs on television, with 29% claiming that the right amount was shown.
- Q32 A number of statements were presented to respondents, and they were asked to agree or disagree with them. 68% disagreed that 'violence in television programs makes them more interesting and exciting', 25% agreed. 59% agreed, and 32% disagreed that 'crime and violence on television teach children and young people about the effects of these things'. 75% agreed and 16% disagreed that crime and violence on television encourage children or young people to do these things. 70% thought that television crime and violence makes a difference to how children and young people behave, with 11% claiming no difference.

Sex and nudity

- Q33 53% regarded nudity as suitable for being shown in documentary-type programs; 30% regarded it as unsuitable. A further 16% thought it suitable if it was 'not pornographic'. However, nudity was considered less suitable for showing in 'movies and shows'; 34% said it was suitable, while 44% claimed that it was not. 21% gave a qualified 'suitable if it is not pornographic'.
- Q34 23% claimed that they had seen sex shown on television in a way which they found offensive; 17% said that this was often.

Swearing

Q35 46% of respondents had noticed swearing on television 'recently'. 38% found the amount of swearing unacceptable, while 54% found it acceptable.

Program classification

A set of three questions was asked about each classification symbol used on television and in program guides.

- Q36 'G' symbol: 69% of respondents claimed to have seen 'G'. 90% gave the correct meaning, but 55% had never used it to decide for whom the program is suitable.
- Q37 'A' symbol: 78% claimed to have seen it. A great variety of interpretations of its meaning were given, with the largest category saying that it means 'AO' (46%). A total of 27% indicated that it meant a restriction on children's viewing. 54% had never used it for guidance.
- Q38 'AO' symbol: 89% claimed to have seen it. 90% gave the correct reply. 51% had never used it in program selection.

Further analysis is needed to establish the extent to which the non-use of classifications is affected by not having children in the household.

Q39 Almost all respondents suggested a time when programs suitable for adults only should begin to be shown. 90% suggested 8.30 p.m. or later; 58% suggested 9.00 p.m. or later and 26% — 10.00 p.m. or later.

Representation of groups

Q40 Women

Respondents were asked whether they approved or disapproved of the way in which women are shown in advertisements and programs.

51% approved of the depiction of women in advertisements; 44% disapproved at least some of the time. 60% approved of the way women were shown in programs; 35% disapproved at least some of the time.

Q41 Migrants

It was thought by 35% that the lives and problems of migrants received enough coverage on television. 48% felt that coverage was not adequate.

Q42 Homosexuals

34% considered that homosexuals were treated fairly. 19% thought that they were given 'less than a fair go' while 27% thought that they were given 'more than a fair go'.

Amount of viewing and channel preference

| Light viewers | 0-2 hours per day | 25% | | |
|------------------------|-------------------|-----|--|--|
| Medium viewers | 2-4 hours per day | 38% | | |
| Heavy viewers | 4-9 hours per day | 36% | | |
| Channel 'watched most' | | | | |

| ABC | 25% |
|-----------------------|-----|
| Commercial channel | 52% |
| All/any/no difference | 24% |

Current Research Publications — Australian Broadcasting Tribunal

Television and the Public: Melbourne 1977 (November 1977)

*Report based on a mail survey conducted by the Tribunal's Research Section. Examines attitudes to children's television, Australian programs and advertising.

Television and Children: Australia 1977/78 (1979)

*Report based on survey of 400 families in Melbourne, Adelaide, Sydney and Brisbane by the Tribunal's Research Section. Examines use of television by 10–12 year old children, including viewing before school, during homework, advertising, parental control and supervision.

Television and the Public: The News, Sydney 1978 (1979)

*Report based on a survey of 530 Sydney adults conducted by the Tribunal's Research Section. The survey sought to examine public attitudes to and use of the news including usage of different media for the news, preferred medium for the news, choice of television channel, attitudes to essential qualities of the news, behaviour, characteristics and liking of news readers.

Television and the Public — A Decade of Research 1968–1977 (1979)

*Summary and consolidation of Research reports published by the Board and Tribunal includes sections on children and television, Australian programs, advertising, violence and many other issues.

Television and Children — Adult Viewing in Children's Time — Sydney 1979 (1979)

*Report based on a telephone survey designed by the Tribunal's Research Section and conducted by a market research company. Deals with extent of and reasons for adult viewing between 4.00 and 5.00 p.m. weekdays.

Television Advertising and Children — A Review of the Research Literature 1969–1979 (January 1980) *Report prepared by the Tribunal's Research Section at the request of the Children's Program Committee. The report examines research on children's reactions to advertising, their understanding of commercials, their purchase behaviours and their ability to understand 'premium' offers and product disclaimers.

Television in Australia: its History Through the Ratings (January 1980)

*Report which looks at the development of television programming in Australia, mainly using television ratings data and Tribunal statistics; includes lists of top ratings programs over 25 years, lists of Australian drama series and details of viewing trends.

Television and Children: Recall of Television Advertising and Programs by Children (being printed)

*Report based on four experiments conducted by the Tribunal's Research Section in Melbourne in 1979 amongst 315 primary school children. The investigation aimed to find to what extent the recall of advertising and programs is affected by alternative methods of scheduling advertising (i.e. 'block' vs 'spaced').

Television, Radio and the Public: A rural Perspective: Ayr, North Queensland 1978 (being printed)

*Report based on a survey conducted by the Tribunal's Research Section amongst 395 adults living in the Ayr district in North Queensland. The survey sought to examine attitudes to media use in a rural community, including reasons for listening to radio, preferred radio programs, reasons for watching television, television news, preferred television programs, offensive matter, rural information and ethnic broadcasting.

Statement of Receipts and Payments for the year ended 30 June 1980

| Cash at bank at beginning of financial year 10,12 Cash on hand at beginning of financial year (Note A) 1,73 RECEIPTS Moneys received from the Commonwealth 2,864,00 Other Receipts 4,88 | 75,558 50 — — — — — — 2,880,000 |
|--|------------------------------------|
| 2,880,7 | 2,955,558 |
| PAYMENTS | |
| Salaries and Allowances 1,960,5' | 76 1,768,272 |
| Overtime 6,10 | |
| Travelling and subsistence 188,90 | 52 184,239 |
| Office requisites and equipment, stationery, printing, library 86,30 | 64,213 |
| Postage, telephones and telegrams 150,43 | 39 117,420 |
| Consultancy fees, contract research and computer processing 90,78 | 32 51,062 |
| Furniture and fittings 9,7 | , |
| Repairs and maintenance 2,84 | , |
| Office rental and room hire 213,4 | , |
| Legal fees 28,8 | , |
| Incidentals (Note B) 125,24 | , |
| Monitoring and allied equipment 7,77 | 12,846 |
| Assets purchased from the Postal and Telecommunications Department | 300,000 |
| 2,871,10 | 2,945,432 |
| Cash at bank and on hand at end of financial year 9,60 | 10,126 |
| 2,880,7 | 2,955,558 |

⁽A) This amount represents petty cash on hand which was not included in previous statements of receipts and payments.

⁽B) The major expenditure components in 1979/80 were \$42,455 advertising; \$14,751 freight, cartage and storage; \$15,327 Cleaning; \$15,026 light, power and heating; \$21,238 other incidentals.

